

DWARIKESH SUGAR INDUSTRIES LIMITED

Corp. Off.: 511, Maker Chambers V, 221, Nariman Point, Mumbai - 400 021. Tel.: 2283 2468, 2204 2945 Fax : 2204 7288 E-mail : dsilbom@dwarikesh.com • Website : www.dwarikesh.com • CIN : L15421UP1993PLC018642

REF: DSIL/2018-19/225

August <u>&</u>, 2018

Corporate Relationship Department Bombay Stock Exchange PhirozeJeejeebhoy Towers Dalal Street, Fort, Mumbai - 400 001 Fax: 22723 2082 /3132 National Stock Exchange of India Limited "Exchange Plaza" Bandra – KurlaComplex, Bandra [E], Mumbai - 400 051

Scrip Code - 532610

Scrip Code – DWARKESH

<u>Sub: Disclosure under regulation 30 of SEBI (Listing Obligations & Disclosure Requirements)</u> <u>Regulations, 2015 – Investor Presentation</u>

Dear Sir,

Pursuant to regulation 30 – Schedule III - Part A – Item no.15 of SEBI (Listing Obligations & Disclosure Requirements) Regulations, 2015, we are enclosing herewith Investor Presentation for quarter ended June 30, 2018 for the purpose of making disclosures under regulation 30 of SEBI (Listing Obligations & Disclosure Requirements) Regulations, 2015 to the stock exchange(s)

Kindly take the same on record.

Yours faithfully,

B.J. Maheshwari Managing Director & CS cum CCO

(DIN 00002075)

Encl: as above

Dwarikesh Sugar Industries Limited Q1FY19 Investor Update



This presentation and the accompanying slides (the "Presentation"), which have been prepared by **Dwarikesh Sugar Industries Ltd** (the "Company"), have been prepared solely for information purposes and do not constitute any offer, recommendation or invitation to purchase or subscribe for any securities, and shall not form the basis or be relied on in connection with any contract or binding commitment whatsoever. No offering of securities of the Company will be made except by means of a statutory offering document containing detailed information about the Company.

This Presentation has been prepared by the Company based on information and data which the Company considers reliable, but the Company makes no representation or warranty, express or implied, whatsoever, and no reliance shall be placed on, the truth, accuracy, completeness, fairness and reasonableness of the contents of this Presentation. This Presentation may not be all inclusive and may not contain all of the information that you may consider material. Any liability in respect of the contents of, or any omission from, this Presentation is expressly excluded.

This presentation contains certain forward looking statements concerning the Company's future business prospects and business profitability, which are subject to a number of risks and uncertainties and the actual results could materially differ from those in such forward looking statements. The risks and uncertainties relating to these statements include, but are not limited to, risks and uncertainties regarding fluctuations in earnings, our ability to manage growth, competition (both domestic and international), economic growth in India and abroad, ability to attract and retain highly skilled professionals, time and cost over runs on contracts, our ability to manage our international operations, government policies and actions regulations, interest and other fiscal costs generally prevailing in the economy. The Company does not undertake to make any announcement in case any of these forward looking statements become materially incorrect in future or update any forward looking statements made from time to time by or on behalf of the Company.

Q1FY19 - Conference Call Invitation







We cordially invite you to the Earnings Call with

Dwarikesh Sugar Industries (DSIL IN)

to discuss the Q1 FY19 Results

Represented by: *Mr. Vijay S Banka – Managing Director*

Monday, August 13, 2018, at 16:00 hrs IST 18:30 hrs SGT & HK / 10:30 hrs GMT / 06:30 hrs EDT / 03:30 hrs PDT

Dial-In Numbers:

Universal Access Number: +91-22- 6280 1360 / 7115 8261 Local Access Number: +91-7045671221 USA: 1 866 746 2133 | UK: 0 808 101 1573 Singapore: 800 101 2045 | Hong Kong: 800 964 448



Click here to Express*Join* the Call

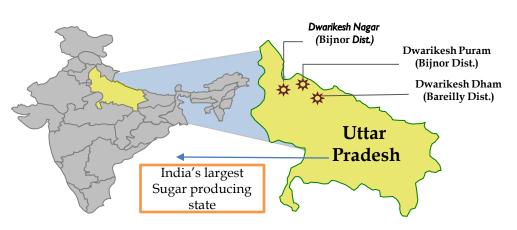
For further information, please contact **Prashant Biyani** | PrashantBiyani@PLIndia.com | +91-22-6632 2260 **NLatha** | NLatha@PLIndia.com | +91-22-6632 2231

Business Overview

At a Glance



Reach



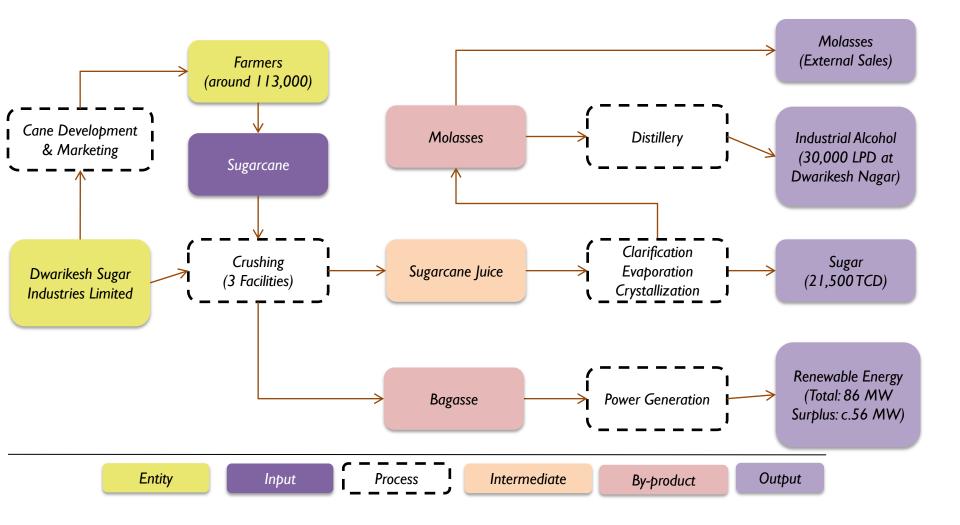
| Capacity (Dec 31, 2016) | Dwarikesh Nagar | Dwarikesh Puram | Dwarikesh Dham | Aggregate |
|-------------------------------|--------------------|--------------------|-------------------|---------------------------|
| Sugar (TCD) | 6,500 | 7,500 | 7,500 | 21,500 |
| Cogenera- tion (MW) | 17 | 33 | 36 | 86 (Surplus: c. 56) |
| Distillery (LPD) | 30,000 | - | - | 30,000 |

Note: TCD stands for tonnes of cane per day, MW stands for Megawatts, LPD stands for litres per day; SS stands for Sugar Season defined as 12 months period ending September 30 of the particular year;

- 3 Plants located in UP-India's largest sugar producing state
- 2 Plants located in Bijnor District- a District with focused concentration on cane production on highly fertile and well-irrigated land
- Plant at Bareilly the low-lying Ganges plains district with fertile alluvial soil
- Access to large, clearly defined cane-producing areas in the region
 - All the three plants are well connected with major sugar consuming markets of the country, the Bareilly plant being located on the National Highway itself

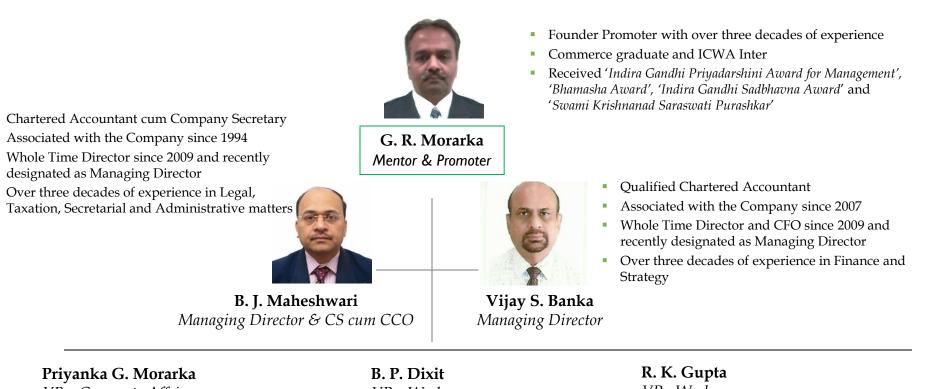
Overview - Operations

Endeavour is to extract maximum value out of sugarcane with minimal waste



Key Management Personnel





VP – *Corporate Affairs*

VP - Works

VP - Works

Salil S Arya Group Compliance Officer

Alok Lohia Chief Financial Officer **Rajendra Singh Thakur** CGM - Works

Surendra Pratap Singh CGM - Cane

Key Milestones

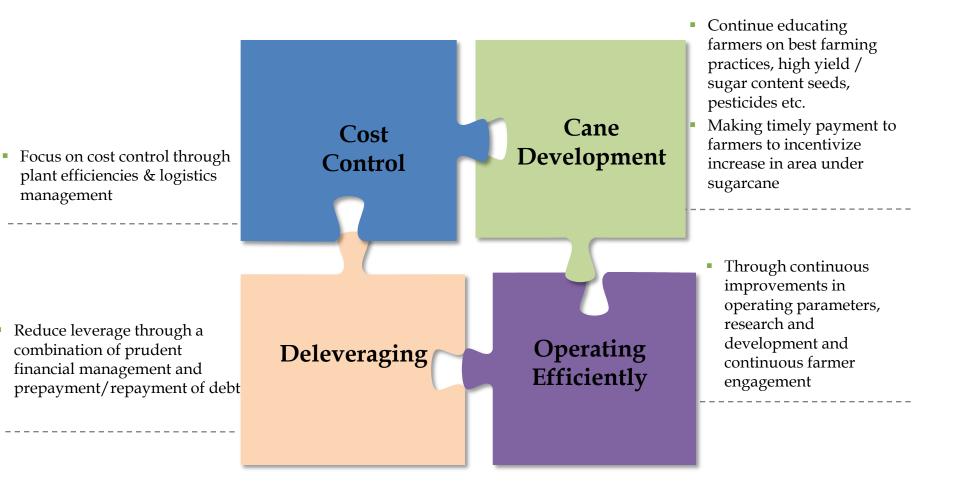


| ✓ Incorporat d the Company | rea ce ✓ DN sup | I crushing capacity ched 6,500 TCD; I plant commenced oplying surplus wer to the State d | LPD ca ✓ Comm (DP) pl 7,500T capacit | DN Distillery w apacity; issioned Dwarik lant with crushin CD and cogener by of 9MW; INR 540 million | kesh Puram ng capacity of ation | f nt of pow to st | nmenceme f surplus er supply ate grid at and DD ✓ | De-bottler DN Distill commissio Methanate Wash Plar Raised IN through Q | ery by oning Bio- ed Spent nt R 594mn |
|--|-----------------------|---|--|--|---------------------------------------|----------------------------------|---|---|--|
| 1993 | | 2002 | 2 | 005 | | 2008 | | 2016 | |
| | 1995 | 200 | 4 | 2 | 007 | | 2011 | | 2017 |
| | | • | | | ♦ | 1 | • | | ↓ |
| ✓ Commissioned Dwarikesh Nagar (DN) plant with crushing capacity of 2,500 TCD and cogeneration capacity of 6 | | ✓ Raised INR 325 million through IPO, which was oversubscribed 23x; ✓ DN cogeneration capacity reached 17MW (commenced supplying surplus c. 8MW to the | | ✓ Commissioned Dwarikesh Dham (DD) plant with crushing capacity of 7,500TCD and cogeneration capacity of 36MW (surplus c. 24MW); ✓ Increased DP cogeneration capacity to 33MW (surplus c. | | 500TCD city of W); tion | ✓ NLDC registration (RECs) to all three cogeneration plants | | ight -sizing of N plant esulting in ptimised apacity tilization |
| MW | | State Grid) | | 24MW) | | r | | | |
| | <u>1995</u> | 2002 | | <u>2004</u> | 2 | 2005 | 2007 | | <u>2017</u> |
| Sugar (TCD) | 2,500 | 6,500 | | 6,500 | 14 | 4,000 | 21,500 | | 21,500 |
| Power (MW) Distillery (LPD) | 6 NIL | 6 NIL | | 17 NIL | 30 | 26 0,000 | 86 30,000 | | 86 30,000 |
| | | | | | | | | | |

To know more about our story, please watch our documentary at <u>https://www.youtube.com/watch?v=_kCF2PAZHqI</u>



We are currently one of the most efficient integrated sugar companies in Uttar Pradesh. We plan to further improve on our performance matrices while continuing with our best practices



Strong Relationship with farmers

Increased Farmer Bonding

- Associated with around 1,13,000 farmer families
- Purchased sugarcane of INR 10,336.95 million and INR 8,008.85 million in FY18 and FY17 respectively from farmers in our reserved area providing impetus to rural economy
- Dedicated web portal for farmers giving them access to their calendar, payment status, survey details and loan position
- Regular farmer interaction through 'Kisan Goshthi' and 'Nukkad Natak'
- Dedicated cane department to supervise cane development and procurement
- 'Kisan Sewa Kendra' for promotion of high yield seed varieties (e.g.: Co 0238) and more efficient pesticides
- Monitoring harvesting program to obtain desired quality and quantity of cane
- Soil testing laboratory to study the most efficient usage of land
- Demonstration plots, in arrangement with farmers having roadside fields, to attract other farmers to adopt the best agricultural practices
- Autumn planting, to compensate for the loss of ratoon, giving higher yield and better recovery
- Fertilizer and other input subsidies to farmers

Cane Development



Q1FY19 Financial Performance

Performance Highlights

| In INR Crores | Q1 FY19 | Q4 FY18 | Q1 FY18 | FY 18 | |
|---------------|---------|---------|---------|---------|--|
| | | | | | |
| Total Income | 376.93 | 354.00 | 521.96 | 1475.76 | |
| | | | | | |
| EBIDTA | 45.51 | -7.67 | 96.42 | 159.97 | |
| | | | | | |
| PAT | 30.74 | -9.21 | 59.27 | 101.45 | |

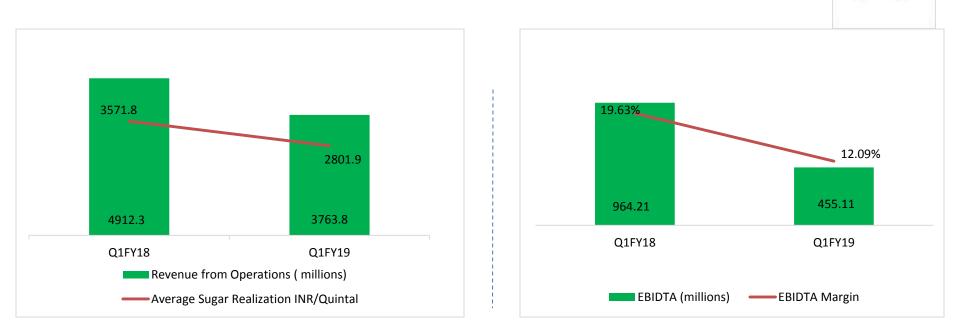


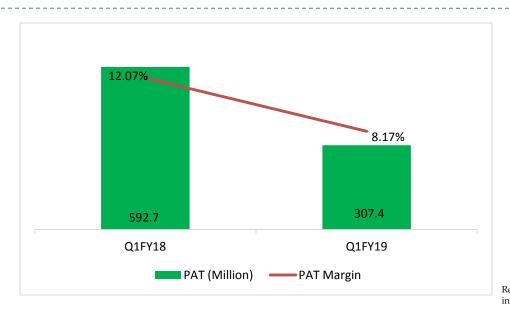


| In INR | Q1 FY19 | Q4 FY18 | Q1 FY18 | FY 18 |
|--------|---------|---------|---------|-------|
| EPS | 1.63 | -0.49 | 3.15 | 5.39 |



Quarterly Trends





13 Revenue from operations (net of excise duty in previous periods)



14

In INR Lakhs

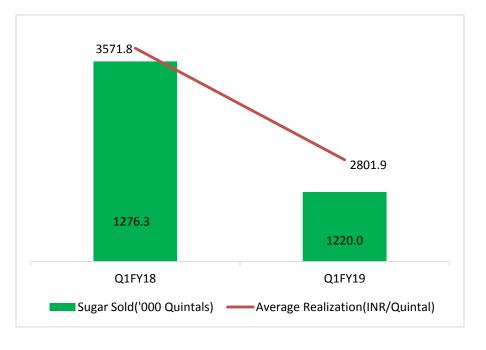
| | Q1FY19 | Q1FY18 | FY 17-18 |
|---|--------|--------|----------|
| <u>INCOME</u> | | | |
| Revenue from operations (net of excise duty in previous periods) | 37,638 | 49,123 | 1,42,995 |
| Other income | 56 | 239 | 1,748 |
| Total Revenue | 37,694 | 49,362 | 1,44,743 |
| EXPENDITURE | | | |
| Cost of material consumed | 24,627 | 10,969 | 1,10,178 |
| Changes in inventories of finished goods, work in-progress and stock-in-trade | 5,631 | 26,019 | 4,716 |
| Employees benefit expenses | 1,492 | 1,414 | 6,933 |
| Finance Cost | 729 | 1,057 | 2,531 |
| Depreciation and amortization expenses | 805 | 744 | 3,250 |
| Other expenses | 1,393 | 1,317 | 6,919 |
| Total expenses | 34,677 | 41,520 | 1,34,527 |
| Profit / (loss) before taxes | 3,017 | 7,842 | 10,216 |
| Tax expense | (57) | 1,915 | 71 |
| Profit for the period | 3,074 | 5,927 | 10,145 |
| Other Comprehensive Income | (26) | (24) | 102 |
| Total Comprehensive Income | 3,048 | 5,903 | 10,247 |

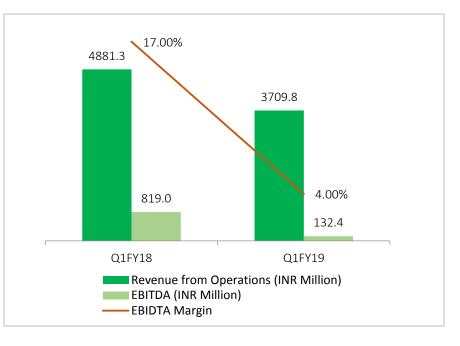


Operational Trends

Sugar – Quarter Performance

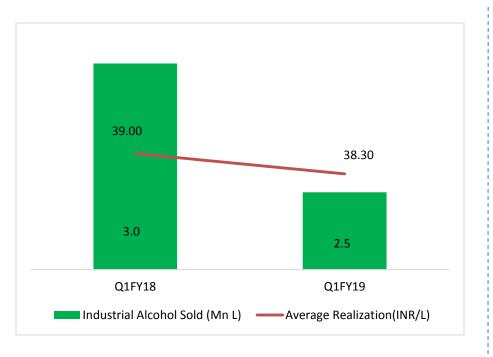


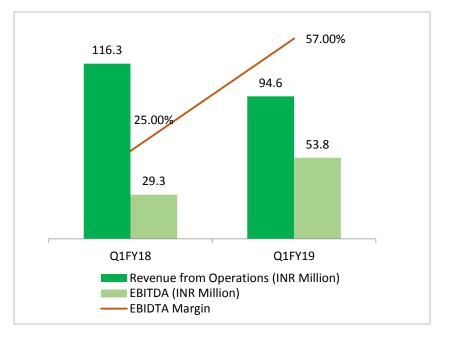




Distillery – Quarter Performance



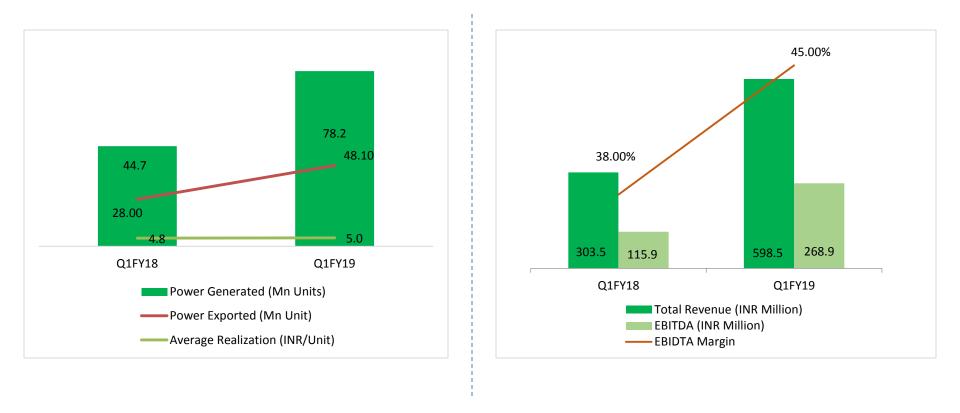




Salient Points

• Products include rectified spirit and ethanol

Cogeneration – Quarter Performance



Salient Points

- Generation Capacity: 86 MW; Exportable capacity: approx. 56 MW
- Cogeneration capacity utilization is low during off-season as the Company has a policy of not having large bagasse inventory



Annexure-Facilities

Dwarikesh Nagar Facility (Bijnor District)



Sugar Plant Overview



Bagasse Silos & Feeders of Boiler



Distillation House & Multi-Effect Evaporator



Continuous Pan



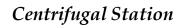
Dwarikesh Puram Facility (Bijnor District)



Juice Evaporator



Cogeneration Control Panel





Switch Yard





Dwarikesh Dham Facility (Bareilly District)



Facility Overview



Pan Station



24 MW TG Set

Clarification Section







Vijay S. Banka

Managing Director Dwarikesh Sugar Industries Limited

Email: vsbanka@dwarikesh.com

Kailash Yevale

Adfactors PR Private Limited Tel: 022 67574347

Email: kailash.yevale@adfactorspr.com