

Ref: SSFL/Stock Exchange/2022-23/52

Date: August 04, 2022

To BSE Limited, Department of Corporate Services P. J. Towers, 25th Floor, Dalal Street, Mumbai – 400001 Scrip Code: 542759

To National Stock Exchange of India Limited, Listing Department Exchange Plaza, C-1, Block G BandraKurla Complex, Bandra (E) Mumbai – 400051 Symbol: SPANDANA

Dear Sir/Madam,

Sub: Investor presentation on the unaudited financial results of the Company for the quarter ended June 30, 2022

Ref: Regulation 30 of SEBI (Listing Obligations and Disclosure Requirements) Regulations, 2015.

Pursuant to Regulation 30 of Securities and Exchange Board of India (Listing Obligations and Disclosure Requirements) Regulations, 2015 please find enclosed herewith a copy of Investor Presentation of the Company on the unaudited financial results for the quarter ended June 30, 2022.

We request you to take the above information on record.

Thanking you.

Your Sincerely, For Spandana Sphoorty Financial Limited

Ramesh Periasamy Company Secretary and Compliance Officer

Encl: as above

Spandana Sphoorty Financial Limited CIN - L65929TG2003PLC040648 Plot No.31 & 32, Ramky Selenium Towers, Tower A, Ground Floor, Financial Dist, Nanakramguda, Hyderabad - 500 032 Ph: +9140-45474750 contact@spandanasphoorty.com, www.spandanasphoorty.com





Q1, 2023 Update

Safe Harbor

This presentation and the accompanying slides (the "Presentation"), which have been prepared by **Spandana Sphoorty Financial Limited** (the "Company"), have been prepared solely for information purposes and do not constitute any offer, recommendation or invitation to purchase or subscribe for any securities, and shall not form the basis or be relied on in connection with any contract or binding commitment what so ever. No offering of securities of the Company will be made except by means of a statutory offering document containing detailed information about the Company.

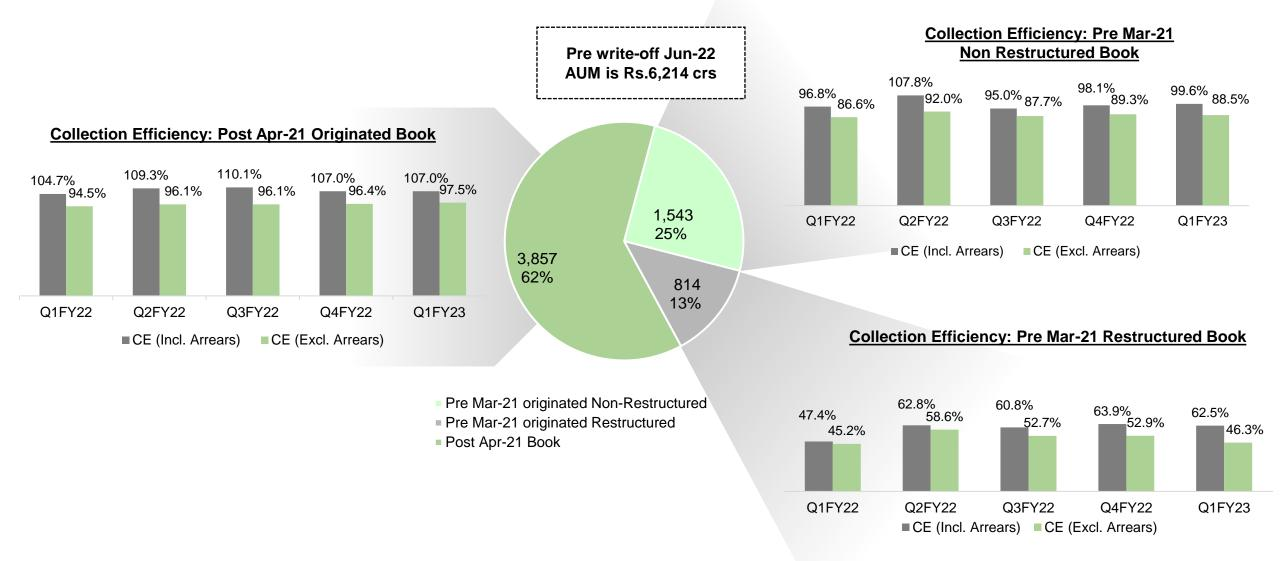
This Presentation has been prepared by the Company based on information and data which the Company considers reliable, but the Company makes no representation or warranty, express or implied, whatsoever, and no reliance shall be placed on, the truth, accuracy, completeness, fairness and reasonableness of the contents of this Presentation. This Presentation may not be all inclusive and may not contain all of the information that you may consider material. Any liability in respect of the contents of, or any omission from, this Presentation is expressly excluded.

Certain matters discussed in this Presentation may contain statements regarding the Company's market opportunity and business prospects that are individually and collectively forward-looking statements. Such forward-looking statements are not guarantees of future performance and are subject to known and unknown risks, uncertainties and assumptions that are difficult to predict. These risks and uncertainties include, but are not limited to, the performance of the Indian economy and of the economies of various international markets, the performance of the industry in India and world-wide, competition, the company's ability to successfully implement its strategy, the Company's future levels of growth and expansion, technological implementation, changes and advancements, changes in revenue, income or cash flows, the Company's market preferences and its exposure to market risks, as well as other risks. The Company's actual results, levels of activity, performance or achievements could differ materially and adversely from results expressed in or implied by this Presentation. The Company assumes no obligation to update any forward-looking information contained in this Presentation. Any forward-looking statements and projections made by third parties included in this Presentation are not adopted by the Company and the Company is not responsible for such third-party statements and projections.

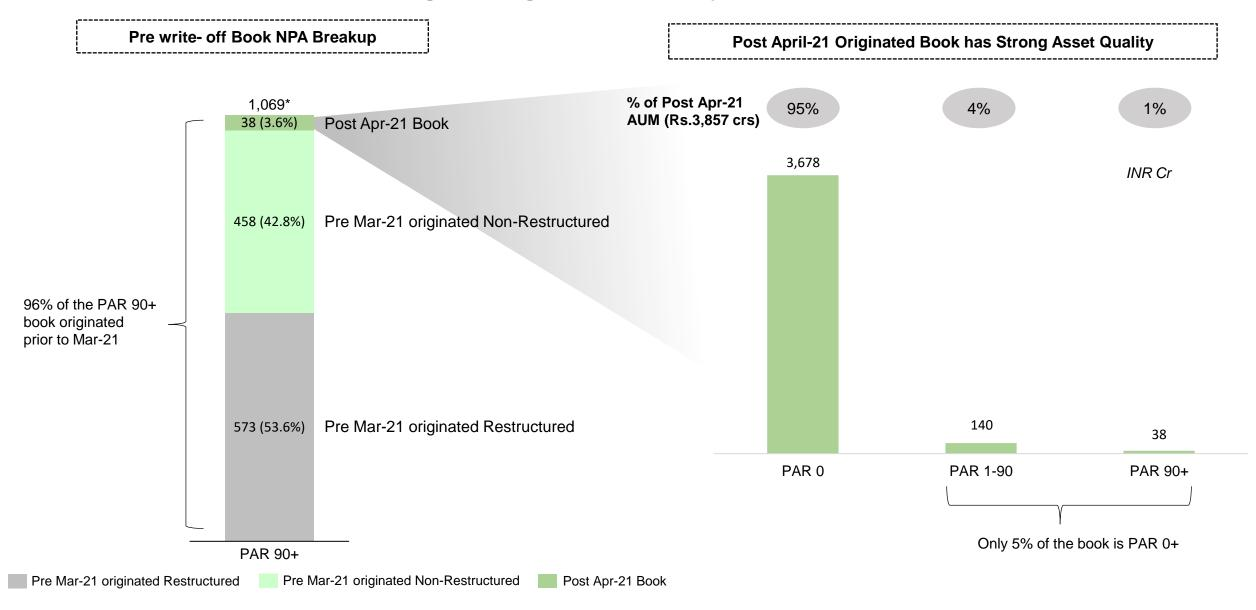
Q1 FY23 – A New Beginning

Disbursement & New Customer Acquisition	 New Customers Acquired during the quarter 1.06 lacs Q1 disbursement : Rs.1,320 crs as against Rs.216 crs in FY22 Q1, growth of 511% YoY Strong end to the quarter with Rs.905 crs of disbursement in Jun'22
Asset Quality and Collection	 Management re-evaluated the asset quality and divided the portfolio in the below buckets: Post-April'21 Vintage Book: 62% of AuM with 107% collection efficiency Pre-March'21 Vintage (Non-restructured Book): 25% of the AuM with 99.6% collection efficiency Pre-March'21 Vintage (Restructured Book): 13% of the AuM with 62.5% collection efficiency Preoposed a one-time clean-up of the pre-March'21 book: One-time write-off of Rs.702 crs, reducing the NPA from Rs.1,069 crs to Rs.367 crs. This is a one time exercise with no further write-off expected in this FY from this book. ~96% of the NPA is from pre-March'21 vintage book, while post-April'21 book has exhibited strong asset quality Post write off- GNPA at 6.7%, NNPA @ 3.4%. PAR 31–90 @ 3.5% Retained book has strong asset quality: In the Pre-March'21 retained book, 86% of the AuM have paid atleast 2 out of last 3 installments. Post Apr-21 asset book quality has a strong collection efficiency of 107% Total provisions of Rs.274 crs (5%) on balance sheet – sufficient to cover any risk in the portfolio. Incremental upside from write-off collections based on prior history.
Liquidity Position	 Cash and bank balance as on 30th June was Rs.657 crs (~3x times the required monthly liability) Robust CRAR of 47.9% +; Rs.2,817 crs net worth
Regulatory Update	 New RBI framework: Moved on to the new regime from 1st July, 22

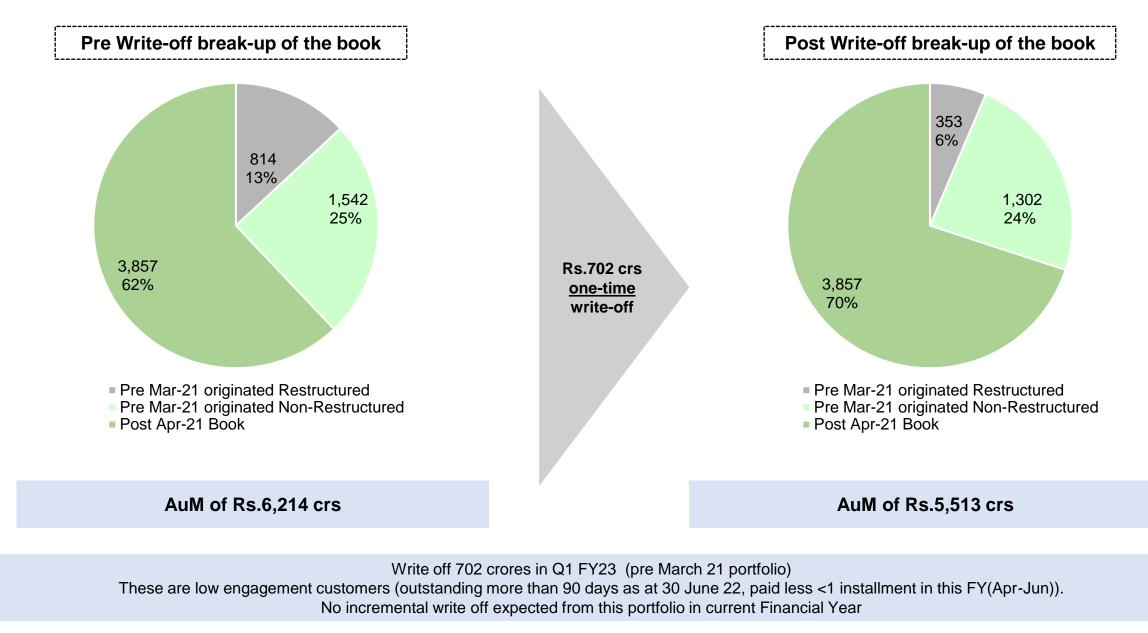
<u>Pre Write Off</u>: Core book performing strongly- Non restructured book (~87% of the AuM) has 105%+ Collection Efficiency. Challenges stem from older, restructured book (only 13% of AuM)



Pre Write Off: ~96% of the Par 90+ book originated prior to Mar-21; Post April-21 Book exhibiting strong asset quality metrics @107%

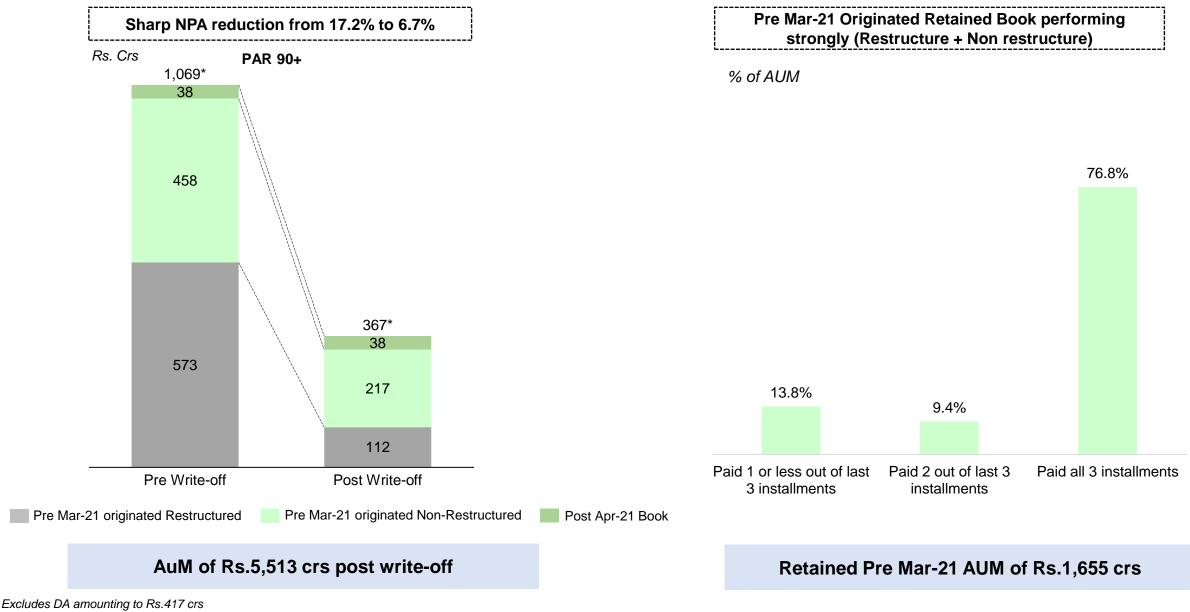


One-time clean up of pre-Mar-21 originated book



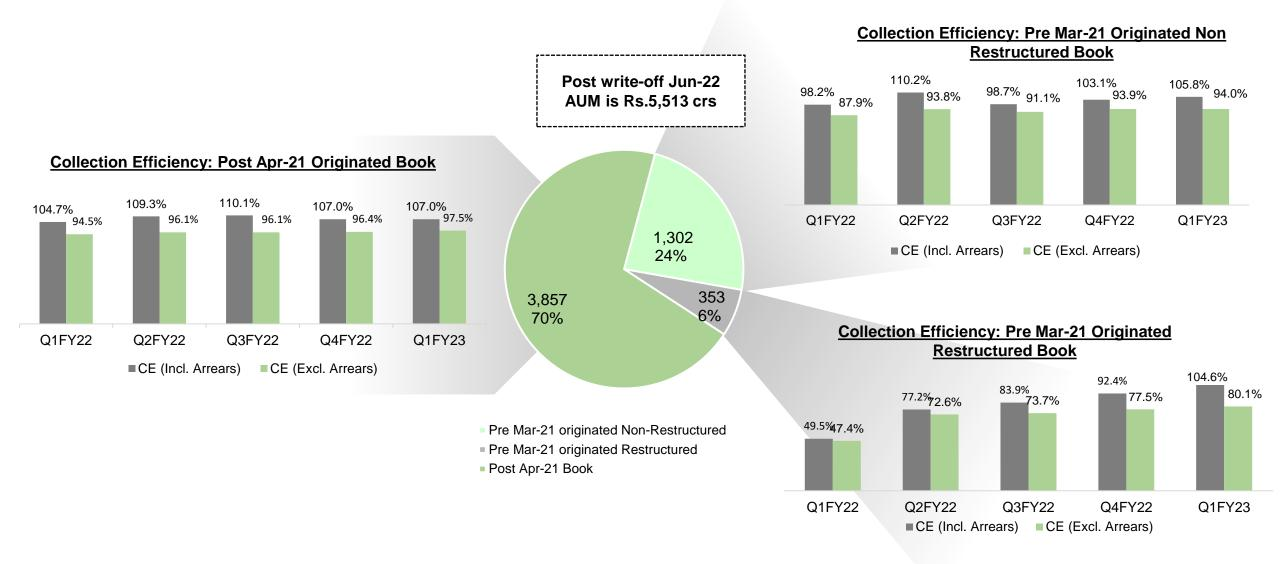
Excludes DA amounting to 417 crs

Retained Pre-March'21 book showing strong asset quality @105%: 77% paying 3 out of 3 instalments, 86% are paying 2 or more



*Customers who have pre-closed the loans while they are 90+ have been added back

Robust collection efficiency in Retained Book; continuous QoQ improvement



Retained Book is displaying a strong collection efficiency of 106%



Excludes DA amounting to 417 crs

Adequate Provisioning Buffer and Potential Upside from Write-off Recovery with high capital adequacy of 47.9%

Particulars (Rs. Crs)	AUM	% AUM	ECL Provision	Coverage
Stage 1	4,953	89.9%	32	0.6%
- Current	4,731	85.8%	27	0.6%
- 1-30	222	4.0%	5	2.1%
Stage 2	192	3.5%	52	26.9%
Stage 3	367	6.7%	190	51.7%
Total	5,513	100%	274	5.0%

Particulars	SSFL	Consolidated*
GNPA [#]	6.5%	6.7%
NNPA	3.3%	3.4%
Capital Adequacy (CRAR %)		47.9%

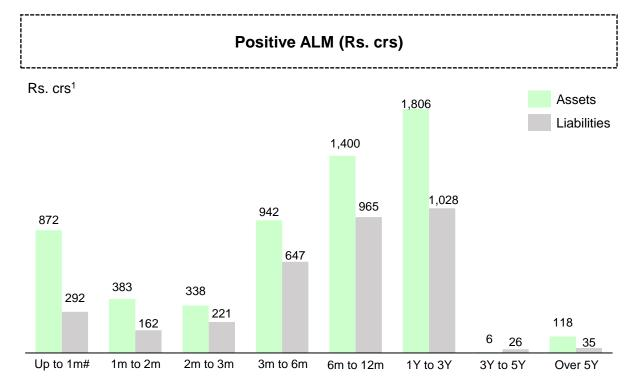
P&L Particulars (Rs. crs)	Q1FY23
Incremental Provisions for FY23	(350)
Write-offs during the quarter	701.7
Interest de-recognition on Stage III loans	38.3
Cumulative Provisions & Write-offs (as per profit & Loss Account)	390

Strong Disbursement Momentum Continues in Q1 FY23

2,426 2,317 1,634 1,385 1,321 1,320 452 216 49 01FY21 **O2FY21** O3FY21 O4FY21 Q1FY22 Q2FY22 Q3FY22 O4FY22 **O1FY23** Disbursements were stopped in Lockdowns announced in large Pace of disbursement reached Rs.1,385 crs disbursed. November'22 & December'22 number of states owing to wave 2 pre-Covid levels as restrictions New LMS up and running. following resignation of erstwhile of Covid-19 were eased across states Operations stabilized. Systems in MD & CEO and disruption of IT place to drive accelerated growth systems

FY22 disrupted by Covid-19 and IT disruption

Comfortable liquidity position driven by strong track record



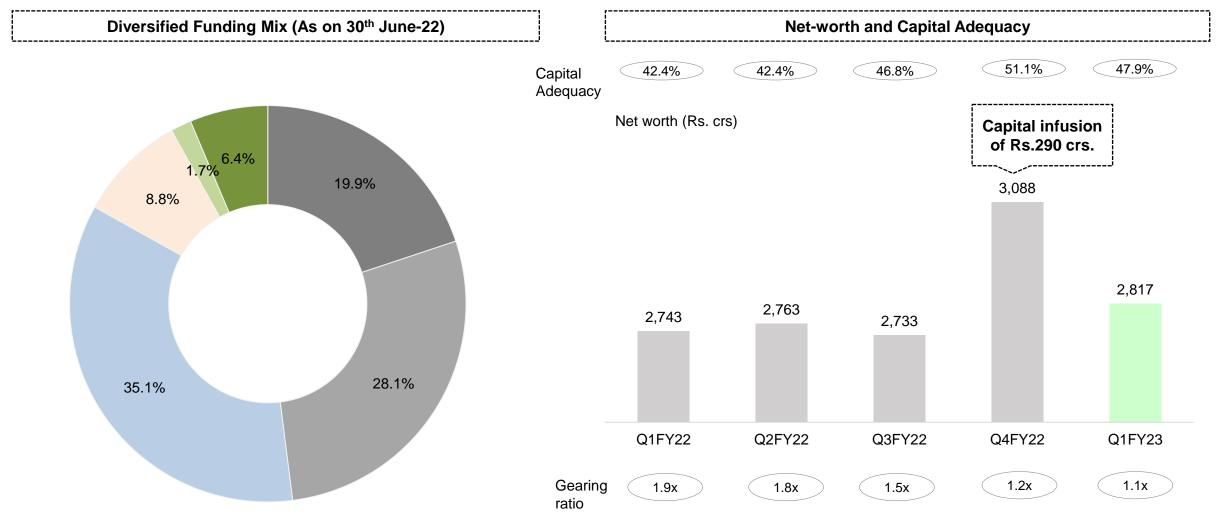
- Positive ALM on cumulative basis with assets maturing faster than liabilities
- All ongoing lender repayments/commitments continue to be fulfilled on the scheduled dates
- Closing cash and bank balance (Rs.657 crs as on 30 June) is sufficient to meet future liquidity needs for lender repayments and embark on new disbursements

High level of engagement with rating agencies by the Company

Rating Instrument	Rating Agency	Rating	Year
Bank Facilities / NCD's/ MLD's	India-Ra	A RWN	Jun 2022
Bank Facilities/NCD's/ MLD's	ICRA/India-Ra	A RWN/A-*	May 2022
Bank Facilities	CRISIL	A*	Apr 2022
Bank Facilities / NCD's/ MLD's	Ind-Ra/ICRA	A / A-*	Mar 2022
Bank Facilities / NCD's/ MLD's	Ind-Ra	A / A-	Dec 2021
Bank Facilities / NCD's/ MLD's	CRISIL/ ICRA	A / A-*	Nov 2021
Bank Facilities	CRISIL	А	July 2021
Bank Facilities / NCD's/ MLD's	Ind-Ra	А	Dec 2020
Bank Facilities / NCD's	ICRA	A-	Mar 2019

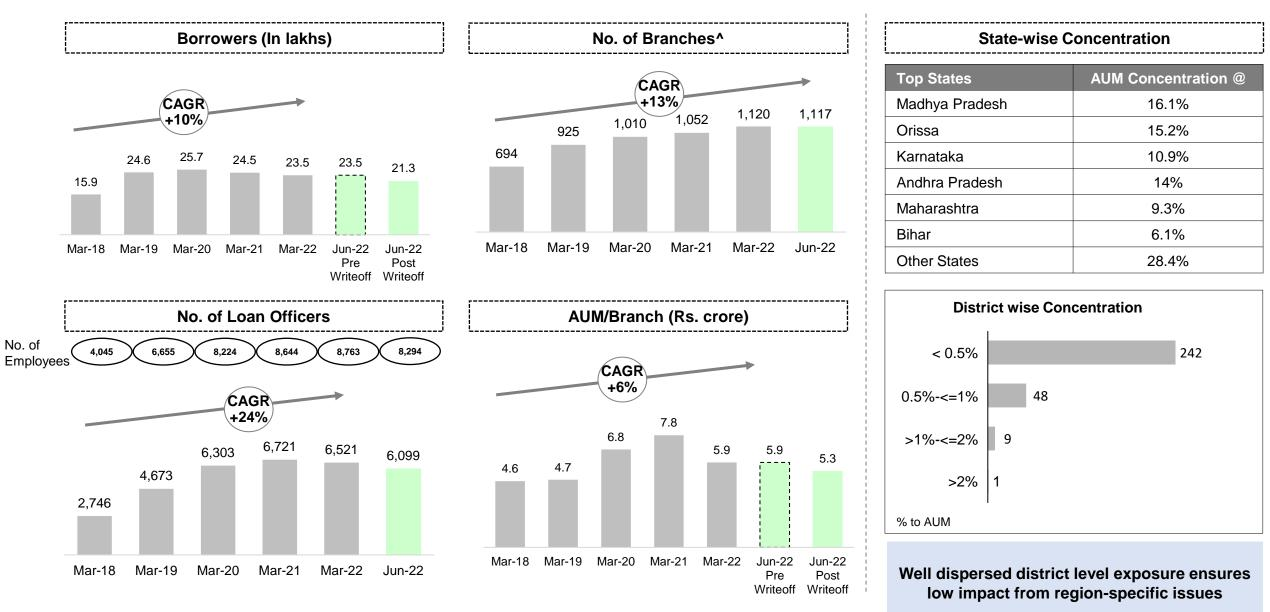
Note: 1 Includes DA, PTC and regular payments for SSFL standalone and CFL; *ratings under watch; the rating agencies will continue to monitor the impact of changes and will resolve RWN soon; #cash and cash equivalents (incl FDs)

Diversified Borrowing Profile supported by best in class Capital Adequacy

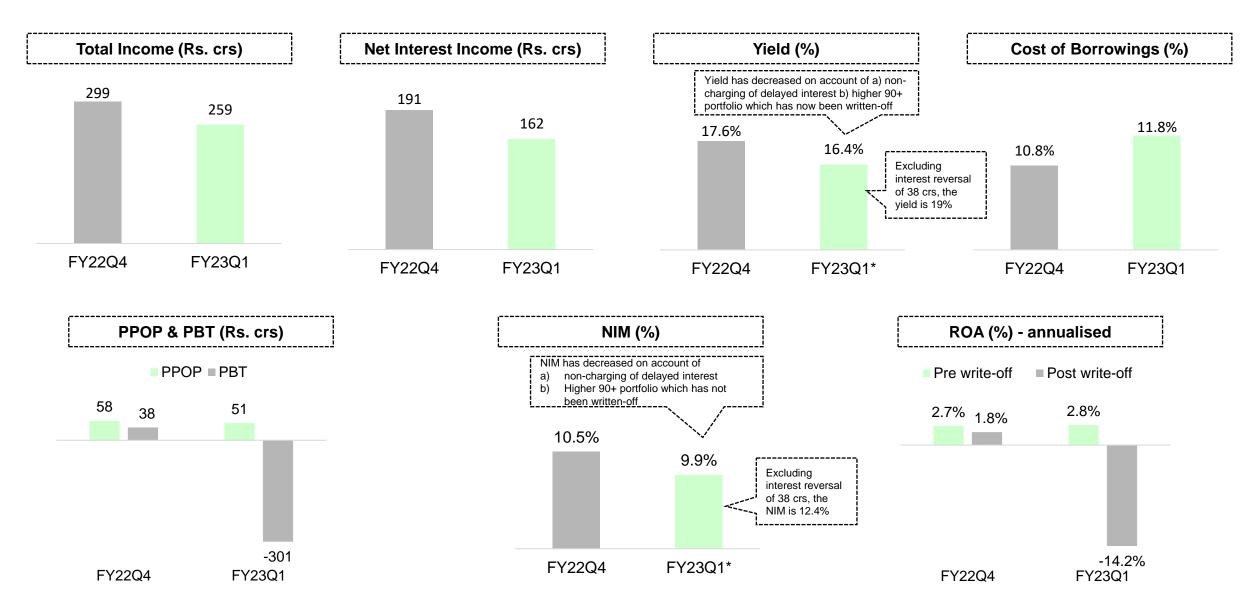


PSU Bank Private Bank Capital Markets NBFC DFI FPI

Operational Performance Update – Q1 FY23



Financial Performance – Q1 FY 2023



Consolidated Profit & Loss Statement

Particulars (Rs. crore)	Q1 FY23	Q4 FY22	Q1 FY22	FY22
Revenue from Operations				
Interest income	243.9	260.8	396.7	1,336.5
Commission and incentive income	-	6.5	-	6.5
Net gain on fair value changes	4.0	8.3	28.7	78.2
Other Income	2.3	11.2	8.7	41.6
Total income from operations	250.2	286.8	434.1	1,462.8
Non-operational Income	8.5	12.2	0.7	17.2
Total income	258.8	299.1	434.8	1,480.0
Expenses				
Finance cost	96.8	107.9	143.3	540.1
Net loss on financial assets and liabilities designated at fair value through profit or loss	0.0	0.0	0.1	0.1
Employee benefit expense	79.5	64.1	46.8	228.4
Depreciation and amortization expense	2.2	2.7	2.6	9.2
Other expenses	29.6	66.6	15.9	124.8
Total Expenses	208.2	241.3	208.7	902.6
Pre-Provision Operating Profit (PPOP)	50.6	57.8	226.1	577.4
Impairment on financial instruments and other provisions	351.7	19.9	154.9	480.5
Profit before Tax	(301.1)	37.8	71.0	96.8
Tax expense	(81.4)	9.2	16.3	27.0
Profit after tax	(219.7)	28.6	54.8	69.8

Consolidated Post Write-off Balance Sheet – Networth of 2,817 Cr and Capital Adequacy of 47.9%; Strongest in the Industry

ASSETS (Rs. crs)	Jun 30, 2022	Mar 31, 2022
Financial Assets		
Cash and cash equivalents	437.3	727.2
Bank Balances other than cash and cash equivalents	219.5	475.1
Trade Receivables	11.2	20.1
Loan Portfolio	5,156.4	5,518.4
Investments	2.5	2.4
Other financial assets	37.3	74.6
Total Financial Assets	5,864.2	6,817.7
Non-Financial Assets		
Current tax assets (net)	41.2	18.8
Deferred tax assets (net)	290.6	184.2
Property, Plant and Equipment	6.2	6.8
Intangible assets	6.4	7.1
Goodwill	17.4	17.4
Other non-financial assets	47.0	24.3
Total Non-financial assets	408.8	258.6
Total Assets	6,273.0	7,076.3

LIABILITIES & EQUITY (Rs. crs)	Jun 30, 2022	Mar 31, 2022
Financial Liabilities		
Debt Securities	1,607.4	1,778.2
Borrowings (Other than Debt Securities)	1,607.9	1,973.7
Subordinated Liabilities	20.2	20.2
Other Financial liabilities	140.0	131.2
Total Financial Liabilities	3,375.5	3,903.3
Non-Financial Liabilities		
Current Tax Liabilities (net)	22.5	28.2
Provisions	4.1	4.0
Other Non-Financial liabilities	51.1	50.9
Total Non-Financial Liabilities	77.6	83.1
Equity		
Equity Share Capital	70.9	69.1
Other Equity	2,746.5	3,018.5
Equity attributable to shareholders of the company	2,817.5	3,087.6
Non-Controlling Interest	2.4	2.4
Total Equity	2,819.9	3,089.9
Total Liabilities and Equity	6,273.0	7,076.3

<u>Spandana 2.0</u>







Fulfilling dreams of an Aspirational India

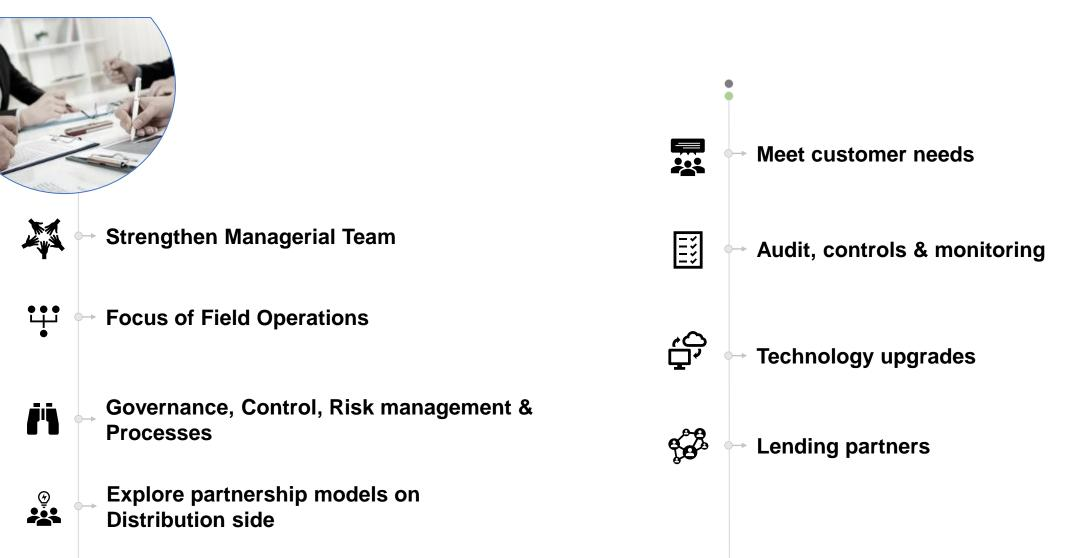


Growing the micro finance portfolio...



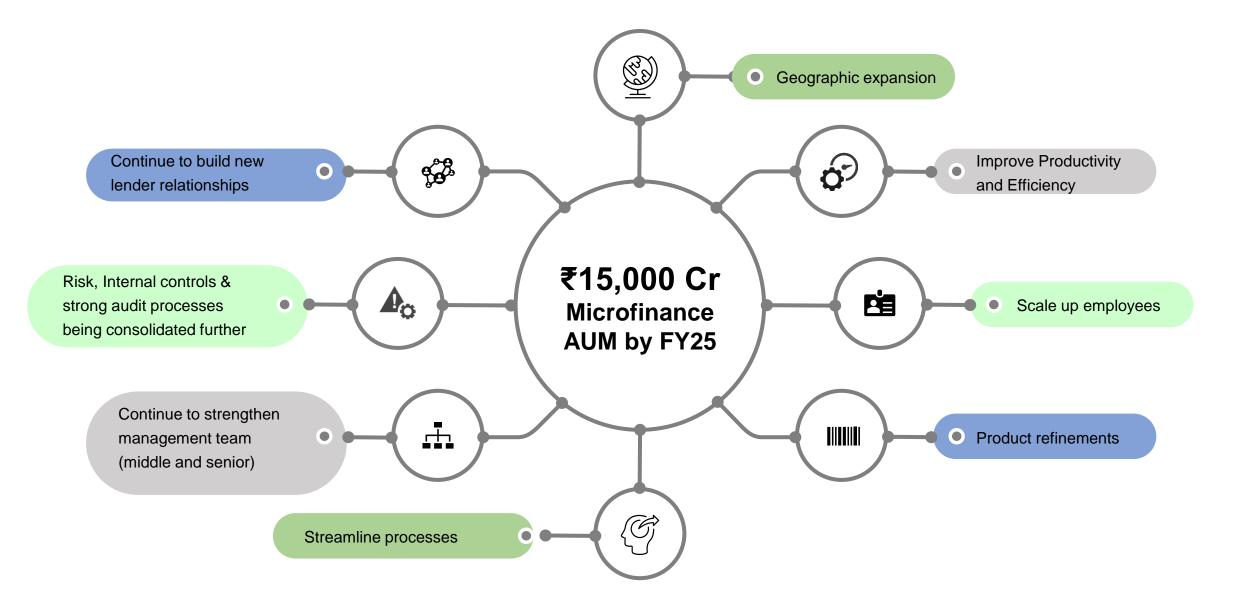
...fulfilling other financial product needs (secured & unsecured) of the customer

Key priorities in the growth journey

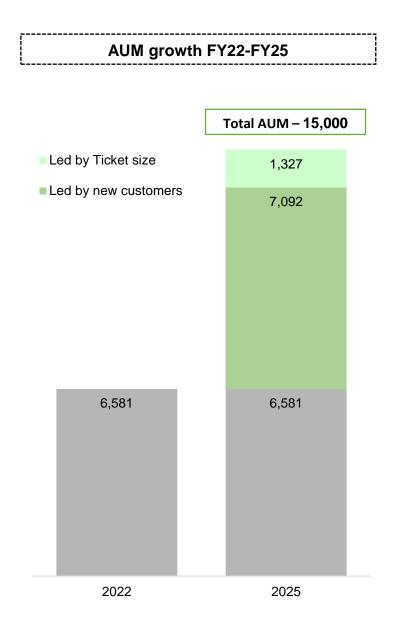


Technology to drive Efficiency & Productivity

We will focus on growing its microfinance book. AUM of ₹15,000 Cr by FY25 Build an incremental 10%-15% secured portfolio from other businesses



Well defined strategy of new customer acquisition to deliver AuM Growth



New Customer Acquisition Strategy

- Focus to be on customer acquisition both through organic business operations and through BC / Co-lending model
- Source customers from deep rural and semi-urban locations where the reach of formal financing channels is relatively weak
- Build a ~10% secured book which includes products like affordable housing, LAP, Gold loans, Tractor loans, Twowheeler loans etc.,
- Meet funding requirements of Nano enterprises including through Working capital loans, LAP etc.,

Existing Customer Engagement

- Spandana will explore possibility to graduate existing microfinance customers to higher ticket individual loan products
- Product suite to be refined to ensure that Spandana meets the life cycle requirements of all our customers, including secured products
- Look for cross-sell opportunities through partnerships that are a win-win-win for Customer, Partner and Spandana
- Develop fin-tech partnerships that enable Spandana to provide investment avenues to its long term customers
- Build partnership with a banking organization that will help Spandana mobilize low cost deposits for its banking partners

Steering Progress through Technology

Current State Web & mobile based technologies with Anytime + Anywhere access Core platforms and \checkmark Compliance to all Regulatory requirements applications **Overall System** $\mathbf{\nabla}$ Comprehensive audit trail with robust maker-checker systems **Architecture Digitization &** Tightly integrated system from Loan Origination to General ရှိ ရှိ **Automation** Ledger Cloud based scalable infrastructure Implemented FIMO – Disbursement started from Q4 Flexible workflow management and seamless integration with Credit Bureaus (CIBIL, HiMark, Equifax); Data & Loan Origination Implemented business process with CGT (Compulsory Group Governance System Training) and GRT (Group Recognition Test); Streamlined IT process for KYC document uploads Transformation Fully automated sanction process with tight workflow from CB $\overline{\mathbf{A}}$ investigation and document printing to sanction Advanced analytics Regular advance and overdue collections; Enabled all required \checkmark MIS ✓ Loan Management Provisions for Claims settlement. Write-offs and other nuances already built into the system; Configurable product schemes and System fee structures \checkmark MIS reports on portfolio with drill down facilities enabled; Stable & scalable Configurable Chart of Accounts with no requirement for a infrastructure dedicated ERP Implementing HRMS to streamline and automate all payroll $\overline{\mathbf{A}}$ processes **Data Security & HRMS** Attendance and leave management processes to be **Business Continuity** standardized and conducted completely via the system

Future State

To build Rs.15,000 crs on-book Microfinance AUM by FY25

Particulars	FY22	FY23	FY25
No. of Branches	1,120	1,120	1,500
Customers (In Lakhs)	23.5	28	40
Disbursement (Rs. Crs)	3,373	8,100	18,000
Average borrower indebtedness	32,000	33,000	47,800
AUM (Rs. Crs)	6,581	9,243	18,164



Company :

Spandana Sphoorty Financial Limited CIN: L65929TG2003PLC040648

www. spandanasphoorty.com

THANK YOU

