Godrej Properties Limited Regd.Office: Godrej One,

5<sup>th</sup> Floor, Pirojshanagar, Eastern Express Highway, Vikhroli (E), Mumbai- 400 079.India

Tel.; +91-22-6169 8500 Fax: +91-22-6169 8888

Website: www.godrejproperties.com

CIN: L74120MH1985PLC035308

May 03, 2022

**BSE Limited** 

Phiroze Jeejeebhoy Towers, Dalal Street, Mumbai – 400 001

The National Stock Exchange of India Limited

Exchange Plaza, Plot No. C/1, G Block, Bandra Kurla Complex, Bandra (East) Mumbai – 400 051

Ref: Godrej Properties Limited

BSE - Script Code: 533150, Scrip ID - GODREJPROP

BSE - Security Code - 959822 - Debt Segment

NSE - GODREJPROP

Sub: Investors Presentation & Press Release

Dear Sir/Madam,

Please find enclosed the Investors' Presentation and the Press Release on the audited financial results for the quarter and year ended March 31, 2022.

This is for your information and records.

Thank you,

Yours truly,

For Godrej Properties Limited

Ashish Karyekar

Company Secretary & Compliance Officer

Encl. as above



## RESULTS PRESENTATION

FOURTH QUARTER, FINANCIAL YEAR 2022



## DISCLAIMER

Some of the statements in this communication may be 'forward looking statements' within the meaning of applicable laws and regulations. Actual results might differ substantially or materially from those expressed or implied. Important developments that could affect the Company's operations include changes in industry structure, significant changes in political and economic environment in India and overseas, tax laws, import duties, litigation and labor relations

# AGENDA

Overview 01

FY22 Highlights 02

Q4 FY22 Operational Highlights 03

Q4 FY22 Financial Highlights 04

Annexure 05

### GODREJ GROUP

- Established in 1897
- \$6 billion in annual revenue
- 1.1 billion people globally use a Godrej product<sup>1</sup>
- Godrej ranks amongst the most trusted Indian brands<sup>2</sup>
- \$2.4 billion brand valuation by Interbrand<sup>3</sup>
- Amongst India's most diversified and trusted conglomerates
- Real estate is a key growth business for the Group

- 1. Godrej Group internal study
- 2. The Brand Trust Report 2019
- 3. Interbrand study done in 2019

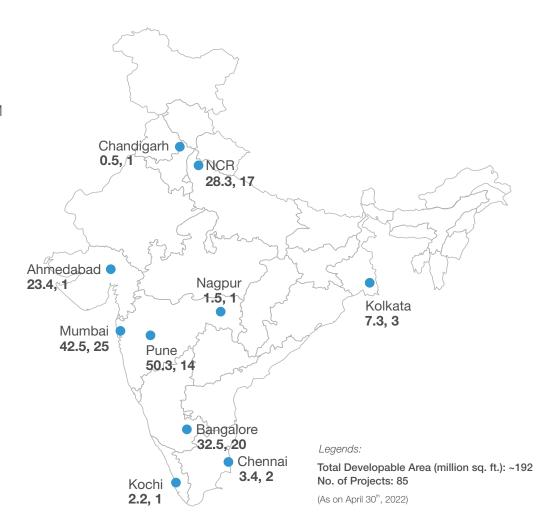
### Value Creation Track Record

Particulars	21 year CAGR in stock price	₹1 invested in June 2001 is now worth
BSE Sensex	15%	17
Godrej Consumer Products	27%	151
Godrej Industries	27%	155

Note: CAGR calculated for opening prices as of 18th June, 2001 when GCPL and GIL were demerged and publicly listed

## GODREJ PROPERTIES

- Established in 1990
- India's largest real estate developer by booking value in FY21
- Successfully delivered ~24 million sq. ft. of real estate in the past five years
- ~192 million sq. ft. of saleable area across India
- Differentiated asset-light business model
- Over 350 awards received in the last 5 years



## STRENGTHS

Godrej Brand	<ul> <li>1.1 billion people globally use a Godrej product¹</li> <li>Godrej Properties ranked as the most trusted real estate brand in the 2019 Brand Trust Report</li> <li>GPL brings the Godrej brand's reputation for trust, quality and corporate governance to the real estate sector</li> </ul>
Effective Land Sourcing Model	<ul> <li>Competitive advantage in executing joint development projects</li> <li>Capital efficient and high ROE development model</li> </ul>
Strong Project Pipeline	<ul> <li>Added 42 residential projects with ~88 million sq. ft. saleable area since FY2018<sup>2</sup></li> <li>Access to Group's land bank across India (e.g. Vikhroli)</li> </ul>
Sales and Execution Capability	<ul> <li>India's largest developer by residential sales in FY21</li> <li>Successfully delivered ~24 million sq. ft. of real estate in the past five years</li> </ul>
Access to Capital	<ul> <li>Confidence of capital markets demonstrated by sector leading stock performance since IPO</li> <li>Lowest bank funding rates in the sector</li> </ul>
Sustainability Leadership	<ul> <li>Ranked #1 amongst listed global residential developers in 2020 and 2021 by the Global Real Estate Sustainability benchmark (GRESB)</li> <li>GPL is one of the five founding members of the Sustainable Housing Leadership Consortium (SHLC), which aims to drive sustainability in India's housing market</li> <li>GPL committed to have all its projects third-party certified as green buildings in 2010</li> </ul>

<sup>1.</sup> Based on Godrej Group\* Internal Study

<sup>2.</sup> Total saleable area under projects, irrespective of the revenue / profit / area sharing arrangement as on 31st March 2022

## STOCK PERFORMANCE

An investment into GPL's IPO would be worth ~ 8x an identical investment into the BSE Realty Index

### Value Creation Track Record

Particulars	12 year CAGR in stock price	₹1 invested in January 2010 is now worth
BSE Sensex	10.3%	3.34
Godrej Properties	17.6%	7.28
BSE Realty Index	-0.4%	0.95

Note: CAGR calculated for prices as on 4<sup>th</sup> January, 2010 and 31<sup>st</sup> March, 2022

# AGENDA

Overview 01

FY22 Highlights **02** 

Q4 FY22 Operational Highlights 03

Q4 FY22 Financial Highlights 04

Annexure 05

### FY22 HIGHLIGHTS

### Sales Highlights

- Booking value of INR 7,861 crore for FY22, highest ever sales in a financial year by GPL despite the severe impact of COVID-19 second wave in Q1 FY22
- Launched 16 new projects/phases in FY22

### Business Development

- Added 6 new residential projects (2 in NCR, 2 in Bangalore and 1 each in MMR and Pune) with a saleable area of ~9.3 million sq. ft.
- Post Q4 FY22, added a new residential project in Nagpur with a saleable area of ~1.5 million sq. ft.

## Cashflow and Construction Highlights

- Highest ever annual residential collection of INR 6,907\* crore in FY22, despite H1 FY22 collection (INR 2,745<sup>#</sup> crore) being severely impacted by the second wave of COVID
- Delivered ~6.41 million sq. ft. across 5 cities in FY22

### Commercial Project Update

- Leased over 1 lakh sq. ft. at Godrej Two in FY22 at a weighted average monthly rent of INR 160 per sq. ft. of leasable area
- With an expected pickup in economic recovery, we expect leasing to gain traction in FY23

### **ESG/CSR** Initiatives

- GPL has continued BOCW Registrations (25,260 till Q4 FY22) for migrant workers and provides support to link to other social benefit government schemes
- As part of our continued focus on waste management, a new project has been added in partnership with Agra Municipal Corporation committing to divert 10,800 tonnes of municipal waste from landfill

### **Other Highlights**

- Ranked #1 amongst listed global residential developers by the Global Real Estate Sustainability Benchmark (GRESB) in the 2021 GRESB Real Estate Assessment report
- 114 awards and recognitions received in FY22

<sup>\*</sup> Includes collection of INR 963 crore in FY22 from projects where GPL is the development manager

<sup>#</sup> Includes collection of INR 441 crore in H1 FY22 from projects where GPL is the development manager

# HIGHEST EVER SALES BY GPL IN A FINANCIAL YEAR - BOOKING VALUE OF INR 7,861 CRORE

- Total booking value in FY22 grew by 17% YoY to INR 7,861 crore
- 5th consecutive year of record annual sales despite industry volatility
- Sales from new launches in FY22 stood at INR 3,036 crore
- Sales from existing inventory stood at INR 4,826 crore (including commercial sales of INR 81 crore)
- Sold 9,121 homes with a total area of 10.8 million sq. ft. in FY22

### Region-wise Sales Breakdown

**NCR** 

Total sales of 3.89 million sq. ft. through sale of 2,034 homes with a booking value of INR 3,250 crore

**MMR** 

Total sales of 1.43 million sq. ft. through sale of 1,440 homes with a booking value of INR 1,707 crore

**PUNE** 

Total sales of 2.99 million sq. ft. through sale of 3,194 homes with a booking value of INR 1,836 crore

### **BANGALORE**

Total sales of 1.64 million sq. ft. through sale of 1,632 homes with a booking value of INR 674 crore

Note: All numbers are for FY22

### **BUSINESS DEVELOPMENT**

Added 6 new residential projects with ~9.33 million sq. ft. of saleable area and high economic interest to GPL in FY22

### Projects added in FY22

Particulars	Saleable Area (million sq. ft.)	Expected Booking Value (INR Cr)	Business Model
Wadala, MMR	1.60	3,250	GPL to construct space for society in lieu of the saleable area
Sarjapur 5, Bangalore	1.50	900	100% owned project
Connaught Place, NCR	0.13	650	DM - 10% of Revenue & Profit Sharing - 50%
Sonipat, NCR	1.00	750	Profit Share – 51%
Bannerghatta Road, Bangalore	3.40	2,000	100% owned project; 4.8% area share to the landowner
Pimpri-Chinchwad, Pune	1.70	1,400	100% owned project
Total	9.33	8,950	

### Projects added post Q4 FY22

Particulars	Saleable Area (million sq. ft.)	Expected Booking Value (INR Cr)	Business Model
Nagpur	1.52	575	100% owned project

## CONSTRUCTION HIGHLIGHTS

### Delivered ~6.4 million sq. ft.\* across 5 cities in FY22



Godrej Hillside 1 & 2, Pune 0.84 million sq.ft.



Godrej Aqua, Bangalore 0.78 million sq.ft.



Godrej City, MMR 0.70 million sq.ft.



Godrej Eternity, Bangalore 0.54 million sq.ft.



Godrej Elements, Pune 0.49 million sq.ft.



Godrej Avenues Phase 2, Bangalore 0.36 million sq.ft.



Godrej Azure Phase 2, Chennai 0.21 million sq.ft.

<sup>\*</sup>Plotted development projects which received OC

<sup>•</sup> Godrej Woodland, Bangalore - 1.29 million sq.ft.

<sup>•</sup> Godrej Retreat, NCR - 0.81 million sq.ft.

<sup>•</sup> Godrej Wood Park, Pune - 0.28 million sq.ft.

### GLOBAL RECOGNITION FOR SUSTAINABILITY INITIATIVES

Ranked #1 amongst listed residential developers globally by GRESB (Global Real Estate Sustainability Benchmark)

Godrej Properties

GRESB Development Benchmark Report

GRESB Development Benchmark Report

GRESB Development Benchmark Report

GRESB Development Benchmark Report

GRESB Score within Residential / Listed

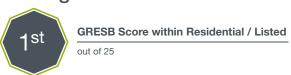
Location: India
Property Type: Residential: MultiFamily: High-Rise Multi-Family

GRESB Score within Residential / Listed

out of 25

- GRESB is an industry-driven organization committed to rigorous and independent evaluation of the sustainability performance of real estate assets across the globe. It widely recognized as the global standard for portfolio-level ESG reporting and benchmarking
- GRESB data is used by more than 200 institutional investors, listed property companies and fund managers and is backed by all leading international real estate associations and industry bodies. It provides investors the tools to benchmark their investments against each other based on property type, country and regional peer groups

### Rankings



### **ESG Breakdown**



### AWARDS AND RECOGNITIONS

### GPL received 114 awards in FY22, highest ever for the company

#### **ILLUSTRATIVE LIST OF AWARDS**

#### **GODREJ PROPERTIES**

- India's Top Builder
   Gold Award 16<sup>th</sup> Construction World Architect and Builder Awards 2021
- Brand Leadership
   Gold Award Track2Realty's BrandXReport 2020-21
- Residential Project- Developer (Non-Metro)
   The Economic Times Real Estate Awards EAST

#### PROJECT AWARDS

- The Trees Godrej Origin, MMR | The Trees Residence 1 & 2, MMR Platinum IGBC Green residential society rating system rating
- Godrej Retreat, NCR
   Plotted Development of the year 13<sup>th</sup> Realty+ Excellence Awards 2021
   NORTH
- Godrej Meridien, NCR
   Design Project of the year 13<sup>th</sup> Realty+ Excellence Awards 2021 NORTH
- Godrej South Estate, NCR
   Luxury Project of the year 13<sup>th</sup> Realty+ Excellence Awards 2021 NORTH
- Godrej Seven, Kolkata
   Residential Project Mid Segment (Non-Metro) The Economic Times
   Real Estate Awards
- Godrej Nature+, NCR | Godrej Habitat, NCR | Godrej 101, NCR | Godrej Hillside, Pune | Godrej Boulevard, Pune
   Platinum Award - Grow Care India Safety Awards 2021
- Godrej Meridien, NCR | Godrej Green Cove, Pune | Godrej Nurture, Pune | Godrej Urban Park, MMR
   Platinum Award - Apex India Foundation Safety Award
- Godrej RKS, MMR | Godrej Seven, Kolkata | Godrej Woods, NCR |
   Godrej Reserve, Bangalore | Godrej Green Cove, Pune

Gold Award - Grow Care India Safety Awards 2020

Godrej Woods, NCR | Godrej South Estate, NCR | Godrej Nest, NCR | Godrej Green Vistas, Pune | Godrej Seven, Kolkata
 Gold Award - Apex India Foundation Safety Award

### FOCUS ON SUSTAINABILITY AND CSR INITIATIVES

ESG PERFORMANCE (Environmental, Social and Governance)

Corporate Social Responsibility)

**CSR IMPACT** 

### **ESG Ratings**

- Godrej Properties ranked #1 amongst listed global residential developers by the Global Real Estate Sustainability Benchmark, (GRESB) for a second consecutive year
- GPL leads the ESG ratings for real estate sector in India in CRISIL Ltd.'s ESG report

### Green Building Certifications

- As on Q4 FY22, 90,23% of GPL project portfolio\* is certified under credible external green rating systems such as the Indian Green Building Council (IGBC), Leadership in Energy and Environmental Design (LEED), and Green Rating for Integrated Habitat Assessment (GRIHA)
- GPL was awarded as the winner for the 8th IGBC Green Champion Award under the rating 'Organization leading the Healthy Building Movement
- Godrej Two and Godrej Origins received Platinum level certification under IGBC rating system
- The Trees Residences 1 & 2 and Godrej Origins received Platinum level certification under IGBC Green Residential Societies (Post-Handover)
- The Trees Residences 1 & 2 has also received a commendation in IGBC Performance Challenge Award for Green Built Environment 2021

### Workers' Health & Wellbeing

- GPL has continued BOCW Registrations (25,260 till Q4 FY22) for migrant workers and provides support to link to other social benefit government schemes by partnering with new NGOs in Rajasthan, Maharashtra, Haryana and Uttar Pradesh
- Through continuous support to creches PAN India, GPL has reached out to 1515 children in Gurgaon, Udaipur, Bangalore, Ahemdabad and Pune.

### Minimize Waste to Landfill

- 4,430 tonnes of waste has been diverted from landfill through our Integrated Decentralized Solid waste Management in Bhubaneswar Municipal Corporation [BMC]
- 1,091 tonnes of waste has been diverted from landfill until Q4 FY22 through our Integrated Decentralized Solid waste Management project in Konark and 1.100 tonnes of waste diverted from landfill through Decentralized Solid waste Management project in Batala
- As part of our continued focus on waste management, a new project has been added in partnership with Agra Municipal Corporation committing to divert 10.800 tonnes of municipal waste from landfill

### **Voluntary Carbon** Sequestration

- The VCS SALM Project, implemented by Godrej Properties Ltd., in the Beed district of Maharashtra, has been registered under Verified Carbon Standard, as a climate change mitigation and adaptation programme. This is the first project from India to get registered on the VCS platform. It has an estimated Annual Emission Reduction of 21,633 TCO2e
- 135,750 saplings have been planted using the Miyawaki method in Gujarat and additionally 50,800 saplings are planted under community farmers model in Uttarakhand, which has a total potential to sequestrate approximately 2,540 TCO2e
- In our new pilot project for Crop Residue Management in Gurdaspur district in Punjab, farmers from across 8 villages were mobilized to manage their agricultural waste across 955.6 hectares. This avoidance of stubble burning accounts for emissions reduction of 500 TCO2e

<sup>\*</sup>Few projects are excluded from the portfolio boundary since they have been initiated/developed before our commitment towards delivering green buildings. Also, all plotted development projects are excluded as no suitable green building certification is available for such developments

# AGENDA

Overview 01

FY22 Highlights 02

Q4 FY22 Operational Highlights 03

Q4 FY22 Financial Highlights 04

Annexure 05

### Q4 FY22 OPERATIONAL HIGHLIGHTS

### Sales Highlights

- GPL's best ever quarter for sales booking value stood at INR 3,248 crore
- 23% YoY growth and 111% QoQ growth in booking value
- 9 new project/phase launches across 5 cities
- Godrej Woods in Noida clocked sales of over INR 1,650 crore within a year of its launch, making it GPL's most successful residential project launch by booking value

### Business Development

- Added three new residential projects in NCR, Bangalore and Pune with a combined saleable area of
   6.1 million sq. ft. in Q4 FY22
- Post Q4 FY22, added a new residential project in Nagpur with a saleable area of ~1.5 million sq. ft.

## Cashflow and Construction Highlights

- Total operating cashflow of INR 2,886\* crore in Q4 FY22
- Delivered ~5.84 million sq. ft. across 5 cities in Q4 FY22

### **ESG/CSR** Initiatives

- GPL has continued BOCW Registrations (25,260 till Q4 FY22) for migrant workers and provides support to link to other social benefit government schemes
- As part of our continued focus on waste management, a new project has been added in partnership with Agra Municipal Corporation committing to divert 10,800 tonnes of municipal waste from landfill

### Other highlights

• 39 awards and recognitions received in Q4 FY22 and a total of 114 awards in FY22

<sup>\*</sup> Includes collection of INR 312 crore from projects where GPL is the development manager

### SALES HIGHLIGHTS

Particulars	Q4 FY22	Q4 FY21	Growth	Q3 FY22	Growth	FY22	FY21	Growth
Area Sold ( sq. ft.)	4,235,271	4,176,803	1%	2,216,214	91%	10,837,043	10,813,774	0%
Booking Value (INR Cr)	3,248	2,632	23%	1,541	111%	7,861	6,725	17%

### Strong response to new project/phase launches

### Godrej Woods Phase 3, NCR

- Launched in March 2022
- Total sales stood at 320,675 sq. ft. with a booking value of INR 384 crore

### Godrej Meadows Phase 2, Pune

- Launched in January 2022
- Total sales stood at 350,451 sq. ft. with a booking value of INR 246 crore

### Orchard @ Godrej Seven, Kolkata

- Launched in March 2022
- Total sales stood at 292,283 sq. ft. with a booking value of INR 136 crore

### Godrej Sky Greens, Pune

- Launched in January 2022
- Total sales stood at 457,003 sq. ft. with a booking value of INR 282 crore

### Godrej Park Retreat, Bangalore

- Launched in March 2022
- Total sales stood at 385,633 sq. ft. with a booking value of INR 244 crore

### Godrej Riviera, MMR

- Launched in March 2022
- Total sales stood at 150,102 sq. ft. with a booking value of INR 107 crore

### Godrej Retreat Phase 2, NCR

- Launched in February 2022
- Total sales stood at 396,301 sq. ft. with a booking value of INR 281 crore

### Grandeur @ Godrej Meridien, NCR

- Launched in February 2022
- Total sales stood at 226,756 sq. ft. with a booking value of INR 206 crore

### Retreat @ Godrej Prakriti, Kolkata

- Launched in March 2022
- Total sales stood at 260,000 sq. ft. with a booking value of INR 98 crore

## SALES HIGHLIGHTS (Contd.)

### Region-wise Sales Breakdown

NCR

Total sales of 1.57 million sq. ft. through sale of 1,046 homes with a booking value of INR 1,372 crore

### **MMR**

Total sales of 0.49 million sq. ft. through sale of 315 homes with a booking value of INR 556 crore

### **PUNE**

Total sales of 1.11 million sq. ft. through sale of 1,318 homes with a booking value of INR 770 crore

### **BANGALORE**

Total sales of 0.68 million sq. ft. through sale of 624 homes with a booking value of INR 366 crore

## PROJECT BOOKING

Particulars	Booking	Area (sq. ft.)	Booking Va	alue (INR Cr)	
Residential Projects	Q4 FY22	FY22	Q4 FY22	FY22	
Godrej Woods, NCR	381,946	1,117,203	460	1,259	
Godrej Meridien, NCR	335,088	441,762	304	395	
Godrej Meadows, Pune	427,246	748,376	298	515	
Godrej Sky Greens, Pune	450,640	450,640	282	282	
Godrej Retreat, NCR	381,289	380,675	281	281	
Godrej Park Retreat, Bangalore	385,633	385,633	244	244	
Godrej Seven, Kolkata	292,283	370,752	136	173	
Godrej Riviera, MMR	150,102	150,102	107	107	
Godrej RKS, MMR	41,897	87,254	104	212	
Godrej Urban Park, MMR	53,871	116,306	99	273	
Godrej Prakriti, Kolkata	216,698	216,698	99	99	
Godrej Bayview, MMR	36,703	131,563	69	255	
Godrej Golf Links, NCR	75,274	297,012	67	226	
Godrej Nest/Nurture <sup>1</sup> , NCR	106,299	322,732	64	189	
Godrej Palm Retreat <sup>1</sup> , NCR	76,974	471,780	57	354	
Godrej Exquisite, MMR	44,679	166,095	56	212	
Godrej Hill Retreat, Pune	60,876	698,846	54	455	
Others <sup>2</sup>	672,226	4,153,014	443	2,251	
Total	4,189,727	10,706,441	3,222	7,781	

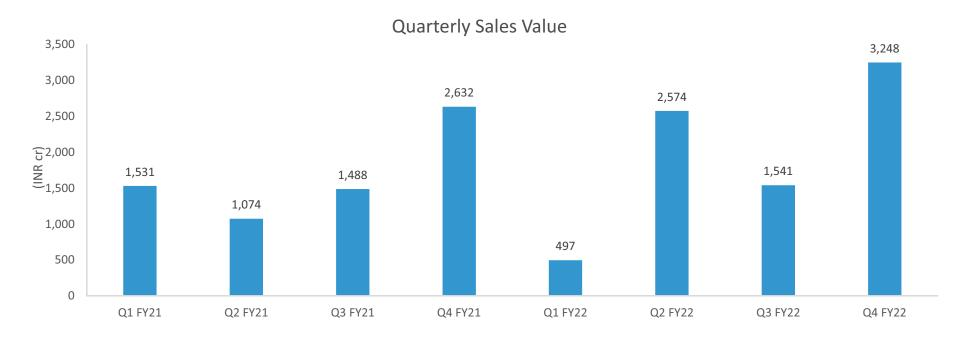
<sup>1.</sup> GPL is the development manager for the project

<sup>2.</sup> Includes cancellations in certain projects

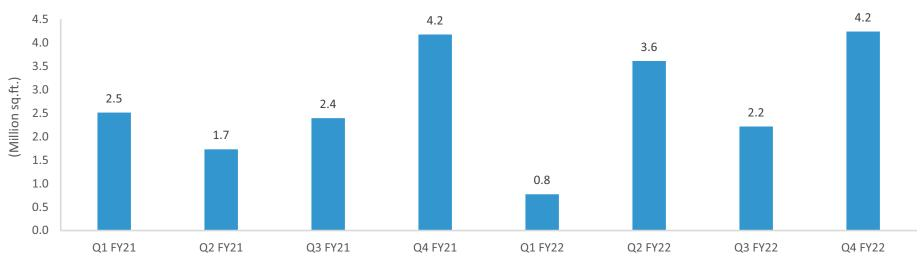
## PROJECT BOOKING (Contd.)

Particulars	Booking Area (sq. ft.)		Booking Value (INR Cr)	
Commercial Projects	Q4 FY22	FY22	Q4 FY22	FY22
Godrej Eternia, Chandigarh	25,266	77,826	18	59
Godrej Genesis, Kolkata	20,278	52,776	8	22
Total	45,544	130,602	26	81
Grand Total	4,235,271	10,837,043	3,248	7,861

### QUARTERLY SALES TREND







### BUSINESS DEVELOPMENT

### Added 3 new projects with saleable area of ~6.10 million sq. ft. in Q4 FY22

### Sonipat, NCR

- Spread across 50 acres, this project will offer approximately 1.0 million sq. ft. of plotted residential development, offering attractive plot sizes along with exceptional lifestyle amenities
- The expected revenue potential from the project is approximately INR 750 crore
- GPL's economic interest is 51% of profit

### Bannerghatta Road, Bangalore

- The project is an outright purchase of land in the residential micro-market of Bannerghatta Road in South Bangalore
- Spread over 33 acres, the project will offer approximately 3.4 million sq. ft. of saleable area with an estimated revenue potential of approximately INR 2,000 crore
- It is a 100% owned project with 4.8% area share to the landowner

### Pimpri-Chinchwad, Pune

- The project is an outright purchase of land in the residential micro-market of Pimpri-Chinchwad in Pune
- Spread over 9 acres, the group housing project will offer approximately 1.7 million sq. ft. of saleable area with an estimated revenue potential of approximately INR 1,400 crore
- It is a 100% owned project

## BUSINESS DEVELOPMENT (Contd.)

### Existing project update

### Godrej Tranquil, MMR

#### GPL Economic Interest: DM – 11% of Revenue

- GPL has extended its existing arrangements with Shivam Realty to develop a residential group housing project at Kandivali
- The site is strategically located with easy access to the Western Express Highway offering a well-developed social and civic infrastructure with multiple schools, hospitals, retail malls, residential and commercial spaces in close proximity
- The project is an extension of Godrej Tranquil and Godrej Nest and will offer approximately 0.7 million sq. ft. of saleable area with an
  estimated revenue potential of approximately INR 1,000 crore

### Godrej 24, Bangalore

#### GPL Economic Interest: DM - 11% of Revenue

- GPL and the JVP have jointly decided to terminate the partnership for future phases of development
- Consequently, GPL will be involved only in the current phase of the project as the development manager

### Post Q4 FY22 - Added a new project with saleable area of ~1.5 million sq. ft.

### Nagpur Plotted, Nagpur

- Spread across 58 acres, this project will offer approximately 1.5 million sq. ft. of plotted residential development, offering attractive plot sizes
- The estimated revenue potential from the project is approximately INR 575 crore
- It is a 100% owned project

### LAUNCH TRACKER FY22

# Launch timings are dependent on receipt of regulatory approvals and can be delayed substantially beyond initial expectations

New Project Launches Planned in FY22					
Project	City	Status	Launch Area*		
Godrej Ananda (Bagalur)	Bangalore	<b>\</b>	0.74		
Godrej Park Retreat (Sarjapur 4)	Bangalore	<b>\</b>	0.97		
Ashok Vihar	NCR	<b>~</b>	0.70		
Whitefield Phase 1	Bangalore		1.01		
Hinjawadi 1	Pune	<b>/</b>	0.42		
Kolshet	MMR	<b>/</b>	0.64		
Sanpada	MMR	<b>/</b>	0.39		
Godrej Bayview	MMR	•	0.51		
Godrej Riviera	MMR	•	0.60		
Total			5.98		

New Phase Launches Planned in FY22					
Project	City	Status	Launch Area*		
Godrej Woods Phase 2	NCR		0.83		
Godrej Hill Retreat (Hillside 5)	Pune		0.80		
Godrej Serenity (Sector 33 Phase 2)	NCR		0.56		
Godrej Meadows (Hillside 6)	Pune		0.71		
Orchard @ Godrej Seven	Kolkata		0.56		
Godrej Sky Greens (Manjari 3)	Pune		0.77		
Godrej Meadows Phase 2 (Hillside 7)	Pune		0.49		
Bliss @ Godrej Palm Retreat	NCR		0.45		
Retreat @ Godrej Prakriti	Kolkata		0.43		
Mamurdi Phase 5	Pune	<b>/</b>	0.65		
Manjari 4	Pune	<b>/</b>	0.64		
Joka Phase 2B	Kolkata	<b>/</b>	0.56		
Okhla Tower 1	NCR	<b>/</b>	0.22		
GGL Phase 6	NCR	<b>/</b>	0.72		
Godrej Woods Phase 3	NCR		0.85		
Godrej Retreat Phase 2	NCR		0.52		
#Grandeur @ Godrej Meridien	NCR		0.28		
Total					

<sup>\*</sup> in million sq. ft. 

Launched 
On - Track 
Delayed 
New Project/Phase Added 
New Project/Phase Added 
Launched

## LAUNCH TRACKER FY23

# Launch timings are dependent on receipt of regulatory approvals and can be delayed substantially beyond initial expectations

New Project Launches Planned in FY23					
Project	City	Status	Launch Area*		
Hinjawadi Ph 1	Pune	<b>\</b>	0.53		
Wadala	MMR		1.63		
Thane	MMR	/	0.65		
Connaught Place	NCR	<b>/</b>	0.13		
Whitefield	Bangalore	<b>/</b>	2.45		
Nagpur Ph 1	Nagpur	/	0.81		
Ashok Vihar	NCR	<b>/</b>	0.70		
Sonipat	NCR	<b>/</b>	1.07		
Matunga	MMR	<u> </u>	0.18		
Bannerghatta Road Ph 1	Bangalore	<b>/</b>	1.08		
Sarjapur 5 Ph 1	Bangalore	<u> </u>	1.08		
Total			10.30		

New Phase Launches Planned in FY23				
Project	City	Status	Launch Area*	
Okhla Tower 1	NCR	<b>/</b>	0.35	
Godrej Garden City Ph 11	Ahmedabad		1.40	
Mahalunge Ph 8	Pune		0.51	
Mamurdi Ph 5	Pune		1.10	
Hinjawadi Ph 2	Pune		0.53	
Manjari 4	Pune		0.64	
Godrej Ananda Ph 2	Bangalore		1.53	
Joka Ph 2B	Kolkata	<b>/</b>	0.57	
Keshavnagar Ph 3	Pune	<b>/</b>	0.85	
Mamurdi Town Centre	Pune	<b>/</b>	0.13	
GGL Ph 6	NCR	<b>/</b>	0.72	
Sarjapur 4 Ph 2	Bangalore	<b>/</b>	0.69	
Hinjawadi Ph 3	Pune	<b>/</b>	0.61	
Ashok Vihar Ph 2	NCR	<b>/</b>	0.99	
Godrej Palm Retreat Cluster D	NCR	<b>/</b>	0.46	
Total 1				

<sup>\*</sup> in million sq. ft. 🗸 Launched 🗸 On - Track 🗸 Delayed • New Project/Phase Added • New Project/Phase Added & Launched

## CONSTRUCTION HIGHLIGHTS

### Delivered ~5.8 million sq. ft.\* across 5 cities in Q4 FY22



Godrej Hillside 1 & 2, Pune 0.84 million sq.ft.



Godrej Aqua, Bangalore 0.78 million sq.ft.



Godrej City, MMR 0.70 million sq.ft.



Godrej Eternity, Bangalore 0.54 million sq.ft.



Godrej Avenues Phase 2, Bangalore 0.36 million sq.ft.



Godrej Azure Phase 2, Chennai 0.21 million sq.ft.

<sup>\*</sup>Plotted development projects which received OC

<sup>•</sup> Godrej Woodland, Bangalore - 1.29 million sq.ft.

<sup>•</sup> Godrej Retreat, NCR - 0.81 million sq.ft.

<sup>•</sup> Godrej Wood Park, Pune - 0.28 million sq.ft.

# AGENDA

Overview 01

FY22 Highlights 02

Q4 FY22 Operational Highlights 03

Q4 FY22 Financial Highlights **14** 

Annexure 05

## CONSOLIDATED FINANCIAL STATEMENTS - P & L

(INR Cr)

Particulars	Q4 FY2022	Q4 FY2021	% Change	Q3 FY2022	% Change	FY2022	FY2021	% Change
Total Income	1,476	508	191%	399	270%	2,397	1,217	97%
Adjusted EBITDA*	439	-72	710%	121	261%	750	150	399%
EBITDA**	403	-79	611%	115	250%	705	119	494%
Profit before tax	354	-125	384%	68	421%	516	-86	703%
Net Profit after tax	260	-192	236%	39	568%	352	-189	286%

Total Income = Sales & Operating Income + Other Income + Share of profit in Joint Venture

PBT = PBT + share of profit in Joint Venture

Note: All Numbers as per Ind AS

<sup>\*</sup>Adjusted EBITDA = EBITDA + interest included in cost of sale

<sup>\*\*</sup>EBITDA = PBT + Interest + Depreciation + Share of profit in Joint Venture

## CONSOLIDATED FINANCIAL STATEMENTS - CASHFLOW

(INR Cr)

Notes	Particulars	Q4 FY22	FY22
	Operating cashflow		
	Total operating cash inflow	2,886	7,771
Α	Operating cash outflow		
	Construction and related outflow	-986	-3,220
	Other project related outflow	-854	-2,789
	Total operating cash outflow	-1,841	-6,009
	Net operating cashflow	1,045	1,761
	Financial cashflow		
В	Interest and corporate taxes	-166	-686
	Net financial cashflow	-166	-686
	Capital cashflow		
С	Land & approval related outflow	-566	-1,735
O	Advance to JV partners and others	-1	-214
	Net capital cashflow	-567	-1,948
D	Adjustment for JV projects	-450	-260
(A+B+C+D)	Total net GPL cashflow	-138	-1,133
E	Other Ind AS Adjustments	-16	85
(A+B+C+D+E)	(Increase)/Decrease in Net Debt under Ind AS	-153	-1,048

Note: Total operating cash inflow includes gross collection for DM projects and Other project related outflow includes JVP share of collection for DM projects

## CONSOLIDATED FINANCIAL STATEMENTS - BS

(INR Cr)

Sr. No	Particulars	As on 31.03.2022	As on 31.03.2021
Α	Assets	Unaudited	Audited
1	Non Current assets		
а	Property, Plant & Equipment	104.62	101.51
b	Right-of-Use Asset	24.73	27.83
С	Capital Work-in-Progress	339.49	229.25
d	Investment Property	34.03	23.17
е	Goodwill on consolidation	0.04	0.04
f	Other intangible assets	19.54	21.94
g	Intangible assets under development	0.79	0.10
h	Equity accounted investees	804.22	824.24
i	Financial assets		
	Other Investments	719.66	698.93
	Trade Receivables	173.22	71.71
	Loans	43.81	-
	Other non – current financial assets	8.94	782.01
j	Deferred tax assets (net)	307.74	288.93
k	Income tax assets (net)	76.43	68.71
	Other non-current non-financial assets	50.77	33.21
	Total non-current assets	2,708.03	3,171.58
2	Current assets		
а	Inventories	5,668.31	4,801.41
b	Financial assets		
	Investments	3,359.08	3,719.39
	Trade receivables	191.69	250.73
	Cash and cash equivalents	179.08	268.71
	Bank balances other than above	1,159.43	404.54
	Loans	2,552.67	2,242.38
	Other current financial assets	1,224.10	987.21
С	Other current non-financial assets	761.17	399.15
	Total current assets	15,095.53	13,073.52
	Total Assets	17,803.56	16,245.10

## CONSOLIDATED FINANCIAL STATEMENTS - BS

(INR Cr)

Sr. No	Particulars	As on 31.03.2022	As on 31.03.202
В	Equity and Liabilities	Unaudited	Audited
1	Equity		
а	Equity share capital	138.99	138.97
b	Other equity	8,536.40	8,180.65
С	Non-controlling interest	-1.82	-
	Total Equity	8,673.57	8,319.62
2	Liabilities		
2.1	Non Current Liabilities		
а	Financial liabilities		
	Borrowings	1,000.00	1,000.00
	Lease Liabilities	18.16	21.79
	Other Non - Current Financial Liabilities	78.44	121.11
b	Deferred tax liabilities (Net)	-	0.02
С	Provisions	17.53	14.95
	Total Non-Current Liabilities	1,114.13	1,157.87
2.2	Current Liabilities		
а	Financial liabilities		
	Borrowings	4,169.82	3,563.26
	Lease Liabilities	8.25	7.49
	Trade payables		
	Total Outstanding Dues of Micro Enterprises and Small Enterprises	41.86	21.57
	Total Outstanding Dues of Creditors other than Micro Enterprises and Small Enterprises	2,212.24	1,880.13
	Other Current Financial Liabilities	454.27	347.50
b	Other Current Non Financial Liabilities	1,080.87	905.39
С	Provisions	38.77	33.19
d	Current Tax Liabilities (Net)	9.78	9.08
	Total Current Liabilities	8,015.86	6,767.61
	Total Liabilities	9,129.99	7,925.48
	Total Equity and Liabilities	17,803.56	16,245.10

## FINANCIAL ANALYSIS

### **Profitability Indicators**

Particulars	Q4 FY2022	Q4 FY2021	Q3 FY2022	FY2022	FY2021
Adjusted EBITDA / Total Income*	29.7%	-14.2%	30.4%	31.3%	12.3%
EBITDA / Total Income**	27.3%	-15.5%	28.8%	29.4%	9.8%
PBT Margin %	24.0%	-24.6%	17.0%	21.5%	-7.0%
Net Profit Margin %#	17.5%	-37.7%	9.8%	14.6%	-15.6%

### Leverage Indicators

Particulars	As on 31 <sup>st</sup> March 2022	As on 31 <sup>st</sup> December 2021	As on 31 <sup>st</sup> March 2021
Net Debt (INR Cr)	463	313	-582
Networth (INR Cr)	8,674	8,414	8,320
Net Debt / Equity Ratio	0.05	0.04	-0.07
Average Borrowing Cost (YTD)	5.95%	6.30%	6.75%

Note: All Numbers as per Ind AS

<sup>\*</sup>Adjusted EBITDA = EBITDA + interest included in cost of sale
\*\*EBITDA = PBT + Interest + Depreciation + Share of profit in Joint Venture

<sup>#</sup>Net profit after minority interest

# AGENDA

Overview 01

FY22 Highlights 02

Q4 FY22 Operational Highlights 03

Q4 FY22 Financial Highlights 04

Annexure 05

Sr. No.	Project Name	Location	Asset Class	Est. Saleable Area (mn sq. ft.)	Ind AS Classification	Business Model	Status
1	Godrej Garden City*	Ahmedabad	Residential	14.80	Own	Phase I to IV: Area Based - 73.6% Phase V: Revenue Based - 67.6% Phase VI: onwards - 17% of Revenue	Ongoing
2	Devanahalli 1	Bangalore	Residential	5.00	JV	Profit Share - 50%	Forthcoming
3	Godrej Woodland	Bangalore	Residential	0.60	Own	100% owned project	Ongoing
4	Godrej ECity	Bangalore	Residential	0.06	DM	DM Fee - 11% of Revenue	Ongoing
5	Godrej Reflections	Bangalore	Residential	0.97	JV	GPL holds 20% equity in the project specific company	Ongoing
6	Godrej Eternity	Bangalore	Residential	0.23	JV	GPL holds 25.1% equity in the project specific company	Ongoing
7	Godrej Air	Bangalore	Residential	0.16	JV	Profit Share - 50%	Ongoing
8	Tumkur Road	Bangalore	Residential	0.79	Own	Revenue Based - 78%	Forthcoming
9	Godrej Avenues	Bangalore	Residential	0.01	Own	100% owned project	Ongoing
10	Godrej Aqua	Bangalore	Residential	0.02	Own	100% owned project	Ongoing
11	Godrej 24	Bangalore	Residential	0.57	DM	DM Fee - 11% of Revenue	Ongoing
12	Godrej Royale Woods	Bangalore	Residential	1.57	JV	Profit Share - 55% (for 87.3% of area)	Ongoing
13	Godrej Reserve	Bangalore	Residential	0.05	JV	Profit Share - 21.7%	Ongoing
14	Godrej Nurture	Bangalore	Residential	1.36	JV	Profit Share - 50%	Ongoing
15	Godrej Ananda	Bangalore	Residential	3.00	JV	DM - 4.5% of Revenue & Profit Share - 49%	Ongoing
16	Godrej Park Retreat (Sarjapur 4)	Bangalore	Residential	1.66	Own	100% owned project	Ongoing
17	Whitefield	Bangalore	Residential	2.57	Own	100% owned project, 5.4% area share to landlord	Forthcoming

<sup>\*</sup> Primarily a residential project with a portion of commercial saleable area.

Sr. No.	Project Name	Location	Asset Class	Est. Saleable Area (mn sq. ft.)	Ind AS Classification	Business Model	Status
18	Sarjapur 5	Bangalore	Residential	1.50	Own	100% owned project	Forthcoming
19	Bannerghatta Road	Bangalore	Residential	3.61	Own	100% owned project; ~4.8% Area Share to landlord	Forthcoming
20	Godrej Palm Grove	Chennai	Residential	1.76	Own	Area Based - 70% (for 12.57 acres), 68% (for 4.82 acres)	Ongoing
21	Godrej Azure	Chennai	Residential	0.58	JV	Profit Share - 37%	Ongoing
22	Godrej Summit	Gurgaon	Residential	0.02	Own	Area Based - 65%	Ongoing
23(A)	Godrej Aria	Gurgaon	Residential	0.03	JV	Revenue Based - 65% (GPL owns 25.1% of equity in the project specific company)	Ongoing
23(B)	Godrej 101	Gurgaon	Residential	0.06	JV	Revenue Based - 65% (GPL owns 25.1% of equity in the project specific company)	Ongoing
24(A)	Godrej Oasis	Gurgaon	Residential	0.01	Own	Profit Share - 51%	Ongoing
24(B)	Godrej Icon	Gurgaon	Residential	0.11	Own	Profit Share - 51%	Ongoing
25	Godrej Nature+	Gurgaon	Residential	1.75	JV	Profit Share - 40%	Ongoing
26	Godrej Air	New Gurgaon	Residential	1.00	JV	Profit Share - 37.5%	Ongoing
27	Godrej Meridien	Gurgaon	Residential	1.52	JV	GPL owns 20% equity in project specific company	Ongoing
28	Godrej Habitat	Gurgaon	Residential	0.77	Own	Revenue Share - 95%	Ongoing
29	Kochi Project	Kochi	Residential	2.24	Own	Revenue Based - 70%	Forthcoming
30	Godrej Seven	Kolkata	Residential	3.00	JV	Profit Share - 46%	Ongoing
31	Godrej Prakriti	Kolkata	Residential	0.60	Own	100% Owned Project	Ongoing
32	Godrej Platinum	Mumbai	Residential	0.01	DM	DM Fee - 10% of Revenue	Ongoing
33	Godrej Emerald	Mumbai	Residential	1.35	JV	Revenue Based - 64% (GPL holds 20% equity in the project specific company)	Ongoing

Sr. No.	Project Name	Location	Asset Class	Est. Saleable Area (mn sq. ft.)	Ind AS Classification	Business Model	Status
34	Godrej Park	Mumbai	Residential	0.77	Own	Revenue Based - 56.5%	Forthcoming
35	Godrej Vihaa	Mumbai	Residential	1.30	DM	DM Fee - 10% of Revenue	Ongoing
36	Godrej City	Mumbai	Residential	7.55	JV	Profit Based - 35% with upside promote to JV partner above Rs.1,000 GPL PBT per sq.ft.	Ongoing
37	The Trees	Mumbai	Mixed Use	0.04	Own	100% owned project	Ongoing
38	G&B, Vikhroli	Mumbai	Residential	0.80	DM	DM Fee - 10% of Revenue	Forthcoming
39	G&B, Vikhroli	Mumbai	Mixed Use	1.20	DM	DM Fee - 10% of Revenue	Forthcoming
40	G&B Lawkim, Thane	Mumbai	Residential	0.27	JV	Profit Based – 32%	Forthcoming
41	Godrej Tranquil	Mumbai	Residential	1.57	DM	DM Fee - 11% of Revenue	Ongoing
42	Godrej Edenwoods	Mumbai	Residential	0.03	JV	Profit Based - 50% (from 85% of revenue for this project)	Ongoing
43	Godrej Alive	Mumbai	Residential	2.10	DM	DM Fee - 10% of Revenue	Ongoing
44	Bandra	Mumbai	Residential	1.07	Own	Revenue Based - 60%	Forthcoming
45	Godrej Bayview	Mumbai	Residential	0.50	JV	Profit Share - 50%	Ongoing
46	Godrej Exquisite	Mumbai	Residential	0.79	JV	GPL holds 20% equity in the project specific company	Ongoing
47	Godrej RKS	Mumbai	Mixed Use	0.38	Own	100% owned project	Ongoing
48	Godrej Nirvaan	Mumbai	Residential	2.84	JV	Profit Share - 50%	Ongoing
49	Taloja	Mumbai	Residential	7.50	JV	Profit Share - 55%	Forthcoming
50	Thane	Mumbai	Residential	1.64	Own	100% owned project	Forthcoming
51	Godrej Urban Park	Mumbai	Residential	0.61	Own	100% owned project	Ongoing

Sr. No.	Project Name	Location	Asset Class	Est. Saleable Area (mn sq. ft.)	Ind AS Classification	Business Model	Status
52	Worli	Mumbai	Residential	1.27	JV	Profit Share - 50%	Forthcoming
53	Matunga	Mumbai	Residential	0.19	Own	Revenue Sharing - 89%	Forthcoming
54	Godrej Riviera	Mumbai	Residential	2.74	Own	100% owned project	Ongoing
55	Sanpada	Mumbai	Residential	0.39	Own	100% owned project	Forthcoming
56	Wadala	Mumbai	Residential	1.60	Own	GPL to construct space for society in lieu of saleable area	Forthcoming
57	Nagpur Plotted	Nagpur	Residential	1.52	Own	100% owned project	Forthcoming
58	Godrej South Estate	NCR	Residential	1.01	JV	Profit Share - 58%	Ongoing
59	Ashok Vihar	NCR	Residential	3.28	Own	100% owned project	Forthcoming
60	Godrej Retreat	NCR	Residential	0.12	Own	100% owned project	Ongoing
61	Connaught Place	NCR	Residential	0.13	JV	DM - 10% of Revenue & Profit Sharing - 50%	Forthcoming
62	Sonipat	NCR	Residential	1.00	Own	Profit Share - 51%	Forthcoming
63	Godrej Nest	Noida	Residential	2.20	DM	DM Fee - 11% of Revenue	Ongoing
64	Godrej Palm Retreat	Noida	Residential	1.82	DM	DM Fee - 13% of Revenue	Ongoing
65	Godrej Golf Links	Greater Noida	Residential	4.59	JV	Profit Share - 40%	Ongoing
66	Godrej Woods	Noida	Residential	2.46	JV	Profit Share - 49%	Ongoing
67	Bhugaon Township	Pune	Residential	9.44	JV	Share in project specific company 11.09%, Development manager fee Rs 162/sq. ft., Profit sharing if profits exceed certain threshold	Forthcoming
68	Godrej Infinity (Keshavnagar)	Pune	Residential	2.79	JV	Profit Share - 35%	Ongoing
69	Godrej Greens	Pune	Residential	1.05	JV	Profit Share - 40%	Ongoing
70	Godrej Park Greens (Mamurdi)	Pune	Residential	3.32	JV	DM - 6.6% of Revenue & Profit Share - 44%	Ongoing

Sr. No.	Project Name	Location	Asset Class	Est. Saleable Area (mn sq. ft.)	Ind AS Classification	Business Model	Status
71	Hinjawadi	Pune	Residential	10.20	JV		Forthcoming
72	Manjari	Pune	Residential	4.06	JV		Ongoing
73	Kalyani Nagar	Pune	Residential	0.50	JV		Forthcoming
74	Mahalunge	Pune	Residential	4.97	JV	DM - 12.5% of Revenue & Profit Share - 50% at Portfolio level	Ongoing
75	Ahire	Pune	Residential	2.90	JV		Forthcoming
76	Wagholi	Pune	Residential	1.70	JV		Forthcoming
77	Pimpri-Chinchwad	Pune	Residential	1.70	Own	100% owned project	Forthcoming

## B. COMMERCIAL PROJECTS

Sr. No.	Project Name	Location	Asset Class	Est. Saleable/ Leasable Area (mn sq. ft.)	Ind AS Classification	Business Model	Status
1	Godrej Garden City*	Ahmedabad	Residential	2.40	Own	Phase I to IV: Area Based 73.6% Phase V: Revenue Based - 67.6% Phase VI: onwards - 17% of Revenue	Ongoing
2	Hebbal	Bangalore	Commercial	0.67	JV	GPL owns 20% equity in project specific company	Ongoing
3	Indira Nagar	Bangalore	Commercial	1.05	JV	GPL owns 20% equity in project specific company	Ongoing
4	Godrej Eternia	Chandigarh	Commercial	0.28	Own	Revenue Based - 54%	Ongoing
5	Godrej Genesis	Kolkata	Commercial	0.07	Own	Area Based – 62%	Ongoing
6(A)	Godrej Two*	Mumbai	Commercial	1.16	JV	GPL holds 50% equity in project specific company	Ongoing
6(B)	The Trees Hotel & Retail*	Mumbai	Mixed Used	0.34	Own	100% owned project	Ongoing
7	Bhugaon Township*	Pune	Residential	2.36	JV	Share in project specific company 11.09%, Development manager fee INR.162/sq. ft., Profit sharing if profits exceed certain threshold	Forthcoming
8	Godrej Genesis	Pune	Commercial	0.48	Own	Revenue Based - 58%	Forthcoming
9	Koregaon Park	Pune	Commercial	1.50	JV	GPL owns 20% of equity in project specific company	Ongoing
10	Yerwada	Pune	Commercial	0.93	JV	GPL owns 20% of equity in project specific company	Forthcoming
11	Golf Course Road	Gurgaon	Commercial	0.91	JV	GPL owns 12% of equity in project specific company	Ongoing

<sup>\*</sup>Primarily a residential project with a portion of commercial saleable area

# THANK YOU

For further information, please contact:

Rajendra Khetawat Godrej Properties Limited

Tel: +91 22 6169 8500 Fax: +91 22 6169 8888

Email: rajendra@godrejproperties.com



### **GODREJ PROPERTIES LIMITED**

CIN: L74120MH1985PLC035308

Registered and Corporate Office: Godrej One, 5th Floor, Pirojshanagar, Vikhroli (E), Eastern Express

Highway, Mumbai – 400079

### PRESS RELEASE

#### **Consolidated Financials for Q4 FY22 Results**

- GPL's best ever quarter for sales booking value stood at INR 3,248 crore in Q4
   FY22, up 23% YoY and 111% QoQ
- Booking value grew by 17% to INR 7,861 crore in FY22
- Highest ever quarterly and annual residential collections with INR 2,678 crore residential collections in Q4 FY22 and INR 6,907 crore in FY22
- Highest ever quarterly and annual net profit of INR 260 crore and INR 352 crore for Q4 FY22 and FY22, respectively

**Mumbai, May 03, 2022**: Godrej Properties Limited (GPL), a leading national real estate developer, announced its financial results for the fourth quarter ended March 31, 2022.

#### **CORPORATE HIGHLIGHTS:**

#### Sales Highlights

- Q4 FY22 witnessed total booking value growth of 23% YoY and 111% QoQ to INR 3,248 crore with 4.24 million sq. ft. of area sold during the quarter
- FY22 booking value grew by 17% to INR 7,861 crore through total sales of 10.84 million sq. ft.



#### **Business Development**

Added 3 new projects with saleable area of ~6.1 million sq. ft. in Q4 FY22

### Sonipat, NCR

- The project acquisition marks GPL's entry in Sonipat. The site is strategically located, with good connectivity to the Delhi border and national highways and in close proximity to the upcoming educational and industrial hub of Sonipat and offers a well-developed social infrastructure
- Spread across 50 acres, this project will offer approximately 1.0 million sq. ft. of plotted residential development, offering attractive plot sizes along with exceptional lifestyle amenities
- The estimated revenue potential from the project is approximately INR 750 crore
- GPL's economic interest is 51% of profit

#### Bannerghatta Road, Bangalore

- The project is an outright purchase of land in the residential micro-market of Bannerghatta Road in South Bangalore
- The site is strategically located, with excellent connectivity to the Bannerghatta Main Road and the IT/ITES belt in Electronic City and offers an extremely well-developed social and civic infrastructure with multiple schools, hospitals, retail, residential, and commercial spaces in close proximity
- Spread over 33 acres, the project will offer approximately 3.4 million sq. ft. of saleable area with an estimated revenue potential of approximately INR 2,000 crore
- It is a 100% owned project with 4.8% area share to land owner

#### Pimpri-Chinchwad, Pune

- The project is an outright purchase of land in the residential micro-market of Pimpri-Chinchwad in Pune and has excellent connectivity to all major social and commercial hubs of the city
- Spread over 9 acres, the group housing project will offer approximately 1.7 million sq.
   ft. of saleable area with an estimated revenue potential of approximately INR 1,400 crore
- It is a 100% owned project



#### **Other Highlights**

- Highest ever quarterly collection of INR 2,678 crore leading to net operating cash flow of INR 1,045 crore in Q4 FY22
- Delivered ~5.8 million sq. ft. across 5 cities in Q4 FY22
- GPL received 39 awards in Q4 FY22 and a total of 114 awards in FY22

## Commenting on the performance of Q4 FY2022, Mr. Pirojsha Godrej, Executive Chairman, Godrej Properties Limited, said:

"The real estate sector has strengthened during FY22 and we expect strong growth for the sector over the next few years. We are pleased to close the financial year with our best ever annual sales, cash collections, and earnings. With a robust launch pipeline, strong balance sheet and sectoral tailwinds, we look forward to building on this momentum in FY23."

### **Financial Overview (Consolidated)**

#### Q4 FY22 performance overview compared with Q4 FY21

- Total Income grew by 191% to INR 1,476 crore as compared to INR 508 crore
- EBITDA grew to INR 403 crore as compared to INR (79) crore
- Net Profit grew to 260 crore as compared to INR (192) crore
- EPS# amounted to INR 9.37 as compared to INR (-7.57)

#### FY2022 performance overview compared with FY2021

- Total Income grew by 97% to INR 2,397 crore as compared to INR 1,217 crore
- EBITDA grew by 494% to INR 705 crore as compared to INR 119 crore
- Net Profit grew to INR 352 crore as compared to INR (189) crore
- EPS amounted to INR 12.68 as compared to INR (7.48)

#not annualised

--ENDS--



### **About Godrej Properties Limited:**

Godrej Properties brings the Godrej Group philosophy of innovation, sustainability, and excellence to the real estate industry. Each Godrej Properties development combines a 125-year legacy of excellence and trust with a commitment to cutting edge design, technology, and sustainability. In FY 2021, Godrej Properties emerged as the largest developer in India by the value and volume of residential sales achieved.

Godrej Properties has deeply focused on sustainable development. In 2010, GPL committed that all of its developments would be third party certified green buildings. In 2020 and again in 2021, the Global Real Estate Sustainability Benchmark ranked GPL #1 globally amongst listed residential developers for its sustainability and governance practices. In 2017, GPL was one of the founding partners of the Sustainable Housing Leadership Consortium (SHLC), whose mission is to spread sustainable development practices across the Indian real estate sector. In recent years, Godrej Properties has received over 300 awards and recognitions, including the Porter Prize 2019, The Most Trusted Real Estate Brand in the 2019 Brand Trust Report, Builder of the Year at the CNBC-Awaaz Real Estate Awards 2019, and The Economic Times Best Real Estate Brand 2018.

#### For further information please contact:

Rajendra Khetawat Anoop Poojari Godrej Properties Limited CDR India

Tel: +91 22 6169 8500 Tel: +91 22 6645 1211 Fax: +91 22 6169 8888 Fax: +91 22 6645 1213

#### **DISCLAIMER:**

Some of the statements in this communication may be 'forward looking statements' within the meaning of applicable laws and regulations. Actual results might differ substantially from those expressed or implied. Important developments that could affect the Company's operations include changes in the industry structure, significant changes in political and economic environment in India and overseas, tax laws, import duties, litigation and labour relations.