

Mahindra & Mahindra Ltd.

Mahindra Towers, Dr. G. M. Bhosale Marg, Worli, Mumbai 400 018 India

> Tel: +91 22 2490 1441 Fax: +91 22 2490 0833 www.mahindra.com

REF:NS:SEC: 10th February, 2023

National Stock Exchange of India Limited "Exchange Plaza", 5th Floor, Plot No.C/1, G Block Bandra-Kurla Complex Bandra (East), Mumbai 400051.

Bourse de Luxembourg Societe de la Bourse de Luxembourg Societe Anonyme/R.C.B. 6222, B.P. 165, L-2011 Luxembourg. BSE Limited Phiroze Jeejeebhoy Towers, Dalal Street, Fort, Mumbai 400001.

London Stock Exchange Plc 10 Paternoster Square London EC4M 7LS.

Sub: Presentation at the Press/Analyst Meet

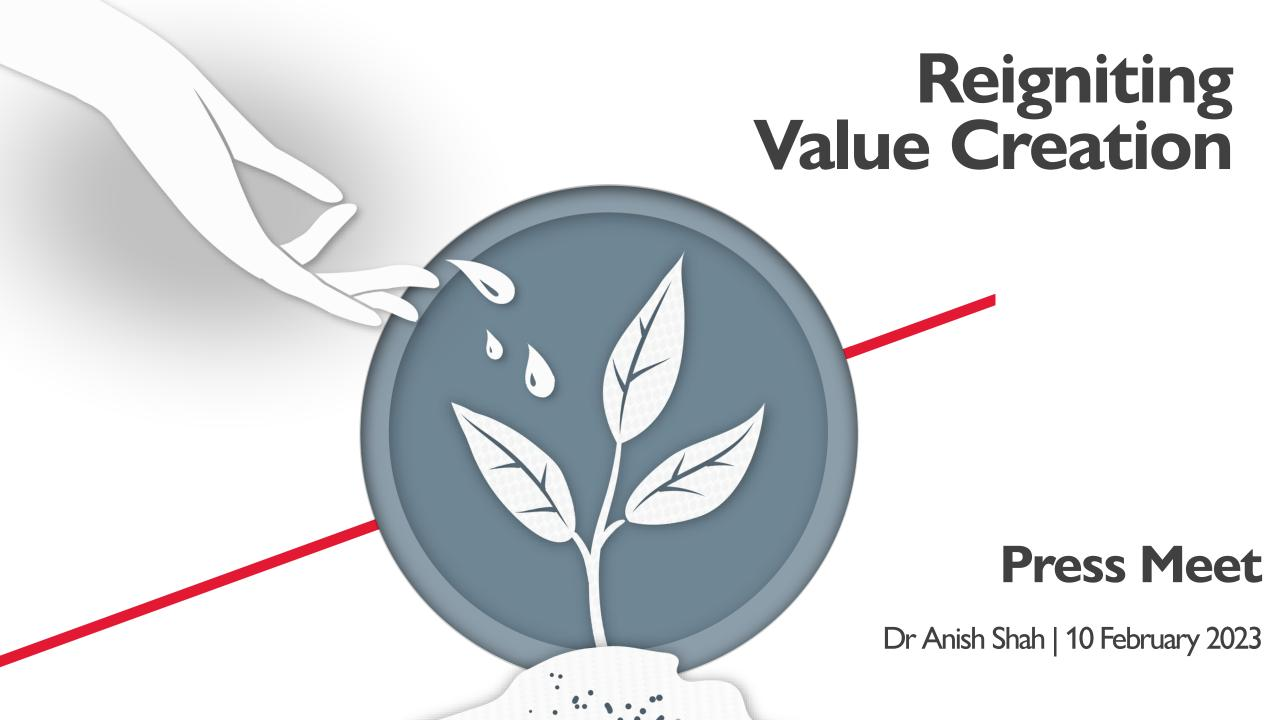
We are enclosing a presentation being made at the Press/Analyst Meet today.

Kindly take the same on record.

Yours faithfully, For MAHINDRA & MAHINDRA LIMITED

NARAYAN SHANKAR COMPANY SECRETARY

Encl.: as above



Key Messages

Strong operating performance ... Auto business momentum

... Standalone: PAT (before EI)*: Q3 \uparrow 52%, YTD \uparrow 47%

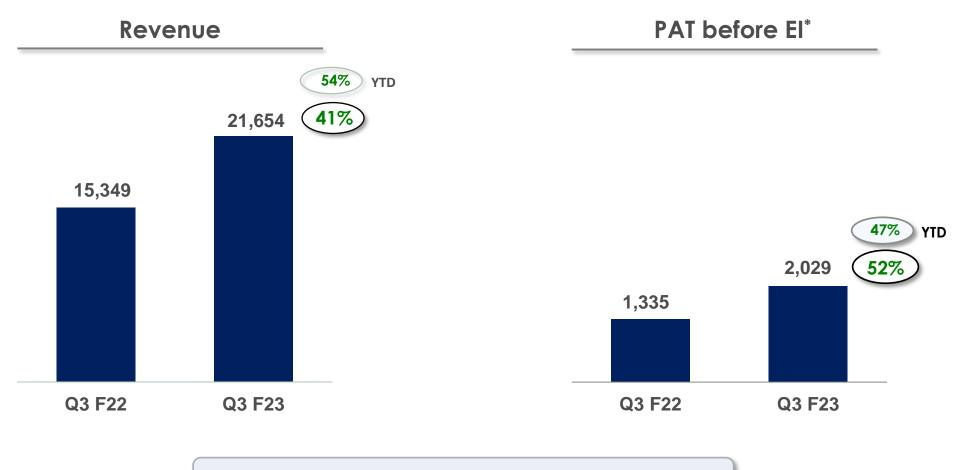
Capital allocation continues to yield results

... Consolidated: PAT (after EI): Q3 \uparrow 35%, YTD \uparrow 76%

Consistent delivery on our Commitments

Standalone M&M results

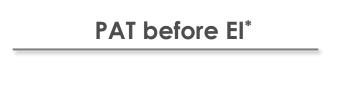




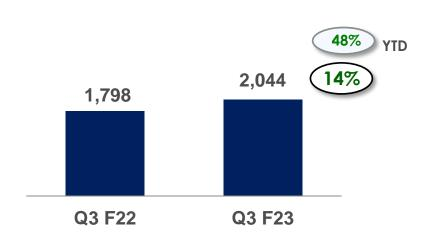
Strong operating performance

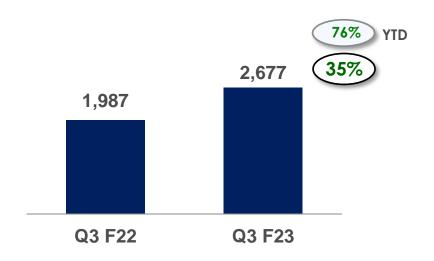
Consolidated M&M results

Rs Cr









Capital allocation continues to yield results

Our commitments



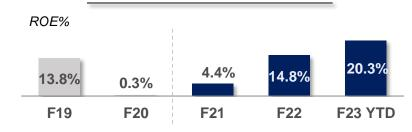
Path to RoE

Capital Allocation

Target

18% RoE

Performance





EPS Growth

Operational Excellence

15 - 20% EPS Growth





Scale

Core and Growth Gems

Margin ↑ YoY; \$1 Bn valuation in 3-5 years

- PBIT improvement in Auto by 300 bps
- Susten and Kandivali land sale completed
- Rivigo acquisition (B2B express) by MLL completed



Lead ESG

Tangible Actions

1st & only Indian Auto co. to enter DJSI* 'World Index' for 2nd consecutive year

Q3 F23 PRESS MEET AUTOMOTIVE & FARM SECTORS

RAJESH JEJURIKAR

EXECUTIVE DIRECTOR, AUTO & FARM SECTORS

10th February 2023



Q3 HIGHLIGHTS



Q3: AUTO + FARM

HIGHEST EVER REVENUE Rs. 21,074 crs 142% YoY



HIGHEST EVER PBIT

Rs. 2,029 crs 164% YoY

Q3: FARM

HIGHEST EVER Q3 VOLUMES

104.9k 114% YoY

MARKET LEADERSHIP

41.0% 1160 bps YoY



Q3: AUTO

HIGHEST EVER Q3 VOLUMES

176k 145% YoY

#1 IN SUV REVENUE MS

20.6% 1500 bps YoY



Q3: E-3W

HIGHEST EVER VOLUMES

11.8k 1114% YoY



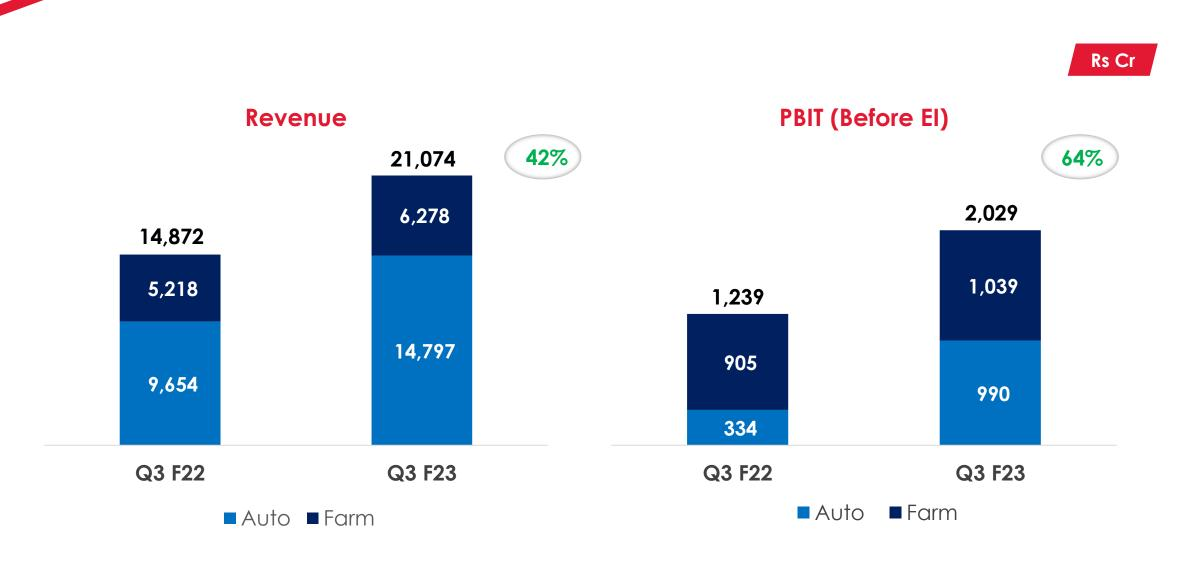
CONTINUED MARKET LEADERSHIP

63.5%

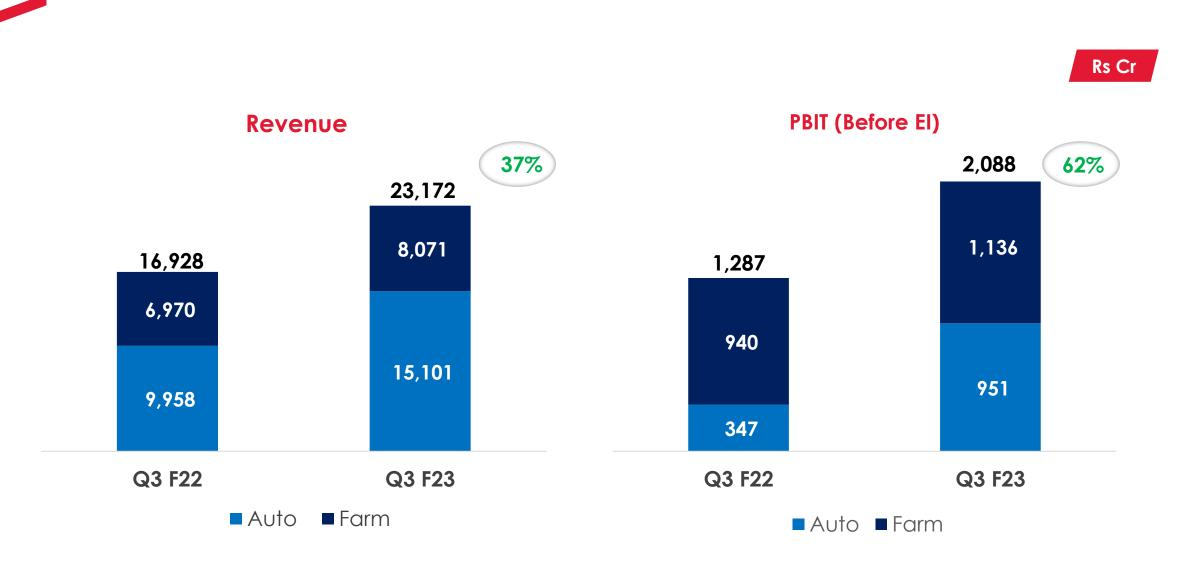
AUTO + FARM FINANCIALS



AUTO + FARM SEGMENTS: Q3 STANDALONE*



AUTO + FARM SEGMENTS: Q3 CONSOLIDATED*

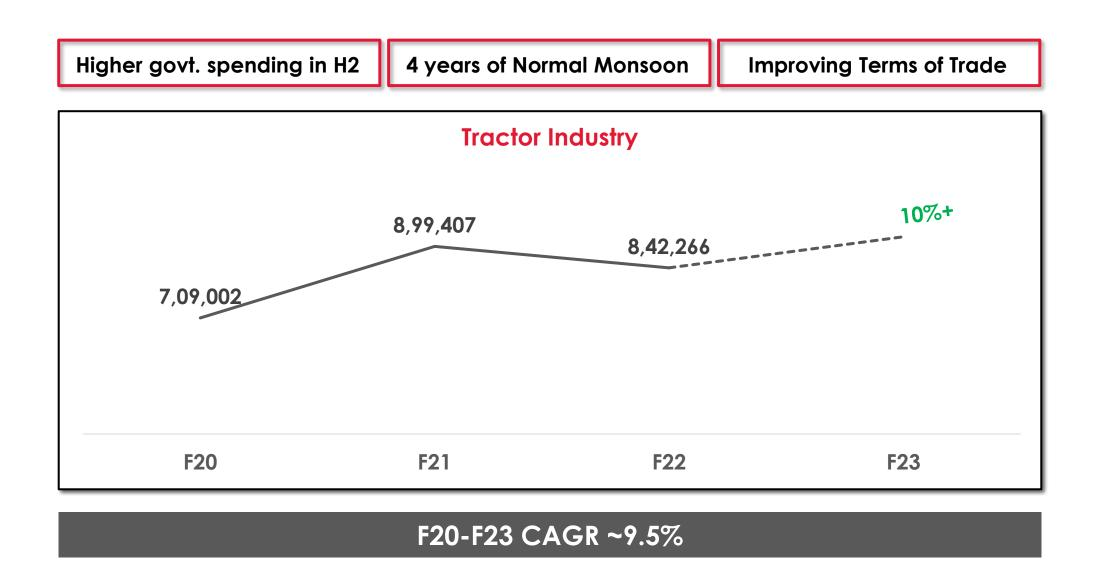


FARM EQUIPMENT

TRANSFORM FARMING ENRICH LIVES



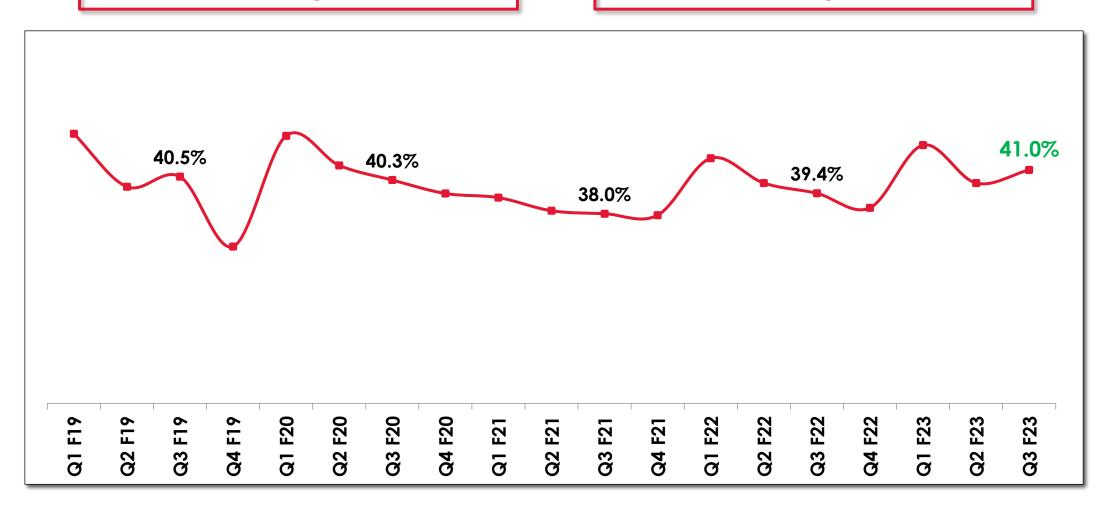
INDUSTRY SET TO CROSS 9 LACS



MARKET LEADERSHIP - 1.6% INCREASE in Q3 F23 vs PY

YTD F23 MS at 41.4% (gain of 0.9% vs PY)

Q3 F23 MS at 41.0% (gain of 1.6% vs PY)



BUILDING DOMESTIC FORTRESS

Success of Yuvo Tech+

Contributing to 15%+ volumes¹

Channel Dominance

~120 net new dealers added over PY

Effective Brand Campaigns

Josh ka Raj & Tough Hardum

Strong play in 30-50 HP segment

170 bps MS gain in Q3 F23 vs PY



FARM MACHINERY: SCALING UP FOR QUANTUM GROWTH

Global Industry

Tractor: \$60 Bn

1.7x

Farm Machinery: \$100 Bn

Indian Industry: F22

Tractor: Rs 47,000 Crs

0.2x

Farm Machinery: Rs. 9,300 Crs

YTD F23 Revenue: 40% YoY Growth

10X Revenue¹ by 2027

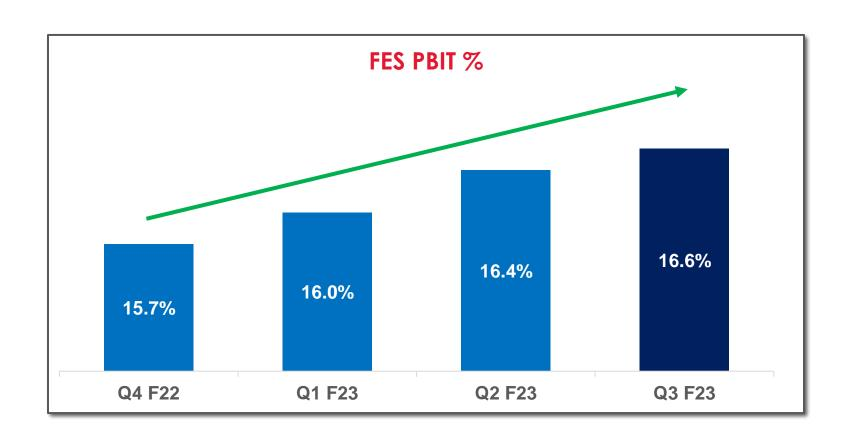
15 new products

In house manufacturing: Pithampur

Rapid channel expansion

Global expansion

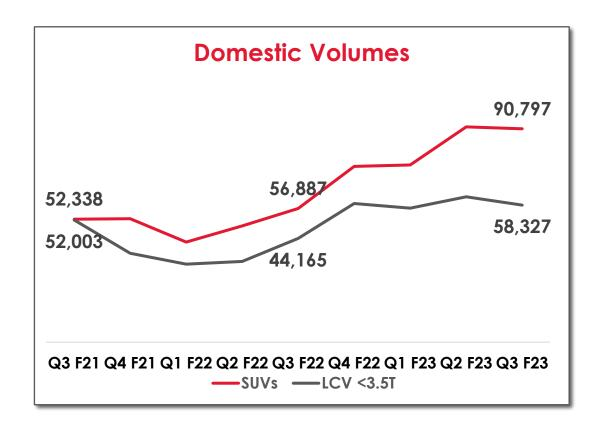
FES OVERALL MARGIN IMPROVEMENT CONTINUES

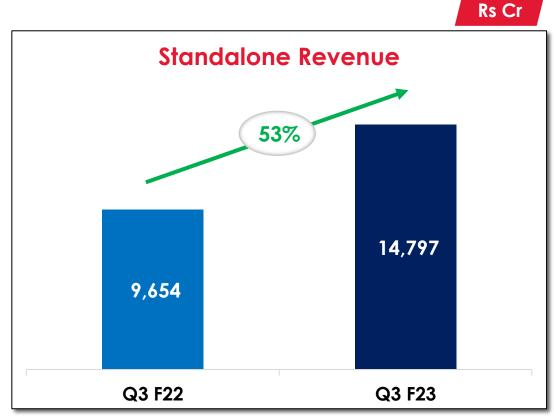


AUTOMOTIVE BUSINESS



Q3 REVENUE GROWTH OF 53% DRIVEN BY 45% VOLUME GROWTH



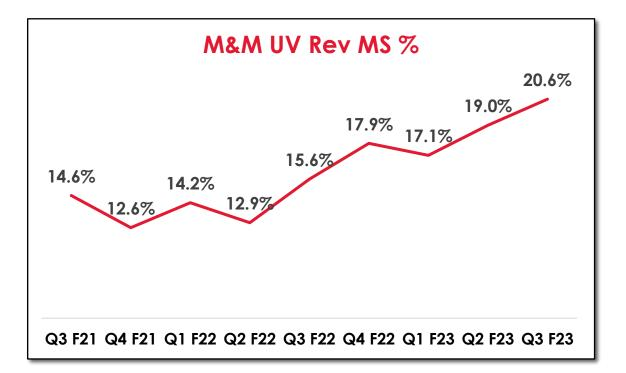


Auto Segment numbers are post-merger with MEML

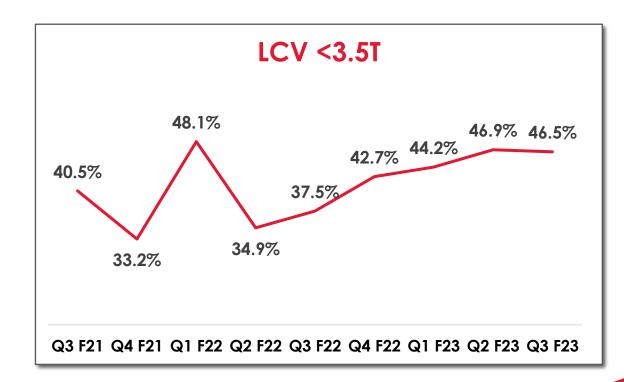
Domestic volume growth: SUV 60% | LCV<3.5T¹ 32%

MARKET SHARE LEADERS

#1 in Revenue MS for 4 consecutive quarters



MS Gain of 9% YoY in LCV <3.5T



STRONG UV PERFORMANCE & PIPELINE

Open Bookings: ~266k







THE 1ST BODY-ON-FRAME SUV TO SCORE A 5 STAR GNCAP RATING



ADULT SAFETY











mahindra^{Rise}

XUV 400: FASTEST BOOKED ELECTRIC SUV IN INDIA



TRUCKS & BUSES: STRONG PORTFOLIO

CV Industry to rebound after 4 years of degrowth

F19: CV Industry Peak

4,26,720

F24: Industry back to F19 levels

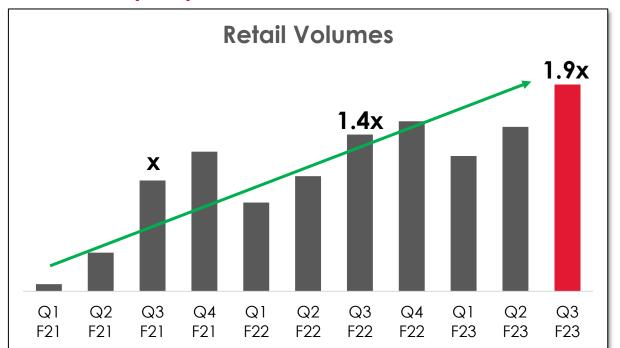
4,19,000+

F25 onwards: Growth expected backed by India GDP growth and Infra focus



3.5T - 55T | 5 Brands | 11 Platforms | 174 Variants

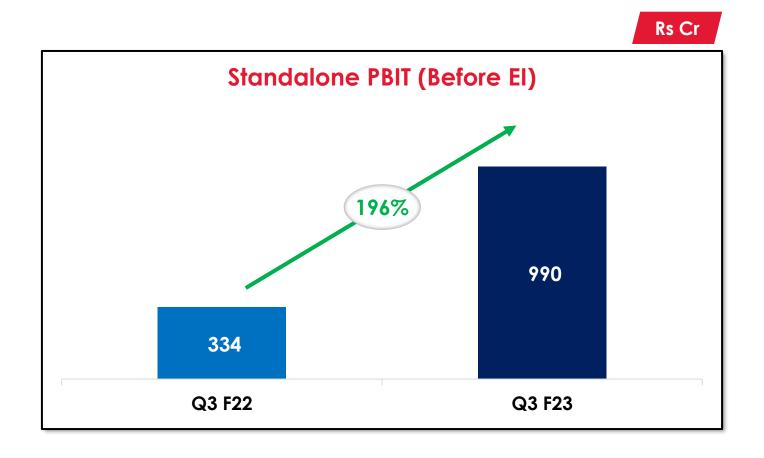
Step improvement in Retail Volumes



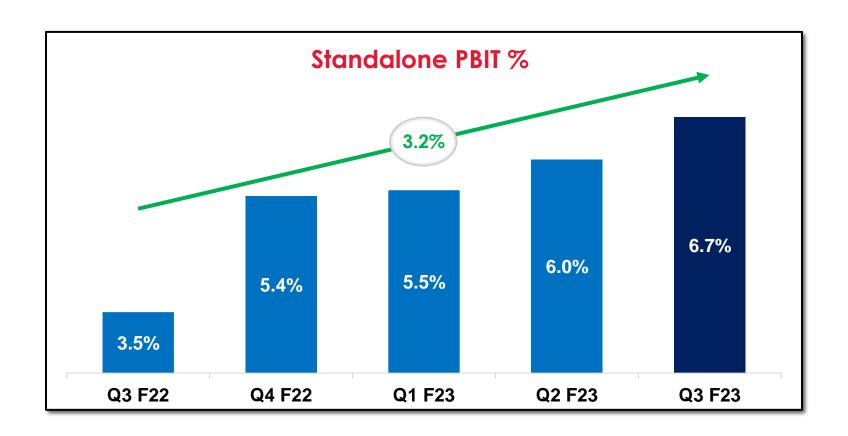
AUTO FINANCIALS



PROFIT GROWS ~200% OVER LAST YEAR



3% MARGIN IMPROVEMENT IN MID-TERM ALREADY ACHIEVED



SUMMARY

Highest ever Revenue* Highest ever PBIT*

Farm: Sequential margin improvement

Auto: 320 bps margin improvement over PY

Farm: 1.6% MS uptick in Q3 F23

Auto: Leadership maintained in revenue MS

E-3W: Continued leadership with highest ever quarterly volumes

Financials

Press Meet

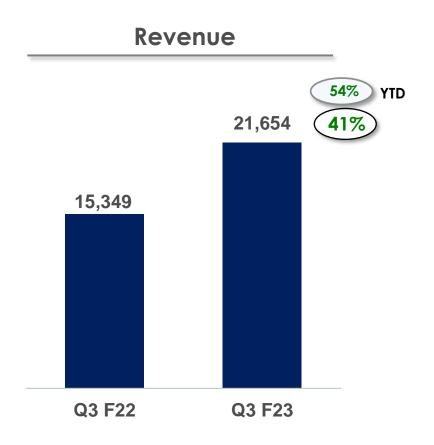
Manoj Bhat | 10 February 2023

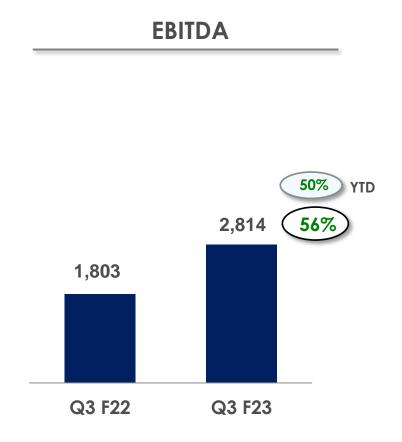


Financial Summary: Q3 F23

STANDALONE M&M



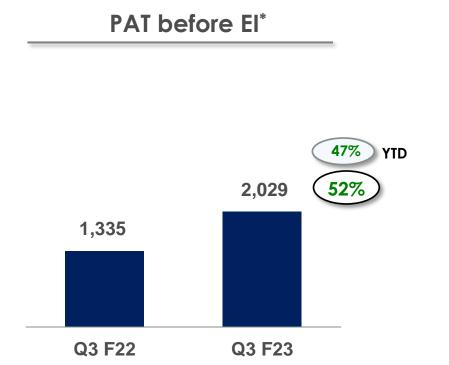




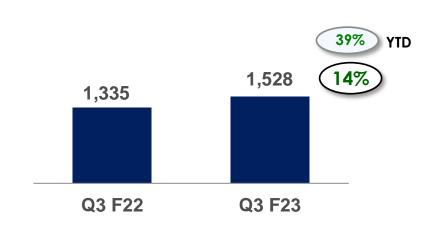
Financial Summary: Q3 F23

STANDALONE M&M







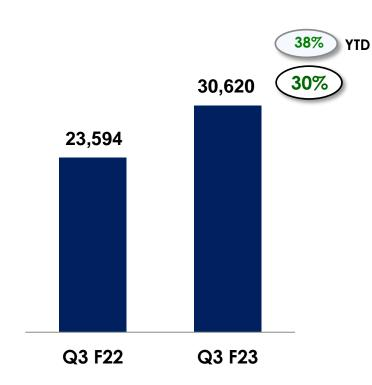


Financials Summary: Q3 F23

CONSOLIDATED M&M



Revenue*



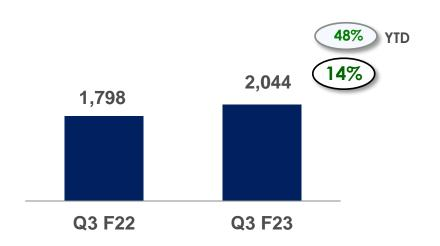
Segment	Q3 F22	Q3 F23	V%	_
Auto	9,958	15,101	52%	
FES	6,970	8,071	16%	
Group Cos.	7,297	8,316	14%	
Inter-segment	(631)	(868)		

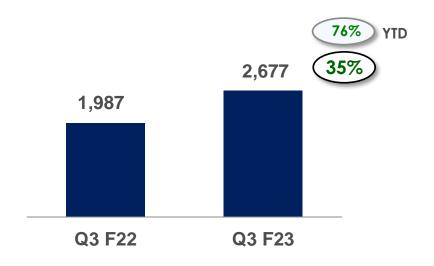
Financial Summary: Q3 F23

CONSOLIDATED M&M







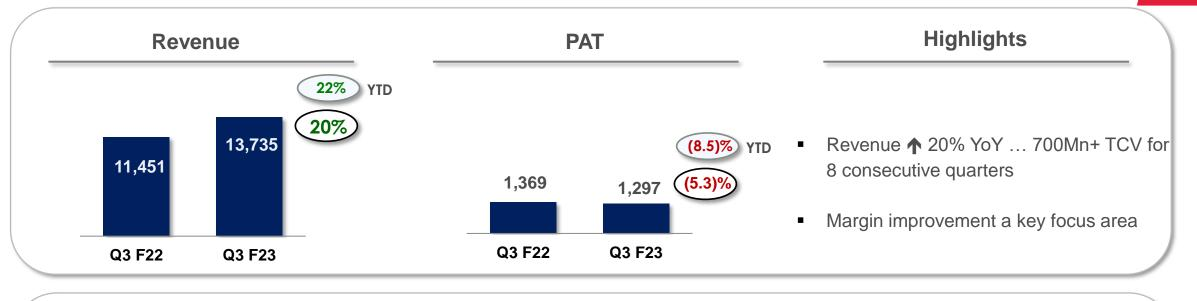


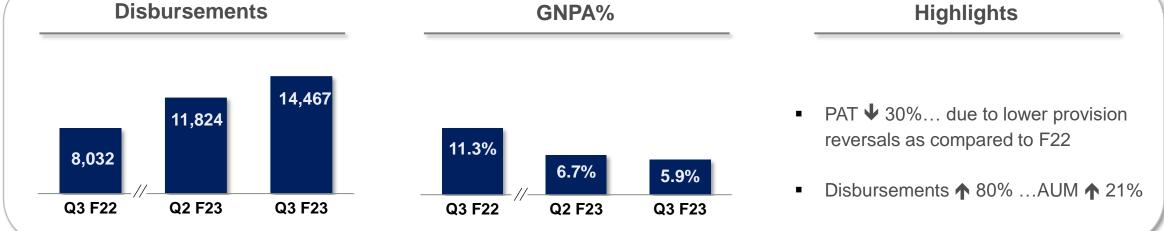
TechM & MMFSL

TechM

MMFSL


Rs Cr




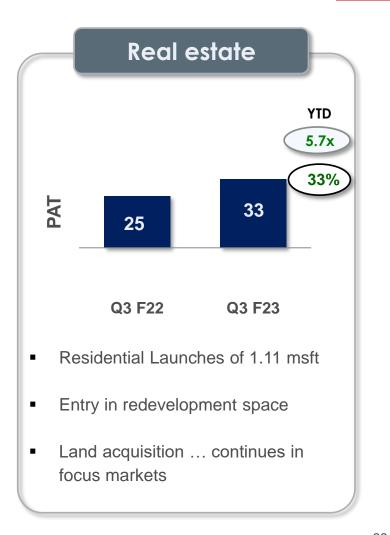


Growth Gems (Listed)

Rs Cr





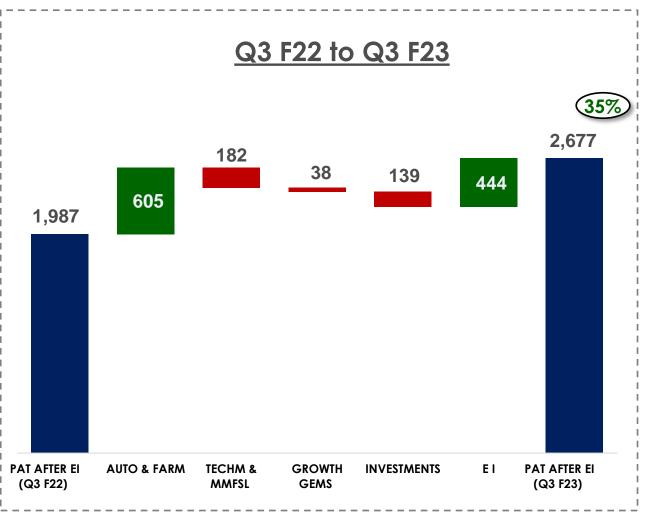


PAT (AFTER EI): Q3 F23

CONSOLIDATED M&M



	Q3 F22	Q3 F23
Auto & Farm*	901	1,506
TechM & MMFSL*	901	719
Growth Gems*	63	25
Investments*	(66)	(206)
El net of tax	189	633
Total	1,987	2,677



^{*} Consolidated M&M PAT before EI after NCI (net of taxes)

Thank you

Segment results: Q3 F23

Rs Cr

	Rev	enue		PE	BIT	
	Q3 F22	Q3 F23		Q3 F22	Q3 F23	
Automotive	9,958	15,101	^	347	951	↑
Farm equipment	6,970	8,071	^	940	1,136	↑
Financial services	2,926	3,284	^	1,311	883	Ψ
Hospitality	563	602	^	29	8	Ψ
Real estate	26	188	^	(43)	(14)	↑
Others	3,782	4,242	^	42	82	↑
Less: Inter-segment	(631)	(868)		8	21	
Total	23,594	30,620	^	2,634	3,067	↑