













Investor Presentation – December 2017

Safe Harbour



This presentation and the accompanying slides (the "Presentation"), which have been prepared by **Cords Cable Industries Limited** (the "Company"), have been prepared solely for information purposes and do not constitute any offer, recommendation or invitation to purchase or subscribe for any securities, and shall not form the basis or be relied on in connection with any contract or binding commitment what so ever. No offering of securities of the Company will be made except by means of a statutory offering document containing detailed information about the Company.

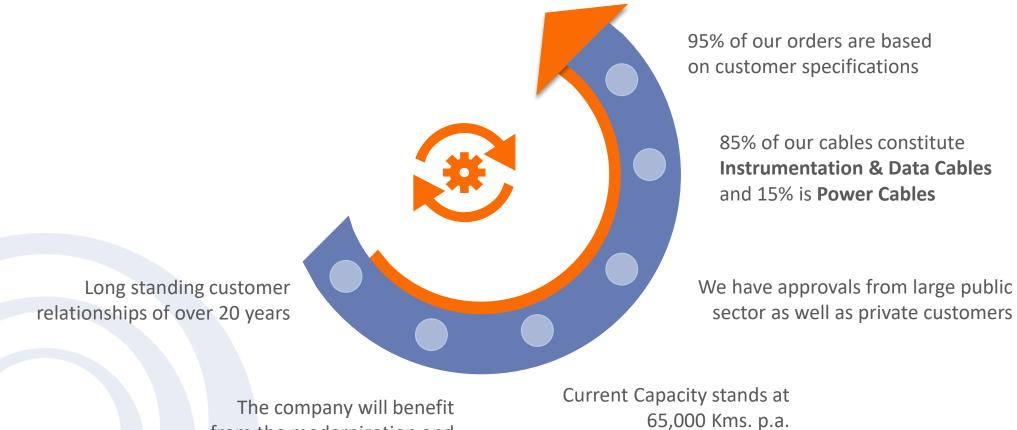
This Presentation has been prepared by the Company based on information and data which the Company considers reliable, but the Company makes no representation or warranty, express or implied, whatsoever, and no reliance shall be placed on, the truth, accuracy, completeness, fairness and reasonableness of the contents of this Presentation. This Presentation may not be all inclusive and may not contain all of the information that you may consider material. Any liability in respect of the contents of, or any omission from, this Presentation is expressly excluded

Certain matters discussed in this Presentation may contain statements regarding the Company's market opportunity and business prospects that are individually and collectively forward-looking statements. Such forward-looking statements are not guarantees of future performance and are subject to known and unknown risks, uncertainties and assumptions that are difficult to predict. These risks and uncertainties include, but are not limited to, the performance of the Indian economy and of the economies of various international markets, the performance of the industry in India and world-wide, competition, the company's ability to successfully implement its strategy, the Company's future levels of growth and expansion, technological implementation, changes and advancements, changes in revenue, income or cash flows, the Company's market preferences and its exposure to market risks, as well as other risks. The Company's actual results, levels of activity, performance or achievements could differ materially and adversely from results expressed in or implied by this Presentation. The Company assumes no obligation to update any forward-looking information contained in this Presentation. Any forward-looking statements and projections made by third parties included in this Presentation are not adopted by the Company and the Company is not responsible for such third party statements and projections.



A Specialized Control and Instrumentation Cable Company







The company will benefit from the modernization and upgradation of infrastructure

3

... offering Wide Range of Products to Multiple Industries





... with a Diverse Portfolio of Products



Catering to the New Age Demand

Thermocouple Cables

Application:

✓ Used to extend thermocouple circuits from the sensor to reference unit

Control & Electrical Wiring Cables

Application:

- ✓ Control Cables: Used in interconnection of process control, communication and panel control systems
- ✓ Electrical Wiring Cables:
 Used for electric power, lighting & internal wiring

Instrumentation, Signal and Data Cables

Application:

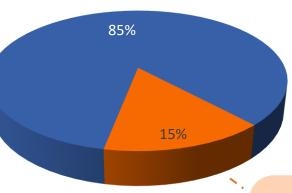
- Used in data acquisition systems, computer networking, PA systems, digital control / measuring & communication systems
- ✓ Specially designed to transmit signals without any external interference

Sales Composition



Instrumentation & Data Cables

Power Cables



And Traditional Demand

LV Power Cables

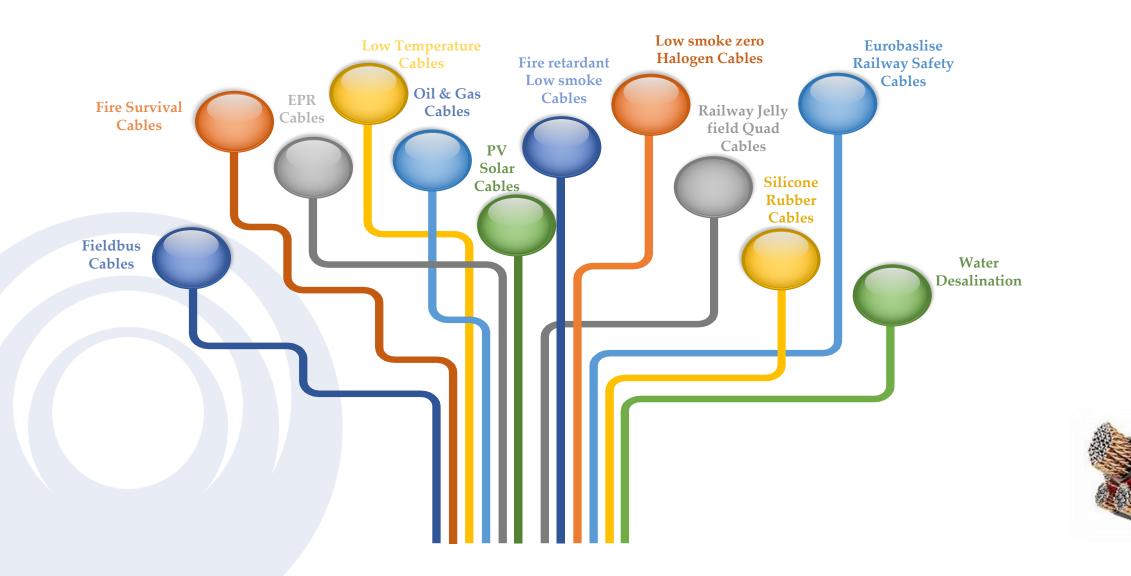
<u>Application:</u>
 ✓ Used in connection of power supply to residential, commercial & industrial units



... bringing Constant Innovation



Special cables





Consistent Quality check at every stage

Quality Test LabsCustomer Interface

Product Design

Choice of Vendors

Manufacturing Process

Human Resource Development

Customer service

In-house R&D and Innovations team R&D team of 5 people

Aim at Innovation & Development of new varieties of cables at regular time intervals

Garnered a name for

Customer service

Timely deliveries

Efficient order execution

95% all Products as per Customer

Specifications ensuring

- High Customer Recall
- First Choice for Customers
- Repeat Orders





... Experienced Management Team





Naveen Sawhney Chairman & MD

A Mechanical Engineer and a PG Diploma in Marketing Management. Has an experience of over 45 years in the Cables Industry. His Vast experience, long-term vision, entrepreneurial abilities & strategic planning have led the Company towards growth and diversification.

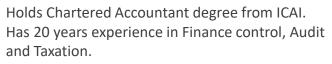


Sanjeev Kumar Whole Time Director

Holds Cost and Management Accountant degree from ICWAI.

Has 15 years of experience including 5 years in Cables Industry.

Manoj Gupta CFO







Varun Sawhney VP (Marketing, IT & HR)

MBA from Leeds Metropolitan University, UK & BE (Computers). Played a vital role in implementation of Designing, Costing & ERP systems of the company

Gaurav Sawhney VP (Banking & Finance)

Bachelors of Science in Business Economics from Syracuse University, New York; Executive Post Graduate Diploma in Management (Finance) & Bachelors Of Commerce (Honors). Has been instrumental in handling the Banking & Finance department of the company.







Honour Commitments

- **Consistently maintain High Quality**
 - Strive for long-term relations and partnerships with customers, vendors and business associates
 - Focus on product-development based on ever-changing needs of our customers

Ensure Dignity of Labour

Advancement in Technology

Enhancement and Development of our Human Resource



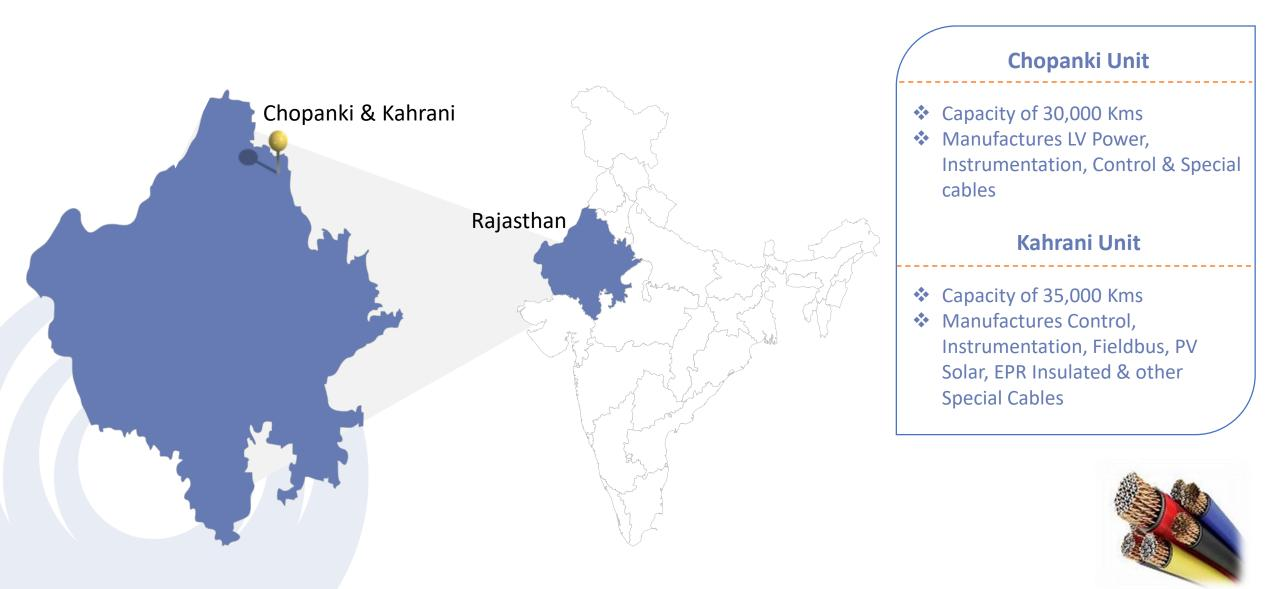
... Long Term Customer Relationship





... State of the Art Manufacturing Facilities





Disclaimer: Maps not to scale. All data, information, and maps are provided "as is" without warranty or any representation of accuracy, timeliness or completeness.

... Certifications & Client Approvals



- Manufacture cables conforming to International standards such as: EN, BS, IEC, VDE
- Hold BIS certification for all types of cables conforming to IS:1554(1)/1988 and IS:694-90
- Quality Management System is ISO 9001:2008 Certified
- Environment Management
 System is ISO 14001:2004
 Certified
- Health and Safety System is BS
 OHSAS 18001:2007 Certified
 from TUV Rheinland





... Awards & Recognitions



Forbes Best Under a \$ Billion – 2008



International Quality Crown Award – 2011





Ratna Shiromani Award



International Business Times 1000 Fastest Growing Companies – 2012









We are Future Ready

Key beneficiary of Modernisation and Upgradation of India

Oil & Gas



Backbone to Key Industries driving India's Future...



Renewable Power

Transmission & Distribution









Chemicals



Smart Cities

Cement





Ferrous & non Ferrous Metals

LPG Bottling



Nuclear & Thermal Power



15



Airport Development





Water Desalination





Fertilisers





Sewage Treatment





Building Automation



... with Multiple Growth Drivers across Sectors



Freight Corridor

- Indian Railways to build 2 world-class Freight Corridors
- Approx. Rs. 2 lac Cr to be spend for Freight Corridors + Electrification & Doubling and for Electrification + Traffic facilities
- Railways to make investment of over Rs. 8,00,000 Cr over the period of 2015-2020

Metro Rail Projects

- Proposal to implement metro rail systems in 40 cities
- Currently 520 km of Metro Rail lines under construction
- Total Investment outlay of Rs. 5 lakh crore earmarked by Union Government

Smart cities & Infrastructure

- Govt. to develop 100 smart cities with an investment of Rs 480 Bn by 2020
- Over FY18-22 Investments in the Roads sector is expected to be of Rs. 10.4 Tn

Oil & Gas

• Increase in safety measures, Replacement and new demand for speciality cables such as fire retardant and control cables to pick up as safety standards increase

Hydrocarbons

• Refining companies to invest Rs 80,000 crore to upgrade refineries to meet Euro VI norms by 2020

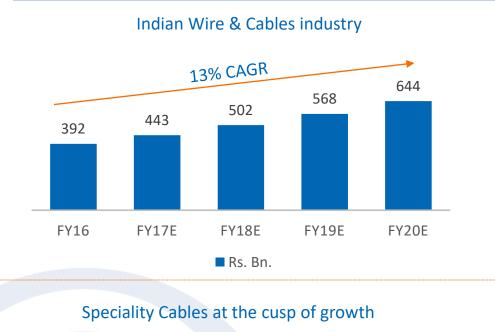
Power Sector

- Expected bid out of transmission projects worth ₹1 trillion over the next two-three years.
- / Expect 25-26 GW of solar PV capacity additions over FY17-19
- Expect the power cables market to expand 1.5-1.7x in the next 3 years



... Dominance to grow beyond the Industry



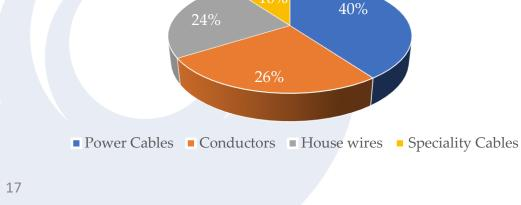


Market Share FY16

Sectors Driving Increase in Demand

- Freight Corridor Projects
- ✤ Metro Rail Projects
- Smart Cities
- ✤ Boost to Infrastructure
- ✤ Hydrocarbon Sector
- Investments in Power Sector





Supported by Technologically Advanced Facilities



Chopanki Unit



Kahrani Unit











Key initiatives leading to strong Industrial growth

Indian Wire & Cables industry expected to grow by 13%

High thrust of the Current Government on Infrastructure projects increasing scope for Speciality Data Cables With Cords leadership in Cable Space



Low Investment for growth

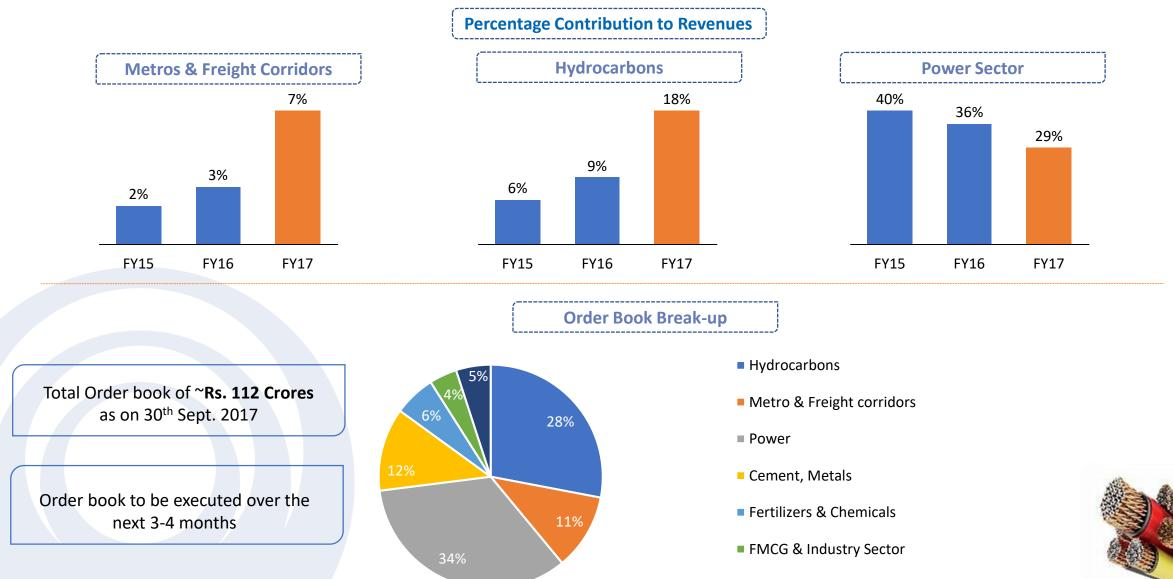
Current Capacity – 65,000 Kms p.a. Capacity Utilization of ~55%

Creating strong business fundamentals




Increasing Focus on Sunrise Sectors





Water

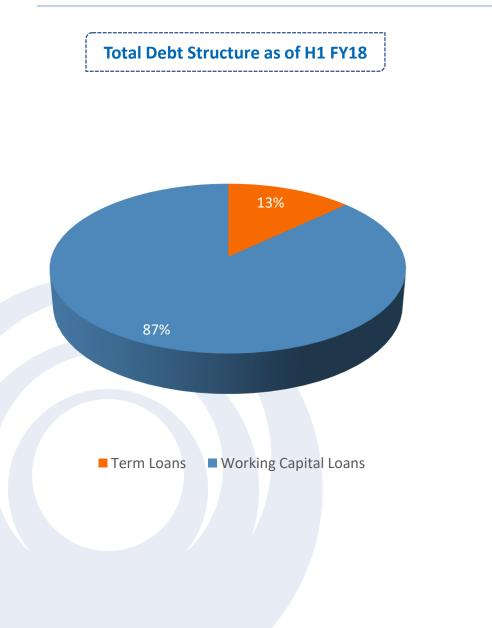




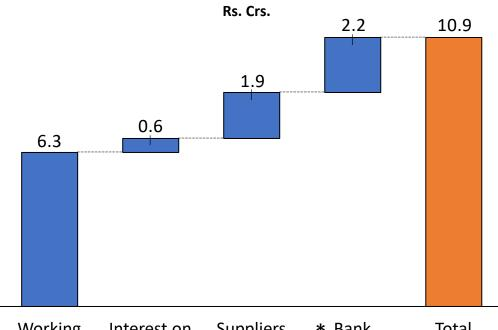
Financial Highlights

Net Debt to Equity of 0.33 x





H1 FY18 Finance Cost Break up



WorkingInterest onSuppliers* BankTotalCapitalTerm LoanInterestChargesInterest

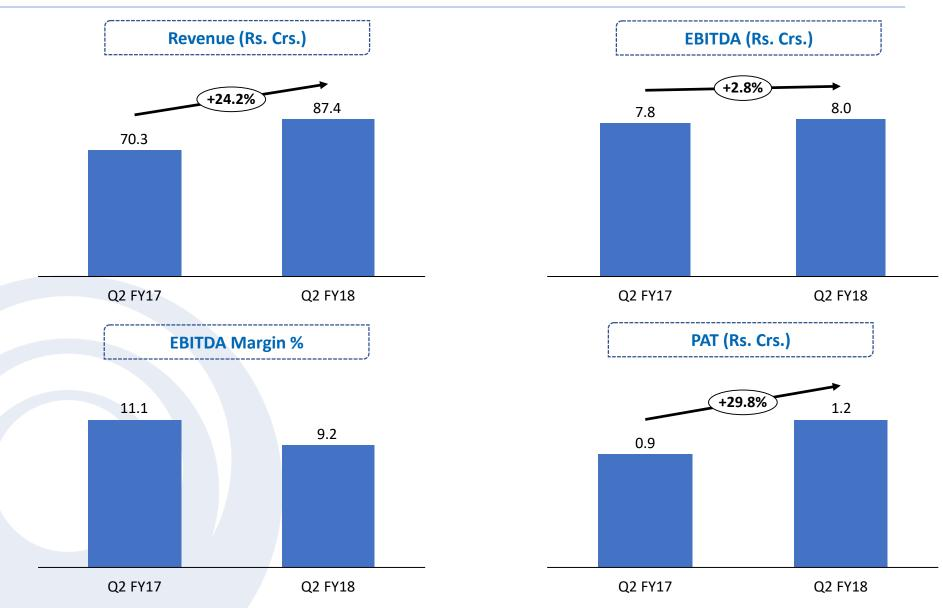
* Bank Charges are inclusive of:

- BG/LC Commission
- Non Fund opening/closing Charges
- Processing Fee
- Other bank Charges



Q2 FY18 Financial Highlights

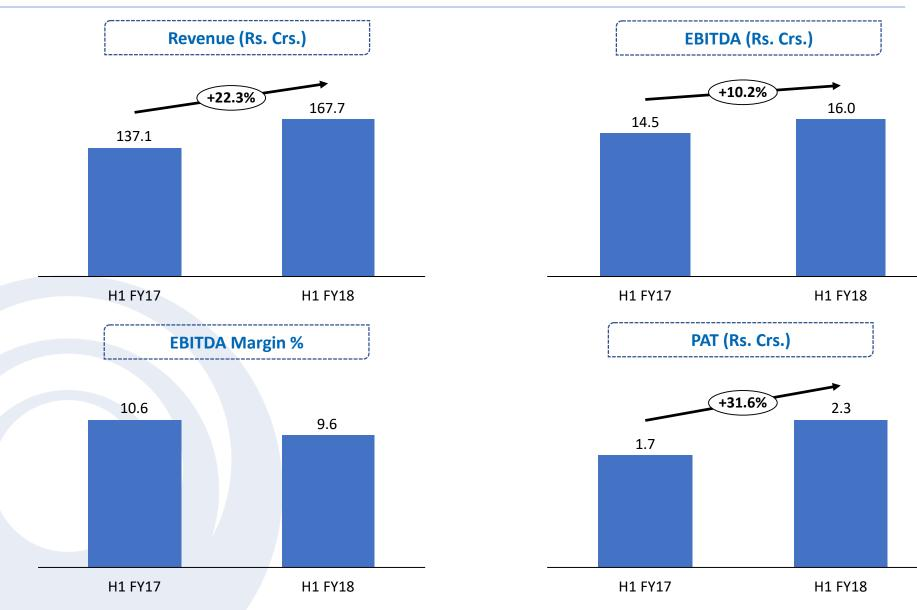






H1 FY18 Financial Highlights







Profit & Loss Statement as per Ind AS



Particulars (Rs. Crs.)	Q2 FY18	Q2 FY17	YoY	H1 FY18	H1 FY17	YoY
Revenue	87.4	70.3	24.2%	167.7	137.1	22.3%
Direct Expenses	70.3	54.4		133.6	105.9	
Employee Expenses	4.1	3.2		7.8	6.4	
Other Expenses	5.0	4.9		10.3	10.3	
EBITDA	8.0	7.8	2.8%	16.0	14.5	10.2%
EBITDA Margin	9.2%	11.1%		9.6%	10.6%	
Other Income	0.6	0.5		1.0	0.9	
Depreciation	1.3	1.8		2.7	2.8	
EBIT	7.3	6.5	11.5%	14.4	12.6	13.8%
EBIT Margin	8.3%	9.3%		8.6%	9.2%	
Finance costs	5.4	5.2		10.9	10.1	
РВТ	1.8	1.3	34.6%	3.5	2.6	35.2%
Тах	0.6	0.4		1.2	0.8	
РАТ	1.2	0.9	29.8%	2.3	1.7	31.6%
PAT Margin	1.4%	1.3%		1.4%	1.3%	



Balance Sheet as per Ind AS



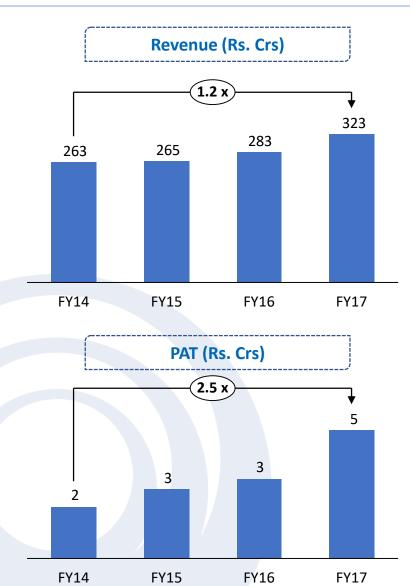
Sept 17

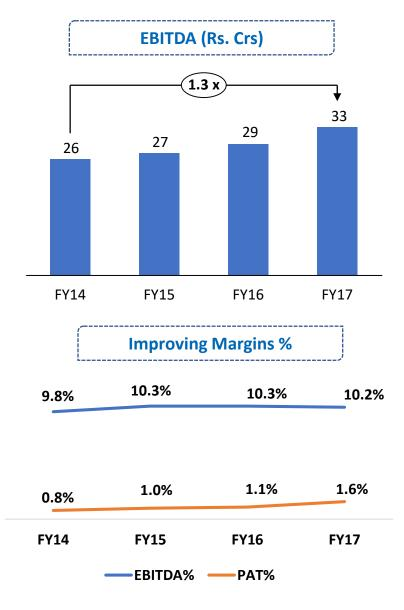
articulars (Rs. Crs.)	Sept 17	Particulars (Rs. Crs.)	
ASSETS		EQUITY & LIABILITIES	
Non-current assets	90	Equity	
		Equity Share capital	
Property, plant and equipment	88	Other equity	
Long Term Loans	2	Non-current liabilities	
Current assets	181	Borrowings	
Inventories	42	Provisions	
Investments	0	Deferred tax liabilities (net)	
		Other non-current liabilities	
Trade receivables	101	Current liabilities	
Cash and cash equivalents	24	Borrowings	
Loans	11	Trade payables	
Other current assets	3	Other current liabilities	
	3	Provisions	
TOTAL ASSETS	271	TOTAL EQUITY & LIABILITIES	



Consistent Performance over the years













Cords Cable Industries Limited CIN: L74999DL1991PLC046092

Mrs. Garima Pant, CS csco@cordscable.com

www.cordscable.com

$SGA \overset{\rm Strategic \ Growth \ Advisors}{}$

Strategic Growth Advisors Pvt. Limited CIN: U74140MH2010PTC204285

Mr. Pratik R. Shah pratik.shah@sgapl.net +91 97692 60769

Mr. Rohan Adhiya rohan.adhiya@sgapl.net +91 98332 19522

www.sgapl.net

