

#### April 24, 2024

National Stock Exchange of India Limited	BSE Limited
Exchange Plaza	Phiroze Jeejeebhoy Towers
Bandra Kurla Complex	Dalal Street
Mumbai – 400 051	Mumbai - 400 001
Symbol: EQUITASBNK	Scrip Code : 543243

Dear Sir

#### **Sub:** Submission of Investors presentation

Pursuant to Regulation 30 and other applicable clauses of the SEBI (Listing Obligations and Disclosure Requirements) Regulations, 2015, please find enclosed the Investors presentation on the Audited Financial Results of the Bank for the quarter and financial year ended March 31, 2024.

The same is also available on the website of the Bank and can be accessed using the below link Click here

Kindly take the above information on record.

Thanking you,

Yours faithfully,

For Equitas Small Finance Bank Limited

N Ramanathan Company Secretary

Encl: a/a



# Investor Presentation

Q4FY24



### **BEYOND BANKING**

When you bank with us, you contribute towards a better society



### Disclaimer

#### Disclaimer:

The information in this document, including facts and figures, is being provided by Equitas Small Finance Bank Limited (the "Bank") for informational purposes only and could be subject to change without notice. The information has also not been independently verified. No representation or warranty, express implied, is made as to the accuracy, completeness or fairness of the presentation and the information contained herein and no reliance should be placed on such information. The Bank or any other parties whose name appears herein shall not be liable for any statements made herein or any event or circumstances arising therefrom.

This presentation or any part of it or the fact of its, form the basis of, or be relied on in connection with, any contract or commitment therefore. This document has not been and will not be reviewed or approved by any statutory or regulatory authority in India or any other jurisdiction or by any stock exchanges in India or elsewhere This document and the contents hereof are restricted for only the intended recipient(s). This document and the contents hereof should not be (forwarded or delivered or transmitted in any manner whatsoever, to any other person, other than the intended recipients(s) or reproduced in any manner whatsoever. Any forwarding, distribution or reproducing of this document in whole or in part is unauthorized.

### **Forward Looking Statements:**

Certain statements in this document with words or phrases such as "will"," etc. and similar expressions or variation of these expressions or those concerning our future prospects are forward looking statements. Actual results may differ materially from those suggested by the forward looking statements, due to a number of risks or uncertainties associated with the expectations. These risks and uncertainties include, but not limited to, our ability to successfully implement our strategies, change in government policies etc. The Bank may, from time to time, make additional written and oral forward looking statements, including statements contained in the Bank's filings with the stock exchanges and our reports to shareholders.

The Bank does not undertake to update any forward looking statements that may be made from time to time by or on behalf of the Bank.

GNPA, NNPA & Gross Advances across the presentation refers to GNPA, NNPA & Gross Advances including IBPC sold



### **Table of Contents**

- 1. Key Highlights
- 2. Long Term Initiatives
- 3. Financial Performance
- 4. Advances
- 5. Liabilities & Branch Banking
- 6. Financials
- 7. Beyond Banking



# **Key Highlights**



## Snapshot

#### **Operational**









### **Asset Offerings**



#### **Gross Advances:**

Rs. ^34,337 Cr [Rs. 27,861 Cr] SBL - 38%, VF - 24%, MFI - 18%, HF - 12% MSE - 3%, NBFC - 2%



### **Disbursements for Q4FY24:**

Rs. 5,095 Cr [Rs. 5,917 Cr] SBL - 32%, VF - 25%, MFI - 29%, HF - 9%, MSE - 3%



#### **Asset Quality:**

GNPA: 2.52% [2.60%] \*GNPA: 2.39%

NNPA: 1.12% [1.14%] PCR: 56.06% [56.90%]



### **Yield on Advances:**

17.01% for Q4FY24 [17.06%]



### **Total Deposits:**

Rs. 36,129 Cr [Rs. 25,348 Cr] CASA - 32%, TD - 68%



### **Financials**



### PAT for Q4FY24:

Rs. 208 Cr [Rs. 190 Cr]



### **Third Party Products:**

LI & GI Premium-Rs 65 Cr [Rs 64 Cr] Mutual Fund AUM-Rs 297 Cr [Rs 212 Cr] Demat A/C - 17,284 Nos



### **Shareholders funds:**

CRAR -21.70% Tier I -20.71%Tier II – 0.99%



### **Daily Average Cost of Funds for Q4FY24**:

7.44% [6.61%] SA - 6.14%, TD - 8.26%



#### **CASA Ratio:**

32% [42.28%]



### NIM for Q4FY24:

\$8.17% [9.10%] \$NIM adjusted for off book income



**RoA**: Q4FY24 at 1.91% [2.28%]

**RoE**: Q4FY24 at 14.22% [15.52%]

#Including 361 onsite and 4 offsite ATMs



Figures in [] represent Q4FY23 data | \*Advance for the purpose of GNPA/NNPA calculation includes Securitization book |^ Gross Advances includes IBPC & Securitization

## **Key Highlights**



### **Business Updates**

- Gross Advances growth stood at 23% YoY and 5% QoQ, by moderating lending to new commercial vehicles and slowing down lending to NBFC
- Yield on disbursement improved by 135 bps to 18.74% in Q4FY24 over previous year
- 30 to 90 DPD remains healthy at ~3% of advances
- During Q4FY24, Bank has securitized/assigned advances worth Rs 584 Cr pertaining Vehicle Finance and Housing Finance. Total outstanding securitized / assigned portfolio now stands at Rs 1,732 Crs
- Repeat customers for micro finance climbs to 64% from ~50% over previous year. The Bank aim to nurture a loyal base of customers and help them graduate to individual loans over time.
- New products scale up well. Merchant OD grew 213% YoY, from Rs. 317 Cr in Q4FY23 to Rs. 992 Cr in Q4FY24, crossed 35000 Customers. Used Car Advances Crossed Rs. 1200 Crs during Q4FY24
- Smaller ticket SBL portfolio (Micro -LAP) is expected to deliver stronger growth as credit cycle remain favourable
- Micro finance and micro loans vertical in the Bank is adding manpower to improve traction in graduating customers from micro finance to SBL through Micro LAP
- We continue to target advances growth of around 25% and stable ROAs and ROEs for FY25



## **Key Highlights**



### **Business Updates**

- Overall deposits grew by 43% YoY & 12% QoQ led by strong Term Deposit growth of 68% YoY and 65%
   YoY growth in retail TD.
- CASA is maintained at 32% and SA grew by 6% YoY & 7% QoQ
- ASBA services pick up momentum, 20k+ Customers availed ASBA services as on Q4FY24, with
   12,000 registrations recorded in FY24 alone.
- Elite deposit Book grew by 29% YoY & 5% QoQ on account of robust acquisition and enhanced relationship management
- With an enhanced focus on NR as a segment, our NR deposits grew by 47% YoY & 13% QoQ.
   Currently the NR customers base is spread across 145+ countries & the book has crossed Rs 1950 Crs



## **Highlights**



### **Digital Businesses**

- Live with National Common Mobility which shall enable customers to use their Debit Cards as a travel card for Metro Rail and Buses.
- "ENVEST", an In-House digital investment portal marked a growth of 40% YoY on number of registered customers. Crossed 30,000 customers during Q4FY24
- "Banker on Wheels" Introduced Equitas Express App during Feb'24, a customer interface app through Phygital mode for doorstep banking to Senior Citizens and Elite Customer segment
- Virtual Accounts: Live with UPI | IMPS based VAN solutions; Fastag: Equitas is live in 30 Toll plazas for acquiring business
- Selfe Loans: App downloads reached 1.37 Lacs and generated close to 10000 leads from mostly the under banked segment.
- Digital Current Account: Live with Digital onboarding of Current Account Customers (Applicable for Individuals and Sole Proprietorship Accounts)





## **Highlights**



### **Asset Quality & Provisioning**

- GNPA improved by 8 bps YoY to 2.52% in Q4FY24 as compared to 2.60% in Q4FY23; including securitization book, GNPA would stand at 2.39%
- NNPA improved by 2 bps YoY to 1.12 % in Q4FY24 as compared to 1.14% in Q4FY23
- Gross Slippages Stands at 3.87% for Q4FY24 as compared to 3.99% in Q3FY24



### **Profit & Loss**

- Net Income, Opex and PAT grew by 22%, 26%, 39% for full year FY24 respectively
- PPOP to Assets stood at 3.44% for FY24 and credit cost was at 1.01% as the bank made additional NPA amount of Rs 38.45 Crs and absorbed the one-time impact of Rs 15.17 Crs as per the clarification sought from RBI
- PAT for FY24 stood at Rs. 799 Cr, growth of 39% as compared to FY23. ROA stood at 2% and ROE stood at 14.43% for the year.

## **Key Highlights**



### One time P&L impact items in Q4 FY4

### Increase in Fresh slippage due to NPA classification of advances involving co-borrowers:

I. Based on the Bank's request, RBI has clarified that when an account with A as borrower and B as Co-borrower becomes NPA, it would result in a chain effect of NPA. This means, account with B & C and account with C & D and account with D alone as borrowers, even if they are all standard, would need to be classified as NPA. On this basis the bank has classified additional Rs 38.45 Crs worth of loans as NPAs during the quarter and Rs 15.17 crores provided as provision for the same

### • Employee Opex:

- II. Due to change in Accounting policy as per the RBI advisory, Bank has expensed Rs 29.21 crores as ESOP Cost in respect of Grants issued after 1st April 2021
- III. Benefit of Rs 11.89 Cr on account of excess provision for Gratuity and Leave encashment as per Actuary Valuation.

P&L Impact of the above for Q4 FY '24	Amount (In Crs)
PAT for Q4FY24	208
*Total PAT impact of the three one off items: (a+b+c)	25
a) Co-Borrower Provision (a)	11
b)ESOP accounting policy change (b)	22
c) Excess provision – Gratuity and leave encashment (c)	(8)
Q4 FY24 PAT, if we adjust for the above three items:	233
ROA	2.15%
ROE	15.93%

<sup>\*</sup>Amounts are net of effective tax rate



# **Long Term Initiatives**



## Long Term Investment: Technology

The Bank is building tech-platforms for scale and experience. These platforms will drive consolidation of core systems, create sustainable skill sets and aid in adoption of emerging technology trends

**CRM** Super App **Loan Origination Focus** Theme: Consolidation Theme: Upgrade Theme: Personalisation Theme Multiple customer apps across Current Multiple systems across products Current CRM is home grown multiple platforms. State Vehicle Finance & SBL on different Lead Management not on CRM, Shakti app for Micro finance applications Selfe Loans app for retail loans limiting cross sell Credit Cards and Personal Loans on Infrastructure not geared to growth Mobile Banking on another platform Microsoft Dynamics Lead Management, 360 view of Future Consolidation of LOS to single Apps on a single platform powered by customer relationship and to power platform powered by MS Dynamics Flutter to aid innovation hyper personalisation



## Long Term Investment: Products

The Bank aims to tap opportunities for cross selling, deepening customer relationships and creating digital assets to enable it to remain competitive.

PL & Credit Card
Theme: Cross sell and
customer stickiness

Selfe "Savings & Loans"
Theme: Digital Acquisition

AD1 Services
Theme: Forex Services

## 3 Yr Estimated Opex plan (in Rs. Crores)

- Foray into consumer credit primarily through cross sell to depositors and small business loan borrowers.
- To create customer stickiness and upgrade Equitas to a primary banker status.
- Digital marketing to drive acquisition of Selfe SA accounts by targeting young and digitally savvy customers.
- Traditional marketing of Selfe Loan app to customers from small businesses.
- A digital self-service powered by the Banks Super App platform

- Issuance of forex cards to tap into the growing travel Industry
- Strengthen NRI Banking with FCNR Deposits and Inward/Outward remittance
- offering to MSMEs involved in export and/or imports

	Personal Loans	Credit Cards	Selfe SA & Loans	Forex Services
Technology	10	30	10	40
People	30	90	20	30
Marketing	30	50	100	25
Others	10	30	10	5
Total	80	200	140	100



## Long term Investments: Compliance Controls



Strengthening Controls and Compliance

Reassessment and enhancement of system controls across various products, processes and regulatory compliances



Automation to drive transparency in compliance

Developing an end-to-end platform for inspection, testing and reporting to promote accessibility and transparency



Regulatory thematic review and testing

Quick snap thematic audits on areas where regulator penalises other Industry players.

Proactive reporting to RBI on audit findings.



## Competitive Edge through liabilities: 2025-28

### Liabilities 1.0: 2016 to 2024

During the Liabilities 1.0 the Bank had a product focus to create pools of depositors across CA, SA, Retail TD and Bulk TD. Teams were segregated to drive customer acquisition across these product channels.

### Strategy:

- 1) Customer Acquisition
- Digital account opening
- 3) Retail Term Deposit growth
- 4) Elite Program for Mass Affluent segment

### **KPIs:**

Product Growth | Revenue Growth | Customers Acquired | Landed Cost of Funds +

+ refers to the cost of mobilising deposits adjusting for liability fee income and SLR costs

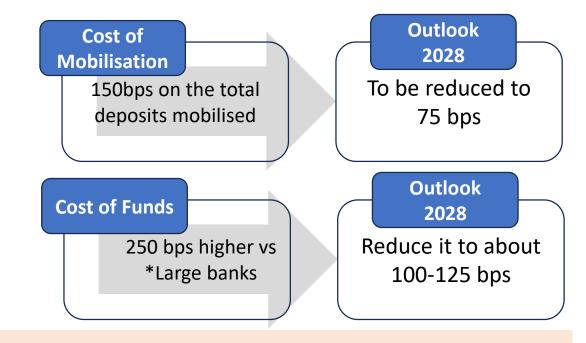


## Liabilities 2.0: 2025 to 2028

Strategic focus to pivot on the Bank's deep understanding of the customers it acquired over the past 8 years and leverage technology and platforms to drive innovations.

### Strategy:

- 1. Product centric to Customer Segment focus:
  - a) Family Banking (Mass Affluent)
  - b) NRI Banking for
  - c) Digital Banking (Digitally savvy, branchless customer)
  - d) Transaction Banking for Enterprise and Entrepreneurs
- 2. Customer loyalty to drive customer stickiness
- 3. Differentiated experience through technology



### **KPIs:**

**Product Holding | Families on boarded | Active Customers Growth | Landed Cost of Funds** 

\* Benchmarked to largest banks in India



# <u>Financial Performance – Quarterly Trends</u>



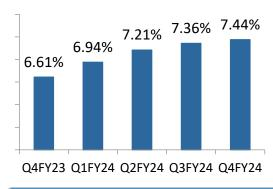
## **Key Ratios**

**Daily Avg Cost of Funds** 

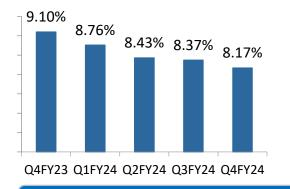
**Net Interest Margin (NIM)** 

**Cost to Assets** 

RoA

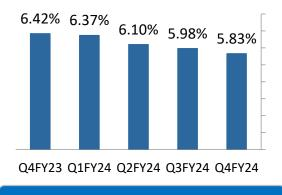


**Credit Cost** 

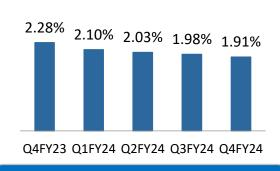


**GNPA & NNPA** 

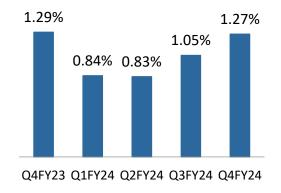
■GNPA ■NNPA

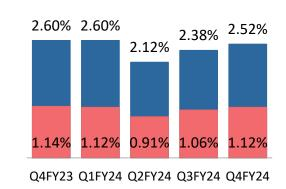


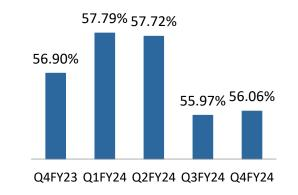
**Provision Coverage Ratio** 

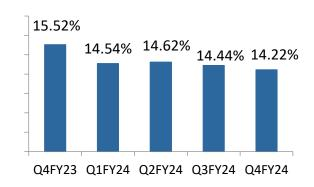


RoE



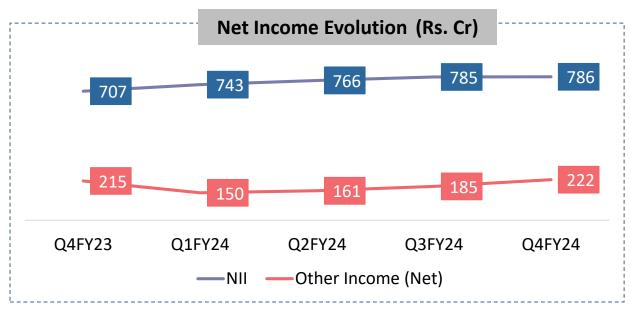


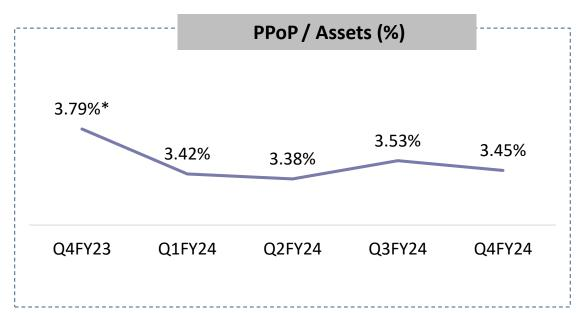


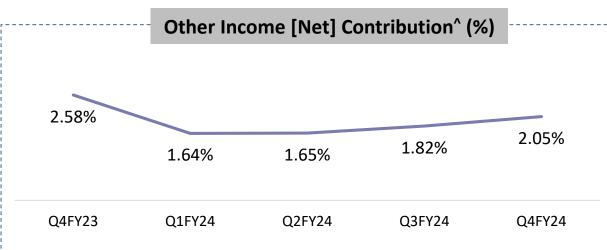


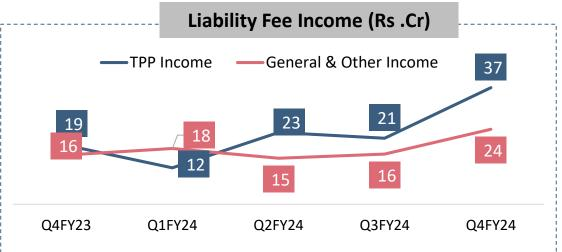


### **Income Evolution**







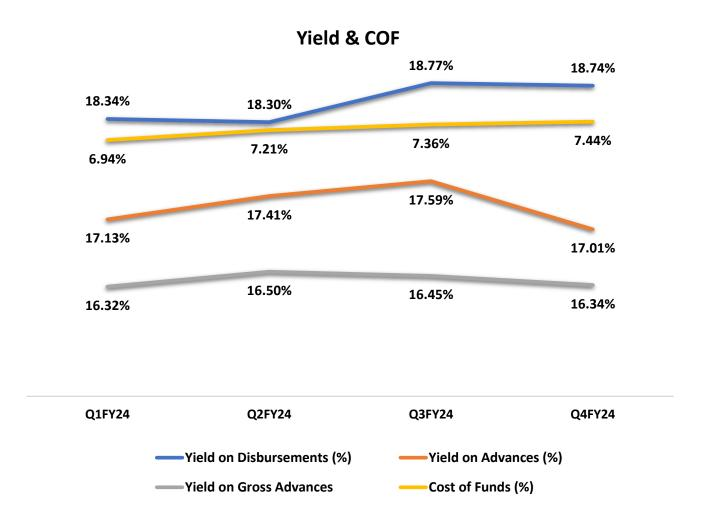


^Other income Excludes Rs 70 Crs Income from Sale to ARC in Q4FY23

\*Core PPoP – PPoP excluding income from sale to ARC



## Yield & Cost of Funds Trend



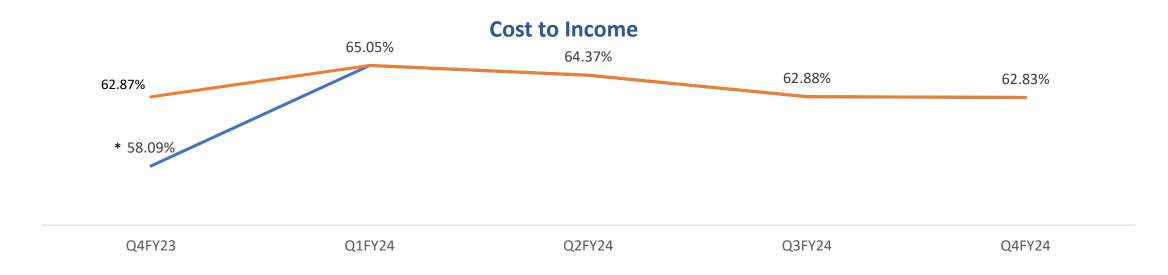
Particulars	March 2023	June 2023	Sept 2023	Dec 2023	March 2024
CD Ratio	103.40	100.95	94.52	91.49	86.98
CD Ratio (after reducing refinance borrowings from advances)	91.55	90.22	86.47	84.97	82.03

- $\sim$  85% of the portfolio is fixed rate loans with a average tenure of 2.5 Yrs.
- Impact on Yield during Q4FY24 is due to securitization of high yielding book
- NIM impacted additionally due to increased balance sheet liquidity as CD ratio improves



## Opex evolution

Rs. Cr	Q4FY23	Q1FY24	Q2FY24	Q3FY24	Q4FY24
Employee expenses	304	328	332	346	363
Other expenses (net of digital expenses)	207	224	232	229	234
Depreciation	25	29	33	35	37
Total Operating expenses	536	581	597	610	634
No. of employees	20,563	20,996	21,862	21,679	22,854



<sup>\*</sup> Including the Income from ARC Sale of Rs 70 Crs, otherwise it was 62.87%



21

# **Advances**



### Advances evolution

Rs Cr	Q4FY23	Q1FY24	Q2FY24	Q3FY24	Q4FY24	YoY %	Contribution %
Micro Finance & Micro Loans	5,225	5,626	5,878	6,056	6265	20%	18%
Small Business Loans (SBL)	10,083	10,787	11,550	12,285	13152	30%	38%
Housing Finance	2,873	3,206	3,582	3,884	4184	46%	12%
Vehicle Finance	6,971	7,342	7,777	8,093	8324	19%	24%
Used CV	3,463	3,540	3,675	3,762	3822	10%	11%
New CV	2,793	2,960	3,118	3,234	3278	17%	10%
Used Car	715	842	984	1097	1224	71%	4%
MSE Finance	1,175	1,093	1,038	1,104	1201	2%	3%
NBFC	1,184	1,178	1,042	887	716	-40%	2%
Others <sup>†</sup>	350	369	362	468	494	41%	1%
Gross Advances	27,861	29,601	31,229	32,776	34,337	23%	100%

Others includes loan-against-gold, unsecured business loans, overdrafts against fixed deposits ,staff loans and reverse repo of more than 14 days



### Disbursements evolution

Rs Cr	Q4FY23	Q1FY24	Q2FY24	Q3FY24	Q4FY24	YoY %
Micro Finance & Micro Loans	1,676	1,464	1,406	1,380	1,466	-13%
Small Business Loans (SBL)	1,464	1,361	1,494	1,435	1,627	11%
Housing Finance	557	438	500	439	470	-16%
Vehicle Finance	1,591	1,168	1,341	1,239	1,254	-21%
Used CV	743	551	668	621	637	-14%
New CV	635	408	429	392	358	-44%
Used Car	213	210	243	225	259	21%
MSE Finance	88	91	102	152	168	91%
NBFC	425	135	25	0	0	-100%
Others <sup>†</sup>	116	100	93	95	110	-5%
Total Disbursements	5,917	4,757	4,961	4,740	5,095	-14%

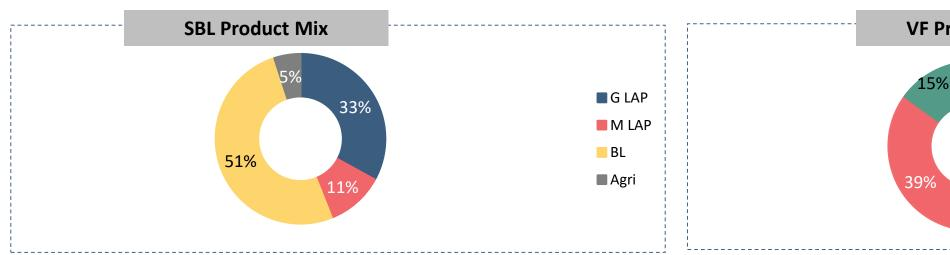
<sup>†</sup> Others includes loan-against-gold

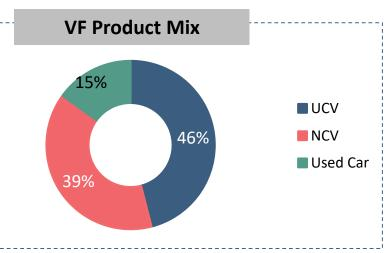


24

# **Segmental Details**

Product Segment	Number of Live Loans	ATS @ Disbursement (Lacs)	ATS @ Portfolio (Lacs)	GNPA (%)	PCR (%)
Micro Finance	20,35,674	0.52	0.31	4.02%	78.88%
Small Business Loans (SBL)	2,88,037	7.53	4.57	1.86%	28.67%
Housing Finance	26,6740	12.70	15.71	0.97%	33.20%
Vehicle Finance	2,08,355	5.27	3.99	2.28%	57.00%
MSE Finance	2,138	*76.20	54.08	7.10%	61.98%
NBFC	47	- -	1,524.04	0.67%	100.00%

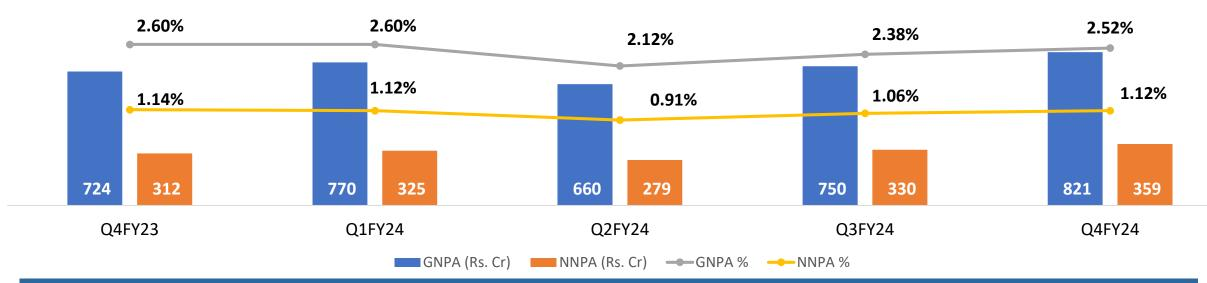




\*Excludes TReDS



## **Asset Quality Trend**

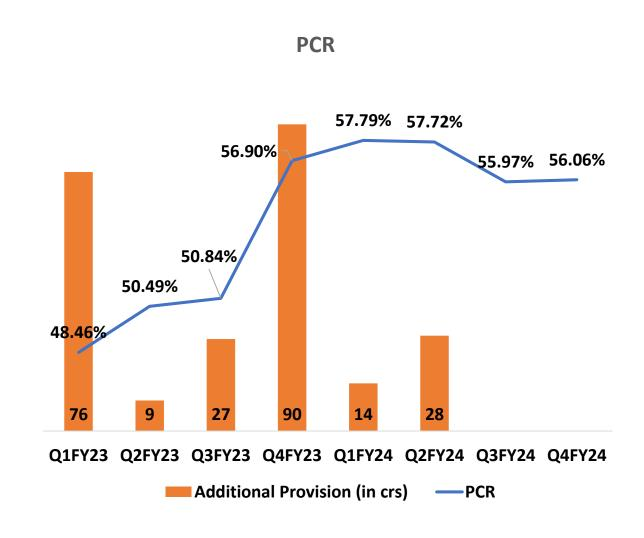


GNPA Movement (Rs. Cr)	Q4FY23	Q1FY24	Q2FY24	Q3FY24	Q4FY24
Opening GNPA Balance	861.36	723.96	770.18	660.50	750.25
Add: Additions during the period	190.59	213.94	256.81	312.19	317.48
Add: One time movement due to NPA classification of co-borrower's loans					38.45
Less:					
i. Upgradations	125.71	87.38	114.86	102.71	136.36
ii. Recoveries (excluding recoveries made from upgraded accounts)	84.79	49.38	167.92	69.77	81.16
iii. Technical or Prudential write-offs	9.21	3.37	8.41	17.15	28.32
Write-offs other than those under (iii) above	108.28	27.59	75.32	32.80	39.07
Closing GNPA Balance	723.96	770.18	660.50	750.25	821.28



### Strengthening Provision Coverage

Asset Classification	Nature	Provisioning as per IRAC	
Sub-standard	Secured	15%	25%
-	Unsecured	25%	70%
Doubtful-1	Secured	25%	65%
-	Unsecured	100%	100%
Doubtful-2	Secured	40%	80%
-	Unsecured	100%	100%
Doubtful – 3	Secured	100%	100%
-	Unsecured	100%	100%



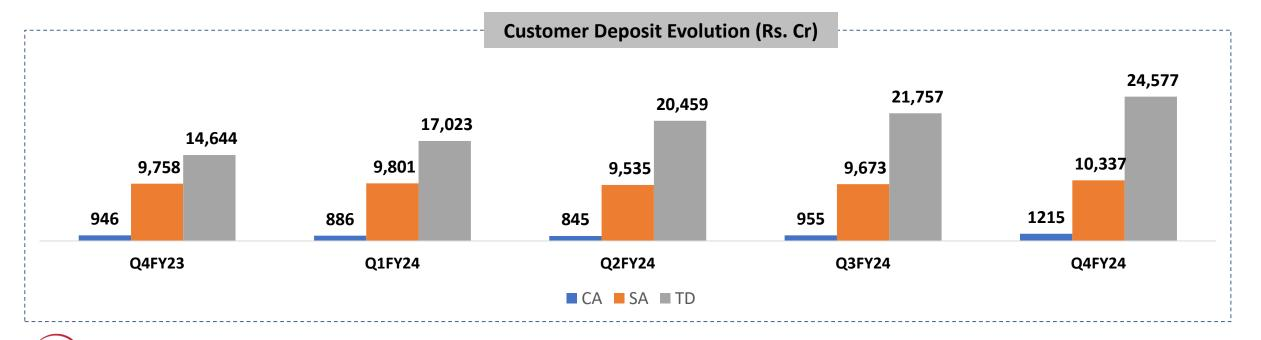


# **Liabilities & Branch Banking**



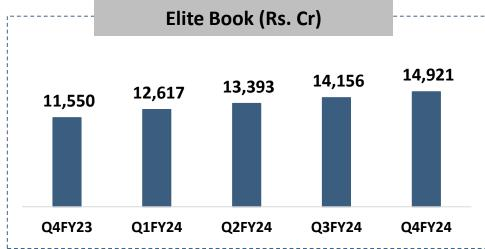
## **Deposits Evolution**

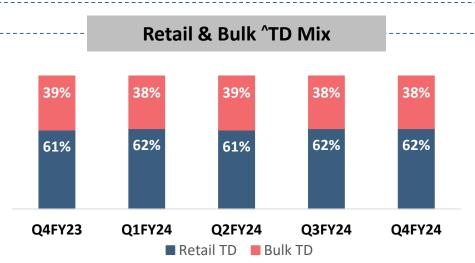
as on 31 Mar 2024	CA [Current Account]	SA  [Savings Account]	CASA [Low cost deposits]	TD [Term Deposits]	CASA+TD [Customer Deposits]
Balance (Cr)	1215	10,337	11,552	^24,577	36,129
as a % of total borrowings (Rs. 37,917 Cr)	3%	27%	30%	65%	95%
as a % of total deposits (Rs. 36,129 Cr)	3%	29%	32%	68%	100%
				^Includes Certifi	cate of Deposits of Rs. 1640 Crs



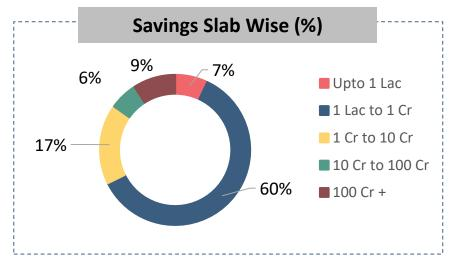


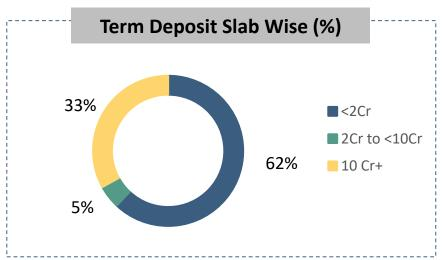
## Customer Deposit Profile



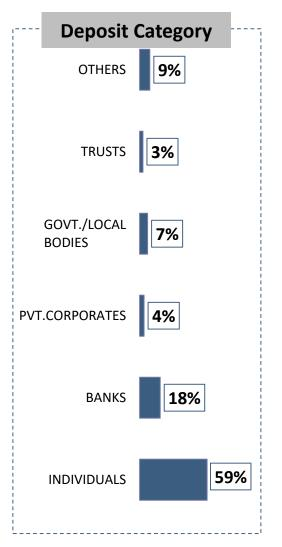


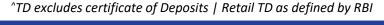
BEYOND BANKING





When you bank with us, you contribute towards a better society.

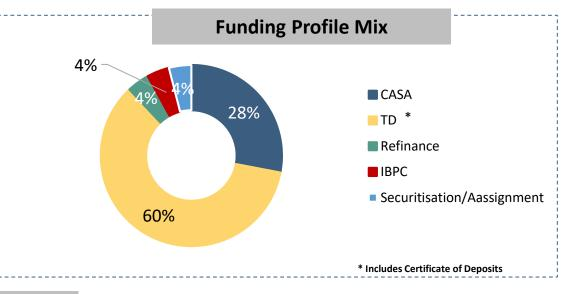


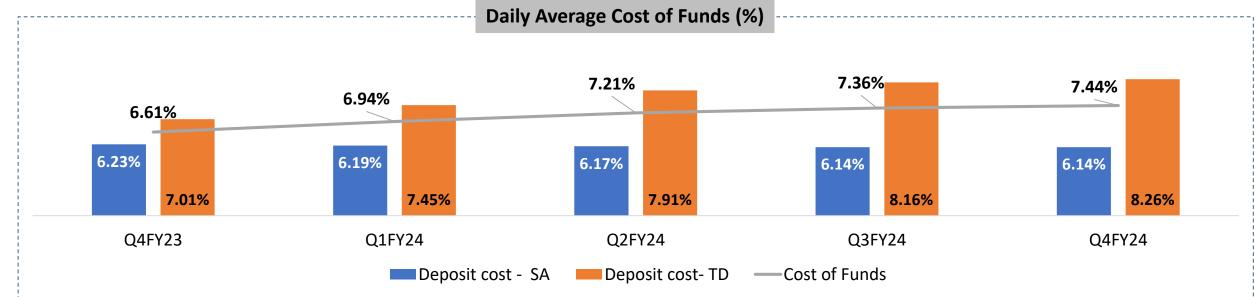




## **Funding Profile**

Book Value (In Rs Cr)	Q4FY23	Q3FY24	Q4FY24
TD	14,644	21,390	22,937
Certificate of Deposits	-	367	1640
Refinance	2,974	2,113	1,788
CASA	10,704	10,628	11,552
Securitization/Assignment	-	1317	1732
IBPC	1650	1830	1180
Total	29,972	37,645	40,829
Securitization/Assignment during the	Quarter	1,390	584





## **Treasury Update**



The Bank's total net Investment portfolio of Rs. 9,069 Crore comprises of SLR and Non-SLR securities

Category (In Rs. Cr)	Q4Y24
SLR	8,382
Non SLR	687
Total	9,069



### **Borrowings & Liquidity**

- The Bank's Certificate of Deposits (CD) programme has highest rating at A1+ from India Rating, CareEdge Ratings & Crisil.
- The Bank's issuer rating has been rated AA-/Stable by India Rating & CareEdge Ratings.
- Liquidity Coverage Ratio (LCR) as on 31.03.2024 is 176%
- Additionally, the Bank has adequate eligible advances available to raise funds through refinance or IBPC whenever required which provides strong cushion to ALM position of the Bank.



Profit on Sale of Investments for the quarter is Rs. 25.64 Crore



# **Financials**



## **Balance Sheet**

Particulars (in Rs Cr)	Mar-24	Mar-23	YoY %	Dec-23	QoQ%
Capital & Liabilities					
Capital	1,135	1,111	2%	1,131	0%
Reserves & Surplus	4,834	4,047	19%	4,584	5%
Networth	5,969	5,158	16%	5,715	4%
Deposits	36,129	25,348	43%	32,385	12%
Borrowings	1,788	2,974	-40%	2,113	-15%
Other Liabilities & Provision	1,418	1,478	-4%	1,368	4%
Total	45,304	34,958	30%	41,580	9%
Assets					
Cash and Balances With Reserve Bank of India	3,500	1,174	198%	2,348	49%
Balances With Banks and Money At Call and Short Notice	79	70	12%	57	38%
Investments	9,065	6,665	36%	8,475	7%
Advances	30,964	25,799	20%	29,210	6%
Fixed Assets	605	379	60%	565	7%
Other Assets	1091	871	25%	926	18%
Total	45,304	34,958	30%	41,580	9%
Gross Advances	34,337	27,861	23%	32,776	5%



### **Profit & Loss Account**

Particulars (in Rs Cr)	Q4FY24	Q4FY23	YoY%	Q3FY24	QoQ%	FY24	FY23	YoY%
Interest Income from Loans	1,279	1,047	22%	1,274	0%	4,921	3,765	31%
Income on Investments	157	101	56%	149	5%	540	316	71%
Interest on balances with RBI and other inter bank funds	9	8	3%	6	50%	26	82	-68%
Total Interest Income	1,445	1,156	25%	1,429	1%	5,487	4,162	32%
Finance Cost								
Interest on deposits	614	380	62%	573	7%	2,146	1,358	58%
Interest on RBI / inter-bank borrowings	6	15	-58%	24	-74%	60	56	7%
Other interest	39	54	-28%	46	-16%	201	203	-1%
Total Finance Cost	659	449	47%	644	2%	2,407	1,617	49%
Net Interest Income	786	707	11%	785	0%	3,080	2,545	21%
Other Income <sup>^</sup>								
Asset Fee Income	135	173	-22%	118	15%	450	419	7%
Treasury & PSLC Fee Income	27	8	256%	30	-10%	104	29	262%
Liability & Distribution Income	60	35	74%	37	61%	165	109	51%
Total Other Income^	222	215	3%	185	20%	719	557	29%



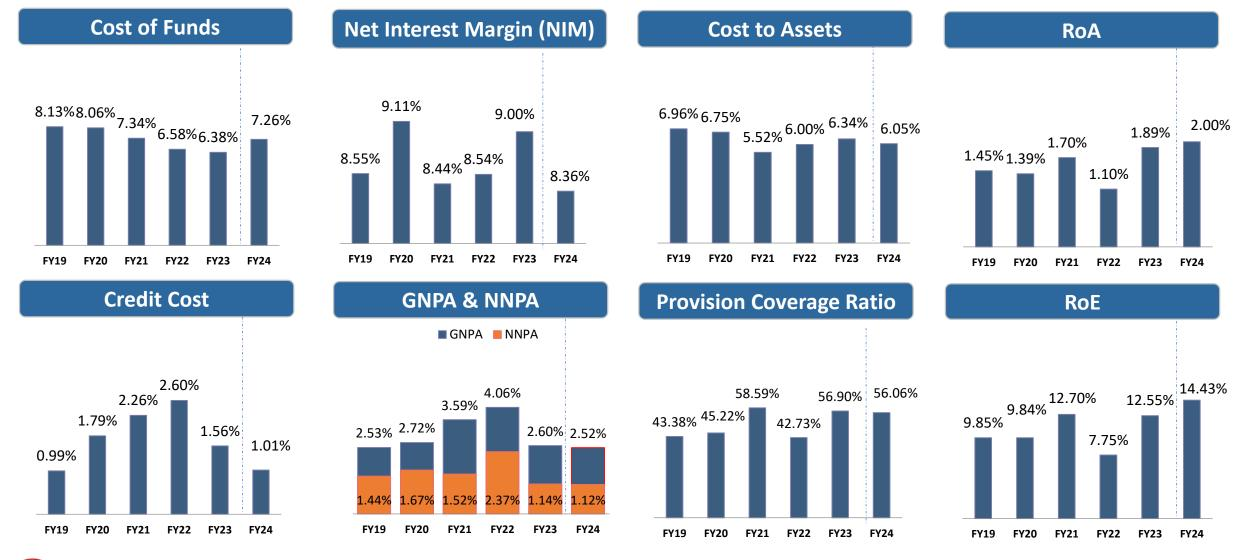
## **Profit & Loss Account**

Particulars (in Rs Cr)	Q4FY24	Q4FY23	YoY%	Q3FY24	QoQ%	FY24	FY23	YoY%
Net Income	1,008	922	9%	971	4%	3,799	3,102	22%
Employee Cost	363	304	20%	346	5%	1,369	1,097	25%
Opex*	270	232	17%	264	2%	1,052	829	27%
Total Operating Expenditure	634	536	18%	610	4%	2,421	1,926	26%
PBT before provision & Write-off	375	386	-3%	360	4%	1,377	1,176	17%
Credit Cost	107	85	25%	84	26%	314	367	-14%
Provision for Security Receipts (SR)		40				0	40	-100%
PBT	268	261	3%	276	-3%	1,063	769	38%
Taxes	61	71	-14%	74	-18%	264	195	35%
PAT	208	190	9%	202	3%	799	574	39%

<sup>\*</sup>Opex is exclusive of digital expenses



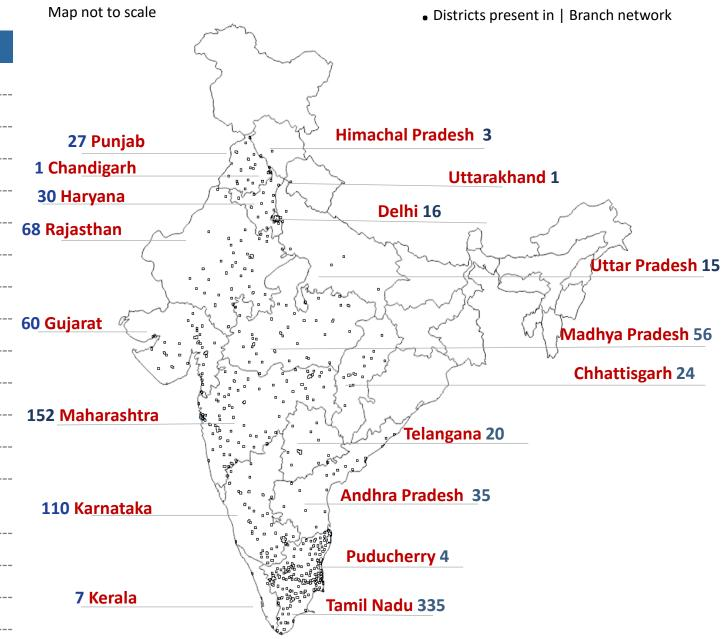
## **Key Ratios - Annual**





### Our Presence

States	Advances (%)	Deposits (%)
Andhra Pradesh	4%	3%
Chandigarh	-	3%
Chhattisgarh	1%	2%
Delhi	2%	8%
Gujarat	5%	6%
Haryana	2%	4%
Himachal Pradesh	0%	
Karnataka	12%	9%
Kerala	0%	1%
Madhya Pradesh	3%	4%
Maharashtra	15%	13%
Punjab	2%	7%
Rajasthan	4%	6%
Tamil Nadu & Pondicherry	49%	28%
Telangana	2%	3%
Uttar Pradesh	1%	2%
Uttarakhand	-	-





# **Beyond Banking**



### Equitas Development Initiatives Trust: Equitas Gurukul Schools



"Nurture and empower children by providing holistic education and transform them into responsible individuals."

100% Pass (%) in 3 Schools; Overall (8 Schools) Pass (%) - 99%

Total No. of Centum in 8 Schools - 60



### No. of Schools: 8

- Owned 7
- Managed 1



### No. of Students enrolled:

- FY24 6992
- FY23 6719

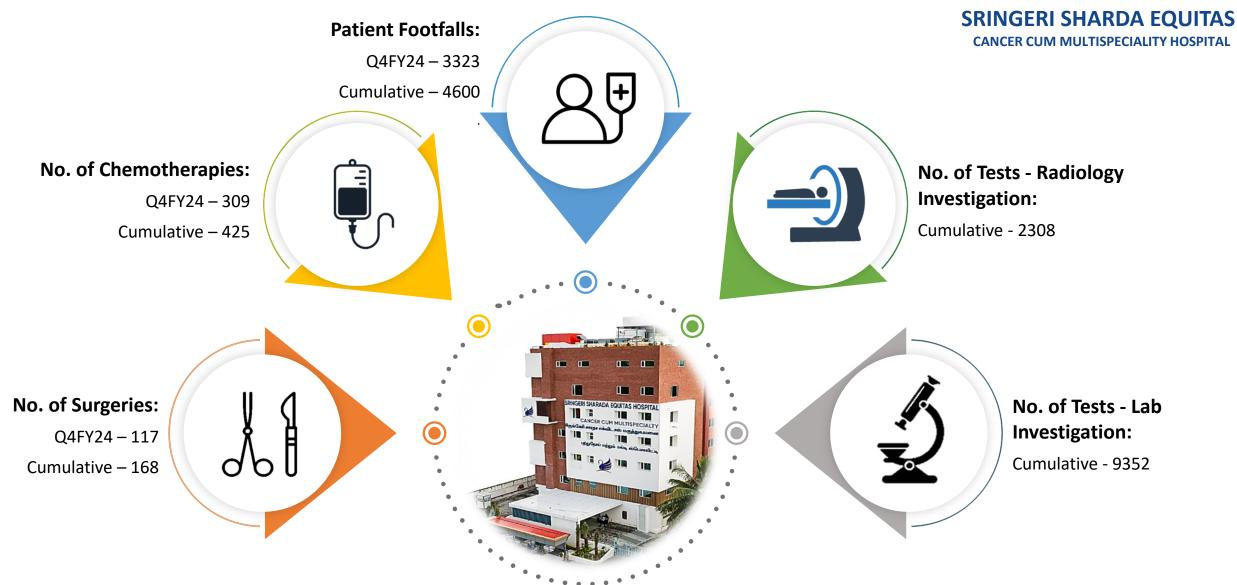






### Equitas Healthcare Foundation: Launched the hospital in Nov '23







### **CSR** Initiatives



#### **CHILDREN SCHOLARSHIP**

Beneficiaries:-Q4FY24 – 33 Cumulative - 2604

#### **DIFFERENTLY ABLED**

Financial help: Inception Year - 2008 Q4FY24 - 1894 Cumulative - 171930

#### **JOB PLACEMENTS**

Placed Youth: Inception Year – 2014 Q4FY24 - 20502 Cumulative - 289524

#### **SKILL TRAINING**

Women Trained: Inception Year - 2008 Q4FY24 - 14716 Cumulative - 667875



### WOMEN EMPOWERMENT

**FREE CATARACT SURGERIES** 

Beneficiaries:-

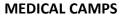
Q4FY24 - 561

Cumulative - 37392

Exhibitions Conducted: Inception Year - 2008 Q4FY24 - 34 Cumulative - 158

#### TRANSGENDER INCLUSION

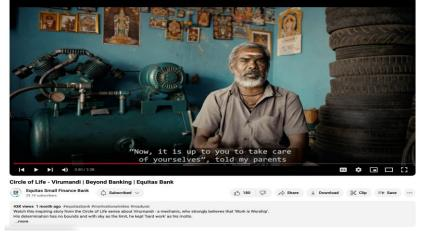
Beneficiaries: Inception Year - 2008 Q4FY24 - 35 Cumulative - 490



Camps Conducted: Q4FY24 - 1413 Cumulative - 46498







### Circle of Life – Work is Worship

https://www.youtube.com/watch?v=02ul4kX-NYs?si=atq8yTYuw9fslJz1

### **Investor Relations**

### **Equitas Small Finance Bank Limited**

Website - https://ir.equitasbank.com/

Email – ir@equitasbank.com

Twitter - @EquitasIR

4<sup>th</sup> Floor, Phase II, Spencer Plaza, No. 769, Mount Road, Anna Salai, Chennai 600 002, Tamil Nadu

**Equitas Small Finance Bank** 

