### **K.P. ENERGY LIMITED**

CIN: L40100GJ2010PLC059169



E-mail: info@kpenergy.in Website: www.kpenergy.in

#### KPEL/INV/PPT/Q4FY21/2021/271

June 29, 2021

To,
Bombay Stock Exchange Limited,
P.J. Towers,
Dalal Street,
Mumbai – 400 001

Ref: Scrip Code: 539686

Sub: Investor Presentation/Key highlights of March 2021 performance

Dear Sir,

Apropos the captioned subject, please find attached herewith the Investor Presentation along with the key highlights of the quarter and year ended March 31, 2021 performance.

This is for your information and records.

Thanking You,

GROUF

Yours faithfully,

For K.P. Energy Limited

**ENERGY IS HERE** 

Ashish A Mithani Whole Time Director DIN: 00152771

Encl.: a/a







**EARNINGS** 

# Presentation Q4FY21



KP ENERGY LIMITED

# Glossary



# Company Snapshot

KP Energy Limited is Gujarat's prominent balance of plant solution provider in Wind Industry engaged, from conceptualization till the commissioning of a wind energy project.



### Gujarat's #1

Gujarat's #1 BOP solutions provider for Wind Farms



#### ~200 MW

~200 MW capacity energised till date with 100% O&M under preview

### ~75 MW

Additional 75 MW energized with KP Energy's Scope of Work complete



### 1.000.8 MW

Order Book and Business Pipeline of 1,000.8 MW for coming 2.5 years



#### ~8.4 MW

Wind Generation Assets of 8.4 MW capacity providing annuity-based income



#### ~514 MW

Power Evacuation Capacity of ~514 MW



Team strength of 120 members



### **Diversified**

Diversified revenue streams



**BSE** listed

# Business Model

### **EPCC**



KPEL offer a unique value proposition, which has been designed to comprehensively address all the complications encountered by WTG manufacturers, IPPs and captive power consumers in setting-up of a wind farm.

We offer BoP Solutions, for WTGs, right from concept till commissioning of the project.

### **0&M**



KPEL delivers thorough support in operations and maintenance for the BOP portion of the project.

### **IPP**



KPEL owns power generation assets with a total capacity of 8.4 MW, at wind farms developed by the company.

#### **Q4FY21 EARNINGS UPDATE**

# **EPCC Scope of Services**



## Site Identification & Acquisition

Our key competence lies in identifying good windy sites and acquire them.



### **Site Preparation**

We have constructed roads & access or ROWs through tough and challenging situations.



### **Construction & Erection**

WTG civil foundation, 33kv USS & internal network as well as logistics, installation & erection of WTG.



#### **Power Evacuation**

Power Evacuation
We have undertake EPCC of 33/66 & 33/220 kv



### **Permits & Approvals**

We obtain all requisite permits & approvals from government bodies for the project and operational life thereof.



### **Operations & Maintenance**

Entire BOP of wind farm for operational life.



# Supplementing Verticals

### INDEPENDENT POWER PRODUCERS (IPP)

### OPERATIONS & MAINTENANCE(O&M)



### 8.4 MW

KP Energy has its own power generation assets of 8.4 MW (4\*2.1 MW) capacity at its own wind farms



### **Dual Objectives of** becoming an IPP:

**Dual Objectives of** becoming an IPP:

- Strategic set-up: Providing assurance to clients
- 2. Annuity based income



## **O&M services**

Provides O&M services for Balance of Plant portion of windfarms



## ~200 MW

As of date, KP Energy has an O&M portfolio of ~200 MW



### **EPCC directly** drives the growth of this segment

EPCC directly drives the growth of this segment. However, the existing portfolio creates an annuity-based income

# Income Statement Summary (Standalone)

Particulars	Q4 FY21	Q3 FY21	Q4 FY20	FY21	FY20	YOY% change
	Audited	Unaudited	Audited	Audited	Audited	
Revenue from Operations	32.52	14.36	5.11	69.04	74.12	(7%)
Total Income	33.35	14.54	5.35	70.52	74.71	(6%)
Total Operating Expense	25.47	9.86	9.07	51.21	63.35	(19%)
EBITDA (Excluding OI and EI)	7.05	4.50	(3.96)	17.83	10.77	66%
EBITDA Margins %	21.68%	31.34%	(77.50%)	25.83%	14.53%	78%
Interest Cost	1.36	1.28	1.87	5.19	4.61	13%
Depreciation and Amortisation	1.07	1.11	1.01	4.32	3.97	9%
Profit Before Taxes	5.45	2.29	(6.59)	9.79	2.78	252%
Profit after Taxes	3.41	2.11	(5.65)	7.21	1.10	555%

# **Balance Sheet** Summary (Standalone)

Particulars	FY21	FY20
	Audited	Audited
Shareholders Fund	61.14	53.94
Non Current Liabilities	124.76	90.44
Current Liabilities	49.81	79.54
Total	235.73	223.92
Non Current Assets	111.73	107.38
Current Assets	123.99	116.54
Total	235.73	223.92

# Segment Results (Standalone)

Q4 FY21	Q3 FY21	Q4 FY20	FY21	FY20
30.17	12.25	2.60	59.47	62.53
1.96	1.82	1.23	8.09	9.34
0.37	0.28	1.27	1.47	2.23
5.22	2.17	(5.62)	8.51	(0.54)
1.37	1.22	(0.20)	5.69	6.00
0.21	0.16	1.10	0.77	1.94
37.22	37.89	27.97	37.22	27.97
23.33	19.38	24.54	23.33	24.54
0.42	0.45	1.42	0.42	1.42
	30.17 1.96 0.37 5.22 1.37 0.21	30.17 12.25 1.96 1.82 0.37 0.28 5.22 2.17 1.37 1.22 0.21 0.16 37.22 37.89 23.33 19.38	30.17 12.25 2.60 1.96 1.82 1.23 0.37 0.28 1.27 5.22 2.17 (5.62) 1.37 1.22 (0.20) 0.21 0.16 1.10 37.22 37.89 27.97 23.33 19.38 24.54	30.17 12.25 2.60 59.47 1.96 1.82 1.23 8.09 0.37 0.28 1.27 1.47  5.22 2.17 (5.62) 8.51 1.37 1.22 (0.20) 5.69 0.21 0.16 1.10 0.77  37.22 37.89 27.97 37.22 23.33 19.38 24.54 23.33

# Cash Flow Statement (Standalone)

Particulars	FY21	FY20
	Audited	Audited
Cash flow from Operating Activities	(20.35)	(18.23)
Cash Flow from Investing Activities	(7.90)	(25.82)
Cash Flow from Financing Activities	37.75	44.32
Net increase/(decrease) in cash and cash equivalents	9.49	0.26
Cash and cash equivalents at the beginning of the period	7.13	6.86
Cash and cash equivalents at the end of the period	16.62	7.13

# Income Statement Summary (consolidated)

Particulars	Q4 FY21	Q3 FY21	Q4 FY20	FY21	FY20	YOY% change
	Audited	Unaudited	Audited	Audited	Audited	
Revenue from Operations	35.21	14.36	5.98	71.73	74.99	(4%)
Total Income	36.04	14.54	6.22	73.21	75.58	(3%)
Total Operating Expense	28.16	9.86	9.84	53.90	64.22	(16%)
EBITDA (Excluding OI and EI)	7.05	4.50	(3.85)	17.83	10.78	65%
EBITDA Margins %	20.02%	31.34%	(64.36%)	24.86%	14.37%	73%
Interest Cost	1.36	1.28	1.87	5.19	4.62	12%
Depreciation and Amortisation	1.36	1.10	1.00	4.61	3.97	16%
Profit Before Taxes	5.15	2.28	(6.49)	9.49	2.78	241%
Profit after Taxes	2.26	2.10	(5.55)	6.05	1.10	451%

# **Balance Sheet** Summary (consolidated)

Particulars	FY21	FY20
	Audited	Audited
Shareholders Fund	89.10	84.18
Non Current Liabilities	131.72	95.66
Current Liabilities	49.97	80.07
Total	270.80	259.93
Non Current Assets	149.16	130.82
Current Assets	121.64	129.11
Total	270.80	259.93

# Segment Results (consolidated)

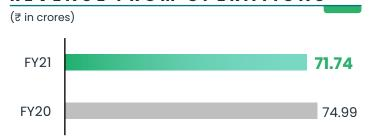
Q4 FY21	Q3 FY21	Q4 FY20	FY21	FY20
32.87	12.25	3.48	62.16	63.41
1.96	1.82	1.23	8.09	9.34
0.37	0.28	1.27	1.47	2.23
4.92	2.18	-5.52	8.22	-0.54
1.37	1.22	-0.20	5.69	6.00
0.21	0.16	1.10	0.77	1.94
65.33	68.14	58.84	65.33	58.84
23.33	19.39	23.91	23.33	23.91
0.42	0.45	1.42	0.42	1.42
	32.87 1.96 0.37 4.92 1.37 0.21 65.33 23.33	32.87 12.25 1.96 1.82 0.37 0.28  4.92 2.18 1.37 1.22 0.21 0.16  65.33 68.14 23.33 19.39	32.87 12.25 3.48 1.96 1.82 1.23 0.37 0.28 1.27  4.92 2.18 -5.52 1.37 1.22 -0.20 0.21 0.16 1.10  65.33 68.14 58.84 23.33 19.39 23.91	32.87 12.25 3.48 62.16 1.96 1.82 1.23 8.09 0.37 0.28 1.27 1.47  4.92 2.18 -5.52 8.22 1.37 1.22 -0.20 5.69 0.21 0.16 1.10 0.77  65.33 68.14 58.84 65.33 23.33 19.39 23.91 23.33

# Cash Flow Statement (consolidated)

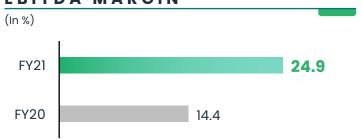
Particulars	FY21	FY20
	Audited	Audited
Cash flow from Operating Activities	(10.69)	(28.40)
Cash Flow from Investing Activities	(18.01)	(40.37)
Cash Flow from Financing Activities	37.77	68.92
Net increase/(decrease) in cash and cash equivalents	9.06	0.14
Cash and cash equivalents at the beginning of the period	7.61	7.46
Cash and cash equivalents at the end of the period	16.67	7.61

# FY21 Financial Highlights

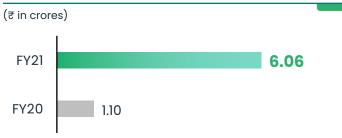
#### **REVENUE FROM OPERATIONS**



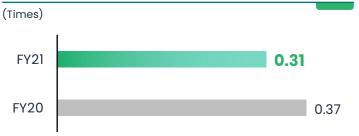
#### EBITDA MARGIN



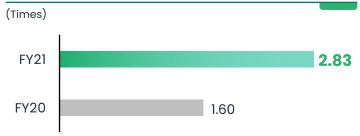
#### PAT



#### **DEBT TO EQUITY**



#### INTEREST COVERAGE RATIO



Note: Consolidated Figures KP ENERGY LIMITED | 15

# Execution **Performance**

### SIDHPUR PROJECT (252MW) FOR CLP AT DEVBHOOMI DWARKA, GUJARAT

The company has taken a position on the ground, and actions on all fronts are visible:

220KV EHV line works have started by the deployment of two contractors at opposite ends. RoW acquisition, excavation, and foundation works are at a fast pace.

300MW Windfarm Pooling Substation area development works completed, and civil works for Switchyard & control room building are in progress. All permits in place: design & Equipment technical parameters, SCM activities are undertaken by the engineering team of KPE.

Civil works for access to Substation and WTG locations were completed for almost 40% of locations as homework was ready with the Site Execution team.

Layout optimisation, physical survey, engineering, and procurement activities for developments 33kv internal network is 80% completed.

Team KPE has celebrated one full year of zero near miss Safety record at the Site.



# Execution Performance

### GADHSISA & VANKI PROJECTS (300MW EACH )AT KUTCH, GUJARAT

- Finally, the documentation pending for EHV is duly completed and the accounting closure of the Gadhsisa project will resume in the coming Quarter. All possible support extended by team KPE for successful commissioning of rest activities for Project Completion by GE.
- 2. KPE secured Project Specific Fund Assistance Loan from GE to the tune of ₹80.50 Cr for completion of the transmission line. Upon account reconciliation completion, these advances would get set off against Cost over-run claims of KPE.
- Adjoining Vanki Site discussions resumed with prospective buyers.

#### 30MW EVERGREEN PROJECT AT MAHUVA-II SITE, BHAVNAGAR

The company has actively pursued and discussed with India's prominent investors to develop a Hybrid Site, and discussion would enable substantial business opportunities for maiden Hybrid exposure for KPE. These Sites are land-ready windfarm propositions of KPE.

### 120MW MAHUVA-III/IV/V SITE, BHAVNAGAR

Company has actively pursued and discussed with India's prominent investors for development of Hybrid Site and discussion would enable huge business opportunities for maiden Hybrid exposure for KPE. These Sites are land ready windfarm propositions of KPE.

# Result Discussion

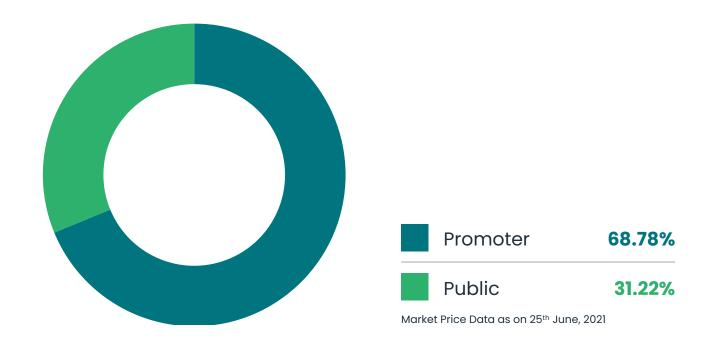


#### RESULT DISCUSSION

- Numbers on board itself signifies the present-day statistics for the company.
  - Revenue grew by 126% over the last quarter. ~6 times than same quarter the previous year.
  - EPC revenue is highest amongst last 6 quarters.
  - c) As a result of the scientific and pragmatic approach in execution by team KPE, we have reduced staff by improving productivity resulting in the multiplication of revenue. This trend is a USP for KPE as the company has always believed in providing inclusive growth to its employees.
  - Earnings and EPS have grown by ~5.5 times comparing last financial year.
  - Current Liabilities have reduced by 37% over last year.
  - Current Assets have increased by 6% over last year.
  - Inventory of ₹~77 crores; has increased by 26%, comprising a ready-to-charge transmission network of ~ 70kms in Kutch, which is practically impossible to replicate by new entrants.
- New India operates on palm, and gone are days on a desk. Team KPE has implemented ERP in its project activities and, in a short span, would get empowered to demonstrate efficiency improvement on all counts to manage MORE Wind Sites, MORE Resources and earn MORE revenues efficiently.

# Market Statistics

## SHAREHOLDING SUMMARY FOR KP ENERGY LIMITED



Current Market Price	71.60
52 Week High/Low	51.05/90.30
Market Capitalization	₹79.58 Cr
Shares Outstanding	₹1.11 Cr
BSE Scrip Code	539686

Market Price Data as on 25th June, 2021

Note: Consolidated Figures KP ENERGY LIMITED | 19

## **Contact Us**

### KP ENE RGY LIMITED

Office address: 'KP House', Opp Ishwar Farm Junction BRTS, Near Bliss IVF Circle, Canal Road, Bhatar, Surat 395017, Gujarat, India



+91 261 2234757



info@kpenergy.in



www.kpenergy.in

### KARMIT SHETH

CS and Compliance Officer



secretarial@kpgroup.co

## Disclaimer

No representation or warranty, express or implied, is made as to, and no reliance should be placed on, the fairness, accuracy, completeness or correctness of the information or opinions contained in this presentation. Such information and opinions are in all events not current after the date of this presentation. Certain statements made in this presentation may not be based on historical information or facts and may be "forward looking statements" based on the currently held beliefs and assumptions of the management of KP Energy Limited ("Company" or "KP Energy"), which are expressed in good faith and in their opinion reasonable, including those relating to the Company's general business plans and strategy, its future financial condition and growth prospects and future developments in its industry and its competitive and regulatory environment. Forward-looking statements involve known and unknown risks, uncertainties and other factors, which may cause the actual results, financial condition, performance or achievements of the Company or industry results to differ materially from the results, financial condition, performance or achievements expressed or implied by such forward-looking statements, including future changes or developments in the Company's business, its competitive environment and political, economic, legal and social conditions. Further, past performance is not necessarily indicative of future results. Given these risks, uncertainties and other factors, viewers of this presentation are cautioned not to place undue reliance on these forward-looking statements. The Company disclaims any obligation to update these forward-looking statements to reflect future events or developments. This presentation is for general information purposes only, without regard to any specific objectives, financial situations or informational needs of any particular person. This presentation does not constitute an offer or invitation to purchase or subscribe for any securities in any jurisdiction. No part of it should form the basis of or be relied upon in connection with any investment decision or any contract or commitment to purchase or subscribe for any securities. This presentation may not be copied or disseminated, in whole or in part, and in any manner.