

IWL: NOI: 109: 2021

12th February, 2021

The Secretary	The Secretary
BSE Limited	National Stock Exchange of India Limited
Phiroze Jeejeebhoy Towers	Exchange Plaza, Bandra Kurla Complex
Dalal Street	Bandra (E)
Mumbai 400 001	Mumbai 400 051

Scrip code: 539083

Scrip code: INOXWIND

Sub: Disclosure of Material Event/ Information under Regulation 30 of SEBI (Listing Obligations and Disclosure Requirements) Regulations, 2015 – Earnings Presentation

Dear Sir/ Madam,

Pursuant to the Regulation 30 of the Securities and Exchange Board of India (Listing Obligations and Disclosure Requirements) Regulations, 2015, please find enclosed a copy of the Earnings Presentation on the Standalone and Consolidated Unaudited Financial Results of the Company for the quarter and nine months ended 31st December, 2020. The said Earnings Presentation is also being uploaded on the Company's website, <u>www.inoxwind.com</u>.

We request you to please take the above on record.

Thanking You

Yours faithfully, For **Inox Wind Limited**



Company Secretary

Encl: As above







INOX WIND LIMITED Q3FY21 INVESTOR UPDATE



This presentation and the following discussion may contain "forward looking statements" by Inox Wind Limited ("IWL" or "the Company") that are not historical in nature. These forward looking statements, which may include statements relating to future state of affairs, results of operations, financial condition, business prospects, plans and objectives, are based on the current beliefs, assumptions, expectations, estimates, and projections of the management of IWL about the business, industry and markets in which IWL operates.

These statements are not guarantees of future performance, and are subject to known and unknown risks, uncertainties, and other factors, some of which are beyond IWL's control and difficult to predict, that could cause actual results, performance or achievements to differ materially from those in the forward looking statements.

Such statements are not, and should not be construed, as a representation as to future performance or achievements of IWL. In particular, such statements should not be regarded as a projection of future performance of IWL. It should be noted that the actual performance or achievements of IWL may vary significantly from such statements.



DISCUSSION SUMMARY



- OPERATIONAL HIGHLIGHTS
- □ FINANCIAL HIGHLIGHTS
- □ SIGNIFICANT MARKET OPPORTUNITIES
- ORDER BOOK
- TECHNOLOGY
- □ O&M STRONG ANNUITY MODEL
- WORKING CAPITAL ANALYSIS
- CASH FLOW AND DEBT ANALYSIS
- WIND AUCTIONS
- □ WIND SECTOR: GAINING STRENGTH
- □ MANUFACTURING CAPACITY
- □ SHAREHOLDING STRUCTURE
- □ FINANCIALS











Operations

- ✓ The Company has become EBITDA positive after three consecutive quarters of negative EBITDA. The business is gradually getting back on track, as a result of ramp up in new supplies.
- Manufacturing operations are streamlined across all the plants and are fully geared for up coming ramp up in supplies.
- ✓ We expect high growth Q4 onwards on the back of new supplies for the existing order book as well as commissioning revenues.
- ✓ Significant *repeat* order(s) are on the verge of closure ; expect announcements shortly.
- Multiple retail orders won, which will result in liquidation of stuck up inventory and free up our working capital.
- ✓ Our consolidated order book as on date stands at 1328.7 MW.



OPERATIONAL HIGHLIGHTS



Operations

- Execution of the Continuum project is in full swing and commissioning of turbines will take place progressively in the near future. We have recently commissioned Renew Power's 18 MW at Anjar, in Gujarat and some small retail orders.
- ✓ Post receiving the requisite approvals, the Equity allocation of IWISL is progressing well.
- ✓ We have achieved financial closure for un commissioned 100 MW of SECI SPVs with PFC. This will enable us to free up significant short term capital blocked in a 50 MW un commissioned SPV.
- All future project executions at Dayapar (Gujarat) including the Continuum order will be on a plug and play basis given the common infrastructure which includes the 220 KV transmission line, the 220 KV substation and bay are already in place.



FINANCIAL HIGHLIGHTS



Key Balance Sheet Actions

- ✓ During the Q3FY21, The Company has raised Rs. 199 crs by issuing Non Convertible Debentures (NCDs) at 9.5%.
- ✓ The proceeds were utilised inter alia to optimise working capital and retire high cost debt. It will improve the short term fund availability of the Company.
- On the front of raising equity, IWISL has already started allocating the equity against multiple EOIs (Expression of Interest) received by the Company.
- ✓ Certain other initiatives are in progress which will lead to significant reduction in financial costs

Financials .

- The impact of COVID -19 lock down on the Revenue and Margins is now behind us.
- ✓ Revenue and EBITDA compared to preceding quarter :
 - Revenue of Rs. 204 crs in Q3FY21 against revenue of Rs. 171 crs in Q2FY21
 - EBITDA profit of Rs. 8 crs in Q3FY21 against EBITDA loss of Rs. 33 crs in Q2FY21





- ✓ Globally there is a huge thrust on renewable energy. Across the world, the marginal cost of renewable energy today is the lowest within the energy basket. Recently the United States of America has rejoined the Paris Climate Accord. Tackling climate change and ESG compliance today are global priorities.
- ✓ India has announced a renewable energy target of 175 GW by 2022 and a target of 450 GW by 2030. Similar major announcements have been made by various countries globally including China to the tune of 1200 GW by 2030.
- ✓ Recently Prime Minister Narendra Modi inaugurated the world's largest Hybrid Renewable Energy Park in the district of Kutch in Gujarat - 30 GW !! More such hybrid parks are expected to be developed across the country on the lines of solar parks. These hybrid parks will be on a plug and play model where in the land and power evacuation facilities will be provided by the state/development agencies.
- ✓ Hybrid Tenders are increasingly gaining traction wherein the minimum wind capacity will be 33% of the contracted capacity.
- ✓ SECI has recently floated two more tenders:
 - SECI X Wind Tender of 1200 MW and
 - RTC II Tender of 2500 MW



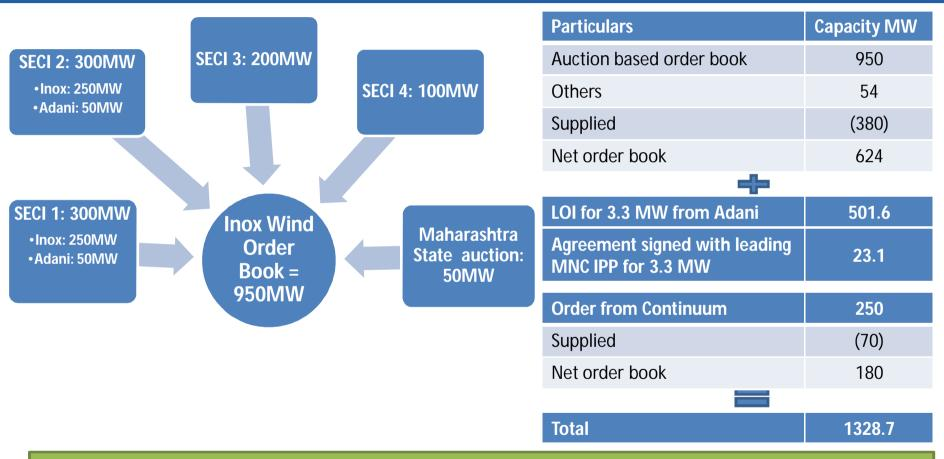


- ✓ The sector is witnessing active participation by multiple existing players as well as seeing entry of players like JSW, O₂, Ayana and creation of new renewable energy platform of investors backed by private equity and pension funds like KKR, Edelweiss, Sakura, CPPIB etc.
- ✓ NTPC has announced a renewable energy target of 32 GW by 2032. Various other PSUs are also aggressively looking at expanding their renewable energy capacities.
- ✓ We see a significant opportunity to further leverage, by being amongst the lowest cost producer of wind turbines globally. Along with our 3.3 MW Wind Turbine Platform, we are well placed to thrive under the auction regime and achieve sustainable margins as which we used to enjoy during the FIT regime.
- ✓ We are fully focused and on track for the launch of 3.3 MW WTG and expect the prototype to be in place in the near future. The Commercial production of 3.3 MW WTG shall commence simultaneously.
- ✓ Our O&M business gives us a "real" significant opportunity for monetization and has the potential for significant organic and inorganic growth and we are fully focused on leveraging this.



ORDER BOOK





•Above order book will translate into revenues of ~Rs.7800 crores over the next ~ 24 months.



TECHNOLOGY

INOX WIND

✓ Inox Wind extends its existing 2MW product offering with the launch of the 3.3MW wind turbines which are ideally suited for low wind regimes in India.

✓ The newly launched 3.3MW turbine is a globally operating proven platform which will further improve energy yields and reduce levelized cost of electricity.

✓ The 3.3MW wind turbine will have a 146 meter rotor dia which will probably be the largest rotor dia in India and will be available in a host of hub heights which can be selected as per site conditions.

Technical Specification

- ✓ Rated power: 3300KW
- ✓ Drive Train : DF, 6 Pole Generator
- ✓ Turbine Design : AMSC, Austria
- ✓ Rotor diameter : 146m
- ✓ Tower construction type : Tubular Steel
- ✓ Cut-in wind speed (10 min mean) Vin : 2.9 m/s
- ✓ Rated wind speed (steady wind) Vr : 9.5 m/s
- ✓ Cut-out wind speed (10 min mean) Vout : 20 m/s





- Inox Wind has multi year O&M agreements for its fleet across customers and from the upcoming new financial year, a significant part of the WTGs will be beyond the free O&M/warranty period.
- Moreover, with the increase in the fleet size on the back of strong auction order inflow, we expect this revenue stream to pick up strongly in the coming years.
- ✓ O&M revenues are noncyclical in nature, have steady cash flow generation and higher margins.
- Our O&M business gives us a "real" significant opportunity for monetization and has the potential for significant organic and inorganic growth and we are fully focused on leveraging this.



WORKING CAPITAL ANALYSIS



In Do Cr

						in RS. Cr.
Particulars	Sep-19	Dec-19	Mar-20	Jun-20	Sep-20	Dec-20
Inventory	1,086	993	994	1,115	1,020	958
Net Receivables	723	519	110	65	70	22
Net Payables	757	623	656	760	644	496
Others	224	255	296	311	231	164
Net Working Capital	828	635	152	109	214	320

•Inventory: Consolidated Inventory levels are lower due to execution of Continuum and other orders, also includes the project work in progress at sites which will be commissioned over the coming quarter(s). Going ahead, we expect inventory levels to further come down as the execution picks up pace in the coming quarters. Inventories will also be consumed towards new orders bagged by the Company.

•Net Receivables: Net receivables remain stable in line with the previous quarter which is due to continued collection from past receivables.

•Net Working Capital: There is a marginal increase in net working capital primarily due to reduction in the current liabilities. As we ramp up supply and execution, we expect this to improve further.

CASH FLOW AND DEBT ANALYSIS



In Rs. Cr.

Particulars	Q3FY21	Q2FY21	FY20	FY19	
Opening Net Debt	(838)	(645)	(916)	(705)	
Cash Profit	(29)	(55)	(198)	27	
Net Working Capital Changes	(106)	(105)	1,062	26	
Сарех	(53)	(2)	(304)	(113)	
Others	(49)	(32)	(277)	(151)	
Closing Net Debt	(1,076)	(838)	(634)	(916)	

Particulars	Q3FY21	Q2FY21	FY20	FY19
Net Debt	1,076	838	634	916
Equity	1,489	1,541	1,686	1,964
Net Debt: Equity (x)	0.72	0.54	0.38	0.47

Healthy Net Debt to Equity ratio of 0.72x

Closing net debt is higher due to reclassification of the current maturity of debts.



WIND AUCTIONS



Auction	Period	Volume (MW)
SECI 1 – SECI 3	Feb'17 – Mar'18	4050MW
State Auctions	Feb'17 – Mar'18	1500MW
SECI 4	Apr-18	2000MW
NTPC	Aug-18	1200MW
SECI 5	Sep-18	1200MW
Hybrid 1	Dec-18	840MW
SECI 6	Feb-19	1200MW
Gujarat	May-19	745MW
Hybrid 2	May-19	720MW
SECI 7	Jun-19	480MW
SECI 8	Aug-19	440MW
Hybrid 3	Mar-20	1200MW
RTC 1	May-20	400MW
SECI 9	Aug-20	970MW
Total		16945MW

• The ~17 GW auctions conducted in the past 36 months should reflect in capacity addition over FY21 and FY22. About 4 GW of this has been commissioned to date.

• In addition, the government has announced wind auctions of 10GW per annum till 2028* which provides huge potential runway for the sector.

• RPO target increased to 21% for FY22 for state discoms from 17% in FY19**.

• Strong volume of upcoming auctions from SECI, across wind and wind solar hybrid tenders in the coming months.

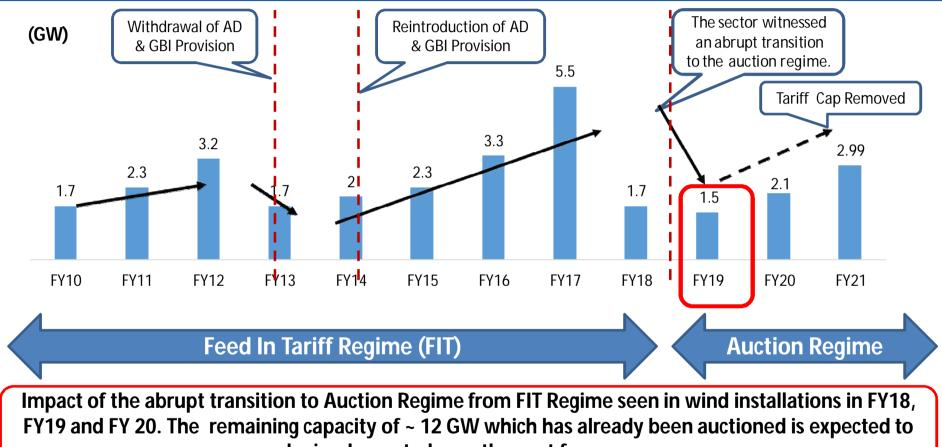
* https://www.financialexpress.com/economy/india-to-auction-40-gw-renewables-every-year-till-2028/1226479/

** https://www.livemint.com/Money/enQ7h8JaD6rKXGXiMTsORM/Govtsrenewableenergyusagetargets-ambitious-scaling-up.html



WIND SECTOR: GAINING STRENGTH





be implemented over the next few years.



MANUFACTURING CAPACITY



CURRENT CAPACITY (MW)						
Plant Location	Una, Location Himachal Gujarat Pradesh			Total		
Nacelles & Hubs	1,100	-	-	1,100		
Blades	-	800	800	1,600		
Towers	-	300	300	600		

- ✓ Well positioned to take advantage of the growing market.
- ✓ Potential to debottleneck our nacelle and tower capacity with minor capex. Tower capacity can also be outsourced depending on project location.
- Manufacturing operations have been fully established at the newly set up plant at Bhuj, Gujarat and are in full swing.

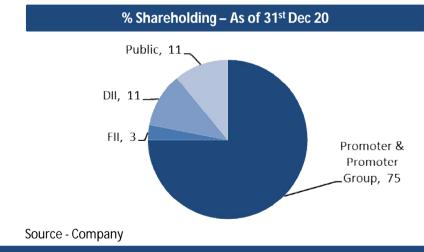


SHAREHOLDING STRUCTURE





Source - BSE



Market Data	As on 11 th Feb 21 (BSE)
Market capitalization (Rs. Cr)	1627
Price (Rs.)	73.30
No. of shares outstanding (Cr)	22
Face Value (Rs.)	10.0

Source - BSE

Key Investors as of 31 st Dec 20	% Holding
Progressive Star Finance Pvt. Ltd.	2.6%
Lend Lease Company India Limited	2.1%
Aadi Financial Advisors LLP	1.3%
Elara India Opportunities Fund Ltd.	1.0%

Source – Company



FINANCIALS : CONSOLIDATED P&L STATEMENT



(In Rs Lakhs)	Q3FY21	Q3FY20	Q2FY21	9M FY21	9M FY20	FY20
Income						
a) Revenue from operation (net of taxes)	20,380	17,274	17,109	47,155	57,093	76,019
Other Income	564	702	553	1,640	1,670	2,419
Total Income from operations (net)	20,944	17,976	17,662	48,795	58,763	78,438
Expenses						
a) Cost of materials consumed	13,333	5,437	3,924	19,353	18,828	18,037
b) Purchases of stock-in-trade	267	-	7,928	12,528	-	11,495
c)Changes in inventories of finished goods,	330	(1,522)	(1,367)	(1,472)	(159)	(2,917)
work-in-progress and stock-in-trade	330	(1,522)	(1,307)	(1,472)	(159)	(2,917)
d) Employee benefits expense	2,509	2,313	2,474	7,271	6,870	9,022
e) Finance costs	7,045	4,471	6,101	19,454	14,790	24,377
f) Erection, Procurement & Commissioning Cost	1,172	6,132	4,798	7,822	20,524	25,768
g) Foreign Exchange Fluctuation (Gain)/Loss (net)	(334)	778	270	(149)	413	1,379
h) Depreciation and amortization expense	2,288	2,151	2,135	6,516	5,741	8,030
i) Other expenses	2,862	2,445	2,975	8,609	5,197	7,513
Net Expenditure	29,472	22,205	29,238	79,932	72,204	1,02,680
Profit/(Loss) before exceptional items & tax	-	-	(11,576)	(31,137)	-	(24,242)
Exceptional item - One time provision for expected						10 700
credit losses	-	-	-	-	-	18,739
Profit/(Loss) from ordinary activities before tax	(8,528)	(4,183)	(11,576)	(31,137)	(13,417)	(42,981)
Total Provision for Taxation	(3,331)	(1,436)	(3,976)	(11,012)	(4,695)	(15,041)
Profit/(Loss) for the period	(5,197)	(2,747)	(7,600)	(20,125)	(8,722)	(27,940)
Other Comprehensive Income (after tax)	39	46	2	25	90	99
Total Comprehensive Income for the period						
comprising Net Profit/(Loss) for the period & Other	(5,158)	(2,701)	(7,598)	(20,100)	(8,632)	(27,841)
Comprehensive Income	(-,,	()		(/	(-,,	(
Earning Before Interest, Tax, Depreciation &						
Amortization (EBITDA) Incl Other Income	805	2,439	(3,340)	(5,167)	7,114	8,165
Paid-up Equity Share Capital (Face value of Re 10 each)	22,192	22,192	22,192	22,192	22,192	22,192
Basic & Diluted Earnings per share (Rs)						•
(Face value of Re 10 each) - Not annualized	(2.34)	(1.24)	(3.42)	(9.07)	(3.93)	(12.59)





THANK YOU



Jitendra Mohananey Group Financial Controller Contact No: 0120 6149600 Email : Investors.iwl@inoxwind.com

