

CAPTAIN PIPES LTD.

Regd. Office & Works: Survey No. 257, Plot No. 23 to 28, N.H. No. 27, SHAPAR (Veraval) Dist. Rajkot (Gujarat) INDIA. Phone: +91 2827-252410, Mobile: +91 99090 29066 website: www.captainpipes.com | e-mail: info@captainpipes.com CIN.: L25191GJ2010PLC059094

15TH MAY, 2023

To,
General Manager,
Listing Department,
The Bombay Stock Exchange Limited,
P. J. Towers, Dalal Street,
Mumbai – 400 001

Scrip Name: CAPTAIN PIPES LTD.

Scrip No.: 538817

Subject: Earnings presentation for the year ended on MARCH 31, 2023 under the SEBI (Listing Obligation and Disclosure Requirements), Regulations 2015.

Dear Sir/Madam,

Pursuant to provisions of Regulation 30 of SEBI (Listing Obligations and Disclosure Requirements) Regulations, 2015, attached herewith earnings presentation for the year ended on March 31, 2023.

This is for your record and information.

FOR, CAPTAIN PIPES LIMITED

GOPAL KHICHADIA GOPALBHAI D KHICHADIA (MANAGING DIRECTOR) DIN: 00127947



INVESTOR PRESENTATION MAY 2023



COMPANY OVERVIEW



About the Company

- Incorporated in 2010, Captain Pipes Limited (CPPL) has established itself as one of the leading brands in the PVC Pipes industry with its excellent quality products and strong distribution network.
- CPPL has a complete range of PVC Pipes and Fittings for application in Agriculture and Plumbing
- The company is led by dynamic management team under Mr. Ramesh Khichadia and Mr. Gopal Khichadia who have 30+ years experience.
- The company has marketing and distribution network across multiple states in India and also exports to many countries

Business Segments



Agriculture Solutions

Column Pipes Pressure Pipes Agri Fittings



Plumbing Solutions

uPVC Pipes & Fittings CPVC Pipes & Fittings SWR Pipes & Fittings

FY23 Financial Highlights

Revenue

INR 855 Mn

4 Year CAGR

23%

EBITDA

INR 40 Mn

4 Year CAGR

15%

PAT

INR 18 Mn

4 Year CAGR

65%

MANUFACTURING FACILITY



- CPPL has set up their modern plant at National High-Way 27 at Shapar (Veraval) near Rajkot, Gujarat.
- Working along with the growing market demand, it is fully equipped with hi-tech machinery and tools, with extrusion and injection moulding machines of German and Japanese technology, that are must for quality production.
- The company is a client centric organization and strives to meet the exact requirements of their clients. This is why, they also custom design their range as per the specifications of their clients.
- They have been able to garner a **huge client base in the global market** due to their quality range and their ability to provide bulk requirements for their valued clients.

Extrusion Machines (German Technology)

Column Pipes, Pressure Pipes, Plumbing Pipes (UPVC, CPVC, SWR)

Injection Moulding Machines (Japanese Technology)

Agri Fittings, Plumbing Fittings (UPVC, CPVC, SWR)





KEY STRENGTHS

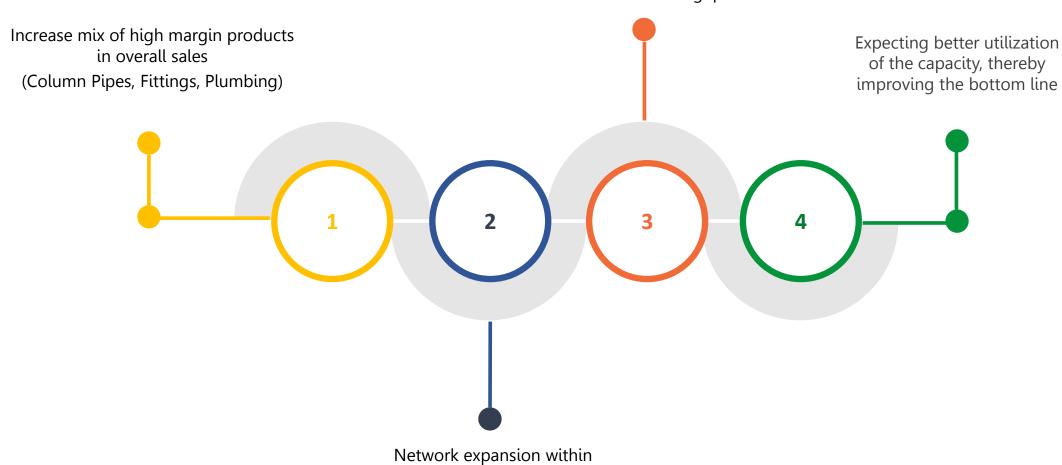




FUTURE GROWTH STRATEGY



Increase spend on marketing to increase brand strength and improve ASP in areas with strong presence



and outside the country

PRODUCT PORTFOLIO

uPVC **COLUMN PIPES**

FOR SUBMERSIBLE PUMP SET













Resistance



Easy To Install



RIGID uPVC PIPES & FITTINGS

FOR AGRICULTURE SOLUTIONS



High Corrosion & Quality









To Install



CPVC PLUMBING SYSTEMS IDEAL FOR

HOT & COLD

WATER APPLICATION







Resistant up to





UV Resistant



Resistance



uPVC PLUMBING SYSTEMS

FOR COLD WATER





Resistant





Resistance







Easy Handling



SWR PIPES & FITTINGS

FOR SEWAGE WATER & RAIN WATER DISCHARGE














Effective

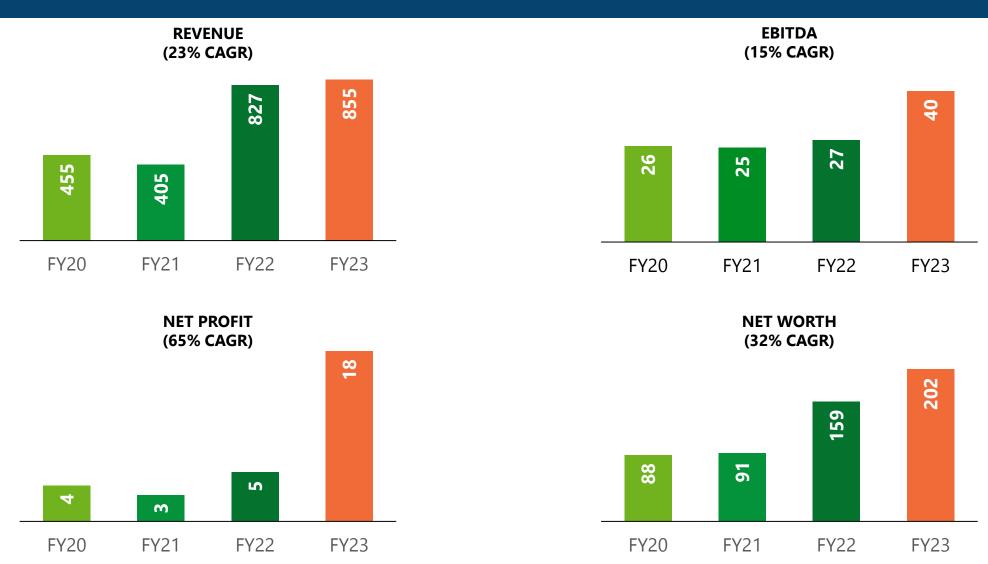






FINANCIALS SUMMARY





Notes: (1) All Figures are in INR MN. (2) Net Profit figure for FY22 is Adjusted for one time Capital Gain to make figures comparable

INCOME STATEMENT SUMMARY



Income Statement (INR Mn)	FY20	FY21	FY22	FY23
Operational Income	454	405	827	855
Total Expenses	429	380	800	815
EBITDA	26	25	27	40
EBITDA Margins (%)	5.61%	6.01%	3.34%	4.68%
Depreciation	8.9	8.8	9.1	9.8
Interest	14.7	13.9	11.4	8.7
Other Income	2.6	2.9	2.5	3.4
Profit before tax and exceptional items	4.5	4.4	9.6	24.9
Exceptional Items	-	-	50.5	-
РВТ	4.5	4.4	60.1	24.9
Tax	0.7	1.6	8.8	6.8
Profit After Tax	3.8	2.8	51.3	18.1
PAT Margins (%)	0.8%	0.7%	6.2%	2.1%

DISCLAIMER



The information in this presentation has been prepared for use in presentations by Captain Pipes Limited (the "Company") for information purposes only and does not constitute, or should be regarded as, or form part of any offer, invitation, inducement or advertisement to sell or issue, or any solicitation or initiation of any offer to purchase or subscribe for, any securities of the Company in any jurisdiction, nor shall it, or the fact of its distribution form the basis of, or be relied on in connection with, any investment decision or any contract or commitment to purchase or subscribe for any securities of the Company in any jurisdiction.

No representation or warranty, express or implied, is made as to, and no reliance should be placed on, the fairness, accuracy, completeness or correctness of the information or opinions contained in this presentation. Neither the Company nor any of its affiliates, advisors or representatives shall have any responsibility or liability whatsoever (for negligence or otherwise) for any loss howsoever arising from any use of this presentation or its contents or otherwise arising in connection with this presentation. The information set out herein may be subject to updating, completion, revision, verification and amendment and such information may change materially. This presentation is based on the economic, regulatory, market and other conditions as in effect on the date hereof. It should be understood that subsequent developments may affect the information contained in this presentation, which neither the Company nor its affiliates, advisors or representatives are under an obligation to update, revise or affirm.

This presentation contains forward-looking statements based on the currently held beliefs and assumptions of the management of the Company, which are expressed in good faith and, in their opinion, reasonable. Forward-looking statements involve known and unknown risks, uncertainties and other factors, which may cause the actual results, financial condition, performance, or achievements of the Company or industry results, to differ materially from the results, financial condition, performance or achievements expressed or implied by such forward-looking statements. Unless otherwise indicated, the information contained herein is preliminary and indicative and is based on management information, current plans and estimates. Industry and market-related information is obtained or derived from industry publications and other sources and has not been independently verified by us. Given these risks, uncertainties and other factors, recipients of this document are cautioned not to place undue reliance on these forward-looking statements. The Company disclaims any obligation to update these forward-looking statements to reflect future events or developments.



THANK YOU

captainpipes.com info@captainpipes.com