

Larsen & Toubro Limited Secretarial Department L&T House, Ballard Estate Narottam Morarjee Marg Mumbai - 400 001, INDIA

Tel: +91 22 6752 5656 Fax: +91 22 6752 5893 www.Larsentoubro.com

SEC/PAM/2021

September 6, 2021

The Secretary
BSE Limited
Phiroze Jejeebhoy Towers,
Dalal Street,
MUMBAI - 400 001
STOCK CODE: 500510

National Stock Exchange of India Limited Exchange Plaza, 5th Floor Plot No.C/1, G Block Bandra-Kurla Complex Bandra (E), Mumbai - 400 051

STOCK CODE: LT

Dear Sirs,

Sub.: Investor Presentation - Sustainability at L&T

Pursuant to Regulation 46(2) of the SEBI (Listing Obligations and Disclosure Requirements) Regulations, 2015, we enclose herewith a copy of Investor Presentation, which will be uploaded in Investor Section of our Website <a href="http://investors.larsentoubro.com/">http://investors.larsentoubro.com/</a>.

We request you to take note of the same.

Thanking you,

Yours faithfully, for LARSEN & TOUBRO LIMITED

SIVARAM NAIR A
COMPANY SECRETARY
(FCS 3939)

Encl. as above



# Sustainability @ L&T

Morgan Stanley Virtual Asia ESG Conference September 7, 2021

## Roadmap approach

- About L&T
- Governance Architecture
- Board composition
- Group policies
- Approach to sustainability
- Materiality Assessment
- Sustainability Targets
- Environment in numbers
- Occupational Health and Safety
- Employee diversity
- Green portfolio
- CSR and our actions during pandemic
- Defence portfolio
- Reporting & disclosure
- In progress.....

# About the company



#### Infrastructure

Buildings & Factories (B&F)
Transportation Infra (TI)
Heavy Civil infra (HC)
Water & Effluent Treatment
(WET)
Power T&D (PT&D)

Metall. & Mat. Handling (MMH)



EPC- Coal & Gas
Thermal Power Plant
Construction
Electrostatic
Precipitator

Power Equipment

Mfg. \*



#### Heavy Engineering

Process Plant Equipment
Nuclear Power Plant
Equipment
Piping Centre & Forgings



#### Defence Engineering

Defence Aerospace Shipbuilding



Hydrocarbon

Onshore Offshore



#### IT & TS

Information Technology Technology Services



Financial Services

Rural Lending Housing Finance Wholesale Finance Asset Management



Roads / Trans. Line \*
Metros
Power

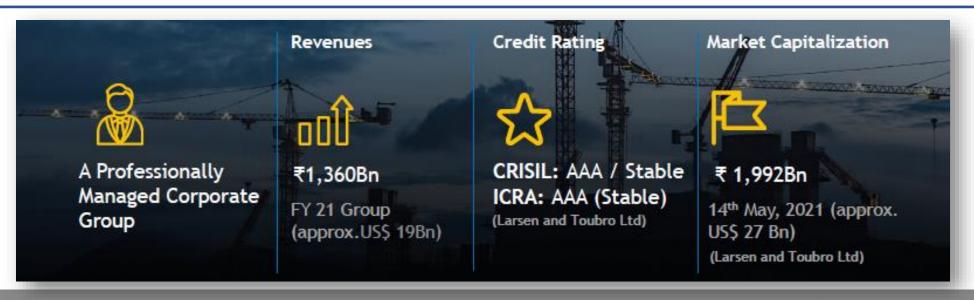


Others

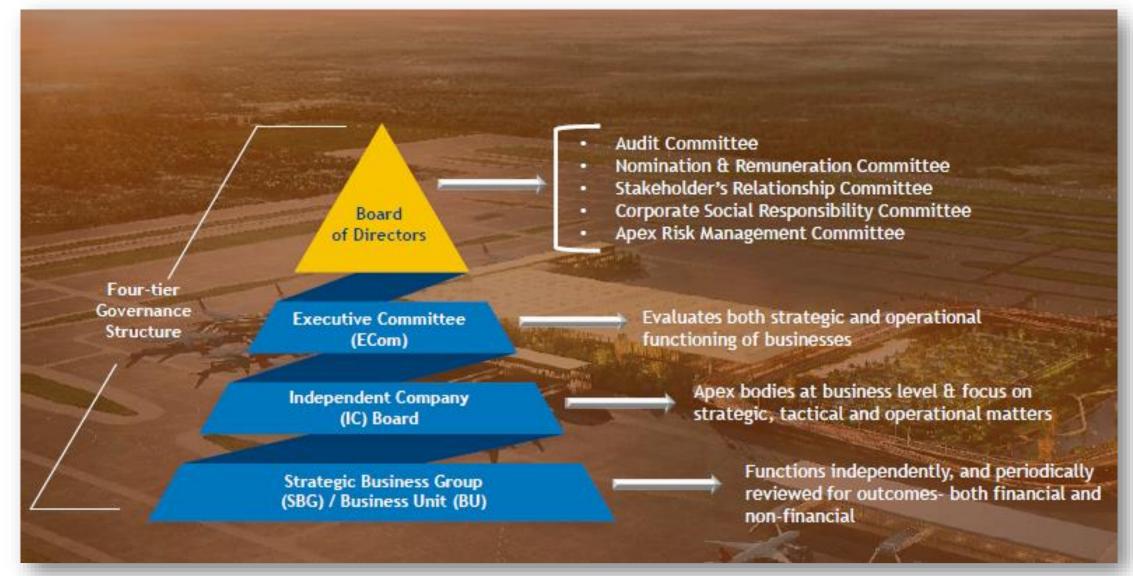
Realty

Industrial Products & Machinery

Smart World & Comm.(SW&C)



### **Board structure**



# **Board composition**

### **Board Composition**

- Group Chairman
- Chief Executive Officer and Managing Director
- 7 Executive Directors
- 8 Independent Directors
- 1 Non-Executive Director

### **Board Committees**

#### **Audit Committee**

• 3 Independent Directors

#### Nomination and Remuneration Committee

- 3 Independent Directors
- Group Chairman

### The Stakeholders' Relationship Committee

- 1 Independent Director
  - 1 Executive Director
- 1 Non-Executive Director

#### Corporate Social Responsibility Committee

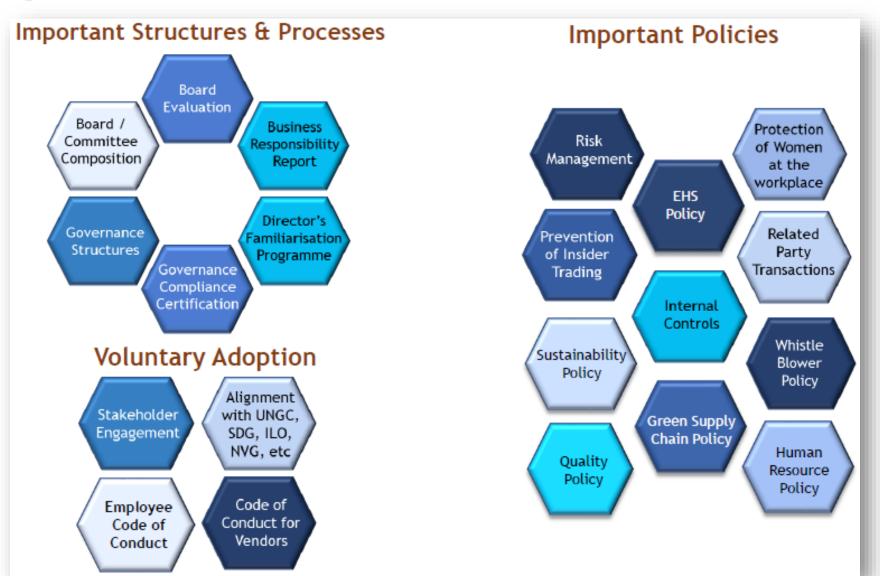
- 1 Independent Director
  - 2 Executive Directors

#### Board Risk Management Committee

- 2 Independent Directors
- 1 Executive Director

The Chairpersons of all the Committees are Independent Directors

# **Group Policies**



Most of the policies are under revision currently

# Approach to sustainability

# Sustainable progress for a better world

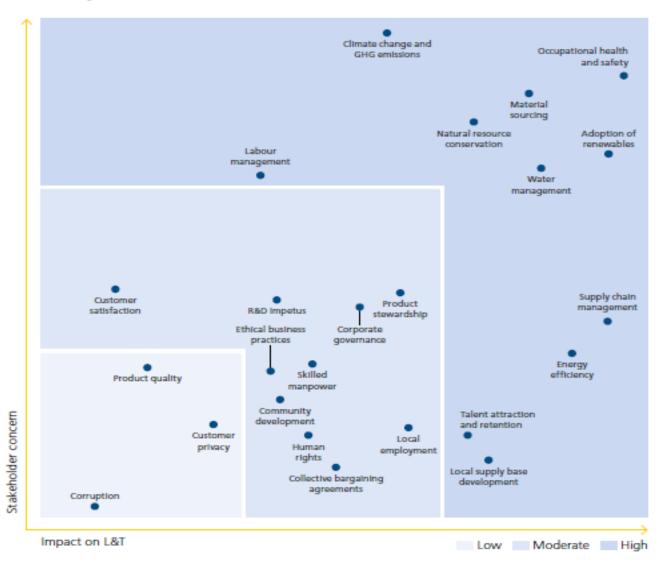
Making meaningful choices today is pivotal to building a better world. At L&T, we have been a partner in India's progress through events of historic significance and hues – black or green – and have used them as an inflection point to strengthen our own resilience and drive the global sustainable development agenda.

As we pass through another period of tectonic shifts triggered by a global pandemic, we have sharpened our focus on improving performance across environmental, social and governance (ESG) parameters. We are undertaking synchronised efforts to reduce our carbon footprint and enhance resource efficiency while strengthening our green portfolio.

As 'the builder of 21st century India', we are revisiting our vision, policies, frameworks, roadmaps and action plans to deliver 21st century solutions towards building a better future.

# Materiality map

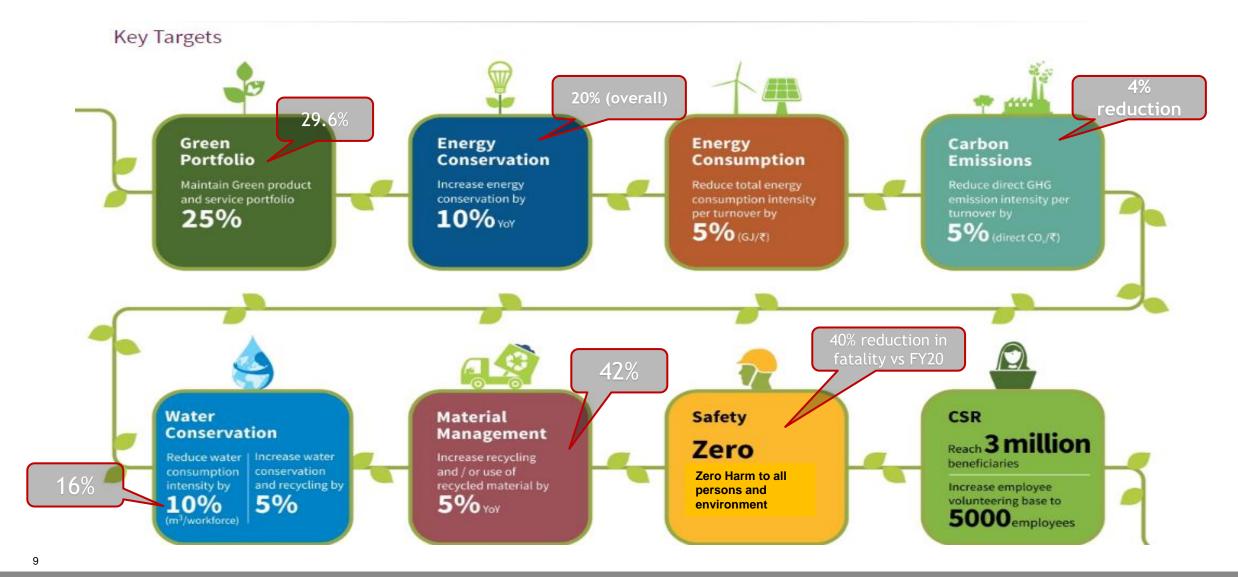
**Materiality Matrix** 



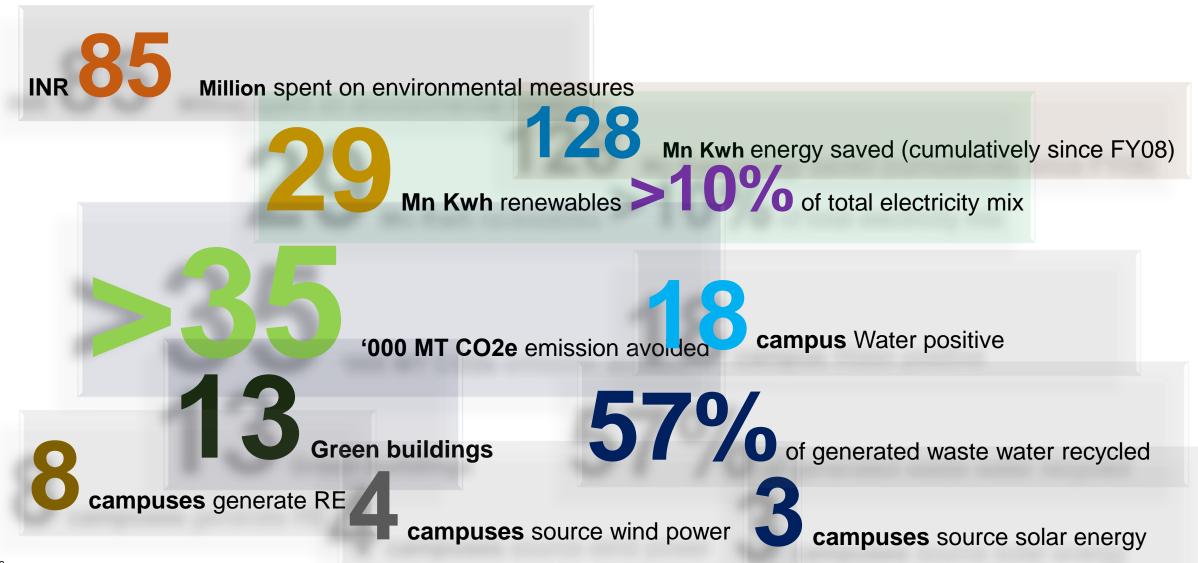
#### Stakeholders considered:

- Shareholders and Investors
- Customers
- Employees
- Suppliers and Contractors
- Community
- Government
- Media

# Sustainability targets (FY16 vs FY21)



# **Environment in numbers**



# Occupational Health & Safety



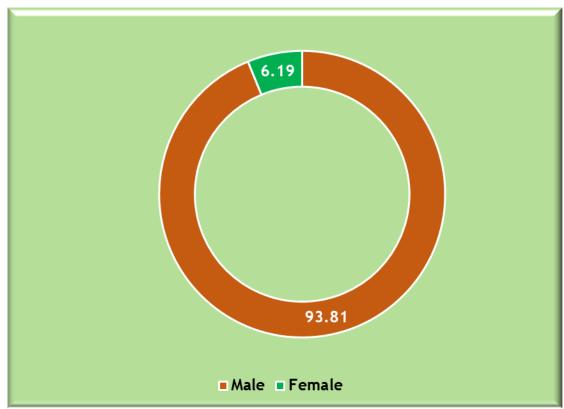
Statistics	FY 2020-21	FY 2019-20	FY 2018-19
Severity rate	27.7	204.29	105.2
Frequency rate	0.02	0.11	0.10
Fatality	25	41	22

#### **Safety Culture and Management:**

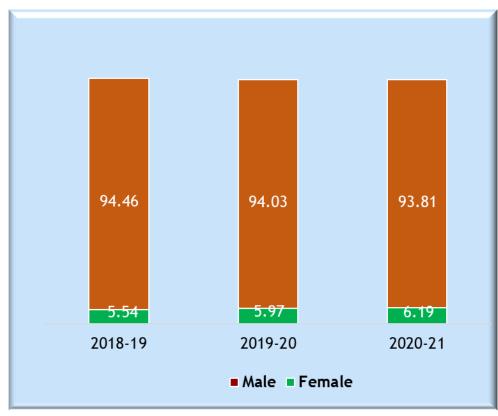
- Senior management embraces top--down driven approach by demonstrating safety leadership at all levels. Site visits and audits are conducted to maintain / improve EHS performance
- Safety evaluated every quarter at Company Board levels, (Non-Executive Directors) on performance and compliance
- Comprehensive safety training programme at all levels of Supervisory Management & Supply Chain
- Focus on high-risk activities
- Hazard & risk identification prior to start of any activity
- Positive incident reduction using Digital AI, for identifying unsafe acts and conditions, with early intervention taken
- Safety committees at all L&T work locations



# **Employee diversity**



Gender wise workforce distribution FY21 in %



Gender wise workforce distribution 3 years in %

### **Green Portfolio**

#### Renewable energy systems

- Solar power plants
- Hydro power plants

### Efficient power transmission and distribution system

### CO<sub>2</sub> emission reduction (Metro and monorail)

Mass Rapid Transit systems provide enhanced connectivity, reducing the number of vehicles on the road, which in turn, reduces pollution and maximises resource efficiency.

29.6 % of total revenue

#### Green buildings

(Buildings and Factories)

We construct certified green buildings, which consume less energy and water, utilise recycled material and locally source most of the construction materials.

### Water and resource conservation Water treatment and distribution infrastructure

We build bulk distribution and water treatment systems, wastewater treatment plants, effluent treatment and recycling plants as well as lift irrigation systems.

### Effective Solid waste Management

- Our Smart World and communication IC provides automated communication softwares for effective solid waste management in smart cities.

#### **Emission Reduction**

- Flue gas desulphuriser (FGD)
- Our power business provides EPC services of FGD which helps reduce Sulphur oxides emissions from thermal power plants.
- Natural Gas extraction EPC projects also greatly reduce the emissions.



# Building India's social infrastructure

Aim to improve quality of life, mitigate social inequities & help individuals realise their true potential in targeted communities

Thrust Areas

Water and Sanitation 9 locations in 4 states

Education PAN India

Health
12 Community Health Centres

Skills Building
9 CSTIs & other Skilling Programs

Interventions

Making water available for drinking sanitation and agriculture by constructing water structures and toilets and build people's institutions for sustaining the interventions.

Provide civil, digital and other infrastructure in government schools, strengthening pre-school balwadis and community learning centres and improve quality of education with special focus on STEM subjects.

Provide free or subsidised & quality medical care to patients in urban and remote areas through health centres or camps.

Construction skills training courses and other skillbuilding activities to provide less educated youth with job-earning skills and opportunities Lives Impacted (FY21)

110,525

244,962

822,967

35,522

4

**CSR Drivers** 

Corporate Team

Campus and sites

**Volunteers** 

**Prayas Trusts** 

LTPCT



# **CSR Excellence (FY21)**

INPUT MATRICS	OUTPUT MATRICS
CSR Spend: Rs. 150 Cr	CSR beneficiaries: 12,13,976 Total Beneficiaries
CSR Partners: 108	Vendor/Dealer/ Sub- Contractor Training (nos): 1049
New Suppliers, contractors Developed registered: 29,407	Contribution to exchequer: ` 108 Billion
MSME Suppliers: 5,782	Safety Training Hours: 3.2 million

### Review mechanism

### Corporate Reviews

- Compliance reporting
- Quarterly Business Review
- Quarterly EHS council meetings
- Monthly ECom meetings
- Monthly HR council meetings
- Quarterly labour management

### Business/IC Reviews

Review area	Scope	Periodicity
Business review	Business	Monthly
PRM	Operations	Monthly
Risk Management	Prebid/execution	As per schedule
CSTI	Budget/financial	Monthly/real time
CSR	Social audit/budget	Monthly/real time
Digital Initiatives	Product launch and enhancements	Monthly
SCM	Online dash boards	Live
Business Segments	Project/progress	Quarterly
HR	Staff details Training	Monthly/real time
Safety	Online , risk etc	Live/annual
O&M	Project & performance	Quarterly/Monthly/real time
Finance	Progress update	Monthly
Labour Management	Update	Weekly

# L&T's Support During Pandemic

- Reimbursement of vaccine cost for all employees (70% of employees above 45 vaccinated)
- Conversion of inhouse facilities / tie up with hotels for quarantine centres for employees and family members
- Regular RT / PCR tests conducted across offices, project sites and factories
- iCALL facility for online counselling for employees

### Workmen



- Monetary contribution made towards PM Cares Fund (150 Cr)
- Supplied test kits, hospital equipment, ration kits and PPE kits at various locations in FY21
- Installed smart technologies in over 20 major cities to help various state governments and local authorities to fight COVID-19
- Delivered oxygen generators to various hospitals in India

### Employees



- Set aside an outlay of over Rs 500 crore during lockdown to support about 160,000 contract workers
- Remitted timely wages and provided food, shelter to workmen during pandemic. Also, rolled out schemes to ensure safety
- Doctor, Nurse, Ambulance made available 24x7
- Materials for daily needs being arranged at Labour camps for all workers

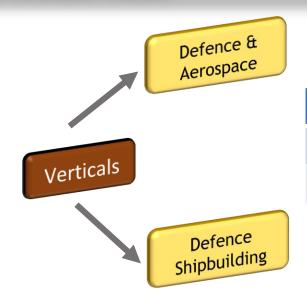
### Society



**EPC PROJECTS** 

### **ESG - Defence matters**

- L&T partners with the Indian Defence Research, Defence Research and Development Organisation (DRDO) and the Indian Armed Forces in the development of defence products, systems and platforms across land, sea and air operations, in line with its commitment to 'Make in India'.
- > With an integrated portfolio comprising technologies, products, systems, platforms and solutions, L&T Defence today offers solutions across the project lifecycle.



Defence Segment	FY19	FY20	FY21
Revenue (in Rs Bn)	37.5	39.7	34.0
% of Total Group Revenue	2.7%	2.7%	2.5%

The business does not manufacture any explosives nor ammunition of any kind, including cluster munitions or antipersonnel landmines or nuclear weapons or components for such munitions. The business also does not customise any delivery systems for such munitions.

# Early mover in reporting...




# Reporting & disclosures



# Roadmap approach

- New ESG Framework
- Revised group ESG vision
- Revised and updated policies
- Revision of Materiality Map
- ESG Roadmap: ST, MT & LT
- Lakshya-26 targets
- ESG Communication plan
- ESG Commitments



# THANK YOU