

#### Meghmani Finechem Limited

Registered Office: "Meghmani House", B/h. Safal Profitaire, Corporate Road,
Prahladnagar, Ahmedabad - 380 015. Gujarat. INDIA. | T: +91 79 2970 9600 / 7176 1000
E: helpdesk@meghmanifinechem.com | CIN: L24100GJ2007PLC051717

#### 20/10/2022

To,

SCRIP CODE: MFL	SCRIP CODE: 53332
Bandra (East) Mumbai 400 051	<u>Mumbai 400 001</u>
Bandra-Kurla Complex,	Dalal Street,
"Exchange Plaza",	Floor- 25, P J Tower,
National Stock Exchange of India Limited	BSE Limited

Dear Sir/s

#### **Sub: - Q2FY23 Earning Presentation**

With reference to Regulation 30 and Para A of Part A of Schedule III of SEBI (Listing Obligations and Disclosure Requirements) Regulations, 2015, we hereby submit the **Q2FY23 Earning Presentation** 

This is for information and records.

Thanking you.

Yours faithfully,

For Meghmani Finechem Limited

K. D. Mehta Company Secretary & Compliance Officer Membership No. FCS 2051

# Meghmani Finechem Limited

Q2FY23 Earnings Presentation

20<sup>th</sup> October, 2022



### Disclaimer



This presentation and the accompanying slides (the "Presentation"), which have been prepared by Meghmani Finechem Limited (the "Company") solely for the information purposes and do not constitute any offer, recommendation or invitation to purchase or subscribe for any securities and shall not form the basis or be relied on in connection with any contract or binding commitment whatsoever. No offering of securities of the Company will be made except by means of a statutory offering document containing detailed information about the Company

Certain statements in this presentation concerning our future growth prospects are forward looking statements which involve a number of risks and uncertainties that could cause actual results to differ materially from those in such forward-looking statements. The Risk and uncertainties relating to the statements include, but are not limited to, risks and uncertainties regarding fiscal policy, competition, inflationary pressures and general economic conditions affecting demand / supply and price conditions in domestic and international markets. The company does not undertake to update any forward -looking statement that may be made from time to time by or on behalf of the company.

This Presentation has been prepared by the Company based on information and data which the Company considers reliable. This Presentation may not be all inclusive and may not contain all of the information that you may consider material. Any liability in respect of the contents of, or any omission from, this Presentation is expressly excluded. The Company does not make any promise to update/provide such presentation along with results to be declared in the coming years.

## Company Overview





Founded: 2007



Employees: 850+



Capacity: Chlor-Alkali# – 421 KTPA

Derivatives# - 190 KTPA



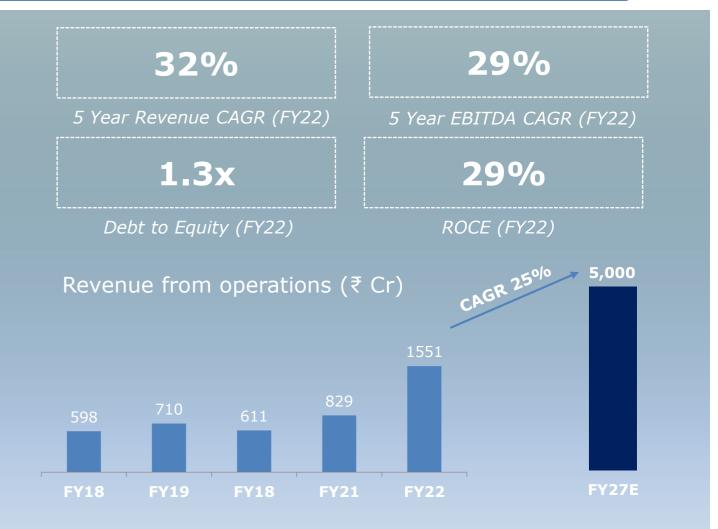
Certified:

Responsible Care Certificate



Manufacturing facility:
Fully integrated and automate

Fully integrated and automated complex



# Chlor-Alkali : Caustic Soda - 400 KTPA and Caustic Potash - 21 KTPA

Derivatives: CPVC Resin - 30 KTPA, Epichlorohydrin - 50 KTPA, Chloromethane - 50 KTPA and Hydrogen Peroxide - 60 KTPA

# Key Highlights – Q2FY23



#### **Operational Highlights (YoY):**

Capacity utilization for Chlor-Alkali stood at 85%, CMS stood at 104% and H<sub>2</sub>O<sub>2</sub> was at it's highest at 97%

Caustic Soda & Caustic Potash ECU realization was up 77% & 120% respectively

CMS sales realization was down 16% and  $\rm H_2O_2$  sales realization was up 14%

#### **Financial Highlights (YoY):**

Revenue grew 64% to ₹ 556 Cr on account of high realizations from Chlor-alkali and Hydrogen Peroxide.

Chlor-alkali grew by 65% and Derivatives grew by 59%

EBITDA increased 79% to ₹ 180 Cr while maintaining EBIDTA margin of 32% vs 30% in Q2FY22

PAT increased 95% to ₹ 92 Cr and PAT margin improved by 268 bps for Q2FY23

# Key Highlights – H1FY23



#### Financial Highlights (YoY):

Revenue grew 73% to ₹ 1,088 Cr on account of 3% volume growth and high realizations from all the products vs H1FY22

EBITDA grew 91% to ₹ 368 Cr and margin improved to 34% on account of higher realizations vs 31% in H1FY22

ROCE and ROE improved to 37% and 50% respectively on account of higher realization from all the products

#### **Strategic Update:**

In H1FY23, MFL commissioned Epichlorohydrin on 1<sup>st</sup> June, CPVC on 18<sup>th</sup> July and additional capacity of Caustic Soda on 30<sup>th</sup> September. All 3 projects were completed within committed timelines and within capex limit.

Expansion projects of Chlorotoluene & its value chain and R&D Centre is moving as per schedule

MFL acquired 2.89,844.41 sq. m. land in Dahej (close to current complex) for future growth plans

MFL entered in JV to set up 18.34 MW Hybrid Power Plant to meet energy requirement at the plant

## CMD Message



"We achieved highest-ever revenue in Q2FY23. The performance of the quarter is on account of high realizations from majority of our products.

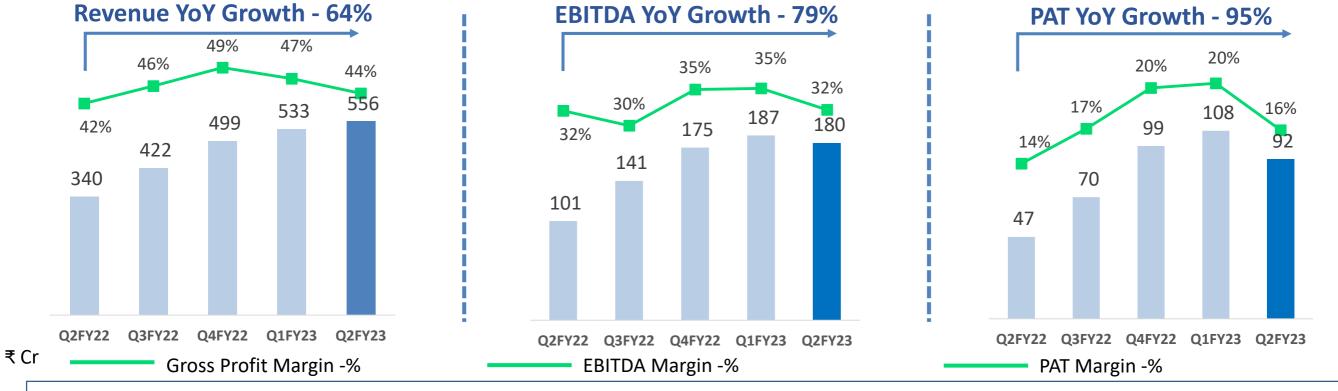
H1FY2023 was an exciting period as we commissioned all our planned expansion projects, namely- India's first Epichlorohydrin plant, India's largest CPVC resin plant and additional capacity of Caustic Soda. Our team is working towards maximizing contribution from the new projects. However, we expect substantial revenue impact from these projects by Q3FY23 onwards.

Our vision is to become a fully integrated complex catering to diversified industries, hence we will be further adding downstream chemistries where Chlorine, Hydrogen and other chemicals will be used as a raw material. Our focus is to identify molecules and chemistries which will provide us high margins and are extension of our existing product portfolio."

- Mr. Maulik Patel, Chairman and Managing Director

# Q2FY23 Financial Highlights

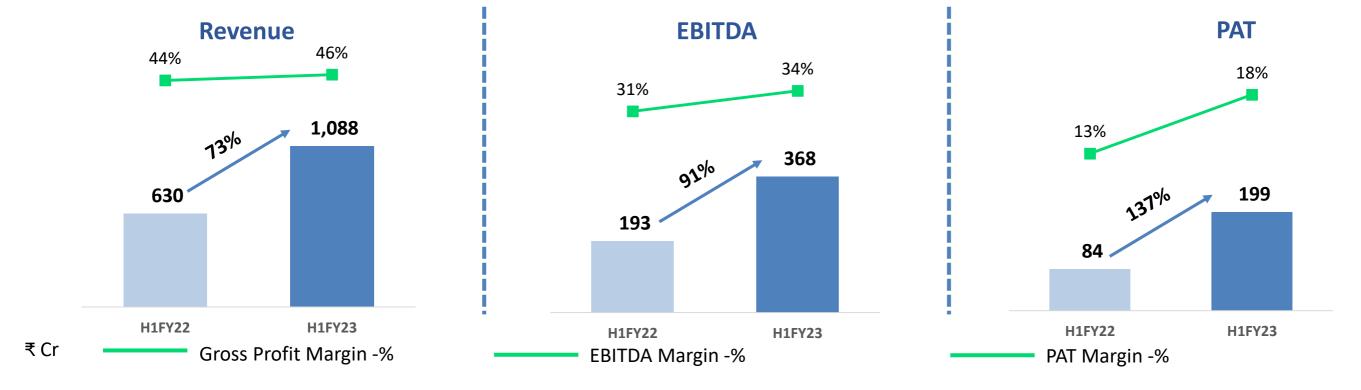




- Revenue grew 64% YoY on account of higher realizations from Caustic Soda, Caustic Potash and Hydrogen Peroxide.
   Chlor-Alkali grew 65% YoY and Derivatives grew 59% YoY
- EBITDA increased 79% YoY and margin remained flat at 32%. EBIDTA margin dropped 3% QoQ on account of drop in realizations
- PAT improved 95% to ₹ 92 Cr with PAT margin stood at 16%

# H1FY23 Financial Highlights



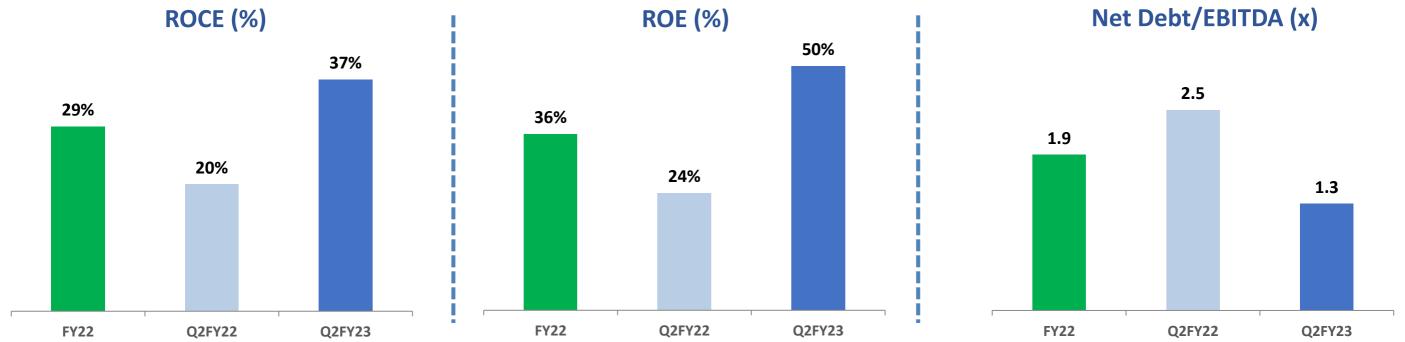


- o Revenue grew 73% on account of 3% volume growth and high realizations from all the products compared to H1FY22
- EBITDA grew 91% to ₹ 368 Cr and margin improved to 34% on account of higher realizations
- PAT improved 137% to ₹ 199 Cr with PAT margin improved to 18% compared to 13%

## H1FY23 – Key ratios

TTM EBIT, PAT and EBITDA are considered for above ratios

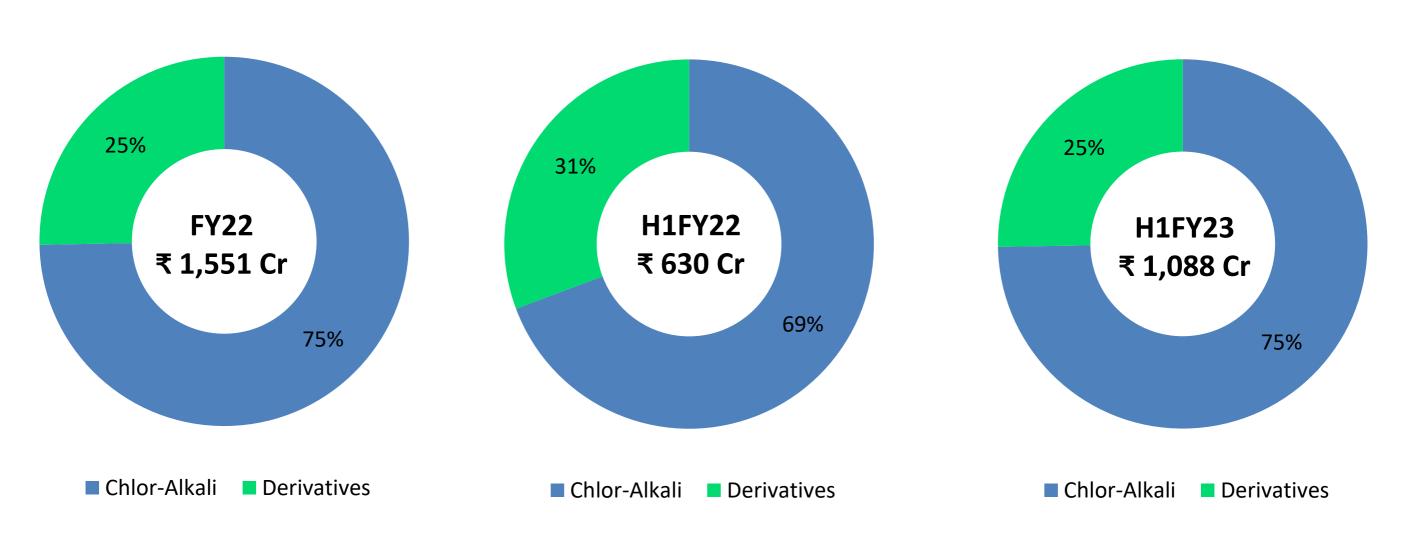




- o ROCE and ROE improved to 37% and 50% respectively on account of higher realization from all the products
- Debt/EBITDA has improved to 1.3x (Q2FY23) from 2.5x (Q2FY22). The ratio has improved due to the absolute growth in EBITDA and marginal decrease in debt

### Revenue Break-up — Diversified Business Model

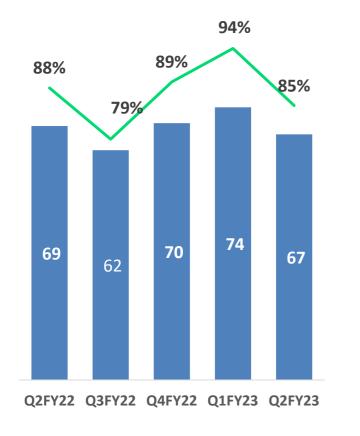




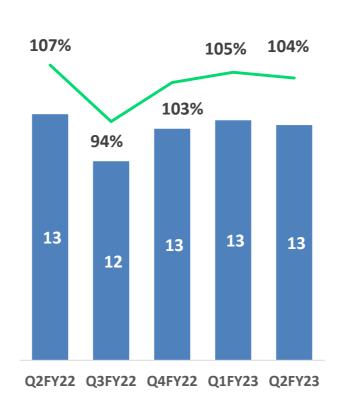
# Operational Overview (Production - KTPA and Utilization - %)



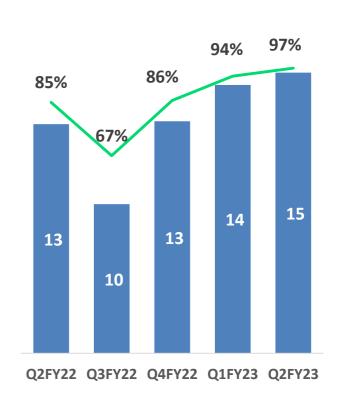




#### **Chloromethanes**



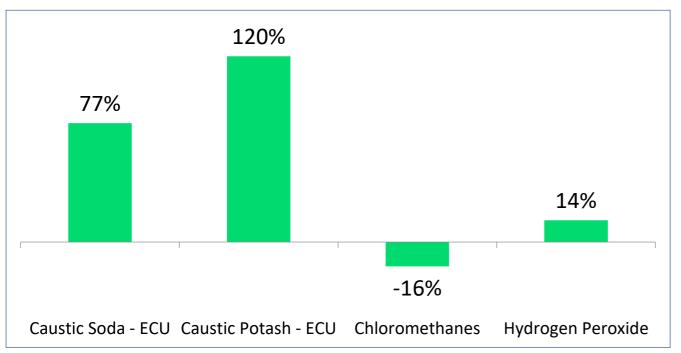
#### **Hydrogen Peroxide**



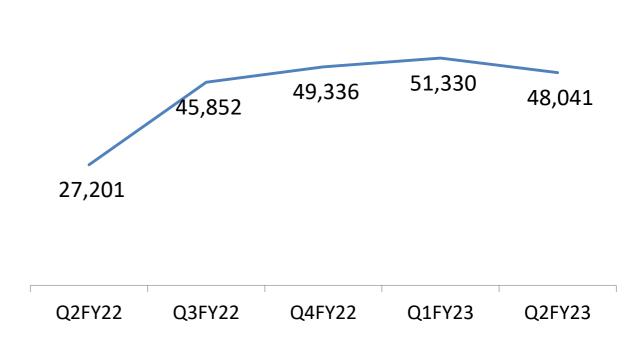
### Operational Overview — Realisations







#### **Caustic Soda ECU Realization**

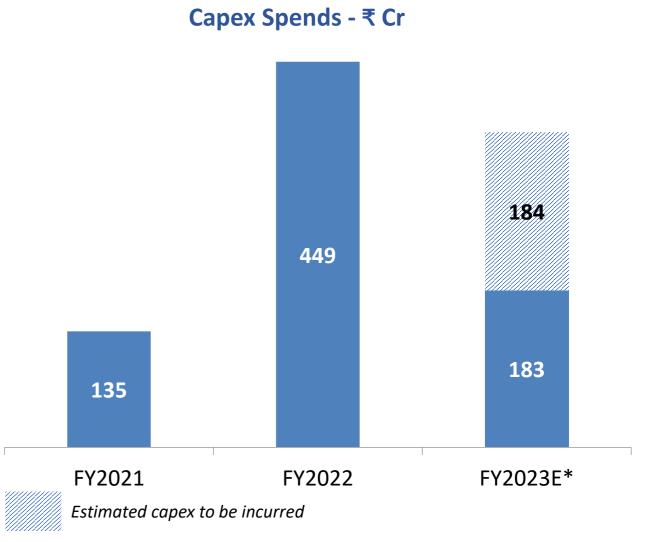


- o On a yearly basis ECU realization for Caustic Soda remained elevated in line with high energy prices and on account of good demand and supply issues. ECU realization from Caustic Soda dropped 6% QoQ.
- Sales realization for Chloromethane dropped 16% YoY in line with the decrease in the raw material price
- Sales realization for H<sub>2</sub>O<sub>2</sub> increased 14% YoY on good demand and supply issues globally

## Project Update as on 30<sup>th</sup> September 2022



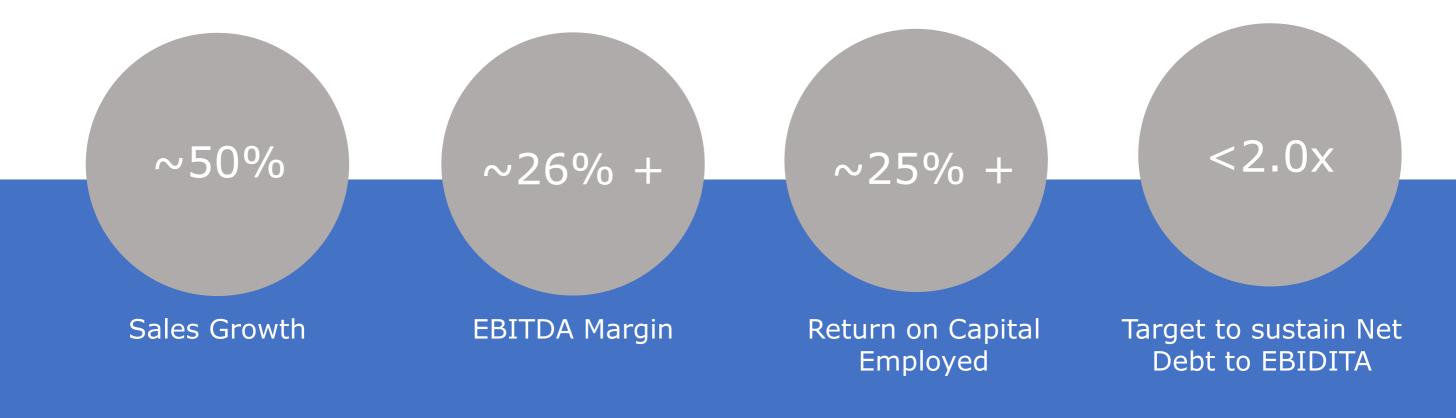
Product	Capacity	Expected Commissioning Date	% of project completed
Epichlorohydrin	50KTPA	Q1FY23	Commissioned 1 <sup>st</sup> June 2022
CPVC Resin	30KTPA	Q2FY23	Commissioned 18 <sup>th</sup> July 2022
Caustic Soda with CPP	106KTPA	Q2FY23	Commissioned 30 <sup>th</sup> Sept 2022
Chlorotoluene & its value chain	-	Q4FY24	15%
R&D Centre	-	Q2FY24	30%



<sup>\*</sup>All announced capex and projects under implementation

### FY2023 Outlook





Vision – To achieve revenue of ₹ 5,000 Cr by FY2027

### Focused on ESG





#### **ENVIRONMENT**

- Focused on using best technology to manage critical resources, to moderate the consumption of energy and natural resources and drive operations efficiently
- o Focus is to manufacture more from less, basis for environment responsibility
- o Entered in JV to set up 18.34 MW Wind-Solar Hybrid Power Plant for internal consumption
- o Intend is to minimize effluents discharge while moderating water consumption
- o First company to produce sustainable bio-based Epichlorohydrin
- Safety protocols imbibing in the culture of the company and timely management review safety systems with quantified leading and lagging indicators





#### **SOCIAL RESPONSIBILITY**

- Employees Investment in culture of excellence, timely training, scope for growth, talent investment, extensive safety provisions and supporting financially and mentally in difficult times
- Community Engaged community around manufacturing plant. Supporting them in difficult times. Deeply rooted CSR in the area of education, health & family welfare, sustainable livelihood, infrastructure and other social activities
- Customers and vendors Strong and long relation with customers and vendors. Over a period built on ecosystem of vendors and primary customers



#### GOVERNANCE

- o Focus on managing the business with all stakeholders in transparent manner
- o Proactive in communicating and maintaining transparency with all our stakeholders
- o All the strategic decisions are taken considering interest of minority shareholders
- o Timely disclosure of material announcements

### Income Statement



Particulars (₹ Cr)	Q2FY23	Q2FY22	% Change	H1FY23	H1FY22	% Change
Revenue from Operations	556	340	64%	1,088	630	73%
Gross Profit*	246	144	71%	496	280	77%
Gross Margin (%)	44%	42%		46%	44%	
EBITDA	180	101	79%	368	193	91%
EBITDA Margin (%)	<i>32%</i>	30%		34%	31%	
Depreciation	26	22	19%	48	43	12%
Finance Cost	14	10	48%	25	22	15%
PBT	142	71	99%	298	130	129%
PAT	92	47	95%	199	84	137%
PAT Margin (%)	16%	14%		18%	13%	
Cash Profit	118	69	71%	247	127	95%
EPS (₹)	22.0	11.3	95%	48.0	20.2	137%

<sup>\*</sup>Gross profit – Power related cost which were part of other expense, has been moved as a separate heading "Power and Fuel" and has been considered while calculating Gross profit for all the period specified above

## Historic Income Statement



Particulars (₹ Cr)	FY17	FY18	FY19	FY19 FY20 FY21		FY22
Total Revenue	393	602	720	613	831	1,555
Gross Profit*	199	335	431	300	407	716
Gross Margin (%)	51%	56%	61%	49%	49%	46%
EBITDA	144	255	312	194	261	510
EBITDA Margin (%)	37%	43%	44%	<i>32%</i>	<i>32%</i>	33%
Depreciation	55	55	54	44	74	86
Finance Cost	14	9	25	11	29	44
PBT	75	195	242	141	161	384
PAT	67	155	183	112	101	253
PAT Margin (%)	17%	26%	25%	18%	12%	16%
EPS (₹)	9.4	22.0	25.1	27.0	24.3	60.8

<sup>\*</sup>Gross profit – Power related cost which were part of other expense, has been moved as a separate heading "Power and Fuel" and has been considered while calculating Gross profit for all the period specified above

# Historic Balance Sheet



Assets (₹ Cr)	FY21	FY22	H1FY23	Liabilities (₹ Cr)	FY21	FY22	H1FY23
Fixed Assets	1,228	1,657	1,890	Share Capital	42	42	42
Financial Assets	10	8	8	Reserves & Surplus	643	684	884
Other Non-current Assets	29	11	13	Long-Term Borrowings	340	557	487
Inventories	54	154	266	Redeemable Preference Shares	-	211	199
Trade Receivables	119	256	216	Other Non-current Liabilities	35	97	142
Cash & Bank Balances	1	25	23	Short Term Borrowings	75	221	253
Loans & Advances	0	0	0	Trade Payables	73	88	113
Other Current Assets	8	11	32	Other Current Liabilities	240	223	329
				Short Term Provisions	0	0	0
Total	1,449	2,124	2,449	Total	1,449	2,124	2,449

#### About Us & Investor Contact



Meghmani Finechem Limited ("MFL"), incorporated in 2007, is a leading integrated manufacturer of chemicals in India. The company has state of the art manufacturing facilities in Gujarat, Dahej – a leading PCPIR region in the country. MFL's Dahej facility is a backward and forward integrated and automated complex with a well-established infrastructure and Captive Power Plants. The company is India's 4th largest manufacturer of Caustic Soda, Chlorine and Hydrogen and a leading manufacturer of Caustic Potash, Chloromethanes and Hydrogen Peroxide. MFL is the 1st to set up an Epichlorohydrin plant and largest capacity plant of CPVC resin, in India.

MFL is further expanding into Chlorotoluene & its value chain to strengthen its position in the Specialty Chemical segment. The company is focused on sustainable value creation for all its stakeholders and has been awarded with the Responsible Care certificate.

For more information on the company, its products & services please log on to <a href="https://www.meghmanifinechem.com">www.meghmanifinechem.com</a> or watch this <a href="https://www.meghmanifinechem.com">video</a>.

Meghmani Finechem Ltd

CIN: L24299GJ2019PLC110321

Milind Kotecha – Head - Investor Relations

Milind.Kotecha@meghmani.com

Go India Advisors

CIN: AAH-6471

Kruti Patel

kruti@goindiaadvisors.com