

CHOLAMANDALAM INVESTMENT AND FINANCE COMPANY LIMITED

Our Company was originally incorporated as a public limited company under the name of 'Cholamandalam Investment and Finance Company Limited' under the Companies Act, 1956, pursuant to a certificate of incorporation issued by the Registrar of Companies, Tamil Nadu at Chennai ("RoC") on August 17, 1978. It commenced its business pursuant to a certificate of commencement of business dated November 22, 1978 issued by the RoC. The name of our Company was changed to 'Cholamandalam DBS Finance Limited' pursuant to a fresh certificate of incorporation issued by the RoC on April 12, 2006 and was subsequently changed to 'Cholamandalam Investment and Finance Company Limited' pursuant to a fresh certificate of incorporation issued by the RoC on June 2, 2010. The CIN of our Company is L65993TN1978PLC007576. We have obtained a certificate of registration dated June 9, 2011, bearing number 07-00306 issued by the RBI to commence/ carry on the business of non-banking financial institution under Section 45-1A of the RBI Act, 1934 and another certificate of registration dated December 15, 2022, bearing number N-07-00893, to commence/ carry on the factoring business without accepting public deposits. Further, our Company has also been classified as NBFC-ICC. For more information about our Company, please see "General Information" and "History and Certain Corporate Matters" on pages 40 and 174.

Corporate Identity Number: L65993TN1978PLC007576; PAN: AAACC1226H Registered and Corporate Office: Dare House, No. 2, N.S.C. Bose Road, Parrys, Chennai 600 001, Tamil Nadu, India
Tel: +91 44 4090 7172; Website: www.cholamandalam.com; Email: investors@chola.murugappa.com
Company Secretary and Compliance Officer: P. Sujatha; Tel: +91 44 4090 7172; Email: sujathap@chola.murugappa.com Chief Financial Officer: D. Arul Selvan; Tel: +91 44 4090 7172; Email: arulselvand@chola.murugappa.com

PUBLIC ISSUE BY OUR COMPANY OF SECURED, REDEBENDED, LISTED, REDEBENDED, LISTED, REDEBENDED ON STREET BLEED TO AS THE "ISSUE") THE NCDS WILL BE ISSUED IN ONE OR MORE TRANCHES UP TO THE SHELF LIMIT") (HEREINAFTER REFERRED TO AS THE "ISSUE"). THE NCDS WILL BE ISSUED IN ONE OR MORE TRANCHES UP TO THE SHELF LIMIT, ON TERMS AND CONDITIONS AS SET OUT IN THE RELEVANT TRANCHE PROSPECTUS FOR ANY TRANCHE ISSUE (EACH A "TRANCHE ISSUE") WHICH SHOULD BE READ TOGETHER WITH THIS DRAFT SHELF PROSPECTUS AND THE SHELF PROSPECTUS (COLLECTIVELY, THE "OFFER DOCUMENTS").

THIS ISSUE IS BEING MADE PURSUANT TO THE PROVISIONS OF THE SECURITIES AND EXCHANGE BOARD OF INDIA (ISSUE AND LISTING OF NON - CONVERTIBLE SECURITIES) REGULATIONS, 2021, AS AMENDED (THE "SEBI NCS REGULATIONS"), THE COMPANIES ACT, 2013 AND RULES MADE THEREUNDER, EACH AS AMENDED (THE "COMPANIES ACT, 2013") TO THE EXTENT NOTIFIED AND THE SEBI OPERATIONAL CIRCULAR. THE ISSUE IS NOT UNDERWRITTEN.

Our Promoters are Cholamandalam Financial Holdings Limited, Ambadi Investments Limited, M V Subbiah, M A Alagappan, A Vellayan, A Venkatachalam, M M Murugappan, M M Venkatachalam, M A M Arunachalam, S Vellayan, Arun Alagappan, V Narayanan, V Arunachalam, M M Muthiah, M V Muthiah, Arun Venkatachalam, M V Subramanian, M V Murugappan HUF, M V Subbiah HUF, M A Alagappan HUF, A Vellayan HUF, A Venkatachalam HUF, M M Muthiah HUF, A M M Arunachalam HUF, Murugappa & Sons (M V Subbiah, M A Alagappan & M M Murugappan hold shares on behalf of the firm) Tube Investments of India Limited Applications of the Private Limited, Coronandel International Limited, Ambadi Enterprises Limited New Anthonis Carborondum Universal Limited, E.I.D. Parry (India) Limited, M A Alagappan (holds shares on behalf of Kadamane Estates).

Tel: +91 44 4090 7172; Email: investors@chola.murugappa.com. For further details, see "Our Promoters" beginning on page 191.

Investment in debt securities involve a degree of risk and investors should not invest any funds in such securities unless they can afford to take the risk attached to such investments. Investors are advised to take an informed decision and to read the risk factors carefully before investing in this offering. For taking an investment decision, investors must rely on their examination of the issue including the risks involved in it. Specific attention of investors is invited to statement of risk factors contained under "Risk Factors" and "Material Developments" on page 15 and 239 respectively. These risks are not, and are not intended to be, a complete list of all risks and considerations relevant to the debt securities or investor's decision to purchase such securities. This Draft Shelf Prospectus has not been and will not be approved by any regulatory authority in India, including the Securities and Exchange Board of India ("SEBI"), the Reserve Bank of India ("RBI"), RoC or any stock exchange in India nor do they guarantee the accuracy or adequacy of this document.

Our Company, having made all reasonable inquiries, accepts responsibility for and confirms that this Draft Shelf Prospectus read together with Shelf Prospectus and the relevant Tranche Prospectus for a Tranche Issue, contains and will contain all information with regard to our Company and the Issue, which is material in the context of this Issue. The information contained in this Draft Shelf Prospectus read together with Shelf Prospectus and the relevant Tranche Prospectus for a Tranche Issue, s true and correct in all material respects and is not misleading in any material respect and that the opinions or mentions make the opinions and intentions expressed herein are honestly held and that there are no other facts, the omission of which makes this Draft Shelf Prospectus as whole or any of such information or the expression of any such opinions or intentions misleading in any material respect.

The NCDs proposed to be issued pursuant to this Issue have been rated IND AA+/Stable by India Ratings & Research Private Limited for an amount of up to ₹ 5,000 crores by way of its letter bearing dated February 15, 2023 (further revalidated on March 20, 2023) and [ICRA]AA+ (Stable) by ICRA Limited by way of its letter dated March 16, 2023. Instruments with this rating are considered to have adequate degree of safety regarding timely servicing of financial obligations. Such instruments carry low credit risk. The press release by the rating agencies in relation to the Issue shall not be older than one year from the date of the opening of the Issue. The rating provided by the Credit Rating Agencies may be suspended, withdrawn or revised at any time by the assigning rating agency and should be evaluated independently of any other rating. These ratings are not a recommendation to buy, sell or hold securities and investors should take their own decisions. For the rationale and press release for these ratings, see "General Information" and "Amexure B" of this Draft Shelf Prospectus, beginning on page 40 and 373, respectively.

This Draft Shelf Prospectus dated March 31, 2023 has been filed with BSE Limited ("BSE") and National Stock Exchange of India Limited ("NSE" along with BSE, the "Stock Exchanges"), pursuant to the provisions of SEBI NCS Regulations and will be open for public comments for a period of seven Working Days from the date of filing of this Draft Shelf Prospectus with the Stock Exchanges. All comments on this Draft Shelf Prospectus are to be forwarded to the attention of P. Sujatha, Company Secretary and Compliance Officer at the following address: Dare House, No. 2, N.S.C. Bose Road, Parrys, Chennai 600 001, Tamil Nadu, India, Tel: +91 44 4090 7172; Email: sujathap@chola.murugappa.com, Facsimile: +91 44 2534 4644. Comments may be sent through post, facsimile or email. However, please note that all comments by post must be received by the Issuer by 5:00 p.m. (Indian Standard Time) on the seventh Working Day from the date on which this Draft Shelf Prospectus is hosted on the website of the Shelf Action of the Shelf Prospectus will be suitably addressed prior to filing of the Shelf Prospectus with the RoC.

The NCDs offered through this Draft Shelf Prospectus, the Shelf Prospectus and the relevant Tranche Prospectus for a Tranche Issue are proposed to be listed on BSE Limited ("BSE") and National Stock Exchange of India Limited ("NSE" along with BSE, the "Stock Exchanges"). Our Company has received an 'in-principle' approval from BSE by way of its letter bearing reference number [•] dated [•] and from NSE by way of its letter bearing reference number [•] dated [•]. For the purposes of this Issue, NSE shall be the Designated Stock Exchange.

For details pertaining to Coupon Rate, Coupon Payment Frequency, Redemption Date and Redemption Amount of the NCDs, see "Terms of the Issue" beginning on page 241. For details relating to eligible investors, see "Issue Structure" beginning or page 255

a.k.BUILDING BONDS

KFINTECH

KFin Technologies Limited (formerly known as KFIN Technologies Private Limited)
Selenium, Tower B, Plot No- 31 & 32, Financial District, Nanakramguda, Serilingampally
Hyderabad Rangareddi 500 032, Telangana, India

Fel: +91 40 6716 2222 Facsimile: +91 40 6716 1563

Facsimile: +91 40 0710 1565
Email: chola ncdipo@kfinitech.com
Investor Grievance Email: einvard.ris@kfinitech.com
Website: www.kfinitech.com
Contact Person: M Murali Krishna
SEBI Registration No.: INR0000000221
CIN: L72400TG2017PLC117649

Email: abdul.majeed@pwc.com Peer Review Certificate No.: 012776

Contact Person: A.J. Shaikh

Facsimile: +91 22 6610 0594
Email: chola ncd2023@akgroup.co.in
Investor Grievance Email: investor.grievance@akgroup.co.in
Website: www.akgroup.co.in
Contact Person: Aanchal Wagle/ Milan Soni
Compliance Officer: Tejas Davda
SEBI Registration No: INM000010411
CIN: L74899MH1993PLC274881

A. K. Capital Services Limited

Maharashtra, India Tel: +91 22 6754 6500 Facsimile: +91 22 6610 0594



503, 6th Floor, Windsor, Off CST Road, Kalina, Santacruz East, Mumbai 400 098.

india Ratings & Research Pvt Ltd Wockhardt Towers, 4th Floor, West Wing,

Bandra Kurla Complex, Bandra East, Mumbai 400 051, Maharashtra, India Maharashtra, India Tel: +91 22 4000 1700 Facsimile: +91 22 4000 1701 Email: infogrp@indiaratings.co.in Website: www.indiaratings.co.in Contact Person: Jinay Gala Compliance Officer: Arunima Basu

ICRA Limited
Building No.8, 2nd Floor, Tower
DLF Cyber City, Phase II,
Gurgaon 122 002,
Haryana, India
Tel: +91 124 454 5300
Facsimile: +91 124 405 0424
Email: shivakumar@icraindia.com
Website: www.icra.in
Contact Person: L. Shivakumar
SEBI Registration No: SEBI Registration No: IN/CRA/008/15

CIN: L74999DL1991PLC042749

(1) IDBI trustee



IDBI Trusteeship Services Limited** Asian Building, Ground Floor, 17, R Kamani Marg, Ballard Estate, Mumbai 400 001, Maharashtra, India Tel: +91 22 40807073

Facsimile: +91 22 66311776 Facsimile: +91 22 66311776
Email: 1st@ idbitrustee.com / jinal@idbitrustee.com
Investor Grievance Email: response@idbitrustee.co
Website: www.idbitrustee.com
Contact Person: Jinal Shah
Compiliance Officer: Sneha Jadhav
SEBI Registration No.: IND000000460
CIN: U65991MH2001GO1131154

M/s. Price Waterhouse LLP 7th and 10th Floor, Menon Eternity, 165, St. Mary's Road, Alwarpet, Chennai 600 018 Tel: 91 80 4079 5000 Firm Registration No.: 01112E/E300264 Famil: abdul mained/flows.com.

M/s. Sundaram & Srinivasan,
23, CP Ramaswamy Road, Alwarpet,
Chennai 600018,
Tamil Nadu, India
Tel: 044 2498 8762
Firm Registration No.: 0042075
Email: usha@sundaramandsrinivasan.co.in
Peer Review Certificate No.: 013703
Contact Person, S. Usha

Contact Person: S. Usha

ISSUE OPENS ON: As specified in the relevant Tranche Prospectus

ISSUE CLOSES ON: As specified in the relevant Tranche Prospectus

This Issue shall remain open for subscription on Working Days from 10 a.m. to 5 p.m.(Indian Standard Time) during the period indicated in the relevant Tranche Prospectus, except that this Issue may close on such earlier date or extended date as may be decided by the Board of Directors of our Company or Debenture Committee subject to compliance with Regulation 33A of the SEBI NCS Regulations. In the event of an early closure or extension of this Issue, our Company shall ensure that notice of the same is provided to the prospective investors through an advertisement in all the newspapers in which pre-issue advertisement and advertisement for opening or closure of this Issue have been given on or before such earlier or initial date of Issue closure. On the Issue Closing Date, the Application Forms will be accepted only between 10 a.m. and 3 p.m. (Indian Standard Time) on one Working Day after the Issue Closing Date. For further details please refer to the chapter titled "Issue Related Information" on page 241 of this Dates Working Day after the Issue Closing Date. For further details please refer to the chapter titled "Issue Related Information" on page 241 of this

Drays smelf Prospectus.
"TiBBI Trusteeship Services Limited pursuant to Regulation 8 of the SEBI NCS Regulations and by way of letter dated March 27, 2023 has given its consent for its appointment as Debenture Trustee to the Issue and for its name to be included in this Draft Shelf Prospectus, Shelf Prospectus and the relevant Tranche Prospectus and in all the subsequent periodical communications sent to the holders of the Debentures issued pursuant to this Issue.

A copy of the Shelf Prospectus and the relevant Tranche Prospectus shall be filed with the RoC, in terms of Section 26 and Section 31 of the Companies Act, 2013, along with the endorssed/certified copies of all requisite documents. For further details, see "Material Contracts and Documents for Inspection" beginning on page 368.

TABLE OF CONTENTS

SECTION I: GENERAL	1
DEFINITIONS AND ABBREVIATIONSFORWARD-LOOKING STATEMENTSCERTAIN CONVENTIONS, USE OF FINANCIAL, INDUSTRY AND MARKET DATA AND PRESENTATION	12 CURRENCY
SECTION II: RISK FACTORS	15
SECTION III: INTRODUCTION	40
GENERAL INFORMATIONCAPITAL STRUCTUREOBJECTS OF THE ISSUESTATEMENT OF POSSIBLE TAX BENEFITS AVAILABLE TO THE DEBENTURE HOLDERS	48 127
SECTION IV: ABOUT THE ISSUER AND INDUSTRY OVERVIEW	
INDUSTRY OVERVIEWOUR BUSINESSHISTORY AND CERTAIN CORPORATE MATTERSOUR MANAGEMENTOUR PROMOTER	137 150 174
SECTION V: FINANCIAL INFORMATION	207
DISCLOSURES ON EXISTING FINANCIAL INDEBTEDNESS MATERIAL DEVELOPMENTS RELATED PARTY TRANSACTIONS	239
SECTION VI: ISSUE RELATED INFORMATION	241
TERMS OF THE ISSUEISSUE STRUCTUREISSUE PROCEDURE	255
SECTION VII: LEGAL AND OTHER INFORMATION	286
OUTSTANDING LITIGATIONS AND DEFAULTS OTHER REGULATORY AND STATUTORY DISCLOSURES REGULATIONS AND POLICIES PROVISIONS OF ARTICLES OF ASSOCIATION MATERIAL CONTRACTS AND DOCUMENTS FOR INSPECTION	305 319 329
DECLARATION	370
ANNEXURE A: FINANCIAL INFORMATION	372
ANNEXURE B: CREDIT RATINGS AND RATING RATIONALES	373
ANNEXURE C. CONSENT OF THE DERENTURE TRUSTEE	374

SECTION I: GENERAL

DEFINITIONS AND ABBREVIATIONS

This Draft Shelf Prospectus uses certain definitions and abbreviations which, unless the context otherwise indicates or implies, shall have the meaning ascribed to such definitions and abbreviations set forth. References to any legislation, act, regulation, rules, guidelines, clarifications or policies shall be to such legislation, act, regulation, rules, guidelines, clarifications or policies as amended, supplemented or re-enacted from time to time until the date of this Draft Shelf Prospectus, and any reference to a statutory provision shall include any subordinate legislation notified from time to time pursuant to such provision.

The words and expressions used in this Draft Shelf Prospectus but not defined herein shall have, to the extent applicable, the same meaning ascribed to such words and expressions under the SEBI NCS Regulations, the Companies Act, 2013, the SCRA, the Depositories Act, the RBI Act and the rules and regulations notified thereunder.

Notwithstanding the foregoing, the terms defined as part of "Risk Factors", "Our Business" "Industry Overview", "Regulations and Policies", "Statement of Possible Tax Benefits Available to the Debenture Holders" and "Provisions of Articles of Association" beginning on pages 15, 150, 137, 319, 129 and 329, respectively shall have the meaning ascribed to them as part of the aforementioned sections. Terms not defined as part of "Industry Overview" and "Regulations and Policies", beginning on pages 137 and 319, shall have the meaning ascribed to them hereunder.

General Terms

Term	Description
Company / Issuer	Cholamandalam Investment and Finance Company Limited, a public limited company incorporated under the provisions of the Companies Act, 1956, having its Registered Office at Dare House, No. 2, N.S.C. Bose Road, Parrys, Chennai 600 001, Tamil Nadu, India
We / us / our	Unless the context otherwise indicates or implies, refers to our Company

Company related terms

Term	Description
Articles / Articles of Association / AoA	Articles of association of our Company
Audit Committee	Audit committee of Board of Directors of our Company, constituted in accordance with applicable laws
Board / Board of Directors	Board of directors of our Company and includes any committee constituted thereof
Borrowings	Borrowings includes debt securities and borrowings other than debt securities and subordinated liabilities
Chairperson	The Chairperson of our Board of Directors
CHFL	Cholamandalam Home Finance Limited
Corporate Office	Corporate office of our Company located at Dare House, No. 2, N.S.C. Bose Road, Parrys, Chennai 600 001, Tamil Nadu, India
Corporate Social Responsibility Committee	Corporate social responsibility committee of Board of Directors of our Company constituted in accordance with applicable laws
Committee	A committee constituted by the Board, from time to time
Company Secretary and Compliance Officer	The company secretary and compliance officer of our Company
CSEC/CSL	Cholamandalam Securities Limited
Debenture Committee	Debenture committee of Board of Directors of our Company, constituted in accordance with applicable laws
Director(s)	Director(s) of our Company
Equity Shares	Equity shares of face value ₹ 2 each of our Company
Group Companies	Cholamandalam MS General Insurance Company Limited, Cholamandalam MS Risk Services Limited, Cherry Tin Online Private Limited, CE Info Systems Private Limited, Medall Healthcare Private Limited, Parry Agro Industries Limited, Parry Enterprises India Limited, Paytail Commerce Private Limited, and White Data Systems India Private Limited
Independent Directors(s)	Independent director(s) of our Company, as disclosed under "Our Management", beginning on page 181.
Key Managerial Personnel(s) / KMP(s)	Key managerial personnel(s) of our Company as disclosed under "Our Management", beginning on page 181 and appointed in accordance with provisions of the Companies Act, 2013.
Limited Review Financials / Limited Review Financial Results/ Unaudited Interim Financial Results	The Unaudited Standalone Financial Results and Unaudited Consolidated Financial Results for the quarter and nine months ended December 31, 2022 prepared in accordance with Indian Accounting Standards (Ind AS) as per the Companies (Indian Accounting Standards) Rules, 2015 (as amended from time to time) and notified under Section 133 of the Companies Act, 2013 and presented in accordance with the requirements of the SEBI LODR Regulations

Term	Description
Memorandum / Memorandum of Association/ MoA	Memorandum of association of our Company
Nomination and Remuneration Committee/ NRC	Nomination and remuneration committee of Board of Directors of our Company, constituted in accordance with applicable laws
Non-Executive Director(s)	Non-executive director(s) of our Company, as disclosed under "Our Management", beginning on page 181.
Promoters	Cholamandalam Financial Holdings Limited, Ambadi Investments Limited, M V Subbiah, M A Alagappan, A Vellayan, A Venkatachalam, M M Murugappan, M M Venkatachalam, M A M Arunachalam, S Vellayan, Arun Alagappan, M M Veerappan, V Narayanan, V Arunachalam, M M Muthiah, M V Muthiah, Arun Venkatachalam, M V Subramanian, M V Murugappan HUF, M V Subbiah HUF, M A Alagappan HUF, A Vellayan HUF, A Venkatachalam HUF, M M Murugappan HUF, M A M Arunachalam HUF, M M Venkatachalam HUF, M M Muthiah HUF, A M M Arunachalam HUF, Murugappa & Sons (M V Subbiah, M A Alagappan & M M Murugappan hold shares on behalf of the firm) Tube Investments of India Limited, New Ambadi Estates Private Limited, Coromandel International Limited, Ambadi Enterprises Limited, Carborundum Universal Limited, E.I.D. Parry (India) Limited, M A Alagappan (holds shares on behalf of Kadamane Estates).
Promoter Group	Includes such persons and entities constituting the promoter group of our Company pursuant to Regulation 2 (1) (pp) of the SEBI ICDR Regulations, 2018, as amended
PTPL	Payswiff Technologies Private Limited
Reformatted Standalone Financial Information	The Reformatted Standalone Financial Information of the Company comprises of the Reformatted Standalone Statement of Asset and Liabilities as at March 31, 2022, March 31, 2021 and March 31, 2020, Reformatted Standalone Statement of Profit and Loss (including Other Comprehensive Income), Reformatted Standalone Statement of Changes in Equity and Reformatted Standalone Cash Flow Statement for the each of the years ended March 31, 2022, March 31, 2021 and March 31, 2020 and Notes to the Reformatted Standalone Financial Information.
	The Reformatted Standalone Financial Information have been prepared from the audited standalone financial statements of our Company as at and for each of the years ended March 31, 2022, March 31, 2021 and March 31, 2020, which are prepared in accordance with Indian Accounting Standards (Ind AS) specified under the Section 133 of the Companies Act, 2013, Companies (Indian Accounting Standards) Rules, 2015 as amended from time to time and other relevant provisions of the Act, which have been approved by the Board of Directors of our Company at their meetings held on May 5, 2022, May 7, 2021 and June 3, 2020 respectively.
Reformatted Consolidated Financial Information	The Reformatted Consolidated Financial Information of the Company and its subsidiaries (the Company and its subsidiaries together referred to as the "Group") and its associate companies and joint venture (as applicable for respective year) comprises of the Reformatted Consolidated Statement of Asset and Liabilities as at March 31, 2022, March 31, 2021 and March 31, 2020, Reformatted Consolidated Statement of Profit and Loss (including Other Comprehensive Income), Reformatted Consolidated Statement of Changes in Equity and Reformatted Consolidated Cash Flow Statement for the each of the years ended March 31, 2022, March 31, 2021 and March 31, 2020 and Notes to the Reformatted Consolidated Financial Information.
	The Reformatted Consolidated Financial Information have been prepared from the audited consolidated financial statements of the Group and its subsidiaries and joint venture (as applicable for respective year) as at and for each of the years ended March 31, 2022, March 31, 2021 and March 31, 2020, which are prepared in accordance with Indian Accounting Standards (Ind AS) specified under the Section 133 of the Companies Act, 2013, Companies (Indian Accounting Standards) Rules, 2015 as amended from time to time and other relevant provisions of the Act, which have been approved by the Board of Directors of our Company at their meetings held on May 5, 2022, May 7, 2021 and June 3, 2020 respectively.
Reformatted Financial Information	Reformatted Standalone Financial Information and Reformatted Consolidated Financial Information
Registered Office	Registered office of our Company located at Dare House, No. 2, N.S.C. Bose Road, Parrys, Chennai 600 001, Tamil Nadu, India
Registrar of Companies / RoC	Registrar of Companies, Chennai at Tamil Nadu
Shareholders	Equity Shareholders of our Company from time to time
Statutory Auditor(s)/ Joint Statutory Auditor(s)/ Auditor(s)	M/s. Price Waterhouse LLP and M/s. Sundaram & Srinivasan
Subsidiaries	The subsidiaries of our Company, namely, Cholamandalam Securities Limited, Cholamandalam Home Finance Limited, and Payswiff Technologies Private Limited*
	* Even though the Company holds 73.82% of the paid-up equity capital of PTPL as of March 31, 2022, in view of founder reserved matters and dispute resolution mechanism envisaged in the shareholder agreement executed between the group and founders of PTPL dated January 17, 2022, the group is considered to have joint control over PTPL as per Ind AS 28 read with IND AS 110. Hence, it is classified as investment in joint venture in the audited consolidated financial statements of the Company for the Financial Year ended March 31, 2022 and the Reformatted Financial Information.

Issue related terms

Term	Description
Abridged Prospectus	A memorandum containing the salient features of the Shelf Prospectus and the relevant Tranche Prospectus
Acknowledgement Slip/ Transaction Registration Slip/ TRS	The slip or document issued by the Designated Intermediary to an Applicant as proof of registration of the Application Form
A. K. Capital/Lead Manager	A. K. Capital Services Limited
Allot/ Allotment / Allotted	Unless the context otherwise requires, the issue and allotment of the NCDs pursuant to this Issue to the Allottees
Allotment Advice	The communication sent to the Allottees conveying details of NCDs allotted to the Allottees in accordance with the Basis of Allotment
Allottee(s)	The successful Applicant to whom the NCDs are Allotted, either in full or in part in terms of this Issue
Applicant / Investor / ASBA Applicant / ASBA Bidder	The person who applies for issuance and Allotment of NCDs through ASBA process or through UPI Mechanism pursuant to the terms of this Draft Shelf Prospectus, the Shelf Prospectus, the relevant Tranche Prospectus, the Abridged Prospectus and Application Form for any Tranche Issue.
Application / ASBA Application	An application (whether physical or electronic) to subscribe to the NCDs offered pursuant to the Issue by submission of a valid Application Form and authorising an SCSB to block the Application Amount in the ASBA Account or to block the Application Amount using the UPI Mechanism, where the Bid Amount or an Application Amount of up to UPI Application Limit will be blocked upon acceptance of UPI Mandate Request by retail investors which will be considered as the application for Allotment in terms of the Shelf Prospectus and the relevant Tranche Prospectus.
Application Amount	The aggregate value of the NCDs applied for, as indicated in the Application Form for the respective Tranche Issue
Application Form / ASBA Form	The form in terms of which the Applicant shall make an offer to subscribe to the NCDs through the ASBA process or through the UPI Mechanism and which will be considered as the Application for Allotment of NCDs and in terms of the Shelf Prospectus and the relevant Tranche Prospectus
ASBA Account	A bank account maintained by an ASBA Bidder with an SCSB, as specified in the ASBA Form submitted by ASBA Applicants for blocking the Bid Amount mentioned in the ASBA Form, and will include a bank account of a retail individual investor linked with UPI, for retail individual investors submitting application value up to UPI Application Limit
ASBA Applicant	Any Applicant who applies for NCDs through the ASBA process
ASBA / Application Supported by Blocked Amount	The Application whether physical or electronic) to subscribe to the NCDs offered pursuant to the Issue by submission of a valid Application by authorising SCSB to block the Application Amount in the specified bank account maintained with such SCSB or to block the Application Amount using the UPI Mechanism, where the Bid Amount will be blocked upon acceptance of UPI Mandate Request by retail investors for an Application Amount of up to UPI Application Limit which will be considered as the application for Allotment in terms of Shelf Prospectus and the relevant Tranche Prospectus.
Banker(s) to the Issue	Collectively Public Issue Account Bank(s), Refund Bank and Sponsor Bank
Base Issue Size/ Base Issue	As specified in the relevant Tranche Prospectus for each Tranche Issue.
Basis of Allotment	The basis on which NCDs will be allotted to applicants as described in "Issue Procedure – Basis of Allotment" on page 259.
Bidding Centres	Centres at which the Designated Intermediaries shall accept the Application Forms, i.e., Designated Branches of SCSB, Specified Locations for Consortium, Broker Centres for Registered Brokers, Designated RTA Locations for RTAs and Designated CDP Locations for CDPs.
Broker Centres	Broker centres notified by the Stock Exchange where Applicants can submit the ASBA Forms (including ASBA Forms under UPI in case of UPI Investors) to a Registered Broker. The details of such Broker Centres, along with the names and contact details of the Registered Brokers are available on the website of the Stock Exchanges at www.bseindia.com and www.nseindia.com
BSE	BSE Limited
Category I Investor (Institutional Investors)	 Public financial institutions, scheduled commercial banks, and Indian multilateral and bilateral development financial institutions which are authorised to invest in the NCDs;
	• Provident funds and pension funds each with a minimum corpus of ₹ 25 crores, superannuation funds and gratuity funds, which are authorised to invest in the NCDs;
	• Alternative Investment Funds, subject to investment conditions applicable to them under the Securities and Exchange Board of India (Alternative Investment Funds) Regulations, 2012;
	• Resident Venture Capital Funds registered with SEBI;
	Insurance companies registered with the IRDAI;
	State industrial development corporations;

Term	Description
	Insurance funds set up and managed by the army, navy, or air force of the Union of India;
	• Insurance funds set up and managed by the Department of Posts, the Union of India;
	• Systemically Important Non-Banking Financial Company registered with the RBI and having a net-worth of more than ₹ 500 crores as per the last audited financial statements;
	• National Investment Fund set up by resolution no. F.No. 2/3/2005-DDII dated November 23, 2005 of the Government of India published in the Gazette of India; and
	Mutual funds registered with SEBI
Category II Investor (Non-	• Companies within the meaning of Section 2(20) of the Companies Act, 2013;
Institutional Investors)	• Statutory bodies/ corporations and societies registered under the applicable laws in India and authorised to invest in the NCDs;
	Co-operative banks and regional rural banks;
	• Trusts including public/private charitable/religious trusts which are authorised to invest in the NCDs;
	• Scientific and/or industrial research organisations, which are authorised to invest in the NCDs;
	• Partnership firms in the name of the partners;
	• Limited liability partnerships formed and registered under the provisions of the Limited Liability Partnership Act, 2008 (No. 6 of 2009);
	Association of Persons; and
	Any other incorporated and/ or unincorporated body of persons
Category III Investor (High net-worth Individual Investors)	High net-worth individual investors - resident Indian individuals or Hindu Undivided Families through the Karta applying for an amount aggregating to above ₹ 1,000,000 across all options of NCDs in this Issue.
Category IV Investor (Retail Individual Investors)	Retail individual investors – resident Indian individuals or Hindu Undivided Families through the Karta applying for an amount aggregating up to and including ₹1,000,000 across all options of NCDs in this Issue and shall include retail individual investors, who have submitted bid for an amount not more than UPI Application Limit (i.e., ₹ 500,000 for issue of debt securities) in any of the bidding options in the Issue (including Hindu Undivided Families applying through their Karta and does not include NRIs) through UPI Mechanism
Charged Receivables	Receivables of the Company as identified or to be identified under the Deed of Hypothecation which from time to time are expressed to be, the subject of the Security.
Client ID	Client identification number maintained with one of the Depositories in relation to the demat account
Collecting Depository Participants / CDPs	A depository participant, as defined under the Depositories Act, 1996 and registered with the SEBI Act and who is eligible to procure Applications at the Designated CDP Locations in terms of the SEBI Operational Circular
Collecting Registrar and Share Transfer Agents or CRTAs	Registrar and share transfer agents registered with SEBI and eligible to procure Applications, at the Designated RTA Locations
Company Customers	Any person to whom the Company extends loans in its ordinary course of business pursuant to the Company loan documents
Consortium Agreement	Consortium Agreement to be entered between the Company, Lead Manager and Consortium Member as specified in the relevant Tranche Prospectus for each Tranche Issue
Consortium Member	As specified in relevant Tranche Prospectus for each Tranche Issue
Consortium / Members of the Consortium / Members of Syndicate (each individually, a Member of the Consortium)	The Lead Manager and the Consortium Member
Coupon/ Interest Rate	As specified in the relevant Tranche Prospectus for each Tranche Issue.
Credit Rating Agency(ies)	India Ratings & Research Pvt Ltd and ICRA Limited
Holder(s)	The holders of the Secured NCDs whose name appears in the database of the relevant Depository and/or the register of NCD Holders (if any) maintained by our Company if required under applicable law.
Debenture Trust Deed	The trust deed to be entered between the Debenture Trustee and our Company which shall be executed in relation to the NCDs within the time limit prescribed by applicable statutory and/or regulatory requirements, including creation of appropriate security, in favour of the Debenture Trustee for the NCD Holders on the assets adequate to ensure 100% security cover on the outstanding principal amounts and interest thereon. The contents of the Debenture Trust Deed shall be as prescribed by SEBI or any other applicable statutory/regulatory body from time to time
Debenture Trustee Agreement	Agreement dated March 31, 2023 entered into between our Company and the Debenture Trustee
Debenture Trustee / Trustee	Trustees for the NCD holders in this case being IDBI Trusteeship Services Limited

Term	Description
Deed of Hypothecation	Unattested deed of hypothecation to be executed by the Company in favour of the Debenture Trustee for creating a first ranking and exclusive charge on the Charged Receivables by way of hypothecation with regard to the NCDs.
Deemed Date of Allotment	The date on which our Board of Directors or a committee approved by the Board of Directors or Debenture Committee approves the Allotment of the NCDs for each Tranche Issue or such date as may be determined by the Board of Directors or a Debenture Committee and notified to the Designated Stock Exchange. The actual Allotment of NCDs may take place on a date other than the Deemed Date of Allotment. All benefits relating to the NCDs including interest on NCDs (as specified for each Tranche Issue by way of the relevant Tranche Prospectus) shall be available to the Debenture holders from the Deemed Date of Allotment
Demographic Details	The demographic details of an Applicant such as his address, email, bank account details, MICR Code and UPI ID, category, PAN etc. for printing on refund or used for refunding through electronic mode as applicable.
Depository(ies)	National Securities Depository Limited and /or Central Depository Services (India) Limited
Designated Branches	Such branches of the SCSBs which shall collect the Application Forms used by the ASBA Applicants and a list of which is available at http://www.sebi.gov.in/sebi_data/attachdocs/1365051213899.html or https://www.sebi.gov.in/sebiweb/other/OtherAction.do?doRecognisedFpi=yes&intmId=34 or at such other weblink as may be prescribed by SEBI from time to time.
Designated CDP Locations	Such locations of the CDPs where Applicants can submit the ASBA Forms, a list of which, along with names and contact details of the Collecting Depository Participants eligible to accept ASBA Forms are available on the websites of the Stock Exchanges at www.bseindia.com and www.nseindia.com
Designated Date	The date on which the Registrar to the Issue issues instruction to SCSBs for transfer of funds from the ASBA Account to the Public Issue Account(s) or to the Refund Account, as appropriate, in terms of the Shelf Prospectus and relevant Tranche Prospectus and the Public Issue Account and Sponsor Bank Agreement.
Designated Intermediaries	Includes, the Members of the Consortium, Sub-Consortium/agents, Trading Members, agents, SCSBs, Registered Brokers, CDPs and RTAs, who are authorized to collect Application Forms from the Applicants, in relation to the Issue
Designated RTA Locations	Such centres of the RTAs where Applicants can submit the Application Forms. The details of such Designated RTA Locations, along with the names and contact details of the RTAs eligible to accept ASBA Forms and Application Forms submitted using the UPI Mechanism as a payment option (for a maximum amount of UPI Application Limit) are available on the respective websites of the Stock Exchanges at www.bseindia.com and www.nseindia.com and updated from time to time
Designated Stock Exchange	The designated stock exchange for the Issue, being NSE
Direct Online Application Mechanism	to a public issue of debt securities with an online payment facility
DP / Depository Participant	A depository participant as defined under the Depositories Act
Draft Shelf Prospectus	This draft shelf prospectus dated March 31, 2023 filed with the Stock Exchange for receiving public comments and with SEBI in accordance with the provisions of the Companies Act, 2013 and the SEBI NCS Regulations
Issue	Public issue by our Company of secured, rated, listed, redeemable, non-convertible debentures of face value of ₹ 1,000 each, for an amount aggregating up to the ₹ 5,000 Crores ("Shelf Limit") (hereinafter referred to as the "Issue"), pursuant to the Shelf Prospectus and the relevant Tranche Prospectus. The NCDs will be issued in one or more tranches upto the Shelf Limit, on terms and conditions as set out in the relevant Tranche Prospectus for any tranche issue (each a "Tranche Issue") which should be read with the Shelf Prospectus. The Issue is being made pursuant to the provisions of SEBI NCS Regulations, The Companies Act, 2013 and rules made thereunder as amended to the extent notified and the SEBI Operational Circular.
Issue Agreement	Agreement dated March 31, 2023 entered into by our Company and the Lead Manager
Issue Closing Date	As specified in the relevant Tranche Prospectus for each Tranche Issue.
Issue Document	This Draft Shelf Prospectus, the Shelf Prospectus, the relevant Tranche Prospectus read with any notices, corrigenda, addenda thereto, the Abridged Prospectus, the Application Form and supplemental information, if any,
Issue Opening Date	As specified in the relevant Tranche Prospectus for each Tranche Issue.
Issue Period	The period between the Issue Opening Date and the Issue Closing Date inclusive of both days, during which prospective Applicants can submit their Application Forms as provided in the respective Tranche Prospectus
Lead Manager	A. K. Capital Services Limited
Listing Agreement	The uniform listing agreement entered into between our Company and the Stock Exchanges in connection with the listing of debt securities of our Company
Market Lot	One (1) NCD

Term	Description
Mobile App(s)	The mobile applications listed on the website of Stock Exchanges as may be updated from time to time, which may be used by RIBs to submit Bids using the UPI Mechanism
NCDs / Debentures	Secured, rated, listed, redeemable, non-convertible debentures of face value of ₹ 1,000 each, aggregating up to ₹ 5,000 crores offered through this Draft Shelf Prospectus, the Shelf Prospectus and the relevant Tranche Prospectus
NCD Holders/ Debenture Holder	Any debenture holder who holds the NCDs issued pursuant to this Issue and whose name appears on the beneficial owners list provided by the Depositories.
OCB or Overseas Corporate Body	A company, partnership, society or other corporate body owned directly or indirectly to the extent of at least 60% (sixty percent) by NRIs including overseas trusts, in which not less than 60% (sixty percent) of beneficial interest is irrevocably held by NRIs directly or indirectly and which was in existence on October 3, 2003 and immediately before such date had taken benefits under the general permission granted to OCBs under the FEMA. OCBs are not permitted to invest in the Issue
Offer Document	This Draft Shelf Prospectus, the Shelf Prospectus, relevant Tranche Prospectus, the Abridged Prospectus, the Application Form and supplemental information, if any, read with any notices, corrigenda and addenda thereto
Option(s)	An option of NCDs which are identical in all respects including, but not limited to terms and conditions, listing and ISIN and as further stated to be an individual option in this Draft Shelf Prospectus and the Prospectus
Public Issue Account	Account(s) to be opened with the Banker(s) to the Issue to receive monies from the ASBA Accounts maintained with the SCSBs (including under the UPI mechanism) on the Designated Date, as specified for relevant Tranche Prospectus for each Tranche Issue
Public Issue Account and Sponsor Bank Agreement	Agreement to be entered into amongst our Company, the Registrar to the Issue, the Public Issue Account Bank, the Refund Bank and Sponsor Bank, and the Lead Manager for the appointment of the Sponsor Bank in accordance with the UPI Mechanism Circular and for collection of the Application Amounts from ASBA Accounts under the UPI mechanism from the Applicants on the terms and conditions thereof and where applicable, refund of the amounts collected from the applicants, as specified for relevant Tranche Prospectus for each Tranche Issue
Public Issue Account Bank	Banks which are clearing members and registered with SEBI under the Securities and Exchange Board of India (Bankers to an Issue) Regulations, 1994, with whom the Public Issue Account will be opened and as specified in the relevant Tranche Prospectus for each Tranche Issue
Receivables	All and any of the monies, cash flows, receivables, proceeds accruing to the Company, amounts owing to, and receivable by the Company and/ or any person on its behalf, all book debts, present or future, arising from/ in connection with the business of the Company, both present and future, payable by or on behalf of the Company Customers as are Standard Assets, including without limitation:
	(a) all principal amounts;(b) all amounts on account of interest (including, without limitation, default or additional interest); and(c) all prepayment amounts and amounts due on account of termination and/ or prepayment including liquidated damages and break costs, if any,
	where, 'Standard Assets' shall mean receivables that are not more than 90 (ninety) days past due and shall include such receivables where upon receipt of amounts from Company Customers towards such receivables as are more than 90 (ninety) days past due, the amounts so received are sufficient to ensure that such receivable is less than 90 (ninety) days past due
Record Date	15 (fifteen) days prior to the interest payment date, and/or Redemption Date for NCDs issued under the relevant Tranche Prospectus. In case of redemption of NCDs, the trading in the NCDs shall remain suspended between the Record Date and the date of redemption. In case the Record Date falls on a day when the Stock Exchanges are having a trading holiday, the immediate subsequent trading day or a date notified by our Company to the Stock Exchanges, will be deemed as the Record Date
Recovery Expense Fund	A fund created by our Company with the Designated Stock Exchange for an amount equal to 0.01% of the issue size, subject to a maximum of deposit of ₹2,500,000 at the time of making the application for listing of NCDs
Redemption Amount	As specified in the relevant Tranche Prospectus
Redemption Date	The date on which our Company is liable to redeem the NCDs in full as specified in the relevant Tranche Prospectus
Refund Account(s)	The account(s) to be opened by our Company with the Refund Bank(s), from which refunds of the whole or part of the Application Amounts (excluding for the successful ASBA Applicants), if any, shall be made and as specified in the relevant Tranche Prospectus.
Refund Bank	The Banker(s) to the Issue with whom the Refund Account will be opened and as specified in the relevant Tranche Prospectus.
Register of NCD holder	A register of debenture holders maintained by our Company in accordance with the provisions of the Companies Act, 2013
Registrar Agreement	Agreement dated March 31, 2023 entered into between our Company and the Registrar to the Issue, in relation to the responsibilities and obligations of the Registrar to the Issue pertaining to this Issue

Term	Description
Registered Brokers or Brokers	Stock brokers registered with SEBI under the Securities and Exchange Board of India (Stock Brokers) Regulations, 1992 as amended from time to time, and the stock exchanges having nationwide terminals, other than the Consortium and eligible to procure Applications from Applicants
Registrar to the Issue/ Registrar	KFin Technologies Limited (formerly known as KFIN Technologies Private Limited)
Registrar and Share Transfer Agents/RTA	Registrar and share transfer agents registered with SEBI and eligible to procure Applications, at the Issue at the Designated RTA Locations.
SCSBs / Self Certified Syndicate Banks	The banks registered with SEBI, offering services in relation to ASBA and UPI, a list of which is available on the website of SEBI at https://www.sebi.gov.in/sebiweb/other/OtherAction.do?doRecognised=yes for ASBA and https://sebi.gov.in/sebiweb/other/OtherAction.do?doRecognisedFpi=yes&intmId=40 for UPI, updated from time to time and at such other websites as may be prescribed by SEBI from time to time
Security	The principal amount of the NCDs to be issued together with all interest due and payable on the NCDs, thereof shall be secured by an exclusive charge by way of hypothecation of Charged Receivables of the Company, created in favour of the Debenture Trustee, as specifically set out in and fully described in the Debenture Trust Deed, such that a security cover of at least 100% of the outstanding principal amounts and interest thereon is maintained at all times until the Maturity Date. The NCDs proposed to be issued shall rank pari passu without preference of one over the other except that priority for payment shall be as per applicable date of redemption / repayment.
Shelf Limit	The aggregate limit of the Issue, being ₹5,000 crore to be issued pursuant to this Draft Shelf Prospectus, Shelf Prospectus and Tranche Prospectus(es) through one or more Tranche Issues
Shelf Prospectus	The Shelf Prospectus that shall be filed by our Company with the RoC, BSE, NSE and the SEBI in accordance with the provisions of the Companies Act, 2013 and the SEBI NCS Regulations.
	The Shelf Prospectus shall be valid for a period as prescribed under section 31 of the Companies Act, 2013.
Stock Exchanges	BSE and NSE
Specified Locations	Centers where the Members of the Consortium shall accept ASBA Forms from Applicants a list of which is available on the website of the SEBI at https://www.sebi.gov.in/sebiweb/other/OtherAction.do?doRecognised=yes and updated from
	time to time, and at such other websites as may be prescribed by SEBI from time to time
Sponsor Bank	A Banker to the Issue, registered with SEBI, which is appointed by the Issuer to act as a conduit between the Stock Exchanges and NPCI in order to push the UPI Mandate Requests and / or payment instructions of the retail individual investors into the UPI for retail individual investors applying through the app/web interface of the Stock Exchange(s) with a facility to block funds through UPI Mechanism for application value up to UPI Application Limit and carry out any other responsibilities in terms of the UPI Mechanism Circular
Syndicate ASBA	ASBA Applications through the Designated Intermediaries.
Syndicate ASBA Application Locations	Bidding centres where the Designated Intermediaries shall accept Application Forms from Applicants, a list of which is available on the website of the SEBI at https://www.sebi.gov.in/sebiweb/other/OtherAction.do?doRecognised=yes and updated from time to time and at such other websites as may be prescribed by SEBI from time to time.
Syndicate SCSB Branches	In relation to ASBA Applications submitted to a member of the Syndicate, such branches of the SCSBs at the Syndicate ASBA Centres named by the SCSBs to receive deposits of the Application Forms from the members of the Syndicate, and a list of which is available on http://www.sebi.gov.in or at such other website as may be prescribed by SEBI from time to time
Tenor	Tenor shall mean the tenor of the NCDs as specified in the relevant Tranche-Prospectus for each Tranche Issue.
Trading Members	Intermediaries registered with a broker or a sub-broker under the Securities and Exchange Board of India (Stock Brokers) Regulations, 1992 and/or with the Stock Exchanges under the applicable byelaws, rules, regulations, guidelines, circulars issued by Stock Exchanges from time to time and duly registered with the Stock Exchanges for collection and electronic upload of Application Forms on the electronic application platform provided by Stock Exchanges
Tranche Issue	Issue of the NCDs pursuant to the respective Tranche Prospectus
Tranche Prospectus(es)	The Tranche Prospectus(es) containing the details of NCDs including interest, other terms and conditions, recent developments, general information, objects, procedure for application, statement of tax benefits, regulatory and statutory disclosures and material contracts and documents for inspection, in respect of the relevant Tranche Issue.
Transaction Documents	Transaction documents shall mean this Draft Shelf Prospectus, the Shelf Prospectus and the relevant Tranche Prospectus(es) read with any notices, corrigenda, addenda thereto, Abridged Prospectus, the Issue Agreement, Registrar Agreement, Consortium Agreement, Debenture Trustee Agreement, Public Issue Account and Sponsor Bank Agreement, Tripartite Agreements, Application Form, the Debenture Trust Deed and Security Documents executed or to be executed by our Company, as the case may be. For further details see, "Material Contracts and Documents for Inspection" on page 368.
Tripartite Agreements	Tripartite Agreement dated November 26, 1997 entered into between our Company, Registrar to the Issue (formerly known as Karvy Consultants Limited) and NSDL; and Tripartite Agreement dated January 28,

Term	Description
	2000 entered into between our Company, Registrar to the Issue (formerly known as Karvy Consultants Limited) and CDSL.
UPI ID	Identification created on the UPI for single-window mobile payment system developed by the National Payments Corporation of India
UPI Application Limit	Maximum limit to utilize the UPI mechanism to block the funds for application value upto ₹500,000, as applicable and prescribed by SEBI from time to time
UPI Mandate Request / Mandate Request	A request initiated by the Sponsor Bank on the retail individual investor to authorise blocking of funds in the relevant ASBA Account through the UPI mobile app/web interface (using UPI Mechanism) equivalent to the bid amount (not exceeding UPI Application Limit) and subsequent debit of funds in case of allotment
UPI Mechanism / UPI	Unified Payments Interface mechanism in accordance with SEBI Operational Circular as amended from time to time, to block funds for application value up to UPI Application Limit submitted through intermediaries.
Wilful Defaulter	Includes wilful defaulters as defined under Regulation 2(1)(Ill) of the Securities and Exchange Board of India (Issue of Capital and Disclosure Requirements) Regulations, 2018 which includes a Person or a company categorized as a wilful defaulter by any bank or financial institution (as defined under the Companies Act, 2013) or consortium thereof, in accordance with the guidelines on wilful defaulters issued by the RBI and includes a company whose director or promoter is categorized as a wilful defaulter
Working Day	Working day means all days on which commercial banks in Mumbai are open for business. In respect of announcement or bid/issue period, working day shall mean all days, excluding Saturdays, Sundays and public holidays, on which commercial banks in Mumbai are open for business. Further, in respect of the time period between the bid/ issue closing date and the listing of the NCDs on the Stock Exchange, working day shall mean all days of the Stock Exchange for NCD, excluding Saturdays, Sundays and bank holidays, as specified by SEBI.

Technical/Industry Related Terms/Abbreviations

Term	Description
AI	Artificial intelligence
ALM	Asset liability management
AML	Anti-money laundering
AUM	Assets Under Management refers sum of Business AUM
Average Net Worth	Average Net Worth is computed as the average of Net Worth balances at the end of each quarter.
Budget 2023	Union Budget for Fiscal 2023
Business AUM	Business AUM represents the sum of Loans (Net of Impairment Allowance and Loans to
	Subsidiaries) and De-recognised Loans.
CARE	Credit Analysis and Research Limited
CASA	Current Account Savings Account
CDSL	Central Depository Services (India) Limited
CIBIL	TransUnion CIBIL Limited
Closing Assets (Balance	Closing Assets (Balance Sheet) represents the sum of Loans and Investments.
Sheet)	
CRAR/ CAR	Capital to risk assets ratio
CRISIL	CRISIL Ratings, a division of CRISIL Limited
CV	Commercial vehicle
De-recognised Loans	De-recognised Loans represent outstanding assigned loans as per books as at the end of the relevant year/period.
Disbursements	Disbursements represents amount disbursed to customers during the relevant year /period
DSA	Direct selling agent
DST	Direct sales team
ECL	Expected credit loss
EV	Electronic Vehicle
Expense Ratio	Expense Ratio represents Operating Expense divided by Average Closing Assets (Balance Sheet)
FFI	Foreign financial institution
FTU	First time users
Gross Stage III	Gross Stage III as presented in Note 9.1 of Reformatted Standalone Financial Information
Gross Stage III %	Gross Stage III Loans/ Gross Loans
Gross NPA	Non Performing Assets as per the applicable RBI regulations
GNPA	Gross Non Performing Assets as per applicable RBI Regulations
GNPA (%)	Gross NPA/ Gross Loans
HCV	Heavy commercial vehicles
HFC	Housing finance companies
HQLA	High quality liquid asset
IBC	Insolvency and Bankruptcy Code, 2016
ICRA	ICRA Limited
India Ratings	India Ratings and Research Private Limited

Investments (including	Investments represents investment in subsidiaries and associates and term deposits with ban
deposits)	excluding interest accrued as at the end of the relevant year/ period
LAP	Loan Against Property
LCV	Light commercial vehicles
Loans	Loans represents on-balance sheet balances of receivables outstanding including loans given
	subsidiaries as at the end of the relevant year/ period.
Loan Losses	Represents Impairment Allowance as presented in the Reformatted Financial Information
LTECL	Lifetime expected credit loss
LTV	Loan to value
MCLR	Marginal Cost of Funds based Lending Rate
MFI	Microfinance institutions
MUV	Multi-utility vehicles
NBFC	Non-banking finance company
NBFC-ICC	Non-banking financial company –Investment and Credit Companies
NBFC – MFI	Non-banking financial company – microfinance institutions
NBFC – D	Deposit taking non-banking finance company
NBFC – ND	Non deposit taking non-banking finance company
Net Income Margin	Net income margin represents the percentage of Total Income less finance costs divided by Avera
The mediae margin	Closing Assets (Balance sheet)
Net NPA	Gross NPA as reduced by Provision for NPA
Net Worth	Sum of Equity and Other Equity as presented in the Reformatted Financial Information.
New Businesses	SME Loans, Consumer and Small Enterprise Loans and Secured Business and Personal Loan
NNPA (%)	Net NPA/ (Gross Loans – Provisions for GNPA)
NPA	Non-Performing Assets as per relevant RBI regulations
NSDL	National Securities Depository Limited
OEMs	Original equipment manufacturers
Operating Expense	Operating expense represents employee benefit expense, other expenses and depreciation at
Operating Expense	amortization expenses in the relevant year/ period
Provision Coverage	Impairment allowance on Loans in each stage against underlying Gross Loan balance in t
Ratio%	respective stages of assets
Provision Coverage Ratio	Impairment allowance Stage III loans/ Gross Stage III loans multiplied by 100
Stage III %	impairment anowance stage in loans, cross stage in loans multiplied by 100
Secured Debt	Represents secured portion of Debt Securities and Borrowings (other than debt securities)
SCV SCV	Small commercial vehicles
SME	Small and medium-sized enterprises
SRTO	Small road transport operators
	Net Stage III/ (Gross Loans – Impairment allowed on Stage III). Stage III is as per Note 9.1 of the
Stage III	Reformatted Financial Information
Stage III Assets	
	Loans considered credit-impaired on gross basis
Tier I capital	Tier I capital means owned fund as reduced by investment in shares of other non-banking financial
	companies and in shares, debentures, bonds, outstanding loans and advances including his
	purchase and lease finance made to and deposits with subsidiaries and companies in the same group available in companies to property of the same final and permetted debt instruments is available.
	exceeding, in aggregate, ten per cent of the owned fund; and perpetual debt instruments issued
	a non-deposit taking nonbanking financial company in each year to the extent it does not exceed 15% of the aggregate Tier I Capital of such company as on March 31 of the previous accounting
Tion II conital	year Tion II conited in alvelor the following:
Tier II capital	Tier II capital includes the following:
Tier II capital	Tier II capital includes the following: a) preference shares other than those which are compulsorily convertible into equity;
Tier II capital	Tier II capital includes the following: a) preference shares other than those which are compulsorily convertible into equity; b) revaluation reserves at discounted rate of fifty five percent;
Tier II capital	Tier II capital includes the following: a) preference shares other than those which are compulsorily convertible into equity; b) revaluation reserves at discounted rate of fifty five percent; c) General Provisions (including that for Standard Assets) and loss reserves to the extent the
Tier II capital	Tier II capital includes the following: a) preference shares other than those which are compulsorily convertible into equity; b) revaluation reserves at discounted rate of fifty five percent; c) General Provisions (including that for Standard Assets) and loss reserves to the extent the are not attributable to actual diminution in value or identifiable potential loss in any specific
Tier II capital	Tier II capital includes the following: a) preference shares other than those which are compulsorily convertible into equity; b) revaluation reserves at discounted rate of fifty five percent; c) General Provisions (including that for Standard Assets) and loss reserves to the extent the are not attributable to actual diminution in value or identifiable potential loss in any specific asset and are available to meet unexpected losses, to the extent of one and one fourth percent
Tier II capital	Tier II capital includes the following: a) preference shares other than those which are compulsorily convertible into equity; b) revaluation reserves at discounted rate of fifty five percent; c) General Provisions (including that for Standard Assets) and loss reserves to the extent the are not attributable to actual diminution in value or identifiable potential loss in any specific asset and are available to meet unexpected losses, to the extent of one and one fourth perce of risk weighted assets;
Tier II capital	Tier II capital includes the following: a) preference shares other than those which are compulsorily convertible into equity; b) revaluation reserves at discounted rate of fifty five percent; c) General Provisions (including that for Standard Assets) and loss reserves to the extent the are not attributable to actual diminution in value or identifiable potential loss in any specific asset and are available to meet unexpected losses, to the extent of one and one fourth perces of risk weighted assets; d) hybrid debt capital instruments;
Tier II capital	Tier II capital includes the following: a) preference shares other than those which are compulsorily convertible into equity; b) revaluation reserves at discounted rate of fifty five percent; c) General Provisions (including that for Standard Assets) and loss reserves to the extent the are not attributable to actual diminution in value or identifiable potential loss in any specific asset and are available to meet unexpected losses, to the extent of one and one fourth perces of risk weighted assets; d) hybrid debt capital instruments; e) subordinated debt;
Tier II capital	Tier II capital includes the following: a) preference shares other than those which are compulsorily convertible into equity; b) revaluation reserves at discounted rate of fifty five percent; c) General Provisions (including that for Standard Assets) and loss reserves to the extent the are not attributable to actual diminution in value or identifiable potential loss in any specific asset and are available to meet unexpected losses, to the extent of one and one fourth percet of risk weighted assets; d) hybrid debt capital instruments; e) subordinated debt; f) perpetual debt instruments issued by a non-deposit taking non-banking financial comparison.
Tier II capital	Tier II capital includes the following: a) preference shares other than those which are compulsorily convertible into equity; b) revaluation reserves at discounted rate of fifty five percent; c) General Provisions (including that for Standard Assets) and loss reserves to the extent the are not attributable to actual diminution in value or identifiable potential loss in any specific asset and are available to meet unexpected losses, to the extent of one and one fourth perces of risk weighted assets; d) hybrid debt capital instruments; e) subordinated debt;

Conventional and general terms

Term	Description
₹/ Rs. / INR/ Rupees	The lawful currency of the Republic of India
AGM	Annual general meeting
AS or Accounting Standards	Accounting standards as prescribed by Section 133 of the Companies Act, 2013 read with Rule 7 of the Companies (Accounts) Rules, 2014 as amended from time to time
AIF	An alternative investment fund as defined in and registered with SEBI under the Securities and Exchange Board of India (Alternative Investment Funds) Regulations, 2012 as amended from time to time

Term	Description		
AY	Assessment year		
BSE	BSE Limited		
CAGR	Compounded annual growth rate		
CDSL	Central Depository Services (India) Limited		
CFO	Chief Financial Officer		
Companies Act	The Companies Act, 1956, or the Companies Act, 2013, as applicable		
Companies Act, 2013	Companies Act, 2013, and rules made thereunder		
Consumer Protection Act	Consumer Protection Act, 1986		
CrPc	Code of Criminal Procedure, 1973		
COVID-19	Pandemic caused due to the worldwide spread of the novel coronavirus disease		
COO	Chief Operating Officer		
CSR	Corporate social responsibility		
Depositories Act	The Depositories Act, 1996		
DRR	Debenture redemption reserve		
EGM	Extraordinary general meeting		
EPS	Earnings per share		
FEMA	Foreign Exchange Management Act, 1999		
Fiscal / Financial Year / FY	Financial year ending March 31		
GDP	Gross domestic product		
GoI	Government of India		
HUF	Hindu undivided family		
IBC	Insolvency and Bankruptcy Code, 2016		
IFRS	International financial reporting standards		
IFSC	Indian financial system code		
Ind AS	Indian Accounting standards as prescribed by Section 133 of the Companies Act, 2013 read with Rule 7		
	of the Companies (Accounts) Rules, 2015, as amended from time to time		
Indian GAAP	Accounting Standards notified under Section 133 of the Companies Act and referred to in the Companies (Accounting Standards) Rules, 2014, as amended from time to time		
IRDAI	Insurance Regulatory and Development Authority of India		
ISIN	International securities identification number		
IST	Indian standard time		
IT Act	Income Tax Act, 1961		
ITAT	Income Tax Appellate Tribunal		
JV	Joint Venture		
MCA	Ministry of Corporate Affairs, Government of India		
MICR	Magnetic ink character recognition		
NACH	National automated clearing house		
NBFC-ND-SI Directions	Master Direction – Non-Banking Financial Company – Systemically Important Non-Deposit taking Company and Deposit taking Company (Reserve Bank) Directions, 2016		
NEFT	National electronic funds transfer		
NSDL	National Securities Depository Limited		
NSE	National Stock Exchange of India Limited		
PAN	Permanent account number		
PAT	Profit after tax		
RBI	Reserve Bank of India		
RBI Act	Reserve Bank of India Act, 1934		
RTAs	Registrar and share transfer agents		
RTGS	Real time gross settlement		
SARFAESI Act	Securitisation and Reconstruction of Financial Assets and Enforcement of Security Interest Act 2002		
SCRA	Securities Contracts (Regulation) Act, 1956		
SCRR	Securities Contracts (Regulation) Rules, 1957		

Term	Description
SEBI	Securities and Exchange Board of India established under Section 3 of the Securities and Exchange Board of India Act, 1992
SEBI Act	Securities and Exchange Board of India Act, 1992
SEBI AIF Regulations	Securities and Exchange Board of India (Alternative Investment Funds) Regulations, 2012
SEBI Debenture Trustee Regulations	Securities and Exchange Board of India (Debenture Trustee) Regulations, 1993
SEBI ICDR Regulations	Securities and Exchange Board of India (Issue of Capital and Disclosure Requirements) Regulations, 2018
SEBI LODR Regulations/ SEBI Listing Regulations	Securities and Exchange Board of India (Listing Obligations and Disclosure Requirements) Regulations, 2015
SEBI NCS Regulations/	Securities and Exchange Board of India (Issue and Listing of Non-Convertible Securities) Regulations,
Debt Regulations	2021, as amended
SEBI Operational Circular	Circular no. SEBI/HO/DDHS/P/CIR/2021/613 dated August 10, 2021 issued by SEBI, as amended
TDS	Tax deducted at source

FORWARD-LOOKING STATEMENTS

Certain statements in this Draft Shelf Prospectus that are not statements of historical fact constitute "forward-looking statements". Investors can generally identify forward-looking statements by terminology such as "aim", "anticipate", "believe", "continue", "could", "estimate", "expect", "intend", "may", "objective", "plan", "potential", "project", "pursue", "shall", "seek", "should", "will", "would", or other words or phrases of similar import. Similarly, statements that describe strategies, objectives, plans or goals are also forward-looking statements.

All statements regarding expected financial conditions, results of operations, business plans and prospects are forward-looking statements. These forward-looking statements include statements as to business strategy, revenue and profitability, new business and other matters discussed in this Draft Shelf Prospectus that are not historical facts. All forward-looking statements are subject to risks, uncertainties and assumptions about us that could cause actual results to differ materially from those contemplated by the relevant forward-looking statement. Important factors that could cause actual results, including financial conditions and results of operations to differ from expectations include, but are not limited to, the following:

- a. Disruption in our sources of funding.
- b. The performance, operations, and prospects of the overall Indian automotive market and, in particular, demand for LCVs, HCVs and cars and MUVs.
- c. Our inability to compete effectively in an increasingly competitive industry.
- d. The volatility in interest rates and other market conditions.
- e. Our business operations involve transactions with relatively high-risk borrowers.
- f. Our inability to control the level of Stage III Assets in our portfolio effectively.

For further discussion of factors that could cause our actual results to differ, see "Risk Factors" on page 40.

All forward-looking statements are subject to risks, uncertainties and assumptions about our Company that could cause actual results and valuations to differ materially from those contemplated by the relevant statement. Additional factors that could cause actual results, performance or achievements to differ materially include, but are not limited to, those discussed under the "Industry Overview", "Our Business" and "Outstanding Litigations and Defaults" on pages 137, 150 and 286 respectively.

The forward-looking statements contained in this Draft Shelf Prospectus are based on the beliefs of our management, as well as the assumptions made by and information currently available to our management. Although our Company believes that the expectations reflected in such forward-looking statements are reasonable at this time, it cannot assure investors that such expectations will prove to be correct or will hold good at all times. Given these uncertainties, investors are cautioned not to place undue reliance on such forward-looking statements. If any of these risks and uncertainties materialise, or if any of our Company's underlying assumptions prove to be incorrect, our actual results of operations or financial condition could differ materially from that described herein as anticipated, believed, estimated or expected. All subsequent forward-looking statements attributable to us are expressly qualified in their entirety by reference to these cautionary statements.

By their nature, certain market risk disclosures are only estimate(s) and could be materially different from what actually occurs in the future. As a result, actual future gains or losses could materially differ from those that have been estimated. Neither our Company, our Directors and officers, nor any of our respective affiliates or the Lead Manager have any obligation to update or otherwise revise any statements reflecting circumstances arising after the date hereof or to reflect the occurrence of underlying events, even if the underlying assumptions do not come to fruition. In accordance with SEBI NCS Regulations, our Company and the Lead Manager will ensure that investors are informed of material developments between the date of filing the Shelf Prospectus with the RoC and the date of receipt of listing and trading permission from the Stock Exchanges for the NCDs.

CERTAIN CONVENTIONS, USE OF FINANCIAL, INDUSTRY AND MARKET DATA AND CURRENCY PRESENTATION

General

In this Draft Shelf Prospectus, unless the context otherwise indicates or implies, references to "you", "offeree", "purchaser", "subscriber", "recipient", "investors" and "potential investor" are to the prospective investors in this Issue, references to our "Company", the "Company", "we", "us", "our" or the "Issuer" are to Cholamandalam Investment and Finance Company Limited. Unless stated otherwise, all references to page numbers in this Draft Shelf Prospectus are to the page numbers of this Draft Shelf Prospectus.

In this Draft Shelf Prospectus, references to "Rupees","₹", "Rs.", "INR" are to the legal currency of India and references to "USD", "US\$" are to the legal currency of the United States. All references herein to the "U.S." or the "United States" are to the United States of America and its territories and possessions and all references to "India" are to the Republic of India and its territories and possessions, and the "Government", the "Central Government" or the "State Government" are to the Government of India, central or state, as applicable.

Certain figures contained in this Draft Shelf Prospectus, including financial information, have been subject to rounding adjustments. Unless set out otherwise, all figures in decimals, including percentage figures, have been rounded off to two decimal points. In certain instances, (i) the sum or percentage change of such numbers may not conform exactly to the total figure given; and (ii) the sum of the numbers in a column or row in certain tables may not conform exactly to the total figure given for that column or row. Further, any figures sourced from third party industry sources may be rounded off to other than two decimal points to conform to their respective sources. India has decided to adopt the "Convergence of its existing standards with IFRS with some difference" referred to as the "Indian Accounting Standards" or "Ind AS". In terms of a notification released by the MCA, our Company is required to prepare its financial statements in accordance with Ind AS for accounting periods beginning on April 1, 2019.

In this Draft Shelf Prospectus, any discrepancy in any table between total and the sum of the amounts listed are due to rounding off. Except otherwise specified, our Company has presented numerical information in this Draft Shelf Prospectus in "crores", "lakhs", "millions" or "billions". One crore represents 10,000,000, one lakh represents 100,000, one million represents 1,000,000 and one billion represents 1,000,000,000.

Unless otherwise stated, references in this Draft Shelf Prospectus to a particular year are to the calendar year ended on December 31.

Unless stated otherwise all references to time in this Draft Shelf Prospectus are to Indian standard time.

Presentation of Financial Information

The financial year of our Company commences on April 1 and ends on March 31 of the next year, so all references to particular "financial year", "fiscal year" and "fiscal" or "FY", unless stated otherwise, are to the 12 months period ended on March 31 of that year. Unless the context requires otherwise, all references to a year in this Draft Shelf Prospectus are to a calendar year and references to a Fiscal/Fiscal Year are to the year ended on March 31 of that calendar year.

The Reformatted Financial Information disclosed in this Draft Shelf Prospectus consist of Reformatted Standalone Financial Information and Reformatted Consolidated Financial Information. The Reformatted Standalone Financial Information have been prepared from the audited standalone financial statements of our Company as at and for each of the years ended March 31, 2022, March 31, 2021 and March 31, 2020, which are prepared in accordance with Indian Accounting Standards (Ind AS) specified under the Section 133 of the Companies Act, 2013, Companies (Indian Accounting Standards) Rules, 2015 as amended from time to time and other relevant provisions of the Act, which have been approved by the Board of Directors of our Company at their meetings held on May 5, 2022, May 7, 2021 and June 3, 2020 respectively. The Reformatted Consolidated Financial Information have been prepared from the audited consolidated financial statements of the Group and its subsidiaries and joint venture (as applicable for respective year) as at and for each of the years ended March 31, 2022, March 31, 2021 and March 31, 2020, which are prepared in accordance with Indian Accounting Standards (Ind AS) specified under the Section 133 of the Companies Act, 2013, Companies (Indian Accounting Standards) Rules, 2015 as amended from time to time and other relevant provisions of the Act, which have been approved by the Board of Directors of our Company at their meetings held on May 5, 2022, May 7, 2021 and June 3, 2020 respectively.

Our Company's audited financial statements for the years ended March 31, 2022, March 31, 2021 and March 31, 2020 ("Audited Financial Statements") (as available on www.cholamandalam.com/financials.aspx) form the basis of preparation of the Reformatted Financial Information which is included in this Draft Shelf Prospectus and is referred to hereinafter as the "Reformatted Financial Information" in "Annexure A: Financial Information" on page 372. The Audited Financial Statements and the reports thereon do not constitute, (i) a part of this Draft Shelf Prospectus; or (ii) any tranche prospectus, a statement in lieu of prospectus, an offering circular, an offering memorandum, an advertisement, an offer or a solicitation of any offer or an offer document to purchase or sell any securities under the Companies Act, the SEBI NCS Regulations, or any other applicable law in India or elsewhere. The Audited Financial Statements and the reports thereon should not be considered as part of information that any investor should consider subscribing for or purchase any securities of our Company or any entity in which

our Shareholders have significant influence and should not be relied upon or used as a basis for any investment decision. None of the entities specified above, nor any of their advisors, nor Lead Manager nor any of their employees, directors, affiliates, agents or representatives accept any liability whatsoever for any loss, direct or indirect, arising from any information presented or contained in the Audited Financial Statements, or the opinions expressed therein.

The Limited Review Financials for the quarter and nine months ended December 31, 2022 are prepared in accordance with Indian Accounting Standards (Ind AS) as per the Companies (Indian Accounting Standards) Rules, 2015 (as amended from time to time) and notified under Section 133 of the Companies Act, 2013 and presented in accordance with the requirements of the SEBI LODR Regulations. The Limited Review Financials are not indicative of full year results and are not comparable with annual financial information.

The Reformatted Financial Information along with the examination reports on the Reformatted Financial Information and the Limited Review Financials along with the review reports on the Limited Review Financials, as issued by our Joint Statutory Auditors are included in this Draft Shelf Prospectus in "Annexure A: Financial Information" on page 372.

Unless stated otherwise and unless the context requires otherwise, the financial data used in this Draft Shelf Prospectus is on a standalone basis.

Currency and Units of Presentation

All references to:

- "Rupees" or "₹" or "INR" or "Rs." are to Indian Rupee, the official currency of the Republic of India;
- "USD" or "US\$" or "\$" are to United States Dollar, the official currency of the United States of America.

Our Company has presented all numerical information in this Draft Shelf Prospectus in "crore" units, "lakh" units, "million" units, "billion" units or in whole numbers where the numbers have been too small to represent in lakhs, millions or billions. One crore represents 10,000,000, one lakh represents 100,000, one million represents 1,000,000 and one billion represents 1,000,000,000.

Exchange Rates

This Draft Shelf Prospectus contains conversion of certain other currency amounts into Indian Rupees that have been presented solely to comply with the SEBI NCS Regulations. These conversions should not be construed as a representation that these currency amounts could have been, or can be converted into Indian Rupees, at any particular rate or at all.

The following table sets forth, for the periods indicated, information with respect to the exchange rate between the Rupee and USD (in Rupees per USD):

Currency	As at			
	December 31, 2022	March 31, 2022	March 31, 2021	March 31, 2020
1 USD	82.79	75.80	73.50	75.39

Source: www.fbil.org.in

In case March 31/December 31 of any of the respective years/ period is a public holiday, the previous working day not being a public holiday has been considered.

Industry and Market Data

Unless stated otherwise, industry and market data used throughout this Draft Shelf Prospectus has been obtained from various industry publications and sources.

Industry publications generally state that the information contained in such publications has been obtained from publicly available documents from various sources believed to be reliable but accuracy, completeness and underlying assumptions of such third-party sources are not guaranteed. Although the industry and market data used in this Draft Shelf Prospectus is reliable, the data used in these sources may have been re-classified by us for the purposes of presentation however, no material data in connection with the Issue has been omitted. Data from these sources may also not be comparable.

The extent to which the market and industry data used in this Draft Shelf Prospectus is meaningful depends on the reader's familiarity with and understanding of the methodologies used in compiling such data. There are no standard data gathering methodologies in the industry in which business of our Company is conducted, and methodologies and assumptions may vary widely among different industry sources.

Such data involves risks, uncertainties and numerous assumptions and is subject to change based on various factors, including those discussed in "Risk Factors", on page 15. Accordingly, investment decisions should not be based solely on such information.

SECTION II: RISK FACTORS

Prospective investors should carefully consider the risks and uncertainties described below, in addition to the other information contained in this Draft Shelf Prospectus including the section titled "Our Business" at page 150 of this Draft Shelf Prospectus, and "Annexure A: Financial Information" at page 372 of this Draft Shelf Prospectus respectively, before making any investment decision relating to the NCDs. If any of the following risks or other risks that are not currently known or are now deemed immaterial, actually occur, our business, financial condition and results of operation could suffer, the trading price of the NCDs could decline and you may lose all or part of your interest and/or redemption amounts. The risks and uncertainties described in this section are not the only risks that we currently face. Additional risks and uncertainties not known to us or that we currently believe to be immaterial may also have an adverse effect on our business, results of operations and financial condition.

Unless otherwise stated or unless the context requires otherwise in the relevant risk factors set forth below, we are not in a position to specify or quantify the financial or other implications of any of the risks mentioned herein. Unless otherwise stated or unless context requires otherwise, the financial information used in this section is derived from and should be read in conjunction with the Reformatted Financial Information and Limited Review Financial Results as included in this Draft Shelf Prospectus.

This Draft Shelf Prospectus contains forward looking statements that involve risk and uncertainties. Our Company's actual results could differ materially from those anticipated in these forward-looking statements as a result of several factors, including the considerations described below and elsewhere in this Draft Shelf Prospectus.

In this section, unless the context otherwise requires, references to "we", "us", "our", "the Company" or "our Company" refer to Cholamandalam Investment and Finance Company Limited.

INTERNAL RISKS

1. Any disruption in our sources of funding could adversely affect our liquidity and financial condition.

The liquidity and profitability of our business depends, in large part, on our timely access to, and the costs associated with raising funds. Our funding requirements historically have been met from various sources, including secured and unsecured loans, such as rupee-denominated term loans and cash credit facilities from banks and financial institutions, secured non-convertible debentures, unsecured subordinated bonds, external commercial borrowings, commercial paper, inter-corporate deposits, shareholder funding and by way of securitization and assignment of receivables. As of December 31, 2022, our total borrowings amounted to ₹ 89,305.45 crores. Our business thus depends and will continue to depend on our ability to access a variety of funding sources.

Our ability to raise funds on acceptable terms and at competitive rates depends on various factors including our current and future results of operations and financial condition, our risk management policies, the shareholding of our Promoters in our Company, our credit ratings, our brand equity, the regulatory environment and policy initiatives in India and developments in the international markets affecting the Indian economy. In addition, the cost and availability of debt capital depends in part on our short-term and long-term credit ratings. Our Company's long-term debt is rated IND AA + (Ind) stable and [ICRA] AA+ (Stable) by India Ratings and ICRA, respectively. There is no guarantee that we will be able to maintain such ratings in the future. Any downgrade in our credit ratings could increase borrowing costs and adversely affect our access to capital and debt markets, as well as increase the probability that our lenders may impose additional terms and conditions to any financing or refinancing arrangements we enter into in the future. Any downgrade in our credit ratings may also trigger an event of default or acceleration of certain of our current or future borrowings.

Changes in economic, regulatory and financial conditions or any lack of liquidity in the market could adversely affect our ability to access funds at competitive rates, which could adversely affect our liquidity and financial condition.

2. Our results of operations, cash flows and financial condition are dependent upon the performance, operations, and prospects of the overall Indian automotive market and, in particular, demand for LCVs, HCVs and cars and MUVs. Any adverse development in the Indian automotive sector or in government policies affecting this industry, including the new and used vehicle financing industry, could adversely affect our business, results of operations and cash flows.

As our Vehicle Finance segment primarily relates to financing of new and used commercial and personal vehicles, our assets and Stage III Assets have, and will likely continue in the future to have, a high concentration of vehicle financing loans. Our Vehicle Finance segment is dependent on various factors that impact the automotive industry, such as the demand for vehicles and transportation services in India, the costs of raw materials for manufacture of vehicles, levy of additional duties and taxes, changes in Indian regulations, customer preferences and government policies affecting used and new commercial vehicles. Our business includes commercial vehicle finance for new and pre-owned commercial vehicles and any adverse developments in this sector would adversely affect our results of operation. Also, see "— Changes in environmental, tax or other laws may lead to a decline in the sale of vehicles or value of vehicles as a collateral, which could adversely affect our business, results of operations and prospects" on page 30.

As of December 31, 2022, LCV, HCV and Car, and MUVs represented 20.90%, 18.35% and 8.31% of our total Loans, respectively. A slowdown in the economy may affect transport operators' earnings negatively, resulting in higher delinquencies. Furthermore, demand for finance for used and new commercial vehicles may decline and the ability of commercial vehicle owners and/or operators to perform their obligations under existing financing agreements may be adversely affected. As a result, any factor which adversely impacts the automotive industry, demand for motor vehicle OEMs' product and, in particular, demand for LCVs and HCVs, may have an impact on our operations, profitability and/ or cash flows. There can be no assurance that we will be able to react effectively to these or other market developments.

Additionally, our business of providing finance to customers in the commercial vehicle asset class may be further affected by competition that these customers may face from the railways, freight and cargo services. Particularly HCVs, which are mainly used for transporting goods, may face direct competition from the railway sector, which is considered to be faster, more cost effective and may have a greater geographical reach to transport goods. Government initiatives towards improving railway infrastructure or introducing any subsidies in favour of the railways may result in a decrease in business of LCVs and HCVs in the road transport logistics sector, resulting in a decline of our customers who require financing thereby adversely affecting our business, results of operations, financial condition, and cash flows.

3. Our inability to compete effectively in an increasingly competitive industry may adversely affect our Net Income Margins and market share.

The vehicle finance market is highly fragmented and historically has been serviced by a range of financial entities, including the captive finance affiliates of OEMs, banks and NBFCs. Many of these competitors have greater financial resources, may be larger in terms of business volume and may have significantly lower cost of funds compared to us. Many of these competitors may also have long-standing relationships with automobile dealerships. Loan pricing is one of the factors that play an important role in customers' decision making in selecting a financier and some captive finance affiliates of automobile companies have in the past offered loans at competitive rates to retain market share. There can be no assurance that we will be able to compete successfully with such competitors. We believe we also face competition in many states across India from small finance banks who are focussed on the regional mass market customer segment with access to CASA deposits resulting in relatively lower cost of funds.

Our ability to compete effectively will depend, in part, on our ability to maintain or increase our margins. Our margins are affected in part by our ability to continue to secure low-cost funding, and the interest rates at which we lend to our customers. Our ability to increase interest rates on the loans we advance, however, is limited by newer vehicle financing products, variable payment terms and lower processing fees introduced by our competitors. There can be no assurance that we will be able to react effectively to these or other market developments or compete effectively with new and existing players in the increasingly competitive vehicle finance market. Increasing competition may adversely affect our Net Income Margins and market share.

4. The volatility in interest rates and other market conditions could materially and adversely impact our business, prospects, financial condition, results of operations and cash flows.

Our results of operations and cash flows are significantly dependent upon the level of Interest income is the largest component of our total income, and represented 93.22%, 96.32%, 94.36% and 93.46% of our total income in Fiscal 2020, 2021, 2022 and in the nine months period ended December 31, 2022, respectively. Our Net Income Margin is affected by our interest expense, which in turn is dependent on our borrowings and associated interest rates. Interest rates are highly sensitive to many external factors beyond our control, including growth rates in the economy, inflation, liquidity, the RBI's monetary policies, deregulation of the financial sector in India, domestic and international economic and political conditions and other factors. Any volatility or increase in interest rates or other market conditions may also adversely affect the rate of growth of the automotive industry, which may adversely impact our business, prospects, results of operations, financial condition and cash flows.

Our cost of funds is sensitive to interest rate fluctuations, which exposes us to the risk of reduction in spreads. The pricing on our issuances of debt will also be negatively impacted by any downgrade or potential downgrade in our credit ratings. Changes in interest rates could affect the interest rates we charge on our interest-earning assets in a manner different from the interest rates we pay on our interest-bearing liabilities because of the different maturity periods applying to our assets and liabilities and on the basis that our vehicle finance loans are advanced at a fixed rate. The difference could result in an increase in interest expense relative to interest income, leading to a reduction in our Net Income Margin, which could materially and adversely affect our results of operations and cash flows.

5. Our business operations involve transactions with relatively high-risk borrowers. Any default from our customers could adversely affect our business, results of operations, financial condition and cash flows.

We offer a range of financial products and services that address the specific financing requirements of self-employed and non-professional individuals, small and medium entrepreneurs and customers with informal income sources and limited banking and credit history. Similarly, our housing loans are focused on affordable housing and our vehicle loans are principally focused on consumers with limited access to capital through formal banking channels. A

significant portion of our customer base is typically less economically stable than large corporates, and as a result, is usually adversely affected by declining economic conditions. Earning capacity of customers in these segments depends on various macro and micro economic factors that affect them from time to time. We have a greater risk of loan defaults and losses in the event there are adverse economic conditions which may have a negative effect on the ability of our borrowers to make timely payments of their loans. As a result, we are more vulnerable to customer default risks including delay in repayment of principal or interest on our loans. Although we have our own customised due diligence and credit analysis procedures, there can be no assurance that these measures are adequate to ensure a lower delinquency rate. Our profitability depends on our ability to evaluate the right income levels of our customers, assess the credit risks and to price our loans accordingly. Our customers may default on their obligations as a result of various factors including bankruptcy, insolvency, lack of liquidity and/ or failure of the business or commercial venture in relation to which such borrowings were sanctioned. Certain product segments are unsecured and are susceptible to higher levels of credit risks. Additionally, although our Vehicle Finance, Loan Against Property, Home Loans and New Business segments involve certain collateral, we may still be exposed to defaults in payment, which we may not be able to recover fully or in part, or the recovery of which may require us to incur costs and expend additional resources. If our borrowers fail to repay loans in a timely manner or at all, our business, prospects, financial condition, results of operations and cash flows may be adversely impacted.

Further, we may not receive updated information regarding any change in the financial condition of our customers or may receive inaccurate or incomplete information as a result of any misrepresentation by our customers or employees.

6. Our inability to control the level of Stage III Assets in our portfolio effectively will impact our profitability due to higher provisions.

As of March 31,2021 and 2022 and as of December 31, 2022, our Stage III Assets amounted to ₹2,706 crores, ₹ 3,342.82 crores and ₹ 3,366.78 crores, respectively. Various factors that are beyond our control may cause a further increase in the level of Stage III Assets and have an adverse impact on the quality of our loan portfolio. These factors include macro-economic factors (including a rise in unemployment, a sharp and sustained rise in interest rates, developments in the Indian economy, movements in global commodity markets and exchange rates) regulatory hurdles and global competition as well as customer specific factors such as wilful default and mismanagement of a customer's operations. If our Stage III Assets increase, we will be required to increase our provisions, which would result in our net profit being less than it otherwise would be and would adversely affect our results of operation and financial condition. There can be no assurance that the rates of future Stage III Assets and losses will be consistent with prior experience or at levels that will maintain our profitability, that the credit performance of our customers will be maintained, that our credit and our underwriting analysis, servicing and collection systems and controls will continue to be adequate. We may also not be successful in our efforts to improve collections and/or foreclose on existing Stage III Assets. In addition, as our loan portfolio matures, we may experience greater defaults in principal and/ or interest repayments. Thus, if we are unable to control or reduce our level of Stage III Assets, the overall quality of our loan portfolio may deteriorate, and our results of operations and cash flows may be adversely affected. Moreover, there can be no assurance that there will be no deterioration in our provisioning coverage as a percentage of Stage III Assets or otherwise, or that the percentage of Stage III Assets that we will be able to recover will be similar to our past experience of recoveries of Stage III Assets. In the event of any further deterioration in our Stage III Asset portfolio, or if our provisions are insufficient to cover our existing or future levels of Stage III Assets, our ability to raise additional capital and debt funds as well as our results of operations, cash flows and financial condition could be adversely affected.

As of March 31,2021 and 2022 and as of December 31, 2022, our provision coverage ratio, which comprises provision for Stage III Assets divided by the gross amount of Stage III Assets was 44.27%, 39.67% and 40.96%, respectively.

Further, as NBFCs, we are regulated by the RBI and are required to adhere to the prudential norms on income recognition, asset classification and provisioning ("IRACP") notified by the RBI from time to time, in addition to the Ind AS accounting and provisioning requirements applicable to our Company in the ordinary course. For instance, on November 12, 2021, the RBI issued a circular titled "Prudential norms on Income Recognition, Asset Classification and Provisioning pertaining to Advances - Clarifications" ("November 12 Circular") with a view to ensuring uniformity in the implementation of IRACP norms across all lending institutions. The November 12 Circular, among other matters, requires borrower accounts to be flagged as overdue by lending institutions as part of their day-end processes for the due date, irrespective of the time of running such processes. Similarly, classification of borrower accounts as special mention accounts ("SMA") as well as NPA is required to be undertaken as part of day-end processes for the relevant date, such that the date of SMA/NPA shall reflect the asset classification status of an account at the day-end of that calendar date. The November 12 Circular clarifies that the SMA classification requirement for borrower accounts is applicable to all loans, including retail loans, irrespective of size of exposure of the lending institution. Further, the November 12 Circular provides that accounts classified as NPAs may be upgraded to 'standard' only if the entire arrears of interest and principal are paid by the borrower, as opposed to such upgradation being undertaken upon payment of only interest overdues. Further, as our loan portfolio grows, our NPAs may increase and the current level of our provisions may not adequately cover any such increases. General economic slowdown or financial difficulties faced by our customers could unexpectedly increase delinquency rates.

On December 14, 2021, the RBI issued a circular titled "Prompt Corrective Action (PCA) Framework for Non-Banking Financial Companies (NBFCs)" ("PCA Framework Circular") to enable supervisory intervention and implement

remedial measures of NBFCs, including NBFC-NDs, on the basis of tracking certain indicators such as CRAR, Tier I Capital Ratio and Net NPA Ratio. Pursuant to the PCA Framework Circular, the PCA framework for NBFCs has come into effect from October 1, 2022, based on the financial position of NBFCs on or after March 31, 2022. We cannot assure you that in the future, we will be able to maintain the thresholds prescribed by the RBI under the PCA Framework Circular which could have an adverse effect on our business, financial condition and results of operations.

Further, we are required to adhere to provisioning requirements pursuant to the Non-Banking Financial Company – Systemically Important Non-Deposit taking Company and Deposit taking Company (Reserve Bank) Directions, 2016, as amended ("Master Directions"). If future regulations require us to increase our provisions for any reason, our profits may be adversely affected. Also, our ability to raise additional capital and debt financing as well as our results of operations, cash flows and financial condition could be adversely affected as a result thereof. The amount of our reported NPAs may increase in the future due to the aforementioned factors and other factors beyond our control, and we cannot assure you that we will be able to effectively control or reduce the level of the impaired loans in our total AUM. If we are unable to manage our NPAs or adequately recover our loans, our business, financial condition and results of operations will be adversely affected. In addition, our current loan loss provisions may not be adequate to cover an increase in the amount of NPAs or any future deterioration in the overall credit quality of our total AUM. If the quality of our loan portfolio deteriorates, we may be required to increase our loan loss provisions. If such provisions are not sufficient to provide adequate cover for loan losses that may occur, this could have an adverse effect on our business, financial condition and results of operations.

7. We are subject to regulations in relation to minimum capital adequacy requirements and a decline in our CRAR will require us to raise fresh capital which may not be available on favourable terms, which may affect our business, prospects, results of operations and financial condition. A decline in our capital adequacy ratio could also restrict our future business growth.

Our Company is subject to regulations relating to the capital adequacy of NBFCs, which determine the minimum amount of capital we must hold as a percentage of the risk-weighted assets on our portfolio, or CRAR. Under the extant regulations, our Company is required to have a minimum CRAR of 15.00%, with a minimum Tier 1 capital of 10%. As of December 31, 2022, our Company's CRAR was 17.76%, of which Tier 1 capital was 15.13%. We cannot assure you that we will be able to raise adequate capital in the future on terms favourable to us, or at all, which may adversely affect the growth of our business. Further, the RBI may also in the future require compliance with other prudential norms and standards, which may require us to alter our business and accounting practices or take other actions that could adversely affect our business and operating results.

8. Pursuant to RBI regulations applicable to various banks and NBFCs, our sources of funding may be restricted.

We rely on loans and facilities from banks for a substantial portion of our funding requirements, and any impact on the ability of banks to provide funding to NBFCs will have a direct impact on our sources of funding. For instance, pursuant to certain RBI regulations applicable to various banks and NBFCs the RBI has imposed certain restrictions on banks from providing financing to NBFCs. Under these regulations, certain NBFC activities are ineligible for financing by bank credit, including, *inter alia* (i) certain types of discounting and rediscounting of bills (except for rediscounting of bills discounted by NBFCs arising from the sale of commercial vehicles, two-wheelers and three-wheelers, subject to certain conditions); (ii) loans and advances by NBFCs to their subsidiaries and group companies; (iii) lending by NBFCs to individuals for subscribing to initial public offerings and purchasing shares from the secondary market; (iv) unsecured loans, inter-corporate deposits by the NBFCs to/in any company or (v) investments of NBFCs by way of shares and debentures, except need-based credit to stock broking companies against shares and debentures held by them as stock-in-trade.

Additionally, these regulations prohibit banks from (i) granting bridge loans of any nature; (ii) providing interim finance against capital or debenture issues and/ or in the form of loans of a temporary nature pending the raising of long-term funds from the market by way of capital, deposits, or other means to any category of NBFCs; (iii) accepting shares and debentures as collateral for secured loans granted to NBFCs; and (iv) executing guarantees covering intercompany deposits or loans that guarantee refund of deposits or loans accepted by NBFCs. Banks are also prevented from issuing guarantees for the purpose of indirectly enabling the placement of deposits with NBFCs.

Given that our primary source of funding is borrowings from banks, we cannot assure you that these regulations will not impact our ability to obtain funding from banks on favourable terms, or at all. Further, we cannot assure you that we will be able to find alternative sources of funding on equally favourable terms, or at all. Any impact on our ability to source funding may have an adverse impact on our cost of capital, financial condition, results of operations and cash flows.

9. Our inability to maintain relationships with automotive dealers and motor vehicle OEMs could have an adverse effect on our Vehicle Finance segment, prospects, results of operations, financial condition and cash flows.

Our Vehicle Finance segment depends on the continuity of our relationship with our customers, particularly through automotive dealers who facilitate loan origination for us, and through our relationships with motor vehicle OEMs. There can be no assurance that we will be successful in maintaining such relationships or increasing the number of

such relationships. The agreements we enter into with OEMs are on a non-exclusive basis. If we are not able to maintain existing relationships with key automotive dealers and motor vehicle OEMs or if we are not able to develop new relationships, including due to our inability to provide services on a timely basis or offer products that meet the needs of the dealers' customers, the number of dealers through which we have retail funding relationships could decline and as a result, our business, prospects, results of operations, financial condition and cash flows could be adversely affected.

10. Our Company, our Directors and one of our Subsidiaries are involved in certain legal and other proceedings. Any adverse outcome in such proceedings may have an adverse effect on our business, results of operations, financial condition and cash flows.

There are outstanding legal proceedings involving our Company, our Directors, and our Subsidiaries. These proceedings are pending at levels of adjudication before various courts, including certain civil, criminal and taxation cases that have been filed against our Company. For further information of the material legal proceedings that we, our Directors and our Subsidiaries are subject to, see "Outstanding Litigations and Defaults" on page 286. We cannot assure you that the outcome of these legal proceedings will be favourable, and any adverse decision in any of these cases may impact our business and financial condition. The disputed amount involved in certain matters may be large, and an adverse order against us on such matters may impact our financial resources. Litigations against our Company could also consume our financial resources in their defense or prosecution. Further, should any new developments arise, such as changes in Indian law or rulings against us by the regulators, appellate courts or tribunals, we may need to make provisions in our financial statements, which could increase our provisions, expenses and current liabilities.

11. We operate in a highly regulated industry and changes in the laws, rules and regulations applicable to us may adversely affect our business, financial condition, results of operations and cash flows.

We operate in a highly regulated industry and we have to adhere to various laws, rules and regulations. Our Company has a certificate of registration from the RBI to operate as an NBFC and is regulated by the RBI. Accordingly, legal and regulatory risks are inherent and substantial in our business. As we operate under licenses or registrations obtained from the applicable regulators, we are subject to actions that may be taken by such regulators in the event of any non-compliance with any applicable policies, guidelines, circulars, notifications and regulations issued by the relevant regulators. For a description of the material laws, rules and regulations applicable to us, see "Regulations and Policies" on page 319.

In addition, any changes in the laws, rules and regulations applicable to us may adversely affect our business, financial condition and results of operations.

For example, we are subject to the RBI's guidelines on financial regulation of NBFCs, including capital adequacy, exposure provisioning and other master directions. The RBI also regulates the credit flow by banks to NBFCs and provides guidelines to commercial banks with respect to their investment and credit exposure norms for lending to NBFCs. The RBI, from time to time, amends the regulatory framework governing NBFCs to address concerns arising from certain divergent regulatory requirements for banks and NBFCs. The RBI on October 22, 2021 put in place a revised regulatory framework for NBFCs effective from October 1, 2022 read with the detailed guidelines put in place by the RBI in its circular dated April 19, 2022. The laws and regulations governing the banking and financial services industry in India have become increasingly complex and cover a wide variety of issues, such as interest rates, liquidity, investments, ethical issues, money laundering and privacy. These laws and regulations can be amended, supplemented or changed at any time such that we may be required to restructure our activities and incur additional expenses to comply with such laws and regulations, which could adversely affect our business and our financial performance.

12. Our significant indebtedness and the conditions and restrictions imposed by our financing arrangements could restrict our ability to obtain additional financing, raise capital, conduct our business and operations in the manner we desire.

As of December 31, 2022, outstanding borrowings of our Company (as per IND AS) were ₹ 89,305.45 crores, and we will continue to incur additional indebtedness in the future. Our significant indebtedness could have several important consequences, including but not limited to the following:

- a portion of our cash flow may be used towards servicing of our existing debt, which will reduce the availability of our cash flow to fund working capital, capital expenditures and other general corporate requirements;
- our ability to obtain additional financing in the future at reasonable terms may be restricted;
- fluctuations in market interest rates may affect the cost of our borrowings, as our indebtedness are at variable interest rates:

- there could be a material adverse effect on our business, prospects, results of operations, financial condition and cash flows if we are unable to service our indebtedness or otherwise comply with financial and other covenants specified in the financing agreements; and
- we may be more vulnerable to economic downturns, may be limited in our ability to withstand competitive
 pressures and may have reduced flexibility in responding to changing business, regulatory and economic
 conditions.

Some of the financing arrangements entered into by us include conditions that require our Company to obtain lender consents prior to carrying out certain activities and entering into certain transactions. Failure to meet these conditions or obtain these consents could have significant consequences on our business and operations. These covenants vary depending on the requirements of the financial institution extending such loan and the conditions negotiated under each financing agreement. Some of these covenants include, altering our capital structure; changing our current ownership/ control, formulating a scheme of amalgamation, disposal or acquisition of key subsidiary, compromise or reconstruction, material change in management, making any investments whether by way of deposits, loans or investments in share capital of a company, implementing a scheme of expansion, undertaking guarantee obligations, declaration or payment of dividend, substantial expansion of any project and amending constitutional documents. Further, under certain financing agreements, we are required to maintain specific credit ratings and if we fail to do so, it would result in an event of default. We are also required to maintain certain financial ratios and ensure compliance with regulatory requirements such as maintenance of capital adequacy ratios, qualifying asset norms and ensure positive net worth. Such covenants may restrict or delay certain actions or initiatives that we may propose to take from time to time.

Our lenders may recall all or part of such unsecured amounts borrowed by us on short or no notice. Such recalls on borrowed amounts may be contingent on the occurrence of an event beyond our control and there can be no assurance that we will be able to persuade our lenders to give us extensions or to refrain from exercising such recalls which may adversely affect our operations and cash flows. Further, certain of our lenders also have the ability to cancel amounts from sanctioned limits of our Company, which have not been drawn down by us.

A failure to observe the covenants under our financing arrangements or to obtain necessary waivers may lead to the termination of our credit facilities, acceleration of amounts due under such facilities and the enforcement of any security provided. Pursuant to clauses in certain financing agreements, any defaults under such facilities may also trigger cross default or cross acceleration provisions under our other financing agreements. If the obligations under any of our financing documents are accelerated or any security created under such agreements enforced, we may have to dedicate a substantial portion of our cash flow from operations to make payments under such financing documents, thereby reducing the availability of cash for our working capital requirements and other general corporate purposes. Additionally, during any period in which we are in default, we may be unable to raise, or may face difficulties raising, further financing.

In addition, we cannot assure you that our business will generate sufficient cash to enable us to service our debt or to fund our other liquidity needs. We may also need to refinance all or a portion of our debt on or before maturity. We cannot assure you that we will be able to refinance any of our debt on commercially reasonable terms or at all.

13. We rely significantly on our information technology systems for our business and operations and any failure, inadequacy or security breach in such systems could adversely affect our business, results of operations and reputation.

Our business is dependent upon complex and interdependent information technology systems. We use our technology platforms to assist with functions such as lead generation and management, underwriting and risk management, collections and to perform data analytics. We have developed and use proprietary tools, cloud services and mobility applications. We have an integrated customer relationship management and loan management system. Our operations depend on our ability to process a high volume of transactions across our network of branches, which are connected through computer systems and servers to our corporate office. As part of our growth strategy, we intend to further develop and invest in our information technology systems and create an end-to-end digital process. The technology-driven underwriting, risk management and collection processes on which our Company relies, may not be able to effectively identify, monitor or mitigate the risks in our lending operations.

The size and complexity of our computer systems may make them potentially vulnerable to breakdown, system integration problems, malicious intrusion and computer viruses. Our financial, accounting, analytics or other data processing systems may fail to operate adequately, or at all, as a result of events that are beyond our control, including a disruption of electrical or communications services in markets in which we primarily operate. Our ability to operate and remain competitive will depend in part on our ability to maintain and upgrade our information technology systems on a timely and cost-effective basis. Although we have not experienced any significant disruptions to our information technology systems in the past, we cannot assure you that we will not encounter disruptions in the future. In addition, our systems are potentially vulnerable to data security breaches, whether by employees, who may have a lack of experience with our newer information technology systems, or others, that may expose sensitive data to unauthorized persons. Data security breaches could lead to the loss of trade secrets or other intellectual property, or could lead to

the public exposure of personal information (including sensitive financial and personal information) of our customers and employees. Further, we may not detect or prevent all attempts to compromise our systems, including distributed denial-of-service attacks, viruses, malicious software, break-ins, ransomware attacks, phishing attacks, social engineering, fraudulent emails and related payments scams, security breaches or other attacks and similar disruptions that may jeopardize the security of information stored in and transmitted by our systems or that we otherwise maintain. Breaches of our cybersecurity measures could result in unauthorized access to our systems, misappropriation of information or data, unforeseen disclosure or transfer of data, deletion or modification of consumer information, or a denial of service or other interruption to our business operations. We may not have the resources or technical sophistication to anticipate or prevent rapidly evolving types of cyberattacks. Any such security breaches or compromises of technology systems could result in institution of legal proceedings against us and potential imposition of penalties, which may have an adverse effect on our business and reputation. We face the threat of fraud and cyberattacks, such as hacking, phishing, trojans and other threats, attempting to exploit our network to disrupt services to customers and/or theft of sensitive internal company data or customer information. This may cause damage to our reputation and adversely impact our business and financial results.

14. We may not be able to recover, on a timely basis or at all, the full value of collateral or amounts which are sufficient to cover the outstanding amounts due under defaulted loans.

As security for the financing facilities provided by us to our customers, the vehicles or construction equipment purchased by our customers are hypothecated in our favour and property is mortgaged for LAP. For each financing arrangement, we sanction an amount of credit that is less than the value of the vehicle or property which we take as collateral. We regulate this amount through our restrictions on the loan to value ratio of each financing. Loans are generally provided up to certain specified percentages of the value of new commercial vehicles and used vehicles, as ascertained by our appraiser.

The value of the vehicle, or construction equipment, however, is subject to depreciation, deterioration, and/ or reduction in value on account of other extraneous reasons, over the course of time. Similarly, for LAP, the value of the collateral may not be adequate to cover amounts under default. Consequently, the realizable value of the collateral for the credit facility provided by us, when liquidated, may be lower than the outstanding loan from such customers. Any default in repayment of the outstanding credit obligations by our customers may expose us to losses. Furthermore, in the case of a default, we typically repossess the collateral. The hypothecated vehicles and construction equipment, being movable property, may be difficult to locate or seize in the event of any default by our customers.

There can also be no assurance that we will be able to sell such vehicles, construction equipment or properties provided as collateral at prices sufficient to cover the amounts under default. In addition, there may be delays associated with such processes. Further, if any of our borrowers take recourse of arbitration or litigation against our repayment claims, it may cause a further delay in our recovery process leading to depreciation of the secured asset. A failure or delay in recovering the expected value from sale of collateral security could expose us to a potential loss. Any such losses could adversely affect our financial condition, results of operations and/ or cash flows. Furthermore, enforcing our legal rights by litigating against defaulting customers is generally a slow and potentially expensive process in India. Accordingly, it may be difficult for us to recover amounts owed by defaulting customers in a timely manner or at all. Further, if we are unable to sell any repossessed vehicles provided as security for such loans, at commercially favourable prices, in a timely manner or at all, we may not recover the costs of maintaining such repossessed vehicles and our operations, cash flows and profitability could be adversely affected.

15. We have in this Draft Shelf Prospectus included certain non-GAAP financial measures and certain other selected statistical information related to our operations and financial performance. These non-GAAP measures and statistical information may vary from any standard methodology that is applicable across the financial services industry, and therefore may not be comparable with financial or statistical information of similar nomenclature computed and presented by other financial services companies.

Certain non-GAAP financial measures such as, Expense Ratio, Loan Losses and Net Income Margin calculated on basis of our Average Closing Assets (Balance Sheet) (together the "Non GAAP Measures") and certain other statistical information relating to our operations and financial performance have been included in this section and elsewhere in this Draft Shelf Prospectus. These non GAAP measures a supplemental measure of our performance and liquidity that is not required by, or presented in accordance with, Ind AS, Indian GAAP, IFRS or US GAAP. Further, these Non-GAAP Measures are not a measurement of our financial performance or liquidity under Ind AS, Indian GAAP, IFRS or US GAAP and should not be considered in isolation or construed as an alternative to cash flows, profit/ (loss) for the years/ period or any other measure of financial performance or as an indicator of our operating performance, liquidity, profitability or cash flows generated by operating, investing or financing activities derived in accordance with Ind AS, Indian GAAP, IFRS or US GAAP. We compute and disclose such non-GAAP financial measures and such other statistical information relating to our operations and financial performance as we consider such information to be useful measures of our business and financial performance, and because such measures are frequently used by securities analysts, investors and others to evaluate the operational performance of financial services businesses, many of which provide such non-GAAP financial measures and other statistical and operational information when reporting their financial results. We have in this Draft Shelf Prospectus included financial information which may be different from that followed by other financial services companies. However, note that these non-GAAP financial measures and other statistical information relating to our operations and financial performance are non-standardised terms and may not be computed on the basis of any standard methodology that is applicable across the industry and therefore may not be comparable to financial measures and statistical information of similar nomenclature that may be computed and presented by other financial services companies. Hence, a direct comparison of these Non-GAAP Measures between companies may not be possible. Other companies may calculate these Non-GAAP Measures differently from us, limiting its usefulness as a comparative measure.

16. We face asset-liability mismatches which could affect our liquidity and consequently may adversely affect our operations, profitability and/or cash flows.

While we believe that our cash flow from operations, available cash and borrowings will be adequate to meet our future liquidity needs, we cannot assure you that our businesses will generate sufficient cash flow from operations such that our anticipated revenue growth will be realized or that future borrowings will be available to us under credit facilities in amounts sufficient to enable us to repay our existing indebtedness, fund our expansion efforts or fund our other liquidity needs. If we are unable to service our existing debt, our ability to raise debt in the future will be adversely affected, which will have a significant adverse effect on our results of operations, cash flows and financial condition.

Further, asset liability mismatches create liquidity surplus or liquidity crunch situations and depending upon the interest rate movement, such situations may adversely affect our Net Income Margin. As is typical for NBFCs, a portion of our funding requirements is met through short-term funding sources such as working capital demand loans, cash credit and commercial papers. We also face interest rate risks as vehicle finance loans are typically provided at a fixed rate of interest whereas the term loans and working capital loans from banks taken by us are typically based on a floating rate of interest.

Consequently, our inability to obtain and/ or maintain additional credit facilities or renew our existing credit facilities, in a timely and cost-effective manner or at all, may lead to mismatches between our assets and liabilities, which in turn may adversely affect our operations and financial performance. Further, mismatches between our assets and liabilities are compounded in case of pre-payments of the financing facilities we grant to our customers. Such factors may have an adverse effect on our results of operations, cash flows and financial condition.

17. A significant portion of our overdue collections are in cash and consequently we face the risk of misappropriation or fraud by our full-time employees or other personnel engaged by us, which may adversely affect our business and profitability.

A significant portion of our collections from our customers is in cash. Large cash collections expose us to the risk of theft, fraud, misappropriation or unauthorized transactions by employees responsible for dealing with such cash collections. In the past, we have been subject to acts of fraud committed by our employees and customers. Misconduct by our employees could also include binding us to transactions that exceed authorised limits or present unacceptable risks or concealing unauthorized or unlawful activities from us. These risks are exacerbated by the high levels of responsibility we delegate to our employees, the geographically dispersed nature of our network and our hub and spoke business model, with the centralized hub situated out of our head office in Chennai. We primarily cater to customers in rural and semi-urban markets, which carry additional risks due to limitations on infrastructure and technology.

While we have implemented technology that tracks our cash collections, taken insurance policies, including fidelity coverage and coverage for cash in safes and in transit, and undertaken measures to detect and prevent unauthorized transactions, fraud or misappropriation, this may not be sufficient to prevent or deter such activities in all cases, which may adversely affect our operations and profitability. Further, we may be subject to regulatory or other proceedings in connection with any unauthorized transactions, fraud or misappropriation by our representatives and employees, which could adversely affect our goodwill.

Our business is also susceptible to fraud by dealers, distributors and other agents through the forgery of documents, multiple financing of the same asset/ collateral and unauthorized collection of instalments on behalf of our Company. Given the high volume of transactions involving cash processed by us, certain instances of fraud and misconduct by our representatives or employees may go unnoticed for some time before they are discovered and others successfully rectified. Even when we discover instances of fraud and other misconduct and pursue legal recourse or file claims with our insurance carriers, there can be no assurance that we will recover any amounts lost through such fraud or other misconduct. Our dependence upon automated systems to record and process transactions may further increase the risk that technical system flaws or employee tampering or manipulation of such systems will result in losses that are difficult to detect or rectify. It is not always possible to deter fraud or misconduct by employees and customers and the precautions we take and the systems we have put in place to prevent and deter such activities may not be effective in all cases. Any instances of such fraud or misconduct could adversely affect our reputation, business, results of operations, financial condition and cash flows.

In addition, in the Vehicle Finance segment, customers we lend to are typically road transporters who travel long distances away from their home location. Our inability to trace such customers who default on their loans may result in additional loan losses. Similarly, in our Loan Against Property and Home Loans segment, where our customers default, our ability to take possession of property legally and dispose it off could take longer time.

18. Our secretarial and historical records may be subject to deficiencies and inaccuracies. Further, some of our historical records may not be traceable.

The MCA, Office of the Registrar of Companies, Tamil Nadu at Chennai has issued three notices to us, each dated March 15, 2019, pursuant to an inspection conducted under Section 209A of the Companies Act, 2013, to show cause for the following: (i) allegedly not following the 'useful life' prescribed under the Companies Act, 2013; (ii) classifying computers and data processing units of the Company as 'plant and machinery' in the financial statements for Fiscals 2015 to 2018; and (iii) allegedly not furnishing the financial position of the Subsidiaries and the erstwhile subsidiary, White Data Systems Private Limited, in the Board report attached to the financial statements of the Company. While we have responded to the MCA, we cannot assure you that the Ministry of Corporate Affairs will not take any action against us pursuant to these show cause notices. Further, while our financial statements are prepared in accordance with the applicable laws and accounting standards, we cannot assure you that the MCA will not issue similar show cause notices to us in the future for any alleged non-compliance, due to a difference in interpretation.

Our Company was incorporated in 1978, and we are not in possession of certain historical filings made by our Company with statutory authorities and there are certain inconsistencies in some of our historical records. For instance, (i) the list of allottees in respect of the allotments made by us on December 4, 1978, February 26, 1979, April 7, 1980 and December 26, 1990, are presently not traceable; (ii) for allotments made by us on October 27, 1982 and February 20, 1995 the allotment registers are incomplete, and the complete list of allottees is not available in our records; (iii) the shareholder approvals for preferential allotments made by our Company between November 2, 1978 and January 19, 1980 are not traceable; and (iv) there have been instances of inconsistencies between the return of allotment and the resolutions in respect of certain allotments. We have relied on documents including form filings made by our Company, resolutions passed by our Company, annual returns of our Company, annual reports, etc., in relation to the build-up of the equity share capital of our Company as disclosed in "Capital Structure" on page 48. We cannot assure you that our Company will not be subject to any action, including monetary penalties by statutory authorities, on account of any non-availability of, or inconsistency in, the secretarial records and filings of our Company.

19. We require certain statutory and regulatory approvals and licenses for conducting our business and an inability to obtain or maintain such approvals and licenses in a timely manner, or at all, may adversely affect our operations.

We require various approvals, licenses, registrations and permissions for operating our business. We are also required to comply with the prescribed requirements including exposure limits, classification of NPAs, KYC requirements and other internal control mechanisms. In the future, we will be required to maintain such permits and approvals and obtain new permits and approvals for any proposed expansion strategy or diversification into additional business lines or new financial products. There can be no assurance that the relevant authorities will issue any of such permits or approvals in a timely manner, or at all, and/ or on favorable terms and conditions. Our failure to comply with the terms and conditions to which such permits or approvals are subject, and/ or to maintain or obtain the required permits or approvals may result in an interruption of our business operations and may have a material adverse effect on our business operations and future financial performance.

In the event that we are unable to comply with the requirements within the specified time limit, or at all, we may be subject to regulatory actions by the RBI including the levy of fines or penalties and/ or the cancellation of our license to operate as an NBFC. However we cannot assure you that we may not breach the exposure norms in the future. Any levy of fines or penalties or the cancellation of our Company's license to operate as an NBFC by the RBI or the Government of India, due to the breach of exposure or other applicable norms, may adversely affect our business, prospects, results of operations, financial condition and cash flows.

In addition, we require various registrations to operate our branches in the ordinary course of our business. These registrations typically include those required to be obtained or maintained under legislations governing shops and establishments, professional tax and trade licenses of the particular state in which they operate. Certain approvals may have lapsed in the normal course of business and our Company has either made an application to the appropriate authorities for renewal of such registrations or is in the process of making such applications. If we fail to obtain or retain any of these approvals or licenses, or renewals thereof, in a timely manner, or at all, our business may be adversely affected. If we fail to comply, or a regulator claims we have not complied, with any of these conditions, our certificates of registration may be suspended or cancelled and we shall not be able to carry on such activities. For further information, see "Regulations and Policies" on page 319. Further, any instructions by RBI or other regulatory authority in India directing the Company to stop the use of its premises/ branches or officials for the operations of its Group entities could materially and adversely affect our business and impact our future financial performance

20. We have expanded into new lines of business and if we are unable to successfully run the new businesses profitably, our results of operations, cash flows and financial condition may be affected. We cannot assure you that we will be effective in implementing our strategies for such new lines of business.

As part of our growth strategy, we aim to expand our product portfolio by launching adjacent lending products to capture a larger portion of the wallet share of our customers. We have limited experience in some of the recently launched products and business verticals. There can be no assurance that we will be able to continue to successfully implement our strategy.

We have since forayed into new lines of business, including SME Loans, Consumer and Small Enterprise Loans and Secured Business and Personal Loan and have made significant investments in technology to enable us to undertake them. We cannot assure you that we will be effective in implementing our strategies for such new lines of business. They may not yield the intended results and which in turn may have an adverse effect on our business, prospects and results of operations. While supporting large scale transformation programs in the existing lines of business, the technology team has also launched of new lines of business, both secured and unsecured, in a digital mode, spanning to loan originations, management and loan collections. We cannot assure you that we will be able to successfully implement our strategy to focus on our transaction financing business. If we are unable to successfully manage, operate or grow our transaction financing business, our business, results of operations and cash flows will be adversely affected.

Further, in the past, we have invested into our subsidiary, Payswiff Technologies Private Limited. For further details, see "History and Certain Corporate Matters - Our Subsidiaries" on page 174. While the investment into Payswiff Technologies Private Limited was undertaken following a detailed review and due diligence process, we cannot assure you on the manner in which it was conducting its business and operations prior to the date of investment by our Company, or that there are no past instances of non-compliances involving Payswiff Technologies Private Limited. Further, if Payswiff Technologies Private Limited is not successful in such business, we may lose some or all of the investments that we have made in it and our reputation, results of operations, financial condition and cash flows may be adversely affected.

21. An inability to effectively manage our growth, sustain our rate of growth, or maintain operational efficiencies, may adversely affect our business and we may not be able to increase our revenues or maintain our profitability.

We have experienced significant growth in recent times and our current growth strategy includes increasing the number of loans we extend, diversifying our product portfolio, aligning it based on the changing business environment and requirements of our customers and expanding our customer base. Our Profit for the period/ year has increased from ₹ 1.514.91 crores in Fiscal 2021 to ₹2.146.71 crores in Fiscal 2022 and our profit after tax for the period was ₹1.813.36 crores in the nine months ended December 31, 2022. However, we cannot assure you that our growth strategy will continue to be successful or that we will be able to continue to expand further or diversify our product portfolio. If we increase the number of loans we extend too quickly or fail to properly assess credit risks associated with new borrowers, a higher percentage of our loans may become non-performing, which may adversely affect the quality of our assets and our results of operations, cash flows and financial condition. We also face a number of operational risks in executing our growth strategy. As part of our growth strategy, we have experienced rapid growth in our Vehicle Finance segment, our office network has expanded significantly and we are expanding to additional smaller towns and cities within India. Our branches have increased from 1,091 as of March 31, 2020 to 1,145 as of March 31, 2022 and we had 1,166 branches as of December 31, 2022. Our rapid growth exposes us to a wide range of risks, including business and management risks, such as the possibility that a number of our impaired loans may increase faster than anticipated or that we fail to understand the new markets we enter into, as well as operational risks and fraud, regulatory and legal risks. It will also place sufficient demands on our management, financial and other resources and will require us to continuously develop and improve our operational, financial and internal controls.

Moreover, our ability to sustain our rate of growth depends significantly upon our ability to manage key issues such as selecting and retaining key managerial personnel, maintaining effective risk management policies, continuing to offer products which are relevant and cost effective for our target customers, training managerial personnel to address emerging challenges, developing and maintaining technical infrastructure and systems and ensuring a high standard of customer service. We will need to recruit new employees, who will have to be trained and integrated into our operations. We will also have to train existing employees to adhere properly to evolving internal controls and risk management procedures. Failure to train our employees for the above operational controls may result in loss of business, erosion of the quality of customer service, diversion of management resources, an increase in our exposure to high-risk credit, significant costs and an increase in employee attrition rates, any of which could adversely affect our business.

While we try to balance our loans/ disbursals depending on the business environment and respective risk parameters, this approach may not always be successful in the event markets do not perform as anticipated.

Our business has grown consistently in the past. Any inability to maintain our growth may have a material adverse effect on our business, results of operations and financial condition.

22. Any downgrade of our credit ratings would increase borrowing costs and constrain our access to capital and lending markets and, as a result, would negatively affect our Net Income Margin and our business.

The cost and availability of capital is dependent on our short-term and long-term credit ratings. Ratings reflect a rating agency's opinion of our financial strength, operating performance, strategic position, and ability to meet our obligations. Our current ratings indicate high degree of safety as regards timely servicing of financial obligations and carrying low credit risk. For further information on our Company's credit ratings, see "Our Business – Credit Ratings" on page 150.

Any downgrade of our credit ratings would increase borrowing costs and constrain our access to capital and debt markets and, as a result, negatively affect our Net Income Margin and our business. In addition, downgrades of our credit ratings could increase the possibility of additional terms and conditions being added to any additional financing or refinancing arrangements in the future. The ratings provided by the rating agencies may be suspended, withdrawn or revised at any time by the assigning rating agency and should be evaluated independently of any other rating. These ratings are not a recommendation to buy, sell or hold securities and investors should take their own decisions.

23. We are subject to the risk of failure of, or a material weakness in, our internal control systems, which could have a material adverse effect on our reputation, business, financial condition, results of operations and cash flows.

We have established internal control systems and processes for our internal audit team to scrutinise, and periodically test and update, all facets of our operations, as necessary. However, we are exposed to risks arising from the inadequacy or failure of internal systems or processes, and any actions we may take to mitigate these risks may not be sufficient to ensure an effective internal control environment. Given our high volume of transactions, errors may be repeated or compounded before they are discovered and rectified. Although we believe that we have taken appropriate measures to develop our internal control systems and policies to address those issues, we cannot assure you that our systems and policies will be sufficient or will fully correct such weaknesses, or that similar deficiencies will not arise in the future.

Further, our management information systems and internal control procedures may not be able to identify non-compliance or suspicious transactions in a timely manner, or at all. Where internal control weaknesses are identified, our actions may not be sufficient to fully correct such weaknesses. As a result, we may incur expenses or suffer monetary losses, which may not be covered by our insurance policies and may result in a material adverse effect on our reputation, business, financial condition, results of operations and cash flows.

24. Negative cash flows in the future could adversely affect our cash flow requirements, our ability to operate our business and implement our growth plans, thereby affecting our financial performance.

We have in the past, and may in the future, experience negative operating cash flows. The following table sets forth certain information relating to our cash flows on a standalone basis for the periods indicated under Ind AS:

(in ₹ crores)

Particulars	Fiscal			
	2020	2021	2022	
Net cash generated from/ (used in) operating activities	(2,095)	(8,857)	(5,608)	

Negative cash flows over extended periods, or significant negative cash flows in the short term, could materially impact our ability to operate our business and implement our growth plans. As a result, our cash flows, business, prospects, results of operations and financial condition may be materially and adversely affected.

25. We have securitized/ assigned a significant portion of the receivables from our loan portfolio to banks and other institutions. Any deterioration in the performance of any pool of receivables assigned to banks and other institutions or any change in RBI or government policies may adversely affect our results of operations, financial condition and cash flows.

We have securitized and assigned through bilateral transactions a significant portion of the receivables from our loan portfolio to banks and other institutions. These securitization and assignment transactions are conducted on the basis of internal estimates of our funding requirements, and may vary from time to time. Under Ind AS 109, assets transferred under securitisation do not meet de-recognition criteria and the same will therefore be retained in the books and amount received from the securitisation trust will be treated as borrowing. The assignment transactions entered into by the Company satisfy de-recognition criteria under Ind AS, consequently, upfront gain is recognised on bilateral assignments. Any change in RBI or other government regulations in relation to bilateral direct assignments and securitizations by NBFCs could have an adverse impact on our assignment and securitization plans in the future. As of March 31, 2020, 2021 and 2022 and as of December 31, 2022, we had De-recognized Loans amounting to ₹5,125.85 crores, ₹4,160.44 crores, ₹2,764.99 crores and ₹1,965.79 crores, respectively, representing 8.47 %, 5.94 %, 3.60 % and 2.06 %, respectively, of our Business AUM (net of provisions).

Securitization and assignment transactions help us in maintaining our capital adequacy, are considered as a true sale as per RBI guidelines relating to securitisation and direct bilateral assignment and also provide us with relief on capital. It also helps in generation of income by way of collection fees and agreed spread. The counterparties to securitization transactions require us to provide credit enhancement through fixed deposits or bank guarantees. Credit enhancements enable us to improve our credit worthiness. We have outstanding credit enhancement and outstanding bank guarantees as of December 31, 2022. In the event a counterparty does not realize the receivables due under such loan assets, it could claim recourse through such credit enhancement for an amount up to the first loss risk, which could adversely affect our results of operations, cash flows and financial condition. Furthermore, any recourse to such credit enhancement or invocation of bank guarantees may also result in our inability to securitize further pools of assets.

26. We rely on third party external vendors and Chola Business Services Limited to whom we have outsourced certain of our operations. If these third parties fail to perform their obligations, it could adversely affect our business and cause us financial loss, which may not be recoverable from such third-party in full or at all.

For certain of our business functions such as customer acquisition, property and vehicle valuations, title verification, field investigation, tele-calling, IT systems management and vehicle repossession, we depend on third-party external vendors to provide these services to us. If these third-parties fail to perform their services adequately or lapse on their part to meet quality standards that we require, it may result in potential operational and credit losses which can impact our profitability. While we believe we have a vendor on-boarding and monitoring process that enables us to identify and change non-performing vendors, there can be no assurance that such controls implemented by us will prevent any potential future losses. Further, any failure on our part to comply with the terms contained in agreements with such vendors may expose us to the risk of premature termination of the arrangement and claims, disputes and litigations with such third-parties.

These personnel perform various activities such as sourcing of customers, distribution and marketing of our financing products, collections including collection of overdue amounts and repossession of assets, and other back office and administrative support.

In the event that Chola Business Services Limited fails to deliver trained personnel for our business operations, source customers and assess them adequately or effectively perform its services pursuant to the services agreement, or if this agreement is not renewed, and we are unable to find an alternative service provider at similar terms or at all, it may adversely affect our business operations and financial performance.

27. Our ability to establish and maintain current accounts with scheduled commercial banks and payment banks may be restricted on account of guidelines issued by the RBI. Any restrictions on our ability to maintain these accounts, or establish new current accounts, could adversely impact our growth, business and financial condition.

On August 06, 2020, the RBI issued a circular titled 'Opening of Current Accounts by Banks-Need for discipline' to scheduled commercial banks and payments banks. Instructions in the Circular include that "(i) No bank shall open current accounts for customers who have availed credit facilities in the form of cash credit (CC)/ overdraft (OD) from the banking system and all transactions shall be routed through the CC/OD account. (ii) Where a bank's exposure to a borrower is less than 10 per cent of the exposure of the banking system to that borrower, while credits are freely permitted, debits to the CC/OD account can only be for credit to the CC/OD account of that borrower with a bank that has 10 per cent or more of the exposure of the banking system to that borrower. (iii) Where a bank has a share of 10 per cent or more in the total exposure of the banking system to the borrower, it can provide CC/OD facility as hitherto. (iv) Banks should not route drawal from term loans through current accounts. Since term loans are meant for specific purposes, the funds should be remitted directly to the supplier of goods and services. (v) Expenses incurred by the borrower for day to day operations should be routed through CC/OD account, if the borrower has a CC/OD account, else through a current account. (vi) As regards existing current and CC/OD accounts, banks shall ensure compliance with the above instructions within a period of three months from the date of this circular." On October 29, 2021, RBI, relaxed the restriction on opening of current account in respect of borrowers where exposure of the banking system is ₹ 5 crore or more wherein such borrower can maintain current accounts with any one of the banks with which it has CC/OD facility, provided that the bank has at least 10 per cent of the exposure of the banking system to that borrower. These circulars will restrict the ability of NBFCs to establish new current accounts and maintain current accounts with multiple scheduled commercial banks and payments banks, and could disrupt our ongoing business and conduct of operations of the Company.

28. We depend on the accuracy and completeness of information about customers and counterparties and any misrepresentation, errors in or incompleteness of such information could cause our business to suffer. In addition, we are exposed to counterfeit collateral documents which we might record as security.

In deciding whether to extend credit or enter into other transactions with customers, we rely on information furnished to us by or on behalf of customers. We may also rely on certain representations from our customers as to the accuracy and completeness of that information. For ascertaining the creditworthiness and encumbrances on collateral we may depend on the respective registrars and sub-registrars of assurances, credit information companies or credit bureaus, and on independent valuers in relation to the value of the collateral, and our reliance on any misleading information given may affect our judgement of credit worthiness of potential borrowers, and the value of and title to the collateral, which may affect our business, prospects, results of operations and financial condition. In the past 12 months, we have had instances where we have identified fake collateral/ title documents from customers on delinquent accounts. These accounts will take longer legal proceedings to resolve. There is no assurance that there will not be any further such instances given the manual nature of property documentation and verification in India.

Moreover, the availability of accurate and comprehensive credit information on retail customers and small businesses in India is more limited than for larger corporate customers, which reduces our ability to accurately assess the credit risk associated with such lending. A nationwide credit bureau, viz., the Credit Information Bureau (India) Limited ("CIBIL") is operational in India and RBI has approved the creation of other credit information bureaus. However, CIBIL does not presently report information from retailers, utility companies and trade creditors, and no other

nationwide bureaus of this nature presently exist. While the law provides us with better access to credit information, there may be relatively less financial and credit information available on small and medium enterprises and in relation to the possibility of double-financing obtained by any such clients, than may have been available in a more developed economy, and the availability of such financial and credit information in India may be considered to suffer from an absence of competitive pressure at present.

Difficulties in assessing credit risks associated with our day-to-day lending operations may lead to an increase in the level of our non-performing and restructured assets, which could materially and adversely affect our business, prospects, results of operations, financial condition and cash flows.

29. Our risk management measures may not be fully effective in mitigating our risks in all market environments or against all types of risks, which may adversely affect our business and financial performance.

We are exposed to a variety of risks, including liquidity risk, interest rate risk, credit risk, operational risk and legal risk. The effectiveness of our risk management is limited by the quality and timely availability of data. Our risk management techniques may not be fully effective in mitigating our risks in all market environments or against all types of risk, including risks that are unidentified or unanticipated. Some methods of managing risks are based upon observed historical market behaviour. As a result, these methods may not predict future risk exposures, which could be greater than the historical measures indicated and which may adversely affect our business and results of operation.

Other risk management methods depend upon an evaluation of information regarding markets, customers or other matters. This information may not in all cases be accurate, complete, current, or properly evaluated. Management of operational, legal or regulatory risk requires, among other things, policies and procedures to properly record and verify a number of transactions and events. Although we have established policies and procedures, they may not be fully effective. Our future success will depend, in part, on our ability to respond to new technological advances and evolving NBFC, vehicle finance, loan against property and housing finance and mortgage loan sector standards and practices on a cost-effective and timely basis. The development and implementation of such technology entails significant technical and business risks. There can be no assurance that we will successfully implement new technologies or adapt our transaction-processing systems to customer requirements or evolving market standards.

30. The Indian housing finance industry is highly competitive and our inability to compete effectively could adversely affect our business and results of operations.

The housing finance industry in India is highly competitive and we compete with banks, HFCs, small finance banks and NBFCs in each of the geographies in which we operate. Consistent with developments over the years, we may also see the entrance of new competitors in the housing finance industry. Our competitors may have more resources, a wider branch and distribution network, access to cheaper capital, superior technology and may have a better understanding of and relationships with customers in these markets. This may make it easier for competitors to expand and to achieve economies of scale to a greater extent. In addition, our competitors may be able to rely on the reach of the retail presence of their affiliated group companies or banks. Competition in this market segment has also increased as a result of interest rate deregulation and other liberalization measures affecting the housing finance industry in India and we expect competition to intensify in the future.

Our ability to compete effectively will depend, in part, on our ability to maintain or increase our margins. Our margins are affected in part by our ability to continue to secure low-cost capital, and charge optimum interest rates at which we lend to our customers. Consequently, our ability to maintain or increase our margins will be dependent on our ability to pass on increases in the interest rates on our interest-bearing liabilities to our customers. Moreover, any increases in the interest rates on the loans we extend may also result in a decrease in business. We cannot assure you that we will be able to react effectively to these or other market developments or compete effectively with new and existing players in the increasingly competitive housing finance industry. If we are unable to compete effectively, our business and results of operations may be adversely affected.

31. Our insurance coverage may not adequately protect us against losses.

We maintain insurance coverage that we believe is adequate for our operations. Our insurance policies, however, may not provide adequate coverage in certain circumstances and are subject to certain deductibles, exclusions and limits on coverage. We cannot assure you that the terms of our insurance policies will be adequate to cover any damage or loss suffered by us or that such coverage will continue to be available on reasonable terms or will be available in sufficient amounts to cover one or more large claims, or that the insurer will not disclaim coverage as to any future claim

A successful assertion of one or more large claims against us that exceeds our available insurance coverage or changes in our insurance policies, including premium increases or the imposition of a larger deductible or coinsurance requirement, could adversely affect our business, financial condition, results of operations and cash flows.

32. Priority sector lending requirements adhered to by scheduled commercial banks may increase our cost of funding and adversely affect our business, results of operations, financial condition and cash flows.

Pursuant to the RBI master circular dated July 1, 2015, as amended, and master directions dated July 7, 2016 on priority sector lending-targets and classification, scheduled commercial banks operating in India are required to maintain 40% of their adjusted net bank credit or the credit equivalent amount of their off balance sheet exposure, whichever is higher, as priority sector advances. Foreign banks with 20 or more branches in India were required to achieve such 40% priority sector lending within a maximum period of five years commencing from April 1, 2013 and ending on March 31, 2018, while foreign banks with less than 20 branches are required to achieve such 40% priority sector lending in a phased manner i.e. 32% by Fiscal 2016, 34% by the Fiscal 2017, 36% by Fiscal 2018, 38% by Fiscal 2019 and 40% by Fiscal 2020. Further, as per RBI circular dated August 13, 2019, lending by banks to NBFCs for the following sectors will be eligible for classification as priority sector lending: (i) agriculture – on-lending by NBFCs for 'term lending' component under agriculture is permissible up to ₹ 10 lakh per borrower, (ii) MSME – on-lending by NBFC is permissible up to ₹ 20 lakh per borrower, and (iii) housing - existing limits for on-lending by HFCs has been increased from ₹ 10 lakh per borrower to ₹ 20 lakh per borrower. Further, bank credit to NBFCs for on-lending will be permitted to up to a limit of 5% of the individual bank's total priority sector lending on an ongoing basis.

Commercial banks in the past have relied on specialized institutions, including NBFCs, to provide them with access to qualifying advances through lending programs and loan assignments, which may lead to more competition for us and may adversely affect our business and results of operations. Any such changes in priority sector guidelines by RBI may adversely affect our business and operations. While scheduled commercial banks may still choose to lend to NBFCs they may charge higher rates to do so because these loans no longer count towards their priority sector lending requirements. This may lead to an increase in the rates at which such loans have historically been offered to us, thus increasing our borrowing costs and adversely affecting our financial condition and results of operation. As a result of these developments, our access to funds and the cost of our capital may be adversely affected and to the extent we are unable to secure replacement funding at similar cost or at all, our results of operations and cash flows could be adversely affected.

33. We are subject to ongoing scrutiny by regulatory authorities. A failure to comply with regulatory observations following any such inspections may adversely affect our business and prospects.

The RBI periodically carries out onsite inspections on banks, financial institutions and NBFCs under the provisions of the RBI Act, pursuant to which an annual inspection of our books of accounts and other records relating to our financial position is conducted by the RBI on an ongoing basis. In the past, in its periodic inspections on our Company, the RBI has made observations on various matters including, among other things, the (i) internal controls and processes, (ii) risk management systems, (iii) policies, (iv) management, and (v) other operational matters of our Company. We have responded to these observations from time to time, and have taken steps, or are in the process of taking steps to address the identified issues. In the event that we fail to comply with the RBI observations as committed, or in case we seek waivers or extensions for complying with the observations, the RBI may take adverse action against us, including placing stringent restrictions on our operations or even revoking our registration/ licence.

34. A portion of our loans are unsecured. If borrowers under unsecured loans default and we are unable to recover such receivables in a timely manner or at all, our financial condition, results of operations and cash flows may be adversely affected.

As at December 31, 2022, we had unsecured loans of ₹ 5,253.58 crores which represented 5.5% of our total loans. Since these loans are unsecured, in the event of defaults by such customers, our ability to realise the amounts due to us would be restricted to initiating legal proceedings for recovery. There can be no guarantee as to the length of time it could take to conclude such legal proceedings or for the legal proceedings to result in a favourable decision for us. Any failure to recover the full amount of principal and interest on unsecured loans given to our customers could adversely affect our financial condition, results of operations and cash flows.

The Securitisation and Reconstruction of Financial Assets and Enforcement of Securities Act, 2002 has strengthened the ability of lenders to recover NPAs by granting lenders greater rights to enforce security and recover amounts owed from secured borrowers. Since the introduction of the Insolvency and Bankruptcy Code, 2016 ("**IBC**"), the IBC has become the main framework under which insolvency proceedings against corporate persons are undertaken. While the IBC does not make any distinction between secured creditors and unsecured creditors during the corporate insolvency resolution process, the liquidation waterfall in case the company has to undergo liquidation depends on whether the creditor is secured or unsecured. It is nonetheless possible for us to take a significant reduction in the amount owed to us both in case of insolvency resolution and liquidation, which could result in increased losses and decline in profits, and adversely affect our financial condition, results of operations and cash flows.

35. Cholamandalam Securities Limited ("CSEC"), our wholly-owned subsidiary, is a registered member of NSE and BSE and a depository participant in NSDL and CDSL. If CSEC is not successful in such business, we may lose some or all of the investments that we have made in it and our reputation, results of operations, financial condition and cash flows may be adversely affected.

CSEC, our wholly-owned subsidiary, is a registered member of NSE and BSE and a depository participant in NSDL and CDSL. The stock broking business of and depository participant services provided by CSEC are highly regulated, and is subject to a number of regulations including the SEBI (Stock Brokers) Regulations, 1992, SEBI (Intermediaries)

Regulations, 2008, SEBI Master Circular for Stock Brokers dated June 1, 2018, SEBI (Research Analysts) Regulations, 2014 and Securities and Exchange Board of India (Depositories and Participants) Regulations, 2018. We are subject to all the business risks and uncertainties associated with the stock broking business, which may adversely affect our business, prospects, results of operations, financial condition and cash flows. These risks include the following:

- General economic and political conditions in India and globally that affect the Indian securities markets.
 Downturns and adverse market conditions could adversely affect the volume of trading in securities offered, thereby reducing brokerage revenues;
- Market movements and volatility may affect the demand for third-party products, thereby reducing commission income;
- Increased competition in this business, leading to lower fee and commissions and lower income;
- Financing costs may increase due to the limited access to liquidity and the capital markets or volatility in interest rates;
- Stock broking operations are also subject to regulatory limits on brokerage fee rates and net worth requirements imposed by the exchanges, and CSL is subject to various laws relating to the prevention of insider trading, front running and other conflicts of interest. Although there are internal controls and measures in place, there can be no assurance that CSL or its agents, intermediaries or employees will always manage such conflicts of interest, including compliance with various applicable laws and regulations.
- The laws applicable to such business continue to evolve and may be amended, revised or replaced in the future by the Government or regulatory authorities, or due to judicial decisions. Such measures may affect trading volumes and increase trading costs, which may affect our business, financial condition and cash flows.

In the event that we are unable to comply with the requirements specified under such regulations, we may be subject to regulatory actions by the SEBI or the Stock Exchanges, including levy of fines or penalties. There have been instances in the past where monetary penalties have been levied on our Company which have either been paid or are in the process of being defended. If the stock broking business of CSEC is adversely affected, we may lose some or all of the investments that we make in CSEC and our reputation, financial condition and results of operations could be adversely affected.

36. Our inability to protect or use our intellectual property rights may adversely affect our business.

Our name and trademarks are significant to our business and operations. The use of our brand name or logo by third parties could adversely affect our reputation, which could in turn adversely affect our financial performance. We use the "Chola" trademark, which is the trademark for our primary business operations, and is owned by one of our Promoters, Cholamandalam Financial Holdings Limited. It is possible that third parties may copy or otherwise infringe on our rights, which may have an adverse effect on our business, results of operations, cash flows and financial condition. Cholamandalam Financial Holdings Limited may not be able to prevent infringement of such trademarks and a passing off action may not provide sufficient protection until such time the applicable registrations are granted. Further, our trademark applications may fail to result in trademarks being issued in a timely manner or at all. We may also be susceptible to claims from third parties asserting infringement and other related claims. Any of the foregoing could have an adverse effect on our business, results of operations and financial condition.

37. We face difficulties and incur additional expenses in operating in rural and semi-urban markets, where infrastructure may be limited.

We cater primarily to customers in rural and semi-urban markets, which may have limited infrastructure, particularly for transportation and electricity. At our branches in remote markets, we may face difficulties in conducting operations, such as accessing power facilities, transporting people and equipment, and implementing technology measures. We may also face increased costs in conducting our business and operations in these markets, such as higher data connectivity and network costs. We cannot make assurances that such costs will not increase in the future as we expand our network in rural and semi-urban markets, which could adversely affect our profitability. Moreover, some of our customers reside in rural and semi-urban areas and their results of operations are affected by risks specific to their businesses. For example, the agriculture industry in India is substantially dependent on monsoons. Extreme weather conditions such as drought, insufficient rainfall or floods may potentially affect the quality and quantity of farming production in a given year, thereby adversely affecting the ability of our farmer customers to repay their loans.

38. We may experience difficulties in expanding our business into new regions and markets in India.

As we continue to grow, we will evaluate opportunities to expand our business into new markets in India. Factors such as competition, customer requirements, regulatory regimes, business practices and customs in these new markets may differ from those in our existing markets, and our experience in such existing markets may not be applicable to these new markets. In addition, as we enter new markets and geographical regions, we are likely to compete with not only

other banks and financial institutions but also the local unorganised or semi-organised private financiers, who are more familiar with local regulations, business practices and customs, and have stronger relationships with target customers.

As we expand our geographic footprint, our business may be exposed to additional challenges, including obtaining necessary governmental approvals, identifying and collaborating with local business partners with whom we may have no existing relationship; successfully marketing new products; attracting customers in a market in which we do not have significant experience or visibility; being subject to additional local taxes; attracting and retaining new employees; expanding our technological infrastructure; maintaining standardised systems and procedures; and adapting our marketing strategy and operations to new markets in India in which different languages are spoken. To address these challenges, we may have to make significant investments that may not yield desired results or incur costs that we may not be able to recover. Our inability to expand our current operations may adversely affect our business, financial conditions, results of operations and cash flows.

39. Our inability to maintain relationships with our sourcing intermediaries could have an adverse effect on our business, prospects, results of operations and financial condition.

In addition to our sales team, we have entered into commercial arrangements with sourcing intermediaries, which include commission based direct selling agents ("DSAs"), If we are unable to provide services required by these sourcing intermediaries on a timely basis or offer products that meet the needs of customers referred by them, the number of such arrangements and amount of loans originated by them, could decrease and adversely affect our business, prospects, financial condition, results of operations and cash flows. These are non-exclusive arrangements and our loan origination is dependent to an extent on continuing such relationships on commercially reasonable terms. There can be no assurance that we will be successful in maintaining our relationships with these sourcing intermediaries. These sourcing intermediaries could originate loans for our competitors thereby adversely affecting our business prospects. In addition, sourcing intermediaries may not be able to effectively market our loan products, and any misbehaviour or misrepresentation by these sourcing intermediaries to the customers may impair or harm our reputation, DSAs serve as an important sourcing channel for us and for the industry in general, and have a captive pool of customers with whom they maintain a long term relationships. DSAs are provided with variable incentives basis the disbursement to the end customer. The incentives are competitive and are designed to retention of relationship on a long term basis. If our relationships with these sourcing intermediaries and DSAs are discontinued or such arrangements are affected or modified, our ability to originate loans may be affected which may in turn adversely affect our business, prospects, financial condition and results of operations.

40. Changes in environmental, tax or other laws may lead to a decline in the sale of vehicles or value of vehicles as a collateral, which could adversely affect our business, results of operations and prospects.

We are engaged in vehicle financing, and as of December 31, 2022, Loans to the Vehicle Finance segment represented 64.19 % of our Company's total Loans as of such date. Any regulation passed by either the central Government or any of the state Governments, or any orders of judiciary to ban the sale of a particular segment of vehicles or impose additional taxes on any particular segment of vehicles, could lead to a decline in the sales of such vehicles and also in the value of such vehicles held as collateral. Further, our vehicle finance business is cyclical in nature. High levels of customer defaults could adversely affect our business, financial condition, results of operations and/or cash flows.

41. We have significant exposure to the real estate sector and any negative events affecting this sector could adversely affect our business and result of operations.

The primary security for the loan against property and home loans disbursed by us is the underlying property; the value of this security is largely dependent on housing market conditions prevalent at that time. The value of the collateral on the loans disbursed by us may decline due to adverse market conditions including an economic downturn or a downward movement in real estate prices. In the event the real estate sector is adversely affected due to a decline of demand for real estate properties, changes in regulations or other trends or events, which negatively impact the real estate sector, the value of our collaterals may diminish which may affect our business and results of operations. Failure to recover the expected value of collateral could expose us to losses and, in turn, result in a material adverse effect on our business, results of operations and financial condition.

42. The success of our business operations is dependent on our senior management team and key management personnel as well as our ability to attract, train and retain such employees.

The success of our business operations is attributable to our senior management team and key management personnel. We believe that the experience of our senior management team has enabled us to experience consistent growth and profitability as well as a robust liquidity and capital position. Our ability to sustain our growth depends upon our ability to attract and retain key personnel, developing managerial experience to address emerging business and operating challenges and ensuring a high standard of customer service.

Hiring and retaining personnel qualified and experienced in credit-appraisal and asset valuation, in the vehicle finance sector and affordable housing segment, is particularly difficult. We also face attrition of our existing workforce as a result of increased competition or other factors relating to our businesses. If we cannot hire additional qualified

personnel or retain them, our ability to expand our business will be impaired and our revenue could decline. We will need to recruit new employees, who will have to be trained and integrated into our operations. We will also have to train existing employees to adhere properly to internal controls and risk management procedures. Failure to train and motivate our employees properly may result in an increase in employee attrition rates, require additional hiring, erode the quality of customer service, divert management resources, increase our exposure to high-risk credit and impose significant costs on us. Any inability to attract and retain talented employees, or the resignation or loss of key management personnel, may have an adverse impact on our business and future financial performance.

43. The loans provided to our customers in the Loan Against Property and New Businesses – SME segment can be used for various purposes and we may not have any control over such use. This may result in a failure by customers to repay the loans in a timely manner or at all and this may have a material adverse effect on our business, its cash flows, results of operations and financial condition.

As part of our Loan Against Property and New Businesses – SME segment, we provide loans against property predominantly to self-employed non-professional customers who are engaged in business activity such as manufacturing, trading or services. The purpose for which the loan is obtained by customers differs from customer to customer. We do not have any direct control over how a customer actually utilizes the loan, after receiving the loan. Although, our credit appraisal system conducts due diligence during our underwriting process and exercises caution in its lending, any use of loan proceeds for various purposes different from what was stated to us and which are outside our control, may impact the repayment capacity by the borrower under that loan. Any failure to repay such loan may have an adverse effect on our business, prospects, financial conditions and cash flows.

44. We have entered into co-lending arrangements with certain other non-banking financial companies We cannot assure that such co-lending arrangements will not be terminated or paused which may impact the growth of our business.

We have entered into co-lending arrangements with certain other non-banking financial companies where such co-lender disburses 80% of the loan and the Company disburses 20% of the loan to certain customers. We cannot assure that such co-lending arrangements will not be terminated or paused which may impact the growth of our business. Further, our ability to co-originate loans also depends on the banks with which we enter to co-lending agreements. In addition, we may earn lesser spreads on our loans through the co-lending model, which may adversely impact our business, financial condition, cash flows and results of operations.

45. Our business may be affected by seasonal trends in the Indian economy. Any significant event or economic slowdowns during this peak season would materially and adversely affect our results of operations, cash flows and growth.

Our business operations and the non-banking financial services industry may be affected by seasonal trends in the Indian economy. Generally, the period from October to March is the peak period in India for retail economic activity. This increased, or seasonal, activity is the result of several holiday periods, improved weather conditions and crop harvests. We generally experience higher volumes of business during this period. During these periods, we may continue to incur operating expenses, but our income from operations may be delayed or reduced.

46. Our operations could be adversely affected by strikes or increased wage demands by our employees or any other kind of disputes with our employees.

We have not experienced any material employee unrest in the recent past, however we cannot assure you that we will not experience disruptions in work due to disputes or other problems with our work force, which may adversely affect our ability to continue our business operations. Any employee unrest directed against us, could directly or indirectly prevent or hinder our normal operating activities, and, if not resolved in a timely manner, could lead to disruptions in our operations. Such employee actions are difficult or impossible for us to predict or control and any such event could adversely affect our business, results of operations and financial condition.

47. If we fail to integrate our artificial intelligence capabilities in our operations, it could adversely affect our business growth and results of operations.

We are actively undertaking various initiatives to employ the use of artificial intelligence ("AI") in our operations, which we believe would help build predictive models across credit, sales, collections and risk functions. Nevertheless, we may face technical challenges that adversely affect our ability to integrate such AI capabilities in our operations. Further, we may face operational difficulties if our AI capabilities malfunction. Failure to develop and integrate AI capabilities into our operations could create operational difficulties and have an adverse effect on our business growth and results of operations.

48. We have in the past entered into related party transactions and may continue to do so in the future, and there can be no assurance that we will achieve more favourable terms if such transactions are not entered into with related parties.

We have entered into various transactions with related parties. We cannot assure you that we will be able to achieve more favourable terms for such transactions if they are entered into with parties that are not related parties. Furthermore, there can be no assurance that such transactions in future or any future transactions, individually or in the aggregate, will not have an adverse effect on our financial condition and results of operations. Such transactions in future or any future transactions could also potentially involve conflicts of interest.

49. Our Promoter, certain of our Directors and Key Management Personnel may be interested in us other than in terms of remuneration and reimbursement of expenses, and this may result in conflict of interest with us.

Our Promoter, certain of our Directors and Key Management Personnel are interested in us, in addition to regular remuneration or benefits and reimbursement of expenses, to the extent of their shareholding, direct and indirect, and our stock options and benefits arising therefrom. Our Promoters are also interested in us to the extent of his shareholding in us and any benefits arising therefrom. We cannot assure you that our Promoters, certain of our Directors and Key Management Personnel will exercise their rights as shareholders to our benefit and best interest. Further our Promoter and Promoter Group hold Equity Shares in our Company and are therefore interested in our Company's performance in addition to their remuneration and reimbursement of expenses which also allows them to exercise significant influence over us.

50. The grant of options in future under any employee stock option scheme by our Company will result in a charge to our profit and loss account and may adversely impact our net income.

Our Company follows Ind AS method of accounting for employee compensation cost on options granted which could result in a charge to our Company's profit and loss account. Under Ind AS, stock options are granted to the employees under the stock option scheme. The costs of stock options granted to the employees (equity-settled awards) of the Company are measured at the fair value of the options granted. For each stock option, the measurement of fair value is performed on the grant date. The grant date is the date on which the Company and the employees agree to the stock option scheme. The fair value so determined is revised only if the stock option scheme is modified in a manner that is beneficial to the employees. This cost is recognised, together with a corresponding increase in share-based payment reserves in equity, over the period in which the performance and/ or service conditions are fulfilled in employee benefits expense. The cumulative expense recognised for equity-settled transactions at each reporting date until the vesting date reflects the extent to which the vesting period has expired and the Company's best estimate of the number of equity instruments that will ultimately vest. The statement of profit and loss expense or credit for a period represents the movement in cumulative expense recognised as at the beginning and end of that period and is recognised in employee benefits expense. The dilutive effect of outstanding options is reflected as additional share dilution in the computation of diluted earnings per share. In addition to the effect on the profit and loss account, the exercise of vested stock options will dilute the interests of shareholders (as in the case of any issuance of Equity Shares). For further information on the ESOP 2016 and ESOP 2007, see "Capital Structure - Employee Stock Option Scheme" on page 127.

51. We depend on our brand reputation and our failure to maintain our image could have a material adverse effect on our business, financial condition and results of operations.

We believe that the reputation of our brand among our customers has contributed significantly to the growth and success of our business. Maintaining and enhancing the recognition and reputation of our products is, therefore, critical to our business and competitiveness. Many factors, some of which are beyond our control, are important in maintaining and enhancing our product image. These factors include our ability to maintain the reliability and quality of the services we offer and increase product awareness through investment in brand building initiatives, including through education programs and marketing activities. A perception that we do not provide satisfactory products, even if factually incorrect or based on isolated incidents, could damage our reputation, diminish the value of our products, undermine the trust and credibility that we have established and have a negative impact on our ability to attract new customers or retain our current customers.

Additionally, negative news related to the Promoter Group can impact the rating assigned to our Company. While we have a risk management framework to address such issues, we do not have any control over the occurrence of such incidents.

52. Some of the information disclosed in this Draft Shelf Prospectus is based on information from industry sources and publications which may be based on projections, forecasts and assumptions that may prove to be incorrect. Investors should not place undue reliance on, or base their investment decision on this information.

The information disclosed in the section "Industry Overview" on page 137 is based on various sources like RBI Bulletin Volume LXXVII Number 1 January 2023, Economic Survey 2022-23, RBI Bulletin February 2023 and other industry reports as specifically stated in an "as is where is basis, which has not been verified by us independently and we do not make any representation as to the accuracy of the information. The data may have been re-classified by us for the purposes of presentation. Industry sources and publications generally state that the information contained therein has been obtained from sources generally believed to be reliable, but that their accuracy, completeness and underlying assumptions are not guaranteed and their reliability cannot be assured. Industry sources and publications are also

prepared based on information as of specific dates and may no longer be current or reflect current trends. Industry sources and publications may also base their information on estimates, projections, forecasts and assumptions that may prove to be incorrect. Accordingly, investors should not place undue reliance on, or base their investment decision on this information.

53. The objects of the Issue have not been appraised by any bank or financial institution. Our funding requirements and proposed deployment of the Net Proceeds are based on management estimates and may be subject to change based on various factors, some of which are beyond our control. Any variation in the utilisation of the Net Proceeds or in the terms of the conditions as disclosed in this Draft Shelf Prospectus would be subject to certain compliance requirements, including prior shareholders' approval.

We intend to use the Net Proceeds of the Issue for the purpose of onward lending, financing and for repayment of interest and principal of existing borrowings of the Company, as described in "Objects of the Issue" on page 127. At this stage, we cannot determine with any certainty if we would require the Net Proceeds to fund any other expenditure or any exigencies arising out of changes in our competitive environment, business conditions, economic conditions or other factors beyond our control.

Our funding requirements and deployment of the Net Proceeds are based on internal management estimates and current market conditions and have not been appraised by any bank or financial institution or other independent agency. It is subject to amendment due to changes in external circumstances, costs, other financial condition or business strategies. We operate in a highly competitive and dynamic industry and may need to revise our estimates from time to time based on changes in external circumstances or costs, or changes in other financial conditions, business or strategy. This may entail rescheduling, revising or cancelling planned expenditure and funding requirements at our discretion. For details, see "Objects of the Issue" on page 127. Additionally, various risks and uncertainties, including those set forth in this "Risk Factors" section, may limit or delay our efforts to use the Net Proceeds to achieve profitable growth.

- We have not entered into any definitive agreements to utilise a substantial portion of the net proceeds of the Issue. We intend to use the Net Proceeds for the purposes described in "Objects of the Issue" on page 127 of this Draft Shelf Prospectus. Our management will have broad discretion to use the Net Proceeds and you will be relying on the judgment of our management regarding the application of these Net Proceeds. Our funding requirements are based on current conditions and are subject to change in light of changes in external circumstances or in our financial condition, business or strategy. Our management, in response to the competitive and dynamic nature of the industry, will have the discretion to revise its business plan from time to time. Any such change in our plans may require rescheduling of our current plans or discontinuing existing plans and an increase or decrease in the fund requirements for the objects, at the discretion of the management. Pending utilisation for the purposes described above, we intend to temporarily invest the funds in interest bearing liquid instruments. Such investments would be in accordance with the investment policies approved by our Board from time to time.
- 55. Our joint statutory auditors have referred to certain emphasis of matters in their examination report on the Reformatted Financial Information.

Our Joint Statutory Auditors have referred to certain emphasis of matters in their examination report on the Reformatted Financial Information, as set out below:

Fiscal 2020 - Impact of Covid - 19 pandemic and its possible consequential implication of the Company's operation and financial metrics - Our statutory auditors for the year ended March 31, 2020 have drawn attention to a matter, which describes the impact of COVID-19 pandemic, and its possible consequential implications on the Company's operations and financial metrics, including the Company's estimates of impairment of loans and that such estimates may be affected by the severity and duration of the pandemic.

Fiscal 2021 - Impact of Covid - 19 pandemic and its possible consequential implication of the Company's operation and financial metrics. - Our statutory auditors for the year ended March 31, 2020 have drawn attention to a matter, which describes the impact of COVID-19 pandemic, and its possible consequential implications on the Company's operations and financial metrics, including the Company's estimates of impairment of loans and that such estimates may be affected by the severity and duration of the pandemic.

There can be no assurance that any similar emphasis of matters will not form part of our financial statements for the future fiscal periods, which could subject us to additional liabilities due to which our reputation and financial condition may be adversely affected.

54. Our inability to detect money-laundering and other illegal activities fully and on a timely basis may expose us to additional liability and adversely affect our business and reputation.

We are required to comply with applicable anti-money-laundering ("AML"), combatting terrorism financing and antiterrorism laws and other regulations in India. In the ordinary course of our operations, we run the risk of failing to comply with the prescribed Know Your Customer ("KYC") procedures and detect fraud and money laundering by dishonest customers. Although we believe that we have adequate internal policies, processes and controls in place to prevent and detect any AML activity and ensure KYC compliance, we cannot assure you that we will be able to fully control instances of any potential or attempted violation. Any inability on our part to detect such activities fully and on a timely basis, may subject us to regulatory actions including imposition of fines and penalties and adversely affect our business and reputation.

55. We are dependent on government institutions and agencies to register our collateral/ charge. Our inability to register the collateral for the loans we disburse or create a charge on the assets we finance could adversely affect our business and results of operations.

As an investment and credit company, creation of charge on assets that we finance is critical for our operations. For vehicles that we finance, the Road Transport Authority ("RTO") is the institution we rely on. In a number of locations at RTOs across India, the processes are yet to be digitized. Similarly, in the Loan Against Property and Home Loans segment, we are dependent on the relevant sub-registrar's office to register the property and create a charge on the property. Processes at such sub-registrar's offices are manual and property documentation is yet to be digitized. Further, we are also required to register any charges created with the Central Registry of Securitisation Asset Reconstruction and Security Interest of India. If customers whose vehicles and properties are yet to be registered, default on their obligations, we face a risk of loan losses and our business, financial condition, results of operations and cash flows could be adversely affected.

56. We have contingent liabilities and our financial condition could be adversely affected if any of these contingent liabilities materialise.

The following table sets forth our Company's contingent liabilities as per IND AS 37 as of March 31, 2022:

(₹ in crore)

Particulars	As of March 31, 2022
Income tax and Interest on Tax issues where the Company has gone on appeal	300
Decided in the Company's favour by Appellate Authorities and for which the Department is on further appeal with respect to Income Tax	6
Sales Tax issues pending before Appellate Authorities in respect of which the Company is on appeal	20
Decided in the Company's favour by Appellate Authorities and for which the Department is on further appeal with respect to Sales Tax	1
Service Tax & GST issues pending before Appellate Authorities in respect of which the Company is on appeal	200
Disputed claims against the Company lodged by various parties under litigation (to the extent quantifiable)	145

We cannot assure you that we will not incur similar or increased levels of contingent liabilities in the future. If any of these contingent liabilities materialise, our financial condition and results of operation may be adversely affected.

57. This Draft Shelf Prospectus includes certain unaudited financial information, which has been subjected to limited review, in relation to our Company. Reliance on such information should, accordingly, be limited.

This Draft Shelf Prospectus includes certain unaudited financial information in relation to our Company, for the nine months ended December 31, 2022, in respect of which the Joint Statutory Auditors of our Company have issued their respective Limited Review Reports dated January 31, 2023. As this financial information has been subject only to limited review as required by regulation 52(2) of SEBI LODR and as described in Standard on Review Engagements (SRE) 2410, "Review of Interim Financial Information Performed by the Independent Auditor of the Entity" issued by the Institute of Chartered Accountants of India, and not to an audit, any reliance by prospective investors on such unaudited financial information should accordingly, be limited. Accordingly, reliance by prospective investors to the Issue on such unaudited financial information shall be limited.

RISKS RELATING TO THE ISSUE AND THE NCDS

58. Changes in interest rate may affect the price of our NCDs. Any increase in rate of interest, which frequently accompany inflation and/or a growing economy, are likely to have a negative effect on the price of our NCDs.

All securities where a fixed rate of interest is offered, such as our NCDs, are subject to price risk. The price of such securities will vary inversely with changes in prevailing interest rates, i.e., when interest rates rise, prices of fixed income securities fall and when interest rates drop, the prices increase. The extent of fall or rise in the prices is a function of the existing coupon, days to maturity and the increase or decrease in the level of prevailing interest rates. Increased rates of interest, which frequently accompany inflation and/or a growing economy, are likely to have a negative effect on the price of our NCDs.

59. There may be no active market for the NCDs on the retail debt market/capital market segment of the Stock Exchanges. As a result, the liquidity and market prices of the NCDs may fail to develop and may accordingly be adversely affected.

There can be no assurance that an active market for the NCDs will develop. If an active market for the NCDs fails to develop or be sustained, the liquidity and market prices of the NCDs may be adversely affected. The market price of the NCDs would depend on various factors inter alia including (i) the interest rate on similar securities available in the market and the general interest rate scenario in the country, (ii) the market for listed debt securities, (iii) general economic conditions, and, (iv) our financial performance, growth prospects and results of operations. The aforementioned factors may adversely affect the liquidity and market price of the NCDs, which may trade at a discount to the price at which you purchase the NCDs and/or be relatively illiquid.

60. Credit ratings may not reflect all risks. Any downgrading in credit rating of our NCDs may adversely affect the value of NCDs and thus our ability to raise further debts.

The NCDs proposed to be issued under the Issue have been rated "IND AA+'/Stable" and [ICRA]AA+ (Stable) by India Ratings and Research Private Limited and ICRA Limited vide their letters dated February 15, 2023 (further revalidated on March 20, 2023) and March 16, 2023. Credit rating may not reflect the potential impact of all risks related to structure, market, additional factors discussed here, and other factors that may affect the value of the NCDs.

The rating provided by India Ratings may be suspended, withdrawn or revised at any time by the assigning rating agency and should be evaluated independently of any other rating. These ratings are not a recommendation to buy, sell or hold securities and investors should take their own decisions. Please refer to page 373 of this Draft Shelf Prospectus for rating letters and rationale for the above rating.

61. Security on our NCDs may rank pari passu with our Company's secured indebtedness in the future.

Substantially all of our Company's current assets represented by the receivables are being used to secure our Company's debt. As of March 31, 2022, our Company's secured debt was ₹ 10,529.95 crores. While the security on our NCDs is exclusive as of the date of this Draft Shelf Prospectus, the terms of the NCDs do not prevent our Company from incurring additional debt subject to maintenance of minimum security cover. In the event that we incur additional debt in the future which is secured against our assets, the NCDs may rank *pari passu* to the future indebtedness and other secured liabilities and obligations of our Company.

62. You may not be able to recover, on a timely basis or at all, the full value of the outstanding amounts and the interest thereon in connection with the NCDs. Failure or delay to recover the expected value from a sale or disposition of the assets charged as security in connection with the NCDs could expose you to a potential loss.

Our ability to pay interest on the NCDs and/or the principal amount outstanding from time to time in connection therewith would be subject to various factors inter-alia including our financial condition, profitability and the general economic conditions in India and in the global financial markets. We cannot assure you that we would be able to repay the principal amount outstanding from time to time on the NCDs and the interest thereon in a timely manner or at all. Although our Company will create appropriate security in favour of the Debenture Trustee for the NCD holders on the assets adequate to ensure 100.00% security cover for the NCDs at the time of allotment of NCDs, which shall be free from any encumbrances, any decrease in assets provided as security in future might result in Company not meeting the security cover stipulated as per the respective term sheet. This can adversely affect ability of our Company to meet its payment obligations. Further, the realisable value of the assets charged as security, when liquidated, may be lower than the outstanding principal and interest thereon in connection with the NCDs.

While the debenture is secured against a charge at least 100.00% of the outstanding principal and interest thereon in favour of debenture trustee, and it is the duty of the debenture trustee to monitor that the security is maintained, however, the possibility of recovery of 100.00% of the amount shall depend on the market scenario prevalent at the time of enforcement of the security.

A failure or delay to recover the expected value from a sale or disposition of the assets charged as security in connection with the NCDs could expose you to a potential loss.

63. The rights over the security provided will not be granted directly to holders of the NCDs.

The rights over the security securing the obligations of our Company under the NCDs and the Trust Deed will not be granted directly to the NCD holders, but will be granted only in favour of the Debenture Trustee. As a consequence, NCD holders will not have direct security and will not be entitled to take enforcement action in respect of the security for the NCDs, except through the Debenture Trustee.

64. You may be subject to taxes arising on the sale of the NCDs.

Sale of NCDs by any holder may give rise to tax liability, as discussed in section entitled "Statement of Possible Tax Benefits Available to the Debenture Holders" on page 129.

65. Payments to be made on the NCDs will be subordinated to certain tax and other liabilities preferred by law. In the event of bankruptcy, liquidation or winding-up, there may not be sufficient assets remaining to pay amounts due on the NCDs.

The NCDs will be subordinated to certain liabilities preferred by law such as the claims of the Government on account of taxes, and certain liabilities incurred in the ordinary course of our business. In particular, in the event of bankruptcy, liquidation or winding-up, our Company's assets will be available to pay obligations on the NCDs only after all of those liabilities that rank senior to these NCDs have been paid as per section 327 of the Companies Act, 2013. In the event of bankruptcy, liquidation or winding-up, there may not be sufficient assets remaining to pay amounts due on the NCDs.

66. Security provided for the Issue may not be enforceable if the security provided for the Issue is classified as 'Assets' under the IT Act and will be void as against any claim in respect of any tax or any other sum payable by our Company.

Under section 281 of the IT Act and circular bearing number 04/2011 dated July 19, 2011, our Company is not required to obtain prior consent of the assessing officer to create the security provided for the Issue to the extent classified as assets under section 281 of the IT Act, during the pendency of such proceedings. While the Security provided for the Issue is not classified as 'assets' under section 281 of the IT Act, in the event there are any proceedings against our Company prior to the creation of the security, and in the event that such consent is not granted, the security provided for the Issue to the extent classified as 'Assets' under section 281 of the IT Act will be void as against any claim in respect of any tax or any other sum payable by our Company, including as a result of the completion of such proceedings.

67. There may be a delay in making refund/unblocking of funds to Applicants.

We cannot assure you that the monies refundable to you, on account of (i) withdrawal of your applications, (ii) our failure to receive minimum subscription in connection with the Base Issue, (iii) withdrawal of the Issue, or (iv) failure to obtain the final approval from the BSE and NSE for listing of the NCDs, will be refunded to you in a timely manner. We however, shall refund / unblock such monies, with the interest due and payable thereon (in case of any delays) as prescribed under applicable statutory and/or regulatory provisions.

68. There may be delays in receipt of or refusal of request to list in any stock exchange in India or abroad.

While none of our securities or debt instruments have been denied permission to list in any stock exchange in India or abroad during last three years, any such refusal in future might adversely affect tradability as well as price of then existing other listed securities or debt instruments.

RISKS RELATING TO INDIA

69. Changing laws, rules and regulations and legal uncertainties, including adverse application or interpretation of corporate and tax laws, may adversely affect our business, prospects and results of operations.

The regulatory and policy environment in which we operate is evolving and subject to change. Our business and financial performance could be adversely affected by unfavorable changes in or interpretations of existing, or the promulgation of new, laws, rules and regulations applicable to us and our business. Our business, results of operations and prospects may be adversely impacted, to the extent that we are unable to suitably respond to and comply with any such changes in applicable law and policy. Any political instability in the countries in which we operate, such as corruption, scandals and protests against certain economic reforms, which have occurred in the past, could slow the pace of liberalization and deregulation. The rate of economic liberalization could change, and specific laws and policies affecting foreign investment, currency exchange rates and other matters affecting investment in India could change as well.

For instance, the GoI introduced new laws relating to social security, occupational safety, industrial relations and wages namely, the Code on Social Security, 2020 ("Social Security Code"), the Occupational Safety, Health and Working Conditions Code, 2020, the Industrial Relations Code, 2020 and the Code on Wages, 2019, which consolidate, subsume and replace numerous existing central labor legislations, were to take effect from April 1, 2021 (collectively, the "Labour Codes"). The GoI has deferred the effective date of implementation of the respective Labour Codes, and they shall come into force from such dates as may be notified. Different dates may also be appointed for the coming into force of different provisions of the Labour Codes. While the rules for implementation under these codes have not been finalized, as an immediate consequence, the coming into force of these codes could increase the financial burden on our Company, which may adversely impact our profitability. For instance, under the Social Security Code, a new concept of deemed remuneration has been introduced, such that where an employee receives more than half (or such other percentage as may be notified by the Central Government) of their total remuneration in the form of allowances and other amounts that are not included within the definition of wages under the Social Security Code, the excess amount received shall be deemed as remuneration and accordingly be added to wages for the purposes of the Social Security Code and the compulsory contribution to be made towards the employees' provident fund.

In relation to our digital offerings, we are also subject to Guidelines on Digital Lending issued by the RBI on September 2, 2022, which are applicable to all, *inter alia*, all NBFCs.

The GoI may implement new laws or other regulations and policies that could affect the manufacturing and the pharmaceutical industry, which could lead to new compliance requirements, including requiring us to obtain approvals and licenses from the GoI and other regulatory bodies, or impose onerous requirements. New compliance requirements could increase our costs or otherwise adversely affect our business, financial condition and results of operations. Furthermore, the manner in which new requirements will be enforced or interpreted can lead to uncertainty in our operations and could adversely affect our operations. Any changes to such laws, may adversely affect our future business, prospects, financial condition, cash flows and results of operations. For instance, due to the COVID-19 pandemic, the Government of India passed the Taxation and Other Laws (Relaxation of Certain Provisions) Act, 2020, implementing relaxations from certain requirements under the Central Goods and Service Tax Act, 2017 and Customs Tariff Act, 1975. Further, the Government of India announced the Union Budget for Fiscal 2023 ("Budget 2023"), pursuant to which the Finance Bill 2023 has proposed various amendments which will only come into effect upon receipt of Presidential assent to the bill.

The Government has also proposed an alteration in the concessional basic customs duty rate on drugs, medicines, diagnostic kits or equipment and bulk drugs used in the manufacture of drugs and specified goods for use in the pharmaceutical and bio-technology sectors imported for R&D use. On the Goods and Service Tax front, the Government has proposed to restrict the availability of input tax credits if a vendor has been non-compliant. The abovementioned changes may have an adverse effect on our future business, prospects, financial condition, cash flows and results of operations.

We have not fully determined the impact of these recent and proposed laws and regulations on our business. We cannot predict whether any amendments proposed by the Finance Bill 2023 will have an adverse effect on our business, financial condition and results of operations. Unfavorable changes in or interpretations of existing, or the promulgation of new, laws, rules and regulations including foreign investment and stamp duty laws governing our business and operations could result in us being deemed to be in contravention of such laws and may require us to apply for additional approvals. Uncertainty in the applicability, interpretation or implementation of any amendment to, or change in, governing law, regulation or policy, including by reason of an absence, or a limited body, of administrative or judicial precedent may be time consuming as well as costly for us to resolve and may impact the viability of our current businesses or restrict our ability to grow our businesses in the future.

Scheduled commercial banks and payment banks have been directed not to open and maintain current accounts for customers who have availed credit facilities in the form of cash credit (CC)/overdraft (OD) from the banking system. Implementation of the aforesaid direction without providing alternate mechanism for financial institutions transacting with scheduled commercial banks and payment banks to withdraw and deposit cash may adversely affect our business, results of operations and financial condition.

Uncertainty in the applicability, interpretation or implementation of any amendment to, or change in, governing law, regulation or policy in the jurisdictions in which we operate, including by reason of an absence, or a limited body, of administrative or judicial precedent may be time consuming as well as costly for us to resolve and may impact the viability of our current business or restrict our ability to grow our business in the future. For instance, the Supreme Court of India has, in a decision clarified the components of basic wages, which need to be considered by companies while making provident fund payments. Any such decisions in future or any further changes in interpretation of laws may have an impact on our results of operations and cash flows. We may incur increased costs and other burdens relating to compliance with such new requirements, which may also require significant management time and other resources, and any failure to comply may adversely affect our business, results of operations and prospects.

70. Political, economic or any other factors beyond our control may have an adverse effect on our business and results of operations.

The Indian economy and capital markets are influenced by economic, political and market conditions in India and globally. Adverse economic developments, such as rising fiscal or trade deficit, in other emerging market countries may also affect investor confidence and cause increased volatility in Indian securities markets and indirectly affect the Indian economy in general. Any of these factors could depress economic activity and restrict our access to capital, which could have an adverse effect on our business, financial condition, cash flows and results of operations. Any financial disruption could have an adverse effect on our business and future financial performance.

As a result, we are dependent on prevailing economic conditions in India and our results of operations and cash flows are affected by factors influencing the Indian economy. The following external risks may have an adverse impact on our business and results of operations, should any of them materialize:

- increase in interest rates may adversely affect our access to capital and increase our borrowing costs, which may constrain our ability to grow our business and operate profitably;
- political instability, resulting from a change in government or economic and fiscal policies, may adversely
 affect economic conditions in India. In recent years, India has implemented various economic and political
 reforms in relation to land acquisition policies and trade barriers have led to increased incidents of social
 unrest in India over which we have no control;

- instability in other countries and adverse changes in geopolitical situations;
- change in the government or a change in the economic and deregulation policies could adversely affect economic conditions prevalent in the areas in which we operate in general and our business in particular;
- strikes, lock-outs, work stoppages or increased wage demands by employees, suppliers or other service providers;
- civil unrest, acts of violence, terrorist attacks, regional conflicts or war;
- India has experienced epidemics and natural calamities such as earthquakes, tsunamis, floods and drought in recent years, instability in the financial markets and volatility in, and actual or perceived trends in trading activity on, India's principal stock exchanges;
- epidemics or any other public health emergency in India or in countries in the region or globally, including in India's various neighboring countries;
- decline in India's foreign exchange reserves which may affect liquidity in the Indian economy;
- macroeconomic factors and central bank regulation, including in relation to interest rates movements which
 may in turn adversely impact our access to capital and increase our borrowing costs;
- high rates of inflation in India could increase our costs without proportionately increasing our revenues, and as such decrease our operating margins;
- contagious diseases such as the COVID-19 pandemic, the highly pathogenic H7N9, H5N1 and H1N1 strains of influenza in birds and swine. A worsening of the current COVID-19 pandemic or any similar future outbreaks of COVID-19, avian or swine influenza or a similar contagious disease could adversely affect the Indian economy and economic activity in the region;
- downgrading of India's sovereign debt rating by rating agencies; and
- international business practices that may conflict with other customs or legal requirements to which we are subject to, including anti-bribery and anti-corruption laws; being subject to the jurisdiction of foreign courts, including uncertainty of judicial processes and difficulty enforcing contractual agreements or judgments in foreign legal systems or incurring additional costs to do so.

Any slowdown or perceived slowdown in the Indian economy, or in specific sectors of the Indian economy, could adversely affect our business, results of operations, cash flows and financial conditions. Our performance and the growth of our business depend on the overall performance of the Indian economy as well as the economies of the regional markets in which we operate. Moreover, we are dependent on the various policies, initiatives and schemes proposed or implemented in India, however, there can be no assurance that such policies, initiatives and schemes will yield the desired results or benefits which we anticipate and rely upon for our growth.

71. It may not be possible for investors to enforce any judgment obtained outside India against us or our management, except by way of a law suit in India.

A majority of our directors and executive officers are residents of India and most of our assets are located in India. As a result, it may not be possible for investors to effect service of process on us or such persons in jurisdictions outside of India, or to enforce against them judgments obtained in courts outside of India predicated upon civil liabilities on us or such directors and executive officers under laws other than Indian Law.

India is not a party to any international treaty in relation to the recognition or enforcement of foreign judgments. Section 44A of the Code of Civil Procedure, 1908 (the "Civil Code") provides that where a foreign judgment has been rendered by a superior court, within the meaning of that Section, in any country or territory outside of India which the Central Government has by notification declared to be in a reciprocating territory, it may be enforced in India by proceedings in execution as if the judgment had been rendered by the relevant court in India. However, Section 44A of the CPC is applicable only to monetary decrees not being of the same nature as amounts payable in respect of taxes, other charges of a like nature or of a fine or other penalties.

India has reciprocal recognition and enforcement of judgments in civil and commercial matters with only a limited number of jurisdictions, such as the United Kingdom, Singapore, UAE and Hong Kong, among others, have been declared by the Government to be reciprocating territories for the purposes of Section 44 A of the Civil Code; however, no reciprocating territory has been established with the United States. A judgment of a court of a country which is not a reciprocating territory may be enforced in India only by a suit on the judgment under Section 13 of the Civil Code, and not by proceedings in execution. The suit must be brought in India within three years from the date of the judgment in the same manner as any other suit filed to enforce a civil liability in India.

It is unlikely that a court in India would award damages on the same basis as a foreign court if an action was brought in India. Furthermore, it is unlikely that an Indian court would enforce a foreign judgment if that court were of the view that the amount of damages awarded was excessive or inconsistent with public policy or Indian practice. It is uncertain as to whether an Indian court would enforce foreign judgments that would contravene or violate Indian law. However, a party seeking to enforce a foreign judgment in India is required to obtain approval from the RBI under the Indian Foreign Exchange Management Act, 1999, to execute such a judgment or to repatriate any amount recovered. Any judgment in a foreign currency would be converted into Indian Rupees on the date of the judgment and not on the date of the payment. We cannot predict whether a suit brought in an Indian court will be disposed of in a timely manner or be subject to considerable delays.

72. Any volatility in exchange rates may lead to a decline in India's foreign exchange reserves and may affect liquidity and interest rates in the Indian economy, which could adversely impact us.

Foreign inflows into India have remained extremely volatile responding to concerns about the domestic macroeconomic landscape and changes in the global risk environment. The widening current account deficit has been attributed largely to the surge in gold and oil imports. Further, increased volatility in foreign flows may also affect monetary policy decision making.

73. Inflation in India could have an adverse effect on our profitability and if significant, on our financial condition.

Inflation rates in India have been volatile in recent years, and such volatility may continue. In recent years, India has experienced consistently high inflation, which has increased interest rates and increased costs to our business, including finance costs as well as costs of salaries and other expenses relevant to our business. High fluctuations in inflation rates may make it more difficult for us to accurately estimate or control our costs. Further, high inflation leading to higher interest rates may also lead to a slowdown in the economy and adversely impact credit demand and growth. Consequently, we may also be affected and fall short of business growth and profitability.

While the Government of India through the RBI has previously initiated economic measures to combat high inflation rates, it is unclear whether these measures will remain in effect, and there can be no assurance that Indian inflation levels will not rise in the future. As a result, high inflation in India could have a material adverse effect on our financial condition and results of operations.

74. Any downgrade of India's debt rating by an independent agency may have a negative impact on our business.

Any adverse revisions to India's credit ratings for domestic and international debt by international rating agencies may adversely affect our ability to raise additional financing and the interest rates and other commercial terms at which such additional financing is available. This could have an adverse effect on our business, financial condition and our ability to obtain financing for capital expenditures.

SECTION III: INTRODUCTION

GENERAL INFORMATION

Our Company was originally incorporated as a public limited company under the name of 'Cholamandalam Investment and Finance Company Limited' under the Companies Act, 1956, pursuant to a certificate of incorporation issued by the Registrar of Companies, Tamil Nadu at Chennai ("RoC") on August 17, 1978. It commenced its business pursuant to a certificate of commencement of business dated November 22, 1978 issued by the RoC. The name of our Company was changed to 'Cholamandalam DBS Finance Limited' pursuant to a fresh certificate of incorporation issued by the RoC on April 12, 2006 and was subsequently changed to 'Cholamandalam Investment and Finance Company Limited' pursuant to a fresh certificate of incorporation issued by the RoC on June 2, 2010. The CIN of our Company is L65993TN1978PLC007576.

Our Company received a license to carry on the business of non-banking financial institution from the RBI on August 21, 1998, pursuant to a certificate of registration bearing no. 07.00306 ("COR1"). Subsequently, we received the licence to carry on the business of a non-banking financial institution pursuant to a certificate of registration dated April 24, 2006, bearing registration numbers A-07.00306 ("COR2). Thereafter we received another certificate of registration to carry on business of non-banking financial institution without accepting public deposits dated December 11, 2006, bearing registration number B.07-00306 ("COR3"), and a certificate of registration to carry on the business of non-banking financial institution without accepting public deposits dated July 8, 2010 bearing registration no. B-07-00306 ("COR4"). We have obtained a certificate of registration dated June 9, 2011, bearing number 07-00306 issued by the RBI to commence/ carry on the business of non-banking financial institution under Section 45-IA of the RBI Act, 1934 and another certificate of registration dated December 15, 2022, bearing number N-07-00893, to commence/ carry on the factoring business without accepting public deposits. Further, our Company has also been classified as NBFC-ICC.

Registered Office and Corporate Office

Cholamandalam Investment and Finance Company Limited

Dare House, No. 2, N.S.C. Bose Road Parrys, Chennai 600 001 Tamil Nadu, India

Contact Number: +91 44 4090 7172 Facsimile: +91 44 2534 6464

Email: investors@chola.murugappa.com Website: www.cholamandalam.com

For further details regarding changes to our Registered Office, see "History and Certain Corporate Matters" on page 174.

Registration

CIN: L65993TN1978PLC007576

Legal Entity Identifier: 3358008DNPV45O4EII52 RBI Registration number: N-07-00893 and 07-00306

Permanent Account Number: AAACC1226H

Liability of the members of the Company: Limited by shares

Chief Financial Officer

D. Arul Selvan

Dare House, No. 2, N.S.C. Bose Road, Parrys, Chennai 600 001 Tamil Nadu, India **Tel:** +91 44 4090 7172

Facsimile: +91 44 2534 6464

Email: arulselvand@chola.murugappa.com

Company Secretary and Compliance Officer

P. Sujatha

Dare House, No. 2, N.S.C. Bose Road Parrys, Chennai 600 001 Tamil Nadu, India

Contact Number: +91 44 4090 7172 Facsimile: +91 44 2534 6464

Email: sujathap@chola.murugappa.com

Investors may contact the Registrar to the Issue or the Company Secretary and Compliance Officer in case of any pre-Issue or post Issue related issues such as non-receipt of Allotment cum unblocking advice, demat credit of allotment of NCDs or refund orders.

All grievances relating to the Issue may be addressed to the Registrar to the Issue, giving full details such as name of the Applicant, Application Form number, Applicant's DP ID, Client ID, PAN, address of Applicant, number of NCDs applied for, ASBA Account number in which the amount equivalent to the Application Amount was blocked or the UPI ID (for UPI Investors who make the payment of Application Amount through the UPI Mechanism), date of Application Form and the name and address of the relevant Designated Intermediary where the Application was submitted.

All grievances relating to the ASBA process may be addressed to the Registrar to the Issue with a copy to the relevant SCSB, giving full details such as name, address of Applicant, Application Form number, number of NCDs applied for, amount blocked on Application and the Designated Branch or the collection centre of the SCSB where the Application Form was submitted by the ASBA Applicant.

All grievances related to the UPI process may be addressed to the Stock Exchange, which shall be responsible for addressing investor grievances arising from applications submitted online through the App based/ web interface platform of stock exchange or through their Trading Members. The intermediaries shall be responsible for addressing any investor grievances arising from the applications uploaded by them in respect of quantity, price or any other data entry or other errors made by them.

All grievances arising out of Applications for the NCDs made through the Online Stock Exchanges Mechanism (app based/wed interface platform) of the Stock Exchanges, or through Trading Members, may be addressed directly to the Stock Exchange, with a copy to the Registrar to the Issue.

Lead Manager

A. K. Capital Services Limited



603, 6th Floor, Windsor, Off CST Road, Kalina

Santacruz East, Mumbai 400 098

Maharashtra, India **Tel:** +91 22 6754 6500 **Facsimile:** +91 22 6610 0594

Email: chola.ncd2023@akgroup.co.in

Investor Grievance Email: investor.grievance@akgroup.co.in

Website: www.akgroup.co.in

Contact Person: Aanchal Wagle/ Milan Soni

Compliance Officer: Tejas Davda SEBI registration no.: INM000010411 CIN: L74899MH1993PLC274881

Debenture Trustee

IDBI Trusteeship Services Limited



Asian Building, Ground Floor, 17, R Kamani Marg,

Ballard Estate, Mumbai- 400 001,

Maharashtra, India **Tel:** +91 022 40807073 **Facsimile:** +91 022 66311776

Email: itsl@idbitrustee.com / jinal@idbitrustee.com **Investor Grievance Email:** response@idbitrustee.com

Website: www.idbitrustee.com Contact Person: Jinal Shah Compliance Officer: Sneha Jadhav SEBI Registration No.: IND000000460 CIN: U65991MH2001GOI131154

IDBI Trusteeship Services Limited has, pursuant to Regulation 8 of SEBI NCS Regulations, by its letter dated March 27, 2023 has given its consent for its appointment as Debenture Trustee to the Issue and for its name to be included in this Draft Shelf Prospectus and in all the subsequent periodical communications sent to the holders of the NCDs issued pursuant to this Issue. Please see "Annexure C" of this Draft Shelf Prospectus.

All the rights and remedies of the Debenture Holders under this Issue shall vest in and shall be exercised by the appointed Debenture Trustee for this Issue without having it referred to the NCD Holders. All investors under this Issue are deemed to have irrevocably given their authority and consent to the Debenture Trustee so appointed by our Company for this Issue to act as their trustee and for doing such acts, deeds, matters, and things in respect of or relating to the Debenture Holders as the

Debenture Trustee may in his absolute direction deem necessary or require to be done in the interest of Debenture Holders and signing such documents to carry out their duty in such capacity. Any payment by our Company to the NCD Holders/Debenture Trustee, as the case may be, shall, from the time of making such payment, completely and irrevocably discharge our Company *pro tanto* from any liability to the NCD Holders. For details on the terms of the Debenture Trust Deed see, "*Issue Related Information*" on page 241 of the Draft Shelf Prospectus.

Registrar to the Issue



KFin Technologies Limited (formerly known as KFIN Technologies Private Limited)

Selenium, Tower B, Plot No- 31 & 32,

Financial District, Nanakramguda, Serilingampally,

Hyderabad Rangareddi 500 032,

Telangana, India

Tel: +91 40 6716 2222 **Facsimile:** +91 40 6716 1563 **Email:** chola.ncdipo@kfintech.com

Investor Grievance Email: einward.ris@kfintech.com

Website: www.kfintech.com Contact Person: M Murali Krishna SEBI Registration No.: INR000000221 CIN: L72400TG2017PLC117649

KFin Technologies Limited (formerly known as KFIN Technologies Private Limited) has by its letter dated March 29, 2023 given its consent for its appointment as Registrar to the Issue and for its name to be included in this Draft Shelf Prospectus, and in all the subsequent periodical communications sent to the holders of the Debentures issued pursuant to this Issue.

Applicants or prospective investors may contact the Registrar to the Issue or our Company's Company Secretary and Compliance Officer in case of any pre-Issue or post-Issue related problems, such as non-receipt of Allotment Advice, demat credit, transfers, etc.

All grievances relating to the Issue may be addressed to the Registrar to the Issue, giving full details such as name, Application Form number, address of the Applicant, Permanent Account Number, number of NCDs applied for, amount paid on application, Depository Participant ("**DP**") name and client identification number, and the collection centre of the Members of the Consortium where the Application was submitted and ASBA Account number (for Bidders other than retail individual investors bidding through the UPI Mechanism) in which the amount equivalent to the Bid Amount was blocked or UPI ID in case of retail individual investors bidding through the UPI mechanism. Further, the Bidder shall enclose the Acknowledgement Slip or provide the acknowledgement number received from the Designated Intermediaries in addition to the documents/information mentioned hereinabove.

All grievances relating to the ASBA process may be addressed to the Registrar to the Issue with a copy to either (i) the relevant Designated Branch of the SCSB where the Application Form was submitted by the Applicant, or (ii) the concerned Members of the Consortium and the relevant Designated Branch of the SCSB in the event of an Application submitted by an Applicant at any of the Syndicate ASBA Centres, giving full details such as name, address of Applicant, Application Form number, number of NCDs applied for and amount blocked on Application.

All grievances related to the UPI process may be addressed to the Stock Exchange, which shall be responsible for addressing investor grievances arising from applications submitted online through the App based/ web interface platform of stock exchange or through their Trading Members. The intermediaries shall be responsible for addressing any investor grievances arising from the applications uploaded by them in respect of quantity, price or any other data entry or other errors made by them.

All grievances arising out of Applications for the NCDs made through the online mechanism of the Stock Exchanges or through Trading Members may be addressed directly to the respective Stock Exchanges

Joint Statutory Auditors

M/s. Price Waterhouse LLP 7th and 10th Floor, Menon Eternity, 165, St. Mary's Road,

Alwarpet, Chennai 600 018Tel: 91 80 4079 5000

Firm Registration No.: 01112E/E300264

Email: abdul.majeed@pwc.com
Peer Review Certificate No.: 012776

Contact Person: A.J. Shaikh

M/s. Sundaram & Srinivasan,

23, CP Ramaswamy Road, Alwarpet,

Chennai 600018, Tamil Nadu, India **Tel:** 044 2498 8762

Firm Registration No.: 004207S

Email: usha@sundaramandsrinivasan.co.in Peer Review Certificate No.: 013703

Contact Person: S. Usha

M/s. Price Waterhouse LLP and Sundaram & Srinivasan have been the joint Statutory Auditors of our Company since July 30, 2021.

Change in Statutory Auditors since last three years

Name of the Auditor	Address	Date of Appointment	Date of cessation if applicable	Date of Resignation if applicable
M/s Price Waterhouse LLP	7 th and 10 th Floor, Menon Eternity, 165, St. Mary's Road, Alwarpet, Chennai 600 018	July 30, 2021	-	-
M/s Sundaram & Srinivasan	#23, CP Ramaswamy Road, Alwarpet, Chennai 600 018, Tamil Nadu, India			
S.R. Batliboi and Associates	6 th Floor – "A" Block Tidel Park No. 4, Rajiv Gandhi Salai, Taramani Chennai – 600 113	July 27, 2017	-	July 30, 2021

Credit Rating Agency



India Ratings and Research Private Limited

Wockhardt Towers, 4th Floor, West Wing,

Bandra Kurla Complex,

Bandra East, Mumbai 400 051,

Maharashtra, India
Tel: +91 22 4000 1700
Facsimile: +91 22 4000 1701
Email: infogrp@indiaratings.co.in
Website: www.indiaratings.co.in
Contact Person: Jinay Gala

Compliance Officer: Arunima Basu **SEBI Registration No.:** IN/CRA/002/1999

CIN: U67100MH1995FTC140049



ICRA Limited

Building No.8, 2nd Floor, Tower A, DLF Cyber City,

Phase II, Gurgaon 122 002,

Haryana, India

Tel: +91 124 454 5300 **Facsimile:** +91 124 405 0424 **Email:** shivakumar@icraindia.com

Website: www.icra.in

Contact Person: L. Shivakumar SEBI Registration No: IN/CRA/008/15 CIN: L74999DL1991PLC042749

Credit Rating and Rationale

The NCDs proposed to be issued pursuant to this Issue have been rated IND AA+/Stable by India Ratings & Research Pvt Ltd by way of its letter dated February 15, 2023 (further revalidated on March 20, 2023) and [ICRA]AA+ (Stable) by ICRA Limited

by way of its letter dated March 16, 2023. Further, the press release by the rating agencies in relation to the Issue shall not be older than one year from the date of the opening of the Issue. The ratings provided by the Credit Rating Agency may be suspended, withdrawn or revised at any time by the assigning rating agency and should be evaluated independently of any other rating. These ratings are not a recommendation to buy, sell or hold securities and investors should take their own decisions. For details regarding rating letters and rationale for the aforementioned rating, see "Annexure B" beginning on page 373.

Disclaimer clause of India Ratings & Research Pvt Ltd

All credit ratings assigned by India Ratings are subject to certain limitations and disclaimers. Please read these limitations and disclaimers by following this link: https://www.indiaratings.co.in/rating-definitions. In addition, rating definitions and the terms of use of such ratings are available on the agency's public website www.indiaratings.co.in. Published ratings, criteria, and methodologies are available from this site at all times. India Ratings' code of conduct, confidentiality, conflicts of interest, affiliate firewall, compliance, and other relevant policies and procedures are also available from the code of conduct section of this site. (https://www.indiaratings.co.in/rating-definitions) (https://www.indiaratings.co.in).

Users of IRRPL ratings should understand that neither an enhanced factual investigation nor any third-party verification can ensure that all of the information India Ratings relies on in connection with a rating will be accurate and complete. Ultimately, the issuer and its advisers are responsible for the accuracy of the information they provide to India Ratings and to the market in offering documents and other reports. In issuing its ratings India Ratings must rely on the work of experts, including independent auditors with respect to financial statements and attorneys with respect to legal and tax matters. Further, ratings are inherently forward-looking and embody assumptions and predictions about future events that by their nature cannot be verified as facts. As a result, despite any verification of current facts, ratings can be affected by future events or conditions that were not anticipated at the time a rating was issued or affirmed.

Ratings are not a recommendation or suggestion, directly or indirectly, to you or any other person, to buy, sell, make or hold any investment, loan or security or to undertake any investment strategy with respect to any investment, loan or security or any issuer. Ratings do not comment on the adequacy of market price, the suitability of any investment, loan or security for a particular investor (including without limitation, any accounting and/or regulatory treatment), or the tax-exempt nature or taxability of payments made in respect of any investment, loan or security. The Rating Agency shall neither construed to be nor acting under the capacity or nature of an 'expert' as defined under Section 2(38) of the Companies Act, 2013. India Ratings is not your advisor, nor is India Ratings providing to you or any other party any financial advice, or any legal, auditing, accounting, appraisal, valuation or actuarial services. A rating should not be viewed as a replacement for such advice or services. Investors may find India Ratings to be important information, and India Ratings notes that you are responsible for communicating the contents of this letter, and any changes with respect to the rating, to investors.

Disclaimer clause of ICRA Limited

ICRA ratings should not be treated as recommendation to buy, sell or hold the rated debt instruments. ICRA ratings are subject to a process of surveillance, which may lead to revision in ratings. An ICRA rating is a symbolic indicator of ICRA's current opinion on the relative capability of the issuer concerned to timely service debts and obligations, with reference to the instrument rated. Please visit our website www.icra.in or contact any ICRA office for the latest information on ICRA ratings outstanding. All information contained herein has been obtained by ICRA from sources believed by it to be accurate and reliable, including the rated issuer. ICRA however has not conducted any audit of the rated issuer or of the information provided by it. While reasonable care has been taken to ensure that the information herein is true, such information is provided 'as is' without any warranty of any kind, and ICRA in particular, makes no representation or warranty, express or implied, as to the accuracy, timeliness or completeness of any such information. Also, ICRA or any of its group companies may have provided services other than rating to the issuer rated. All information contained herein must be construed solely as statements of opinion, and ICRA shall not be liable for any losses incurred by users from any use of this publication or its contents

Legal Counsel to the Issue

Cyril Amarchand Mangaldas

3rd Floor, Prestige Falcon Towers 19, Brunton Road, Off M.G Road Bengaluru 560 025, Karnataka, India

Tel: +91 80 6792 2000

Banker to our Company

HDFC Bank Limited

Address: 8th Floor, Spencer Plaza, 768 & 769, Anna Salai, Chennai 600 002

Contact Person: Santhosh Kumar Durai

Tel: +91 044-69039288

Email: santhosh.durai@hdfcbank.com

Website: www.hdfcbank.com

CIN No: L65920MH1994PLC080618

Consortium Members

As specified in the relevant Tranche Prospectus for each Tranche Issue.

Bankers to the Issue

Public Issue Account Bank(s)

As specified in the relevant Tranche Prospectus for each Tranche Issue.

Refund Bank(s)

As specified in the relevant Tranche Prospectus for each Tranche Issue.

Sponsor Bank

As specified in the relevant Tranche Prospectus for each Tranche Issue.

Impersonation

As a matter of abundant precaution, attention of the investors is specifically drawn to the provisions of sub-Section (1) of Section 38 of the Companies Act, 2013, relating to punishment for fictitious applications. Section 38(1) of the Companies Act, 2013 provides that:

"Any person who —

- (a) makes or abets making of an application in a fictitious name to a company for acquiring, or subscribing for, its securities; or
- (b) makes or abets making of multiple applications to a company in different names or in different combinations of his name or surname for acquiring or subscribing for its securities; or
- (c) otherwise induces directly or indirectly a company to allot, or register any transfer of, securities to him, or to any other person in a fictitious name,

shall be liable for action under Section 447."

The liability prescribed under Section 447 of the Companies Act 2013 for fraud involving an amount of at least ≥ 10 lakh or 1.00% of the turnover of our Company, whichever is lower, includes imprisonment for a term which shall not be less than six months extending up to 10 years (provided that where the fraud involves public interest, such term shall not be less than three years) and fine of an amount not less than the amount involved in the fraud, extending up to three times of such amount. In case the fraud involves (i) an amount which is less than ≥ 10 lakh or 1.00% of the turnover of our Company, whichever is lower; and (ii) does not involve public interest, then such fraud is punishable with an imprisonment for a term extending up to ≥ 50 lakh or with both.

Minimum subscription

In terms of the SEBI NCS Regulations for an issuer undertaking a public issue of debt securities the minimum subscription for public issue of debt securities shall be 75% of the Base Issue size. If our Company does not receive the minimum subscription of 75% of the Base Issue size, prior to the Issue Closing Date, the entire Application Amount shall be unblocked in the ASBA Accounts of the Applicants within eight Working Days from the Issue Closing Date. In the event the Application Amount has been transferred to the Public Issue Account from the respective ASBA Accounts, such Application Amount shall be refunded from the Refund Account to the relevant ASBA Accounts(s) of the Applicants within eight Working Days from the Issue Closing Date. In the event there is delay in unblocking of funds/refunds, our Company shall be liable to repay the money, with interest at the rate of 15% per annum for the delayed period.

Under Section 39(3) of the Companies Act, 2013 read with Rule 11(2) of the Companies (Prospectus and Allotment of Securities) Rules, 2014 if the stated minimum subscription amount is not received within the specified period, the application money received is to be credited only to the bank account from which the subscription was remitted. To the extent possible, where the required information for making such refunds is available with our Company and/or Registrar, refunds will be made to the account prescribed. However, where our Company and/or Registrar does not have the necessary information for making such refunds, our Company and/or Registrar will follow the guidelines prescribed by SEBI in this regard included in the SEBI Operational Circular.

Underwriting

This Issue will not be underwritten.

Recovery Expense Fund

Our Company has created a recovery expense fund in the manner as specified by SEBI in circular no. SEBI/HO/MIRSD/CRADT/CIR/P/2020/207 dated October 22, 2020 as amended from time to time and Regulation 11 of the SEBI NCS Regulations with the Designated Stock Exchange and informed the Debenture Trustee regarding the creation of such fund. The recovery expense fund may be utilised by Debenture Trustee, in the event of default by our Company under the terms of the Debenture Trust Deed, for taking appropriate legal action to enforce the security.

Arrangers to the Issue

There are no arrangers to the Issue.

Guarantor to the Issue

There are no guarantors to the Issue.

Designated Intermediaries

Self-Certified Syndicate Banks

The list of banks that have been notified by SEBI to act as the SCSBs for the ASBA and UPI Mechanism process is provided on the website of SEBI at www.sebi.gov.in/sebiweb/other/OtherAction.do?doRecognised=yes and www.sebi.gov.in/sebiweb/other/OtherAction.do?doRecognisedFpi=yes&intmId=40 respectively as updated from time to time. For a list of branches of the SCSBs named by the respective SCSBs to receive the ASBA Forms and UPI Mechanism through app/web interface from the Designated Intermediaries, refer to the above-mentioned links.

In relation to Applications submitted to a Members of the Consortium, the list of branches of the SCSBs at the Specified Locations named by the respective SCSBs to receive deposits of Application Forms from the members of the Syndicate is available on the website of the SEBI (www.sebi.gov.in/sebiweb/other/OtherAction. do? doRecognised=yes), or at such other website as may be prescribed by SEBI from time to time. For more information on such branches collecting Application Forms from the Members of the Consortium at Specified Locations, see the website of the SEBI (www.sebi.gov.in/sebiweb/other/OtherAction.do? doRecognised=yes) or any such other website as may be prescribed by SEBI from time to time.

Syndicate SCSB Branches

In relation to ASBA Applications submitted to the Members of the Syndicates or the Trading Members of the Stock Exchanges only in the Specified Cities (Mumbai, Chennai, Kolkata, Delhi, Ahmedabad, Rajkot, Jaipur, Bengaluru, Hyderabad, Pune, Vadodara and Surat), the list of branches of the SCSBs at the Specified Cities named by the respective SCSBs to receive deposits of ASBA Applications from such Members of the Syndicate or the Trading Members of the Stock Exchanges is provided on www.sebi.gov.in or at such other website as may be prescribed by SEBI from time to time. For more information on such branches collecting ASBA Applications from Members of the Syndicate or the Trading Members of the Stock Exchanges only in the Specified Cities, see the above-mentioned web-link.

In relation to Applications submitted under the ASBA process to a Members of the Consortium, the list of branches of the SCSBs at the Specified Cities (Mumbai, Chennai, Kolkata, Delhi, Ahmedabad, Rajkot, Jaipur, Bengaluru, Hyderabad, Pune, Vadodara and Surat, the list of branches of the SCSBs at the Specified Locations named by the respective SCSBs to receive deposits of the ASBA Forms and Application Forms where investors have opted for payment via the UPI Mechanism, from the Members of the Consortium available the website of is www.sebi.gov.in/sebiweb/other/OtherAction.do?doRecognised=yes and updated from time to time. For more information on such branches collecting Bid cum Application Forms from the Consortium at Specified Locations, see the website of SEBI at www.sebi.gov.in/sebiweb/other/OtherAction.do?doRecognised=yes.

Registered Brokers / RTAs / CDPs

In accordance with SEBI Circular No. CIR/CFD/14/2012 dated October 4, 2012 and CIR/CFD/POLICYCELL /11/2015 dated November 10, 2015 and the ASBA Circular, applicants can submit ASBA Forms in the Offer using the stock broker network of the Stock Exchanges, *i.e.*, through the Registered Brokers at the Broker Centres, CDPs at the Designated CDP Locations or the RTAs at the Designated RTA Locations, respective lists of which, including details such as address and telephone number, are available at the websites of the Stock Exchanges at www.bseindia.com and www.nseindia.com.

The list of the Registered Brokers, RTAs and CDPs, eligible to accept Applications in the Issue, including details such as postal and email address, are provided **BSE** telephone number on the websites of the at www.bseindia.com/Markets/PublicIssues/brokercentres_new.aspx?expandable=3 for Registered **Brokers** www.bseindia.com/Static/Markets/PublicIssues/RtaDp.aspx?expandable=6 for RTAs and CDPs, as updated from time to time.

In relation to Applications submitted to the Registered Brokers at the Broker Centres, the list of branches of the SCSBs at the Broker Centres named by the respective SCSBs to receive deposits of the ASBA Forms from the Registered Brokers is available on the website of the SEBI at www.sebi.gov.in and updated from time to time.

For further details, see "Issue Procedure" on page 259.

Utilisation of Issue proceeds

For details on utilisation of Issue proceeds, see "Objects of the Issue" on page 127.

Issue Programme

ISSUE OPENS ON	As specified in relevant Tranche Prospectus
ISSUE CLOSES ON	As specified in relevant Tranche Prospectus
PAY IN DATE	Application Date. The entire Application Amount is payable on Application.
DEEMED DATE OF ALLOTMENT	The date on which the Board of Directors/or Debenture Committee approves the Allotment of the
	NCDs for each Tranche Issue or such date as may be determined by the Board of Directors/ or
	Debenture Committee and notified to the Stock Exchanges. The actual Allotment of NCDs may
	take place on a date other than the Deemed Date of Allotment. All benefits relating to the NCDs
	including interest on NCDs (as specified for each Tranche Issue by way of the relevant Tranche
	Prospectus) shall be available to the NCD Holders from the Deemed Date of Allotment.

Note: This Issue shall remain open for subscription on Working Days from 10 a.m. to 5 p.m.(Indian Standard Time) during the period indicated above, except that this Issue may close on such earlier date or extended date as may be decided by the Board of Directors of our Company or a Debenture Committee, subject to compliance with Regulation 33A of the SEBI NCS Regulations. In the event of an early closure or extension of this Issue, our Company shall ensure that notice of the same is provided to the prospective investors through an advertisement in all the newspapers in which pre-issue advertisement and advertisement for opening or closure of this Issue have been given on or before such earlier or initial date of Issue closure. On the Issue Closing Date, the Application Forms will be accepted only between 10 a.m. and 3 p.m. (Indian Standard Time) and uploaded until 5 p.m. or such extended time as may be permitted by the Stock Exchanges. Further, pending mandate requests for bids placed on the last day of bidding will be validated by 5 p.m. (Indian Standard Time) on one Working Day after the Issue Closing Date. For further details please refer to the chapter titled "Issue Related Information" on page 241 of this Draft Shelf Prospectus.

Applications Forms for the Issue will be accepted only between 10.00 a.m. and 5.00 p.m. (Indian Standard Time) or such extended time as may be permitted by the Stock Exchanges, during the Issue Period as mentioned above on all days between Monday and Friday (both inclusive barring public holiday), (i) by the Consortium or the Trading Members of the Stock Exchanges, as the case maybe, at the centres mentioned in Application Form through the ASBA mode, (ii) directly by the Designated Branches of the SCSBs or (iii) by the centres of the Consortium, sub-brokers or the Trading Members of the Stock Exchanges, as the case maybe, only at the selected cities. Additionally, an Investor may also submit the Application Form through the app or web interface of the Stock Exchange. It is clarified that the Applications not uploaded in the Stock Exchange platform would be rejected.

Due to limitation of time available for uploading the Applications on the Issue Closing Date, Applicants are advised to submit their Application Forms one day prior to the Issue Closing Date and, no later than 3.00 p.m. (Indian Standard Time) on the Issue Closing Date. Applicants are cautioned that in the event a large number of Applications are received on the Issue Closing Date, there may be some Applications which are not uploaded due to lack of sufficient time to upload. Such Applications that cannot be uploaded will not be considered for allocation under the Issue. Application Forms will only be accepted on Working Days during the Issue Period. Neither our Company, nor the Lead Manager, nor any Member of the Syndicate, Registered Brokers at the Broker Centres, CDPs at the Designated CDP Locations or the RTAs at the Designated RTA Locations or designated branches of SCSBs are liable for any failure in uploading the Applications due to failure in any software/hardware systems or otherwise. As per the SEBI Operational Circular, the allotment in this Issue is required to be made on the basis of date of upload of each application into the electronic book of the Stock Exchanges. However, from the date of oversubscription and thereafter, the allotments will be made to the applicants on proportionate basis.

CAPITAL STRUCTURE

Details of share capital

The following table lays down details of our authorised, issued, subscribed and paid-up share capital and securities premium account as on December 31, 2022:

(In ₹, except for share data)

Particulars	Amount in (₹)
AUTHORISED SHARE CAPITAL	
1,20,00,00,000 Equity Shares of face value of ₹ 2 each	2,40,00,00,000
5,00,00,000 Preference Shares of face value of ₹ 100 each	5,00,00,00,000
TOTAL	7,40,00,00,000
ISSUED SHARE CAPITAL	
82,24,89,986 Equity Shares of face value of ₹ 2 each	1,64,49,79,972
TOTAL	1,64,49,79,972
SUBSCRIBED AND PAID-UP SHARE CAPITAL*	
82,18,06,216 Equity Shares of face value of ₹ 2 each	1,64,36,12,432
TOTAL	1,64,36,12,432
Committies Describes Account	20.05.01.42.092.24
Securities Premium Account	29,05,91,42,983.24

^{*}Pursuant to forfeiture of 6,54,500 shares (₹1 per share) aggregating to ₹ 6,54,500

Note: There will be no change in the capital structure and securities premium account due to the Issue and allotment of the NCDs.

1. Details of change in authorised share capital of our company as on December 31, 2022, for last three years:

There is no change in authorised share capital of our Company as on December 31, 2022, for the last three years.

2. Share capital history of our Company for the last three years

a. Details of Equity Share capital

The history of the paid-up Equity Share capital of our Company as on December 31, 2022, for the last three years is set forth below:

Date of Allotment	Number of Equity	Face Value		Consideration (cash, other	Nature of Allotment				
	Shares	(₹)	(₹)	than cash, etc.)		Number of Equity Shares	Equity Share capital (in ₹)	Equity Shares Premium (in ₹)	
January 31, 2020	2,81,25,000	2	320	Cash	Qualified Institutional Placement		1,62,00,02,210	25,63,63,88,576	
February 5, 2020	18,495	2	37.52	Cash	Allotment of Equity Shares pursuant to exercise of stock options under ESOP 2007 ⁽²⁾		1,62,00,39,200	25,63,70,45,518.40	
	275	2	261.94	Cash	Allotment of Equity Shares pursuant to exercise of stock options under ESOP 2016 ⁽³⁾		1,62,00,39,750	25,63,71,17,001.90	
	42,160	2	202	Cash	Allotment of Equity Shares		1,62,01,24,070	25,64,55,49,001.90	

Date of Allotment	Number of Equity	Face Value		Consideration (cash, other	Nature of Allotment	Cumulative			
	Shares	(₹)	(₹)	than cash, etc.)	- Content	Number of Equity Shares	Equity Share capital (in ₹)	Equity Shares Premium (in ₹)	
					pursuant to exercise of stock options under ESOP 2016 ⁽⁴⁾				
February 28, 2020	54,100	2	202	Cash	Allotment of Equity Shares pursuant to exercise of stock options under ESOP 2016 ⁽⁵⁾		1,62,02,32,270	25,65,63,69,001.90	
March 7, 2020	93,45,794	2	321	Cash	Preferential Allotment ⁽⁶⁾	81,94,61,929	1,63,89,23,858	28,63,76,77,287.90	
March 20, 2020	5,500	2	32.51	Cash	Allotment of Equity Shares pursuant to exercise of stock options under ESOP 2007 ⁽⁷⁾		1,63,89,34,858	28,63,78,45,092.90	
	1,10,330	2	202	Cash	Allotment of Equity Shares pursuant to exercise of stock options under ESOP 2016 ⁽⁸⁾		1,63,91,55,518	28,65,99,11,092.90	
April 15, 2020	5,000	2	37.52	Cash	Allotment of Equity Shares pursuant to exercise of stock options under ESOP 2007 ⁽⁹⁾		1,63,91,65,518	28,56,79,41,003.31*	
	5,000	2	202	Cash	Allotment of Equity Shares pursuant to exercise of stock options under ESOP 2016 ⁽¹⁰⁾		1,63,91,75,518	28,56,89,41,003.31	

Date of Allotment	Number of Equity		Issue Price	Consideration (cash, other	Nature of Allotment		Cumulat	ive
	Shares	(₹)	(₹)	than cash, etc.)		Number of Equity Shares	Equity Share capital (in ₹)	Equity Shares Premium (in ₹)
May 7, 2020	10,000	2	32.51	Cash	Allotment of Equity Shares pursuant to exercise of stock options under ESOP 2007 ⁽¹¹⁾		1,63,91,95,518	28,56,92,46,103.31
June 3, 2020	3,000	2	37.52	Cash	Allotment of Equity Shares pursuant to exercise of stock options under ESOP 2007 ⁽¹²⁾		1,63,92,01,518	28,56,93,52,663.31
September 8, 2020	4,000	2	37.52	Cash	Allotment of Equity Shares pursuant to exercise of stock options under ESOP 2007 ⁽¹³⁾		1,63,92,09,518	28,56,94,94,743.31
	10,000	2	30.91	Cash	Allotment of Equity Shares pursuant to exercise of stock options under ESOP 2007 ⁽¹⁴⁾		1,63,92,29,518	28,56,97,83,843.31
	23,400	2	202	Cash	Allotment of Equity Shares pursuant to exercise of stock options under ESOP 2016 ⁽¹⁵⁾		1,63,92,76,318	28,57,44,63,843.31
September 21, 2020	9,200	2	202	Cash	Allotment of Equity Shares pursuant to exercise of stock options under ESOP 2016 ⁽¹⁶⁾		1,63,92,94,718	28,57,63,03,843.31

Date of Allotment	Number of Equity		Issue Price	Consideration (cash, other	Nature of Allotment		Cumulat	ive
	Shares	(₹)	(₹)	than cash, etc.)		Number of Equity Shares	Equity Share capital (in ₹)	Equity Shares Premium (in ₹)
October 29, 2020	4,880	2	30.91	Cash	Allotment of Equity Shares pursuant to exercise of stock options under ESOP 2007 ⁽¹⁷⁾		1,63,93,04,478	28,57,64,44,924.11
	5,000	2	202	Cash	Allotment of Equity Shares pursuant to exercise of stock options under ESOP 2016 ⁽¹⁸⁾		1,63,93,14,478	28,57,74,44,924.11
November 24, 2020	10,000	2	202	Cash	Allotment of Equity Shares pursuant to exercise of stock options under ESOP 2016 ⁽¹⁹⁾		1,63,93,34,478	28,57,94,44,924.11
December 17, 2020	3,000	2	202	Cash	Allotment of Equity Shares pursuant to exercise of stock options under ESOP 2016 ⁽²⁰⁾		1,63,93,40,478	28,58,00,44,924.11
	8,980	2	278.01	Cash	Allotment of Equity Shares pursuant to exercise of stock options under ESOP 2016 ⁽²¹⁾		1,63,93,58,438	28,58,25,23,493.91
January 12, 2021	5,000	2	37.52	Cash	Allotment of Equity Shares pursuant to exercise of stock options under ESOP 2007 ⁽²²⁾		1,63,93,68,438	28,58,27,01,093.91

Date of Allotment	nt Number of Face Equity Value		Face Issue Value Price	Consideration (cash, other	Nature of Allotment	Cumulative			
	Shares	(₹)	(₹)	than cash, etc.)	Anothen	Number of Equity Shares	Equity Share capital (in ₹)	Equity Shares Premium (in ₹)	
	26,300	2	202	Cash	Allotment of Equity Shares pursuant to exercise of stock options under ESOP 2016 ⁽²³⁾		1,63,94,21,038	28,58,79,61,093.91	
	4,580	2	316	Cash	Allotment of Equity Shares pursuant to exercise of stock options under ESOP 2016 ⁽²⁴⁾		1,63,94,30,198	28,58,93,99,213.91	
February 1, 2021	6,120	2	37.52	Cash	Allotment of Equity Shares pursuant to exercise of stock options under ESOP 2007 ⁽²⁵⁾		1,63,94,42,438	28,58,96,16,596.31	
	1,500	2	202	Cash	Allotment of Equity Shares pursuant to exercise of stock options under ESOP 2016 ⁽²⁶⁾		1,63,94,45,438	28,58,99,16,596.31	
February 26, 2021	6,300	2	30.91	Cash	Allotment of Equity Shares pursuant to exercise of stock options under ESOP 2007 ⁽²⁷⁾		1,63,94,58,038	28,59,00,98,729.31	
	10,600	2	317.50	Cash	Allotment of Equity Shares pursuant to exercise of stock options under ESOP 2016 ⁽²⁸⁾		1,63,94,79,238	28,59,34,43,029.31	

Date of Allotment	Number of Equity		Issue Price	Consideration (cash, other	Nature of Allotment		Cumulat	ive
	Shares	(₹)	(₹)	than cash, etc.)		Number of Equity Shares	Equity Share capital (in ₹)	Equity Shares Premium (in ₹)
	3,000	2	299.46	Cash	Allotment of Equity Shares pursuant to exercise of stock options under ESOP 2016 ⁽²⁹⁾		1,63,94,85,238	28,59,43,35,409.31
	75,450	2	202	Cash	Allotment of Equity Shares pursuant to exercise of stock options under ESOP 2016 ⁽³⁰⁾		1,63,96,36,138	28,60,94,25,409.31
	34,400	2	261.94	Cash	Allotment of Equity Shares pursuant to exercise of stock options under ESOP 2016 ⁽³¹⁾		1,63,97,04,938	28,61,83,67,345.31
March 6, 2021	25,000	2	253.70	Cash	Allotment of Equity Shares pursuant to exercise of stock options under ESOP 2016 ⁽³²⁾		1,63,97,54,938	28,62,46,59,845.31
	20,980	2	316	Cash	Allotment of Equity Shares pursuant to exercise of stock options under ESOP 2016 ⁽³³⁾		1,63,97,96,898	28,63,12,47,565.31
	2,500	2	261.94	Cash	Allotment of Equity Shares pursuant to exercise of stock options under ESOP 2016 ⁽³⁴⁾		1,63,98,01,898	28,63,18,97,415.31

Date of Allotment	Number of Equity		Issue Price		Nature of Allotment		Cumulat	ive
	Shares	(₹)	(₹)	than cash, etc.)		Number of Equity Shares	Equity Share capital (in ₹)	Equity Shares Premium (in ₹)
	34,700	2	202	Cash	Allotment of Equity Shares pursuant to exercise of stock options under ESOP 2016 ⁽³⁵⁾		1,63,98,71,298	28,63,88,37,415.31
	17,960	2	312.47	Cash	Allotment of Equity Shares pursuant to exercise of stock options under ESOP 2016 ⁽³⁶⁾		1,63,99,07,218	28,64,44,13,456.51
March 17, 2021	66,600	2	202	Cash	Allotment of Equity Shares pursuant to exercise of stock options under ESOP 2016 ⁽³⁷⁾		1,64,00,40,418	28,65,77,33,456.51
	8,300	2	278.01	Cash	Allotment of Equity Shares pursuant to exercise of stock options under ESOP 2016 ⁽³⁸⁾		1,64,00,57,018	28,66,00,24,339.51
March 31, 2021	1,620	2	202	Cash	Allotment of Equity Shares pursuant to exercise of stock options under ESOP 2016 ⁽³⁹⁾		1,64,00,60,258	28,66,03,48,339.51
	5,000	2	32.51	Cash	Allotment of Equity Shares pursuant to exercise of stock options under ESOP 2007 ⁽⁴⁰⁾		1,64,00,70,258	28,66,05,00,889.51

Date of Allotment	Number of Equity		Issue Price		Nature of Allotment		Cumulat	ive
	Shares	(₹)	(₹)	than cash, etc.)		Number of Equity Shares	Equity Share capital (in ₹)	Equity Shares Premium (in ₹)
April 21, 2021	8,980	2	278.01	Cash	Allotment of Equity Shares pursuant to exercise of stock options under ESOP 2016 ⁽⁴¹⁾		1,64,00,88,218	28,66,29,79,459.31
	6,000	2	202	Cash	Allotment of Equity Shares pursuant to exercise of stock options under ESOP 2016 ⁽⁴²⁾		1,64,01,00,218	28,66,41,79,459.31
	10,240	2	32.51	Cash	Allotment of Equity Shares pursuant to exercise of stock options under ESOP 2007 ⁽⁴³⁾		1,64,01,20,698	28,66,44,91,881.71
May 18, 2021	980	2	316	Cash	Allotment of Equity Shares pursuant to exercise of stock options under ESOP 2016 ⁽⁴⁴⁾		1,64,01,22,658	28,66,47,99,601.71
	11,400	2	202	Cash	Allotment of Equity Shares pursuant to exercise of stock options under ESOP 2016 ⁽⁴⁵⁾		1,64,01,45,458	28,66,70,79,601.71
June 1, 2021	32,900	2	202	Cash	Allotment of Equity Shares pursuant to exercise of stock options under ESOP 2016 ⁽⁴⁶⁾		1,64,02,11,258	28,67,36,59,601.71

Date of Allotment	Number of Equity		e Issue e Price	Consideration (cash, other	Nature of Allotment	Cumulative			
	Shares	(₹)	(₹)	than cash, etc.)		Number of Equity Shares	Equity Share capital (in ₹)	Equity Shares Premium (in ₹)	
	18,100	2	253.70	Cash	Allotment of Equity Shares pursuant to exercise of stock options under ESOP 2016 ⁽⁴⁷⁾		1,64,02,47,458	28,67,82,15,371.71	
	2,500	2	316	Cash	Allotment of Equity Shares pursuant to exercise of stock options under ESOP 2016 ⁽⁴⁸⁾		1,64,02,52,458	28,67,90,00,371.71	
June 15, 2021	7,000	2	253.70	Cash	Allotment of Equity Shares pursuant to exercise of stock options under ESOP 2016 ⁽⁴⁹⁾		1,64,02,66,458	28,68,07,62,271.71	
	92,600	2	202	Cash	Allotment of Equity Shares pursuant to exercise of stock options under ESOP 2016 ⁽⁵⁰⁾		1,64,04,51,658	28,69,92,82,271.71	
	6,940	2	157.90	Cash	Allotment of Equity Shares pursuant to exercise of stock options under ESOP 2016 ⁽⁵¹⁾		1,64,04,65,538	28,70,03,64,217.71	
June 30, 2021	4,500	2	202	Cash	Allotment of Equity Shares pursuant to exercise of stock options under ESOP 2016 ⁽⁵²⁾		1,64,04,74,538	28,70,12,64,217.71	

Date of Allotment	Number of Equity		Issue Price	Consideration (cash, other	Nature of Allotment	Cumulative		Equity Shares Premium (in ₹) 28,70,15,41,087.71 28,70,38,75,348.91 28,70,91,73,638.71 28,74,52,88,638.71		
	Shares	(₹)	(₹)	than cash, etc.)		Number of Equity Shares	Equity Share capital (in ₹)			
	1,100	2	253.70	Cash	Allotment of Equity Shares pursuant to exercise of stock options under ESOP 2016 ⁽⁵³⁾		1,64,04,76,738	28,70,15,41,087.71		
	8,980	2	261.94	Cash	Allotment of Equity Shares pursuant to exercise of stock options under ESOP 2016 ⁽⁵⁴⁾		1,64,04,94,698	28,70,38,75,348.91		
	8,980	2	278.01	Cash	Allotment of Equity Shares pursuant to exercise of stock options under ESOP 2016 ⁽⁵⁵⁾		1,64,05,12,658	28,70,63,53,918.71		
	8,980	2	316	Cash	Allotment of Equity Shares pursuant to exercise of stock options under ESOP 2016 ⁽⁵⁶⁾		1,64,05,30,618	28,70,91,73,638.71		
August 2, 2021	22,000	2	202	Cash	Allotment of Equity Shares pursuant to exercise of stock options under ESOP 2016 ⁽⁵⁷⁾		1,64,05,74,618	28,71,35,73,638.71		
August 11, 2021	1,58,575	2	202	Cash	Allotment of Equity Shares pursuant to exercise of stock options under ESOP 2016 ⁽⁵⁸⁾		1,64,08,91,768	28,74,52,88,638.71		

Date of Allotment	Number of Equity		Issue Price	Consideration (cash, other	Nature of Allotment		Cumulat	ive
	Shares	(₹)	(₹)	than cash, etc.)		Number of Equity Shares	Equity Share capital (in ₹)	Equity Shares Premium (in ₹)
	17,320	2	253.70	Cash	Allotment of Equity Shares pursuant to exercise of stock options under ESOP 2016 ⁽⁵⁹⁾	82,04,63,204	1,64,09,26,408	28,74,96,48,082.71
	1,885	2	261.94	Cash	Allotment of Equity Shares pursuant to exercise of stock options under ESOP 2016 ⁽⁶⁰⁾	82,04,65,089	1,64,09,30,178	28,75,01,38,069.61
	10,000	2	278.01	Cash	Allotment of Equity Shares pursuant to exercise of stock options under ESOP 2016 ⁽⁶¹⁾	82,04,75,089	1,64,09,50,178	28,75,28,98,169.61
	1,900	2	316	Cash	Allotment of Equity Shares pursuant to exercise of stock options under ESOP 2016 ⁽⁶²⁾		1,64,09,53,978	28,75,34,94,769.61
	1,905	2	157.90	Cash	Allotment of Equity Shares pursuant to exercise of stock options under ESOP 2016 ⁽⁶³⁾		1,64,09,57,788	28,75,37,91,759.11
	2,000	2	299.46	Cash	Allotment of Equity Shares pursuant to exercise of stock options under ESOP 2016 ⁽⁶⁴⁾		1,64,09,61,788	28,75,43,86,679.11

Date of Allotment	Number of Equity		Issue Price	Consideration (cash, other	Nature of Allotment		Cumulat	ive
	Shares	(₹)	(₹)	than cash, etc.)		Number of Equity Shares	Equity Share capital (in ₹)	Equity Shares Premium (in ₹)
	8,580	2	30.91	Cash	Allotment of Equity Shares pursuant to exercise of stock options under ESOP 2007 ⁽⁶⁵⁾		1,64,09,78,948	28,75,46,34,726.91
August 31, 2021	1,28,990	2	202	Cash	Allotment of Equity Shares pursuant to exercise of stock options under ESOP 2016 ⁽⁶⁶⁾		1,64,12,36,928	28,78,04,32,726.91
	27,480	2	278.01	Cash	Allotment of Equity Shares pursuant to exercise of stock options under ESOP 2016 ⁽⁶⁷⁾		1,64,12,91,888	28,78,80,17,481.71
	2,500	2	157.90	Cash	Allotment of Equity Shares pursuant to exercise of stock options under ESOP 2016 ⁽⁶⁸⁾		1,64,12,96,888	28,78,84,07,231.71
September 22, 2021	35,920	2	278.01	Cash	Allotment of Equity Shares pursuant to exercise of stock options under ESOP 2016 ⁽⁶⁹⁾		1,64,13,68,728	28,79,83,21,510.91
	12,000	2	202	Cash	Allotment of Equity Shares pursuant to exercise of stock options under ESOP 2016 ⁽⁷⁰⁾		1,64,13,92,728	28,80,07,21,510.91

Date of Allotment	Number of Equity		Issue Price	Consideration (cash, other	Nature of Allotment		Cumulat	ive
	Shares	(₹)	(₹)	than cash, etc.)		Number of Equity Shares	Equity Share capital (in ₹)	Equity Shares Premium (in ₹)
October 13, 2021	19,440	2	157.90	Cash	Allotment of Equity Shares pursuant to exercise of stock options under ESOP 2016 ⁽⁷¹⁾		1,64,14,31,608	28,80,37,52,206.91
	1,250	2	202	Cash	Allotment of Equity Shares pursuant to exercise of stock options under ESOP 2016 ⁽⁷²⁾		1,64,14,34,108	28,80,40,02,206.91
November 12, 2021	24,335	2	202	Cash	Allotment of Equity Shares pursuant to exercise of stock options under ESOP 2016 ⁽⁷³⁾		1,64,14,82,778	28,80,88,69,206.91
	17,960	2	278.01	Cash	Allotment of Equity Shares pursuant to exercise of stock options under ESOP 2016 ⁽⁷⁴⁾		1,64,15,18,698	28,81,38,26,346.51
	6,480	2	261.94	Cash	Allotment of Equity Shares pursuant to exercise of stock options under ESOP 2016 ⁽⁷⁵⁾		1,64,15,31,658	28,81,55,10,757.71
December 4, 2021	64,590	2	202	Cash	Allotment of Equity Shares pursuant to exercise of stock options under ESOP 2016 ⁽⁷⁶⁾		1,64,16,60,838	28,82,84,28,757.71

Date of Allotment	Number of Equity		Issue Price		Nature of Allotment		Cumulat	ive
	Shares	(₹)	(₹)	than cash, etc.)		Number of Equity Shares	Equity Share capital (in ₹)	Equity Shares Premium (in ₹)
	24,930	2	261.94	Cash	Allotment of Equity Shares pursuant to exercise of stock options under ESOP 2016 ⁽⁷⁷⁾		1,64,17,10,698	28,83,49,09,061.91
	11,000	2	248.20	Cash	Allotment of Equity Shares pursuant to exercise of stock options under ESOP 2016 ⁽⁷⁸⁾		1,64,17,32,698	28,83,76,17,261.91
	9,650	2	253.70	Cash	Allotment of Equity Shares pursuant to exercise of stock options under ESOP 2016 ⁽⁷⁹⁾		1,64,17,51,998	28,84,00,46,166.91
	30,400	2	316	Cash	Allotment of Equity Shares pursuant to exercise of stock options under ESOP 2016 ⁽⁸⁰⁾		1,64,18,12,798	28,84,95,91,766.91
December 21, 2021	10,000	2	202	Cash	Allotment of Equity Shares pursuant to exercise of stock options under ESOP 2016 ⁽⁸¹⁾		1,64,18,32,798	28,85,15,91,766.91
	8,500	2	253.70	Cash	Allotment of Equity Shares pursuant to exercise of stock options under ESOP 2016 ⁽⁸²⁾		1,64,18,49,798	28,85,37,31,216.91

Date of Allotment	Number of Equity		Issue Price	Consideration (cash, other	Nature of Allotment		Cumulat	ive
	Shares	(₹)	(₹)	than cash, etc.)		Number of Equity Shares	Equity Share capital (in ₹)	Equity Shares Premium (in ₹)
	4,980	2	316	Cash	Allotment of Equity Shares pursuant to exercise of stock options under ESOP 2016 ⁽⁸³⁾		1,64,18,59,758	28,85,52,94,936.91
	15,772	2	248.20	Cash	Allotment of Equity Shares pursuant to exercise of stock options under ESOP 2016 ⁽⁸⁴⁾		1,64,18,91,302	28,85,91,78,003.31
December 30, 2021	8,200	2	202	Cash	Allotment of Equity Shares pursuant to exercise of stock options under ESOP 2016 ⁽⁸⁵⁾		1,64,19,07,702	28,86,08,18,003.31
	2,000	2	253.70	Cash	Allotment of Equity Shares pursuant to exercise of stock options under ESOP 2016 ⁽⁸⁶⁾		1,64,19,11,702	28,86,13,21,403.31
	2,000	2	316	Cash	Allotment of Equity Shares pursuant to exercise of stock options under ESOP 2016 ⁽⁸⁷⁾		1,64,19,15,702	28,86,19,49,403.31
	13,500	2	157.90	Cash	Allotment of Equity Shares pursuant to exercise of stock options under ESOP 2016 ⁽⁸⁸⁾		1,64,19,42,702	28,86,40,54,053.31

Date of Allotment	Number of Equity		Issue Price	Consideration (cash, other	Nature of Allotment		Cumulat	ive
	Shares	(₹)	(₹)	than cash, etc.)		Number of Equity Shares	Equity Share capital (in ₹)	Equity Shares Premium (in ₹)
February 1, 2022	500	2	202	Cash	Allotment of Equity Shares pursuant to exercise of stock options under ESOP 2016 ⁽⁸⁹⁾		1,64,19,43,702	28,86,41,54,053.31
February 21, 2022	6,430	2	253.70	Cash	Allotment of Equity Shares pursuant to exercise of stock options under ESOP 2016 ⁽⁹⁰⁾		1,64,19,56,562	28,86,57,72,484.31
March 7, 2022	17,000	2	202	Cash	Allotment of Equity Shares pursuant to exercise of stock options under ESOP 2016 ⁽⁹¹⁾		1,64,19,90,562	28,86,91,72,484.31
March 19, 2022	42,400	2	261.94	Cash	Allotment of Equity Shares pursuant to exercise of stock options under ESOP 2016 ⁽⁹²⁾		1,64,20,75,362	28,88,01,93,940.31
	2,000	2	202	Cash	Allotment of Equity Shares pursuant to exercise of stock options under ESOP 2016 ⁽⁹³⁾		1,64,20,79,362	28,88,05,93,940.31
	1,000	2	299.46	Cash	Allotment of Equity Shares pursuant to exercise of stock options under ESOP 2016 ⁽⁹⁴⁾		1,64,20,81,362	28,88,08,91,400.31

Date of Allotment	Number of Equity	Face Value	Issue Price	(cash, other	Nature of Allotment		Cumulat	ive
	Shares	(₹)	(₹)	than cash, etc.)		Number of Equity Shares	Equity Share capital (in ₹)	Equity Shares Premium (in ₹)
March 31, 2022	26,940	2	278.01	Cash	Allotment of Equity Shares pursuant to exercise of stock options under ESOP 2016 ⁽⁹⁵⁾		1,64,21,35,242	28,88,83,27,109.71
	4,200	2	202	Cash	Allotment of Equity Shares pursuant to exercise of stock options under ESOP 2016 ⁽⁹⁶⁾		1,64,21,43,642	28,88,91,67,109.71
May 20, 2022	13,470	2	278.01	Cash	Allotment of Equity Shares pursuant to exercise of stock options under ESOP 2016 ⁽⁹⁷⁾		1,64,21,70,582	28,89,28,84,964.41
	74,030	2	202	Cash	Allotment of Equity Shares pursuant to exercise of stock options under ESOP 2016 ⁽⁹⁸⁾		1,64,23,18,642	28,90,76,90,964.41
	30,000	2	299.46	Cash	Allotment of Equity Shares pursuant to exercise of stock options under ESOP 2016 ⁽⁹⁹⁾		1,64,23,78,642	28,91,66,14,764.41
	8,480	2	261.94	Cash	Allotment of Equity Shares pursuant to exercise of stock options under ESOP 2016 ⁽¹⁰⁰⁾		1,64,23,95,602	28,91,88,19,055.61

Date of Allotment	Number of Equity		Issue Price	Consideration (cash, other	Nature of Allotment		Cumulat	ive
	Shares	(₹)	(₹)	than cash, etc.)		Number of Equity Shares	Equity Share capital (in ₹)	Equity Shares Premium (in ₹)
	5,000	2	253.70	Cash	Allotment of Equity Shares pursuant to exercise of stock options under ESOP 2016 ⁽¹⁰¹⁾		1,64,24,05,602	28,92,00,77,555.61
June 10, 2022	11,450	2	261.94	Cash	Allotment of Equity Shares pursuant to exercise of stock options under ESOP 2016 ⁽¹⁰²⁾		1,64,24,28,502	28,92,30,53,868.61
	55,350	2	202	Cash	Allotment of Equity Shares pursuant to exercise of stock options under ESOP 2016 ⁽¹⁰³⁾		1,64,25,39,202	28,93,41,23,868.61
	5,000	2	253.70	Cash	Allotment of Equity Shares pursuant to exercise of stock options under ESOP 2016 ⁽¹⁰⁴⁾		1,64,25,49,202	28,93,53,82,368.61
	18,430	2	278.01	Cash	Allotment of Equity Shares pursuant to exercise of stock options under ESOP 2016 ⁽¹⁰⁵⁾		1,64,25,86,062	28,94,04,69,232.91
	28,500	2	157.90	Cash	Allotment of Equity Shares pursuant to exercise of stock options under ESOP 2016 ⁽¹⁰⁶⁾		1,64,26,43,062	28,94,49,12,382.91

Date of Allotment	Number of Equity	Face Value	Issue Price	Consideration (cash, other	Nature of Allotment		Cumulat	ive
	Shares	(₹)	(₹)	than cash, etc.)		Number of Equity Shares	Equity Share capital (in ₹)	Equity Shares Premium (in ₹)
June 20, 2022	1,03,320	2	202	Cash	Allotment of Equity Shares pursuant to exercise of stock options under ESOP 2016 ⁽¹⁰⁷⁾		1,64,28,49,702	28,96,55,76,382.91
	30,000	2	299.46	Cash	Allotment of Equity Shares pursuant to exercise of stock options under ESOP 2016 ⁽¹⁰⁸⁾		1,64,29,09,702	28,97,45,00,182.91
	8,600	2	261.94	Cash	Allotment of Equity Shares pursuant to exercise of stock options under ESOP 2016 ⁽¹⁰⁹⁾		1,64,29,26,902	28,97,67,35,666.91
June 23, 2022	33,500	2	202	Cash	Allotment of Equity Shares pursuant to exercise of stock options under ESOP 2016 ⁽¹¹⁰⁾		1,64,29,93,902	28,98,34,35,666.91
July 21, 2022	7,400	2	202	Cash	Allotment of Equity Shares pursuant to exercise of stock options under ESOP 2016 ⁽¹¹¹⁾		1,64,30,08,702	28,98,49,15,666.91
	4,500	2	157.90	Cash	Allotment of Equity Shares pursuant to exercise of stock options under ESOP 2016 ⁽¹¹²⁾		1,64,30,17,702	28,98,56,17,216.91

Date of Allotment	Number of Equity				Nature of Allotment		Cumulat	ive
	Shares	(₹)	(₹)	than cash, etc.)		Number of Equity Shares	Equity Share capital (in ₹)	Equity Shares Premium (in ₹)
August 12, 2022	7,350	2	202	Cash	Allotment of Equity Shares pursuant to exercise of stock options under ESOP 2016 ⁽¹¹³⁾		1,64,30,32,402	28,98,70,87,216.91
	30,000	2	299.46	Cash	Allotment of Equity Shares pursuant to exercise of stock options under ESOP 2016 ⁽¹¹⁴⁾		1,64,30,92,402	28,99,60,11,016.91
	1,630	2	261.94	Cash	Allotment of Equity Shares pursuant to exercise of stock options under ESOP 2016 ⁽¹¹⁵⁾		1,64,30,95,662	28,99,64,34,719.11
August 31, 2022	39,550	2	202	Cash	Allotment of Equity Shares pursuant to exercise of stock options under ESOP 2016 ⁽¹¹⁶⁾		1,64,31,74,762	29,00,43,44,719.11
	4,940	2	580.30	Cash	Allotment of Equity Shares pursuant to exercise of stock options under ESOP 2016 ⁽¹¹⁷⁾		1,64,31,84,642	29,00,72,01,521.11
September 20, 2022	16,000	2	253.70	Cash	Allotment of Equity Shares pursuant to exercise of stock options under ESOP 2016 ⁽¹¹⁸⁾		1,64,32,16,642	29,01,12,28,721.11

Date of Allotment	Number of Equity		Issue Price	Consideration (cash, other	Nature of Allotment		Cumulat	ive
	Shares	(₹)	(₹)	than cash, etc.)		Number of Equity Shares	Equity Share capital (in ₹)	Equity Shares Premium (in ₹)
	1,250	2	202	Cash	Allotment of Equity Shares pursuant to exercise of stock options under ESOP 2016 ⁽¹¹⁹⁾		1,64,32,19,142	29,01,14,78,721.11
October 22, 2022	2,440	2	157.90	Cash	Allotment of Equity Shares pursuant to exercise of stock options under ESOP 2016 ⁽¹²⁰⁾		1,64,32,24,022	29,01,18,59,117.11
	5,000	2	261.94	Cash	Allotment of Equity Shares pursuant to exercise of stock options under ESOP 2016 ⁽¹²¹⁾		1,64,32,34,022	29,01,31,58,817.11
	27,000	2	202	Cash	Allotment of Equity Shares pursuant to exercise of stock options under ESOP 2016 ⁽¹²²⁾		1,64,32,88,022	29,01,85,58,817.11
	4,050	2	253.70	Cash	Allotment of Equity Shares pursuant to exercise of stock options under ESOP 2016 ⁽¹²³⁾		1,64,32,96,122	29,01,95,78,202.11
	1,900	2	278.01	Cash	Allotment of Equity Shares pursuant to exercise of stock options under ESOP 2016 ⁽¹²⁴⁾		1,64,32,99,922	29,02,01,02,621.11

Date of Allotment	Number of Equity Shares		Issue Price (₹)	Consideration (cash, other than cash, etc.)	Nature of Allotment	Cumulative		
						Number of Equity Shares	Equity Share capital (in ₹)	Equity Shares Premium (in ₹)
November 24, 2022 December 14, 2022	13,100	2	261.94	Cash	Allotment of Equity Shares pursuant to exercise of stock options under ESOP 2016 ⁽¹²⁵⁾		1,64,33,26,122	29,02,35,07,835.11
	13,825	2	202	Cash	Allotment of Equity Shares pursuant to exercise of stock options under ESOP 2016 ⁽¹²⁶⁾		1,64,33,53,772	29,02,62,72,835.11
	6,940	2	157.90	Cash	Allotment of Equity Shares pursuant to exercise of stock options under ESOP 2016 ⁽¹²⁷⁾		1,64,33,67,652	29,02,73,54,781.11
	2,380	2	316	Cash	Allotment of Equity Shares pursuant to exercise of stock options under ESOP 2016 ⁽¹²⁸⁾		1,64,33,72,412	29,02,81,02,101.11
	7,900	2	202	Cash	Allotment of Equity Shares pursuant to exercise of stock options under ESOP 2016 ⁽¹²⁹⁾		1,64,33,88,212	29,02,96,82,101.11
	26,940	2	312.47	Cash	Allotment of Equity Shares pursuant to exercise of stock options under ESOP 2016 ⁽¹³⁰⁾		1,64,34,42,092	29,03,80,46,162.91

Date of Allotment	Number of Equity Shares	Face Value (₹)		Consideration (cash, other than cash, etc.)	Nature of Allotment	Cumulative		
						Number of Equity Shares	Equity Share capital (in ₹)	Equity Shares Premium (in ₹)
	38,030	2	278.01	Cash	Allotment of Equity Shares pursuant to exercise of stock options under ESOP 2016 ⁽¹³¹⁾		1,64,35,18,152	29,04,85,42,823.21
	4,840	2	316	Cash	Allotment of Equity Shares pursuant to exercise of stock options under ESOP 2016 ⁽¹³²⁾		1,64,35,27,832	29,05,00,62,583.21
December 21, 2022	30,300	2	202	Cash	Allotment of Equity Shares pursuant to exercise of stock options under ESOP 2016 ⁽¹³³⁾		1,64,35,88,432	29,05,61,22,583.21
	12,000	2	253.70	Cash	Allotment of Equity Shares pursuant to exercise of stock options under ESOP 2016 ⁽¹³⁴⁾		1,64,36,12,432	29,05,91,42,983.21

^{*} Sum of ₹ 9,21,47,689.59 was utilized for qualified institutional placement and preferential issue in the Financial Year 2020.

Allotment of 68,59,687 Equity Shares to Government of Singapore; 15,77,813 Equity Shares to Monetary Authority of Singapore; 10,93,750 Equity Shares to HDFC Life Insurance Company Limited; 7,81,250 Equity Shares to Kuwait Investment Authority Fund F239; 9,37,500 Equity Shares to Morgan Stanley Asia (Singapore) PTI-ODI; 6,25,000 Equity Shares to Motilal Oswal Midcap 30 Fund; 1,14,094 Equity Shares to Key Square Master Fund II LP; 3,54,656 Equity Shares to Key Square Master Fund LP; 4,68,750 Equity Shares to Kuwait Investment Authority Fund 223; 62,500 Equity Shares to Sundaram Mutual Fund A/C Sundaram Financial Services Opportunities Fund; 4,06,250 Equity Shares to Sundaram Mutual Fund A/c Sundaram Large and Mid Cap Fund; 4,68,750 Equity Shares to ICICI Prudential Life Insurance Company Limited; 1,56,250 Equity Shares to Aurigin Master Fund Limited; 1,56,250 Equity Shares to Edelweiss Trusteeship Co Ltd AC-Edelweiss MF AC-Edelweiss Balance Advantage Fund; 3,75,016 Equity Shares to DSP Midcap Fund; 99,994 Equity Shares to DSP Core Fund; 1,49,990 Equity Shares to DSP High Conviction Fund; 16,40,625 Equity Shares to Aditya Birla Sun Life Trustee Private Limited A/C Aditya Birla Sun Life Focused; 9,37,500 Equity Shares to Aditya Birla Sun Life Trustee Private Limited A/c Aditya Birla Sun Life Midcap; 6,25,000 Equity Shares to Aditya Birla Sun Life Trustee Private Limited A/C Aditya Birla Sun Life Banking; 93,750 Equity Shares to Birla Sun Life Trustee Company Private Limited A/C India Advantage (Offshore) Fund; 3,75,000 Equity Shares to Birla Sun Life Trustee Company Private Limited A/C India Excel (Offshore) Fund; 1,56,250 Equity Shares to Aditya Birla Sun Life Trustee Private Limited A/C Aditya Birla Sun Life India Gennext Fund; 5,46,875 Equity Shares to Aditya Birla Sun Life Trustee Private Limited A/C Aditya Birla Sun Life Equity Fund; 13,67,188 Equity Shares to ICICI Prudential Balanced Advantage Fund; 9,57,030 Equity Shares to ICICI Prudential Large & Mid Cap Fund; 13,67,188 Equity Shares to ICICI Prudential Long Term Equity Fund Tax Savings; 6,83,594 Equity Shares to ICICI Prudential Midcap Fund; 5,46,875 Equity Shares to Axis Mutual Fund Trustee Limited A/C Axis Midcap Fund; 5,46,875 Equity Shares to Axis Mutual Fund Trustee Limited A/C Axis Small Cap Fund; 3,12,500 Equity Shares to Janchor Partners PAN-Asian Master Fund; 28,12,500 Equity Shares to Janchor Partners Opportunities Master Fund-II; 1,11,761 Equity Shares to Principal Funds, Inc. - International Emerging Markets Fund; 86,066 Equity Shares to American Airlines Inc Master Fixed Benefit Pension Trust-Principal Global Inves; 2,40,924 Equity Shares to Principal Life - International Emerging Markets Separate Account; and 29,999 Equity Shares to Principal Variable Contracts Funds, Inc. - International Emerging Markets Account.

^{2.} Allotment of 18,495 Equity Shares to Krishnakumar K.P.

^{3.} Allotment of 275 Equity Shares to Aman Sharma

- Allotment of 8,000 Equity Shares to Kannan. K; 14,200 Equity Shares to Vishal Ahuja; 2,000 Equity Shares to Ajay Bhatia; and 17,960 Equity Shares to Ravindra P Nankar
- Allotment of 13,470 Equity Shares to Ravindra P Nankar, 9,200 Equity Shares to Vishal Ahuja; and 31,430 Equity Shares to Akshay Puranik
- 6. Allotment to Cholamandalam Financial Holdings Limited
- Allotment of Equity Shares to Anup Pillai
- 8. Allotment of 4,200 Equity Shares to Pankaj Murpani; 3,600 Equity Shares to Ajay Bhatia; 86,900 Equity Shares to Rohit Gangadhar Phadke; 2,500 Equity Shares to Prashant Kumar; 3,000 Equity Shares to Balaraj Menon C; 10,000 Equity Shares to Kannan K; and 130 Equity Shares to Aman Sharma
- 9. Allotment of Equity Shares to Krishna Kumar K P
- 10. Allotment of Equity Shares to Dhanarajan P
- 11. Allotment of Equity Shares to Sanjiv Kumar Sharma
- 12. Allotment of Equity Shares to Krishna Kumar K P
- 13. Allotment of Equity Shares to A. Kavitha
- ^{14.} Allotment of Equity Shares to Paul Vimal Devi
- 15. Allotment of Equity Shares to Ravindra Kundu
- 16. Allotment of Equity Shares to D Arul Selvan
- 17. Allotment of Equity Shares to Paul Vimal Devi
- ^{18.} Allotment of Equity Shares to Ravindra Kundu
- 19. Allotment of 2,500 Equity Shares to Balraj Menon; 5,000 Equity Shares to Ajay Bhatia; and 2,500 Equity Shares to Pankaj Murpani
- ^{20.} Allotment of 1,500 Equity Shares to Ajay Bhatia; and 1,500 Equity Shares to Pankaj Murpani.
- ^{21.} Allotment of Equity Shares to Aman Saini
- ^{22.} Allotment of Equity Shares to Krishnakumar K P
- ^{23.} Allotment of Equity Shares to Mahesh Madhukar Waikar
- ^{24.} Allotment of Equity Shares to Charles Stanis
- ^{25.} Allotment of 2,680 Equity Shares to A. Kavitha; and 3,440 Equity Shares to Krishnakumar KP
- ^{26.} Allotment of Equity Shares to Pankaj Murpani
- ^{27.} Allotment of Equity Shares to Paul Vimal Devi
- ^{28.} Allotment of Equity Shares to Babu G
- ^{29.} Allotment of Equity Shares to Shankar Subramanian
- 30. Allotment of 22,450 Equity Shares to Vivek Nirmal; and 53,000 Equity Shares to Ravi Kumar B
- 31. Allotment of Equity Shares to Ravi Kumar B
- 32. Allotment of 12,000 Equity Shares to Jeyanth; and 13,000 Equity Shares to Anup Pillai
- 33. Allotment of 8,980 Equity Shares to Samir Modi; and 12,000 Equity Shares to Ganesh Vasudevan
- 34. Allotment of Equity Shares to Pradeep Kumar Menon
- 35. Allotment of 13,700 Equity Shares to Balraj Menon; and 21,000 Equity Shares to Ashish Prakash Potulwar
- 36. Allotment of Equity Shares to Makarand
- 37. Allotment of 13,000 Equity Shares to Nishim T D; 21,000 Equity Shares to Prashanth Kumar; 13,000 Equity Shares to Bibhu Prasad Padhi; 12,000 Equity Shares to Venkata Ratnam R; and 7,600 Equity Shares to Vijay Kini.
- 38. Allotment of Equity Shares to Anil Kumar Rawat
- 39. Allotment of Equity Shares to Ajay Bhatia
- ^{40.} Allotment of Equity Shares to Sanjiv Kumar Sharma
- 41. Allotment of Equity Shares to Jeetendra Singh Kshatriya
- 42. Allotment of Equity Shares to Ajay Bhatia
- ^{43.} Allotment of Equity Shares to Sanjiv Kumar Sharma
- 44. Allotment of Equity Shares to Lokesh Nahar
- 45. Allotment of 1,400 Equity Shares to Pankaj Murpani; and 10,000 Equity Shares to Ravindra Kumar Kundu
- ^{46.} Allotment of 6,600 Equity Shares to D Arul Selvan; 26,300 Equity Shares to P Sujatha
- ^{47.} Allotment of 10,600 Equity Shares to Ramanan R V; and 7,500 Equity Shares to Amandeep Singh Sandhu
- ^{48.} Allotment of Equity Shares to Charles Stanis
- ^{49.} Allotment of Equity Shares to Reji Abraham
- ^{50.} Allotment of 90,000 Equity Shares to R Chandrasekar; and 2,600 Equity Shares to Dhanarajan P
- 51. Allotment of Equity Shares to Ashish Khanpurkar
- 52. Allotment of Equity Shares to Ajay Bhatia
- 53. Allotment of Equity Shares to Jeyanth Benjamin P
- 54. Allotment of Equity Shares to Abhista Tiwari
- 55. Allotment of Equity Shares to Jeetendra Singh Kshatriya
- ^{56.} Allotment of Equity Shares to Kannan K
- ^{57.} Allotment of 2,500 Equity Shares to Pankaj Murpani 4,000 Equity Shares to Ajay Bhatia; 10,000 Equity Shares to Mahesh Waikar; and 5,500 Equity Shares to K P Krishnakumar

- 58. Allotment of 32,900 Equity Shares to Venkata Ratnam R; 10,000 Equity Shares to Mahesh Madhukar Waikar; 1,925 Equity Shares to Aman Sharma; 5,400 Equity Shares to Prashant Kumar; 20,000 Equity Shares to Ravindra Kumar Kundu; 3,000 Equity Shares to Pankaj Murpani; 3,650 Equity Shares to Dhanarajan P; 26,300 Equity Shares to Sujatha P; 31,900 Equity Shares to Nishim T D; 10,000 Equity Shares to Vijay Kini K M; 12,000 Equity Shares to Balraj Menon C; and 1,500 Equity Shares to Ajay Bhatia
- 59. Allotment of 2,000 Equity Shares to Anup Pillai; 8,980 Equity Shares to Madhusudanan C P; 1,480 Equity Shares to Amandeep Singh Sandhu; and 4,860 Equity Shares to Jeyanth Benjamin P
- 60. Allotment of Equity Shares to Aman Sharma
- 61. Allotment of Equity Shares to Vinay Kumar M.
- 62. Allotment of Equity Shares to Charles Stanis
- ^{63.} Allotment of Equity Shares to Nishim T D
- ^{64.} Allotment of Equity Shares to Shankar Subramanian
- 65. Allotment of Equity Shares to Paul Vimal Dev S.
- 66. Allotment of 20,000 Equity Shares to Vijay Kini K M; 17,400 Equity Shares to Ashish Potulwar; 16,460 Equity Shares to Paul Vaseekaran E E; 19,200 Equity Shares to Manickam S; 18,430 Equity Shares to Bibhu Prasad Padhi; 35,000 Equity Shares to Arul Selvan D; 1,000 Equity Shares to Krishnakumar K P; and 1,500 Equity Shares to Pankaj Murpani
- 67. Allotment of 13,000 Equity Shares to Joy Sequeria; 5,500 Equity Shares to Prakash J; and 8,980 Equity Shares to Aman Saini
- ^{68.} Allotment of Equity Shares to Arindam Dasgupta
- ^{69.} Allotment of 17,960 Equity Shares to Shyam Shankar; and 17,960 Equity Shares to Ravinder Dhillon
- 70. Allotment of Equity Shares to Paul Vaseekaran
- 71. Allotment of 4,440 Equity Shares to Arindam Dasgupta; and 15,000 Equity Shares to Shaji Varghese
- 72. Allotment of Equity Shares to Ajay Bhatia
- 73. Allotment of 4,375 Equity Shares to Suresh Kumar S; 2,000 Equity Shares to Ajay Bhatia; and 17,960 Equity Shares to Siddharth Shrinivasan
- 74. Allotment of Equity Shares to Rohit Gaur
- 75. Allotment of Equity Shares to Siddharth Shrinivasan
- Allotment of 4,500 Equity Shares to Ajay Bhatia; 8,940 Equity Shares to Paul Vaseekaran; 1,000 Equity Shares to Krishnakumar K P; 1,000 Equity Shares to Mahesh Madhukar Waikar; 2,000 Equity Shares to Pankaj Murpani; 2,100 Equity Shares to Prashant Kumar; 20,050 Equity Shares to Ravindra Kumar Kundu; and 25,000 Equity Shares to Arul Selvan D.
- 77. Allotment of 6,480 Equity Shares to Paul Vaseekaran; and 18,450 Equity Shares to Abhista Tiwari;
- 78. Allotment of Equity Shares to Paul Vaseekaran
- ^{79.} Allotment of 9,200 Equity Shares to Reji Abraham; and 450 Equity Shares to Narendra Kumar K
- 80. Allotment of 26,400 Equity Shares to Ganesh Vasudevan; and 4,000 Equity Shares to Samir Modi
- 81. Allotment of 1,000 Equity Shares to Ajay Bhatia; 3,000 Equity Shares to Mahesh Madhukar Waikar; and 6,000 Equity Shares to Akshay Puranik
- 82. Allotment of Equity Shares to Madhusudanan C P
- 83. Allotment of Equity Shares to Samir Modi
- 84. Allotment of Equity Shares to Paul Vaseekaran
- 85. Allotment of 4,100 Equity Shares to Krishnakumar K P; 1,000 Equity Shares to Pankaj Murpani; 1,100 Equity Shares to Prashant Kumar; and 2,000 Equity Shares to Ajay Bhatia
- 86. Allotment of Equity Shares to Amandeep Singh Sandhu
- 87. Allotment of Equity Shares to Lokesh Nahar
- 88. Allotment of Equity Shares to Shaji Varghese
- 89. Allotment of Equity Shares to Ajay Bhatia
- 90. Allotment of Equity Shares to Anup Pillai
- 91. Allotment of Equity Shares to P Sujatha
- 92. Allotment of Equity Shares to Pradeep Kumar Menon
- 93. Allotment of Equity Shares to Ajay Bhatia
- 94. Allotment of Equity Shares to Shankar Subramanian
- 95. Allotment of 13,470 Equity Shares to Rohit Gaur; and 13,470 Equity Shares to Aman Saini
- 96. Allotment of Equity Shares to Mariam Mathew
- 97. Allotment of Equity Shares to Ravinder Dhillon
- 98. Allotment of 5,600 Equity Shares to Ashish Potulwar; 5,000 Equity Shares to Mahesh Madhukar Waiker; 1,900 Equity Shares to Prashant Kumar; 9,600 Equity Shares to Krishnakumar K P; 2,000 Equity Shares to Pankaj Murpani; 44,900 Equity Shares to Babu V; and 5,030 Equity Shares to Ajay Bhatia
- 99. Allotment of Equity Shares to Shankar Subramanian
- Allotment of 6,480 Equity Shares to Babu V; and 2,000 Equity Shares to Ajay Bhatia
- 101. Allotment of Equity Shares to Anup Pillai
- Allotment of 4,970 Equity Shares to Ajay Bhatia; and 6,480 Equity Shares to Sankar Annamalai
- ^{103.} Allotment of 44,900 Equity Shares to Sankar Annamalai; and 10,450 Equity Shares to Mahesh Madhukar Waikar
- ^{104.} Allotment of Equity Shares to Anup Pillai
- ^{105.} Allotment of Equity Shares to Joy Sequeria
- ^{106.} Allotment of Equity Shares to Shaji Varghese

- OT. Allotment of 2,000 Equity Shares to Pankaj Murpani; 50,000 Equity Shares to P Sujatha; 15,400 Equity Shares to Vijay Kini K M; and 35,920 Equity Shares to Veeralatha Mahendran
- ^{108.} Allotment of Equity Shares to Shankar Subramanian
- ^{109.} Allotment of Equity Shares to Vijay Kini K M
- 110. Allotment of Equity Shares to D Arul Selvan
- 111. Allotment of 5,000 Equity Shares to Ashish Prakash Potulwar; and 2,400 Equity Shares to Pankaj Murpani
- 112. Allotment of Equity Shares to Arindam Das Gupta
- 113. Allotment of 1,350 Equity Shares to Aman Sharma; 1,000 Equity Shares to Pankaj Murpani; and 5,000 Equity Shares to Ashish Prakash Potulwar
- 114. Allotment of Equity Shares to Shankar Subramanian
- 115. Allotment of Equity Shares to Ajay Bhatia
- ^{116.} Allotment of 30,000 Equity Shares to Balraj Menon; and 9,550 Equity Shares to Mahesh Madhukar Waikar
- 117. Allotment of Equity Shares to Sankar Annamalai
- Allotment of 5,000 Equity Shares to Madhusudanan CP; and 11,000 Equity Shares to Reji Abraham
- 119. Allotment of Equity Shares to Aman Sharma
- 120. Allotment of Equity Shares to Arindam Das Gupta
- 121. Allotment of Equity Shares to Ajay Bhatia
- 122. Allotment of 19,000 Equity Shares to Chandrasekar C; 5,000 Equity Shares to Ashish Potulwar; and 3,000 Equity Shares to Mahesh Madhukar Waikar
- ^{123.} Allotment of Equity Shares to Narendra Kumar N.
- 124. Allotment of Equity Shares to Prakash. J
- 125. Allotment of 7,500 Equity Shares to Ajay Bhatia; 1,600 Equity Shares to Pankaj Murpani; and 4,000 Equity Shares to Abhista Tiwari
- 126. Allotment of 3,500 Equity Shares to Pankaj Murpani; 2,125 Equity Shares to Dhanarajan P; 6,200 Equity Shares to Ashish Potulwar; and 2,000 Equity Shares to Mahesh Madhukar Waikar
- 127. Allotment of Equity Shares to Ashish Khanapurkar
- 128. Allotment of Equity Shares to Charles Stanis
- ^{129.} Allotment of 1,900 Equity Shares to Prashant Kumar; and 6,000 Equity Shares to Mahesh Madhukar Waikar
- ^{130.} Allotment of Equity Shares to Makarand Gajanan Gokhale
- ^{131.} Allotment of 14,000 Equity Shares to Anil Kumar Rawat; and 24,030 Equity Shares to Prakash. J
- ^{132.} Allotment of 3,470 Equity Shares to Samir Modi; and 1,370 Equity Shares to Charles Stanis
- 133. Allotment of 11,800 Equity Shares to Ashish Prakash Potulwar; 5,500 Equity Shares to Mariam Mathew; and 13,000 Equity Shares to Suresh Kumar S.
- 134. Allotment of Equity Shares to Reji Abraham

b. Details of Preference Share Capital

The Company has not issued/allotted any preference shares as on December 31, 2022, for the last three years.

3. Shareholding pattern of our Company as on the last quarter end

The table below presents the shareholding pattern of our Company as on December 31, 2022.

Categor y (I)		Number of shareholde rs (III)	fully paid- up Equity Shares held	r of Partly paid-	of shares underlyin g		Shareholdin g as a % of total number of shares (calculated as per SCRR, 1957) (VIII) As a % of (A+B+C2)	each	class (I	ng Rights he of securities X) ing Rights	Total as a % of (A+B + C)	shares Underlying Outstandin g convertible securities (including	full conversion	(a)	d in es I)		res ed or wise bered II)	
								Class: Equity Shares	Class : Y	Total			a % of (A+B+C2)					
											Total							
(I)	(II)	(III)	(IV)	(V)	(VI)	(VII)	(VIII)	(IX)				(X)	(XI)	(XII)		(XIII)		(XIV)
(A)	Promoter and Promoter Group	64	42,31,26,48	-	-	42,31,26,48	51.49	42,31,26,48	-	42,31,26,48	51.49	-	51.49	93,45,79	2.21	125,000	0.03	42,31,26,482
(B)	Public*	1,30,089	39,86,79,73	-	-	39,86,79,73 4	48.51	39,86,79,73 4	-	39,86,79,73 4	48.51	-	48.51	-		-		39,78,04,334
(C)	Non Promoter- Non Public	-	-	-	-	-	-	-	-	7	-	-	-	-		-		-
(C1)	Shares underlying depository receipts	-	-	-	-	-	-	-	-		-		-	-		-		-
(C2)	Shares held by employee trusts	-	-	-	-	-	-	-	-		-		-	-		-		-
	Total (A+B+C)	1,30,153	82,18,06,21 6	-	-	82,18,06,21	100	82,18,06,21 6	-	82,18,06,21 6	100	-	100	93,45,79 4	1.14	1,25,00 0	0.02	82,09,30,816

4. Statement showing shareholding pattern of the Promoter and Promoter Group

Catego	Category & Name of the Shareholder	PAN	Sharehol	No of fully paid up equity shares held	ly paid -up	Underly	of Shares Held (IV+V+V		Number of each o	elass of	f secu	rities	of Shar es Und erlyi ng Outs tand ing conv ertib le secu rities (Incl udin g War rant s)	assuming full conversio n of convertibl e Securities (as a percentag e of diluted share capital)	Numbe Locked Shar	d in	Sha pledg other encur	ber of ares ged or rwise mbere d	Number of equity shares held in dematerializ ed form		of shar	
									No of Voti	ng Riş	ghts	Total as a % of (A+B+C)			No.	As a % of total Shar es held	No.	As a % of total Shar es held		Shareh shares		g (No. of r
									Class:	Clas	Tot					nera		nera		Sub- S	Sub-	Sub-
									Equity	S	al											categor
									Shares	Y										ory r (i)	y (ii)	y (iii)
	(I)	(II)	(III)	(IV)	(V)	(VI)	(VII)	(VIII)		(IX	() ()		(X)	(XI)	(XII)	(X)	III)	(XIV)	(1)		
	Indian	()			\ · /					•			(-=)	(/	(,		,				
	Individuals/Hi		33	85,74,751	-	-	85,74,751	1.04	85,74,751.0	-	8,57	1.04	-	1.04	-	-	-	-	85,74,751			
	ndu undivided Family								0		,475											
(b)	Central Government/S	-	-	-	-	-	-	-	-	-	-	-	-	-	-	-	-	-	-			
	tate																					
	Government(s)																					
(c)	Financial Institutions/Ba nks	-	-	-	-	-	-	-		-	-	-	_	-	-	_	-	-	-			
(d)	Any Other	-	29	41,33,48,	-	-	41,33,48,	50.30	41,33,48,25	-	4,13	50.30	-	50.30	93,45,79	2.26			41,33,48,258			
				258			258		8.00		,348				4		000					

Catego	Category & Name of the Shareholder			No of fully paid up equity shares held	Part ly paid -up	No of Shares Underly ing Deposito ry Receipts	of Shares Held (IV+V+V I)		Number of each of	dass o	f secu	nts held in rities	of Shar es Und erlyi ng Outs tand ing conv ertib le secu rities (Incl udin g	assuming full conversio n of convertibl e Securities (as a percentag e of diluted share	Numbe Locked Shar	d in	Sha pledg other encur	ber of ares ged or rwise nbere d	equity shares held in dematerializ ed form		of shar	
									No of Voti	ng Ri		Total as a % of (A+B+C)			No.	As a % of total Shar es held	No.	As a % of total Shar es held			holdings) unde	g (No. of er
	Sub-Total (A)(1)	-	62	42,19,23, 009	-	-	42,19,23, 009	51.34	42,19,23,00 9.00	-	258 42,1 9,23 ,009	51.34		51.34	93,45,79	2.22	1,25, 000	0.03	42,19,23,009			
	Foreign	- 1																				
	Individuals (Non-Resident Individuals/Fo reign Individuals)	-	2	12,03,473	-	-	12,03,473	0.15	12,03,473.0	-	12,0 3,47 3	0.15	-	0.15	-	-	-	-	12,03,473			
	Government	-	-	-	-	-	-	-	-	-	-	-	-	-	-		-	-	-	-	-	-
(c)	Institutions	-	-	=	-	-	-	-	-	-	-	-	-	-	-	-	-	-	=	-	-	-
								-	-												_	
	Foreign Portfolio Investor	-	-	-	-	-	-	-	-	-	-	-	-	-	-	-	-	-	-	-	-	-
		-	-	-	-	-	-	-	-		-	-	-	-		-	-	-	-	-	-	-
(e)	Any Other	-	-	-	-	-	-	-	-		-	-	-	-	-	-	-	-	-	-	-	-
		-	-	-	-	-	-	-	-	-	-	-	-	-	-	-	-	-	-	-	-	-

Catego	Category & Name of the Shareholder		Sharehol	No of fully paid up equity shares held	Part ly paid -up	Underly ing Deposito ry Receipts	of Shares Held (IV+V+V I)	ing as a % of total	Number of each c	Voting Rig		of Shar es Und erlyi ng Outs tand ing conv ertib le secu rities (Incl udin g	ing as a % assuming full conversio n of convertibl e Securities (as a percentag e of diluted share	Numbe Locked Share	l in	Sha pledg other encur	ber of ares ged or rwise nbere d	Number of equity shares held in dematerializ ed form	Sub-categor of share	
									No of Voti	ng Rights	Total as a % of (A+B+C)				As a % of total Shar es held		As a % of total Shar es held		Shareholding shares) under	
	Sub-Total (A)(2)	-	2	12,03,473	-	-	12,03,473	0.15	12,03,473.0 0	- 12,0 3,47 3		-	0.15	-	-	-	-	12,03,473		
	Total Shareholdin g of Promoter and Promoter Group (A)=(A)(1)+(A)(2)	-	64	42,31,26, 482	-	-	4,23,12,6 482	51.49	42,31,26,48 2.00	- 42,3 1,26 ,482		-	51.49	93,45,79 4	2.21	1,25, 000	0.03	42,31,26,482		

Promoter and Promoter Group - Individuals/Hindu undivided Family - Indian

		PAN			Shareholding as a % of		oting Rights held ss of securities (IX)	l in each	Shareholding, as a % assuming full conversion of	Loc	nber of ked in	Shares or otl	aber of pledged nerwise	Number of equity shares held in dematerialized
g • 1	Name		No. of fully paid	Total nos.	total no. of shares	No of Voting	(XIV) Rights	Total	convertible securities (as a		XII)		nbered (III)	form (XIV)
Serial No.	of the Shareholders (I)		up equity shares held (IV)	held (VII) = (IV)+(V)+ (VI)	(calculated as per SCRR, 1957) (VIII) As a % of (A+B+C2)	Class eg: X	Total	as a % of Total Voting rights	percentage of diluted share capital) (XI)= (VII)+(Xi)(a) As a % of (A+B+C2)	No. (a)	As a % of total Shares held (b)	No . (a)	As a % of total Shares held (b)	
1	M.A.Alagappan (holds shares in the capacity of Partner of Kadamane Estates - Firm)	AABFK9112E	3,55,850	3,55,850	0.04	3,55,850.00	3,55,850.00	0.04	0.04	0	0.00	0	0.00	3,55,850
2	Valli Annamalai	AABPA4514E	12,500	12,500	0.00	12,500.00	12,500.00	0.00	0.00	0	0.00	0	0.00	12,500
3	M Vellachi	AABPV9423B	11,60,427	11,60,427	0.14	11,60,427.00	11,60,427.00	0.14	0.14	0	0.00	0	0.00	11,60,427
4	Valli Subbiah	AABPV9457B	0	0	0.00	0.00	0.00	0.00	0.00	0	0.00	0	0.00	0
5	M A M Arunachalam	AACPA9626N	65,000	65,000	0.01	65,000.00	65,000.00	0.01	0.01	0	0.00	0	0.00	65,000
6	Arun Alagappan	AACPA9627P	9,50,000	9,50,000	0.12	9,50,000.00	9,50,000.00	0.12	0.12	0	0.00	0	0.00	9,50,000
7	M.A.Alagappan	AACPA9628C	24,88,760	24,88,760	0.30	24,88,760.00	24,88,760.00	0.30	0.30	0	0.00	0	0.00	24,88,760
8	Lakshmi Chockalingam	AACPC6577A	6,685	6,685	0.00	6,685.00	6,685.00	0.00	0.00	0	0.00	0	0.00	6,685
9	A Vellayan	AACPV2231L	1,35,785	1,35,785	0.02	1,35,785.00	1,35,785.00	0.02	0.02	0	0.00	0	0.00	1,35,785
10	M M Venkatachalam	AACPV2232K	0	0	0.00	0.00	0.00	0.00	0.00	0	0.00	0	0.00	0
11	Lakshmi Venkatachalam	AACPV4167D	0	0	0.00	0.00	0.00	0.00	0.00	0	0.00	0	0.00	0

	Name	PAN	No. of fully paid	Total nos. shares	Shareholding as a % of total no. of shares		oting Rights held s of securities (IX) (XIV) Rights	l in each	Shareholding, as a % assuming full conversion of convertible securities (as a	Loc sh	nber of ked in hares XII)	Shares or otl encur	aber of pledged nerwise nbered	Number of equity shares held in dematerialized form (XIV)
Serial No.	of the Shareholders (I)		up equity shares held (IV)	held (VII) = (IV)+(V)+ (VI)	(calculated as per SCRR, 1957) (VIII) As a % of (A+B+C2)	Class eg: X	Total	as a % of Total Voting rights	percentage of diluted share capital) (XI)= (VII)+(Xi)(a) As a % of (A+B+C2)	No. (a)	As a % of total Shares held (b)	No . (a)	As a % of total Shares held (b)	
12	Lalitha Vellayan	AACPV6713H	1,39,630	1,39,630	0.02	1,39,630.00	1,39,630.00	0.02	0.02	0	0.00	0	0.00	1,39,630
13	Meyyammai Venkatachalam	AACPV6714A	50,255	50,255	0.01	50,255.00	50,255.00	0.01	0.01	0	0.00	0	0.00	50,255
14	S Vellayan	AADPV8920B	0	0	0.00	0.00	0.00	0.00	0.00	0	0.00	0	0.00	0
15	M M Murugappan	AAGPM1775L	21,035	21,035	0.00	21,035.00	21,035.00	0.00	0.00	0	0.00	0	0.00	21,035
16	A M Meyyammai	AAJPM9297L	2,51,880	2,51,880	0.03	2,51,880.00	2,51,880.00	0.03	0.03	0	0.00	0	0.00	2,51,880
17	M V Subbiah HUF	AALHS2276M	10,000	10,000	0.00	10,000.00	10,000.00	0.00	0.00	0	0.00	0	0.00	10,000
18	Meenakshi Murugappan	AAMPM5419 M	245	245	0.00	245.00	245.00	0.00	0.00	0	0.00	0	0.00	245
19	M V Seetha Subbiah	AAQPS8522F	0	0	0.00	0.00	0.00	0.00	0.00	0	0.00	0	0.00	0
20	M V Subbiah	ABBPS0231K	0	0	0.00	0.00	0.00	0.00	0.00	0	0.00	0	0.00	0
21	Valli Alagappan	ACDPV7481R	5,200	5,200	0.00	5,200.00	5,200.00	0.00	0.00	0	0.00	0	0.00	5,200
22	A Venkatachalam	ACFPV9601D	2,09,605	2,09,605	0.03	2,09,605.00	2,09,605.00	0.03	0.03	0	0.00	0	0.00	2,09,605
23	V Narayanan	ADPPN2527F	2,54,000	2,54,000	0.03	2,54,000.00	2,54,000.00	0.03	0.03	0	0.00	0	0.00	2,54,000
24	V Arunachalam	ADWPA5110C	2,42,515	2,42,515	0.03	2,42,515.00	2,42,515.00	0.03	0.03	0	0.00	0	0.00	2,42,515
25	Arun Venkatachalam	AGIPV4181B	4,03,750	4,03,750	0.05	4,03,750.00	4,03,750.00	0.05	0.05	0	0.00	0	0.00	4,03,750

	Name	PAN	No. of fully paid	Total nos.	Shareholding as a % of total no. of shares	clas	oting Rights helds of securities (IX) (XIV) Rights	l in each	Shareholding, as a % assuming full conversion of convertible securities (as a	Loc sh	nber of ked in lares XII)	Shares or oth encur	aber of pledged nerwise nbered	Number of equity shares held in dematerialized form (XIV)
Serial No.	of the Shareholders (I)		up equity shares held (IV)	held (VII) = (IV)+(V)+ (VI)	(calculated as per SCRR, 1957) (VIII) As a % of (A+B+C2)	Class eg: X	Total	as a % of Total Voting rights	percentage of diluted share capital) (XI)= (VII)+(Xi)(a) As a % of (A+B+C2)	No. (a)	As a % of total Shares held (b)	No . (a)	As a % of total Shares held (b)	
26	Solachi Ramanathan	AGOPR3093G	20,000	20,000	0.00	20,000.00	20,000.00	0.00	0.00	0	0.00	0	0.00	20,000
27	Vedika Meyyammai Arunachalam	AGZPV9614J	1,08,280	1,08,280	0.01	1,08,280.00	1,08,280.00	0.01	0.01	0	0.00	0	0.00	1,08,280
28	A V Nagalakshmi	AHBPN0146N	15,960	15,960	0.00	15,960.00	15,960.00	0.00	0.00	0	0.00	0	0.00	15,960
29	M V AR Meenakshi	AIYPM0088Q	8,53,155	8,53,155	0.10	8,53,155.00	8,53,155.00	0.10	0.10	0	0.00	0	0.00	8,53,155
30	A. Keertika Unnamalai	AJFPK2649M	2,27,440	2,27,440	0.03	2,27,440.00	2,27,440.00	0.03	0.03	0	0.00	0	0.00	2,27,440
31	Sigapi Arunachalam	AJUPS2082F	74,255	74,255	0.01	74,255.00	74,255.00	0.01	0.01	0	0.00	0	0.00	74,255
32	Uma Ramanathan	AKDPR8269F	23,500	23,500	0.00	23,500.00	23,500.00	0.00	0.00	0	0.00	0	0.00	23,500
33	V Vasantha	AMRPV4196R	1,250	1,250	0.00	1,250.00	1,250.00	0.00	0.00	0	0.00	0	0.00	1,250
34	Dhruv M Arunachalam	ANYPD9467D	50000	50000	0.01	50000.00	50000.00	0.01	0.01	0	0.00	0	0.00	50000
35	Kanika Subbiah	BDLPK3466K	67,000	67,000	0.01	67,000.00	67,000.00	0.01	0.01	0	0.00	0	0.00	67,000
36	Pranav Alagappan	BESPP0113C	3,11,440	3,11,440	0.04	3,11,440.00	3,11,440.00	0.04	0.04	0	0.00	0	0.00	3,11,440
37	Valli Muthiah	ADFPV0672D	0	0	0.00	0.00	0.00	0.00	0.00	0	0.00	0	0.00	0
38	M A Alagappan HUF	ААЈНА4238Н	0	0	0.00	0.00	0.00	0.00	0.00	0	0.00	0	0.00	0
39	M A Alagappan HUF	AADHA5809A	0	0	0.00	0.00	0.00	0.00	0.00	0	0.00	0	0.00	0

		PAN	No. of	Total nos.	Shareholding as a % of total no. of		ting Rights helds of securities (IX) (XIV) Rights	l in each	Shareholding, as a % assuming full conversion of convertible	Loc sh	nber of ked in ares XII)	Shares or oth encur	nber of pledged nerwise nbered	Number of equity shares held in dematerialized form
Serial No.	Name of the Shareholders (I)		fully paid up equity shares held (IV)	shares held (VII) = (IV)+(V)+ (VI)	shares (calculated as per SCRR, 1957) (VIII) As a % of (A+B+C2)	Class eg: X	Total	Total as a % of Total Voting rights	securities (as a percentage of diluted share capital) (XI)= (VII)+(Xi)(a) As a % of (A+B+C2)	No. (a)	As a % of total Shares held (b)	No . (a)	As a % of total Shares held (b)	(XIV)
40	A Vellayan HUF	AAAHV2590Q	0	0	0.00	0.00	0.00	0.00	0.00	0	0.00	0	0.00	0
41	A Venkatachalam HUF	AABHA5481L	7,000	7,000	0.00	7,000.00	7,000.00	0.00	0.00	0	0.00	0	0.00	7,000
42	Baby Anannya Lalitha Arunachalam	ZZZZZ9999Z	0	0	0.00	0.00	0.00	0.00	0.00	0	0.00	0	0.00	0
43	M M Murugappan	AAAHM1999J	0	0	0.00	0.00	0.00	0.00	0.00	0	0.00	0	0.00	0
44	M M Murugappan HUF	AAAHM2016 G	0	0	0.00	0.00	0.00	0.00	0.00	0	0.00	0	0.00	0
45	M M Seethalakshmi	AUXPS5627A	0	0	0.00	0.00	0.00	0.00	0.00	0	0.00	0	0.00	0
46	M A M Arunachalam HUF	AAAHM1997 G	0	0	0.00	0.00	0.00	0.00	0.00	0	0.00	0	0.00	0
47	Niranthara Alamelu Jawahar	AQWPJ7507R	0	0	0.00	0.00	0.00	0.00	0.00	0	0.00	0	0.00	0
48	Sivagami Natesan	AABPN8120B	0	0	0.00	0.00	0.00	0.00	0.00	0	0.00	0	0.00	0
49	MASTER Kabir Subbiah	BDTPK3588C	0	0	0.00	0.00	0.00	0.00	0.00	0	0.00	0	0.00	0
50	MASTER Karthik Subbiah	BDTPK3589D	0	0	0.00	0.00	0.00	0.00	0.00	0	0.00	0	0.00	0
51	M V Murugappan HUF	AAFHM9112E	0	0	0.00	0.00	0.00	0.00	0.00	0	0.00	0	0.00	0

		PAN			Shareholding as a % of		oting Rights held ss of securities (IX)	l in each	Shareholding, as a % assuming full conversion of	Loc	nber of ked in ares	Shares or oth	aber of pledged nerwise nbered	Number of equity shares held in dematerialized
Serial	Name of the		No. of fully paid	Total nos. shares held	total no. of shares (calculated as	No of Voting	(XIV) Rights	Total	convertible securities (as a	(2	XII)		III)	form (XIV)
No.	Shareholders (I)		up equity shares held (IV)	(VII) = (IV)+(V)+ (VI)	per SCRR, 1957) (VIII) As a % of (A+B+C2)	Class eg: X	Total	as a % of Total Voting rights	percentage of diluted share capital) (XI)= (VII)+(Xi)(a) As a % of (A+B+C2)	No. (a)	As a % of total Shares held (b)	No · (a)	As a % of total Shares held (b)	
52	Lakshmi Ramaswamy	AADPR0109A	0	0	0.00	0.00	0.00	0.00	0.00	0	0.00	0	0.00	0
53	A A Alagammai	AAHPA3643E	2,894	2,894	0.00	2,894.00	2,894.00	0.00	0.00	0	0.00	0	0.00	2,894
54	M M Muthiah	АНЕРМ0936С	0	0	0.00	0.00	0.00	0.00	0.00	0	0.00	0	0.00	0
55	M V Muthiah	ANPPM1691K	0	0	0.00	0.00	0.00	0.00	0.00	0	0.00	0	0.00	0
56	M V Subramanian	BKMPS7421J	0	0	0.00	0.00	0.00	0.00	0.00	0	0.00	0	0.00	0
57	Bollampallay Rishika Reddy	AOJPB9531N	0	0	0.00	0.00	0.00	0.00	0.00	0	0.00	0	0.00	0
58	Baby Ahana Lalitha Narayanan	ZZZZZ9999Z	0	0	0.00	0.00	0.00	0.00	0.00	0	0.00	0	0.00	0
59	Umayal R	AAAPU3781C	49,455	49,455	0.01	49,455.00	49,455.00	0.01	0.01	0	0.00	0	0.00	49,455
60	Master Krishna Murugappan Muthiah	KPVPK9265M	0	0	0.00	0.00	0.00	0.00	0.00	0	0.00	0	0.00	0
61	M M Venkatachalam HUF	AAAHM1996 H	0	0	0.00	0.00	0.00	0.00	0.00	0	0.00	0	0.00	0
62	Nila Lakshmi Muthiah	ZZZZZ9999Z	0	0	0.00	0.00	0.00	0.00	0.00	0	0.00	0	0.00	0
	TOTAL		85,74,751	85,74,751	1.04	85,74,751.00	85,74,751.00	1.04	1.04	0	0.00	0	0.00	85,74,751

Promoter and Promoter Group - Any Other - Indian

Se ria l No .	Categor y	Name of the Shareholders (I)	PAN	No. of fully paid up equity shares held (IV)	Total nos. shares held (VII) = (IV)+(V)+ (VI)	Shareh olding as a % of total no. of shares (calcul ated as per SCRR, 1957) (VIII) As a % of	held in secu	of Voting R each class prities (IX)		Shareh olding, as a % assumi ng full conver sion of convert ible securiti es (as a percent age of diluted share capital) (XI)= (VII)+(X) As a % of (A+B+ C2)	Numbo Locke shar (XI)	d in es ()	Numb Sha pledge other encum ec (XI	res ed or wise nber l	Numbe r of equity shares held in demate rialized form (XIV)
						(A+B+ C2)	Class eg: X	Total			No. (a)	As a % of tot al Sh are s hel d (b)	No. (a)	As a % of tot al Sh are s hel d (b)	
1	Bodies Corporat e	Ambadi Enterprises Ltd	AAACA 6374J	2,91,3 80	2,91,3 80	0.04	2,91,380	2,91,380	0.0	0.04	0	0.0	0	0.0	2,91,38
2	Bodies Corporat e	A M M Vellayan Sons P Ltd	AAACA 7452P	26,675	26,675	0.00	26,675.0 0	26,675.0 0	0.0	0.00	0	0.0	0	0.0	26,675
3	Bodies Corporat e	Carborundum Universal Limited	AAACC 2474P	500	500	0.00	500.00	500.00	0.0	0.00	0	0.0	0	0.0	500
4	Bodies Corporat	E.I.D. Parry (India) Ltd.	AAACE 0702C	1,965	1,965	0.00	1,965.00	1,965.00	0.0	0.00	0	0.0	0	0.0	1,965

Se ria l No	Categor	Name of the Shareholders (I)	PAN	No. of fully paid up equity shares held (IV)	Total nos. shares held (VII) = (IV)+(V)+	Shareh olding as a % of total no. of shares (calcul ated as per SCRR, 1957) (VIII) As a %	held in secu	of Voting R a each class arities (IX)	Tot al as a % of Tot al Vot ing rig hts		Numbe Locked shar (XII	d in es	Numb Sha pledg other encur ec (XI	res ed or wise aber	Numbe r of equity shares held in demate rialized form (XIV)
						of (A+B+ C2)	Class eg: X	Total			No. (a)	As a % of tot al Sh are s hel d (b)	No. (a)	As a % of tot al Sh are s hel d (b)	
5	Bodies	M.M.Muthiah Research Foundation	AAAC M6250	1,41,7 50	1,41,7	0.02	1,41,750	1,41,750	0.0	0.02	0	0.0	0	0.0	1,41,75
6	Corporat e Bodies Corporat	Ambadi Investments Limited	M6259 N AAACN 1078J	33721 870	33721 870	4.10	.00 3372187 0.00	.00 3372187 0.00	4.1	4.10	0	0.0	0	0.0	3,37,21, 870
7	e Bodies Corporat	Parry Enterprises India Ltd	AAACP 3643D	1965	1965	0.00	1965.00	1965.00	0.0	0.00	0	0.0	0	0.0	1,965

Se ria l No	Categor y	Name of the Shareholders (I)	PAN	No. of fully paid up equity shares held (IV)	Total nos. shares held (VII) = (IV)+(V)+	Shareh olding as a % of total no. of shares (calcul ated as per SCRR, 1957) (VIII) As a % of	held in secu	of Voting R a each class urities (IX)	Tot al as a % of Tot al Vot ing rig hts		Numbe Locked shar (XII	d in es	Numh Sha pledg other encur ec (XI	res ed or wise aber l	Numbe r of equity shares held in demate rialized form (XIV)
						(A+B+ C2)	Class eg: X	Total			No. (a)	As a % of tot al Sh are s hel d (b)	No. (a)	As a % of tot al Sh are s hel d (b)	
8	Bodies Corporat e	Cholamandalam Financial Holdings Limited	AAACT 1249H	37,28, 85,889	37,28, 85,889	45.37	37,28,85 ,889.00	37,28,85 ,889.00	45. 37	45.37	93, 45, 794	2.5	0	0.0	37,28,8 5,889
9	Bodies Corporat e	Coromandel Engineering Company Limited	AAACT 7989E	0	0	0.00	0.00	0.00	0.0	0.00	0	0.0	0	0.0	0
10	Bodies Corporat e	AR Lakshmi Achi Trust	AAFCA 4194H	4,77,1 45	4,77,1 45	0.06	4,77,145	4,77,145	0.0 6	0.06	0	0.0	0	0.0	4,77,14
11	Bodies Corporat e	M A Alagappan Holdings Private Limited	AABCU 0206C	1,70,7 00	1,70,7 00	0.02	1,70,700	1,70,700	0.0	0.02	0	0.0	0	0.0	1,70,70

Se ria l No .	Categor y	Name of the Shareholders (I)	PAN	No. of fully paid up equity shares held (IV)	Total nos. shares held (VII) = (IV)+(V)+	Shareh olding as a % of total no. of shares (calcul ated as per SCRR, 1957) (VIII) As a %	held in sect	of Voting R a each class urities (IX)		Shareh olding, as a % assumi ng full conver sion of convert ible securiti es (as a percent age of diluted share capital) (XI)= (VII)+(X) As a % of (A+B+ C2)	Numbe Locked shar (XII	d in es	Numb Sha pledg other encur ec (XI	res ed or wise nber l	Numbe r of equity shares held in demate rialized form (XIV)
						of (A+B+ C2)	Class eg: X	Total			No. (a)	As a % of tot al Sh are s hel d (b)	No. (a)	As a % of tot al Sh are s hel d (b)	
12	Bodies Corporat e	Murugappa Educational and Medical Foundation	AAFCA 0141E	1,965	1,965	0.00	1,965.00	1,965.00	0.0	0.00	0	0.0	0	0.0	1,965
13	Partnersh ip Firms	MA Murugappan Holdings LLP (M A Murugappan Holdings Private Ltd was converted its status to LLP)	ABJFM 6083F	75,000	75,000	0.01	75,000.0 0	75,000.0 0	0.0	0.01	0	0.0	0	0.0	75,000
14	Trusts	Lakshmi Ramaswamy Family Trust(A A Alagammai & Lakshmi Ramaswamy Trustees holds shares for Trust)	AABTL 5012E	5,50,6 30	5,50,6 30	0.07	5,50,630 .00	5,50,630 .00	0.0 7	0.07	0	0.0	125 000	22. 70	5,50,63 0
15	Trusts	Murugappan Arunachalam Children Trust(Sigappi Arunachalam, MAM Arunachalam, AM Meyammai are Trustees	AABT M0546 Q	74,405	74,405	0.01	74,405.0 0	74,405.0 0	0.0	0.01	0	0.0	0	0.0	74,405
16	Trusts	Valli Subbiah Benefit Trust (Subbiah Vellayan & M.V.Subbiah, Trustees holds shares for Trust)	AABTV 3206G	1,93,3 75	1,93,3 75	0.02	1,93,375 .00	1,93,375 .00	0.0	0.02	0	0.0	0	0.0	1,93,37 5

Se ria l No	Categor y	Name of the Shareholders (I)	PAN	No. of fully paid up equity shares held (IV)	Total nos. shares held (VII) = (IV)+(V)+ (VI)	Shareh olding as a % of total no. of shares (calcul ated as per SCRR, 1957) (VIII) As a % of	held in			Shareh olding, as a % assumi ng full conver sion of convert ible securiti es (as a percent age of diluted share capital) (XI)= (VII)+(X) As a % of (A+B+ C2)	Numbe Locker shar (XII	d in es I)	Numb Sha pledg other encur et (XI	res ed or wise nber l	Numbe r of equity shares held in demate rialized form (XIV)
						(A+B+ C2)	Class eg: X	Total			No. (a)	As a % of tot al Sh are s hel d (b)	No. (a)	As a % of tot al Sh are s hel d (b)	
17	Trusts	V S Bhairavi Trust (M V Subbiah & Subbiah Vellayan, Trustees holds shares for Trust)	AABTV 7087P	1,88,8 75	1,88,8 75	0.02	1,88,875 .00	1,88,875 .00	0.0	0.02	0	0.0	0	0.0	1,88,87 5
18	Trusts	Arun Murugappan ChildrenTrust(MAM Arunachalam & Sigappi Arunachalam Trustees holds shares for Trust	AACAA 6536E	1,41,1 60	1,41,1 60	0.02	1,41,160 .00	1,41,160 .00	0.0	0.02	0	0.0	0	0.0	1,41,16 0
19	Trusts	MA. Alagappan Grand Children Trust (Arun Alagappan & AA Alagammai, Trustees holds shares for Trust)	AACA M5585B	1,57,2 50	1,57,2 50	0.02	1,57,250 .00	1,57,250 .00	0.0	0.02	0	0.0	0	0.0	1,57,25 0
20	Trusts	K S Shambhavi Trust (M V Subbiah & S Vellayan, Trustees holds shares for Trust)	AACTK 2160R	1,55,9 55	1,55,9 55	0.02	1,55,955 .00	1,55,955 .00	0.0	0.02	0	0.0	0	0.0	1,55,95 5
21	Trusts	M V Seetha Subbiah Benefit Trust (M V Subbiah & S Vellayan, Trustees holds shares for Trust)	AACT M6846L	2,64,0 00	2,64,0 00	0.03	2,64,000 .00	2,64,000 .00	0.0	0.03	0	0.0	0	0.0	2,64,00 0

Se ria l No	Categor y	Name of the Shareholders (I)	PAN	No. of fully paid up equity shares held (IV)	Total nos. shares held (VII) = (IV)+(V)+	Shareh olding as a % of total no. of shares (calcul ated as per SCRR, 1957) (VIII) As a %	held in		Tot al as a % of Tot al Vot ing rig hts	Shareh olding, as a % assumi ng full conver sion of convert ible securiti es (as a percent age of diluted share capital) (XI)= (VII)+(X) As a % of (A+B+ C2)	Numbo Locke shar (XII	d in es	Numb Sha pledg other encur ec (XI	res ed or wise nber l	Numbe r of equity shares held in demate rialized form (XIV)
						of (A+B+ C2)	Class eg: X	Total			No. (a)	As a % of tot al Sh are s hel d (b)	No. (a)	As a % of tot al Sh are s hel d (b)	
22	Other	Parry America Inc	AAFCP 7238K	0	0	0.00	0.00	0.00	0.0	0.00	0	0.0	0	0.0	0
23	Bodies Corporat e	Parrys Investments Limited	AAACP 1917E	0	0	0.00	0.00	0.00	0.0	0.00	0	0.0	0	0.0	0
24	Bodies Corporat e	Parry Infrastructure Company Private Limited	AADCP 7827J	0	0	0.00	0.00	0.00	0.0	0.00	0	0.0	0	0.0	0
25	Bodies Corporat e	Parrys Sugar Limited	AADCP 7312G	0	0	0.00	0.00	0.00	0.0	0.00	0	0.0	0	0.0	0

Se ria l No	Categor y	Name of the Shareholders (I)	PAN	No. of fully paid up equity shares held (IV)	Total nos. shares held (VII) = (IV)+(V)+	Shareh olding as a % of total no. of shares (calcul ated as per SCRR, 1957) (VIII) As a %	held in		Tot al as of Tot al Vot ing rig hts	es (as a percent age of diluted share capital) (XI)= (VII)+(X) As a % of (A+B+	Numbo Locke shar (XII	d in es	Numb Sha pledg other encur et (XI	res ed or wise nber l	Numbe r of equity shares held in demate rialized form (XIV)
						of (A+B+ C2)	Class eg: X	Total		C2)	No. (a)	As a % of tot al Sh are s hel d (b)	No. (a)	As a % of tot al Sh are s hel d (b)	
26	Bodies Corporat	Parry Agrochem Exports Ltd	AACCP 2749N	0	0	0.00	0.00	0.00	0.0	0.00	0	0.0	0	0.0	0
27	Other	Parry International DMCC	ZZZZZ9 999Z	0	0	0.00	0.00	0.00	0.0	0.00	0	0.0	0	0.0	0
28	Bodies Corporat e	Coromandel International Ltd (Earlier known as Coromandel Fertilisers Ltd.)	AAACC 7852K	0	0	0.00	0.00	0.00	0.0	0.00	0	0.0	0	0.0	0
29	Other	Alimtec S.A.	ZZZZZ9 999Z	0	0	0.00	0.00	0.00	0.0	0.00	0	0.0	0	0.0	0
30	Bodies Corporat	Coromandel Chemicals Limited (Formerly Parry Chemicals Limited)	AABCP 8855G	0	0	0.00	0.00	0.00	0.0	0.00	0	0.0	0	0.0	0

Se ria l No	Categor y	Name of the Shareholders (I)	PAN	No. of fully paid up equity shares held (IV)	Total nos. shares held (VII) = (IV)+(V)+ (VI)	Shareh olding as a % of total no. of shares (calcul ated as per SCRR, 1957) (VIII) As a % of	held in	of Voting R each class rrities (IX)	Tot al as of Tot al Vot ing rig hts		Numbo Locke shar (XII	d in es I)	Numb Sha pledg other encur ec (XI	res ed or wise nber i III)	Numbe r of equity shares held in demate rialized form (XIV)
						(A+B+ C2)	Class eg: X	Total			No. (a)	As a % of tot al Sh are s hel d (b)	No. (a)	As a % of tot al Sh are s hel d (b)	
	e														
31	Other	CFL Mauritius Limited	ZZZZZ9 999Z	0	0	0.00	0.00	0.00	0.0	0.00	0	0.0	0	0.0	0
32	Other	Coromandel Australia Pty Limited	ZZZZZ9 999Z	0	0	0.00	0.00	0.00	0.0	0.00	0	0.0	0	0.0	0
33	Other	Sabero Organics America SA	ZZZZZ9 999Z	0	0	0.00	0.00	0.00	0.0	0.00	0	0.0	0	0.0	0
34	Other	Sabero Argentina SA	ZZZZZ9 999Z	0	0	0.00	0.00	0.00	0.0	0.00	0	0.0	0	0.0	0

Se ria l No	Categor y	Name of the Shareholders (I)	PAN	No. of fully paid up equity shares held (IV)	Total nos. shares held (VII) = (IV)+(V)+ (VI)	Shareh olding as a % of total no. of shares (calcul ated as per SCRR, 1957) (VIII) As a % of	held in		Tot al as of Tot al Vot ing rig hts	Shareh olding, as a % assumi ng full conver sion of convert ible securiti es (as a percent age of diluted share capital) (XI)= (VII)+(X) As a % of (A+B+ C2)	Numbe Locker shar (XII	d in es ()	Numb Sha pledg other encur ec (XI	res ed or wise nber l	Numbe r of equity shares held in demate rialized form (XIV)
						(A+B+ C2)	Class eg: X	Total			No. (a)	As a % of tot al Sh are s hel d (b)	No. (a)	As a % of tot al Sh are s hel d (b)	
35	Other	Sabero Organics Philippines Asia Inc.	ZZZZZ9 999Z	0	0	0.00	0.00	0.00	0.0	0.00	0	0.0	0	0.0	0
36	Other	Coromandel Agronegocios De Mexico S.A. DE C.V. (Formerly Sabero Organics Mexico S.A. de C.V.)	ZZZZZ9 999Z	0	0	0.00	0.00	0.00	0.0	0.00	0	0.0	0	0.0	0
37	Other	Coromandel Brasil Ltda (Limited Liability Company)	ZZZZZ9 999Z	0	0	0.00	0.00	0.00	0.0	0.00	0	0.0	0	0.0	0
38	Bodies Corporat e	Yanmar Coromandel Agrisolutions Pvt. Ltd.	AAACY 6849A	0	0	0.00	0.00	0.00	0.0	0.00	0	0.0	0	0.0	0
39	Other	Coromandel International (Nigeria) Limited	ZZZZZ9 999Z	0	0	0.00	0.00	0.00	0.0	0.00	0	0.0	0	0.0	0

Se ria l No	Categor y	Name of the Shareholders (I)	PAN	No. of fully paid up equity shares held (IV)	Total nos. shares held (VII) = (IV)+(V)+	Shareh olding as a % of total no. of shares (calcul ated as per SCRR, 1957) (VIII) As a %	held in		Tot al as of Tot al Vot ing rig hts	Shareh olding, as a % assumi ng full conver sion of convert ible securiti es (as a percent age of diluted share capital) (XI)= (VII)+(X) As a % of (A+B+ C2)	Numbe Locke shar (XII	d in es	Numb Sha pledge other encur ec (XI	res ed or wise nber l	Numbe r of equity shares held in demate rialized form (XIV)
						of (A+B+ C2)	Class eg: X	Total		C2)	No. (a)	As a % of tot al Sh are s hel d (b)	No. (a)	As a % of tot al Sh are s hel d (b)	
40	Other	Tunisian Indian Fertilizer S.A., Tunisia	ZZZZZ9 999Z	0	0	0.00	0.00	0.00	0.0	0.00	0	0.0	0	0.0	0
41	Other	Foskor (Pty) Limited, South Africa	ZZZZZ9 999Z	0	0	0.00	0.00	0.00	0.0	0.00	0	0.0	0	0.0	0
42	Other	US Nutraceuticals LLC	AABCU 2313C	0	0	0.00	0.00	0.00	0.0	0.00	0	0.0	0	0.0	0
43	Bodies Corporat e	Parry Sugars Refinery India PVt. Ltd. (Formerly known as Silkroad Sugar Private Ltd)	AADCP 7828H	0	0	0.00	0.00	0.00	0.0	0.00	0	0.0	0	0.0	0
44	Bodies Corporat e	Algavista Greentech Private Limited	AAQCA 6055Q	0	0	0.00	0.00	0.00	0.0	0.00	0	0.0	0	0.0	0

Se ria l No	Categor y	Name of the Shareholders (I)	PAN	No. of fully paid up equity shares held (IV)	Total nos. shares held (VII) = (IV)+(V)+	Shareh olding as a % of total no. of shares (calcul ated as per SCRR, 1957) (VIII) As a %	held in		Tot al as of Tot al Vot ing rig hts	Shareh olding, as a % assumi ng full conver sion of convert ible securiti es (as a percent age of diluted share capital) (XI)= (VII)+(X) As a % of (A+B+ C2)	Numbo Locke shar (XII	d in es	Numb Sha pledg other encur ec (XI	res ed or wise nber l	Numbe r of equity shares held in demate rialized form (XIV)
						of (A+B+ C2)	Class eg: X	Total			No. (a)	As a % of tot al Sh are s hel d (b)	No. (a)	As a % of tot al Sh are s hel d (b)	
45	Other	La Bella Botanics LLC	ZZZZZ9 999Z	0	0	0.00	0.00	0.00	0.0	0.00	0	0.0	0	0.0	0
46	Bodies Corporat e	Dare Ventures Limited (Formerly Dare Investments Limited)	AAECD 2064L	0	0	0.00	0.00	0.00	0.0	0.00	0	0.0	0	0.0	0
47	Other	Coromandel Mali SASU, West Africa	ZZZZZ9 999Z	0	0	0.00	0.00	0.00	0.0	0.00	0	0.0	0	0.0	0
48	Bodies Corporat e	New Ambadi Estates Pvt. Ltd.	AACCN 7098Q	0	0	0.00	0.00	0.00	0.0	0.00	0	0.0	0	0.0	0
49	Bodies Corporat	Parry Agro Industries Ltd. (Formerly Parry Estates Limited)	AAFCP 9414M	0	0	0.00	0.00	0.00	0.0	0.00	0	0.0	0	0.0	0

Se ria l No	Categor y	Name of the Shareholders (I)	PAN	No. of fully paid up equity shares held (IV)	Total nos. shares held (VII) = (IV)+(V)+ (VI)	Shareh olding as a % of total no. of shares (calcul ated as per SCRR, 1957) (VIII) As a % of	held in		Tot al as of Tot al Vot ing rig hts	Shareh olding, as a % assumi ng full conver sion of convert ible securiti es (as a percent age of diluted share capital) (XI)= (VII)+(X) As a % of (A+B+ C2)	Numbo Locke shar (XII	d in es I)	Numb Sha pledge other encur ec (XI	res ed or wise nber l	Numbe r of equity shares held in demate rialized form (XIV)
						(A+B+ C2)	Class eg: X	Total			No. (a)	As a % of tot al Sh are s hel d (b)	No. (a)	As a % of tot al Sh are s hel d (b)	
	e														
50	Bodies Corporat e	Murugappa Management Services Private Ltd.	AAACT 1164F	0	0	0.00	0.00	0.00	0.0	0.00	0	0.0	0	0.0	0
51	Other	Parry Murray Ltd. UK	ZZZZZ9 999Z	0	0	0.00	0.00	0.00	0.0	0.00	0	0.0	0	0.0	0
52	Bodies Corporat e	Tube Investments of India Ltd. (Formerly, TI Financial Holdings Ltd.)	AADCT 1398N	0	0	0.00	0.00	0.00	0.0	0.00	0	0.0	0	0.0	0
53	Other	Financiere C 10	ZZZZZ9 999Z	0	0	0.00	0.00	0.00	0.0	0.00	0	0.0	0	0.0	0

			PAN				held in	of Voting R each class crities (IX)	ights of	Shareh olding, as a % assumi ng full conver					
Se ria I No	Categor y	Name of the Shareholders (I)		No. of fully paid up equity shares held (IV)	Total nos. shares held (VII) = (IV)+(V)+	Shareh olding as a % of total no. of shares (calcul ated as per SCRR, 1957) (VIII) As a % of	No of Vot Rig		Tot al as a % of Tot al Vot ing rig hts		Numbe Locked shar (XII	d in es	Numb Sha pledg other encur ec (XI	res ed or wise nber l	Numbe r of equity shares held in demate rialized form (XIV)
						(A+B+ C2)	Class eg: X	Total			No. (a)	As a % of tot al Sh are s hel d (b)	No. (a)	As a % of tot al Sh are s hel d (b)	
54	Other	Sedis, SAS	ZZZZZ9 999Z	0	0	0.00	0.00	0.00	0.0	0.00	0	0.0	0	0.0	0
55	Other	Sedis Company Ltd.	ZZZZZ9 999Z	0	0	0.00	0.00	0.00	0.0	0.00	0	0.0	0	0.0	0
56	Other	Sedis GmbH	ZZZZZ9 999Z	0	0	0.00	0.00	0.00	0.0	0.00	0	0.0	0	0.0	0
57	Other	Great Cycles (Private) Limited	ZZZZZ9 999Z	0	0	0.00	0.00	0.00	0.0	0.00	0	0.0	0	0.0	0
58	Other	Creative Cycles (Private) Limited	ZZZZZ9 999Z	0	0	0.00	0.00	0.00	0.0	0.00	0	0.0	0	0.0	0

Se ria l No	Categor	Name of the Shareholders (I)	PAN	No. of fully paid up equity shares held (IV)	Total nos. shares held (VII) = (IV)+(V)+	Shareh olding as a % of total no. of shares (calcul ated as per SCRR, 1957) (VIII)	held in	of Voting R each class rities (IX)	Tot al as a % of Tot al Vot ing rig hts	es (as a percent age of diluted share capital) (XI)= (VII)+(X) As a % of	Numbe Locker shar (XII	d in es	Numb Sha pledg other encur et (XI	res ed or wise nber l	Numbe r of equity shares held in demate rialized form (XIV)
					(VI)	As a % of (A+B+ C2)	Class eg: X	Total		(A+B+ C2)	No. (a)	As a % of tot al Sh are s hel d (b)	No. (a)	As a % of tot al Sh are s hel d (b)	
59	Bodies Corporat e	Shanthi Gears Ltd.	AADCS 0692L	0	0	0.00	0.00	0.00	0.0	0.00	0	0.0	0	0.0	0
60	Bodies Corporat e	Cholamandalam Securities Ltd.	AABCC 5958R	0	0	0.00	0.00	0.00	0.0	0.00	0	0.0	0	0.0	0
61	Bodies Corporat e	Cholamandalam Home Finance Limited (formerly Cholamandalam Distribution Services Limited)	AABCC 4868J	0	0	0.00	0.00	0.00	0.0	0.00	0	0.0	0	0.0	0
62	Bodies Corporat e	Chola Insurance Distribution Services Pvt. Ltd. (Formerly Chola Insurance Services Pvt. Ltd.)	AAACB 2345L	0	0	0.00	0.00	0.00	0.0	0.00	0	0.0	0	0.0	0

Se ria I No	Categor	Name of the Shareholders (I)	PAN	No. of fully paid up equity shares held (IV)	Total nos. shares held (VII) = (IV)+(V)+	Shareh olding as a % of total no. of shares (calcul ated as per SCRR, 1957) (VIII) As a % of	held in	of Voting R each class arities (IX) ing (XIV) hts	Tot al as a % of Tot al Vot ing rig hts	Shareh olding, as a % assumi ng full conver sion of convert ible securiti es (as a percent age of diluted share capital) (XI)= (VII)+(X) As a % of (A+B+ C2)	Numbe Locker shar (XII	d in es [)	Numb Sha pledg other encur ec (XI	res ed or wise nber l	Numbe r of equity shares held in demate rialized form (XIV)
						(A+B+ C2)	Class eg: X	Total			No. (a)	As a % of tot al Sh are s hel d (b)	No. (a)	As a % of tot al Sh are s hel d (b)	
63	Bodies Corporat e	Chola Business Services Ltd.	AACCC 5400D	0	0	0.00	0.00	0.00	0.0	0.00	0	0.0	0	0.0	0
64	Bodies Corporat e	Kartik Investments Trust Limited	AAACK 1832B	0	0	0.00	0.00	0.00	0.0	0.00	0	0.0	0	0.0	0
65	Bodies Corporat e	CherryTin Online Private Limited	AAFCC 5182M	0	0	0.00	0.00	0.00	0.0	0.00	0	0.0	0	0.0	0
66	Bodies Corporat e	Cholamandalam MS General Insurance Company Ltd.	AABCC 6633K	0	0	0.00	0.00	0.00	0.0	0.00	0	0.0	0	0.0	0

Se ria l No	Categor y	Name of the Shareholders (I)	PAN	No. of fully paid up equity shares held (IV)	Total nos. shares held (VII) = (IV)+(V)+	Shareh olding as a % of total no. of shares (calcul ated as per SCRR, 1957) (VIII) As a % of	held in		Tot al as of Tot al Vot ing rig hts	Shareh olding, as a % assumi ng full conver sion of convert ible securiti es (as a percent age of diluted share capital) (XI)= (VII)+(X) As a % of (A+B+ C2)	Numbe Locker shar (XII	d in es	Numb Sha pledg other encur ec (XI	res ed or wise nber l	Numbe r of equity shares held in demate rialized form (XIV)
						or (A+B+ C2)	Class eg: X	Total			No. (a)	As a % of tot al Sh are s hel d (b)	No. (a)	As a % of tot al Sh are s hel d (b)	
67	Bodies Corporat e	Cholamandalam MS Risk Services Ltd.	AABCC 6610Q	0	0	0.00	0.00	0.00	0.0	0.00	0	0.0	0	0.0	0
68	Bodies Corporat e	Chola People and Marketing Services Private Limited (Formerly Chola People Services Private Ltd.)	AAGCC 5481J	0	0	0.00	0.00	0.00	0.0	0.00	0	0.0	0	0.0	0
69	Other	CUMI America Inc.	2ZZZZ9 999Z	0	0	0.00	0.00	0.00	0.0	0.00	0	0.0	0	0.0	0
70	Bodies Corporat e	Net Access (India) limited	AABCN 2037Q	0	0	0.00	0.00	0.00	0.0	0.00	0	0.0	0	0.0	0

Se		Name	PAN	No. of fully paid	Total nos. shares	Shareh olding as a % of total no. of shares (calcul	held in		Tot al as a % of Tot al Vot	es (as a percent age of diluted share capital)	Numbe Locke shar (XII	d in es	Numb Sha pledg other encur ec (XI	res ed or wise nber l	Numbe r of equity shares held in demate rialized form (XIV)
ria l No	Categor	of the Shareholders (I)		up equity shares held (IV)	held (VII) = (IV)+(V)+ (VI)	ctatch ated as per SCRR, 1957) (VIII) As a % of (A+B+ C2)	Class eg: X	Total	ing rig hts	(XI)= (VII)+(X) As a % of (A+B+ C2)	No. (a)	As a % of tot al Sh are s hel d	No. (a)	As a % of tot al Sh are s hel	
71	Bodies Corporat	Southern Energy Development Corporation Ltd.	AAECS 3210R	0	0	0.00	0.00	0.00	0.0	0.00	0	0.0 0	0	0.0 0	0
72	Bodies Corporat	Sterling Abrasives Ltd.	AACCS 1266P	0	0	0.00	0.00	0.00	0.0	0.00	0	0.0	0	0.0	0
73	Other	CUMI (Australia) Pty Ltd	ZZZZZ9 999Z	0	0	0.00	0.00	0.00	0.0	0.00	0	0.0	0	0.0	0
74	Other	CUMI Middle East FZE	ZZZZZ9 999Z	0	0	0.00	0.00	0.00	0.0	0.00	0	0.0	0	0.0	0
75	Other	CUMI International Ltd	ZZZZZ9 999Z	0	0	0.00	0.00	0.00	0.0	0.00	0	0.0	0	0.0	0

Se ria l No	Categor y	Name of the Shareholders (I)	PAN	No. of fully paid up equity shares held (IV)	Total nos. shares held (VII) = (IV)+(V)+ (VI)	Shareh olding as a % of total no. of shares (calcul ated as per SCRR, 1957) (VIII) As a % of	held in		Tot al as of Tot al Vot ing rig hts	Shareh olding, as a % assumi ng full conver sion of convert ible securiti es (as a percent age of diluted share capital) (XI)= (VII)+(X) As a % of (A+B+ C2)	Numbo Locker shar (XII	d in es [)	Numb Sha pledg other encur ec (XI	res ed or wise nber l	Numbe r of equity shares held in demate rialized form (XIV)
						(A+B+ C2)	Class eg: X	Total			No. (a)	As a % of tot al Sh are s hel d (b)	No. (a)	As a % of tot al Sh are s hel d (b)	
76	Other	Volszhsky Abrasives Works	ZZZZZ9 999Z	0	0	0.00	0.00	0.00	0.0	0.00	0	0.0	0	0.0	0
77	Other	Foskor Zirconia Pty Limited, South Africa	ZZZZZ9 999Z	0	0	0.00	0.00	0.00	0.0	0.00	0	0.0	0	0.0	0
78	Other	CUMI Abrasives and Ceramics Company Ltd, China	ZZZZZ9 999Z	0	0	0.00	0.00	0.00	0.0	0.00	0	0.0	0	0.0	0
79	Other	CUMI Europe s.r.o	ZZZZZ9 999Z	0	0	0.00	0.00	0.00	0.0	0.00	0	0.0	0	0.0	0
80	Bodies Corporat e	Wendt (India) Ltd.	AAAC W1410 D	0	0	0.00	0.00	0.00	0.0	0.00	0	0.0	0	0.0	0

Se ria 1 No .	Categor y	Name of the Shareholders (I)	PAN	No. of fully paid up equity shares held (IV)	Total nos. shares held (VII) = (IV)+(V)+	Shareh olding as a % of total no. of shares (calcul ated as per SCRR, 1957) (VIII) As a %	held in		Tot al as a % of Tot al Vot ing rig hts		Numbo Locke shar (XII	d in es	Numb Sha pledg other encur ec (XI	res ed or wise nber l	Numbe r of equity shares held in demate rialized form (XIV)
						of (A+B+ C2)	Class eg: X	Total			No. (a)	As a % of tot al Sh are s hel d (b)	No. (a)	As a % of tot al Sh are s hel d (b)	
81	Bodies Corporat e	Murugappa Morgan Thermal Ceramics Ltd.	AAAC M4385 M	0	0	0.00	0.00	0.00	0.0	0.00	0	0.0	0	0.0	0
82	Bodies Corporat	CIRIA India Ltd.	AAACC						0.0			0.0		0.0	
83	e Bodies	MM Muthiah Sons P Ltd.	4997K AAAC	0	0	0.00	0.00	0.00	0	0.00	0	0	0	0	0
	Corporat e		M5345 D	0	0	0.00	0.00	0.00	0.0	0.00	0	0.0	0	0.0	0
84	Partnersh ip Firms	Yelnoorkhan Group Estates	AAAFY 4038L	0	0	0.00	0.00	0.00	0.0	0.00	0	0.0	0	0.0	0

Se ria l No	Categor y	Name of the Shareholders (I)	PAN	No. of fully paid up equity shares held (IV)	Total nos. shares held (VII) = (IV)+(V)+ (VI)	Shareh olding as a % of total no. of shares (calcul ated as per SCRR, 1957) (VIII) As a % of	held in secu	of Voting R a each class arities (IX) ting (XIV) this		Shareh olding, as a % assumi ng full conver sion of convert ible securiti es (as a percent age of diluted share capital) (XI)= (VII)+(X) As a % of (A+B+ C2)	Numbe Locker shar (XII	d in es ()	Numb Sha pledg other encur ex (XI	res ed or wise nber l	Numbe r of equity shares held in demate rialized form (XIV)
						(A+B+ C2)	Class eg: X	Total			No. (a)	As a % of tot al Sh are s hel d (b)	No. (a)	As a % of tot al Sh are s hel d (b)	
85	Partnersh ip Firms	Murugappa & Sons (M.V.Subbiah M.A. Alagappan & M M Murugappan hold shares on behalf of the Firm)	AAAF M6931 A	0	0	0.00	0.00	0.00	0.0	0.00	0	0.0	0	0.0	0
86	Trusts	AMM Foundation	AAATA 0509N	0	0	0.00	0.00	0.00	0.0	0.00	0	0.0	0	0.0	0
87	Trusts	M M Muthiah Family Trust (M M Murugappan, M M Muthiah, Trustees holds shares for Trust)	AAETM 9179Q	46,620	46,620	0.01	46,620.0	46,620.0 0	0.0	0.01	0	0.0	0	0.0	46,620
88	Trusts	M M Veerappan Family Trust (M M Murugappan & Meenakshi Murugappan Trustees holds shares for Trust)	AAETM 9148D	46,055	46,055	0.01	46,055.0 0	46,055.0 0	0.0	0.01	0	0.0	0	0.0	46,055
89	Trusts	M V Muthiah Family Trust (M M Venkatachalam & M V Muthiah, Trustees holds shares for Trust)	AAETM 9146P	4,74,1 30	4,74,1 30	0.06	4,74,130 .00	4,74,130 .00	0.0	0.06	0	0.0	0	0.0	4,74,13 0

Se ria l No	Categor	Name of the Shareholders (I)	PAN	No. of fully paid up equity shares held (IV)	Total nos. shares held (VII) = (IV)+(V)+ (VI)	Shareh olding as a % of total no. of shares (calcul ated as per SCRR, 1957) (VIII) As a % of	held in secu	of Voting R n each class nrities (IX)		Shareh olding, as a % assumi ng full conver sion of convert ible securiti es (as a percent age of diluted share capital) (XI)= (VII)+(X) As a % of (A+B+ C2)	Numbo Locke shar (XII	d in es	Numb Sha pledg other encur ex (XI	res ed or wise nber i	Numbe r of equity shares held in demate rialized form (XIV)
						01 (A+B+ C2)	Class eg: X	Total			No. (a)	As a % of tot al Sh are s hel d (b)	No. (a)	As a % of tot al Sh are s hel d (b)	
90	Trusts	M V Subramanian Family Trust (M M Venkatachalam & M V Subramanian, Trustees holds shares for Trust)	AAETM 9151C	4,74,1 30	4,74,1 30	0.06	4,74,130 .00	4,74,130 .00	0.0	0.06	0	0.0	0	0.0	4,74,13 0
91	Bodies Corporat e	TI Absolute Concepts Private Limited	AAFCT 6095G	0	0	0.00	0.00	0.00	0.0	0.00	0	0.0	0	0.0	0
92	Trusts	M M Murugappan Family Trust (M M Murugappan & Meenakshi Murugappan Trustees holds shares forTrust	AAETM 9150D	3,33,0 00	3,33,0 00	0.04	3,33,000 .00	3,33,000 .00	0.0	0.04	0	0.0	0	0.0	3,33,00
93	Trusts	Meenakshi Murugappan Family Trust (M M Murugappan & Meenakshi Murugappan, Trustees for Trust)	AAETM 9147N	25,000	25,000	0.00	25,000.0 0	25,000.0 0	0.0	0.00	0	0.0	0	0.0	25,000
94	Trusts	M M Venkatachalam Family Trust(M M Venkatachalam Lakshmi Venkatachalam, Trustees for Trust)	AAETM 9149C	1,22,5 50	1,22,5 50	0.01	1,22,550 .00	1,22,550 .00	0.0	0.01	0	0.0	0	0.0	1,22,55 0

Se ria l No	Categor y	Name of the Shareholders (I)	PAN	No. of fully paid up equity shares held (IV)	Total nos. shares held (VII) = (IV)+(V)+	Shareh olding as a % of total no. of shares (calcul ated as per SCRR, 1957) (VIII) As a % of	held in secu	of Voting R a each class arities (IX)	Tot al as a % of Tot al Vot ing rig hts	Shareh olding, as a % assumi ng full conver sion of convert ible securiti es (as a percent age of diluted share capital) (XI)= (VII)+(X) As a % of (A+B+ C2)	Numbe Locker shar (XII	d in es	Numb Sha pledg other encur ec (XI	res ed or wise nber l	Numbe r of equity shares held in demate rialized form (XIV)
						(A+B+ C2)	Class eg: X	Total			No. (a)	As a % of tot al Sh are s hel d (b)	No. (a)	As a % of tot al Sh are s hel d (b)	
95	Trusts	Lakshmi Venkatachalam Family Trust(M M Venkatachalam & Lakshmi Venkatachalam, Trustees for Trust)	AABTL 4950F	0	0	0.00	0.00	0.00	0.0	0.00	0	0.0	0	0.0	0
96	Trusts	Saraswathi Trust (M V Subbiah, S Vellayan & M V Seetha Subbiah, Trustees holds shares for Trust)	AASTS 6295F	7,79,7 85	7,79,7 85	0.09	7,79,785 .00	7,79,785 .00	0.0	0.09	0	0.0	0	0.0	7,79,78 5
97	Trusts	Shambho Trust (M V Subbiah & S Vellayan, Trustees holds shares for Trust)	AASTS 6296G	15,24, 534	15,24, 534	0.19	15,24,53 4.00	15,24,53 4.00	0.1	0.19	0	0.0	0	0.0	15,24,5 34
98	Bodies Corporat e	CG Power and Industrial Solutions Limited	AAACC 3840K	0	0	0.00	0.00	0.00	0.0	0.00	0	0.0	0	0.0	0
99	Other	CUMI AWUKO Abrasives GmbH, Germany (Formerly, CUMI GmbH)	ZZZZZ9 999Z	0	0	0.00	0.00	0.00	0.0	0.00	0	0.0	0	0.0	0

Se ria l No .	Categor y	Name of the Shareholders (I)	PAN	No. of fully paid up equity shares held (IV)	Total nos. shares held (VII) = (IV)+(V)+	Shareh olding as a % of total no. of shares (calcul ated as per SCRR, 1957) (VIII) As a %	held in	of Voting R each class crities (IX)	Tot al as a % of Tot al Vot ing rig hts	Shareh olding, as a % assumi ng full conver sion of convert ible securiti es (as a percent age of diluted share capital) (XI)= (VII)+(X) As a % of (A+B+ C2)	Numbe Locke shar (XII	d in es	Numl Sha pledg other encur ec (XI	res ed or wise nber l	Numbe r of equity shares held in demate rialized form (XIV)
						of (A+B+ C2)	Class eg: X	Total			No. (a)	As a % of tot al Sh are s hel d (b)	No. (a)	As a % of tot al Sh are s hel d (b)	
10 0	Bodies Corporat e	Pluss Advanced Technologies Private Limited	AAACP 0792K	0	0	0.00	0.00	0.00	0.0	0.00	0	0.0	0	0.0	0
10 1	Other	Pluss Advanced Technologies B.V., Netherlands	ZZZZZ9 999Z	0	0	0.00	0.00	0.00	0.0	0.00	0	0.0	0	0.0	0
10 2	Bodies Corporat e	Murugappa Water Technology and Solutions Private Limited	AACCP 3796K	0	0	0.00	0.00	0.00	0.0	0.00	0	0.0	0	0.0	0
10	Bodies Corporat e	Payswiff Technologies Private Limited	AAGCR 5745L	0	0	0.00	0.00	0.00	0.0	0.00	0	0.0	0	0.0	0

Se ria l No .	Categor y	Name of the Shareholders (I)	PAN	No. of fully paid up equity shares held (IV)	Total nos. shares held (VII) = (IV)+(V)+ (VI)	Shareh olding as a % of total no. of shares (calcul ated as per SCRR, 1957) (VIII) As a % of	held in	of Voting R each class rrities (IX)	Tot al as a % of Tot al Vot ing rig hts		Numbo Locke shar (XII	d in es [)	Numb Sha pledg other encur eu (XI	res ed or wise nber d	Numbe r of equity shares held in demate rialized form (XIV)
						(A+B+ C2)	Class eg: X	Total			No. (a)	As a % of tot al Sh are s hel d (b)	No. (a)	As a % of tot al Sh are s hel d (b)	
10 4	Bodies Corporat e	Payswiff Solutions Private Limited	AAHCP 3442M	0	0	0.00	0.00	0.00	0.0	0.00	0	0.0	0	0.0	0
10 5	Bodies Corporat e	Payswiff Services Private Limited	AAHCP 4010F	0	0	0.00	0.00	0.00	0.0	0.00	0	0.0	0	0.0	0
10 6	Bodies Corporat e	Payswiff PTE Limited, Singapore	ZZZZZ9 999Z	0	0	0.00	0.00	0.00	0.0	0.00	0	0.0	0	0.0	0
10 7	Bodies Corporat e	TI Clean Mobility Private Limited	AAJCT 1836F	0	0	0.00	0.00	0.00	0.0	0.00	0	0.0	0	0.0	0

Se ria l No	Categor y	Name of the Shareholders (I)	PAN	No. of fully paid up equity shares held (IV)	Total nos. shares held (VII) = (IV)+(V)+ (VI)	Shareh olding as a % of total no. of shares (calcul ated as per SCRR, 1957) (VIII) As a % of	held in secu	of Voting R each class rrities (IX)	Tot al as a % of Tot al Vot ing rig hts		Numbo Locke shar (XII	d in es I)	Numl Sha pledg other encur et (XI	res ed or wise nber i III)	Numbe r of equity shares held in demate rialized form (XIV)
						(A+B+ C2)	Class eg: X	Total			No. (a)	As a % of tot al Sh are s hel d (b)	No. (a)	As a % of tot al Sh are s hel d (b)	
10 8	Bodies Corporat e	Cellestial E-Mobility Private Limited	AAICC 1147P	0	0	0.00	0.00	0.00	0.0	0.00	0	0.0	0	0.0	0
10 9	Bodies Corporat e	Cellestial E-Trac Private Limited	AAKCC 1272D	0	0	0.00	0.00	0.00	0.0	0.00	0	0.0	0	0.0	0
11 0	Bodies Corporat e	RHODIUS Abrasives GmbH, Germany (Formerly CUMI Abrasives GmbH)	ZZZZZ9 999Z	0	0	0.00	0.00	0.00	0.0	0.00	0	0.0	0	0.0	0
11	Bodies Corporat e	Kan and More Private Limited	AAJCK 5100H	0	0	0.00	0.00	0.00	0.0	0.00	0	0.0	0	0.0	0

Se ria 1 No .	Categor y	Name of the Shareholders (I)	PAN	No. of fully paid up equity shares held (IV)	Total nos. shares held (VII) = (IV)+(VI)	Shareh olding as a % of total no. of shares (calcul ated as per SCRR, 1957) (VIII) As a % of	held in	of Voting R each class trities (IX)	Tot al as of Tot al Vot ing rig hts		Numbe Locker shar (XII	d in es I)	Numb Sha pledg other encur et (XI	res ed or wise nber l	Numbe r of equity shares held in demate rialized form (XIV)
						(A+B+ C2)	Class eg: X	Total			No. (a)	As a % of tot al Sh are s hel d (b)	No. (a)	As a % of tot al Sh are s hel d (b)	
11 2	Other	RHODIUS Schleifwerkzeuge Verwaltungsgesellschaft mbH, Germany	ZZZZZ9 999Z	0	0	0.00	0.00	0.00	0.0	0.00	0	0.0	0	0.0	0
11	Other	RHODIUS Nederland B.V.,	ZZZZZ9 999Z	0	0	0.00	0.00	0.00	0.0	0.00	0	0.0	0	0.0	0
11 4	Other	RHODIUS S.A.R.L., France	ZZZZZ9 999Z	0	0	0.00	0.00	0.00	0.0	0.00	0	0.0	0	0.0	0
11 5	Other	RHODIUS Korea INC., South Korea	ZZZZZ9 999Z	0	0	0.00	0.00	0.00	0.0	0.00	0	0.0	0	0.0	0
11 6	Other	RHODIUS SOUTH AMERICA Ltda, Brazil	ZZZZZ9 999Z	0	0	0.00	0.00	0.00	0.0	0.00	0	0.0	0	0.0	0

Se ria l No	Categor y	Name of the Shareholders (I)	PAN	No. of fully paid up equity shares held (IV)	Total nos. shares held (VII) = (IV)+(V)+	Shareh olding as a % of total no. of shares (calcul ated as per SCRR, 1957) (VIII) As a % of	held in secu	of Voting R each class rrities (IX)			Numbo Locke shar (XII	d in es	Numb Sha pledg other encur ex (XI	res ed or wise nber l	Numbe r of equity shares held in demate rialized form (XIV)
						(A+B+ C2)	Class eg: X	Total			No. (a)	As a % of tot al Sh are s hel d (b)	No. (a)	As a % of tot al Sh are s hel d (b)	
11 7	Bodies Corporat e	IPLTech Electric Private LImited	AAFCI3 629B	0	0	0.00	0.00	0.00	0.0	0.00	0	0.0	0	0.0	0
11 8	Bodies Corporat e	Moshine Electronics Private Limited	AAMC M5997 K	0	0	0.00	0.00	0.00	0.0	0.00	0	0.0	0	0.0	0
-		TOTAL		41,33, 48,258	41,33, 48,258	50.30	41,33,48 ,258.00	41,33,48 ,258.00	50. 30	50.30	93, 45, 794	2.2	1,25 ,000	0.0	41,33,4 8,258

Promoter and Promoter Group - Individuals (Non-Resident Individuals/Foreign Individuals)

	Name	PAN	No. of fully paid up	Total nos. shares	Shareholding as a % of total no. of shares	clas	ting Rights helds of securities (IX) ing (XIV) thts	d in each	Shareholding, as a % assuming full conversion of convertible	Loc sl	nber of cked in nares XII)	pleo oth encu	nber of hares lged or erwise mbered XIII)	Number of equity shares held in dematerialized form (XIV)
Searial No.	of the Shareholders (I)		equity shares held (IV)	held (VII) = (IV)+(V) + (VI)	(calculated as per SCRR, 1957) (VIII) As a % of (A+B+C2)	Class eg: X	Total	as a % of Total Voting rights	securities (as a percentage of diluted share capital) (XI)= (VII)+(X) As a % of (A+B+C2)	No. (a)	As a % of total Shares held (b)	No. (a)	As a % of total Shares held (b)	
1	M M Veerappan	ADZPV6217 A	0	0	0.00	0.00	0.00	0.00	0.00	0	0.00	0	0.00	0
2	VALLIAMMAI MURUGAPPA N	AUEPV1880 H	12,890	12,890	0.00	12,890.00	12,890.00	0.00	0.00	0	0.00	0	0.00	12,890
3	Valli Arunachalam	AAAPA6566 D	11,90,583	11,90,583	0.14	11,90,583.00	11,90,583.00	0.14	0.14	0	0.00	0	0.00	11,90,583
	TOTAL		12,03,473	12,03,473	0.15	12,03,473.00	12,03,473.00	0.15	0.15	0	0.00	0	0.00	12,03,473

5. Statement showing shareholding pattern of public Shareholders

Categor	Category & Name of the Shareholder	No of Shareholde rs	No of fully paid up equity shares held	Partl y paid- up	No of Shares Underlyin g Depositor y Receipts	(IV+V+VI)	Shareholdi ng as a % of total no of shares (A+B+C2)	each	oting	ting Rights s of securities Rights		No of Shares Underlyin g Outstandi ng convertible securities (Including Warrants)	assuming full conversion of convertible Securities (as a	Number of Locked in Shares No As a . % of total Shares s held	Shares pledged otherwisencumbed d	equity shares held in dematerializ re ed form a of al re
								Class X	Clas s Y	Total						
	(I)	(III)	(IV)	(V)	(VI)	(VII)	(VIII)		((IX)		(X)	(XI)	(XII)	(XIII)	(XIV)
(1)	Institutions															
(a)	Mutual Funds		14,06,87,01	-	-	14,06,87,01 2	17.12	14,06,87,01 2	-	14,06,87,01	17.12	-	17.12	-	-	- 14,06,86,512
(b)	Venture Capital Funds		-	-	-	-	-	-	-	-	-	-	-		-	
(c)	Alternate Investment Funds		85,34,261	-	-	85,34,261	1.04	85,34,261	-	85,34,261	1.04	-	1.04		-	- 85,34,261
	Foreign Venture Capital Investors		-	-	-	-	-	-	-	-	-	-	-		-	-
	Foreign Portfolio Investors	555	15,91,98,63 5	-	-	15,91,98,63 5	19.37	15,91,98,63 5	-	15,91,98,63 5	19.37	-	19.37	- -	-	- 15,91,98,635
	Financial Institutions/Banks	2	_,= 0,0 = 0		-	2,30,515	0.03	2,30,515	-	2,30,515	0.03	-	0.03			- 2,30,515
	Insurance Companies	17	2,04,17,498	-	-	2,04,17,498	2.48	2,04,17,498	-	2,04,17,498		-	2.48		-	- 2,04,17,498
	Provident Funds/Pension Funds	1	47,10,897	-	-	47,10,897	0.57	47,10,897	-	47,10,897	0.57	-	0.57	-	-	- 47,10,897
(i)	Any Other															
	Foreign Institutional			-	-							-			-	-
	Investor	1	55,901			55,901	0.01	55,901		55,901	0.01		0.01			55,901
	Bank	1	500			500	0.00	500	-	500		-	0.00			- 500
	Sub Total (B)(1)	642	33,38,35,21 9	-	-	33,38,35,21 9	40.62	33,38,35,21 9	-	33,38,35,21 9	40.62	-	40.62	-	-	- 33,38,34,719
	Central Government/State Government(s)/Presid	-	-	-	-	-	-	-	-	-	-	-	-		-	-

Categor	Category & Name of the Shareholder	No of Shareholde rs	No of fully paid up equity shares held	Partl y paid- up	Shares Underlyin g Depositor y Receipts	(IV+V+VI)	Shareholdi ng as a % of total no of shares (A+B+C2)	eac	h class	ting Rights l	held in	securities (Including		of l	umber Locked Shares	Sh pled othe encu	ares	equity shares held in dematerializ
								No of '	J	Rights	Total as a % of (A+B+ C)			No ·	As a % of total Share s held	No.	As a % of total Share s held	
								Class X	Clas s Y	Total								
	(I)	(III)	(IV)	(V)	(VI)	(VII)	(VIII)			(IX)		(X)	(XI)	((XII)	(X	(III)	(XIV)
	ent of India	(===)	(= 1)	(1)	(/	(. 22)	(. ===)					(-2)	()	<u> </u>	\ <i>,</i>	(23	,	()
	Sub Total (B)(2)	-	-	_	_	-	-	_	-	-	-	_	-	-		-		
	Non-Institutions	-	-	-	_	-	-	-	-	_	-	-	-	-		-		_
(a)	Individual shareholders holding nominal share capital up to Rs.2 lakhs*		4,58,41,641		-	4,58,41,641		4,58,41,641		4,58,41,641	5.58	-	5.58	1	-	1		4,49,90,986
	ii.Individual shareholders holding nominal share capital in excess of Rs. 2 Lakhs		50,39,475	-	-	50,39,475	0.61	50,39,475	-	50,39,475	0.61	-	0.61	-	-	-		50,39,475
		-	-	-	-	-	-	-	-	-	-	-	-	-	-	-		-
	NBFCs Registered with RBI	1	6,375	-	_	6,375	0.00	6,375	-	6,375	0.00	-	0.00	-	-	-		6,375
	Employee Trusts	-	-	-	-	-	-	-	-	-	-	-	-	-	-	-		-
	Overseas Depositories (Holding DRs)(Balancing figure)	-	-	-	-	-	-	-	-	-	-	-	-	-	-	-		-
	Any Other																	
	Clearing Members	53			-	9,73,138	0.12			9,73,138	0.12	-	0.12		<u> </u>	-		9,73,138
	HUF	1,504			-	11,52,175	0.14	, ,		11,52,175	0.14	-	0.14		-	-		11,52,175
	Trusts	10	, -, -	-	-	1,28,492	0.02	, -, -		1,28,492	0.02		0.02		_	-		1,28,492
	NON RESIDENT INDIANS	4,922	36,42,287	-	_	36,42,287	0.44	36,42,287	-	36,42,287	0.44	-	0.44	-	-	-		36,25,027
	CLEARING MEMBERS	-	-	-	_	-	-	-	-	-	-	-	-	-	-	-		-

Categor	Category & Name of the Shareholder	No of Shareholde rs	equity shares held	Partl y paid- up	No of Shares Underlyin g Depositor y Receipts	(IV+V+VI)	Shareholdi ng as a % of total no of shares (A+B+C2)	eacl	h clas	ting Rights s of securition	es	ng convertible securities (Including Warrants)	Shareholdi ng as a % assuming full conversion of convertible Securities (as a percentage of diluted share capital)	of I	Locked Shares	Sha pledg other encur	ares ged or	Number of equity shares held in dematerializ ed form
											(A+B+ C)				total Share s held		total Share s held	
								Class X	Clas s Y	Total								
	(I)	(III)	(IV)	(V)	(VI)	(VII)	(VIII)			(IX)		(X)	(XI)	(XII)	(X.	III)	(XIV)
	NON RESIDENT INDIAN NON REPATRIABLE	-	-	-	-	-	-	-	-	-	-	-	-	-	-	-	-	-
	BODIES CORPORATES	1,655	80,60,932	-	-	80,60,932	0.98	80,60,932		80,60,932		-	0.98		-	-	-	80,53,947
	Sub Total (B)(3)		6,48,44,515	0	0	6,48,44,515	7.89	6,48,44,515	0	6,48,44,515	7.89	0	7.89	0	0	0	0	6,39,69,615
	Total Public Shareholding $(B) = (B)(1)+(B)(2)+(B)(3)$		39,86,79,73 4	0	0	39,86,79,73 4	48.51	39,86,79,73 4	0	39,86,79,73 4	48.51	0	48.51	0	0	0	0	39,78,04,334

Public Shareholding - Institutions (Domestic)-Mutual Funds

Name of the Shareholders (I)	No. of fully paid up equity shares held (IV)	Total nos. shares held (VII) = (IV)+(V)+ (VI)	Shareholdin g as a % of total no. of shares (calculated as per SCRR, 1957) (VIII) As a % of (A+B+C2)			Total as a % of Total Votin g rights	Shareholding , as a % assuming full conversion of convertible securities (as a percentage of diluted share capital) (XI)= (VII)+(X) As a % of (A+B+C2)	Number of equity shares held in dematerialize d form (XIV)
				Class eg: X	Total	118.100		
ADITYA BIRLA SUN LIFE TRUSTEE PRIVATE LIMITED A/C	1,05,31,699	1,05,31,699	1.28	1,05,31,699.00	1,05,31,699.00	1.28	1.28	1,05,31,699
CANARA ROBECO MUTUAL FUND A/C CANARA ROBECO EMERGI	1,00,36,061	1,00,36,061	1.22	1,00,36,061.00	1,00,36,061.00	1.22	1.22	1,00,36,061
HDFC MUTUAL FUND - HDFC NIFTY200 MOMENTUM 30 ETF	2,04,37,236	2,04,37,236	2.49	2,04,37,236.00	2,04,37,236.00	2.49	2.49	2,04,37,236
UTI - S&P BSE SENSEX NEXT 50 EXCHANGE TRADED FUND	85,84,828	85,84,828	1.04	85,84,828.00	85,84,828.00	1.04	1.04	85,84,828
SBI S&P BSE SENSEX NEXT 50 ETF	1,21,13,899	1,21,13,899	1.47	1,21,13,899.00	1,21,13,899.00	1.47	1.47	1,21,13,899
AXIS MUTUAL FUND TRUSTEE LIMITED A/C AXIS MUTUAL F	4,02,04,182	4,02,04,182	4.89	4,02,04,182.00	4,02,04,182.00	4.89	4.89	4,02,04,182
TOTAL	10,19,07,90	10,19,07,90	12.40	10,19,07,905.0	10,19,07,905.0 0	12.40	12.40	10,19,07,905

Public Shareholding - Foreign Portfolio Investors

Serial	Name of the	No. of fully paid up equity shares	Total nos. shares held	Shareholding as a % of total no. of shares (calculated as	Number of Voting	Rights held in each cla	ass of securities	Shareholding, as a % assuming full conversion of convertible securities	Number of equity shares held in dematerialized
No.	Shareholders (I)	held (IV)	(VII) = (IV)+(V)+ (VI)	per SCRR, 1957) (VIII) As a % of (A+B+C2)		ting (XIV) ghts	Total as a % of Total Voting rights	(as a percentage of diluted share capital) (XI)= (VII)+(X) As a % of (A+B+C2)	form (XIV)
					Class eg: X	Total			
1	SMALLCAP WORLD FUND, INC	1,70,82,421	1,70,82,421	2.08	1,70,82,421.00	1,70,82,421.00	2.08	2.08	1,70,82,421
2	GOVERNMENT PENSION FUND GLOBAL	1,04,74,260	1,04,74,260	1.27	1,04,74,260.00	1,04,74,260.00	1.27	1.27	1,04,74,260
	TOTAL	2,75,56,681	2,75,56,681	3.35	2,75,56,681.00	2,75,56,681.00	3.35	3.35	2,75,56,681

6. Statement showing shareholding pattern of non-Promoter – non-public Shareholders

Categor y	Category & Name of the Shareholder	PA N	No of Shareholde rs	No of fully paid up equity shares held	No of Partl y paid- up equit y share s held	Shares Underlyi	of Shares Held (IV+V+VI	ng as a % of total no	Number of V		Rights held securities		Shares Underlyin g Outstandi ng convertibl e securities	Shareholdi ng as a % assuming full conversion of convertible Securities (as a percentage of diluted share capital)	Numb Locke Shar	ed in	Numb Sha pledg other encum	res ed or wise	Number of equity shares held in dematerializ ed form
									No of V	oting I	Rights	Total as a % of (A+B+ C)				As a % of total Share s held		As a % of total Share s held	
									Class X	Clas s Y	Total								
	(I)	(II)	(III)	(IV)	(V)	(VI)	(VII)	(VIII)		(I	X)		(X)	(XI)	(XI	I)	(XI	II)	(XIV)
(1)	Custodian/ DR Holder	-	-	-	-	-	-	-	-	-	-	-	-	-	-	-	-	-	-
(2)	Employee Benefit Trust (under SEBI (Share based Employee Benefit) Regulations 2014)	-	-	-	-	-	-	-	-	-	-	-	-	-	-	-	-	-	-
		-	-	-	-	-	-	-	-	-	-	-	-	-	-	-	-	-	-
	Total Non- Promoter- Non Public Shareholdin g = C(1)+(C)(2)	-	-	-	-	-		-		-	-	-	-	-	-	-	-	-	
	Total (A+B+C)		1,30,153	82,18,06,2 16			82,18,06,2 16		82,18,06,216 00		82,18,06,2 16			100.00	93,45,79 4	1.14	1,25,00 0		82,09,30,816

7. List of top ten holders of Equity Shares as on December 31, 2022

Sr.	Name of the Shareholder	Total number of	Number of Equity Shares	Total shareholding as a % of
No		Equity Shares	held in dematerialized form	total number of Equity Shares
1.	Cholamandalam Financial	37,28,85,889	37,28,85,889	45.37
	Holdings Limited			
2.	Axis Mutual Fund Trustee	4,02,04,182	4,02,04,182	4.89
	Limited A/C			
3.	Ambadi Investments Limited	3,37,21,870	3,37,21,870	4.10
4.	HDFC Trustee Company Ltd -	2,04,37,236	2,04,37,236	2.49
	A/C HDFC Mid-Cap			
	Opportunities Fund			
5.	Smallcap World Fund, Inc.	1,70,82,421	1,70,82,421	2.08
6.	SBI Blue Chip Fund	1,21,13,899	1,21,13,899	1.47
7.	Aditya Birla Sun Life Trustee	1,05,31,699	1,05,31,699	1.28
	Private Limited			
8.	Government Pension Fund Global	1,04,74,260	1,04,74,260	1.27
9.	Canara Robeco Mutual Fund A/C	1,00,36,061	1,00,36,061	1.22
	Canara Robeco Equity			
10.	UTI Nifty 200 Momentum 30	85,84,828	85,84,828	1.04
	Index Fund			
	Total	53,60,72,345	53,60,72,345	65.23

8. List of top ten holders of non-convertible securities as on beneficiary position data of our Company as on December 31, 2022 (on cumulative basis)

(₹ in crores)

Sr. No	Name	Amount outstanding	% of total non-convertible securities outstanding
1.	State Bank of India	1,950.00	10.16%
2.	Aditya Birla Sun Life Mutual Fund	1,205.00	6.28%
3.	Larsen and Toubro Limited	805.00	4.19%
4.	SBI Mutual Fund	780.20	4.06%
5.	Kotak Mutual Fund	650.00	3.39%
6.	HDFC Life Insurance Company Limited	640.00	3.33%
7.	HDFC Mutual Fund	580.00	3.02%
8.	ICICI Mutual Fund	575.00	3.00%
9.	SBI Life Insurance Co. Ltd	520.00	2.71%
10.	Azim Premji Trust	502.50	2.62%
	Total	8,207.70	42.76%

9. Shareholding of the Promoter and Promoter Group in our Company as on December 31, 2022:

Sr.	Name of the Promoter/	Total number of	Number of Equity Shares	Total shareholding as a % of
No.	Promoter Group	Equity Shares	held in dematerialized form	total number of Equity Shares
1.	M A Alagappan* (Holds shares	3,55,850	3,55,850	0.04
	on behalf of Kadamane Estates)			
2.	M A M Arunachalam	65,000	65,000	0.01
3.	Arun Alagappan	9,50,000	9,50,000	0.12
4.	M A Alagappan	24,88,760	24,88,760	0.30
5.	A Vellayan	1,35,785	1,35,785	0.02
6.	M M Murugappan	21,035	21,035	0.00
7.	M V Subbiah HUF	10,000	10,000	0.00
8.	A Venkatachalam	2,09,605	2,09,605	0.03
9.	V Narayanan	2,54,000	2,54,000	0.03
10.	V Arunachalam	2,42,515	2,42,515	0.03
11.	Arun Venkatachalam	4,03,750	4,03,750	0.05
12.	M M Venkatachalam	0	0	0.00
13.	M V Subbiah	0	0	0.00
14.	S Vellayan	0	0	0.00
15.	M A Alagappan HUF	0	0	0.00
16.	A Vellayan HUF	0	0	0.00
17.	M M Muthiah HUF	0	0	0.00
18.	M M Murugappan HUF	0	0	0.00
19.	M A M Arunachalam HUF	0	0	0.00
20.	M V Murugappan HUF	0	0	0.00
21.	M M Muthiah	0	0	0.00
22.	M V Subramanian	0	0	0.00
23.	M V Muthiah	0	0	0.00
24.	M M Venkatachalam HUF	0	0	0.00

Sr.	Name of the Promoter/	Total number of	Number of Equity Shares	Total shareholding as a % of
No.	Promoter Group	Equity Shares	held in dematerialized form	total number of Equity Shares
25. 26.	M M Veerappan Murugappa & Sons (M V	0	0	0.00
20.	Subbiah, M A Alagappan & M	O	v	0.00
	M Murugappan hold shares of			
	our Company on behalf of the firm)			
27.	Tube Investments of India	0	0	0.00
	Limited	Ů	v	0.00
28.	New Ambadi Estates Private	0	0	0.00
29.	Limited Coromandel International	0	0	0.00
29.	Limited International	U	Ü	0.00
30.	A Venkatachalam HUF	7,000	7,000	0.00
31.	Ambadi Enterprises Limited	2,91,380	2,91,380	0.04
32.	Carborundum Universal Limited	500	500	0.00
33.	E.I.D. Parry (India) Limited Ambadi Investments Limited	1,965 3,37,21,870	1,965 3,37,21,870	0.00 4.10
35.	Cholamandalam Financial	37,28,85,889	37,28,85,889	45.37
	Holdings Limited	27,20,00,00	27,20,00,009	.0.07
	ter Group			
36.	Valli Annamalai	12,500	12,500	0.00
37. 38.	M. Vellachi Valli Subbiah	11,60,427	11,60,427	0.14
39.	Lakshmi Chockalingam	6,685	6,685	0.00
40.	Lakshmi Venkatachalam	0	0	0.00
41.	Lalitha Vellayan	1,39,630	1,39,630	0.02
42.	Meyyammai Venkatachalam	50,255	50,255	0.01
43.	A M Meyyammai Meenakshi Murugappan	2,51,880 245	2,51,880 245	0.00
45.	Valli Arunachalam	11,90,583	11,90,583	0.00
46.	Valli Alagappan	5,200	5,200	0.00
47.	Solachi Ramanathan	20,000	20,000	0.00
48.	Vedika Meyyammai	1,08,280	1,08,280	0.01
49.	Arunachalam A V Nagalakshmi	15,960	15,960	0.00
50.	M V AR Meenakshi	8,53,155	8,53,155	0.10
51.	A. Keertika Unnamalai	2,27,440	2,27,440	0.03
52.	Sigapi Arunachalam	74,255	74,255	0.01
53.	Uma Ramanathan	23,500	23,500	0.00
54. 55.	V Vasantha Dhruv M Arunachalam	1,250 50,000	1,250 50,000	0.00
56.	Kanika Subbiah	67,000	67,000	0.01
57.	Pranav Alagappan	3,11,440	3,11,440	0.04
58.	Valli Muthiah	0	0	0.00
59.	Baby Anannya Lalitha	0	0	0.00
60.	Arunachalam M M Seethalakshmi	0	0	0.00
61.	Niranthara Alamelu Jawahar	0	0	0.00
62.	Sivagami Natesan	0	0	0.00
63.	Master Kabir Subbiah	0	0	0.00
64.	Master Karthik Subbiah	0	0	0.00
65. 66.	Lakshmi Ramaswamy A A Alagammai	0 2,894	0 2,894	0.00
67.	B Rishika Reddy	2,894	2,894	0.00
68.	Baby Ahana Lalitha Narayanan	0	0	0.00
69.	Umayal.R.	49,455	49,455	0.01
70.	Master Krishna Murugappan	0	0	0.00
71.	Muthiah Nila Lakshmi Muthiah	0	0	0.00
72.	Valliammai Murugappa	12,890	12,890	0.00
73.	A M M Vellayan Sons P Ltd.	26,675	26,675	0.00
74.	M.M.Muthiah Research	1,41,750	1,41,750	0.02
	Foundation			
75. 76.	Parry Enterprises Limited Coromandel Engineering	1,965	1,965	0.00
/0.	Company Limited Engineering	U	0	0.00
77.	Ar Lakshmi Achi Trust	4,77,145	4,77,145	0.06
78.	M A Alagappan Holdings	1,70,700	1,70,700	0.02
	Private Limited			

Sr. No.	Name of the Promoter/ Promoter Group	Total number of Equity Shares	Number of Equity Shares held in dematerialized form	Total shareholding as a % of total number of Equity Shares
79.	Murugappa Educational And Medical Foundation	1,965	1,965	0.00
80.	MA Murugappan Holdings LLP (M A Murugappan Holdings Private Ltd Was Converted Its Status To LLP)	75,000	75,000	0.01
81.	Lakshmi Ramaswamy Family Trust-A A Alagammai & Lakshmi Ramaswamy Holds Shares on behalf Of the Trust	5,50,630	5,50,630	0.07
82.	Murugappan Arunachalam Children Trust-Sigappi Arunachalam, MAM Arunachalam, AM Meyammai Are Trustees	74,405	74,405	0.01
83.	Valli Subbiah Benefit Trust (S Vellayan & A Vellayan Holds Shares On Behalf Of The Trust)	1,93,375	1,93,375	0.02
84.	V S Bhairavi Trust (M V Subbiah & Kanika Subbiah Holds Shares On Behalf Of The Trust)	1,88,875	1,88,875	0.02
85.	Arun Murugappan Children Trust-MAM Arunachalam & Sigappi Arunachalam Holds Shares On Behalf Of Trust	1,41,160	1,41,160	0.02
86.	M A.Alagappan Grand Children Trust (Arun Alagappan And AA Alagammai Holds Shares On Behalf Of Trust	1,57,250	1,57,250	0.02
87.	K S Shambhavi Trust (M V Subbiah & S Vellayan Holds Shares On Behalf Of The Trust)	1,55,955	1,55,955	0.02
88.	M V Seetha Subbiah Benefit Trust (S Vellayan & A Vellayan Holds Shares On Behalf Of The Trust)	2,64,000	2,64,000	0.03
89.	Parry America Inc	0	0	0.00
90.	Parrys Investments Limited Parry Infrastructure Company Private Limited	0	0	0.00
92.	Parrys Sugar Limited	0	0	0.00
93.	Parry Agrochem Exports Ltd	0	0	0.00
94.	Parry International DMCC	0	0	0.00
95. 96.	Alimtec S.A. Coromandel Chemicals Limited (formerly Parry Chemicals Limited)	0	0	0.00
97.	CFL Mauritius Limited	0	0	0.00
98. 99.	Sabero Organics America SA Sabero Argentina Sa	0	0	0.00
100.	Sabero Organics Philippines Asia Inc.	0	0	0.00
101.	Mexico S.A. DE C.V. (Formerly Sabero Organics Mexico S.A. De C.V.)	0	0	0.00
102.	(Limited Liability Company)	0	0	0.00
103.	Yanmar Coromandel Agrisolutions Pvt. Ltd. Coromandel International	0	0	0.00
	(Nigeria) Limited Tunisian Indian Fertilizer S.A.,	0	0	0.00
106.	` 3/	0	0	0.00
107.	Africa US Nutraceuticals LLC	0	0	0.00
	Parry Sugars Refinery India Pvt.	0	0	0.00
	Ltd. (Formerly Known As			

Sr.	Name of the Promoter/	Total number of	Number of Equity Shares	Total shareholding as a % of
No.	Promoter Group Silkroad Sugar Private Ltd)	Equity Shares	held in dematerialized form	total number of Equity Shares
109.	Algavista Greentech Private	0	0	0.00
10).	Limited			0.00
110.	La Bella Botanics LLC	0	0	0.00
111.	Dare Ventures Limited	0	0	0.00
	(Formerly Dare Investments			
112.	Limited) Parry Agro Industries Ltd.	0	0	0.00
112.	(Formerly Parry Estates	U	O	0.00
	Limited)			
113.	Murugappa Management	0	0	0.00
	Services Private Ltd.			
	Parry Murray Ltd. Uk	0	0	0.00
	Financiere C 10	0	0	0.00
	Sedis, SAS	0	0	0.00
	Sedis Company Ltd. Sedis GmbH	0	0	0.00
		0	0	0.00
		0	0	0.00
	Limited			
121.		0	0	0.00
122.		0	0	0.00
123.	Cholamandalam Home Finance Limited (formerly	0	0	0.00
	Cholamandalam Distribution			
	Services Limited)			
124.	,	0	0	0.00
	Services Pvt. Ltd. (Formerly			
	Chola Insurance Services Pvt.			
10.5	Ltd.)	0		0.00
125. 126.	Chola Business Services Ltd. Kartik Investments Trust	0	0	0.00
120.	Limited Investments Trust	U	O	0.00
127.		0	0	0.00
	Limited			
128.		0	0	0.00
120	Insurance Company Ltd.	0		0.00
129.	Cholamandalam MS Risk Services Ltd.	0	0	0.00
130.	Chola People And Marketing	0	0	0.00
	Services Private Limited	_		
	(Formerly Chola People			
	Services Private Ltd.)			
		0	0	0.00
	Net Access (India) Limited Southern Energy Development	0	0	0.00
133.	Corporation Ltd.	U	O	0.00
134.	Sterling Abrasives Ltd.	0	0	0.00
135.	CUMI (Australia) Pty Ltd	0	0	0.00
136.	CUMI Middle East FZE	0	0	0.00
	CUMI International Ltd	0	0	0.00
	Volszhsky Abrasives Works	0	0	0.00
139.	Foskor Zirconia Pty Limited,	0	0	0.00
140.	South Africa CUMI Abrasives And Ceramics	0	0	0.00
140.	Company Ltd, China	U	U	0.00
141.	CUMI Europe s.r.o	0	0	0.00
142.	Wendt (India) Ltd.	0	0	0.00
143.	Murugappa Morgan Thermal	0	0	0.00
	Ceramics Ltd.	_		
144.		0	0	0.00
	MM Muthiah Sons P Ltd. Yelnoorkhan Group Estates	0	0	0.00
	AMM Foundation	0	0	0.00
	M M Muthiah Family Trust (M	46,620	46,620	0.00
	M Murugappan & M M Muthiah	,.20	. 2,020	3.01
	Holds Shares On Behalf Of The			
1.40	Trust)	46.055	4000	0.01
149.	M M Veerappan Family Trust (M M Murugappan &	46,055	46,055	0.01
	III IIIIugappan &			<u>I</u>

Sr.	Name of the Promoter/	Total number of	Number of Equity Shares	Total shareholding as a % of
No.	Promoter Group Meenakshi Murugappan Holds	Equity Shares	held in dematerialized form	total number of Equity Shares
	Shares On Behalf Of Trust)			
150.		4,74,130	4,74,130	0.06
	M Venkatachalam And M V			
	Muthiah Holds Shares On			
151.	Behalf Of The Trust) M V Subramanian Family Trust	4,74,130	4,74,130	0.06
131.	(M M Venkatachalam And M V	4,74,130	4,74,130	0.00
	Subramanian Holds Shares On			
	Behalf Of Trust)			0.00
152.	TI Absolute Concepts Private Limited	0	0	0.00
153.	M M Murugappan Family Trust	3,33,000	3,33,000	0.04
100.	(M M Murugappan And	2,22,000	2,22,000	
	Meenakshi Murugappan Are			
154	The Trustees)	25.000	25 000	0.00
154.	Meenakshi Murugappan Family Trust (M M Murugappan &	25,000	25,000	0.00
	Meenakshi Murugappan Are			
	The Trustees)			
155.		1,22,550	1,22,550	0.01
	Trust (M M Venkatachalam And Lakshmi Venkatachalam Are			
	The Trustees)			
156.	j	0	0	0.00
	Trust (M M Venkatachalam And			
	Lakshmi Venkatachalam Are The Trustees)			
157.	,	15,24,534	15,24,534	0.19
	Vellayan And Kanika Subbiah	, ,	, ,	
	Are The Trustees)			
158.	Saraswathi Trust (M V Subbiah, S Vellayan And M V Seetha	7,79,785	7,79,785	0.09
	Subbiah Are The Trustees)			
159.	CG Power And Industrial	0	0	0.00
1.00	Solutions Limited	0	0	0.00
160.	CUMI AWUKO Abrasives GmbH, Germany (Formerly,	0	0	0.00
	CUMI Gmbh)			
161.	Pluss Advanced Technologies	0	0	0.00
1.60	Private Limited	0	0	0.00
162.	Pluss Advanced Technologies B.V., Netherlands	0	Ü	0.00
163.		0	0	0.00
	And Solutions Private Limited			
164.	Payswiff Technologies Private Limited	0	0	0.00
165.	Payswiff Solutions Private	0	0	0.00
	Limited	•	•	
166.		0	0	0.00
167	Limited Payswiff PTE Limited,	0	0	0.00
107.	Singapore Ellinted,	U	U	0.00
168.	TI Clean Mobility Private	0	0	0.00
4.40	Limited			0.00
169.	Cellestial E-Mobility Private Limited	0	0	0.00
170.		0	0	0.00
	Limited	Ť	· ·	
171.		0	0	0.00
	Germany (Formerly CUMI Abrasives Gmbh)			
172.	,	0	0	0.00
	RHODIUS Schleifwerkzeuge	0	0	0.00
	Verwaltungsgesellschaft Mbh,			
174.	Germany Rhodius Nederland B.V.,	0	0	0.00
174.		0	0	0.00
176.	Rhodius Korea Inc., South	0	0	0.00
	Korea			

Sr. No.	Name of the Promoter/ Promoter Group	Total number of Equity Shares	1	Total shareholding as a % of total number of Equity Shares
177.	Rhodius South America Ltda,	0	0	0.00
	Brazil			
178.	IPL Tech Electric Private	0	0	0.00
	Limited			
179.	Moshine Electronics Private	0	0	0.00
	Limited			

10. Details of the Directors' shareholding in our Company, as on December 31, 2022:

As on December 31, 2022, except the following, none of the Directors hold any Equity Shares, qualification shares or any outstanding options in our Company:

Sr.	Name of the Directors	Designation	Total number of Equity	Total shareholding as a % of
No			Shares	total number of Equity Shares
1.	M.A.M. Arunachalam	Non-Executive -	65,000	0.01
		Director		
2.	Ravindra Kumar Kundu	Executive Director	1,66,685	0.01

11. Details of shareholding of Directors in subsidiaries, associates and joint ventures as of the date of this Draft Shelf Prospectus

Nil

12. Statement of the aggregate number of securities of our Company and our Subsidiary purchased or sold by our Promoters, Promoter Group, our Directors and the directors of our Promoters and/or their relatives within six months immediately preceding the date of filing of this Draft Shelf Prospectus.

Except for the details as set out in the table below, no securities of our Company have been purchased or sold by our Promoters, Promoter group, our Directors, directors of our Promoter and/or their relatives within six months immediately preceding the date of filing of this Draft Shelf Prospectus

Name of promoter	Promote/ Promoter Group	Nature of transaction	Date of Transacti on	Shareholdin g as on September 30, 2022	Number of equity shares purchased/sold/transfe rred	Shareholdi ng as on December 31, 2022
A M M Vellayan Sons P Ltd	Promoter Group	Purchase of shares	November 4, 2022	26,575	100	26,675
A A Alagamma i (on behalf of Lakshmi Ramaswa my Family Trust)	Promoter Group	Transfer of shares	November 9, 2022	5,85,630	(35,000)	5,50,630

13. (a) Statement of capitalization (Debt to Equity Ratio) of our Company - Consolidated

(₹ in crore, except debt/ equity ratio)

- · · ·	D 7 . D 7 04 0000	(Vin erore, except deon equity ratio)
Particulars Particulars	Pre-Issue as at December 31, 2022	Post Issue as Adjusted
Debt		
Debt Securities & Subordinated Liabilities	24,83,102	29,83,102
Borrowings (Other than Debt Securities)	64,47,507	64,47,507
Total Debt (A)	89,30,609	9,430,609
Equity		
Equity Share Capital	16,443	16,443
Other Equity	13,41,719	13,41,719
Non- Controlling Interests	13,58,162	13,58,162
Total Equity (B)		
Debt/ Equity (C= A/B)*	6.58	6.94

The debt-equity ratio post Issue in indicative on account of the assumed inflow of ₹ 5,000 crores from the proposed Issue. The actual debt-equity ratio post the Issue would depend on the actual position of debt and equity on the Deemed Date of Allotment.

(b) Statement of capitalization (Debt to Equity Ratio) of our Company - Standalone

(₹ in crore, except debt/ equity ratio)

Particulars	Pre-Issue as at December 31, 2022	Post Issue as Adjusted
Debt		
Debt Securities & Subordinated Liabilities	24,83,038	29,83,038
Borrowings (Other than Debt Securities)	64,47,507	64,47,507
Total Debt (A)	89,30,545	94,30,545
Equity		
Equity Share Capital	16,443	16,443
Other Equity	13,36,564	13,36,564
Total Equity (B)	13,53,007	13,53,007
Debt/ Equity (C= A/B)*	6.60	6.97

The debt-equity ratio post Issue in indicative on account of the assumed inflow of ₹ 5,000 crores from the proposed Issue. The actual debt-equity ratio post the Issue would depend on the actual position of debt and equity on the Deemed Date of Allotment.

For details regarding total outstanding debt of our Company, see "Disclosures on Existing Financial Indebtedness" on page 207.

14. Details of Promoter's shareholding in our Company's Subsidiaries

As on the date of this Draft Shelf Prospectus, the following are the details of our Promoter's shareholding in our Company's subsidiaries:

Cholamandalam Home Finance Limited				
Name of the Shareholder	No. of Equity Shares of Rs.10/- each	% to Paid-up shares		
M A Alagappan*	2	0.00		
M M Venkatachalam*	1	0.00		
A Vellayan*	1	0.00		
M M Murugappan*	1	0.00		
Arun Alagappan*	1	0.00		

^{*}Beneficial interest in the shares is held by Cholamandalam Investment and Finance Company Limited.

Cholamandalam Securities Limited				
Name of the Shareholder	No. of Equity Shares of Rs. 10/- each	% to Paid-up shares		
M A Alagappan*	9	0.00		
M. M. Venkatachalam*	1	0.00		
A. Vellayan*	1	0.00		
M M. Murugappan*	1	0.00		
Arun Alagappan*	1	0.00		

^{*}Beneficial interest in the shares is held by Cholamandalam Investment and Finance Company Limited

15. Debt securities issued at a premium or a discount

ISIN	Type of debt	Investor name	Issue at Premiu m/Disco unt	Amoun t raised	Face value	Iss ue dat e	M at uri ty da te	(Discount)/ premium on issuance	(Discount)/ premium outstandi ng as of December 31, 2022
INE121	Non-	POSTAL LIFE		50,00,0	10,00	Ap	Ap	13,41,498	2,85,973
A07OI	Convertible	INSURANCE FUND A/C	Premium	0,000.0	,000.	ril	ril		
7	Debentures	UTIAMC		0	00	12,	11,		
						201	20		
						8	24		
INE121	Non-	RURAL POSTAL LIFE			10,00	Ap	Ap	5,36,599	1,14,389
A07OI	Convertible	INSURANCE FUND A/C	Premium	20,00,0	,000.	ril	ril		
7	Debentures	UTIAMC		0,000.0	00	12,	11,		
				0		201	20		
						8	24		
INE121	Subordinated	UTI MF		1,00,00,	10,00	Ma	Ma	27,15,000	14,20,371
A08OG	debts		Premium	00,000.	,000.	rch	rch		
9				00	00	26,	24,		

ISIN	Type of debt	Investor name	Issue at Premiu m/Disco unt	Amoun t raised	Face value	Iss ue dat e	M at uri ty da te	(Discount)/ premium on issuance	(Discount)/ premium outstandi ng as of December 31, 2022
						201	20		
INE121 A08OG 9	Subordinated debts	MAX NEW YORK LIFE INSURANCE	Premium	15,00,0 0,000.0 0	10,00 ,000. 00	8 Ma rch 26, 201	28 Ma rch 24, 20 28	4,07,250	2,13,055
INE121 A08OG 9	Subordinated debts	UTI MF	Premium	1,00,00, 00,000. 00	10,00 ,000. 00	Ma rch 26, 201	Ma rch 24, 20 28	26,28,548	13,78,165
INE121 A08OG 9	Subordinated debts	ICICI BANK LTD	Premium	50,00,0 0,000.0 0	10,00 ,000. 00	Ma rch 26, 201	Ma rch 24, 20 28	13,14,500	6,89,201
INE121 A08OG 9	Subordinated debts	ITI GILTS PVT LTD	Premium	15,00,0 0,000.0 0	10,00 ,000. 00	Ma rch 26, 201	Ma rch 24, 20 28	3,94,350	2,06,760
INE121 A07PF 0	Non- Convertible Debentures	ICICI BANK LTD	Premium	25,00,0 0,000.0 0	10,00 ,000. 00	Feb rua ry 12, 202	Fe bru ary 10, 20 23	10,24,000	37,996
INE121 A07PN 4	Non- Convertible Debentures	ICICI BANK LTD	Premium	1,00,00, 00,000. 00	10,00 ,000. 00	Jul y 31, 202	Jul y 31, 20 24	7,98,000	3,16,675
INE121 A07QJ 0	Non- Convertible Debentures	KOTAK MAHINDRA BANK LTD	Premium	97,40,0 0,000.0 0	10,00 ,000. 00	Feb rua ry 11, 202 2	Ma rch 11, 20 25	1,67,49,87 8	1,24,30,33
INE121 A07QP 7	Non- Convertible Debentures	AK CAPITAL FINANCE LTD	Discount	1,05,00, 00,000. 00	10,00 ,000. 00	Ma rch 18, 202 2	Ma rch 18, 20 27	(99,16,20 0)	(88,18,079
INE121 A07PN 4	Non- Convertible Debentures	MORGAN STANLEY INDIA PD PVT LTD	Discount	15,00,0 0,000.0 0	10,00 ,000. 00	Jul y 31, 202 2	Jul y 31, 20 24	(7,56,150)	(6,12,121)
INE121 A07PN 4	Non- Convertible Debentures	HDFC BANK LTD	Discount	50,00,0 0,000.0 0	10,00 ,000. 00	Jul y 31, 202 2	Jul y 31, 20 24	(25,20,50	(20,40,405
INE121 A07PN 4	Non- Convertible Debentures	ADITYA BIRLA SUNLIFE MF	Discount	65,00,0 0,000.0 0	10,00 ,000. 00	Jul y 31, 202 2	Jul y 31, 20 24	(32,76,65 0)	(26,52,526
INE121 A07PN 4	Non- Convertible Debentures	AK CAPITAL FINANCE LTD	Discount	85,00,0 0,000.0 0	10,00 ,000. 00	Jul y 31, 202 2	Jul y 31, 20 24	(42,84,85	(34,68,688
INE121 A07PN	Non- Convertible	ICICI BANK LTD	Discount	1,00,00, 00,000.	10,00 ,000.	Jul y	Jul y	(50,41,00 0)	(40,80,810

ISIN	Type of debt	Investor name	Issue at Premiu m/Disco unt	Amoun t raised	Face value	Iss ue dat e	M at uri ty da te	(Discount)/ premium on issuance	(Discount)/ premium outstandi ng as of December 31, 2022
4	Debentures			00	00	31, 202 2	31, 20 24		,
INE121 A07PN 4	Non- Convertible Debentures	ICICI BANK LTD	Discount	1,50,00, 00,000. 00	10,00 ,000. 00	Jul y 31, 202 2	Jul y 31, 20 24	(75,61,50 0)	(61,21,214
INE121 A07PN 4	Non- Convertible Debentures	UTI MF	Discount	2,00,00, 00,000. 00	10,00 ,000. 00	Jul y 31, 202 2	Jul y 31, 20 24	(1,00,82,0 00)	(81,61,619
INE121 A07PN 4	Non- Convertible Debentures	MORGAN STANLEY INDIA PD PVT LTD	Discount	3,35,00, 00,000. 00	10,00 ,000. 00	Jul y 31, 202 2	Jul y 31, 20 24	(1,68,87,3 50)	(1,36,70,7 12)
INE121 A07PP 9	Non- Convertible Debentures	STATE BANK OF INDIA	Discount	2,00,00, 00,000. 00	10,00 ,000. 00	Oct obe r 26, 202	Oc tob er 25, 20 24	(2,89,50,0	(2,50,24,5 76)
INE121 A07OI 7	Non- Convertible Debentures	SBI MF	Premium	8,00,00, 00,000. 00	10,00 ,000. 00	Ap ril 12, 202 2	Ap ril 11, 20 24	2,54,99,87	2,31,63,63
INE121 A07OI 7	Non- Convertible Debentures	AXIS BANK LTD	Premium	1,00,00, 00,000. 00	10,00 ,000. 00	Ap ril 12, 202 2	Ap ril 11, 20 24	31,87,485	28,95,454
INE121 A07OI 7	Non- Convertible Debentures	HDFC MF	Premium	1,00,00, 00,000. 00	10,00 ,000. 00	Ap ril 12, 202 2	Ap ril 11, 20 24	31,87,485	28,95,454
INE121 A07QH 4	Non- Convertible Debentures	SBI MF	Discount	5,00,00, 00,000. 00	10,00 ,000. 00	De ce mb er 29, 202	De ce mb er 27, 20 24	(19,60,50, 000)	(18,41,29, 754)

16. Details of any acquisition or amalgamation in the last one year

Our Company has not made any acquisition or amalgamation in the last one year prior to the date of this Draft Shelf Prospectus.

17. Details of any reorganization or reconstruction in the last one year

Our Company has not made any reorganisation or reconstruction in the last one year prior to the date of this Draft Shelf Prospectus.

18. Details of change in the promoter holding in our Company during the last financial year beyond 26 % (as prescribed by RBI)

There has been no change in the promoter holding in our Company during the last financial year beyond 26%.

Details of pledge or encumbrance of equity shares held by Promoter and Promoter Group

Nil

19. Employee Stock Option Scheme

The details of our ESOP Schemes in force as on the date of this Draft Shelf Prospectus are set forth below:

(i) Employee Stock Option Scheme, 2007

Our Company instituted the Employee Stock Option Scheme, 2007 ("ESOP 2007") pursuant to a special resolution dated July 30, 2007. Under ESOP 2007, our Company can grant employee stock options exercisable into not more than 5% of the issued equity share capital of the Company as on July 30, 2007, i.e. 19,04,162 equity shares of ₹ 10 each. Pursuant to the sub-division of equity shares on June 17, 2019, the aggregate number of equity shares which may be allotted under the ESOP 2007 increased to 25,97,215 Equity Shares The eligibility and number of options to be granted to an employee would be determined by 'Compensation and Nomination Committee' in accordance with ESOP 2007 and the Applicable Law. The options granted shall vest on the eligible employees of our Company or subsidiaries, as determined in accordance with ESOP 2007 and the vesting schedule specified in the document given to a grantee at the time of grant of options and can be exercised within a period of three years from the date of vesting.

Please refer below for the details of ESOP 2007 as on December 31, 2022:

Sr. No.	Particulars	Number of Equity Shares
1	Stock options granted	25,97,215
2	Stock options vested	-
3	Stock options exercised	11,28,528
4	Stock options Cancelled	13,81,886
5	Total number of shares arising out of exercise of stock options	11,28,528
6	Stock options lapsed	86,801
7	Exercise price (in ₹)	Between 7.54 and 52.44

(ii) Cholamandalam Investment and Finance Company Limited Employee Stock Option Plan 2016

Our Company instituted the Cholamandalam Investment and Finance Company Limited Employee Stock Option Plan 2016 ("ESOP 2016") pursuant to special resolution dated January 3, 2017. Under ESOP 2016, our Company can grant employee stock options not exceeding 31,25,102 exercisable into 31,25,102 equity shares of face value of ₹ 10 each. The eligibility and number of options to be granted to an employee would be determined by 'Compensation and Nomination Committee' in accordance with ESOP 2016 and the Applicable Law. The options granted shall vest not earlier than one year and not later than four years from the date of grant, as may be decided by the Nomination and Remuneration Committee. Pursuant to the subdivision of equity shares on June 17, 2019, the aggregate number of equity shares which may be allotted under the ESOP Scheme 2016 increased to 1,56,25,510 Equity Shares.

Please refer below for the details of ESOP 2016 as on December 31, 2022:

Sr. No.	Particulars	Number of Equity Shares
1	Stock options granted	71,87,405
2	Stock options vested	17,74,475
3	Stock options exercised	24,19,780
4	Stock options cancelled	6,96,630
5	Total number of shares arising out of exercise of stock options	24,19,780
6	Stock options lapsed	-
7	Exercise price (in ₹)	Between 157.90 and 738.50

OBJECTS OF THE ISSUE

Issue proceeds

Our Company has filed this Draft Shelf Prospectus for a public issue of secured, redeemable, NCDs for an amount of ₹ 5,000 crores.

The Issue is being made pursuant to the provisions of the SEBI NCS Regulations and the Companies Act and the rules made there under. Our Company proposes to utilize the proceeds raised through the Issue, after deducting the Issue related expenses to the extent payable by our Company ("**Net Proceeds**") towards funding the objects listed under this section.

The details of the proceeds of the Issue are summarized below:

Particulars	Estimated amount (in ₹ million)				
Gross proceeds of the Issue	As specified in the relevant Tranche Prospectus for each Tranche Issue				
Less : Issue related expenses*	As specified in the relevant Tranche Prospectus for each Tranche Issue				
Net Proceeds	As specified in the relevant Tranche Prospectus for each Tranche Issue				

The above Issue related expenses are indicative and are subject to change depending on the actual level of subscription to the Issue, the number of allottees, market conditions and other relevant factors.

Requirement of Funds and Utilization of Net Proceeds

The following table details the objects of the Issue (collectively, referred to herein as the "Objects") and the amount proposed to be financed from the Net Proceeds:

S. No.	Objects of the Issue	Percentage of amount proposed to be financed from Net
		Proceeds
1.	For the purpose of onward lending, financing and for repayment of	At least 75%
	interest and principal of existing borrowings of the Company	
2.	General corporate purposes*	Maximum up to 25%
Total		100%

^{*} The Net Proceeds will be first utilized towards the Objects mentioned above. The balance is proposed to be utilized for general corporate purposes, subject to such utilization not exceeding 25% of the amount raised and allotted in the Issue, in compliance with the SEBI NCS Regulations.

The main objects clause of the Memorandum of Association of our Company permits our Company to undertake its existing activities as well as the activities for which the funds are being raised through this Issue.

Issue related expenses

The expenses for this Issue include, *inter alia*, lead management fees and selling commission to the Lead Manager, Consortium Members and intermediaries as provided for in the SEBI Operational Circular, fees payable to debenture trustees, the Registrar to the Issue, SCSBs' commission/ fees, fees payable to sponsor bank, printing and distribution expenses, legal fees, advertisement expenses, listing fees and any other expense directly related to the Issue. The Issue expenses and listing fees will be paid by our Company.

The estimated breakdown of the total expenses for this Issue and the timeline for such payment for each Tranche Issue shall be as specified in the relevant Tranche Prospectus.

Purpose for which there is a requirement of funds

As stated in this section.

Funding plan

Our Company confirms that for the purpose of this Issue, funding plan will not be applicable.

Summary of the project appraisal report

Our Company confirms that for the purpose of this Issue, summary of the project appraisal report will not be applicable.

Schedule of implementation of the project

Our Company confirms that for the purpose of this Issue, schedule of implementation of the project will not be applicable

Monitoring and reporting of utilisation of funds

There is no requirement for appointment of a monitoring agency in terms of the SEBI NCS Regulations. The Audit Committee of our Company shall monitor the utilisation of the proceeds of the Issue. Our Company will disclose in our Company's financial statements for the relevant Financial Year commencing from Fiscal 2024, the utilisation of the proceeds of the Issue under a separate head along with details, if any, in relation to all such proceeds of the Issue that have not been utilised thereby also indicating investments, if any, of such unutilized proceeds of the Issue. Our Company shall utilize the proceeds of the Issue

only upon only upon receipt of minimum subscription, i.e. 75% of base issue relating to each Tranche Issue, the execution of the documents for creation of security and the Debenture Trust Deed and receipt of final listing and trading approval from the Stock Exchanges. Our Company shall within forty-five days from the end of every quarter submit to the stock exchange, a statement indicating the utilization of issue proceeds of non-convertible securities, which shall be continued to be given till such time the issue proceeds have been fully utilised or the purpose for which these proceeds were raised has been achieved.

Interim use of proceeds

The management of our Company, in accordance with the policies formulated by it from time to time, will have the flexibility in deploying the proceeds received from the Issue. Pending utilisation of the proceeds out of the Issue for the purposes described above, our Company intends to temporarily invest funds as may be approved by our Board of Directors or a committee thereof, in accordance with applicable law. Such investment would be in accordance with the investment policy of our Company approved by our Board of Directors or any committee thereof from time to time and applicable law.

General Corporate Purposes

Our Company intends to deploy up to 25% of the amount raised and allotted in the Issue for general corporate purposes, including but not restricted to routine capital expenditure, renovations, strategic initiatives, meeting any expenditure in relation to our Company as well as meeting exigencies which our Company may face in the ordinary course of business, or any other purposes as may be approved by our Board of Directors or duly authorized committee thereof.

Variation in terms of contract or objects in this Draft Shelf Prospectus

Our Company shall not, in terms of Section 27 of the Companies Act, at any time, vary the terms of the objects for which this Draft Shelf Prospectus is issued, except as may be prescribed under the applicable laws and specifically under Section 27 of the Companies Act. Further, in accordance with the SEBI Listing Regulations, in case of any material deviation in the use of proceeds as compared to the objects of the issue, the same shall be indicated in the format as specified by SEBI from time to time.

Other confirmations

In accordance with the SEBI NCS Regulations, our Company will not utilize the proceeds of the Issue for providing loans to or acquisition of shares of any person or company who is a part of the Promoter Group or Group Companies.

Proceeds from the Issue shall not be utilised towards full or part consideration for the purchase or any other acquisition, inter alia by way of a lease, of any immovable property. No part of the proceeds from the Issue will be paid by us as consideration to our Promoter, the Directors, Key Managerial Personnel, or companies promoted by our Promoter except in ordinary course of business.

No part of the proceeds from the Issue will be utilized for buying, trading or otherwise dealing in equity shares of any listed company. Further our Company undertakes that Issue proceeds from NCDs allotted to banks shall not be used for any purpose, which may be in contravention of the RBI guidelines including those relating to classification as capital market exposure or any other sectors that are prohibited under the RBI Regulations.

Our Company confirms that it will not use the proceeds from the Issue, directly or indirectly, for the purchase of any business or in the purchase of any interest in any business whereby our Company shall become entitled to an interest in either the capital or profit or losses or both in such business exceeding 50% thereof, the purchase or acquisition of any immovable property (direct or indirect) or acquisition of securities of any other body corporate.

The fund requirement as above is based on our current business plan and is subject to change in light of variations in external circumstances or costs, or in our financial condition, business or strategy. Our management, in response to the competitive and dynamic nature of the industry, will have the discretion to revise its business plan from time to time and consequently our funding requirements and deployment of funds may also change.

There is no contribution being made or intended to be made by the Directors as part of the Issue or separately in furtherance of the Objects of the Issue.

Benefit / interest accruing to our Promoter/Directors out of the object of the Issue

Neither our Promoter nor our Directors of our Company are interested in the Objects of this Issue.

STATEMENT OF POSSIBLE TAX BENEFITS AVAILABLE TO THE DEBENTURE HOLDERS

To,

The Board of Directors,
Cholamandalam Investment and Finance Company Limited
Dare House No. 2
N S C Bose Road, Parrys
Chennai 600 001
Tamil Nadu, India

Dear Sirs,

Sub: Proposed public issue by Cholamandalam Investment and Finance Company Limited (the "Company" or the "Issuer") of secured, rated, listed, redeemable, non-convertible debentures of face value of ₹ 1,000 each (the "NCDs") for an amount aggregating up to ₹ 50,000 million (the "Shelf Limit") (the "Issue"). The NCDs will be issued in one or more tranches up to the Shelf Limit, on terms and conditions as set out in separate Tranche Prospectus(es) for each Tranche Issue

We, Sundaram and Srinivasan, Chartered Accountants, hereby confirm that the accompanying statement of possible tax benefits available to the debenture holder(s) (hereinafter referred to as the "Statement") states the possible tax benefits available to the debenture holders of the Company under the Income-tax Act, 1961 (the "IT Act"), as amended by the Finance Act, 2022, i.e. applicable for the Financial Year 2022-23 relevant to the assessment year 2023-24 respectively, presently in force in India (hereinafter referred to as the "Indian Income Tax Regulations") for the purpose of inclusion in the Draft Shelf Prospectus / Shelf Prospectus and relevant Tranche Prospectus, in connection with the Issue, has been prepared by the management of the Company, which we have initiated for identification purposes. We are informed that such debentures raised in the Issue will be listed on a National Stock Exchange of India Limited and BSE Limited ("Stock Exchanges") and the Statement has been prepared by the Company's management on such basis.

We have performed the following procedures:

- i. Read the statement of tax benefits as given in Annexure I, and
- ii. Evaluated with reference to the provisions of the IT Act to confirm that statements made are correct in all material respect.

We confirm that the Statement as set out in **Annexure I** materially covers all the provisions of the Indian Income Tax Regulations with respect to debenture holders of the Company. Several of these benefits are dependent on the debenture holders fulfilling the conditions prescribed under the relevant tax laws.

The benefits discussed in the enclosed **Annexure I** are not exhaustive. The statement is only intended to provide general information and is neither designed nor intended to be a substitute for the professional tax advice. In view of the individual nature of the tax consequences and the changing tax laws, each investor is advised to consult their own tax consultant with respect to specific tax implications arising out of their participation.

The contents of the enclosed **Annexure I** are based on the information, explanations and representations obtained from the Company and on the basis of our understanding of the business activities and operations of the Company.

No assurance is given that the revenue authorities/ courts will concur with the views expressed herein. Our views are based on existing provisions of law and its interpretation, which are subject to change from time to time. We do not assume any responsibility to update the views consequent to such changes.

We hereby consent to inclusion of this report and the accompanying Statement in the draft shelf prospectus, shelf prospectus and respective Tranche Prospectus(es) and/or any other document in relation to the Issue to be filed by the Company with the Stock Exchanges, the Securities and Exchange Board of India, and the Registrar of Companies, and any other regulatory authority in relation to the Issue and such other documents as may be prepared in connection with the Issue.

This report has been issued at the request of the Company for use in connection with the Issue and may accordingly be furnished as required to SEBI, the National Stock Exchange of India Limited, BSE Limited or any other regulatory authorities, as required, and shared with and relied on as necessary by the Company's advisors and intermediaries duly appointed in this regard.

For Sundaram and Srinivasan Chartered Accountants Firm Registration No.: 004207S

S. Usha Partner

Membership No.: 211785

UDIN: 23211785BGWCTQ2799

Place: Chennai Date: March 31, 2023

Annexure A

STATEMENT OF POSSIBLE TAX BENEFITS UNDER THE INCOME TAX ACT, 1961 ("IT ACT") AVAILABLE TO THE DEBENTURE HOLDERS UNDER THE APPLICABLE INCOME-TAX LAWS IN INDIA.

The following tax benefits will be available to the debenture holders of the Company ("**Debenture Holder**") as per the existing provisions of law. The tax benefits are given as per the prevailing tax laws under the provisions of the IT Act, as on date, taking into account the amendments made by the Finance Act, 2022, and may vary from time to time in accordance with amendments to the law or enactments thereto. The Debenture Holder is advised to consider the tax implications in respect of subscription to the Debentures after consulting his tax advisor as alternate views are possible.

IMPLICATIONS UNDER THE IT ACT

I. TO THE RESIDENT DEBENTURE HOLDER ("RESIDENT" AS DEFINED UNDER SECTION 6 OF THE IT ACT)

A. In Respect of Interest on Debentures (NCDs)

- Interest on NCD received by Debenture Holders would be subject to income tax at the normal rates of tax in
 accordance with and subject to the provisions of the IT Act. Interest will be assessed to Income tax on receipt basis or
 mercantile basis (accrual basis) depending on the method of accounting regularly employed by the NCD holder under
 Section 145 of the IT Act.
- 2. Income Tax is deductible at source on interest on debentures held by resident Indians as per the provisions of Section 193 of the IT Act. However, no income tax is deductible under section 193 in the case of residents where such debentures are in dematerialized form and are listed on a recognized stock exchange. Accordingly, tax will not be withheld by the company from payment of interest on NCD held by a person resident in India.
 - However, it is pertinent to highlight that that the above exception in Section 193 of the IT Act is removed by way of an amendment in Finance Bill, 2023. This will be applicable w.e.f April 1, 2023 and will accordingly apply to the assessment year 2024-2025 (Financial year 2023-2024) and subsequent assessment years, upon the said finance bill being approved and enacted into the IT Act. Consequent to that, tax will be deducted at source at 10% on the interest credit (in case where interest is paid to Individual or HUF, no TDS will be deducted where interest paid is less than 5,000 and interest is paid by way of account payee cheque).

Further, Tax will be deducted at source at reduced rate, or no tax will be deducted at source in the following cases:

- a) When the Assessing Officer issues a certificate on an application by a Debenture Holder on satisfaction that the total income of the Debenture holder justifies no/lower deduction of tax at source as per the provisions of Section 197(1) of the IT Act; and that a valid certificate is filed with the Company before the prescribed date of closure of books for payment of debenture interest;
- b) When the resident Debenture Holder with Permanent Account Number ('PAN') (not being a company or a firm) submits a declaration as per the provisions of section 197A(1A) of the IT Act in the prescribed Form 15G verified in the prescribed manner to the effect that the tax on his estimated total income of the financial year in which such income is to be included in computing his total income will be NIL. However, under section 197A(1B) of the IT Act, Form 15G cannot be submitted nor considered for exemption from tax deduction at source if the dividend income referred to in section 194, interest on securities, interest, withdrawal from NSS and income from units of mutual fund or of Unit Trust of India as the case may be or the aggregate of the amounts of such incomes credited or paid or likely to be credited or paid during the financial year in which such income is to be included exceeds the maximum amount which is not chargeable to income tax;
- c) Senior citizens, who are 60 or more years of age at any time during the financial year, enjoy the special privilege to submit a self-declaration in the prescribed Form 15H for non-deduction of tax at source in accordance with the provisions of section 197A(1C) of the Act even if the aggregate income credited or paid or likely to be credited or paid exceeds the maximum amount not chargeable to tax, provided that the tax due on the estimated total income of the year concerned will be NIL; and
- d) In all other situations, tax would be deducted at source as per prevailing provisions of the IT Act. Form No.15G with PAN / Form No.15H with PAN / Certificate issued u/s 197(1) has to be filed with the Company before the prescribed date of closure of books for payment of debenture interest without any withholding tax.

B. In respect of Capital Gains

1. Long Term Capital Gain

Under Section 2(29AA) read with section 2(42A) of the IT Act, listed Debentures held as Capital Asset as defined under section 2(14) of the IT Act is treated as long term capital asset if it is held for more than 12 Months. Debentures held as capital asset for a period of 12 Months or less will be treated as short term capital asset.

Long Term Capital Gain will be chargeable to tax under Section 112 of the IT Act at the rate of 20% (plus applicable surcharge and education cess). However, in the case of listed debentures, as per first proviso to section 112(1) of the IT Act, tax payable is only 10% (plus applicable surcharge and education cess). No indexation benefit is available for debentures. Hence, the tax payable on long term capital gains on transfer of NCD will be 10% (plus applicable surcharge and education cess) and the capital gains have to be computed without indexation.

In case of an individual or HUF, being a resident, where the total income as reduced by such long-term capital gains is below the maximum amount which is not chargeable to income-tax, then, such long-term capital gains shall be reduced by the amount by which the total income as so reduced falls short of the maximum amount which is not chargeable to income-tax and the tax on the balance of such long-term capital gains shall be computed at the rate mentioned above.

2. Short Term Capital Gains

Listed Debentures held as capital asset under Section 2(14) of the IT Act for a period of not more than 12 months would be treated as Short term capital asset under Section 2(42A) of the IT Act. Short Term Capital Gains on transfer of NCD will be taxed at the normal rates of tax in accordance with the provisions of the IT Act. The provisions relating to maximum amount not chargeable to tax would apply to short term capital gains.

3. Capital Loss on transfer of Debentures.

As per Section 74 of the IT Act, short-term capital loss on transfer of debentures suffered during the year is allowed to be set-off against short-term as well as long-term capital gains of the said year. Balance loss, if any could be carried forward for eight years for claiming set-off against subsequent years' short term as well as long-term capital gains. Long-term capital loss on debentures suffered during the year is allowed to be set-off only against long-term capital gains. Balance loss, if any, could be carried forward for eight years for claiming set-off against subsequent year's long-term capital gains.

4. Exemption available for Individuals and HUF for Long Term Capital gains U/s 54F of the IT Act.

As per the provisions of Section 54F of the IT Act, any long-term capital gains on transfer of a long term capital asset arising to a Debenture Holder who is an individual or Hindu Undivided Family, is exempt from tax if the entire net sales consideration is utilized, within a period of one year before, or two years after the date of transfer, in purchase of a new residential house in India, or for construction of residential house in India within three years from the date of transfer subject to conditions. If part of such net sales consideration is invested within the prescribed period in a residential house, then such gains would be chargeable to tax on a proportionate basis. This exemption is available, subject to the conditions stated therein.

Under section 54EE of the IT Act, long term capital gains arising to the Debenture Holder(s) on transfer of debentures in the company shall not be chargeable to tax to the extent such capital gains are invested in long term specified asset (a unit or units issued before 01.04.2019) as notified by Central Government within six months after the date of transfer. If only part of the capital gain is so invested, the exemption shall be proportionately reduced. However, if the said notified bonds are transferred or converted into money within a period of three years from their date of acquisition, the amount of capital gains exempted earlier would become chargeable to tax as long-term capital gains in the year in which the bonds are transferred or converted into money. However, the exemption is subject to a limit of investment of INR 50 lacs during any financial year in the notified bonds. Where the benefit of Section 54EE of the IT Act has been availed of on investments in the notified bonds, a deduction from the income with reference to such cost shall not be allowed under section 80C of the Act.

As per provisions of section 54EE of the IT Act, capital gain on the transfer of a long-term capital asset, arising to a debenture holder is exempt from tax, if the assessee / debenture holder invested the whole or any part of capital gains in the long-term specified asset at any time within a period of six months. If the cost of the long-term specified asset is less than the capital gain arising from the transfer of the original asset, then such gains would be chargeable to tax on a proportionate basis. This exemption is available, subject to the condition that the investment in the long-term specified asset by an assessee during any financial year does not exceed fifty lakh rupees: If the long term specified asset in which the investment has been made is transferred within a period of three years from the date of its acquisition, the amount of capital gains tax claimed earlier would became chargeable to tax as capital gains in the year in which such long term specified asset is transferred. Specified Asset means a unit or units, issued before the 1st day of April, 2019, of such fund as may be notified by the Central Government in this behalf.

C. In respect of Business Income

In case the Debentures are held as stock in trade by the debenture holder, the income/loss from transfer of debentures would be taxed as Income from Business. Such income is to be computed in accordance with the Income Computation and Disclosure Standard VIII, which is notified by the Ministry of Finance, Government of India under Section 145(2) of the IT Act. Where debentures are held as stock in trade and unpaid interest has accrued before acquisition of Debentures and is included in the price paid for the Debentures, subsequent receipt of interest is to be allocated between pre-acquisition and post-acquisition periods, the pre-acquisition portion of the interest is reduced from the actual cost and is to be treated as interest. In the case of Debentures held by Scheduled Bank and Public Financial Institutions, income is to be recognized in accordance with the guidelines issued by the Reserve Bank of India in this regard.

D. Debentures received as gift without consideration or inadequate consideration.

As per section 56(2)(x) of the IT Act, except in cases which are specifically exempted under this clause (such as gift received from relative as defined under the section), where the debentures are received without consideration where the aggregate market value of all gifts received exceeds Rs. 50,000/- the aggregate market value of the debentures shall be taxable as income in the hands of the recipient. Similarly, if debentures are received for inadequate consideration, the shortfall in the consideration will be treated as income of the recipient subject to the provisions contained in section 56(2)(x) of the IT Act. There is no gift tax for the Donor of the Debentures.

II. TO THE NON-RESIDENT DEBENTURE HOLDER.

- 1. A Non Resident Indian has an option to be governed by Chapter XII A of the IT Act, subject to the provisions contained therein which are given in brief as under:
- a. As per Section 115E of the IT Act, interest income from debentures acquired or purchased with or subscribed to in convertible foreign exchange will be taxable at 20%, whereas long term capital gains on transfer of such Debentures will be taxable at 10% of such capital gains without indexation of cost of acquisition. Short-term capital gains will be taxable at the normal rates of tax in accordance with and subject to the provisions contained therein.
- b. As per Section 115G of the IT Act, it shall not be necessary for a non-resident Indian to file a return of income under Section 139(1) of the IT Act, if his total income consists only of investment income as defined under Section 115C and/or long term capital gains earned on transfer of such investment acquired out of convertible foreign exchange, and the tax has been deducted at source from such income under the provisions of Chapter XVII- B of the IT Act in accordance with and subject to the provisions contained therein.
- c. As per Section 115D (1) of the IT Act no deduction in respect of any expenditure or allowance shall be allowed under any provisions of the IT Act in the computation of income of a non-resident Indian under Chapter XII A of the IT Act.
- d. In accordance with and subject to the provisions of Section 115-I of the IT Act, a Non-Resident Indian may opt not to be governed by the provisions of Chapter XII A of the IT Act.
- e. Long Term capital gains on transfer of listed debentures would be subject to tax at the rate of 10% computed without indexation.
- f. Interest income and Short term capital gains on the transfer of listed debentures, where debentures are held for a period of not more than 12 months preceding the date of transfer, would be taxed at the normal rates of tax in accordance with and subject to the provisions of the IT Act.
- g. Where debentures are held as stock in trade, the income on transfer of debentures would be taxed as business income or loss in accordance with and subject to the provisions of the IT Act.
- h. Under Section 195 of the IT Act, the applicable rate of tax deduction at source is 20% on investment income and 10% on any long-term capital gains as per Section 115E, and 30% for Short Term Capital Gains if the payee debenture Holder is a Non Resident Indian.
- i. The income tax deducted shall be increased by applicable surcharge and health and education cess.

As per Section 74 of the IT Act, short-term capital loss on transfer of debentures suffered during the year is allowed to be set-off against short-term as well as long-term capital gains of the said year. Balance loss, if any could be carried forward for eight years for claiming set-off against subsequent years' short-term as well as long-term capital gains. Long-term

capital loss on debentures suffered during the year is allowed to be set-off only against long-term capital gains. Balance loss, if any, could be carried forward for eight years for claiming set-off against subsequent year's long-term capital gains.

As per Section 90(2) of the IT Act read with the Circular No. 728 dated October 30, 1995 issued by the Central Board of Direct Taxes, in the case of a remittance to a country with which a Double Tax Avoidance Agreement (DTAA) is in force, the tax should be deducted at the rate provided in the Finance Act of the relevant year or at the rate provided in the DTAA, whichever is more beneficial to the assessee. However, submission of tax residency certificate (TRC), is a mandatory condition for availing benefits under any DTAA. If the tax residency certificate does not contain the prescribed particulars as per CBDT Notification 57/2013 dated August 1, 2013, a self-declaration in Form 10F would need to be provided by the assessee along with TRC.

- j. Alternatively, to avail non deduction or lower deduction of tax at source, as the case may be, the Debenture Holder should furnish a certificate under Section 195(2) and 195(3) of the IT Act, from the Assessing Officer before the prescribed date of closure of books for payment of debenture interest.
- k. In case the Debentures are held as stock in trade by the debenture holder, the income/loss from transfer of debentures would be taxed as Income from Business. Such income is to be computed in accordance with the Income Computation and Disclosure Standard VIII which is notified by the Ministry of Finance, Government of India under Section 145(2) of the IT Act. Where debentures are held as stock in trade and unpaid interest has accrued before acquisition of Debentures and is included in the price paid for the Debentures, subsequent receipt of interest is to be allocated between preacquisition and post-acquisition periods, the pre-acquisition portion of the interest is reduced from the actual cost and is to be treated as interest. In the case of Debentures held by Scheduled Bank, income is to be recognized in accordance with the guidelines issued by the Reserve Bank of India in this regard.
- 1. As per section 56(2)(x) of the IT Act, except in cases which are specifically exempted under this clause (such as gift received from relative as defined under the section), where the debentures are received without consideration where the aggregate market value of all gifts received exceeds Rs. 50,000/- the aggregate market value of the debentures shall be taxable as income in the hands of the recipient. Similarly, if debentures are received for inadequate consideration, the shortfall in the consideration will be treated as income of the recipient subject to the provisions contained in section 56(2)(x) of the IT Act. There is no gift tax for the Donor of the Debentures.
- m. As per the provisions of Section 54F of the IT Act, any long-term capital gains on transfer of a long term capital asset arising to a Debenture Holder who is an individual or Hindu Undivided Family, is exempt from tax if the entire net sales consideration is utilized, within a period of one year before, or two years after the date of transfer, in purchase of a new residential house in India, or for construction of residential house in India within three years from the date of transfer subject to conditions. If part of such net sales consideration is invested within the prescribed period in a residential house, then such gains would be chargeable to tax on a proportionate basis. This exemption is available, subject to the conditions stated therein.

III. TO THE FOREIGN INSTITUTIONAL INVESTORS/ FOREIGN PORTFOLIO INVESTORS (FIIs/ FPIs)

- 1. As per Section 2(14)(b) of the IT Act, any securities held by FIIs which has invested in such securities in accordance with the regulations made under the Securities and Exchange Board of India Act, 1992, shall be treated as capital assets. Accordingly, any gains arising from transfer of such securities shall be chargeable to tax in the hands of FIIs as capital gains.
- 2. In accordance with and subject to the provisions of Section 115AD of the IT Act, long term capital gains on transfer of debentures by FIIs are taxable at 10% (plus applicable surcharge and cess) and short-term capital gains are taxable at 30% (plus applicable surcharge and cess). The benefit of cost indexation will not be available. Further, benefit of provisions of the first proviso of Section 48 of the IT Act will not apply.
- 3. Interest on NCD may be eligible for concessional tax rate of 5% (plus applicable surcharge and health and education cess) for interest referred under Section 194LD.
- 4. Further, in case where section 194LD is not applicable, the interest income earned by FIIs/FPIs should be chargeable to tax at the rate of 20% under section 115AD of the IT Act. Tax shall be deducted u/s. 196D of the IT Act on such income at 20%. Where DTAA is applicable to the payee, the rate of tax deduction shall be lower of rate as per DTAA or 20%, subject to the conditions prescribed therein.
- 5. Section 194LD in the IT Act provides for lower rate of withholding tax at the rate of 5% on payment by way of interest paid by an Indian Company to FIIs and Qualified Foreign Investor in respect of rupee denominated bond of an Indian

Company between June 1, 2013 and July 1, 2023 provided such rate does not exceed the rate as may be notified by the Government.

- 6. The income tax deducted shall be increased by applicable surcharge and health and education cess.
- 7. In accordance with and subject to the provisions of Section 196D(2) of the IT Act, no deduction of tax at source is applicable in respect of capital gains arising on the transfer of debentures by FIIs referred to in section 115AD.
- 8. The CBDT has issued a Notification No. 9 dated 22 January 2014 which provides that Foreign Portfolio Investors (FPI) registered under SEBI (Foreign Portfolio Investors) Regulations, 2014 shall be treated as FII for the purpose of Section 115AD of the IT Act.

IV. TO MUTUAL FUNDS

All mutual funds registered under Securities and Exchange Board of India or set up by public sector banks or public financial institutions or authorized by the Reserve Bank of India are exempt from tax on all their income, including income from investment in Debentures under the provisions of Section 10 (23D) of the IT Act in accordance with the provisions contained therein. Further, as per the provisions of section 196 of the IT Act, no deduction of tax shall be made by any person from any sums payable to mutual funds specified under Section 10(23D) of the IT Act, where such sum is payable to it by way of interest or dividend in respect of any securities or shares owned by it or in which it has full beneficial interest, or any other income accruing or arising to it.

V. TO SPECIFIED FUNDS ("SPECIFIED FUND" AS DEFINED UNDER SECTION 10(4D) OF THE IT ACT)

The income of Specified Funds is taxable for the year beginning April 1, 2020, to the extent attributable to units held by non-resident (not being a permanent establishment of a non-resident in India), and in accordance with and subject to the provisions of Section 115AD of the IT Act, as under:

- a) The interest income earned are chargeable to tax at the rate of 10%;
- b) long term capital gains on transfer of debentures to the specified extent are taxable at 10% (benefit of provisions of the first proviso of section 48 of the IT Act will not apply); and
- c) Short-term capital gains are taxable at 30%.

Further, where any income in respect of NCD is payable to Specified Funds, tax shall be deducted at the rate of 10% on the income other than exempt under section 10(4D) with effect from November 1, 2020 as per Section 196D of the IT Act.

The income tax deducted shall be increased by applicable surcharge and health and education cess.

VI. REQUIREMENTS TO FURNISH PAN/FILING OF RETURNS UNDER THE IT ACT

1. SEC. 139A (5A):

Section 139A (5A) requires every person from whom income tax has been deducted at source under chapter XVII – B of the IT Act to furnish his PAN to the person responsible for deduction of tax at source.

2. SEC. 206AA:

- a) Section 206AA of the IT Act requires every person entitled to receive any sum, on which tax is deductible under Chapter XVIIB ('deductee') to furnish his PAN to the deductor, failing which tax shall be deducted at the higher of the following rates:
 - (i) at the rate specified in the relevant provision of the IT Act; or
 - (ii) at the rate or rates in force; or
 - (iii) at the rate of twenty per cent.
- b) A declaration under Section 197A (1) or 197A (1A) or 197A (1C) shall not be valid unless the person furnishes his PAN in such declaration and the deductor is required to deduct tax as per Para (a) above in such a case.
- c) Where a wrong PAN is provided, it will be regarded as non-furnishing of PAN and Para (a) above will apply.

d) As per Rule 37BC, the higher rate under section 206AA shall not apply to a non resident, not being a company, or to a foreign company, in respect of payment of interest, if the non-resident deductee furnishes the prescribed details inter alia TRC and Tax Identification Number (TIN).

3. SEC. 206AB

Further, the Finance Act, 2021 inserted new section for punitive withholding tax rate for non-filers of return of income with effect from 1 July 2021 as per which payments made to the specified persons will be subject to TDS at higher of twice the applicable rate or 5% in respect of all TDS/TCS provisions except for specific exclusions.

NOTES FORMING PART OF STATEMENT OF TAX BENEFITS

- 1. The above Statement sets out the provisions of law in a summary manner only and is not a complete analysis or listing of all potential tax consequences of the purchase, ownership and disposal of debenture/bonds.
- The above statement covers only certain relevant benefits under the IT Act and does not cover benefits under any other law.
- 3. The above statement of possible tax benefits is as per the current direct tax laws relevant for the Assessment Year 2023-2024 (Financial year 2022-23) and taking into account the amendments made by the Finance Act, 2022.
- 4. This statement is intended only to provide general information to the Debenture Holders and is neither designed nor intended to be a substitute for professional tax advice. In view of the individual nature of tax consequences, each debenture Holder is advised to consult his/her/its own tax advisor with respect to specific consequences of his/her/its holding in the debentures of the Company.
- 5. Several of the above tax benefits are dependent on the debenture holders fulfilling the conditions prescribed under the relevant tax laws and subject to Chapter X and Chapter XA of the IT Act.
- 6. The stated benefits will be available only to the sole/ first named holder in case the debenture is held by joint holders.
- 7. In respect of non-residents, the tax rates and consequent taxation mentioned above will be further subject to any benefits available under the relevant tax treaty, if any, between India and the country in which the non-resident has fiscal domicile.
- 8. In respect of non-residents, taxes paid in India could be claimed as a credit in accordance with the provisions of the relevant tax treaty and applicable domestic tax law.
- 9. No assurance is given that the revenue authorities/ courts will concur with the views expressed herein. Our views are based on the existing provisions of law and its interpretation, which are subject to changes from time to time. We do not assume responsibility to update the views consequent to such changes. We shall not be liable to any claims, liabilities or expenses relating to this assignment except to the extent of fees relating to this assignment, as finally judicially determined to have resulted primarily from bad faith or intentional misconduct. We will not be liable to any other person in respect of this statement.

SECTION IV: ABOUT THE ISSUER AND INDUSTRY OVERVIEW

INDUSTRY OVERVIEW

All the information contained in this section is derived from the various sources, such as RBI Bulletin Volume LXXVII Number 1 January 2023, Economic Survey 2022-23, RBI Bulletin February 2023, other industry reports as specifically stated in an "as is where is basis". Neither we, nor any other person connected with the Issue has independently verified this third party and industry related information. Industry sources and publications generally state that the information contained therein has been obtained from sources generally believed to be reliable, but their accuracy, completeness and underlying assumptions are not guaranteed, and their reliability cannot be assured. Industry publications are also prepared based on information as of specific dates and may no longer be current or reflect current trends. This section contains industry related data and statistics taken from the abovementioned sources. Industry sources and publications may also base their information on estimates, projections, forecasts and assumptions that may prove to be incorrect. Accordingly, investors must rely on their independent examination of, and should not place undue reliance on, or base their investment decision solely on this information. The recipient should not construe any of the contents in this report as advice relating to business, financial, legal, taxation or investment matters and are advised to consult their own business, financial, legal, taxation, and other advisors concerning the transactions.

State of the Indian Economy:

The year 2023 will probably be characterised by a milder global slowdown than earlier anticipated but the trajectory remains unpredictable. In India, domestic consumption and investment stand to benefit from stronger prospects for agricultural and allied activities, strengthening business and consumer confidence, and strong credit growth. Supply responses and cost conditions are poised to improve even though inflation witnessed a rebound in January. The Union Budget 2023-24's emphasis on capital expenditure is expected to crowd-in private investment, strengthen job creation and demand, and raise India's potential growth.

(Source: RBI Bulletin February 2023)

Global Setting

The outlook for the global economy turned less gloomy as moderating inflation assuaged fears of further aggressive monetary tightening. Combined with reopening of some parts of the world from pandemic restrictions, the prospects for a milder slowdown than earlier anticipated have improved. Considerable uncertainty continues to prevail, however, as incoming data are parsed.

In its January 2023 update of the World Economic Outlook (WEO), the IMF revised global growth for 2023 upwards by 20 basis points (bps) to 2.9 per cent vis-a-vis its October projection. The revision takes into account positive surprises such as a stronger boost from pent-up demand, faster fall in inflation and the likely easing of financial conditions.

Notably, a global recession is no longer the baseline assessment. For advanced economies (AEs), growth for 2023 was revised upward by 10 basis points to 1.2 per cent while for emerging market economies (EMEs), it is estimated to be 30 basis points higher at 4.0 per cent in 2023 (as compared with WEO October 2022 projections)

Table 1: GDP Growth Projections – Select AEs and EMEs

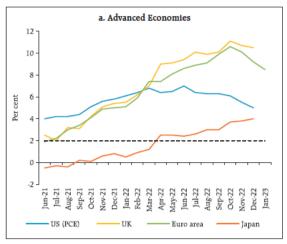
Select AEs and EMEs						
					(Per cent)	
Projection		20	23	2024		
Month of projection		January October 2023 2022		January 2023	October 2022	
TO THE	World	2.9 2.7		3.1	3.2	
Advanced	Economies					
	US	1.4	1.0	1.0	1.2	
	UK	-0.6	0.3	0.9	0.6	
$\langle \langle \rangle \rangle$	Euro area	0.7	0.5	1.6	1.8	
	Japan	1.8	1.6	0.9	1.3	
Emerging	Market Economie	s				
	Brazil	1.2	1.0	1.5	1.9	
	Russia	0.3	-2.3	2.1	1.5	
(1)	India	6.1	6.1	6.8	6.8	
*)	China	5.2	4.4	4.5	4.5	
	South Africa	1.2	1.1	1.3	1.3	

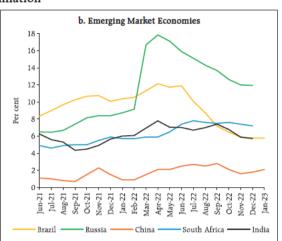
Source: IMF.

(Source: RBI Bulletin February 2023)

Headline inflation eased across most AEs and EMEs. Although global headline inflation seems to have peaked in O3:2022, the IMF warned that core inflation stays well above pre-pandemic levels in most economies.

Chart 6: Inflation





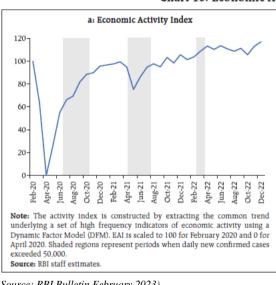
Sources: Bloomberg: and OECD.

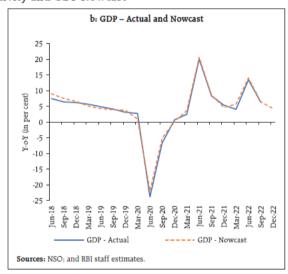
(Source: RBI Bulletin February 2023)

Domestic Developments

Supply responses and overall cost conditions in the Indian economy are poised to improve. Supply chain pressures continued to ease as indicated by our index of supply chain pressure for India (ISPI) In consonance, the economic activity index (EAI) showed an uptick in activity in November and December 2022 of GDP for Q3:2022-23 is placed at 4.4 per cent.

Chart 10: Economic Activity and GDP Nowcast





(Source: RBI Bulletin February 2023)

Aggregate Demand

As per the first advance estimates of national income released by the National Statistical Office (NSO) on January 6, the Indian economy is projected to clock a growth of 7.0 per cent in 2022-23. Consequently, real gross domestic product (GDP) surpassed its pre-pandemic (2019-20) level by 8.6 per cent. Private final consumption expenditure (PFCE) – the mainstay of aggregate demand – staged an uptick, registering a growth of 7.7 per cent on the back of a buoyant revival in contact-intensive activity, including travel and tourism, and an upbeat festival season. Growth of government final consumption expenditure (GFCE) at 3.1 per cent remained muted as the fiscal consolidation was accompanied by a reorientation of focus on capital expenditure. Gross fixed capital formation (GFCF) remained strong with double-digit growth, primarily aided by the government's thrust on infrastructure. Accordingly, the real GFCF to GDP ratio increased to 33.9 per cent in 2022-23 from 32.5 per cent in the preceding year.

(Source: RBI Bulletin Volume LXXVII Number 1 January 2023)

Findings of Economic Survey of 2022-23

Despite the downward revision, the growth estimate for FY23 is higher than for almost all major economies and even slightly above the average growth of the Indian economy in the decade leading up to the pandemic. IMF estimates India to be one of the top two fast-growing significant economies in 2022. Despite strong global headwinds and tighter domestic monetary policy, if India is still expected to grow between 6.5 and 7.0 per cent, and that too without the advantage of a base effect, it is a reflection of India's underlying economic resilience; of its ability to recoup, renew and re-energise the growth drivers of the economy.

(Source: https://www.indiabudget.gov.in/economicsurvey/ Economic Survey of 2022-23)

Outlook: 2023-24

India's recovery from the pandemic was relatively quick, and growth in the upcoming year will be supported by solid domestic demand and a pickup in capital investment. The current growth trajectory will be supported by multiple structural changes that have been implemented over the past few years. Budgeted capital expenditure rose 2.7X in the last seven years, from FY16 to FY23, re invigorating the Capex cycle. Structural reforms such as the introduction of the Goods and Services Tax and the Insolvency and Bankruptcy Code enhanced the efficiency and transparency of the economy and ensured financial discipline and better compliance.

The upside to India's growth outlook arises from (i) limited health and economic fallout for the rest of the world from the current surge in Covid-19 infections in China and, therefore, continued normalisation of supply chains; (ii) inflationary impulses from the reopening of China's economy turning out to be neither significant nor persistent; (iii) recessionary tendencies in major AEs triggering a cessation of monetary tightening and a return of capital flows to India amidst a stable domestic inflation rate below 6 per cent; and (iv) this leading to an improvement in animal spirits and providing further impetus to private sector investment.

Against this backdrop, the survey projects a baseline GDP growth of 6.5 per cent in real terms in FY24. The projection is broadly comparable to the estimates provided by multilateral agencies such as the World Bank, the IMF, and the ADB and by RBI, domestically. The actual outcome for real GDP growth will probably lie in the range of 6.0 per cent to 6.8 per cent, depending on the trajectory of economic and political developments globally.

(Source: https://www.indiabudget.gov.in/economicsurvey/ Economic Survey of 2022-23)

NON-BANKING FINANCIAL INSTITUTIONS

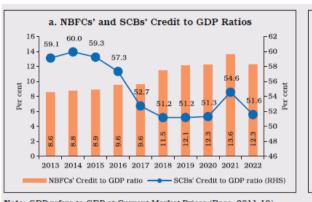
Introduction

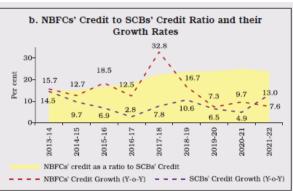
Non-banking financial companies (NBFCs) weathered the pandemic supported by various policy initiatives. They built up financial soundness during 2021-22, marked by balance sheet consolidation, improvement in asset quality, augmented capital buffers and profitability. In the second wave of the pandemic during H1: 2021-22, the disruption to economic activity was limited due to adoption of localised and region-specific containment policies and the steady pace of vaccination. Contact intensive segments and smaller businesses in the NBFC sector were however; hit hard and faced asset quality and liquidity stress. As the impact of the second wave waned and the third wave turned out to be short-lived, the NBFC sector regained momentum, cushioned by pro-active policy measures announced by the Reserve Bank and the government. Housing finance companies (HFCs) remained resilient as property sales picked up, driven by pent up demand, low interest rates, reduction in stamp duties and the shift in labour market conditions with a preference to work from home. All India financial institutions (AIFIs) also realigned their business strategies to contribute to economic recovery, buoyed by the refinance support from the Reserve Bank. This chapter analyses the operations and performance of non-banking financial institutions (NBFIs) regulated by the Reserve Bank, comprising NBFCs, HFCs, AIFIs and primary dealers (PDs)

NBFCs comprise government/ public/ private limited companies which provide niche financing to various sectors of the economy, ranging from real estate and infrastructure to agriculture and micro loans, thereby supplementing bank credit. HFCs specialise in providing housing finance to individuals, co-operative societies and corporate bodies to support housing activity in the country. AIFIs, i.e., the National Bank for Agriculture and Rural Development (NABARD), the Export Import Bank of India (EXIM Bank), the Small Industries Development Bank of India (SIDBI), the National Housing Bank (NHB) and the recently established National Bank for Financing Infrastructure and Development (NaBFID), are the apex financial institutions which provide long-term funding to agriculture, foreign trade, small industries, housing finance companies and infrastructure, respectively. PDs ensure subscription to primary issuances of government securities (G-secs), besides acting as market makers in the G-sec market.

The growing importance of the NBFC sector in the Indian financial system is reflected in the consistent rise of NBFCs' credit as a proportion to GDP as well as in relation to credit extended by scheduled commercial banks (SCBs) The growing importance of the NBFC sector in the Indian financial system is reflected in the consistent rise of NBFCs' credit as a proportion to GDP as well as in relation to credit extended by scheduled commercial banks (SCBs) In terms of asset/liability structures, NBFCs are subdivided into deposit-taking NBFCs (NBFCs-D) - which accept and hold public deposits - and non-deposit taking NBFCs (NBFCs-ND). Among non-deposit taking NBFCs, those with asset size of ₹500 crore or more are classified as non-deposit taking systemically important NBFCs (NBFCs-ND-SI). After the regulatory overhaul in October 2022, NBFCs are segregated into four layers, namely, Base Layer (NBFC-BL), Middle Layer (NBFC-ML), Upper Layer (NBFC-UL) and Top Layer (NBFC-TL), based on their size, activity, and perceived level of riskiness. In terms of size, NBFC-BL comprises all NBFCs-ND with asset size below `1,000 crore. NBFCs-ND with asset size above ₹1,000 crore and NBFCs-D are put in NBFCML. NBFC-UL comprises those NBFCs (including NBFCs-D) which are specifically monitored by the Reserve Bank on the basis of a set of parameters and scoring methodology.

NBFC's Credit to SCBs' Credit





Note: GDP refers to GDP at Current Market Prices (Base: 2011-12).

Sources: 1. Report on Trend and Progress of Banking in India, various issues

2. Handbook of Statistics on the Indian Economy, various issue

(Source: Report on Trend and Progress of Banking in India 2021-22 by RBI)

The current regulatory guidelines mandate that only those companies with minimum net owned funds (NOF) of ₹10 crore can commence the activities of NBFCs. The existing NBFCs-ICC, NBFCs-MFI and NBFC-Factors are required to attain NOF of ₹10 crore by March 2027 following a glide-path.

(Source: Report on Trend and Progress of Banking in India 2021-22 by RBI)

Ownership Pattern

The NBFCs-ND-SI category accounted for around 86 per cent of the total assets of the NBFC sector at end-March 2022. Although the category is largely populated by non-government companies, a few large government-owned NBFCs hold a substantial share of the assets of the NBFCs-ND-SI sub-sector. The deposits of NBFCs-D are not insured by the Deposit Insurance and Credit Guarantee Corporation (DICGC). At end-March 2022, NBFCs-D accounted for 14.4 per cent of the total assets of the NBFC sector. Non-government public limited companies dominate this category, with a share of 88.3 per cent of the total assets of NBFCs-D.

(Source: Report on Trend and Progress of Banking in India 2021-22 by RBI)

Balance Sheet

The balance sheet size of NBFCs grew at a subdued pace in 2021-22, reflecting both weak demand and risk aversion amid disruptions caused by the second wave of COVID-19. NBFCs also faced headwinds as competition from banks intensified, particularly in the retail space. The sector nevertheless maintained comfortable liquidity buffers, adequate provisioning, and a strong capital position. The deceleration in loans and advances of the sector was driven by an absolute decline in unsecured loans by NBFCs-ND-SI, highlighting their preference for safe assets in an atmosphere of economic uncertainty. NBFCs-ND-SI also continued to shore up their liquidity, with their cash and bank balances exhibiting double digit growth. At end-September 2022, balance sheet growth of NBFCs moderated on the back of a decline in investments of NBFCs-ND-SI. Credit, however, grew in double digits for both NBFCs-ND-SI and NBFCs-D.

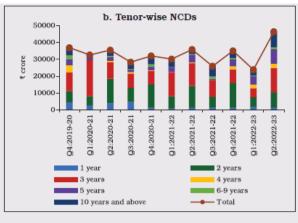
(Source: Report on Trend and Progress of Banking in India 2021-22 by RBI)

Resource Mobilization

NBFCs other than NBFCs-D rely heavily on borrowings to fund their activities. Borrowings from the markets and from banks constituted around 75 per cent of total borrowings at end- March 2022. A benign interest rate environment contributed to the increase in borrowings from banks. In H1:2022-23, total borrowings accelerated mainly due to increase in borrowings from banks. While NBFCs have been gradually relying more on long-term borrowings, the share of borrowings payable in three months or less increased marginally in 2021-22. Non-convertible debentures (NCDs) with AAA and AA ratings have an overwhelming share in the total private placements of private NBFCs.

Private Placement of NCDs by Private NBFCs

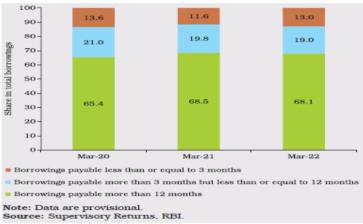




(Source: Report on Trend and Progress of Banking in India 2021-22 by RBI)

NBFCs rely heavily on SCBs for their funds. Public sector banks (PSBs) are the foremost lenders, followed by private sector banks (PVBs) and foreign banks (FBs). The exposure of banks to NBFCs grew mainly due to increase in direct lending which amounted to 86.5 per cent of the total bank funding to the NBFC sector.

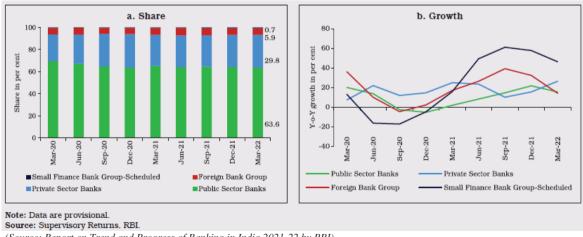
Repayment of NBFCs Borrowings



(Source: Report on Trend and Progress of Banking in India 2021-22 by RBI)

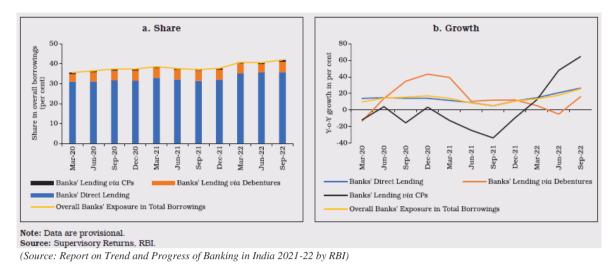
Banks also subscribe to debentures and commercial papers (CPs) issued by NBFCs. The growth of banks' subscription to CP issuances by NBFCs has turned around since Q3:2021-22

Bank Lending to NBFCs Group wise



(Source: Report on Trend and Progress of Banking in India 2021-22 by RBI)

Instruments of Bank lending to NBFCs



Financial Performance of NBFCs

NBFCs' income grew at a higher rate in 2021-22 than a year ago, primarily driven by fund-based income of NBFCs-ND-SI and NBFCs-D. During H1:2022-23, net profits of NBFCs improved mainly by a turnaround in fund-based income

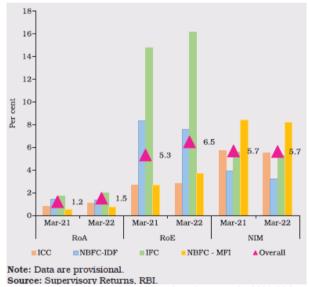
(Source: Report on Trend and Progress of Banking in India 2021-22 by RBI)

Profitability Indicators

Profitability indicators - return on assets (RoA), return on equity (RoE) and net interest margin (NIM) - increased in 2021-22. NBFCs-NDSI and NBFCs-D experienced bottom line growth at the end - March 2022. All profitability indicators showed an improvement in H1:2022-23 over the corresponding period in the previous year.

(Source: Report on Trend and Progress of Banking in India 2021-22 by RBI)

Profitability Ratios of NBFCs-ND-SI



(Source: Report on Trend and Progress of Banking in India 2021-22 by RBI)

While rising interest rates are expected to bring net interest margins pressure, the impact has been somewhat offset as banks have not passed on the entire cost increase and NBFCs have been able to pass on the limited rate hikes to their borrowers. Stable margins along with moderation in credit cost will support the improvement in profitability indicators for NBFCs and the agency expects them to report a return on managed assets of 2.6-2.9 per cent in FY23.

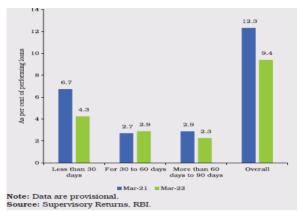
(Source: Article in Outlook dated December 15, 2022)

Asset Quality

Among performing loans, the overall delinquency ratios came down year-on-year by end-March 2022. Loans overdue in the first bucket *viz.*, less than 30 days were the largest, but the position improved in 2021-22 *vis-à-vis* the previous year, resulting in an overall reduction in the over dues of performing loans. The share of standard assets with no over dues in total performing

loans increased from 87.7 per cent in 2020-21 to 90.6 per cent in 2021-22. Overall, GNPA and NNPA ratios of NBFCs-ND-SI showed an improvement in 2021-22 as the quality of assets improved in all the segments, with the exception of ICC. In H1: 2022-23, GNPA and NNPA ratios continued to decline.

Delinquency in Performing Assets

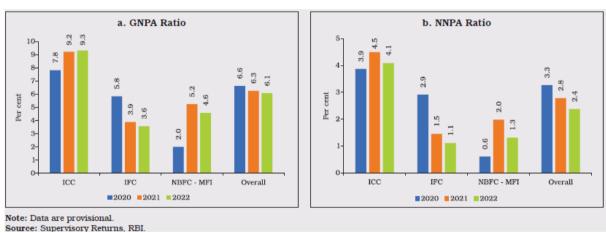


(Source: Report on Trend and Progress of Banking in India 2021-22 by RBI)

The asset quality of non-banks has been improving steadily since December 2021 as borrowers gradually recovered from the pandemic-induced stress. The improvement has been on the back of higher collections, a lower-than-anticipated share of restructured portfolio estimated at 2 per cent of total assets under management as of September 2022 and controlled slippages from this book and reported ratios also benefiting from the base effect of high growth. Overall, the majority of stress from the restructured book is likely to be absorbed in FY23 and slippages are expected to remain range-bound.

(Source: ICRA)

NPAs of NBFCs-ND-SI



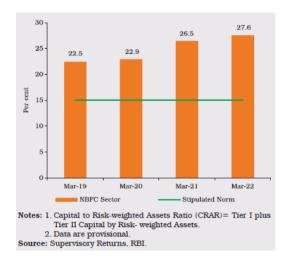
(Source: Report on Trend and Progress of Banking in India 2021-22 by RBI)

Capital to Risk Weighted Assets Ratio (CRAR)

As per the extant regulation, NBFCs are required to maintain a minimum capital ratio of not less than 15 per cent of aggregate risk-weighted assets (including both on and off balance sheet exposures). The NBFC sector is comfortably placed, with CRAR well above the regulatory requirement. In 2021-22, amongst NBFCs-ND-SI, IFCs registered a significant improvement in their CRAR, buoyed by an increase in Tier I capital. Among other categories, ICCs recorded marginal improvement, while CRAR of NBFCs-IDF and NBFCs-MFI deteriorated. NBFCs-D continued to maintain adequate capital, considerably higher than the stipulated norm

(Source: Report on Trend and Progress of Banking in India 2021-22 by RBI)

Capital Position of NBFC Sector



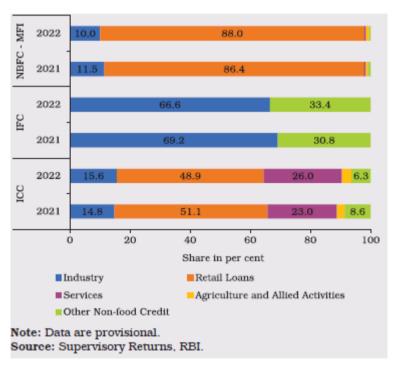
(Source: Report on Trend and Progress of Banking in India 2021-22 by RBI)

Sectoral Credit of NBFCs

Industry has traditionally remained the largest recipient of credit from the NBFC sector, followed by retail, services and agriculture. In 2021- 22, credit growth to industry and retail sectors was subdued relative to the previous year, while credit to the service sector exhibited double digit growth.

(Source: Report on Trend and Progress of Banking in India 2021-22 by RBI)

Sectorial Distribution of Credit



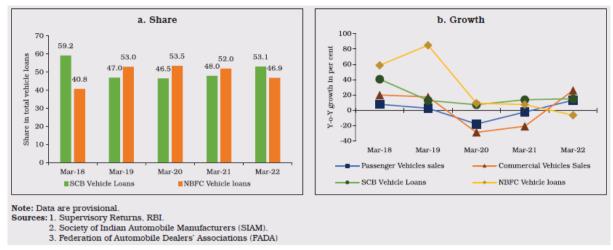
(Source: Report on Trend and Progress of Banking in India 2021-22 by RBI)

Vehicle Finance

Vehicle loans, which traditionally form the biggest component of NBFCs' retail portfolio, declined during 2021-22. Accordingly, the share of vehicle and auto loans, which accounted for about 45 per cent of NBFCs' retail portfolio at the end of March 2021, dropped to around 40 per cent at end-March 2022. In recent years, banks had ceded ground to NBFCs in the vehicle loan space. This reversed in 2021-22, with the share of banks surpassing that of NBFCs. In 2021-22, retail sales of vehicles improved after witnessing a contraction in the previous year.

(Source: Report on Trend and Progress of Banking in India 2021-22 by RBI)

Vehicle Loans (NBFCs vis-à-vis SCBs)

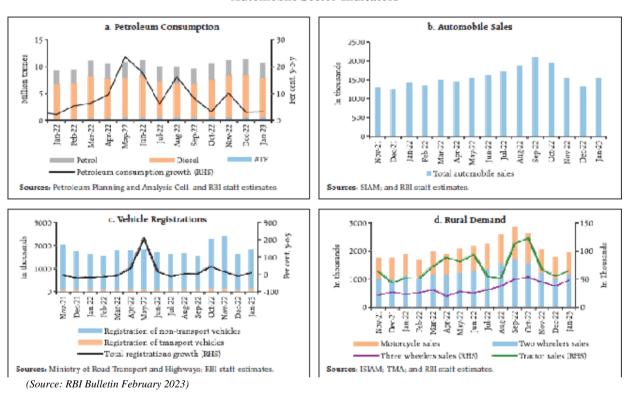


(Source: Report on Trend and Progress of Banking in India 2021-22 by RBI)

Aggregate Demand - Sales of automobiles (passenger and commercial vehicles), sales of two wheelers, and vehicle registrations (transport and non-transport vehicles) picked up, buoyed by higher demand.

(Source: RBI Bulletin February 2023)

Automobile Sector Indicators



The domestic automobile sales volumes grew by 9% y-o-y in January 2023 backed by new launches made by the OEMs across the segments and improved consumer sentiments. On a sequential basis, the domestic sales volume grew by 15% during the month.

The commercial vehicle (CV) segment has been growing strongly, eventually crossing the FY19 peak. This has been aided by increased infrastructure spends by the government, healthy replacement demand, last-mile connectivity demand propelling e-commerce and increased industrial activity. Profitability and margins of major commercial vehicle OEMs have also been aided by the uptick in volumes, improved product mix, and benefits of commodity price correction.


The demand for entry-level two-wheelers (2W) and entry-level passenger vehicles (PV) is likely to accelerate due to enhanced income tax rebates. Apart from this, the capital outlay of Rs 10 lakh Crore for infrastructure spending will also aid commercial vehicle sales going forward.

Increase in replacement demand, growth in freight availability and the government's push for infrastructure projects and budget allocation on scrappage policy will further help the CV and CE segment to grow going forward.

The growth trends in Tractor are expected to continue going forward on the back of positive customer sentiments led by finance availability. Continued government focus on the agriculture sector and favourable Minimum Support Prices (MSP) on crops will further lead to a growth in tractor demand.

CareEdge Research expects the domestic automobile industry sales volume to grow by 20% in FY23. The recent announcements in Budget 2023-24 on vehicle scrappage policy and increased infrastructure spending will further aid growth in automobile sales

(Source: CareEdge Research Report dated February 16, 2023)



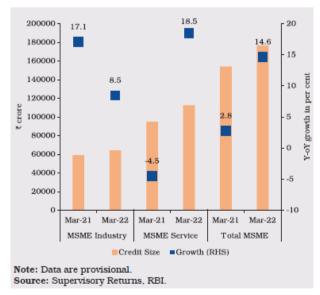
(Source: CareEdge Research Report dated February 16, 2023)

Micro, Small and Enterprises

NBFCs also play a crucial role in bridging the credit needs of micro, small and medium enterprises (MSMEs), primarily those engaged in services. The Emergency Credit Line Guarantee Scheme (ECLGS) launched by the government in May 2020 helped MSMEs to access enhanced credit. The co-lending model introduced by the Reserve Bank in November 2020 also improved the flow of credit to the MSME sector. Subsequently, the Union Budget 2022-23 has extended the ECLGS up to March 2023, with the guarantee cover raised by 50,000 Crores to a total of 5 lakh Crores.

(Source: Report on Trend and Progress of Banking in India 2021-22 by RBI)

NBFCs Credit to MSME (At end – March)



(Source: Report on Trend and Progress of Banking in India 2021-22 by RBI)

Micro, Small and Medium Enterprises (MSME) sector, with more than six crore enterprises, has emerged as a highly vibrant and dynamic sector of the Indian economy, fostering entrepreneurship and generating self-employment opportunities at comparatively lower capital cost, next only to agriculture.

Ministry of MSME promotes growth and development of the sector, including Khadi, Village and Coir industries, by implementing various schemes/programmes towards credit support, technological assistance, infrastructure development, skill development and training, enhancing competitiveness and market assistance. Organizations under the Ministry include Office of Development Commissioner (MSME), Khadi and Village Industries Commission (KVIC), Coir Board, National Small Industries Corporation Ltd. (NSIC), National Institute for Micro, Small and Medium Enterprises (Ni-msme) and Mahatma Gandhi Institute for Rural Industrialization (MGIRI). Ministry has a vast network of field formations spread across the length and breadth of the country to support and handhold MSMEs, which include MSME Development and Facilitation Offices (MSME-DFO), Branch

MSME-DFOs, MSME Testing Centres, MSME-Testing Stations and Technology Centres (Tool Room & Technical Institutions) and field offices of KVIC, Coir Board and NSIC. Under Credit Guarantee Scheme for Micro and Small Enterprises (CGTMSE), collateral free loan up to a limit of Rs. 2 crore to MSEs is provided. In FY 2022-23, (up to 30.11.2022), 7.07 lakh guarantees have been approved involving Rs 60,376 crore, which is the highest since inception of the scheme in 2000-01. With effect from 01.12.2022, for credit ceiling up to Rs. 2 crore, the maximum extent of guarantee cover has been enhanced up to 85%. Enterprises owned by women are eligible for guarantee cover up to 85%. Other Schemes of the Ministry have also helped in fostering a better environment for MSMEs.

Such as Scheme of Fund for Regeneration of Traditional Industries (SFURTI), Procurement & Marketing Support, International Cooperation Scheme, etc. During the year 2022 various events and programmes were organized to create awareness about entrepreneurship and various schemes/ initiatives of the Ministry. Some of the events are "National Conference of MSME-Development Institutes, Testing Centres and Technology Centres", Mega Global MSME Business Summit' titled 'Empowering Tech Entrepreneurs', 'Mega International Summit on MSMEs' Competitiveness and Growth', 'Global MSME Convention for Plastics Industry', etc.

(Source: MSME Insider – January 2023 [Vol XLXII])

Reforms to address the structural challenges faced by MSMEs have been a vital part of the industrial policy in recent years. Support measures for MSMEs during the pandemic in the form of the Emergency Credit Line Guarantee Scheme (ECLGS) and revision in the definition of MSMEs under the ambit of Aatmanirbhar Bharat helped them face the crisis shock. The ECLGS, in particular, has in the last two years benefited 1.14 crore MSMEs, which have availed collateral-free loans amounting to ₹2.38 lakh crore. Further measures, such as the introduction of TReDS to address the delayed payments for MSMEs, the inclusion of Retail and Wholesale trades as MSMEs, and the extension of non-tax benefits for three years in case of an upward change in the status of MSMEs, have created a resilient support system for the MSME sector to grow. The MSMEs have also benefitted from access to digital platforms for their marketing needs and easy payments. With the Open Network for Digital Commerce creating opportunities for MSMEs to access e-commerce technology and diversify their target markets, this trend will likely strengthen further. Moreover, onboarding GSTN as a Financial Information Provider on the Account aggregator platform will open up avenues for access to credit for MSMEs. Enhancing opportunities and productivity of the MSME sector have large-scale implications for a resilient production ecosystem, thus strengthening the growth prospects of the industry and the economy as a whole. These reforms, therefore, must continue.

(Source: https://www.indiabudget.gov.in/economicsurvey/ Economic Survey of 2022-23)

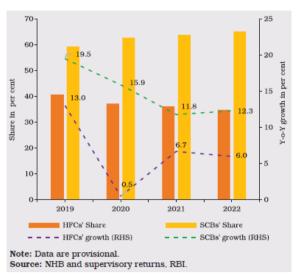
Housing Finance

Housing Finance Companies (HFCs)

In India, housing finance companies (HFCs) are specialised institutions which extend housing credit, along with SCBs. Effective August 9, 2019 HFCs are being regulated as a category of NBFCs, after the transfer of regulation of HFCs to the Reserve Bank by amendment of the NHB Act, 1987.

(Source: Report on Trend and Progress of Banking in India 2021-22 by RBI)

Credit to Housing Sector by HFCs AND SCBs



(Source: Report on Trend and Progress of Banking in India 2021-22 by RBI)

Real Estate

The onset of the Covid-19 pandemic accentuated a slowdown in every economic space, and the real estate sector was no different. Project delays, deferment of big-ticket purchases, stagnation of property prices, and scarce funding for developers has induced slackening of demand. The situation was further aggravated by the associated lockdown and migration of workforces involved in the sector to their natives. The work-from-home model had an impact on the demand for office space requirements by the corporates.

The Pandemic, however, brought about a change in individual home buyers' sentiment in favour of owning a house. With the easing of curbs, there was an increase in interest in the residential housing sector and more so in the readily available and affordable segment. The hybrid work mode with the privileges of working from anywhere encouraged first-time home buyers to move away from the conventional metros, and this brought about a pent-up demand in the residential real estate markets of Tier II and III cities. Improvement in affordability in response to measures taken by the government during the pandemic; such as lower interest rates, reduction in circle rates, and cut in stamp duties on transaction of sale/purchase of immovable property, the extension of the Real Estate Regulation Act (RERA) also played a significant role in post-pandemic rebound of Real Estate sector.

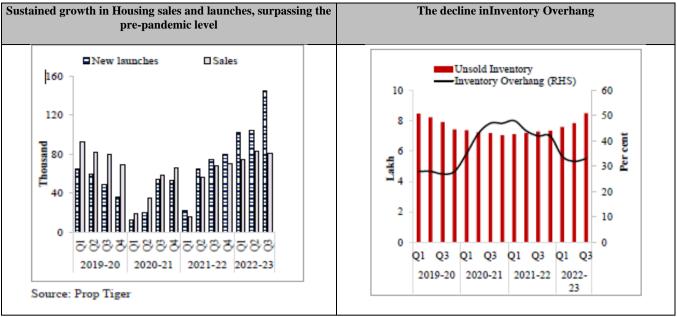
(Source: https://www.indiabudget.gov.in/economicsurvey/ Economic Survey of 2022-23)

Measures taken by the Government to boost the Housing sector

The various policy intervention by the government, including 'Housing for All', Aatmanirbhar Bharat, etc., provided an impetus to the Housing Finance sector. The permission by RBI to lending institutions to grant a total moratorium of 6 (3+3) months in case of payment failure due between 1st March 2020 to 31st August 2020, infusion of ₹75,000 crore for Non-Banking Financial Corporations (NBFCs), Housing Finance Companies (HFCs) and Micro Finance Institutions (MFIs), among others, have also contributed to the revival of the real estate sector.

The interest subvention under Pradhan Mantri Awas Yojana-Credit Linked Subsidy Scheme Urban) (PMAY-CLSS (U)) has been the demand-side driver in the residential housing space. This, along with streamlined policies to increase the credit flow, has helped in the creation of a consumer-friendly ecosystem for housing finance. Since its inception, the government has released a subsidy amounting to ₹ 53,548 crore benefitting approximately 22.87 lakh households. Further, the Affordable Housing Fund (AHF) created sufficient liquidity in the sector for viable growth. Under the Affordable Housing Fund, National Housing Bank has disbursed ₹ 34,588 crore for 3.9 lakh dwelling units since its inception. Under the Special Liquidity Facility of RBI, National Housing Bank (NHB) disbursed ₹13,917 crore and ₹8,112 crore during the 1st and 2nd waves of the pandemic, respectively, to ensure seamless business as usual in the sector. Including the above, National Housing bank has provided Liquidity support of ₹ 88,400 crore through various refinance schemes since the onset of the Pandemic.

The concessional liquidity provided the sector with the much-needed liquidity influx for keeping the sector resilient. The Colending model has been put forward with the aim to leverage the liquidity base of the banks and reach of HFCs to deliver formal housing credit to the bottom of the pyramid. The Smart City Project, with a plan to build 100 smart cities across India, was aimed at improving the overall opportunity for the real estate sector and encouraging investments. The overall affordability in the residential real estate sector was high during the post-pandemic period, as reflected by a decline in the weighted average annual interest rate on home loans from 8.6 per cent during January-March 2020 to 7.3 per cent during January-March 2022 for Scheduled Commercial Banks. Also, with a consistent thrust on affordable housing and a series of measures taken by the Government and the Regulators, the sector bounced back, registering a more robust growth with consistent improvement in sales as well as new launches.



(Source: https://www.indiabudget.gov.in/economicsurvey/ Economic Survey of 2022-23)

OUR BUSINESS

Unless otherwise indicated or unless the context otherwise requires or in respect of certain operation data, the financial information included herein is derived from our Reformatted Financial Information and the Limited Review Financials, as included in this Draft Shelf Prospectus. You should read the following discussion in conjunction with our Reformatted Financial Information and the Limited Review Financials. We publish our financial statements in Indian Rupees. Our Financial Year commences on April 1 and ends on March 31 of the subsequent year, and references to a particular Financial Year are for the 12 months ended March 31 of that year.

Some of the information contained in the following discussion, including information with respect to our strengths and strategies, contain forward-looking statements that involve risks and uncertainties. You should read "Forward-Looking Statements" on page 12 for a discussion of the risks and uncertainties related to such statements and also "Risk Factors" on page 15 for a discussion of certain factors that may affect our business, financial condition or results of operations. Our actual results may differ materially from those expressed in or implied by these forward-looking statements.

In this section, unless the context otherwise requires, references to "we", "us", "our", "the Company" or "our Company" refer to Cholamandalam Investment and Finance Company Limited. Unless stated otherwise, or unless context requires otherwise, (a) the financial data as at and for six months period ending December 31, 2022 has been derived from the Limited Review Financials as at and for the nine month period ended December 31, 2022; (b) the financial data of our Company for the Fiscal 2022, 2021 and 2020 has been derived from Reformatted Standalone Financial Information. Also, see "Risk Factors — We have in this Draft Shelf Prospectus included certain non-GAAP financial measures and certain other selected statistical information related to our operations and financial performance. These non-GAAP measures and statistical information may vary from any standard methodology that is applicable across the financial services industry, and therefore may not be comparable with financial or statistical information of similar nomenclature computed and presented by other financial services companies." on page 21.

Overview

We are a non-banking finance company, incorporated in 1978 as the financial services arm of the Murugappa group, which has more than 122 years of existence. Our Company is categorized as a NBFC-ICC. We commenced business as an equipment financing company and have since expanded our operations to offer vehicle finance, loan against property, home loans, loans to small and medium-sized enterprises ("SMEs"), consumer and small enterprise loans and secured business and personal loans. We also offer stock broking and a variety of other financial services to customers through our Subsidiaries.

As of December 31, 2022, we had 22.70 lakhs active customers across India. We are diversified in terms of the products we offer, the geographies within India where we operate and cater to all customers. As of December 31, 2022, we had 1,166 branches across 29 States and Union Territories in India.

We have been able to leverage our knowledge and experience in the vehicle finance industry coupled with our relationships with OEMs and dealers to grow our operations and expand our operating network. Our focus on technology and use of data analytics has allowed us to drive and digitize our operations, improve efficiency, reduce manpower and turnaround time. We believe that our track record of financial performance across our businesses, prudent risk management practices and strong credit ratings are key factors that have resulted in our growth over the years. In addition, being a part of the Murugappa group we have been able to derive significant synergies by leveraging their brand and existing customer base.

Our principal business segments include:

Vehicle Finance. We are focused on financing and refinancing vehicles, particularly light commercial vehicles ("LCVs"), small commercial vehicles ("SCVs") and used commercial vehicles. In recent years, we have increased our focus on financing of two-wheelers, three-wheelers, tractors, cars, multi-utility vehicles ("MUVs") and used passenger vehicles. We also finance heavy commercial vehicles ("HCVs"), tractors and construction equipment. We focus on retail customers especially in smaller towns and rural areas. As of December 31, 2022, Loans in the Vehicle Finance segment accounted for 64.19% of our total Loans while in the nine months ended December 31, 2022, disbursements in this segment accounted for 60.44% of our total disbursements. We also have arrangements with OEMs as 'preferred financiers' to provide financing for their vehicles, and work with their dealer networks to provide our vehicle finance products to their customer base.

Loan Against Property. We offer secured loans against property, with a focus on self-occupied residential property, to self-employed (non-salaried) and non-professional customers engaged in small and medium-scale industries, service providers and traders. As of December 31, 2022, Loans in the Loan Against Property segment accounted for 20.95% of our total Loans while in the nine months ended December 31, 2022, disbursements in this segment accounted for 14.36% of our total disbursements.

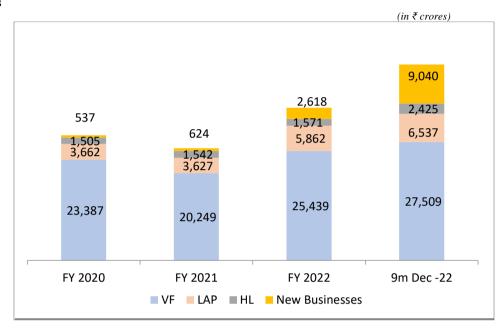
Home Loans. We currently offer affordable home loans to self-employed and non-professionals seeking to buy and/or construct new homes.

New Businesses.

Within the New Businesses segment we primarily offer:

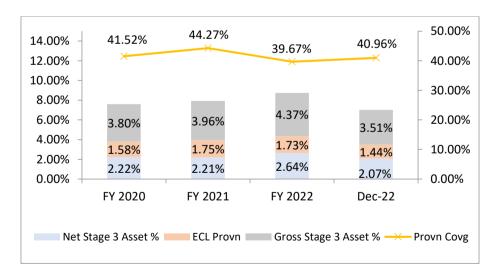
- (i) SME Loans We primarily offer loans to SMEs that are secured by asset classes such as current assets and tangible security.
- (ii) Consumer and Small Enterprise Loans Our Company forayed into Consumer and Small Enterprise Loans during Fiscal 2023 with focus on personal loans, professional loans & business loans to salaried, self-employed professionals and micro & small businesses.
- (iii) Secured Business and Personal Loan We have recently in Fiscal 2023 started the business segment of secured business and personal loans. Our Company forayed into offering secured business loans with self-occupied residential property or commercial-cum-residential property as collateral and as on December 31, 2022 we are present in 148 locations (co-located) spread across 8 states in India.

Disbursements



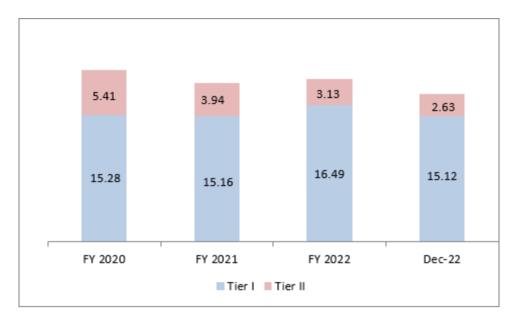
Further, our Company's asset quality as at December 31, 2022, represented by Stage 3 assets stood at 3.51% with a Provision Coverage Ratio of 41.00%.

Asset Quality



The CRAR of our Company as on December 31, 2022, was at 17.75% as against the regulatory requirement of 15%.

Capital Adequacy



We have, over the years been recognized for our products and excellence in operations by numerous awards including "Rising Star of the Year 2018 – 2019" at the India CX Awards, three time winner of the "Commercial Vehicle Financier of the Year" at the Mahindra Transport Excellence Awards in 2015, 2016 and 2018, CII Industrial Innovation Awards 2017 for "Top 26 Most Innovative Company" and "Best Corporate in Medium Category" in the 2nd ICSI CSR Excellence Awards in 2017.

The following table sets forth breakup of our loan segments:

(₹ crores, except ratios and percentages)

	As of / For the year ended March 31, 2020	As of / For the year ended March 31, 2021	As of / For the year ended March 31, 2022	As of / For the nine months ended December 31, 2022
AUM				
- Vehicle Finance	44,206.06	50,415.33	52,880.61	61,285.29
- Loan Against				
Property	12,960.16	14,777.48	17,115	19,997.05
- Home Loans	3,125.47	4,345.29	5,269.45	7,278.06
- New Businesses	257.57	458.28	1,641.60	6,907.25
Total AUM	60,549.26	69,996.38	76,907	95,467.66

Competitive Strengths

We believe that the following are our key competitive strengths:

Strong retail focus with diversified product portfolio

We believe that our comprehensive understanding of rural and semi-urban markets and strategic focus on individuals and customer segments that are underserved by formal financing channels has led to our growth. Our experience of over four decades in rural and semi-urban markets has led to a significant understanding of local characteristics of these markets and has allowed us to address the unique needs of our customers. Our customers in the Vehicle Finance segment include first-time buyers of vehicles and customers with informal income and limited banking and credit history, while customers in our Loan Against Property segment include self-employed and non-professional individuals, small and medium entrepreneurs. We have a large customer base and as of December 31, 2022, we had 22.70 lakhs active customers across India through our operations across 1.166 branches.

We offer a diverse range of financial products through our principal business segments: (i) Vehicle Finance; (ii) Loan Against Property; (iii) Home Loans and (iv) New Businesses. As at December 31, 2022, our Vehicle Finance, Loan Against Property and other segments constituted 64.19%, 20.95%, and 14.86% of our total Loans, respectively. Within our Vehicle Finance Segment, LCVs, HCVs and Cars, and MUVs represented 20.90%, 18.35% and 8.31% of our total Loans, respectively, as of December 31, 2022. Over the years, we have been able to grow our segments by introducing new products to address our customers' requirements. We mitigate our exposure to the commercial vehicle industry, the performance of which is closely linked with the level of industrial economic activity in the country, by diversifying our Loans across a range of consumption-led asset classes amongst different customer segments. Further, within Vehicle Finance segment itself, we have also diversified our asset portfolio across a range of customer segments. We also finance commercial assets, such as commercial vehicles and construction equipment, as we believe these assets enable income-generation, which results in a quality loan portfolio, in terms of loan repayment (as the asset or activity financed is expected to generate cash flows to service the loan) as well as in terms of recovery (as the asset financed typically forms the security for the loan disbursed).

Our knowledge and experience in the vehicle finance industry in India for more than four decades provides us with a competitive advantage. The commercial vehicle financing industry is fragmented, and our ability to further grow our business through our expansive operating network, relationships with OEMs and dealers, and streamlined, stringent credit analysis and underwriting processes have contributed to our growth and historical financial performance.

Extensive distribution network with focus on rural and semi-urban markets

We operate an extensive network of 1,166 branches across 29 States and Union Territories in India, as of December 31, 2022. Our branch network has grown from 1,091 branches as of March 31, 2020 to 1,145 branches as of March 31, 2022. The reach of our network of branches provides us with the width and depth to access a wide and diverse base of existing customers and attract new customers. Our branches are located across regions in India leading to geographically diversified exposure with North, South, East and West regions of the country accounting for 23%, 29%, 25% and 23% of our Company's total Loans as of December 31, 2022. As of December 31, 2022, 80% of our branches were situated in rural centres, i.e., areas that comprise population of less than 400,000 while 13% were situated in semi-urban centres, areas that comprise population between 4,00,000 to 15,00,000 persons, as of December 31, 2022. For further information, see "- Branch Network" on page 156. Our distribution network allows us to lend across the country and enables us to mitigate our exposure to local economic factors and disruptions resulting from political circumstances or natural disasters. We believe that our widespread branch network diversifies the geographical risk of our portfolio by reducing reliance on any one region in India and allows us to apply our experience from one region to other regions.

Our extensive distribution network also exposes us to opportunities to cross-sell products and services and better penetrate Tier III, Tier IV, Tier V and Tier VI towns in India. As of December 31, 2022, 80% of our branches were located in such Tier III, Tier IV, Tier V and Tier VI towns. In addition to enabling access to new customers, our physical presence helps us in providing customized service and targeted support to our existing customers. Our well-developed distribution network in India also gives us the capability to offer a variety of financial products in areas that we believe most companies find difficult to access. In our Loan Against Property segment, we also operate through our DSAs.

We service multiple segments and products through our branches, which reduces operating costs and improves total sales. We believe that the inherent challenges involved in developing an effective branch network in rural and semi-urban centres provides us with a significant advantage over our competitors.

Strong technology platform and analytics capability

A significant competitive strength for us has been our strong in-house technology and data analytics capabilities that helps us scale our infrastructure and serve our customers. Our digital platform improves engagement with our customers and facilitates technology-led integration with ecosystem partners. Our technology solution manages the complete customer on-boarding lifecycle including customer acquisition, loan application, verification, underwriting and in-principle approval. As part of this process, our platform facilitates integrated with APIs related to borrower identity verification, credit checks, financial statement analysis and payment gateway services. Our mobile application 'Chola' empowers customers to interact and transact with us digitally.

Further, our subsidiary, Payswiff Technologies Private Limited is engaged in the business of enabling online payment gateway services for e-commerce businesses and e-commerce solutions.

We make continuous efforts to identify and improve automation across processes and functions. Our loan management system, collection management and document management systems have helped us to scale efficiently such that we have handled the rise in Vehicle Finance loans from ₹44,206.06 crores as of March 31, 2020 to ₹52,880.61 crores as of March 31, 2022, and from ₹50,675.22 as of December 31, 2021 to ₹61,285.29 crores as of December 31, 2022. We manage our technology infrastructure in-house and have systems in place to alert and prevent security incidents and cyber-attacks. We also regularly engage external cybersecurity experts to analyze and review our applications and systems. We use digital platforms and data analytics for underwriting customers across financial segments, geographies, and various loan products. In addition to the use of data analytics for our underwriting models, we also rely on artificial intelligence and analytical platforms to build predictive models across credit, sales, collections and risk functions. With our use of technology measures, we have been able to strategize our credit risk, field collections efficiency, sales productivity, cross sell efficiency, audit and fraud monitoring. Our in-house developed risk monitoring tool 'Chola Composite Risk Index' measures the movement of critical risks. We have deployed automated dashboards as part of our operations that help us review portfolios and support decision making. We believe that our use of technology in our risk management framework has helped us maintain relatively low NPAs.

Our Company is becoming a digitally ready, automation-first and data-led organization. While supporting large scale transformation programs in the existing lines of business, the technology team has also launched of new lines of business, both secured and unsecured, in a digital mode, spanning to loan originations, management and loan collections.

Experienced management team

We have an experienced management team, which is supported by a capable and motivated pool of employees. Our senior management team has diverse experience in various financial services and functions related to our business, and an in-depth understanding of the specific industry, products and geographic regions they cover, which enables them to appropriately support and guide our employees. For further information on our management team, see "Our Management" on page 181.

Our Strategies

Transform into a technology driven and analytics powered NBFC

Our strategic focus is to use technology to become an agile and data-driven NBFC. We will continue to further scale up our digital platform to improve efficiency. We intend to introduce a new version of our mobile application that will integrate with the handheld devices used by our sales and collections teams. Besides creating solutions using latest technology, we also intend to partner and integrate with a wider set of technology service providers and fintech companies to improve the productivity of our field force, the accuracy and quality of data captured, and reduce turnaround time. We also plan to increase the scope and quantity of internal processes that will be covered by our process automation platform. We intend to deploy cognitive bots to assist our customers as well as our back-office staff to improve speed and efficiency. For our core applications, we intend to augment our loan management system with newer lead management and customer relationship management solutions. We believe that these will help improve our ability to serve customers consistently via mobile, online and voice channels. We also intend to integrate our lead management solution with our partners like OEMs and dealers resulting in better lead sharing, quicker in-principle approval and lead progress updates. To improve our digital infrastructure, we are evaluating the option to migrate our infrastructure to a cloud-based platform that will host our solutions. This would allow us to improve the agility and scalability of our operations and address customer requirements.

Further, we also extend loans through co-lending partnerships with finance institutions, including by way of software applications. Through co-lending opportunities, we intend to foray into this un-tapped customer segment by providing competitive pricing which in turn will increase our customer base and the market share.

As we increase the deployment and use of our digital solutions, we believe that the ability to capture data across our business will allow us to become more efficient and provide customer centric and bespoke solutions, thereby improving customer satisfaction, engagement and retention. As part of our digital initiatives, we will continue to focus on developing the skills of our technology staff to help design, develop and support our digital platforms. We intend to develop skills around enterprise architecture, cyber-security, cloud and cloud-native architecture and data analytics.

Leverage our existing model to consolidate our business and focus on partnerships to drive growth and profitability

We have over the years built an operating model that has allowed us to successfully grow our business and scale our operations. Going forward, we intend to supplement our existing model by ensuring end-to-end digitization, automated functionalities and minimal manual intervention across our business segments. We also propose to further develop our underwriting models to facilitate straight-through processing, implement a one-time maker-checker concept to avoid duplication of work and create a platform that will integrate across systems including our 'Gaadibazaar' platform and external dealer systems to derive process efficiencies. We are in the process of creating real-time digital dashboards that monitor performance across input and output parameters, generate daily run rate reports, contact recordings and roll rate reports.

To grow our portfolio, we intend to engage with various third party intermediaries to augment customer data including social media platforms, ride hailing platforms, online aggregators, ecommerce websites and credit bureaus. We believe that such partnerships would enable us in making targeted sales, improving our underwriting models and predicting defaults, both predelinquency and post-delinquency. We will also selectively explore investment opportunities in businesses that complement our current business and are aligned with our objectives. For example, we invested in Payswiff Technologies Private Limited, which is a point-of-sale provider enabling digital payment gateway for the e-commerce business, thereby helping us in building our customer base and providing customer solutions. Also, our Company invested in White Data Systems Private Limited which provides innovative and integrated solutions for the road freight & transport sector through it's I-Loads platform. We believe that our partnerships driven model would allow us to scale our operations, create propositions that will benefit our customers and provide access to a larger customer base that would otherwise be inaccessible to owing to higher customer acquisition costs. We believe that partnerships with third parties is a key strategy to grow our business and operations. We will look to build alternate channels for lead generation by developing digital channels and partnerships with aggregators, fintech companies and start-ups. Particularly, in the Vehicle Finance segment, we intend to collaborate with private and government-owned banks to co-originate loans and have direct leads from OEMs and dealers. We believe that as a non-deposit accepting NBFC engaged in vehicle finance, we will derive synergies from such partnerships given the wide customer base of such banks, our presence in rural areas and our track-record for ensuring collection. We also intend to leverage our relationships with OEMs and dealers to serve as their captive finance arms and thereby build our customer base.

Our Businesses

We have three business verticals: (i) Vehicle Finance; (ii) Loan Against Property; (iii) Home Loans and (iv) New Businesses.

Vehicle Finance

The vehicle finance segment is principally engaged in financing and refinancing of new and used vehicles, particularly LCVs, and SCVs. We also finance two-wheelers, three-wheelers, tractors, cars, MUVs, HCVs and construction equipment. Further, we have also forayed into financing two-wheeler EVs. Our Company has three decades of experience in Vehicle Finance segment.

As on December 31, 2022, this segment is serviced out of 1,109 branches across India with presence in small towns and cities, as well as in rural regions, thereby contributing to financial inclusion and economic growth. Our customers include first-time buyers, self-employed individuals, retail operators etc.

Our Company's Vehicle Finance segment represented 73.01%, 72.03%, 68.76% and 64.19% of our total Loans as of March 31, 2020, 2021 and 2022 and as of December 31, 2022, respectively. Total Loans in the Vehicle Finance segment was ₹ 44,206.06 crores, ₹ 50,415.33 crores, ₹ 52,880.61 crores and ₹ 61,285.29 crores as of March 31, 2020, 2021 and 2022 and as of December 31, 2022, respectively. In Fiscal 2020, 2021 and 2022 and in the nine months ended December 31, 2022, disbursements in the Vehicle Finance segment were ₹ 23,387.43 crores, ₹ 20,249.11 crores, ₹ 25,438.87 crores and ₹ 27,509 crores, respectively.

The table below sets forth certain information on our AUM based on the various products offered under our Vehicle Finance segment:

Product Category	Loans								
	As of December 31, 2022 As of March 31,								
			202	20	202	21	2022	2	
	Loans	% of Total	Loans	% of Total	Loans	% of Total	Loans	% of	
	(₹ crores)	Loans	(₹ crores)	Loans	(₹ crores)	Loans	(₹ crores)	Total	
								Loans	
Vehicle Finance									
- HCVs	4,126.30	6.73%	5,603.31	12.68%	4,881.70	9.68%	3,913.59	7.40%	
- LCVs	12,809.50	20.90%	9,400.90	21.27%	10,472.44	20.77%	10,994.83	20.79%	
- Mini LCV	2,280.97	3.72%	2,361.93	5.34%	2,303.49	4.57%	2,180.24	4.12%	
- Car	7,121.36	11.62%	4,566.72	10.33%	5,255.13	10.42%	5,818.42	11.00%	
- MUVs	5,090.06	8.31%	3,035.80	6.87%	3,314.21	6.57%	3,830.13	7.24%	
- Two-wheelers	3,469.29	5.66%	1,626.85	3.68%	2,160.90	4.29%	2,442.60	4.62%	
- Three-wheelers	390.79	0.64%	482.29	1.09%	547.15	1.09%	374.67	0.71%	
- Construction	3,989.93	6.51%	2,219.73	5.02%	3,068.78	6.09%	3,394.55	6.42%	
Equipment									
- Tractors	5,513.24	9.00%	3,398.25	7.69%	4,947.34	9.81%	5,196.31	9.83%	
- Used vehicles	16,493.87	26.91%	11,510.27	26.04%	13,464.19	26.71%	14,735.27	27.87%	
Total	61,285.29	100.00%	44,206.05	100.0%	50,415.33	100.0%	52,880.61	100.00%	

Loan Against Property

Our Company began its Loan Against Property segment in 2007, with a focus on providing financing to middle socio-economic class and self-employed and non-professional individuals. Our Company typically offers Loan Against Property finance to customers who are looking to expand their business operations. The primary customer segment being middle socio-economic class and self-employed and non-professional individuals. Financing in this segment is generally secured over the existing property of the borrower, which could be a self-occupied residential property or a commercial property. The Loan Against Property segment primarily involves providing loans against residential or commercial properties used as collateral, by leveraging the value of property borrowers can access funds for a variety of purposes, such as expanding their business operations, funding capital expenditures, or meeting short-term cash flow needs. As of December 31, 2022, this segment is serviced out of 571 branches which are co-located with vehicle finance branches across India. Our Company's model for the Loan Against Property segment is digital oriented process.

Our Company's Loan Against Property segment represented 21.40%, 21.11%, 22.25% and 20.95% of our total Loans as of March 31, 2020, 2021 and 2022 and as of December 31, 2022, respectively. Total Loans in the Loan Against Property segment were ₹ 21,960.06 crores, ₹ 14,777.48 crores, ₹ 17,115 crores and ₹ 19,997.05 crores as of March 31, 2020, 2021 and 2022 and as of December 31, 2022, respectively. In Fiscal 2020, 2021and 2022and in the nine months ended December 31, 2022, disbursement in the Loan Against Property segment were ₹3,661.89 crores, ₹ 3,626.80 crores, ₹ 5,862.00 crores and ₹6,536.80 crores, respectively.

The table below sets forth certain information on our AUM based on the various products offered under our Loan Against Property segment:

Periods	Loans							
	As of December	As of March 31,						
			202	2020 202		21	202	22
	Loans	% of	Loans	% of	Loans	% of	Loans	% of
	(₹ crores)	Total	(₹ crores)	Total	(₹ crores)	Total	(₹ crores)	Total
		Loans		Loans		Loans		Loans
Loan Against Property								
- Self-Occupied Residential Property	16,267.11	81.35%	11,379.59	87.80%	13,301.55	90.02%	14,424.89	84.28%
- Commercial Property	3,729.94	18.65%	1,580.57	12.20%	1,475.45	9.98%	2,690.11	15.72%
Total	19,997.05	100.00%	12,960.16	100.00%	14,777.00	100.00%	17,115.00	100.00%

Home Loans

Our Company offers loans for affordable housing with a focus on the self-employed and non-professional demographic seeking to buy and/ or construct new/ existing homes. Our Company offers finance which is secured against the borrower's property.

Our Company's Home Loans business was launched in Fiscal 2013 and has a customer base of around 58,677 as of December 31, 2022. As at December 31, 2022, our Company's home loan operations were carried out from 426 branches, most of which are co-located with vehicle finance branches.

Further, as of December 31, 2022, Home Loans segment accounted for 7.62% of the total loans while in the nine months ended December 31, 2022, disbursements in Home Loans segment accounted for 5.33% of the total disbursements.

Also, as on December 31, 2022 we registered a net interest margin of 8.02% and RoA of 4.68%.

New Businesses

Consumer and Small Enterprise Loans: Our Company provides loans to self-employed non-professionals and micro and small enterprises segment.

Secured Business and Personal Loans: Our Company launched the Secured Business and Personal Loans segment with an aim to provide funding to under-served self-employed non-professional customers in the businesses of trading and services, while keeping the risk lower by having a self-occupied residential property as collateral and providing finance to self-employed with business stability for more than 3 years, owning a property for collateral with cash and carry business with regular cash flow. As at December 31, 2022, our Company's Secured Business and Personal Loan segment was carried out from 188 branches, most of which are co-located with vehicle finance branches, across 10 states in India.

SME Loans: Our Company provides SME Loans to enable SMEs to meet the working capital and capex requirements. The financial products offered by our Company include equipment finance, term loans and loan against securities. As at December 31, 2022, our Company's SME Loans segment was carried out from 49 branches, most of which are co-located with vehicle finance branches.

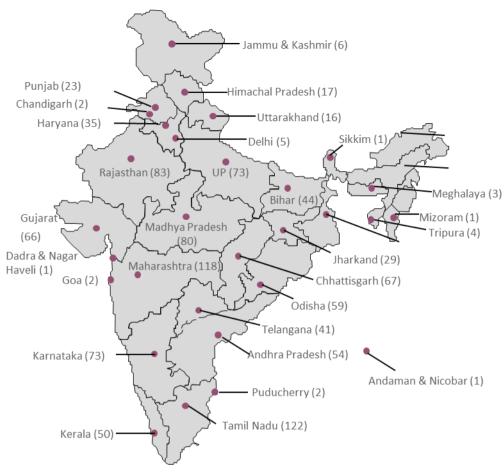
The table below sets forth certain information on our AUM based on the various products offered under the New Businesses segment:

Product Category	Loans							
	As of December 31, 2022		As of March 31,					
			20	20	20	021	20	22
	Loans	% of	Loans	% of	Loans	% of	Loans	% of
	(₹ crores)	Total	(₹	Total	(₹	Total	(₹	Total
		Loans	crores)	Loans	crores)	Loans	crores)	Loans
New Businesses								
- Consumer and Small Enterprise Loans	3,905.99	56.55%	ı	0.00%	ı	0.00%	572.72	34.89%
- Secured Business and Personal Loans	258.93	3.75%	ı	0.00%	ı	0.00%	10.62	0.65%
- Small and Medium Enterprise Loans	2,742.34	39.70%	257.57	100.00%	458.28	100.00%	1,058.26	64.47%
Total	6,907.25	100.00%	257.57	100.00%	458.28	100.00%	1,641.60	100.00%

Branch Network

As at December 31, 2022, our Company had 1,166 branches located in 29 States and Union Territories in India.

The map below sets out details of our branches as of December 31, 2022:



[Map not to scale]

KEY OPERATIONAL AND FINANCIAL PARAMETERS

The following tables set forth certain information relating to the financial performance of our Company:

CONSOLIDATED

				(₹ in crores)					
Consolidated Basis									
Particulars	As of and for the nine months period ended December 31, 2022	As of and for the FY ended March 31, 2022	As of and for the FY ended March 31, 2021	As of and for the FY ended March 31, 2020					
Balance Sheet									
Net Fixed assets (Note 1)	364.63	295.82	237.37	293.63					
Current assets (Due up to 12 Months)	32,361.76	25,600.55	24,914.03	19,154.00					
Non-current assets (excluding Net Fixed assets) (Due Beyond 12 Months)	71,876.34	56,582.31	49,492.76	44,610.00					
Total assets (Note 2)	1,04,602.73	82,478.68	74,644.16	64,058.38					
Non-Current Liabilities	57,834.18	44,580.43	39,930.10	38,522.02					
(including maturities of long-term borrowings and short- term borrowings)	-	-	-	-					
Financial (borrowings, trade payables, and other financial liabilities)	57,684.81	44,446.85	39,917.35	38,502.24					
Provisions	141.32	119.66	0.01	-					
Deferred tax liabilities (net)	0.24	0.65	1	-					
Other non-current liabilities (Due Beyond 12 Months)	7.81	13.27	12.74	19.78					
Current Liabilities (Due up to 12 Months)	33,186.93	26,129.25	25,114.26	17,336.50					
(including maturities of long-term borrowings)	-	1	1	-					
Financial (borrowings, trade payables, and other financial liabilities)	33,134.80	26,083.32	24,927.35	17,218.00					
Provisions	0.02	0.02	110.44	91.51					
Current tax liabilities (net)	-	-	42.25	-					
Other current liabilities	52.11	45.91	34.22	26.99					
Total Equity	13,581.62	11,769.00	9,599.80	8,199.86					
Total Liabilities and Equity (Note 3)	1,04,602.73	82,478.68	74,644.16	64,058.38					

(₹ in crores)									
Consolidated Basis									
Particulars	As of and for the nine months period ended December 31, 2022	As of and for the FY ended March 31, 2022	As of and for the FY ended March 31, 2021	As of and for the FY ended March 31, 2020					
Profit and Loss	-	-	-	-					
Total revenue from operations	9,142.99	10,140.75	9,579.40	8,712.01					
Other income	128.03	91.06	60.32	62.00					
Total Expenses	6,818.99	7,324.21	7,591.82	7,185.79					
Total Comprehensive Income net of tax	1,833.63	2,289.78	1,491.61	983.98					
Profit before tax	2,452.03	2,907.60	2,047.90	1,588.22					
Other Comprehensive income/ (loss) net of tax	23.98	136.27	-29.25	-69.74					
Profit for the period/ year	1,809.65	2,153.51	1,520.86	1,053.72					
Earnings per share	-	-	-	-					
Continuing Operations	-	-	-	-					
i) basic	22.03	26.24	18.55	13.39					
ii) diluted	21.99	26.19	18.52	13.37					
Discontinuing operations	-	-	-	-					
i) basic	-	-	-	-					
ii) diluted	-	-	-	-					
Total Continuing and Discontinued operations	-	-	-	-					
i) basic	22.03	26.24	18.55	13.39					
ii) diluted	21.99	26.19	18.52	13.37					
Cash Flow	-	-	-	-					
Net cash (used in)/ generated from operating activities	-17,037.73	-5,571.33	-8,848.26	-2,074.77					
Net cash (used in) / generated from investing activities	-2,069.86	1,639.54	-1,858.00	-2,996.00					
Net cash generated from/ (used in) financing activities	19,588.68	5,150.27	8,706.62	5,354.00					
Cash and cash equivalents	3,179.92	2,698.84	1,480.36	3,480.00					
Balance as per statement of cash flows	3,179.92	2,698.84	1,480.36	3,480.00					
Additional Information	-	-	-	-					
Net Worth (Note 4)	13,581.62	11,769.00	9,599.80	8,199.86					
Cash and Cash Equivalents	3,179.92	2,698.84	1,480.36	3,480.00					
Current Investments	1,632.93	9.09	-	-					
Assets Under Management	95,467.66	76,907.00	69,996.38	60,549.26					
Off Balance Sheet Assets	1,965.79	2,764.99	4,160.42	5,125.85					
Total Debts to Total assets (Note 5)	0.85	0.84	0.85	0.86					
Debt Service Coverage Ratios	NA	NA	NA	NA					
Interest Income	8,583.91	9,567.35	9,224.77	8,124.65					
Finance Costs	4,013.83	4,297.66	4,575.54	4,591.70					
Interest service coverage ratio	NA	NA	NA	NA					
Impairment of financial instruments	735.76	880.34	1,378.05	959.00					
Bad debts to Account receivable ratio	0.77	1.14	1.97	1.48					
Gross NPA (%) (Note 6)	3.51%	4.37%	3.96%	3.80%					
Net NPA (%) (Note 7)	2.07%	2.64%	2.21%	2.22%					
Tier I Capital as a percentage of Total Risk weighted assets (%)		16.49%	15.16%	15.28%					
Tier II Capital as a percentage of Total Risk weighted assets									
(%)	2.63%	3.13%	3.94%	5.41%					

Notes:

1. Net Fixed assets

Amount in Rs. c							
Particulars	December 31, 2022	March 31, 2022	March 31, 2021	March 31, 2020			
Property, Plant and Equipment (A)	293.62	242.15	208.26	262.36			
Capital Work in Progress (B)	29.54	23.03	-	-			
Other Intangible Assets (C)	16.86	16.32	19.20	20.67			
Intangibles assets under development (D)	24.61	14.32	9.91	10.60			
Total Net Fixed Assets (A + B + C + D)	364.63	295.82	237.37	293.63			

2. Total Assets

Amount in Rs. cr							
Particulars	December 31, 2022	March 31, 2022	March 31, 2021	March 31, 2020			
Total Financial Assets	1,03,187.05	81,184.30	73,415.22	63,021.54			
Cash and Cash Equivalents	3,179.92	2,698.84	1,480.36	3,480.35			
Bank Balances other than Cash and Cash Equivalents	1,972.77	1,603.00	3,799.41	3,520.39			
Derivative financial instruments	351.67	186.53	45.87	114.20			
Trade Receivables	144.65	71.31	56.60	30.19			
Other Receivables	87.09	89.64	42.11	35.36			
Loans	93,504.85	74,144.71	65,839.34	55,395.73			
Investments	3,675.81	2,055.05	1,583.49	32.70			
Other Financial Assets	270.29	335.22	568.04	412.62			
Total Non- Financial Assets	1,415.68	1,294.38	1,228.94	1,036.84			
Current tax assets	240.11	252.00	147.67	163.67			
Deferred tax assets (Net)	684.11	674.91	768.97	527.47			
Investment Property	0.13	0.13	0.13	0.14			
Property, Plant and Equipment	293.62	242.15	208.26	262.36			
Capital Work in Progress	29.54	23.03	-	-			
Intangible assets under development	24.61	14.32	9.91	10.60			
Intangible Assets	16.86	16.32	19.20	20.67			
Other Non-Financial Assets	126.70	71.52	74.80	51.93			
Total Assets	1,04,602.73	82,478.68	74,644.16	64,058.38			

3. Total Equity and Liabilities

				Amount in Rs. crores
Particulars	December 31, 2022	March 31, 2022	March 31, 2021	March 31, 2020
Derivative Financial Instruments	183.11	169.56	127.42	-
Trade payables	117.51	127.59	98.59	57.43
Other Payables	854.98	720.00	542.78	347.85
Debt Securities	20,819.22	13,321.10	12,357.67	7,326.83
Borrowings (Other than Debt Securities)	64,475.07	52,004.52	47,182.26	43,273.08
Subordinated Liabilities	4,011.80	3,847.88	4,190.06	4,405.52
Other Financial Liabilities	357.92	339.52	345.92	309.53
Current Tax Liabilities (Net)	-	-	42.25	-
Deferred tax Liabilities (Net)	0.24	0.65	-	-
Provisions	141.34	119.68	110.45	91.51
Other Non-Financial Liabilities	59.92	59.18	46.96	46.77
Equity Share Capital	164.43	164.28	164.07	163.98
Other Equity	13,417.19	11,604.72	9,435.73	8,035.88
Total Equity and Liabilities	1,04,602.73	82,478.68	74,644.16	64,058.38

4. Net Worth

Amount in Rs. cr										
Particulars	December 31, 2022	March 31, 2022	March 31, 2021	March 31, 2020						
Equity Share Capital (A)	164.43	164.28	164.07	163.98						
Other Equity (B)	13,417.19	11,604.72	9,435.73	8,035.88						
Net Worth (A+B)	13,581.62	11,769.00	9,599.80	8,199.86						

5. Total Debts to Total assets

			Ai	nount in Rs. crores
Particulars Particulars	December 31, 2022	March 31, 2022	March 31, 2021	March 31, 2020
Debt Securities (A)	20,819	13,321	12,358	7,326
Borrowings (Other than Debt Securities) (B)	64,475	52,005	47,182	43,273
Subordinated Liabilities (C)	4.012	3,848	4,190	4,406
Total Debts (D = $A+B+C$)	89,306	69,174	63,730	55,005
Total Assets (E)	1,04,603	82,479	74,644	64,058
Total Debts to Total assets (F = D/E)	0.85	0.84	0.85	0.86

6. Gross NPA (%)

			An	nount in Rs. crores
Particulars Particulars	December 31, 2022	March 31, 2022	March 31, 2021	March 31, 2020
Gross Carrying amount - Stage 3 - Bills discounted (A)	15	38	37	35
Gross Carrying amount - Stage 3 - Term loans (B)	3352	3305	2,666	2,129
Gross Carrying amount - Stage 3 - Loans (C = A+B)	3367	3343	2,703	2,164
Total Gross Loans (D)	95,893	76478	68,283	56,919
Gross NPA (%) (E = C/D)	3.51%	4.37%	3.96%	3.80%

7. Net NPA (%)

			Amo	unt in Rs. crores
Particulars	December 31, 2022	March 31, 2022	March 31, 2021	March 31, 2020
Gross Carrying amount - Stage 3 - Bills discounted (A)	15	38	37	35
Gross Carrying amount - Stage 3 - Term loans (B)	3352	3305	2,666	2,129
Gross Carrying amount - Stage 3 - Loans (C = A+B)	3367	3343	2,703	2,164
Impairment loss allowance - Stage 3 - Bills discounted (D)	8	35	34	32
Impairment loss allowance - Stage 3 - Term loans (E)	1371	1291	1,163	867
Impairment loss allowance - Stage 3 - Loans (F = D+E)	1379	1326	1,197	899
Net Stage 3 Loans (G = C - F)	1988	2017	1,506	1,265
Total Gross Loans (H)	95893	76478	68,283	56,919
Net NPA (%) $(I = G/H)$	2.07%	2.64%	2.21%	2.22%

STANDALONE

	(₹ in crores)					
Star	dalone Basis					
Particulars Particulars	As of and for the	As of and for	As of and for	As of and for		
	nine months	the FY ended	the FY ended	the FY ended		
	period ended	March 31,	March 31,	March 31,		
	December 31, 2022	2022	2021	2020		
Balance Sheet						
Net Fixed assets (Note 1)	361.05	291.42	229.29	283.72		
Current assets (Due up to 12 Months)	32,232.24	25,488.38	25,402.06	19,106.44		
Non-current assets (excluding Net Fixed assets) (Due Beyond 12 Months)	71,896.74	56,583.55	48,917.07	44,612.23		
Total assets (Note 2)	1,04,490.03	82,363.35	74,548.42	64,002.39		
Non-Current Liabilities(Due Beyond 12 Months)	57,827.80	44,573.69	39,930.39	38,519.30		
(including maturities of long-term borrowings and short- term borrowings)	-	1	1			
Financial (borrowings, trade payables, and other financial liabilities)	57,679.92	44,442.94	39,917.65	38,499.52		
Provisions	140.07	118.27	-	-		
Deferred tax liabilities (net)	-	-	-	-		

(₹ in crores)					
	ndalone Basis				
Particulars	As of and for the nine months period ended	As of and for the FY ended March 31,	As of and for the FY ended March 31,	As of and for the FY ended March 31,	
	December 31, 2022	2022	2021	2020	
Other non-current liabilities (Due Beyond 12 Months)	7.81	12.48	12.74	19.78	
Current Liabilities (Due up to 12 Months)	33,132.16	26,081.98	25,057.72	17,311.25	
(including maturities of long-term borrowings)	-	-	-	,	
Financial (borrowings, trade payables, and other financial	22 001 21	26.026.25	24.072.06	17.104.51	
liabilities)	33,081.31	26,036.35	24,872.86	17,194.51	
Provisions	-	-	109.58	90.76	
Current tax liabilities (net)	-	-	42.25	-	
Other current liabilities (Due up to 12 Months)	50.85	45.63	33.03	25.98	
Total Equity	13,530.07	11,707.68	9,559	8,171.84	
Total Liabilities and Equity (Note 3)	1,04,490.03	82,363.35	74,548.42	64,002.39	
Profit and Loss	-	-	-	-	
Total revenue from operations	9,056.21	10,048.29	9,516.01	8,652.63	
Other income	127.51	90.48	59.55	62.17	
Total Expenses	6,743.13	7,247.83	7,537.12	7,129.07	
Total Comprehensive Income net of tax	1,843.40	2,267.95	1,480.13	988.92	
Profit before tax	2,440.59	2,890.94	2,038.44	1,585.73	
Other Comprehensive income/ (loss) net of tax	30.04	121.24	-34.78	-63.45	
Profit for the period/ year	1,813.36	2,146.71	1,514.91	1,052.37	
Earnings per share	-	-	-		
Continuing Operations	-	-	-		
i) basic	22.07	26.16	18.48	13.37	
ii) diluted	22.04	26.11	18.45	13.35	
Discontinuing operations	-	-	-		
i) basic	-	-	-	-	
ii) diluted	-	-	-	-	
Total Continuing and Discontinued operations	-	-	-		
i) basic	22.07	26.16	18.48	13.37	
ii) diluted	22.04	26.11	18.45	13.35	
Cash Flow	-	-	-		
Net cash (used in)/ generated from operating activities	-17,055.09	-5,607.52	-8,857.04	-2,095.00	
Net cash (used in) / generated from investing activities	-1,998.18	1,666.68	-1,860.50	-2,980.00	
Net cash generated from/ (used in) financing activities	19,573.76	5,150.87	8,707.74	5,394.00	
Cash and cash equivalents	3,178.37	2,657.88	1,447.85	3,457.65	
Balance as per statement of cash flows	3,178.37	2,657.88	1,447.85	3,457.65	
Additional Information	-	-	-		
Net Worth (Note 4)	13,530.07	11,707.68	9,559	8,171.84	
Cash and Cash Equivalents	3,178.37	2,657.88	1,447.85	3,457.65	
Current Investments	1,632.93	9.09	97.41	-	
Assets Under Management	95,467.66	76,907.00	69,996.38	60,549.26	
Off Balance Sheet Assets	1,965.79	2,764.99	4,160.42	5,125.85	
Total Debts to Total assets (Note 5)	0.85	0.84	0.85	0.86	
Debt Service Coverage Ratios	NA	NA	NA	NA	
Interest Income	8,583.12	9,566.81	9,224.16	8,124.16	
Finance Costs	4,014.58	4,298.82	4,575.91	4,592.23	
Interest service coverage ratio	NA	NA	NA	NA	
Impairment of financial instruments	735.70	880.30	1,377.77	959.24	
Bad debts to Account receivable ratio	0.77	1.14	1.97	1.58	
Gross NPA (%) (Note 6)	3.51%	4.37%	3.96%	3.80%	
Net NPA (%) (Note 7)	2.07%	2.64%	2.21%	2.22%	
Tier I Capital as a percentage of Total Risk weighted assets (%)	15.10%	16.50%	15.20%	15.30%	
Tier II Capital as a percentage of Total Risk weighted assets (%)	2.60%	3.10%	3.90%	5.40%	

Notes

1.Net Fixed Assets

Amount in Rs. crores					
Particulars	December 31, 2022	March 31, 2022	March 31, 2021	March 31, 2020	
Property, Plant and Equipment (A)	291.75	239.89	203.02	257	
Capital Work in Progress (B)	29.54	23.03	0.00	0.00	
Other Intangible Assets (C)	15.50	14.55	16.45	17.47	

Intangible assets under development (D)	24.26	13.95	9.82	10.26
Total Net Fixed Assets $(E = A+B+C+D)$	361.05	291.42	229.29	283.72

2. Total Assets

	Amount in Rs. crores						
Particulars	December 31, 2022	March 31, 2022	March 31, 2021	March 31, 2020			
Total Financial Assets	1,03,086.24	81,080.87	73,338.70	62,994.44			
Cash and Cash Equivalents	3,178.37	2,657.88	1,447.85	3,457.65			
Bank Balances other than Cash and Cash Equivalents	1,875.41	1,562.20	3,784.02	3,501.44			
Derivative financial instruments	351.67	186.53	45.87	114.20			
Trade Receivables	67.99	32.47	20.31	21.76			
Other Receivables	94.63	95.54	46.12	36.98			
Loans	93,546.36	74,149.21	65,839.34	55,402.73			
Investments	3,709.07	2,076.16	1,618.82	72.92			
Other Financial Assets	262.74	320.88	536.37	386.76			
Total Non- Financial Assets	1,403.79	1,282.48	1,209.71	1,007.93			
Current tax assets (Net)	237.37	250.71	146.15	152.08			
Deferred tax assets (Net)	681.34	671.43	763.80	520.83			
Investment Property	0.13	0.13	0.13	0.14			
Property, Plant and Equipment	291.75	239.89	203.02	255.99			
Capital Work in Progress	29.54	23.03	-	-			
Intangible assets under development	24.26	13.95	9.82	10.26			
Intangible assets	15.50	14.55	16.45	17.47			
Other Non-Financial Assets	123.90	68.79	70.34	51.16			
Total Assets	1,04,490.03	82,363.35	74,548.41	64,002.37			

3. Total Liabilities and Equity

			Ai	nount in Rs. Crores
Particulars	December 31, 2022	March 31, 2022	March 31, 2021	March 31, 2020
Derivative Financial Instruments	183.11	169.56	127.42	-
Trade payables	65.34	82.90	52.67	38.95
Other Payables	855.58	719.90	542.39	347.84
Debt Securities	20,819.22	13,321.10	12,357.67	7,326.83
Borrowings (Other than Debt Securities)	64,475.07	52,004.52	47,182.26	43,273.08
Subordinated Liabilities	4,011.16	3,847.88	4,190.06	4,405.52
Other Financial Liabilities	351.77	333.43	338.03	301.79
Current Tax Liabilities (Net)	-	-	42.25	-
Provisions	140.07	118.27	109.58	90.76
Other Non-Financial Liabilities	58.65	58.11	45.77	45.76
Equity Share Capital	164.43	164.28	164.07	163.98
Other Equity	13,365.63	11,543.40	9,396.24	8,007.86
Total Equity and Liabilities	1,04,490.03	82,363.35	74,548.41	64,002.37

4. Net Worth

Amount in Rs. crores						
Particulars	December 31, 2022	March 31, 2022	March 31, 2021	March 31, 2020		
Equity Share Capital	164.43	164.28	164.07	163.98		
Other Equity	13,365.63	11,543.40	9,395	8,007.86		

Net Worth	13,530.06	11,707.68	9,559	8,171.84
-----------	-----------	-----------	-------	----------

5. Total Debts to Total assets

			Ai	nount in Rs. crores
Particulars	December 31, 2022	March 31, 2022	March 31, 2021	March 31, 2020
Debt Securities (A)	20,819	13,321	12,358	7,327
Borrowings (Other than Debt Securities) (B)	64,475	52,005	47,183	43,273
Subordinated Liabilities (C)	4.012	3,848	4,190	4,406
Total Debts (D = $A+B+C$)	89,306	69,174	63,731	55,006
Total Assets (E)	1,04,603	82,479	74,548	64,002
Total Debts to Total assets (F = D/E)	0.85	0.84	0.85	0.86

6. Gross NPA (%)

Amount in Rs. crore					
Particulars	December 31, 2022	March 31, 2022	March 31, 2021	March 31, 2020	
Gross Carrying amount - Stage 3 - Bills discounted (A)	15	38	37	35	
Gross Carrying amount - Stage 3 - Term loans (B)	3352	3305	2,669	2,131	
Gross Carrying amount - Stage 3 - Loans $(C = A+B)$	3367	3343	2,706	2,166	
Total Gross Loans (D)	95,893	76478	68,283	56,926	
Gross NPA (%) (E = C/D)	3.51%	4.37%	3.96%	3.80%	

7. Net NPA (%)

			Amo	ount in Rs. crores
Particulars	December 31, 2022	March 31, 2022	March 31, 2021	March 31, 2020
Gross Carrying amount - Stage 3 - Bills discounted (A)	15	38	37	35
Gross Carrying amount - Stage 3 - Term loans (B)	3352	3305	2,669	2,131
Gross Carrying amount - Stage 3 - Loans (C = A+B)	3367	3343	2,706	2,166
Impairment loss allowance - Stage 3 - Bills discounted (D)	8	35	34	32
Impairment loss allowance - Stage 3 - Term loans (E)	1371	1291	1,164	866
Impairment loss allowance - Stage 3 - Loans (F = D+E)	1379	1326	1,198	898
Net Stage 3 Loans (G = C - F)	1988	2017	1,508	1,268
Total Gross Loans (H)	95893	76478	68,283	56,926
Net NPA (%) (I = G/H)	2.07%	2.64%	2.21%	2.22%

Our Company's Operations

Our Company operates under a "hub and spoke" business model, where responsibilities from loan origination to recoveries of loans are vested in each of the respective branches, under the overall supervision and control of our Company's head office. Our branches are connected to the central hub in Chennai through our Company's digital platform. The head office and senior management are primarily responsible for the overall business strategy, operational management, information technology, digital strategy and policy formulation for our Company's businesses. However, the credit decision process in connection with loans is decentralised and vested primarily with branches, which ensures timely credit approvals and more efficient turnaround times in processing the loans.

Our Company's business operating structure can be classified as follows:

Head Office Operations: The centralised operations at Chennai consist of the following functions:

- Loan disbursements;
- Maintaining loan file closures;
- Channel partner payment processing;

- Overall customer relationship management;
- Banking and post disbursement documentation; and
- Document management.

Branch Operations: Our Company's branches are largely autonomous and are vested with powers of loan origination, credit evaluation and approval and loan servicing and recoveries, under the general supervision of the head office. Our Company's focuses on closely monitoring its assets and borrowers through its local management at each branch. Our Company's branch officials develop relationships with their target customer base, which enables them to capitalise on local knowledge. Our Company follows stringent credit policies, including limits on customer exposure, to ensure the asset quality of loans and the security provided for such loans. We have a dedicated team of employees at each branch (comprising full-time employees and outsourced personnel) who are responsible for: (i) loan origination, (ii) credit evaluation and verification of borrower information to ensure compliance with internal KYC policies, (iii) pre-lending field investigations where our officials personally visit prospective customers at their homes or offices, (iv) post-lending credit appraisal, (v) branch level receipting and cash management, and (vi) customer service and lead generation.

Our Company's loan disbursement and allied operational activities have been certified ISO 9001:2015. We implemented a quality management system for our Company's operations in 2019 and have since established processes and methodologies that adhere to international standards to achieve consistency in servicing its customers. We believe that our quality management system has helped our operations in achieving greater consistency in the activities, increasing efficiency, improving customer satisfaction and improving processes and systems.

Business Origination

As of December 31, 2022, our Company's customer base comprised 22.70 lakh active customers. Our Company's customers are predominantly small entrepreneurs and self-employed individuals in rural and semi-urban areas. Depending on the nature of the financing granted, our Company secures each of the loans extended against existing and/ or target property, commercial property and other business assets.

Vehicle Finance

Our Vehicle Finance segment has a dedicated team for business origination which pertains to sourcing and identifying customers eligible as prospective borrowers for the Company. All activities, including field investigation, personal discussion, original seen and verification of 'know your customer' documents (as per RBI approved KYC norms), collection of all relevant documents and a due diligence of the borrowers to evaluate the credit worthiness of the borrower is undertaken by sales executives. All documents are then verified by the credit and operations department of our Company.

Loan Against Property

For the Loan Against Property segment, customers are sourced through a combination of in-house sales teams and through DSAs. In addition, digital channel lead sourcing has been created to generate organic online leads. Leads generated though these digital channels are assigned to in-house sales team for further processing.

Home Loans

Similar to the Loan Against Property segment, the sales and marketing, credit underwriting and receivables management functions of the home loan finance segment are carried out in-house. The sales and marketing team also source customers through a combination of in-house sales functions, DSAs, online lead aggregators and other referral agents.

New Businesses

Sales and credit managers carry out personal discussions with customers as part of the credit appraisal process. For our SME loans, sourcing is primarily carried out through internal sales managers and in case of machinery loans the sourcing will be through manufacturer tie-up and dealers. Further, we have entered in strategic partnership with certain leading fintech companies, through our consumer and small enterprises loans segment.

Internal Control Measures

We have implemented comprehensive internal control measures to ensure process quality and standard operating procedures for all operations. We have prepared risk registers for all processes, identifying all potential risks including potential mitigants, controls and risk triggers. Our in-house and independent internal control process teams carry out audit checks of critical processes and all key operational processes are centralised at our head office for better control.

Operations across Segments

Vehicle Finance: We have a well-developed structure to handle our Vehicle Finance segment. The key functions within Vehicle Finance segment are as follows:

- Sales:
- Credit underwriting; and
- Receivables management

The sales and marketing, credit underwriting and receivables management functions of the Vehicle Finance segment are a combination of in-house and outsourced personnel. This allows us to maintain complete control over the quality of business being sourced and timely and relevant enforcement and recovery action in the event of defaults. The functions at the branch level are led by a branch manager, branch credit manager and branch receivables manager. These are managed at the national level by national managers for sales, credit and collections.

Loan Against Property: The sales and marketing, credit underwriting and receivables management functions of the Loan Against Property segment are carried out in-house. We have created a digital channel lead sourcing mechanism to generate organic online leads. Leads generated though these digital channels are assigned to in-house sales team for further processing. The Loans Against Property segment involves an engagement approach through visits by personnel to prospective customers at their homes or offices for origination and servicing of such loans. Similar to the Vehicle Finance business, the functions at the branch level are led by a branch manager, branch credit manager and branch collections manager. These functions are managed at the national level by national managers for sales, credit and collections.

Home Loans: Similar to the Loans Against Property and Vehicle Finance segments, our Company's functions at the branch level are led by a branch manager, branch credit manager and branch collections manager. These functions are managed at the national level by national managers for sales, credit and collections. We also have national managers for technical and legal scrutiny under the national credit manager and have developed a fully digital on-boarding system for our home loans business where all KYC documents are verified online instantly, bureau checks are completed, bank statements are analysed and an inprinciple sanction is provided to the customers. Regular updates are provided to the customer through SMS.

New Businesses – SME: Credit managers conduct personal visits and evaluate the credit requirements of customers. Functions at the branch level are led by a branch manager, branch credit manager and branch collections manager. These functions are managed at the national level by national managers for sales, credit and collections.

Additionally, In relation to our New Business, we have an internal control framework including clear delegation of authority and standard operating procedures are established and laid out across all businesses and functions. These are reviewed periodically at all levels. The risk and control matrices are reviewed on a quarterly basis and control measures are tested and documented.

Credit Philosophy

The credit philosophy followed by our Company is risk identification and measurement to ensure sanction of profitable loans for the organization with optimum productivity and desirable portfolio behavior.

Credit Appraisal and Disbursement

Credit Appraisal

The credit evaluation process commences once the proposed financing is submitted for appraisal. Our credit evaluation process follows the below matrix:

CAPACITY		ABILITY TO REPAY □ As verified in personal discussions with customers, proof of asset creation and documentation submitted.
CAPITAL	-	APPLICANT'S EQUITY LTV is an important evaluation criteria and the company also complies with the relevant regulatory norms
COLLATERAL	-	ASSET BACK-UP ☐ A detailed assessment of the collateral is taken up through a field visit of the property by managers, technical and legal verification by professional agents, vetting of technical and legal reports by managers
CONDITIONS		Terms of the loan are determined.
CHARACTER		INTENTION/ TRUSTWORTHINESS KYC documents, bank statements and bureau reports are duly verified to assess credit worthiness of customers.

There are various credit tools to assist the credit evaluation process, such as field investigation reports, inquiry "deduplication" (which involves the removal of "duplicate" credit inquiries of a borrower in determining creditworthiness), CIBIL, credit reference checks, personal discussion, technical and legal verification, financier interaction and market visits.

Our credit assessment criteria follows a process focusing on: (i) quality portfolio; (ii) consistency in credit appraisal; (iii) innovation and improvisation; (iv) productivity; and (v) profitability.

We aim to identify and measure risk to ensure loans are sanctioned with optimum productivity and desirable portfolio behaviour. The primary responsibility of the credit team is to analyze risks and to make credit decisions that will result in granting low-risk, profitable loans in which the principal and interest is estimated to be repaid in a timely fashion. Our credit managers analyze the borrower's ability and willingness to repay.

<u>Loan Approval and Documentation</u> – The branch credit manager approves proposals received from the credit officer. In evaluating the customer, apart from the ability to repay (which is the main criteria), the branch credit manager will take into consideration other factors such as permanency of residence, past repayment record, income from other sources, entrepreneurial attitude, physical verification of the asset, if any, to be purchased and operational viability of the proposed business, if applicable. Upon approval, borrowers will enter into our Company's standard financing agreement. A charge is created on the property to ensure that the company's interests are safeguarded. Original property documents are scrutinized and placed under a high security safe vault.

The funds are advanced after this process of evaluation and upon providing the necessary documentation. Our objective is to ensure appraisal and disbursement within the shortest possible time, without compromising on credit quality.

Valuation

There is an inspection and valuation of the asset to be funded and valuation is on the basis of the quality and condition of the asset. We have empaneled valuers after conducting due diligence on such valuers. We maintain an internal grid value for all vehicle models which is revised periodically. The asset cost considered for determining the loan amount to the borrower is the lower of the valuation (market cost) or grid value as determined.

We have adopted a scientific model for determining Loan to Value (LTV) for every loan granted. In addition to the traditional model for disbursing a loan on the basis of pre-determined matrix, we rely on mathematical modelling to assist with all loans being sanctioned.

Credit Underwriting

The credit worthiness is measured by the capacity, capability, commitment and intention of the customer to repay. The credit underwriting process is decentralized at all the branches, with approvals happening as per the authority limit of the credit manager/underwriter. Beyond their respective credit limits, the loan proposal is referred to the respective regional credit heads, who further report to the national credit manager.

Vehicle Finance: Credit underwriting is rendered through credit scoring mechanism which is a predictive model to quantify the likelihood of default of a new credit applicant using certain key trends identified.

Loan Against Property: The credit decision of every loan proposal within the Loan Against Property segment is determined through an assessment of the applicant's credit worthiness. In addition to the credit assessment of the borrower, the loan proposal requires legal evaluations of the collateral property. Legal evaluation includes review of the title documents of the collateral to ensure a clear and marketable title for the collateral. At the time of loan disbursement, the credit manager checks and collects the entire set of original documents, along with the root and supporting documents/ certificates of the collateral, as instructed by the advocate as part of a legal opinion. The technical evaluation of the collateral includes estimation of current market value of the property, determining deviations in the construction of the property from the local rules, details of the approach to the property, demolition risk or encroachment risk and validation of the approval authority. We undertake two technical evaluations and select the lower of these evaluations. The credit manager will match the details of the valuation report with legal report before the disbursement of the loan.

Home Loans: The process of evaluating a customer's ability to repay is similar to that in Vehicle Finance segment. We place emphasis on the quality of the collateral. Disbursement powers vary with each financial product. Further, business heads and the managing director are authorised to delegate loan disbursement powers to the operating managers at the branch level. The business follows clearly defined procedures for evaluating the creditworthiness of customers.

<u>Approval</u>

Credit managers are empowered to sanction loans within the limits prescribed, depending upon the experience, maturity and knowledge levels of each credit manager. Delegated limits are based on the specific experience of each credit manager, as opposed to their position of employment. Regular training and testing is conducted for the credit managers and other personnel. Delegated authority will be granted for management at various levels, e.g. branch, area, regional, zonal and national level. We have a well-defined authority matrix in place for delegating authority to credit managers, which includes components such as transaction value, customer/ group exposure limits and permitted exceptions and deviations to norms or policies. Further, there is a parameterized credit scoring model to ensure that credit decisions are objective. There are credit control managers at our head office to lend support to branches for reports and data pertaining to portfolio behaviour, trends and analysis and service issues.

Loan Administration and Monitoring

Receivables management is a strong focus area for the company. Collections are made on the basis of well-defined processes and policies. The businesses have an in-house collection team for making recoveries from the customer.

Once the disbursement of a loan amount has occurred, the executed financing agreements are logged in our Company's books of account. A unique contract number and a customer account is assigned to each customer, through which the loan transaction is monitored until the successful completion of the contract.

We provide our customers five payment options – (i) cash; (ii) cheque; (iii) electronic clearing service mandate; (iv) demand drafts; and (v) digital payments. Digital payments include UPI, net banking and debit cards. Repayments are mostly made in monthly, quarterly or semi-annual instalments based on customer requirements. Loans disbursed are recovered from the customer in accordance with the loan terms and conditions agreed with the customer (based on standard documentation). We track loan repayment schedules of our customers on a monthly basis, based on the outstanding tenor of the loan, the number of instalments due and any default committed.

Our Company's management information service department and centralised operating team monitor compliance with the terms and conditions of credit facilities.

Defaults

Any loan default by a customer will be notified to them and the necessary action will be taken by our central team. In case of any default, we notify the customer and demand payment of outstanding amounts. In the event of subsequent non-payment by the customer, criminal and/ or civil legal action may be initiated. We also engage debt recovery agencies to recover debts and/ or seize secured assets. In the case of delayed payments, we also charge additional interest over and above the interest rate charged for the loan.

Collection and Recovery

Vehicle Finance: Our loan recovery process, post default, is primarily through cash payments, cheques and digital/ electronic modes. Our collection operation is administered in-house and also through external collection agencies. Upon occurrence of a default, the reasons for the default are identified by local collection managers and appropriate action is then initiated. Based on the severity of the breach and the borrower's current position, as well as recommendations from the collections team, appropriate legal action may be initiated, including the recovery of secured assets.

Any vehicles which has been repossessed as a result of legal action following non-payment of a loan will be held at a designated secured facility for eventual sale. Any customer whose asset has been repossessed will be notified as to the outstanding loan amount to be paid within a specified period, failing which the asset may be disposed of through auction. In the event that there is a shortfall in the recovery of the outstanding amount from the sale of the asset, further legal proceedings against the customer may be initiated.

Loan Against Property: The default of EMIs in the Loan Against Property segment is handled by a three-stage process.

The field collection team managed by branch collection manager/ area collection manager handles the direct follow up with default customers for the payment of overdue amount. The money collected by this team is receipted through handheld devices provided to field executives. The collected amount in this case will directly be credited to the customer's statement.

The branch legal team assists the front-end collection efforts, in cases where the field collections team is not able to collect the EMIs directly. In such cases, legal action or arbitration proceedings are initiated towards recovering the overdues from customers by the branch legal team.

The central legal team at the head office supports the collection efforts, above and beyond the efforts of the field collection team and the branch legal team. MIS personnel at the central team provide the branch teams with critical information on data and documentation required for field collection efforts and legal action.

The repossession of the property by Loan Against Property business is effected through two legislations, namely, Securitisation and Reconstruction of Financial Assets and Enforcement of Security Interest Act, 2002 and the Arbitration and Conciliation Act, 1996, each as amended.

New Businesses: Similar to Vehicle Finance and Loan Against Property segments, the recovery process is primarily through post-dated cheques and digital/ electronic modes. At locations where electronic clearing services are not available, post-dated cheques are stored at our head office and deposited on the required due date. Our collection operation is administered primarily in-house. Upon occurrence of a default, the reasons for the default are identified by local collection managers and appropriate action is then initiated. Based on the severity of the breach and the borrower's current position, as well as recommendations from the collections team, appropriate legal action may be initiated, including the recovery of secured assets.

The legal action is typically initiated by issuing a demand notice to customers. Once the account is non-performing and after the stipulated period from issuing the demand notice the arbitration process is initiated. The arbitration process culminates in the issuance of an award by the arbitrator. After the stipulated cooling period an execution petition is filed in the relevant court.

The due process is followed which culminates in receiving an order to attach immovable property. Subsequently, the court authorizes a proclamation of sale and the property is auctioned to recover the amount. In some cases, criminal action may be initiated. Through the entire period, we also make efforts to arrive at an out of court settlement to expedite the recovery. In the event that there is a shortfall in the recovery of the outstanding amount from the sale of the asset, further legal proceedings against the customer may be initiated.

In addition, for our SME loans we also initiate proceedings under the Insolvency and Bankruptcy Code, 2016.

Marketing and Customer Service Initiatives

As part of our customer service initiatives, we maintain a toll-free number and provide SMS facilities to easily address and, if required, resolve customer queries. We have launched various publicity campaigns through print, static branding activity and direct customer contact to increase visibility for the commercial vehicle finance segment in our priority markets, specifically targeting our customer's profile (being FTUs and SRTOs) and to enhance our brand identity. We have also developed a digital platform for used commercial vehicle finance dealers and customers to purchase and sell used commercial vehicles.

Treasury Operations

Our treasury operations are centralised and mainly focused on meeting our funding requirements and managing short-term surpluses. Our funding requirements are sourced through loans and by issuing debentures to banks, financial institutions and mutual funds. We also place commercial paper and raise unsecured debentures by way of subordinated debt and perpetual debt instrument which form part of our Tier I and Tier II capital. We believe that through our treasury operations, we are able to maintain our ability to repay borrowings as they mature and obtain new loans at competitive rates. We also undertake transactions for securitisation and assignment of receivables from time to time.

Our treasury department undertakes liquidity management by seeking to maintain an optimum level of liquidity and by complying with the RBI's requirements for asset and liability management. The objective is to ensure the smooth functioning of our business and at the same time avoid holding excessive cash. Our treasury maintains a balance between interest-earning liquid assets and cash in order to optimise earnings.

We actively manage our cash and funds flow using various cash management services provided by banks. As part of our treasury activities, we also invest surplus funds in fixed deposits with banks and liquid debt-based mutual funds. Investments are made in accordance with our internally approved investment policy.

Risk Management

Risk management forms an integral part of our business. We continue to improve our policies and implement them rigorously for the efficient functioning of our business. As a lending institution, we are exposed to various risks that are related to our lending business and operating environment. Our objective in our risk management processes is to measure and monitor the various risks that we are subject to and to follow policies and procedures to address these risks. We do so through our risk management architecture, which includes a team, headed by our Chief Risk Officer who identifies, assesses and monitors all of our principal risks. The major types of risk we face in our businesses are credit risk, interest rate risk, operational risk, liquidity risk, cash management risk, asset risk and foreign exchange risk.

Interest Rate Risk

Our results of operations are dependent upon the level of our Net Income Margins. Since our balance sheet consists of rupee assets and predominantly rupee liabilities, movements in domestic interest rates constitute the primary source of interest rate risk. We assess and manage the interest rate risk on our balance sheet through the process of ALM. We borrow funds at fixed and floating rates of interest, while we extends credit at fixed rates for vehicle finance and floating rates for home equity and corporate finance/ MSME loans. In the absence of proper planning and in a market where liquidity is limited, our Net Income Margins may decline, which may impact our revenues and ability to exploit business opportunities.

We have developed stable long-term relationships with our lenders and have established a track-record of timely servicing of our debts. We believe that this has enabled us to become a preferred customer with major banks and financial institutions with whom we do business. Significantly, the majority of our vehicle finance loans are classified as "priority sector" assets by the RBI, such that these loans, when securitized, find a ready market with various financial institutions, including our lenders.

Liquidity Risk

Liquidity risk arises due to non-availability of adequate funds or non-availability of adequate funds at an appropriate cost, or of appropriate tenor, to meet our business requirements. This risk is minimised through a range of strategies, including securitization and bilateral assignment.

We monitor liquidity risk through its ALM function with the help of liquidity gap reports. This involves the categorisation of assets and liabilities into different maturity profiles, and evaluating these items for any mismatches in any particular maturities, especially in the short-term. Our financial risk management policy has successfully identified various mismatches in line with the guidelines of the RBI and its internal asset-liability committee.

To address liquidity risk, we have developed expertise in mobilising long-term and short-term funds at competitive interest rates, according to its particular requirements. For example, in our Vehicle Financing segment, we structure indebtedness to adequately cover the average three-year tenor of loans we extend. As a matter of practice, we generally do not deploy funds raised from short-term borrowing for long-term lending.

We have been maintaining additional liquidity to cover at least two months of total requirements as a buffer. This is intended to ensure that we are not left with situations wherein we are unable to draw committed lines due to unexpected market events.

Market Risk

Market risk is the possibility of loss arising from changes in the value of a financial instrument as a result of changes in market variables such as interest rates, exchange rates and other asset prices. Our Company's exposure to market risk is a function of asset liability management and interest rate sensitivity assessment. The Asset Liability Management Committee ("ALCO") reviews market-related trends and risks and adopts various strategies related to assets and liabilities, in line with the Company's risk management framework. The ALCO's activities are in turn monitored and reviewed by a board sub-committee.

Credit Risk

Credit risk is the risk of loss that may occur from the default by our customers under their facility documentation. Borrower defaults and inadequate collateral may lead to higher gross NPAs/ Stage III Assets. Our geographically widespread operations enable us to maintain regular direct contact with our customers. We assign responsibility to each member of the collection team for the timely recovery of the loans they have been allocated while continuously monitoring their performance against our standards.

In order to mitigate credit risk, we undertake the following measures:

- Policies and procedures are decided jointly by sales and credit and collections teams to ensure a balance between business and risk. Customer onboarding processes are designed to ensure adequate credit checks from income documents and credit bureaus. In addition, businesses have application scorecards that are used to determine eligibility. Underwriting teams are empowered after due training on policies and norms before being given credit decision authority.
- Portfolio performance against these policies is reviewed quarterly by the Risk team and inputs for changes are advised to the business teams. The risk team monitors performance against trending expected loss based on past behaviour.
- The monitoring of loans commences on loan initiation, starting with the identification of early default triggers; and
- The introduction of any new policies or schemes always takes into consideration the potential delinquency impact on outstanding loans and expected credit loss triggers.

Cash Management Risk

Our branches collect and deposit a large amount of cash through a high volume of transactions. Lack of proper cash management practices could lead to losses. To address cash management risks, we have developed advanced cash management checks at every level to track and reconcile accounts. Moreover, we conduct regular audits to ensure compliance with respect to our cash management systems.

Operational Risk

Operational risks are risks arising from inadequate or failed internal processes, people and systems or from external events. As one of the features of our lending operations, we offer a speedy loan approval process and therefore have adopted de-centralized loan approval systems. In order to control our operational risks, we have adopted clearly defined loan approval processes and procedures. We also attempt to mitigate operational risk by maintaining a comprehensive system of internal controls, establishing systems and procedures to monitor transactions, maintaining key back-up procedures and undertaking contingency planning. In addition, we conduct internal audits at our head office to assess adequacy of and compliance with our internal controls, procedures and processes thereby supplementing the efforts of our in-house internal audit teams. Reports of the internal auditors as well as the action taken on the matters reported upon are discussed and reviewed at the Audit Committee meetings.

Asset Risk

Asset risks arise due to decrease in the value of collateral over time. The selling price of a re-possessed asset may be less than the total amount of loan and interest outstanding in such borrowing and we may be unable to realize the full amount advanced to our customers due to such a decrease in the value of collateral. We may also face certain practical and execution difficulties during the process of seizing collateral. We engage experienced repossession agents to repossess assets of defaulting customers. We ensure that these repossession agents follow legal procedures and take appropriate care in dealing with customers for seizing assets.

Foreign Exchange Risk

We have limited exposure to foreign exchange risk, since our disbursements are in Indian Rupees and also borrowings are primarily in the nature of domestic Rupee debt. Wherever limited foreign exchange exposure exists, we have entered into appropriate currency hedging to adequately cover up the foreign exchange risk. As of December 31, 2022, our Company had an outstanding foreign currency loan of US\$ 348.54 million (equivalent to ₹2,628.21 crores). This loan has been hedged to INR liability using a cross currency swap and floating interest thereon in LIBOR plus rate has also been swapped for fixed rate in Indian rupee. We did not have any un-hedged foreign currency exposure as on December 31, 2022.

Centralized Management and Technology

Technology plays a pivotal role in enabling all businesses and functions to deliver high quality services to all our customers. We have transformed from being a predominantly manual and centralised data processing centre to implementing a system where real time data is captured at source and its processing and control is allocated to central servers. Our current applications can be classified into core business solutions, finance applications, human resource solutions and enterprise communication solutions.

We control our information technology systems from our head office in Chennai, allowing senior management to receive operational data on a timely basis. Our production servers also allow us to conduct a daily automated backup. We currently have the technology and facilities in place to back up our systems and have established disaster recovery procedures.

Our Company's Digital Initiatives

Chola Application

The Chola Application (the "Chola App") provides a digital platform for our customers which includes a range of functions for customers to gain access to various services.

Certain features of the Chola App include:

- 24/7 access to services;
- Instant access to loan accounts across any product area;
- Online payment services;
- Downloadable interest certificates and repayment schedules;
- Direct upload of KYC documentation;
- Downloadable account statements and loan summaries; and
- Direct access to customer service.

Gaadibazaar.in

Gaadibazaar.in is online vehicle finance portal which provides an online marketplace for the sale and purchase of used commercial vehicles. The portal is targeted at brokers/ dealers, transporters, drivers, and individual purchasers. The portal connects vehicle dealers to prospective purchasers online, thus increasing transparency and the opportunity for trade. Users of the portal interact through registered contact details and can submit offers for vehicles directly through the application. All registered buyers also gain access to the vehicle auction function on the portal, where sellers can offer vehicles to the market through an auction process.

Payswiff

Our subsidiary Payswiff Technologies Private Limited is engaged in the business of enabling online payment gateway services for e-commerce businesses and provides e-commerce solutions.

Credit Rating

Our Company's current credit ratings are as below:

Rating Agency	Term	Type of Instrument	Rating
India Ratings	Long Term	Non-Convertible Debentures	IND AA +; Outlook Stable
	Long Term	Subordinated Debt	IND AA +; Outlook Stable
	Long Term	Perpetual debt instruments	IND AA; Outlook Stable
	Long Term	Non-Convertible Debentures (Public Issue)	IND AA+; Outlook Stable
CARE	Long Term	Subordinated Debt	CARE AA+; Stable (Double A
			Plus; Outlook: Stable)
	Long Term	Perpetual debt instruments	CARE AA; Stable (Double A;
			Outlook: Stable)

Rating Agency	Term	Type of Instrument	Rating
	Long term	Non-Convertible Debentures	CARE AA+; Stable (Double A
			Plus; Outlook: Stable)
ICRA	Short Term	Commercial Paper	[ICRA] A1+
	Long Term	Market Linked Debenture	PP-MLD[ICRA]AA (Stable)
	Long Term	Fund Based – Term Loans	[ICRA] AA + / Stable
	Long Term	Non-Convertible Debentures	[ICRA] AA+ (Stable)
	Long Term	Subordinated Debt	[ICRA] AA+(Stable)
	Long Term	Perpetual debt instruments	[ICRA] AA (Stable)
	Long Term	Non-Convertible Debentures (Public Issue)	[ICRA] AA + (Stable)
CRISIL	Short Term	Commercial Paper	CRISIL A1+

Insurance

We believe that we maintain all material insurance policies that are customary for companies operating in similar businesses. These include fidelity guarantee policies that cover all our employees, a money insurance policy in respect of cash-in-safe and in-transit. In addition, our directors are insured under a directors' and officers' liability insurance policy. We also maintain insurance coverage against losses occasioned by fire, burglary for the premises and equipment/ machinery in our offices, as well as public liability insurance.

Employees

As of December 31, 2022, we had 13,277 full-time employees. We also have a fully functional human resource management system – PeopleStrong that enables automation of key HR workflows. We adhere to a policy of nurturing dedicated talent by conducting regular training programs. We provide training to our employees to ensure career development and also to ensure quality service to customers. These trainings are conducted on joining as part of employee initiation and include additional onthe-job trainings. We also conduct on-going objective trainings to address specific short-comings of the employees.

We also offer our employees with customised functional training programs. We have an online learning platform with courses/programmes that our employees undertake to obtain mandatory certifications on compliance, information security and related areas. We also have customised programs that are focused on building leadership attributes in first line leaders and middle management. We conduct quarterly programs for territory and regional heads.

In addition to our on-roll workforce, we also engage outsourced employees for our sales, collection efforts and back office functions.

Competition

We face competition from other NBFCs, MFIs and HFCs as well as banks and particularly small finance banks. In addition to these, we also face competition from unorganized small market participants who are prevalent in semi-urban and rural landscapes, local money lenders in rural areas, co-operative/regional rural banks and small finance banks which are also focused on lending to low and middle income segments and micro, small and medium enterprises. Also see "Risk Factors – Our inability to compete effectively in an increasingly competitive industry may adversely affect our Net Income Margins and market share." on page 16.

Environmental, Social & Governance (ESG)



ESG framework is an important component of our operations. We have been rated 'strong' in May, 2022 by CRISIL for our ESG initiatives.

Corporate Social Responsibility

The CSR committee comprises of Vellayan Subbiah as the Chairman, Bhama Krishnamurthy and M A M Arunachalam as its members. The CSR activities we undertake are in accordance with a CSR policy adopted by the CSR Committee. Our CSR activities are currently focused on: (i) water sanitation and hygiene, providing safe drinking water to communities living in areas which have higher levels of fluoride, contamination; (ii) supporting education trusts that provide quality education to economically backward sections of the society; and (iii) health evaluating and improving the health of the trucking community through regular health and eye camps at transport *nagars*.

Some of our notable CSR programs include:

Raahi Drishti Kendra

In Fiscal 2018, we started vision centres in seven states and in Fiscal 2022, we organized eye camps across 10 states. We aim to transform these vision centres as a hub for undertaking holistic health development initiatives for the truck driver community.

We provide health check-up facilities including eye, oral/dental check-up, overall well-being for direct dependents of truck drivers, distribute spectacles to drivers and cleaners, facilitate entitlement linkage support and knowledge/ information about government schemes and programs and create and update the online trucker community database.

Clean Drinking Water at Affordable Cost

We have taken steps to help village communities across multiple locations across India in gaining access to purified drinking water at affordable cost. In areas where we have launched this initiative, people have gained access to water at a relatively affordable rate. An impact assessment study done post the completion of this project, recorded significant improvement in many of the health indices attributable to 24 hour access to clean drinking water.

Divine mother and child programme

We have initiated this programme for strengthening maternal health has been initiated for improving accessibility and building capacities for quality maternal health care. The programme envisages and endeavours to provide consultation, comprehensive screening, detection and intervention for pregnant women and their children. This programme is not only done at the premises of partner's selected hospital facility but also as a mobile service provider by visiting the places of the patients/ beneficiaries which are predominantly located in peri-urban areas (ones of transition from rural to urban land uses located between the outer limits of urban and regional centres and the rural environment) economically poorer localities.

Healing Little Hearts

We have taken steps to provide for free heart surgeries for children suffering from Congenital Heart Disease. As on December 31, 2022 we have supported surgeries of 39 children suffering from congenital heart disease.

My Dream Scholarship Programme

The 'My Dream Scholarship' programme piloted in Tamil Nadu provides 100% scholarships to pay the education fee of children of commercial vehicle crew members in furthering their advanced education. As of December 31, 2022, 235 students have benefited from this programme.

In Fiscal 2020, 2021 and 2022 we spent ₹ 28.88 crores, ₹ 32.07 crores and ₹ 36.44 crores towards expenditure for corporate social responsibility.

Awards and Recognition

We have received several awards over the years, including:

- Commercial Vehicle Financier of the year at Mahindra Transport Excellence Awards 2015, 2016 and 2018;
- CII Industrial Innovation Awards 2017 for "Top 26 Most Innovative Company";
- India Customer Excellence Award 2019;
- The Golden Globe Tigers Award for Best Use of CSR Practices in Banking & Finance 2017;
- National Award CSR and Sustainability for "Best Overall Excellence in CSR" 2017;
- Star Award in the Large Scale Service Supervisor Category at CII Southern Region Kaizen Competition 2017;
- 2nd ICSI CSR Excellence Awards 2017 for "Best Corporate in Medium Category";

- 1st place in the Large Scale Service Operator Category' and 2nd place in the 'Large Scale Service Supervisor Category' at the CII Southern Region Kaizen Competition, 2018;
- Winner of the National HR Circle Competition 2018 in the 'Employee Relations & Employee Engagement' Category, and the National HR Circle Competition 2019 in the 'Employee Engagement Category'; and
- Rising Star of the Year 2018 2019 at India CX Awards 2019

Intellectual Property

Cholamandalam Financial Holdings Limited, is currently the registered owner of the brand and the trademark/ service marks "Cholamandalam" and "Chola". We use the "Chola" trademark, which is the trademark for our primary business operations, and is owned by one of our Promoters, Cholamandalam Financial Holdings Limited. For details, see "Risk Factors - Our inability to protect or use our intellectual property rights may adversely affect our business." on page 29.

Property

Our registered and corporate office is located at Dare House, No. 2, N.S.C. Bose Road, Parrys, Chennai $-600\ 001$, India and is situated on leased premises. Our branches are located at premises owned, leased or licensed to us. As of December 31, 2022, we had a network of 1,166 branches spread across 29 States and Union Territories in India.

HISTORY AND CERTAIN CORPORATE MATTERS

Brief background of our Company

Our Company was originally incorporated as a public limited company under the name of 'Cholamandalam Investment and Finance Company Limited' under the Companies Act, 1956, pursuant to a certificate of incorporation issued by the Registrar of Companies, Tamil Nadu at Chennai ("RoC") on August 17, 1978. It commenced its business pursuant to a certificate of commencement of business dated November 22, 1978 issued by the RoC. The name of our Company was changed to 'Cholamandalam DBS Finance Limited' pursuant to a fresh certificate of incorporation issued by the RoC on April 12, 2006 and was subsequently changed to 'Cholamandalam Investment and Finance Company Limited' pursuant to a fresh certificate of incorporation issued by the RoC on June 2, 2010. The CIN of our Company is L65993TN1978PLC007576.

Our Company received a license to carry on the business of non-banking financial institution from the RBI on August 21, 1998, pursuant to a certificate of registration bearing no. 07.00306 ("COR1"). Subsequently, we received the licence to carry on the business of a non-banking financial institution pursuant to a certificate of registration dated April 24, 2006, bearing registration numbers A-07.00306 ("COR2). Thereafter we received another certificate of registration to carry on business of non-banking financial institution without accepting public deposits dated December 11, 2006, bearing registration number B.07-00306 ("COR3"), and a certificate of registration to carry on the business of non-banking financial institution without accepting public deposits dated July 8, 2010 bearing registration no. B-07-00306 ("COR4"). We have obtained a certificate of registration dated June 9, 2011, bearing number 07-00306 issued by the RBI to commence/ carry on the business of non-banking financial institution under Section 45-IA of the RBI Act, 1934 and another certificate of registration dated December 15, 2022, bearing number N-07-00893, to commence/ carry on the factoring business without accepting public deposits. Further, our Company has also been classified as NBFC-ICC.

Registered Office And Changes To Registered Office

Our Registered Office is located at Dare House, No. 2, N.S.C. Bose Road, Parrys, Chennai 600 001, Tamil Nadu, India. Except as set out below, there has not been any change to the Registered Office since incorporation.

Effective date of change	Details of change in the address of the Registered Office	Reasons for change in the address of the Registered Office
February 16, 2004	The registered office of our Company was shifted from 'Tiam House, No. 72, Rajaji Salai, Chennai 600 001, Tamil Nadu, India' to 'Dare House, No. 2, N.S.C. Bose Road, Parrys, Chennai 600 001, Tamil Nadu, India'	

Corporate Office

Our Corporate Office is located at Dare House, No. 2, N.S.C. Bose Road, Parrys, Chennai 600 001, Tamil Nadu, India.

Main objects of our Company

The main object of our Company as contained in our Memorandum of Association is as follows:

- 1. "To carry on the business of an Investment Company in all its branches and without prejudice to the generality of the foregoing to buy, underwrite, invest in and acquire and hold sell and deal in shares, stocks, debentures, debentures stock, bonds, obligations and securities issued or guaranteed by any company constituted or carrying on business in India or elsewhere and debentures, debenture-stock, bonds, obligations and securities, issued or guaranteed by any Government, State, Dominions, Sovereign, Ruler, Commissioners, Public body of authority, Supreme, Municipal, Local or otherwise, Firm or Person whether in India or elsewhere and to deal with and turn to account the same, provided always that no purchase or investment imposing unlimited liability on the Company shall be made.
- 2. To acquire any such shares, stocks, debentures, debenture-stock, bonds, obligations or securities by original subscription, participation in syndicates, tender, purchase, exchange or otherwise and to subscribe for the same whether or not fully paid up either conditionally or otherwise, and to guarantee the subscription thereof and to exercise and enforce all rights and powers conferred by or incident to the ownership thereof.
- 3. To form, subsidies, organise and assist or aid in forming, promoting, organising or subsidising companies, syndicates or partnerships of all kinds for the purpose of acquiring and undertaking any property and liabilities of this Company, or for advancing Directly or indirectly the objects thereof, or for any other purpose which this Company may think expedient, to constitute any trusts with a view to the issue of preferred, deferred, or any special stocks, securities, certificates or other documents based on or representing any shares, stocks or other assets appropriated for the purposes of any such trusts and to settle and regulate and, if thought fit, to undertake and execute any such trusts and to issue, hold or dispose of any such preferred, deferred, or other special stocks, securities, certificates or documents.
- 4. To carry on and undertake business as Financiers and Capitalists to finance operations of all kinds such as managing, purchasing, selling, hiring, letting on hire, and dealing in all kinds of property, movable or immovable, goods, chattels, motor-cars, motor-buses motor-lorries, lands, bullion, stocks, shares, Governments bonds.

- 5. To carry on the business of Hire Purchase of movable properties of any kind, including Machinery, Plants, Motor-Vehicles of all kinds.
- 6. To carry on the business of buying and selling, hiring and letting on hire, leasing and letting on lease of movable properties of all kinds, including Plant, Machinery, Cold Storage, Refrigerator, Air- conditioning machinery and equipments, Internal Communicating system and equipment, Computer, Computer Programme, Software, Office equipments of all kinds, Security system, Tractor, Tiller, Thresher, Dryer and motor Vehicles of all kinds.
- 7. To promote, aid, help encourage and develop Hire Purchase business and protect the interests of persons, firms, associations and other bodies corporate engaged in Hire Purchase business.
- 8. To secure organised and concerted action, direct and indirect on all matters connected with or having a bearing on the business of Hire Purchase Financing.
- 9. To undertake and carry on all operations and transactions in regard to business of any kind in the same way as an individual capitalist may lawfully undertake and carry out and, in particular, the financing Hire Purchase Contracts relating to property or assets of any description, either fixed or movable, such as houses, lands, vehicles, Government bonds.
- 10. To carry on and become engaged in financial, monetary and other business transactions that are usually and commonly carried on by commercial Financing Houses, Shroffs, Credit Corporations, Merchants, Factory, Trade and General Financiers and Capitalists.
- 11. To lend, with or without security, deposit or to advance money, securities and property to or with such persons and on such terms as may seem expedient.
- 12. To accumulate funds and to lend, invest or otherwise employ moneys belonging to the Company, to individuals, firms, companies, Governments or Quasi-Governments authorities, or to whomsoever or as the Company may choose, with such securities or without securities upon such terms and conditions as may be determined from time to time.
- 13. (a) To act as Merchant Bankers, Portfolio Managers, Underwriters, Sub-underwriters, Consultants for Capital issues, Advisors to Capital issues, Investment Consultants, Consultants and Management Advisors to corporate bodies, Individuals and promoters in Commercial, Industrial Management and Policy Matters and to receive funds from others in trust and to manage and invest and deploy them as deemed fit or to advise them in such manner as deemed fit to make project evaluation, feasibility studies, project reports, forecasts and surveys, and to give expert advice and suggest ways and means for improving efficiency in business organisation whether by amalgamations, mergers, demergers or otherwise in any manner and concerns and industries of all kinds and/or to act as Lead Managers, Co-Managers to issues of Shares, Stocks, Bonds, Debentures, Commercial Paper or other securities etc. issued by any Government or Semi- Government authority or Public Authority or Government Undertaking or Corporation and/or to undertake Venture Capital Funding, act as issue house, registrars to issues of any kind, transfer agents for securities money managers/liability managers, intermediary brooking and advisory services of all kinds, to act as credit rating agency and credit appraisal agency and to credit rate all kinds of securities and deposits of all bodies corporate whether private or public or Government and whether Indian or foreign entities.
 - (b) To undertake and carry on the business of Mutual Funds, Money Market Mutual Funds and Asset Management Companies and/or to sponsor Mutual funds and Assets Management Companies and to manage the funds of investors by investments in various avenues like growth funds, income funds, risk fund, pension / superannuation funds, etc., to act as portfolio Managers and to pass on the benefits of such investments to the investors by way of dividends, bonus, interest or share in profits, etc., to provide a complete range of personal financial services like investment planning, estate planning, tax planning, portfolio investment, investment consultancy services and/or to operate on Over The Counter Exchange of India (OTCEI). National Stock Exchange and on any other Stock Exchanges as Member, Broker, Stock Broker and/or financial Intermediary and market makers and in any other manner as approved by the authorities and in other business, for which authorization/approval/sanctioning is obtained from the Securities and Exchange Board of India (SEBI) or any other appropriate authority as may be required.
 - (c) To undertake and execute or constitute any trust and to subscribe and act as, and to undertake and carry on the office or offices and duties of trustees, custodian trustees, executors, administrators, liquidators, receivers, treasurers, attorneys, nominees and agents; and to manage the funds of all kinds of trusts and to render periodic advice on investments, finance, taxation and to invest these funds from time to time in various forms of investments including shares, term loans and debentures etc. and carry on custodial services and as a custodian, to send, on behalf of clients, the securities for registration of transfers, collect dividend and other returns/incomes and to carry on all other functions as are normally carried on by custodians and to safe keep the securities etc.
 - (d) To give advice on or to offer, give, take, circulate and or otherwise organise, accept or implement any takeovers, mergers, demergers, amalgamations or acquisitions or schemes for the diversification, rehabilitation or restructuring of any business, concern, undertaking company, body corporate, partnership or other firm or any association of persons, whether incorporated or not, by acquisition of shares or assets and liabilities, and whether as a going concern

or as a part of the concern or otherwise as may be required, having regard to business exigencies, and to promote or procure the incorporation, formation or setting up of any concern or undertaking whether as company, body corporate, partnership or any other association of persons for engaging in any industrial, commercial or business activities.

- (e) To set up, provide or participate in providing venture capital, technology funds or any other funds for seed capital or any risk capital foundation, including giving guarantees or such other financial assistance as may be conducive for the development of new enterprises innovative methods of production or development of existing and new technologies to identity projects and project ideas, to prepare project profiles, projects reports, market research or feasibility studies and reports, pre investments studies or reports on the investigation of industries at micro or macro levels, to undertake appropriate measures to identify the scope or potential for whether in India or abroad; to act as lead managers in respect of project assignments by undertaking follow-up, supervision and co-ordination work at the instance, behest or on behalf of banks, financial institutions, companies, bodies corporate or other persons and to monitor the same, to act as an adviser in the management of Undertakings or business, enterprises, offices, trades, occupations, callings or render such assistance as may be necessary including the acting as agents for the recruitment of personnel, technical, skilled, unskilled, supervisory, managerial or otherwise and to act as an advisor in the selection of technical processes, economic size, sources of plant and machinery and other utilities for or on behalf of business entrepreneurs.
- (f) To carry on the business of factoring in any of its forms such as full factoring, recourse factoring, maturity factoring, advance factoring, undisclosed factoring, direct export factoring, direct import factoring, direct import factoring, back to back factoring, invoice discounting or any other form at factoring, bill discounting, hundi discounting, cheque discounting and discounting of any other type of negotiable instruments and other types of instruments, to purchase, accept assignment of debts and to carry on business generally carried on by factor, wharfingers etc. and to carry on the business of accepting, co-accepting of negotiable instruments and related activities.
- (g) To commence and carry on all activities connected with General Insurance & Life Insurance business, to solicit and procure insurance business as a broker and/ or composite and/ or standalone corporate agent and to undertake such other activities ancillary/ incidental thereto and to provide advisory services in the field of insurance including risk assessment and advisory, loss assessors assessment and related services, risk rating connected with underwriting, coordinate with insurance companies whether local or foreign on coverages to represent in all or any respect, to provide or arrange insurance coverage and/ or re-insurance coverage within or outside the country and to provide general consultancy services like scrutinizing existing insurance coverage within or outside the country and to provide general consultancy services like scrutinizing existing insurance coverages, pruning superfluous risk coverages, exploring eligible discounts etc. and to also promote / incorporate suitable body corporates to carry on any or all the above activities, to enter into any tie-up financial, technical or other nature with any concern whether in the country or outside provided that the above activities to be carried on subject to all laws and regulations as are in force from time to time.
- (h) To carry on the business of money changers and to deal in foreign exchange in cash, travellers cheques or in any other form.
- (i) To undertake trading/dealing in foreign exchange in all markets, both domestic and international and to conduct any other activities related to these markets
- (j) Deleted
- (k) To promote, develop, design, setup, issue, operate, carry on and undertake all forms of payments services business including electronic and virtual payment systems services, e-wallets, mobile wallets, cash card, payment gateways services, prepaid and post-paid payment instruments payment systems including open/closed/semi closed systems payment instruments in India and abroad in any manner whatsoever, subject to necessary regulatory approvals."

Key events, milestones and achievements

The table below sets forth the key events, milestones and achievements in the history of our Company:

Calendar Year/ FY	Particulars	
1979	Commenced equipment financing	
1990-2005	Commenced vehicle finance business	
1990	Commenced operations at Cholamandalam Securities Limited	
1990-2005	Commenced operations at Cholamandalam Home Finance Limited (formerly known as Cholamandal	
	Distribution Services Limited)	
2006	JV with DBS Bank, Singapore	
2006	Commenced consumer finance	
2007	Commenced home equity Business	
2008	Rights issue of ₹ 200 crores	
2010	Focus on secured lending lines (vehicle finance and home equity)	
2011	Obtained the status of asset finance company	
2011	Launch of mobile app	
2012	AUM crossed ₹13,000 crores	
2012	Commenced tractor business	
2013	AUM crossed ₹20,000 crores	
2013	Commenced home loan business	
2013	Increased vehicle finance branch network to 473	
2014	Commenced construction equipment business	
2014	Commenced construction equipment business AUM crossed ₹ 25,000 crores	
2015		
2015	Adopted gross non-performing assets recognition at 150 days	
2016	Increased branch network to 534 Adopted gross non-performing assets recognition at 120 days	
2016	Total AUM crossed ₹ 30,000 crores	
2017	AUM crossed ₹ 37,000 crores	
2017	Adopted gross non-performing assets recognition at 90 days	
2017	Increased branch network to 703	
2017	Setup of GaadiBazaar dealer platform	
2018	Increased branch network to 873	
2018	AUM crossed ₹ 42,000 crores	
2019		
2019	AUM crossed ₹ 54,000 crores	
2019	PAT crossed ₹ 1,000 crores	
2019	Increased branch network to 900	
2020	AUM crossed ₹ 66,000 crores	
	Increased branch network to 1,091	
2020	Maiden issue of Masala Bonds with CDC Group Plc., and raising of external commercial borrowings from	
2020	International Finance Corporation	
2020	Equity infusion of ₹ 1,200 crores (Qualified Institutional Placement and Preferential Allotment)	
2021	AUM crossed ₹ 69,000 crores	
2021	Increased branch network to 1,137	
2022	Acquired Payswiff Technologies Pvt. Ltd	
2022	Highest disbursement in the history of the Company	
2022	AUM crossed ₹ 82,000 crores	
2022	Launched Consumer & Small Enterprise Loan ("CSEL"),	
2022	Launched Secured Business & Personal Loan ("SBPL")	
2023	Company's AUM crosses 1 lakh crores	

Material agreements

1. Share Subscription Agreement dated September 15, 2021 executed by and amongst our Company, Amit Jain, Amit Hooja, Paytail Commerce Private Limited, Vikas Garg and Amit Kumar Chaturvedi ("PCPL SSA")

Pursuant to the PCPL SSA, our Company has subscribed to 27,482 class A equity shares of Paytail Commerce Private Limited ("**PCPL**") for a consideration of Rs. 9,75,01,739 and acquired 16.29% of the shareholding of PCPL; and Amit Jain and Amit Hooja subscribed to 2,114 class A equity shares each of PCPL for a consideration of Rs. 75,00,134 each and acquired 7.34% of the shareholding of PCPL respectively.

2. Share Purchase Agreement dated January 17, 2022, executed by and amongst our Company, Payswiff Technologies Private Limited and the sellers specified therein ("PTPL SPA")

Pursuant to PTPL SPA, our Company has purchased 25,26,718 fully paid-up equity shares of Payswiff Technologies Private Limited (**'PTPL"**) (including equity shares issued upon conversion of warrants and upon exercise of employee stock options) for a total consideration of Rs. 410,00,04,229.88 from the sellers specified in the PTPL SPA, and thereby acquired 72% of the shareholding of PTPL.

3. Scheme of Amalgamation between Payswiff Solutions Private Limited, Payswiff Services Private Limited, Payswiff Technologies Private Limited and their respective shareholders and creditors ("Scheme of Amalgamation")

Our Subsidiary, Payswiff Technologies Private Limited ("Transferee Company"), Payswiff Solutions Private Limited and Payswiff Services Private Limited (together with Payswiff Solutions Private Limited, the "Transferor Companies"), submitted the Scheme of Amalgamation with the Office of the Registrar of Companies, Telangana; and Office of Official Liquidator, on July 30, 2022. The Scheme of Amalgamation provided for the amalgamation of the Transferor Companies, which are the wholly owned subsidiaries of the Transferee Company, with Transferee Company. The rationale of the Scheme of Amalgamation was, *inter alia*, to enable economies of scale by cutting down the overhead cost; better cash flow management and unfettered access to cash flow generated by the consolidated business which can be deployed more efficiently for the purpose of development and growth of the Transferee Company; and better administrative and managerial control by reducing managerial overlaps, pooling of managerial skills, concentrated management focus, integration, streamlining of management structure and seamless implementation of policy changes thereby ensuring synergy in administration and management.

Further to such submission of the Scheme of Amalgamation, the Transferee Company received a communication dated December 21, 2022 from the Office of Regional Director, Ministry of Corporate Affairs, Telangana highlighting the qualifications made by the statutory auditors of the Transferee Company in the audit reports for the financial years 2019-20, 2020-21 and 2021-22 with regard to the non-compliances under sections 42 and 186 of the Companies Act, 2013, and advised the Transferee Company to file compounding applications for the aforesaid violations. The Transferee Company filed the compounding application with the Office of the Registrar of Companies, Telangana on February 17, 2023. Final orders with regard to scheme of amalgamation and compounding applications are awaited.

4. Share Swap Agreement dated March 28, 2023 ("Share Swap Agreement") entered into amongst our Company, TVS Supply Chain Solutions Limited ("TVSSCSL"), White Data Systems India Private Limited ("WDSIPL"), Vellayan Narayanan, Vellayan Lakshmanan and S Ramesh Kumar

Our Company has entered into the Share Swap Agreement with TVSSCPL for the sale of 12,75,917 equity shares constituting 30.87% of the equity shares held by our Company in WDSIPL to TVSSCSL at a price of ₹315.34 per share. As consideration for sale of WDSIPL shares, the Company will be issued 22,35,265 0.0001% compulsory convertible preference shares of face value of ₹1 each of TVSSCSL at an issue price of ₹180 per share (with a conversation ration of 1:1 where each compulsorily convertible preference share will convert into one equity share of ₹1 each of TVSSCSL) through preferential allotment via private placement. Consequently, WDSIPL will cease to be an associate of our Company upon completion of transaction for consideration other than cash.

Holding Company

As on the date of this Draft Shelf Prospectus, Cholamandalam Financial Holdings Limited (*formerly known as TI Financial Holdings Ltd*) ("**CFHL**") is our holding company. As on the date of this Draft Shelf Prospectus, CFHL holds 372,885,889 Equity Shares aggregating to 45.37% of the total shareholding of our Company.

Our Subsidiaries

As at the date of this Draft Shelf Prospectus, our Company has three Subsidiaries i.e., Cholamandalam Securities Limited, Cholamandalam Home Finance Limited and Payswiff Technologies Private Limited.

1. Cholamandalam Securities Limited ("CSL")

Corporate Information

CSL was originally incorporated in the name of 'Cholamandalam Securities Limited' as a public limited company under the Companies Act, 1956 pursuant to a certificate of incorporation issued by the RoC on September 20, 1994 and is validly existing under Companies Act, 2013. CSL commenced its business pursuant to a certificate of commencement of business dated October 26, 1994, issued by the RoC. The name of CSL was changed to 'DBS Cholamandalam Securities Limited' and a fresh certificate of incorporation pursuant to such change of name was issued by the RoC on March 31, 2007. Thereafter the name of the CSL was again changed to 'Cholamandalam Securities Limited' and a fresh certificate of incorporation pursuant to such change of the name was issued by the RoC on May 25, 2010. The CIN of CSL is U65993TN1994PLC028674. The registered office of CSL is located at Dare House, No.2, N.S.C. Bose Road, Parrys, Chennai 600 00, Tamil Nadu, India.

Nature of Business

CSL is engaged in the business of stock broking & depository participant services. CSL is a registered member of NSE and BSE and a depository participant with NSDL and CDSL. CSL is a wealth management company offering investment solutions to individual clients and stock broking services to retail and institutional investors, including many of the largest mutual funds in India. CSL is also registered as a corporate agent with composite license from

Insurance Regulatory and Development Authority of India. Currently, CSL operates out of 29 branches and through 43 authorized persons.

2. Cholamandalam Home Finance Limited ("CHFL")

Corporate Information

CHFL was originally incorporated in the name of 'Cholamandalam Distribution Services Limited' as a public limited company under the Companies Act, 1956 pursuant to a certificate of incorporation issued by the RoC on August 23, 2000 and is validly existing under Companies Act, 2013. CHFL commenced its business pursuant to a certificate of commencement of business dated August 30, 2000, issued by the RoC. The name of CHFL was changed to 'DBS Cholamandalam Distribution Limited' and a fresh certificate of incorporation pursuant to such change of the name was issued by the RoC on May 17, 2006. Thereafter the name of CHFL was again changed to 'Cholamandalam Distribution Services Limited' and a fresh certificate of incorporation pursuant to such change of the name was issued by the RoC on May 31, 2010. The name of CHFL was again changed to 'Cholamandalam Home Finance Limited' and a fresh certificate of incorporation pursuant to such change of the name was issued by the RoC on April 27, 2018. The CIN of CHFL is U65100TN2000PLC045617. The registered office of CHFL is located at Dare House, No.2, N.S.C. Bose Road, Parrys, Chennai 600 00, Tamil Nadu, India.

Nature of Business

CHFL is engaged in the business of distribution of insurance products and have all the necessary licenses and approvals to conduct its business as a corporate agent with composite license from Insurance Regulatory and Development Authority of India. Currently, CHFL does not operate any branches.

3. Payswiff Technologies Private Limited ("PTPL")

Corporate Information

PTPL was originally incorporated in the name of 'RAMP Applications Private Limited' as a private limited company under the Companies Act, 1956 pursuant to a certificate of incorporation issued by the Registrar of Companies, Andhra Pradesh on August 27, 2013 and is validly existing under Companies Act, 2013. The name of PTPL was changed to 'Paynear Technologies Private Limited' and a fresh certificate of incorporation pursuant to such change of the name was issued by the Registrar of Companies, Telangana on July 21, 2015. Thereafter the name of PTPL was changed to 'Payswiff Technologies Private Limited' and a fresh certificate of incorporation pursuant to such change of the name was issued by the Registrar of Companies, Telangana on November 17, 2017. The CIN of PTPL is U74900TG2013PTC089686. The registered office of PTPL is located at 2-48/5/6, Vaishnavi's Cynosure, 10th Floor Opp. RTTC, Telecom Nagar Extn, Gachibowli, Hyderabad, 500 032, Telangana, India. Our Company acquired PTPL, vide share purchase agreement dated January 17, 2022, executed by and amongst our Company, Payswiff Technologies Private Limited and the sellers specified therein.*

Nature of Business

PTPL is engaged in the business of enabling payment gateway services for e-commerce businesses and provides e-commerce solutions. Payswiff is an omni channel payment transaction solution that lets business owners accept payments from their customers in-store, at home deliveries, online, and on-the-go using mPOS and POS solution. Currently, PTPL does not operate any branches.

Joint Venture

As at the date of this Draft Shelf Prospectus, our Company has no joint ventures.

Associate

As at the date of this Draft Shelf Prospectus, our Company has three associate companies, i.e. White Data Systems India Private Limited, Vishvakarma Payments Private Limited and Paytail Commerce Private Limited.

1. White Data Systems India Private Limited ("WDSIPL")

Corporate Information

WDSIPL was incorporated as a private limited company under the Companies Act, 2013 pursuant to the certificate of incorporation issued by the Registrar of Companies, Coimbatore, Tamil Nadu on April 7, 2015. The CIN of WDSIPL

^{*} Even though the Company holds 73.82% of the paid-up equity capital of PTPL as of March 31, 2022, in view of founder reserved matters and dispute resolution mechanism envisaged in the shareholder agreement executed between the group and founders of PTPL dated January 17, 2022, the group is considered to have joint control over PTPL as per Ind AS 28 read with IND AS 110. Hence, it is classified as investment in joint venture in the audited consolidated financial statements of the Company for the Financial Year ended March 31, 2022 and the Reformatted Financial Information.

is U72200TN2015PTC129978. The registered office of WDSIPL is located at 58, Eldams Road, Teynampet, Chennai-600018, Tamil Nadu, India.

Nature of Business

WDSIPL is engaged in the business of digitization of supply chain management.

Further, please see "Material Developments" on page 239.

2. Vishvakarma Payments Private Limited ("VPPL")

Corporate Information

VPPL was incorporated as a private limited company under the Companies Act, 2013, pursuant to the certificate of incorporation issued by the RoC on March 25, 2021. The CIN of VPPL is U72900MH2021PTC357851. The registered office of VPPL is located at 109, Floor-I, Plot-16, Vithaldas Chamber Mumbai Samachar Marg, BSE Fort, Mumbai-400 001, Maharashtra, India.

Nature of Business

VPPL forms part of the consortium for retail payments. VPPL has applied for a New Umbrella Entity ("NUE") license for retail payments with RBI. It can commence operations only on receipt of license from RBI.

3. Paytail Commerce Private Limited ("PCPL")

Corporate Information

PCPL was incorporated as a private limited company under the Companies Act, 2013, pursuant to the certificate of incorporation issued by the Registrar of Companies, Central Registration Center on September 7, 2020. The CIN of PCPL is U72900HR2020PTC089043. The registered office of PCPL is located at Unit No. 502-B Fifth Floor "Unitech Commercial Tower-2", Near Greenwood City Gurugram, Gurgaon- 122 001, Haryana, India.

Nature of Business

PCPL own and operate an online technology platform and mobile application ("**Digital Lending Application**") that enables banks, NBFCs and other eligible financial institutions to offer loans to prospective borrowers for the purchase of various products and services through its Digital Lending Application all over the country.

Acquisition or Amalgamation in the last one year

Our Company has not made any acquisition or amalgamation in the last one year prior to the date of this Draft Shelf Prospectus.

Reorganization or Reconstruction undertaken by our Company in the last one year

There has been no reorganization or reconstruction undertaken by our Company in the last one year, preceding the date of this Draft Shelf Prospectus.

Enterprises over which control is exercised by the Company

As on the date of this Draft Shelf Prospectus, our Company does not exercise control over any of the enterprises, other than our Subsidiaries and Paytail Commerce Private Limited i.e., one of our associate companies.

OUR MANAGEMENT

Board of Directors

The general supervision, direction and management of our Company, its operations and business are vested in the Board, which exercises its power subject to the Memorandum and Articles of Association of our Company and the requirements of the applicable laws.

The Articles of Association of our Company require us to have not less than three and not more than 15 Directors.

The composition of the Board is in conformity with Section 149 of the Companies Act, 2013 and is governed by the Articles of Association of our Company, the relevant directions issued by the RBI, and the SEBI Listing Regulations.

As of the date of this Draft Shelf Prospectus, we have eight Directors on our Board of Directors, of which five are Independent Directors including one woman Director.

The following table sets forth details regarding the Board of Directors as on the date of this Draft Shelf Prospectus:

Name, Designation and	Age	Nationality	Address	Date of	Details of other Directorship
DIN	Age	Nationanty	Address	Appointment	Details of other Directorship
Vellayan Subbiah	53	Indian	Old no. 7, new no. 12, Valliammai Achi Road,		Ambadi Investments Limited;
Designation: Non- Executive Director- Chairman	- Kotturpuram, Chennai,	Kotturpuram, Chennai,		Kotturpuram, Chennai,	C G Power & Industrial Solutions Limited;
DIN: 01138759					C G Power Americas;
					Cherrytin Online Private Limited;
					Cholamandalam Financial Holdings Limited;
					DOT IOT Technologies Private Limited;
					• QEI, LLC
					SRF Limited
					• TI Clean Mobility Private Limited; and
					• Tube Investments of India Limited;
Ramesh Rajan Natarajan	65	Indian	No. 12, Tarapore Avenue Harrington Road,	July 30, 2019 [^]	Indo-National Limited;
Designation: Non-			Chetpet, Chennai		Kineco Limited;
Executive - Independent Director			600 031, Tamil Nadu		TTK Healthcare Limited;
DIN: 01628318					Rane Engine Valve Limited; and
					• Rane (Madras) Limited;
Bhama Krishnamurthy	68	Indian	401, Fourth Floor, Avarsekars Srushti, Old	July 30, 2020\$	CSB Bank Limited;
Designation: Non-Executive - Independent			Prabhadevi Road, Prabhadevi, Mumbai 400		E-Eighteen.com Limited;
Director <i>DIN</i> : 02196839			025, India		• Five-Star Business Finance Limited;
D111. 02170037					Muthoot Microfin Limited;
					Network 18 Media & Investments Limited;
					Poonawalla Housing Finance Limited;

Name, Designation and DIN	Age	Nationality	Address	Date of Appointment	Details of other Directorship
					Reliance Industrial Infrastructure Limited; and
					Thirumalai Chemicals Limited.
Rohan Verma	37	U.S. National	S-388, 1st Floor, GK-2, Greater Kailash, South	July 30, 2019 [@]	C E Info Systems Limited;
Designation: Non-Executive - Independent Director			Delhi, Delhi 110 048, India		Infidreams Industries Private Limited; and
DIN: 01797489					Kogo Tech Labs Private Limited.
M A M Arunachalam	55	British	New No. 9, Old No. 4 Chittaranjan Road,	July 30, 2021**	Ambadi Investments Limited;
Designation: Non- Executive Director			Teynampet, Teynampet, Chennai, Tamil Nadu 600		A M M Arunachalam & Sons Private Limited;
DIN: 00202958			010		A R Lakshmi Achi Trust;
					Cholamandalam Home Finance Limited;
					CG Power & Industrial Solutions Limited;
					Great Cycles (Private) Limited;
					Creative Cycles (Private) Limited;
					New Ambadi Estate Private Limited;
					Parry Enterprises India Limited;
					Shanthi Gears Limited;
					TI Clean Mobility Private Limited; and
					Tube Investments of India Limited
Anand Kumar	55	Singaporean	18, Rochalie Drive Singapore 248 249	July 30, 2021***	Angsana Finance Limited;
Designation: Non- Executive- Independent			Singapore 248 249		Angsana International Limited;
Director					Angsana Singapore Pte. Ltd.
DIN: 00818724					Ash Investment Pte. Ltd.
					ASN Investments Limited;
					Cranesbill Investment Pte. Ltd.
					Falcon Investments Pte. Ltd.
					• Falcon SG Holding (Philippines) Inc.
					General Master Worldwide Limited;
					Gateway Fund II Company Pte. Ltd.;
					Gateway Partners Limited;
					Gateway Partners II Limited;

Name, Designation and DIN	Age	Nationality	Address	Date of Appointment	Details of other Directorship
					Gateway Partners Investments Limited;
					Gateway (Cayman) Limited;
					Gateway Capital Partners Limited;
					Gateway Holdings Limited;
					Gateway Fund Company Pte. Ltd.;
					Gateway Management Company Pte. Ltd.;
					GW Active Limited;
					GW Confectionary Pte. Ltd.;
					GW Crown Pte. Ltd.;
					GW Supernova Pte. Ltd.;
					GW Three Pte. Ltd.;
					GW Investments Limited;
					GW Redwood Pte. Ltd.;
					GW Sky Pte. Ltd.;
					Healthway Medical Corporation Limited;
					Leopard Tree Finance Limited;
					Land Registration System Inc.
					Mahogany Logistics Services Private Limited;
					Mahogany Singapore Company Pte. Ltd.;
					Magonolia Finance Limited, Cayman Islands;
					Medall Healthcare Private Limited;
					Narra Finance Limited;
					PT Lippo Karawaci Tbk;
					PT Lippo Chikarang Tbk;
					Rain Tree Investment Pte. Ltd.
					Sedum Investments Pte. Ltd.
					Sparrow Investments Pte. Ltd.;
					Tecoma Finance Limited;
					TVS Supply Chain Solutions Limited; and
					Tube Investments of India Limited
Bharath Vasudevan	48	Indian	Regency Park Block 9 Unit 0904	July 30, 2021 #	Nil

Name, Designation and DIN	Age	Nationality	Address	Date of Appointment	Details of other Directorship
Designation: Non- Executive -Independent Director DIN: 09104808			9, Nathan Road, Singapore 248730		
Ravindra Kumar Kundu Designation: Executive Director DIN: 07337155	54	Indian	Rani Meyyammai Towers, Flat 5H, 5th Floor 5th Block Sathyadev Avenue, M R C Nagar, R A Puram, Chennai- 600028		 Cholamandalam Home Finance Limited; Cholamandalam Securities Limited; Payswiff Services Private Limited; Payswiff Solutions Private Limited; Payswiff Technologies Private Limited; and White Data Systems India Private Limited;

^{*} Vellayan Subbiah's present term is liable to retire by rotation.

Profile of Directors

Vellayan Subbiah is the Non-Executive - Non-Independent Director - Chairperson of our Company. He holds a bachelor's degree of technology in civil engineering from Indian Institute of Technology, Madras and a master's degree in business administration from the University of Michigan. He is the Chairman of CG Power and Industrial Solutions Limited and Executive Vice Chairman of Tube Investment of India Limited. He is a director various other companies including SRF Limited and Cholamandalam Financial Holdings Limited. He was the Managing Director of our Company from August 2010 to August 2017.

Ramesh Rajan Natarajan is a Non-Executive - Independent Director of our Company. He holds a bachelor's degree in commerce from University of Madras and is a fellow member of the Institute of Chartered Accountants of India. He is a senior partner at LeapRidge Advisors LLP. He is the non-executive chairman of Indo-National Limited and is also a director on the boards of TTK Healthcare Limited, Kineco Limited, Rane (Madras) Limited and Rane Engine Valve Limited.

Bhama Krishnamurthy is a Non-Executive - Independent Director of our Company. She holds a master's degree in science from Mumbai University. She is the Part-time Chairperson of CSB Bank Limited. She is a director on the boards of Reliance Industrial Infrastructure Limited, Network18 Media and Investments Limited, Five Star Business Finance Limited, Muthoot Microfin Limited and e-Eighteen.com Limited.

Rohan Verma is a Non-Executive - Independent Director of our Company. He holds a bachelor's degree in electrical engineering from Stanford University and a master's degree in business administration from London Business School. He is a director on the board of C.E. Info Systems Limited and Infidreams Industries Private Limited.

M A M Arunachalam is a Non-Executive – Non-Independent Director of our Company. He holds a bachelor's degree in commerce from Loyola College, Chennai and a master's degree in business administration from the University of Chicago. He is presently the executive chairman of Tube Investments of India Limited and the chairman of Shanthi Gears Limited, Cholamandalam Home Finance Limited, TI Clean Mobility Private Limited and Parry Enterprises India Limited. He is on the board of CG Power and Industrial Solutions Limited.

Anand Kumar is a Non-Executive – Independent Director of our Company. He holds a master's degree in business administration from the Vanderbilt University. He is the co-founder of Gateway Partners, Singapore. He is non-executive

[^] Ramesh Rajan Natrajan is not liable to retire by rotation and appointed for a term of five consecutive years effective from October 30, 2018 up to October 29, 2023.

S Bhama Krishnamurthy is not liable to retire by rotation and appointed for a term of five consecutive years, effective from July 31, 2019 up to July 30, 2024.

[®] Rohan Verma is not liable to retire by rotation and appointed for a term of five consecutive years effective from March 25, 2019 up to March 24, 2024.

^{**} MAM Arunachalam was originally appointed as an Additional Director on January 29, 2021. His term is liable to retire by rotation

^{***} Anand Kumar's present term is for five consecutive years effective from March 16, 2021 to March 15, 2026.

Bharath Vasudevan was originally appointed as an Additional Director on March 16, 2021. His present term is for five consecutive years effective from March 16, 2021 to March 15, 2026. However, by way of a resignation letter dated January 31, 2023, Bharath Vasudevan has resigned from our Board effective close of business hours on March 31, 2023.

^{##} Ravindra Kumar Kundu is appointed for a term of five consecutive years, effective from January 23, 2020 up to January 22, 2025

director of TVS Supply Chain Solutions Limited and independent director of Tube Investments of India Limited and a few other companies in India and abroad.

Ravindra Kumar Kundu is the Executive Director of our Company. He was appointed as Executive Director on January 23, 2020, for a period of five years. He holds a bachelor's degree in commerce from Bundelkhand University Jhansi and has completed a post graduate programme in management for senior executives from the Indian School of Business, and an executive programme in global business management from the Indian Institute of Management Calcutta. He is the Chairman of Payswiff Technologies Private Limited and a director on the boards of Cholamandalam Securities Limited, Cholamandalam Home Finance Limited and White Data Systems India Private Limited.

Bharath Vasudevan is the Non-Executive - Independent Director of our Company. He holds a bachelor's degree in technology in mechanical engineering from Indian Institute of Technology, Madras and a master's in business administration from Indian Institute of Management, Bangalore. He is the Chief Revenue Officer of Trust IQ Pvt. Ltd. He was the Regional Head of Risk Analytics, Head of Portfolio Management Division in Standard Chartered Bank.

Relationship between our Directors

None of our Directors are related to each other.

Remuneration and terms of employment of our Directors

Remuneration of the Executive Director

Our Board had, at their meeting held on January 23, 2020, approved the appointment of Ravindra Kumar Kundu as the Executive Director of our Company subject to the terms and conditions as set out in the board resolution dated January 23, 2020 and shareholders resolution date July 30, 2020. Pursuant to the aforementioned board and shareholders resolution, Ravindra Kumar Kundu has been appointed for a period of five years from January 23, 2020 to January 22, 2025.

Pursuant to the board and shareholders resolution dated January 23, 2020 and July 30, 2020, respectively, during the current year, in accordance with the terms set out below:

Particulars	Description					
Salary	₹ 0.06 crore per month in the scale of ₹ 0.06 crore to ₹ 0.15 crore per month (increments to be decided by the NRC)					
	Our Nomination and Remuneration Committee in their meeting held on July 29, 2022 approved a revised salary of ₹ 0.11 crore per month, effective from July 1, 2022.					
Incentive	Annual incentive of ₹ 0.52 per annum at 100% levels (actual amount to be determined by the NRC in accordance with the corporate balance score card achievement).					
	Our Nomination and Remuneration Committee in their meeting held on July 29, 2022 approved an annual incentive of ₹ 0.87 crore per annum (at 100% levels), effective from July 1, 2022.					
Allowances	As may be determined by the NRC.					
	Our Nomination and Remuneration Committee in their meeting held on July 29, 2022 approved the following allowances effective from July 1, 2022:					
	a. House rent allowance: ₹ 0.04 crores per month					
	b. Special allowance: ₹ 72,500 per month					
	c. Leave travel allowance: ₹ 0.17 crores per annum					
Retirement Benefits	a. Contribution to provident fund, superannuation fund and gratuity as per rules of the fund/scheme in force from time to time					
	b. Encashment of leave as per rules of the Company in force from time to time					
General	a. In the event of absence or inadequacy of profits in any financial year, the remuneration by way of salary, allowances, perquisites, amenities, facilities, incentive and retirement benefits of Ravindra Kumar Kundu as may be determined by the Board or NRC be paid in accordance with section II of part II of schedule V of the Companies Act, 2013 and rules made thereunder or any statutory modification or re-enactment thereof.					
	b. Perquisites shall be valued in terms of actual expenditure incurred by the Company in providing benefit to the employees. However, in cases where the actual amount of expenditure cannot be ascertained with reasonable accuracy (including car provided for official and personal purposes and loans) the perquisites shall be valued as per income tax rules.					

Particulars	Description				
	c. The aggregate remuneration (including salary, allowances, perquisites, incentive and other benefits) payable to him for any financial year shall be subject to an overall ceiling of 5% of the net profits of the Company for that financial year computed in the manner prescribed under the Companies Act, 2013.				
	d. Incentive shall be determined by the NRC based on the Company's scheme in force from time to time.				
	e. He will not be entitled to any sitting fees for attending meetings of the Board or of any committee thereof.				
	f. He will be subject to all other service conditions as applicable to any other employee of the Company.				

Remuneration of the Non-Executive and Independent Directors

Pursuant, to a resolution passed by our Board, at their meeting held on November 5, 2019 approved payment of sitting fees of ₹0.50 lakh per meeting to the Non-Executive Directors of our Company for attending meetings of the Board and the Audit Committee, each, and sitting fees of ₹0.30 lakh per meeting to Non-Executive Directors or attending meetings of the Nomination and Remuneration Committee, Stakeholders Relationship Committee, Corporate Social Responsibility Committee and Risk Management Committee. Further, the commission payable to our Non-Executive Directors is ₹10 lakhs per annum and the chairman of the Audit Committee is ₹12 lakhs. Pursuant to the shareholders resolution dated July 29, 2022, Vellayan Subbiah was paid ₹100 lakh by way of commission for the Fiscal 2022.

The following table sets forth the remuneration paid by our Company to the present Non-Executive Directors of our Company, by way of sitting fees and commission for Fiscals 2020, 2021 and 2022, and Fiscal 2023 (From April 1, 2022 till date) between April 1, 2022 and December 31, 2022:

Name of our Directors	Remuneration (₹ in lakhs)								
	Financial Year 2023 (From April 1, 2022 till date)	Fiscal 2022	Fiscal 2021	Fiscal 2020					
Vellayan Subbiah	5.80	106.00	7.66	-					
Ramesh Rajan Natarajan	9.70	20.60	21.00	18.40					
Bhama Krishnamurthy	9.10	18.30	18.10	11.49					
Rohan Verma	2.40	12.90	14.50	13.10					
M A M Arunachalam	10.30	19.20	4.60	-					
Anand Kumar	8.20	16.60	1.44	-					
Bharath Vasudevan	3.80	14.50	1.44	-					

Remuneration of our Directors

Executive Director

The following table sets forth the remuneration paid by our Company to our Executive Director of our Company for Fiscals 2020, 2021 and 2022, and Fiscal 2023 (From April 1, 2022 till date).

Fiscal/ Period	Salary (₹ in lakhs)	Perquisites (₹ in lakhs)	Total (₹ in lakhs)
Financial Year 2023 (From April 1, 2022 till date)	116.11	198.53	314.64
Fiscal 2022	229.41	43.95	273.36
Fiscal 2021	186.34	33.10	219.44
Fiscal 2020	32.39	4.75	37.14

Remuneration payable or paid to Directors by Subsidiaries and Associate company of our Company

The following table sets forth the remuneration (including sitting fees, commission and perquisites) paid by our Subsidiaries and our Associate Companies from Financial Year 2020 to the date of this Draft Shelf Prospectus to our Directors.

Name of Director	Type of Remuneration Received/ Payable
Financial Year 2020	
Nil	
Financial Year 2021	
M A M Arunachalam	Cholamandalam Home Finance Limited
	Sitting Fee: ₹ 0.20 lakhs.
Financial Year 2022	
M A M Arunachalam	Cholamandalam Home Finance Limited.
	Sitting Fee: ₹1.00 lakhs
Financial Year 2023 (From April 1, 2022 till date)	
M A M Arunachalam	Cholamandalam Home Finance Limited.
	Sitting Fee: ₹ 0.80 lakhs

Other confirmations

No Director of our Company is a director or is otherwise associated in any manner with, any company that appears in the list of the vanishing companies as maintained by the Ministry of Corporate Affairs, wilful defaulter list as categorized by the RBI or Export Credit Guarantee Corporation of India Limited or any other regulatory or governmental authority and/or bank or financial institutions.

None of our Directors have been identified as a 'Wilful Defaulter', as defined under SEBI NCS Regulations.

Our Executive Director may also be deemed to be interested to the extent of stock options granted or Equity Shares to be allotted pursuant to the exercise of options granted to them under Employee Stock Option Scheme, 2007 and Cholamandalam Investment and Finance Company Limited Employee Stock Option Plan 2016. For details, see "Capital Structure – Employee stock option scheme" on page 48.

We also confirm that none of our Directors is restrained or prohibited or debarred from accessing the securities market or dealing in securities by the Board. Further, none of our Directors is a promoter or director of another company which is debarred from accessing the securities market or dealing in securities by SEBI. No Director in our Company is, or was, a director of any listed company, which has been or was compulsorily delisted from any recognised stock exchange within a period of ten years preceding the date of this Draft Shelf Prospectus, in accordance with Chapter V of the Securities and Exchange Board of India (Delisting of Equity Shares) Regulations, 2021.

None of our Directors have committed any violation of securities laws in the past and no proceedings in such regard by SEBI or, RBI are pending against any of our Directors.

No Director of our Company is a fugitive economic offender, as defined in the SEBI NCS Regulations.

We confirm that the Permanent Account Number of the Directors of the Company has been submitted to the Stock Exchange at the time of filing the Draft Shelf Prospectus.

Borrowing powers of our Board of Directors

Pursuant to the shareholders resolution passed at the Annual General Meeting held on July 29, 2022, our Board has been authorised to borrow any sum or sums of monies, which together with the monies already borrowed (apart from temporary loans obtained or to be obtained in the ordinary course of business), in excess of our Company's aggregate paid-up capital, free reserves and securities premium reserve of our Company, up to a limit of an outstanding aggregate value of ₹ 1,10,000 crores.

The aggregate value of the NCDs offered under this Draft Shelf Prospectus, together with the existing borrowings of the Company, is within the approved borrowing limits as abovementioned.

Interest of our Directors

Our Executive Directors may be deemed to be interested to the extent of remuneration paid by our Company as well as to the extent of reimbursement of expenses payable to them. Our Non-Executive Directors may be deemed to be interested to the extent of sitting fees, if any, payable to them for attending meetings of the Board or a committee thereof as well as to the extent of other reimbursement of expenses.

All the directors of our Company, including independent directors, may also be deemed to be interested to the extent of Equity Shares, if any, held by them or by companies, firms and trusts in which they are interested as directors, partners, members or trustees and also to the extent of any dividend payable to them and other distributions in respect of the said Equity Shares.

Our Directors may be deemed to be interested in the contracts, agreements/ arrangements entered into or to be entered into by the Company with any company in which they hold directorships or any partnership firm in which they are partners as declared in their respective capacity.

Other than as disclosed in "Related Party Transactions" on page 240, our Company has not entered into any contracts, agreements or arrangements during the two years immediately preceding the date of this Draft Shelf Prospectus in which our Directors are interested directly or indirectly and no payments have been made to them in respect of these contracts agreements or arrangements which are proposed to be made with them. Except as stated in "Related Party Transactions" on page 240, to the extent of compensation and commission if any, and their shareholding in the Company, the Directors do not have any other interest in the business of the Company.

Our Directors may be deemed to be interested to the extent, including of consideration received/paid or any loans or advances provided to any body corporate, including companies, firms, and trusts, in which they are interested as directors, members, partners or trustees.

Except as disclosed hereinabove and the section titled "*Risk Factors*" on page 15 of this Draft Shelf Prospectus. Our Directors do not have an interest in any venture that is involved in any activities similar to those conducted by our Company.

Except Vellayan Subbiah and M A M Arunachalam, who are partners in Kadamane Estates, a Promoter entity of our Company, none of our Directors are interested in their capacity as a member of any firm or company and no sums have been paid or are proposed to be paid to any Director or to such firm of company in which he is interested, by any person, in cash or shares or otherwise, either to induce them or to help them qualify as a director or for services rendered by him or by such firm or company, in connection with the promotion or formation of our Company.

Our Directors have no interest in any immovable property acquired or proposed to be acquired by our Company in the preceding two years of filing this Draft Shelf Prospectus nor do they have any interest in any transaction regarding the acquisition of land, construction of buildings and supply of machinery, etc. with respect to our Company. No benefit/interest will accrue to our Promoters/Directors out of the proceeds of the Issue.

Except Vellayan Subbiah and M A M Arunachalam in their individual capacity and through their interest in Promoter HUF's of our Company, none of our Directors are interested in the promotion of our Company, except in the ordinary course of business.

Our Directors have not taken any loan from our Company. Further, our Company has not availed any loans from the Directors which are currently outstanding. Our Directors are not interested in investments made in the secured/unsecured non-convertible debentures issued by the Company. There is no contribution being made by the Directors as part of the Issue or separately in furtherance of such objects of the Issue.

Shareholding of our Directors

Except M A M Arunachalam and Ravindra Kumar Kundu who hold 2,36,885 Equity Share each of our Company, none of our other Directors hold any Equity Shares as on the date of this Draft Shelf Prospectus.

S. No	Name of Director, Designation and DIN	No. of Equity Shares of (₹)	Number of Stock Options	% of total Equity Shares of our Company
1.	Ravindra Kumar Kundu Designation: Executive Director DIN: 07337155	1,71,885	3,51,170	0.02
2.	M A M Arunachalam Designation: Non- Executive Director DIN: 00202958	65,000	Nil	0.01

Shareholdings of Directors in Subsidiaries and Associate companies, including details of qualification of shares held by Directors as on the date of Draft Shelf Prospectus

As of the date of this Draft Shelf Prospectus, none of our Directors hold equity shares in our Subsidiaries or Associate Companies.

Debentures/Subordinated Debt holding of our Directors

As on the date of this Draft Shelf Prospectus, none of our Directors hold debentures or subordinated debt issued by our Company.

Changes in our Directors of our Company during the last three years

The changes in our Board of Directors of our Company in the three years preceding the date of this Draft Shelf Prospectus are as following:

Name, Designation and DIN	Date of	Date if	Date of	Remarks
	Appointment/re- appointment	Cessation, if applicable	Resignation, if applicable	
Ashok Kumar Barat	-	October 31,	-	Cessation
Designation : Independent Director		2022		
DIN : 00492930				
Bharath Vasudevan	July 30, 2021	-	March 31, 2023*	Resignation
Designation : Non-Executive –				
Independent Director				
DIN : 09104808				
Anand Kumar	July 30, 2021	-	-	Change in designation from
Designation : Non-Executive -				Additional Director to Non-
Independent Director				Executive – Independent Director
DIN : 00818724				
M A M Arunachalam	July 30, 2021	-	-	Change in designation from
Designation : Non-Executive Director				Additional Director to Non-
DIN : 00202958				Executive Director
Vellayan Subbiah	July 30, 2021	-	-	Change in designation from
Designation : Non-Executive Director –				Additional Director - Chairman to
Chairman				

Name, Designation and DIN	Date of Appointment/re- appointment	Date if Cessation, if applicable	Date of Resignation, if applicable	Remarks
DIN : 01138759				Non-Executive Director - Chairman
Bharath Vasudevan Designation: Additional Director DIN: 09104808	March 16, 2021	-	-	Appointment
Anand Kumar Designation: Additional Director DIN: 00818724	March 16, 2021	-	-	Appointment
Arun Alagappan Designation: Managing Director DIN: 00291361	-		February 14, 2021	Resignation
M A M Arunachalam Designation: Additional Director DIN: 00202958	January 29, 2021	-	-	Appointment
Vellayan Subbiah Designation: Additional Director DIN: 01138759	November 12, 2020	-	-	Change in designation from Additional Director to Additional Director - Chairman
Murugappan Murugappan Muthiah Designation : Director and Chairman DIN : 00170478	-	-	November 11, 2020	Resignation
Vellayan Subbiah Designation : Additional Director DIN : 01138759	November 11, 2020	-	-	Appointment
Bhama Krishnamurthy Designation : Independent Director DIN : 02196839	July 30, 2020	-	-	Change in designation from Additional Director to Independent Director
Arun Alagappan Designation: Managing Director DIN: 00291361	July 30, 2020	-	-	Change in designation from Executive Director to Managing Director
Ravindra Kumar Kundu Designation: Executive Director DIN: 07337155 *By way of a resignation letter dated January.	July 30, 2020	-	-	Change in designation from Additional Director to Executive Director

By way of a resignation letter dated January 31, 2023, Bharath Vasudevan has resigned from our Board effective close of business hours on March 31, 2023

Appointment of any relatives of Directors to an Office or place of profit

None of our Directors' relatives have been appointed to an office or place of profit of our Company.

Key Managerial Personnel of our Company

The details of our Key Managerial Personnel, as on the date of this Draft Shelf Prospectus, are set out below:

Sr. No.	Name	Designation
1.	Ravindra Kumar Kundu	Executive Director
2.	D. Arul Selvan	Chief Financial Officer
3.	P. Sujatha	Company Secretary and Compliance Officer

Relationship with other Key Managerial Personnel

None of our Key Managerial Personnel are related to each other.

Interests of Key Managerial Personnel

Except to the extent of remuneration or benefits to which they are entitled to as per their terms of appointment and reimbursement of expenses incurred by them and to the extent of the Equity Shares held by them or their dependents in our Company, if any, or any stock options held by them and any dividend payable to them and other distributions in respect of such Equity Shares.

Payment or Benefit to Officers of our Company

Nil

Shareholding of our Company's Key Managerial Personnel

The following table sets forth the shareholding of our key managerial personnel as on the date of this Draft Shelf Prospectus

Name	Number of	Percent of
	Equity Shares	Total Number of Outstanding Equity Shares (in %)
Ravindra Kumar Kundu	1,71,885	0.02
D. Arulselvan	66,600	0.01
P. Sujatha	94,635	0.01

Related Party Transactions

For details in relation to the related party transactions entered by our Company during the last three financial years, refer to the chapter "*Related Party Transactions*" on page 240.

Corporate Governance

Our Company believes that good corporate governance is an important constituent in enhancing stakeholder value. Our Company has in place processes and systems whereby it complies with the requirements to the corporate governance provided in SEBI Listing Regulations and the applicable RBI Guidelines. The corporate governance framework is based on an effective independent Board, separation of the supervisory role of the Board from the executive management team and constitution of the committees of the Board, as required under applicable law. In compliance with the requirements of the SEBI Listing Regulations, our Board consists of five Independent Directors, which includes one woman director. Our Company is in compliance with the requirements of applicable regulations, including the SEBI Listing Regulations, the Companies Act, 2013 and the RBI Regulations, in respect of corporate governance, including constitution of our Board and committees thereof.

Committees of the Board of Directors

Our Board has constituted various committees, which function in accordance with the relevant provisions of the Companies Act, 2013, and the SEBI Listing Regulations. These are: (i) Audit Committee; (ii) Nomination and Remuneration Committee; (iii) Stakeholders' Relationship Committee; (iv) Corporate Social Responsibility Committee; and (v) Risk Management Committee.

The following table sets forth the members of the aforesaid committees as of the date of this Draft Shelf Prospectus:

Committee	Members
Audit Committee	Ramesh Rajan Natarajan (<i>Chairman</i>), Bhama Krishnamurthy, Anand Kumar and M A M
	Arunachalam
Nomination and Remuneration Committee	Anand Kumar (Chairman), Vellayan Subbiah and Ramesh Rajan Natarajan
Stakeholders Relationship Committee	M A M Arunachalam (Chairman), Rohan Verma and Ravindra Kumar Kundu
Corporate Social Responsibility Committee	Vellayan Subbiah (<i>Chairman</i>), M A M Arunachalam and Bhama Krishnamurthy
Risk Management Committee	Bhama Krishnamurthy (Chairperson), Ramesh Rajan Natarajan, M A M Arunachalam,
	Bharath Vasudevan and Ravindra Kumar Kundu

In addition to the above mentioned committees, the other committees constituted by our Board of Directors are: (i) Debenture Committee; (ii) Asset Liability Management Committee, (iii) IT Strategy Committee, and (iv) Business Committee.

OUR PROMOTER

Collectively, Cholamandalam Financial Holdings Limited, Ambadi Investments Limited, M V Subbiah, M A Alagappan, A Vellayan, A Venkatachalam, M M Murugappan, M M Venkatachalam, M A M Arunachalam, S Vellayan, Arun Alagappan, M M Veerappan, V Narayanan, V Arunachalam, M M Muthiah, M V Muthiah, Arun Venkatachalam, M V Subramanian, M V Murugappan HUF, M V Subbiah HUF, M A Alagappan HUF, A Vellayan HUF, A Venkatachalam HUF, M M Murugappan HUF, M M Arunachalam HUF, M M Wenkatachalam HUF, M M Muthiah HUF, A M M Arunachalam HUF, Murugappa & Sons (M V Subbiah, M A Alagappan & M M Murugappan hold shares on behalf of the firm) Tube Investments of India Limited, New Ambadi Estates Private Limited, Coromandel International Limited, Ambadi Enterprises Limited, Carborundum Universal Limited, E.I.D. Parry (India) Limited, M A Alagappan (holds shares on behalf of Kadamane Estates).

Details of our Corporate Promoters

a. Cholamandalam Financial Holdings Limited

Registered office: 234, Dare House, NSC Bose Road, Chennai, Tamil Nadu, 600 001

Date of Incorporation: September 9, 1949

Corporate Identification Number: L65100TN1949PLC002905

PAN: AAACT1249H

Profile:

Cholamandalam Financial Holdings Limited was originally incorporated on September 9, 1949 as a company limited by shares under the Companies Act, 1913.

Cholamandalam Financial Holdings Limited is registered with the Reserve Bank of India as a Non-Deposit taking Systemically Important – Core Investment Company and is engaged in the business of holding investments in group entities.

Special achievements: NA

The following table sets forth details of the directors of Cholamandalam Financial Holdings Limited as on the date of this Draft Shelf Prospectus:

Sr. No.	Name	Designation
1.	M M Murugappan	Chairman
2.	K Balasubramanian	Non-Executive - Independent Director
3.	B Ramaratnam	Non-Executive - Independent Director
4.	Vasudha Sundararaman	Non-Executive - Independent Director
5.	Sridharan Rangarajan	Non-Executive Director
6.	Vellayan Subbiah	Non-Executive Director

b. Tube Investments of India Limited

Registered office: 234, Dare House, N S C Bose Road, Chennai, Tamil Nadu, 600 001

Date of Incorporation: October 6, 2008

Corporate Identification Number: L35100TN2008PLC069496

PAN: AADCT1398N

Profile:

Tube Investments of India Limited was originally incorporated on October 6, 2008 as a company limited by shares under the Companies Act, 1956.

Tube Investments of India Limited is engaged in the business of manufacturing of precision steel tubes and strips, automotive, industrial chains, car door frames and bicycles.

Special achievements: NA

The following table sets forth details of the directors of Tube Investments of India Limited as on the date of this Draft Shelf Prospectus:

S. No.	Name	Designation
1.	M A M Arunachalam	Executive Chairman

S. No.	Name	Designation
2.	Vellayan Subbiah	Executive Vice Chairman
3.	Mukesh Ahuja	Managing Director
4.	Srinivasan Karisathan Rangaswamy	President & Whole-time Director
5.	Sanjaya Shyam Johri	Independent Non-Executive Director
6.	Anand Kumar	Independent Non-Executive Director
7.	Sasikala Varadachari	Independent Non-Executive Director
8.	Tejpreet Singh Chopra	Independent Non-Executive Director

c. New Ambadi Estates Private Limited

Registered office: Parry House, 5th Floor 43, Moore Street, Chennai, Tamil Nadu 600 001

Date of Incorporation: January 31, 2008

Corporate Identification Number: U65990TN2008PTC066257

PAN: AACCN7098Q

Profile:

New Ambadi Estates Private Limited is a private limited company incorporated on January 31, 2008 under Companies Act. 1956.

New Ambadi Estates Private Limited is engaged in the business of cultivation of rubber and to produce value added products from rubber latex processing.

Special achievements: NA

The following table sets forth details of the directors of New Ambadi Estates Private Limited as on the date of this Draft Shelf Prospectus:

S. No.	Name	Designation
1.	M M Venkatachalam	Director
2.	M A M Arunachalam	Director
3.	Udayakumar Samuel	Director
4.	V Arunachalam	Director

d. Coromandel International Limited

Registered office: 1-2-10, Sardar Patel Road, Secunderabad, Andhra Pradesh, 500 003

Date of Incorporation: October 16, 1961

Corporate Identification Number: L24120TG1961PLC000892

PAN: AAACC7852K

Profile:

Coromandel International Limited was originally incorporated on October 16, 1961 as a public limited company under the Companies Act, 1956.

Coromandel International Limited is engaged in the business of providing agri-solutions, offering diverse products and services across the farming value chain. We have diversified our offerings to emerge as a complete farm solutions provider, offering seeding to harvesting solutions. We offer plant nutrients and crop protection solutions including fertiliser, crop protection, bio-pesticides, specialty nutrients and organic fertiliser. We also operate a network of around 750 rural retail outlets across Andhra Pradesh, Telangana and Karnataka offering products and farming services including crop advisory, soil testing and farm mechanization to around three million farmers through our Gromor stores.

Special achievements: NA

The following table sets forth details of the directors of Coromandel International Limited as on the date of this Draft Shelf Prospectus:

S. No.	Name	Designation
1.	A Vellayan	Non-Executive - Chairman
2.	Arun Alagappan	Executive Vice Chairman
3.	Aruna B Advani	Independent Director
4.	R Nagarajan	Independent Director

S. No.	Name	Designation
5.	Sumit Bose	Independent Director
6.	K V Parameshwar	Independent Director
7.	M M Venkatachalam	Non-Executive Director
8.	Sudarshan Venu	Independent Director
9.	Deepali Pant Joshi	Independent Director
10.	Sankarasubramanian S	Executive Director – Nutrient Business
11.	Raghuram Devarakonda	Executive Director – CPC, Bio and Retail

e. Ambadi Enterprises Limited

Registered office: Parry House 5th Floor No.43 Moore Street, Chennai, Tamil Nadu 600 001

Date of Incorporation: November 18, 1941

Corporate Identification Number: U65991TN1941PLC001437

PAN: AAACA6374J

Profile:

Ambadi Enterprises Limited was originally incorporated as a company limited by shares on November 18, 1941 under Companies Act, 1913.

Ambadi Enterprises Limited is engaged in the business of providing extensive line of home furnishing products.

Special achievements: NA

The following table sets forth details of the directors of Ambadi Enterprises Limited as on the date of this Draft Shelf Prospectus:

S. No.	Name	Designation
1.	A Venkatachalam	Director
2.	Arun Alagappan	Director
3.	Ramesh K B Menon	Director
4.	Deepali Pant Rajeev Joshi	Director
5.	V Arunachalam	Director
6.	Faizal Jaliwala	Director

f. Carborundum Universal Limited

Registered office: Parry House, 43 Moore Street, Chennai, Tamil Nadu, 600 001

Date of Incorporation: April 21, 1954

Corporate Identification Number: L29224TN1954PLC000318

PAN: AAACC2474P

Profile:

Carborundum Universal Limited was incorporated as company limited by shares on April 21, 1954 under Companies Act, 1913.

Carborundum Universal Limited is engaged in the business of manufacturing abrasives, electrominerals, ceramics, and other related products.

Special achievements: NA

The following table sets forth details of the directors of Carborundum Universal Limited as on the date of this Draft Shelf Prospectus:

S. No.	Name	Designation
1.	M M Murugappan	Chairman
2.	Sanjay Jayavarthanavelu	Independent Director
3.	Aroon Raman	Independent Director
4.	P S Raghavan	Independent Director
5.	Sujjain S Talwar	Independent Director
6.	Soundara Kumar	Independent Director

S. No.	Name	Designation
7.	Sridharan Rangarajan	Director- Finance and Strategy
8.	N Ananthaseshan	Managing Director

g. E I D Parry (India) Limited

Registered office: Dare House, Parry corner, Chennai, Tamil Nadu, 600 001

Date of Incorporation: September 22, 1975

Corporate Identification Number: L24211TN1975PLC006989

PAN: AAACE0702C

Profile:

E I D Parry (India) Limited was incorporated on September 22, 1975 under Companies Act, 1956 as a company limited by shares.

E I D Parry (India) Limited is engaged in the business of manufacturing of sugar, distillery and nutraceuticals.

Special achievements: NA

The following table sets forth details of the directors of E I D Parry (India) Limited as on the date of this Draft Shelf Prospectus:

S. No.	Name	Designation
1.	M M Venkatachalam	Chairman
2.	S Suresh	Managing Director
3.	Muthiah Murugappan	Whole-time Director and CEO
4.	Ramesh K B Menon	Non-Executive - Non-Independent Director
5.	Ajay B Baliga	Non-Executive - Independent Director
6.	Rca Godbole	Non-Executive - Independent Director
7.	T Krishnakumar	Non-Executive - Independent Director
8.	Sridharan Rangarajan	Non-Executive - Non-Independent Director
9.	S Durgashankar	Non-Executive - Independent Director
10.	Meghna Apparao	Non-Executive - Independent Director

h. Ambadi Investments Limited

Registered office: Parry House, 5th Floor, 43 Moore Street, Tamil Nadu, 600001

Date of Incorporation: May 6, 1942

Corporate Identification Number: U65993TN1942PLC003659

PAN: AAACN1078J

Profile:

Ambadi Investments Limited was originally incorporated on May 6, 1942 as a private limited company under the Companies Act, 1913.

Ambadi Investments Limited is a Core Investment Company (CIC) registered with RBI that is primarily engaged in the business of holding investments in its subsidiaries and other group companies. It carries out only such activities as are permitted under the directions issued by RBI for CICs, as amended from time to time.

Special achievements: NA

The following table sets forth details of the directors of Ambadi Investments Limited as on the date of this Draft Shelf Prospectus:

S. No.	Name	Designation
1.	M A Alagappan	Non- Independent Director
2.	P Nagarajan	Independent Director
3.	A Vellayan	Non- Independent Director
4.	M M Venkatachalam	Non- Independent Director
5.	M M Murugappan	Non- Independent Director
6.	M A M Arunachalam	Non- Independent Director
7.	P R Ravi	Independent Director

	S. No.	Name	Designation
I	8.	Vellayan Subbiah	Non- Independent Director

i. Kadamane Estates

Registered office: No.10 Ward No.115, Sitharanjan Road, Cenetoph Road II St., Teynampet, Chennai 600018

Date of Incorporation: September 6, 1968

LLP Identification Number: NA

PAN: AABFK9112E

Profile:

Kadamane Estates is engaged in the business of plantation.

Special achievements: NA

The following table sets forth details of the partners of Kadamane Estates as on the date of this Draft Shelf Prospectus:

S. No.	Name	Designation
1.	M A Alagappan HUF	Partner
2.	M V Subbiah HUF	Partner
3.	A Vellayan-Individual	Partner
4.	M M Murugappan HUF	Partner
5.	M M Venkatachalam HUF	Partner
6.	A Venkatachalam HUF	Partner
7.	M A M Arunachalam	Partner
8.	Vellayan Subbiah	Partner
9.	Arun Alagappan	Partner
10.	V Arunachalam	Partner
11.	V Narayanan	Partner
12.	Arun Venkatachalam	Partner
13.	New Ambadi Estates Private Limited	Partner

j. Murugappa & Sons

Registered office: No. 3, (Old. No. 2), Sriram Nagar, North Street, Alwarpet, Chennai 600 018

Date of Incorporation: June 27, 1933

LLP Identification Number: NA

PAN: AAAFM6931A

Profile:

Murugappa & Sons is a registered under Section 58(1) of the Indian Partnership Act, 1932.

Murugappa & Sons is engaged in the business of investment in securities.

Special achievements: NA

The following table sets forth details of the partners of Murugappa & Sons as on the date of this Draft Shelf Prospectus:

Sr. No.	Name	Designation
1.	M V Subbiah	Partner
2.	M A Alagappan	Partner
3.	M M Murugappan	Partner

Details of our HUF Promoters

k. M V Subbiah HUF

Registered office: Old No 10 New No 22, Boat Club Road, Raja Annamalaipuram, Chennai 600 028

Date of formation: September 6, 1957

PAN: AALHS2276M

Profile:

M V Subbiah HUF does not have any other ventures.

The following table sets forth details of the members of M V Subbiah HUF as on the date of this Draft Shelf Prospectus:

Sr. No.	Name	Designation	Relationship with Karta
1.	M V Subbiah	Karta	Self
2.	M V Seetha Subbiah	Member	Spouse
3.	S Vellayan	Member	Son
4.	Valli Subbiah	Member	Daughter

I. A M M Arunachalam HUF

Registered office: No.10, Chittaranjan Road, Teynampet, Chennai 600 018

Date of formation: January 1, 1957

PAN: AAJHA4238H

Profile:

A M M Arunachalam HUF does not have any other ventures.

The following table sets forth details of the members of A M M Arunachalam HUF as on the date of this Draft Shelf Prospectus:

Sr. No.	Name	Designation	Relationship with Karta
1.	M A Alagappan	Karta	Self
2.	M A M Arunachalam	Member	Uncle

m. MA Alagappan HUF

Registered office: No.17, Chittaranjan Road, Teynampet, Chennai 600 018

Date of formation: April 4, 1969

PAN: AADHA5809A

Profile:

M A Alagappan HUF does not have any other ventures.

The following table sets forth details of the members of M A Alagappan HUF as on the date of this Draft Shelf Prospectus:

Sr. No.	Name	Designation	Relationship with Karta
1.	M A Alagappan	Karta	Self
2.	Arun Alagappan	Member	Son
3.	A A Alagammai	Member	Spouse

n. A Vellayan HUF

Registered office: No.5 Ambadi Road, Kotturpuram, Chennai 600 085

Date of formation: December 15, 1977

PAN: AAAHV2590Q

Profile:

A Vellayan HUF does not have any other ventures.

The following table sets forth details of the members of A Vellayan HUF as on the date of this Draft Shelf Prospectus:

Sr. No.	Name	Designation	Relationship with Karta
1.	A Vellayan	Karta	Self
2.	V Arunachalam	Member	Son
3.	V Narayanan	Member	Son
4.	Lalitha Vellayan	Member	Spouse

o. M M Muthiah HUF

Registered office: Coromandel House, Old No.12, New No.14, Boat Club Road, Chennai 600 028

Date of formation: April 26, 1951

PAN: AAAHM1999J

Profile:

M M Muthiah HUF does not have any other ventures.

The following table sets forth details of the members of M M Muthiah HUF as on the date of this Draft Shelf Prospectus:

Sr. No.	Name	Designation	Relationship with Karta
1.	M M Murugappan	Karta	Self
2.	M M Seethalakshmi	Member	Mother
3.	M M Venkatachalam	Member	Brother

p. M M Murugappan HUF

Registered office: Parry House, No.43, Moore Street, Parry's Corner, Chennai, 600 001

Date of formation: September 9, 1979

PAN: AAAHM2016G

Profile:

M M Murugappan HUF does not have any other ventures.

The following table sets forth details of the members of M M Murugappan HUF as on the date of this Draft Shelf Prospectus:

Sr. No.	Name	Designation	Relationship with Karta
1.	M M Murugappan	Karta	Self
2.	Meenakshi Murugappan	Member	Spouse
3.	M M Muthiah	Member	Son
4.	M M Veerappan	Member	Son

q. MAM Arunachalam HUF

Registered office: New No.9, Old No.4 Chittaranjan Road, Teynampet, Chennai 600 018

Date of formation: July 1, 1963

PAN: AAAHM1997G

Profile:

M A M Arunachalam HUF does not have any other ventures.

The following table sets forth details of the members of M A M Arunachalam HUF as on the date of this Draft Shelf Prospectus:

Sr. No.	Name	Designation	Relationship with Karta
1.	M A M Arunachalam	Karta	Self
2.	A M Meyyammai	Member	Mother

r. MV Murugappan HUF

Registered office: New No.8/1, Boat Club Road, R.A.Puram, Chennai 600 028

Date of formation: August 23, 1957

PAN: AAFHM9112E

Profile:

M V Murugappan HUF does not have any other ventures.

The following table sets forth details of the members of M V Murugappan HUF as on the date of this Draft Shelf Prospectus:

Sr. No.	Name	Designation	Relationship with Karta
1.	Valli Arunachalam	Karta	Self
2.	Vellachi Murugappan	Member	Sister

s. M M Venkatachalam HUF

Registered office: No.10, Valliammai Achi Road, Kotturpuram, Chennai 600 085

Date of formation: June 9, 1986

PAN: AAAHM1996H

Profile:

M M Venkatachalam HUF does not have any other ventures.

The following table sets forth details of the members of M M Venkatachalam HUF as on the date of this Draft Shelf Prospectus:

Sr. No.	Name	Designation	Relationship with Karta
1.	M M Venkatachalam	Karta	Self
2.	Lakshmi Venkatachalam	Member	Spouse
3.	M V Muthiah	Member	Son
4.	M V Subramanian	Member	Son

t. A Venkatachalam HUF

Registered office: No.3/1, Bishops Garden, Greenways Road, Greenways Road, Chennai 600 028

Date of formation: November 27, 1988

PAN: AABHA5481L

Profile:

A Venkatachalam HUF does not have any other ventures.

The following table sets forth details of the members of A Venkatachalam HUF as on the date of this Draft Shelf Prospectus:

Sr. No.	Name	Designation	Relationship with Karta
1.	A Venkatachalam	Karta	Self
2.	Arun Venkatachalam	Member	Son
3.	Meyyammai Venkatachalam	Member	Spouse

Confirmation for the Corporate and HUF Promoters

Our Company confirms that the PAN and bank account number of our Corporate and HUF Promoters will be submitted to the Stock Exchanges at the time of filing of this Draft Shelf Prospectus with the Stock Exchanges.

Details of our Individual Promoters

SN Promoter Profile

1.



Name: M A M Arunachalam

Date of birth and age: June 18,1967, aged 55 years

Permanent account number: AACPA9626N

Address, Directorships and Profile:

For his address, directorships, and profile refer to "Our Management" on page 181.

Special achievements: Nil

Other than the entities forming Subsidiaries, Group Companies and Murugappa group, M A

M Arunachalam is not involved in any other ventures.

2.



Name: Arun Alagappan

Date of birth and age: July 19, 1976, aged 46 years

Address: No.10, Chittaranjan Road, Teynampet, Chennai 600 018

Permanent account number: AACPA9627P

Directorships:

1. Coromandel International Limited

2. Lakshmi Machine Works Limited

3. Ambadi Enterprises Limited

4. M.A. Alagappan Holdings Private Limited

5. Southern India Chamber of Commerce & Industry

6. Madras Race Club

7. Yanmar Coromandel Agrisolutions Private Limited

8. Parry Murray & Company Limited

9. Thirumalai Chemicals Limited

Special achievements: Nil

Profile:

He holds a bachelor's degree in commerce from the University of Madras and completed the president/management program from Harvard Business School at Boston, USA. He has started his career with GE Capital Services India in 1997. Subsequently he joined the Murugappa group in 1999 in Parryware, part of E.I.D Parry (India) Limited. Between 2005 to 2017, he served in Tube Investments of India Limited heading various divisions and functions including as the President & Business Head of TI Cycles. In August 2017, was appointed as Executive Director of Cholamandalam Investment and Finance Company Limited and subsequently as the Managing Director in November 2019. He held this position until February 14, 2021, prior to joining Coromandel International Limited. He is acknowledged as a thought leader in the Bicycle Industry and the NBFC Industry.

Other than the entities forming Subsidiaries, Group Companies and Murugappa group, Arun Alagappan is not involved in any other ventures.

Name: M A Alagappan

Date of birth and age: December 6, 1943, aged 79 years

Address: 10 Chittaranjan, Road, Teynampet, Chennai - 600018

Permanent account number: AACPA9628C

Directorships:

1. AVT Natural Products Limited





SN **Promoter Promoter Profile**

- 2. Ambadi Investments Limited
- 3. M A Alagappan Holdings Private Limited
- 4. Rentasset Initiatives Private Limited
- 5. Murugappa Educational and Medical Foundation
- 6 AR Lakshmi Achi Trust

Special achievements: Awarded Doctorate by Alumni Association of University of Aston in Birmingham, United Kingdom

Profile:

He holds a bachelor's degree in commerce and has undergone a course in management studies in the University of Aston in Birmingham, United Kingdom. He was the executive chairman of Murugappa group and was associated with the company since its inception in various capacities including as vice chairman & managing director between 1994-99 and as chairman between 2001-2006 and 2008-2010.

Other than the entities forming part of the Promoter Group, Subsidiaries, Group Companies and Murugappa group, M A Alagappan's other venture includes his role as the Honarary Council of Hungary for South India.

Name: A Vellayan

Date of birth and age: January 9, 1953, aged 70 years

Address: No.5, Ambadi Road, Kotturpuram, Chennai 600 085

Permanent account number: AACPV2231L

Directorships:

- 1 Coromandel International Limited
- 2.. Indian Institute of Management, Kozhikode
- 3. Roca Bathroom Products Private Limited
- 4. Ambadi Investments Limited
- 5. AMM Foundation
- Kanoria Chemicals & Industries Limited

Special achievements: Nil

Profile:

He holds a bachelor's degree in commerce from Shri Ram College of Commerce, New Delhi and a diploma in industrial administration from Aston University, United Kingdom. He also holds a master's degree in business studies from University of Warwick Business School, United Kingdom. He has been conferred Doctor of Science (Honoris Causa) by Aston University, UK. He has experience in fertilisers business, general management and financial planning. He has held various positions in the Murugappa group in the past.

Other than the entities forming part of the Promoter Group, Subsidiaries, Group Companies and Murugappa group, A Vellayan is not involved in any other ventures.

Name: M M Murugappan

Date of birth and age: November 12, 1955, aged 67 years

Address: Coromandel House, New No.14 (Old No.12), Boat Club Road, Chennai - 600 028

Permanent account number: AAGPM1775L

Directorships:

1. Carborundum Universal Limited

4.



SN	Promoter		Promoter Profile
		2.	Cholamandalam Financial Holdings Limited

- 3.
- Cholamandalam MS General Insurance Company Limited
- 4. Volzhsky Abrasive Works, Russia
- 5. M M Muthiah Research Foundation
- Ambadi Investments Limited 6.
- 7. Murugappa Water Technology and Solutions Private Limited
- 8. Idea Lab (India) Private Limited
- 9. Cyient Limited
- 10. IIT Madras Research Park
- 11. Chennai Willingdon Corporate Foundation
- 12 Carsons Cumberbatch PLC

Special achievements: He has played a pivotal role in transforming Carborundum Universal Limited into an international company and his strategic approach towards business partnerships with global leaders has been one of the key factors contributing to Carborundum Universal Limited consistent growth, internationally.

Profile:

He holds a master's degree in chemicals engineering from the University of Michigan, USA. He was the executive chairman of Murugappa group. He has over 43 years of experience in the diverse areas including strategy, planning, governance, technology, management and leadership. He was elected as a fellow of the Indian Ceramic Society and is also a member of the American Institute of Chemical Engineers, Indian Institute of Chemical Engineers, Plastics & Rubber Institute. He is a trustee of the Murugappa group's CSR arm – AMM Foundation.

Other than the entities forming part of the Promoter Group, Subsidiaries, Group Companies and Murugappa group, M M Murugappan is not involved in any other ventures.

Name: A Venkatachalam

Date of birth and age: September 5, 1961, aged 61 years

Address: No 3 Bishop Garden, Greenways Road, R.A. Puram, Chennai – 600 028

Permanent account number: ACFPV9601D

Directorships:

- 1. Growx Projects LLP
- 2. Murugappa Water Technology and Solutions Private Limited
- 3. Murugappa Educational and Medical Foundation
- 4. Ambadi Enterprises Limited
- 5. Parry Enterprises India Limited

Special achievements: Nil

Profile:

He holds a bachelor's degree from Gallaudet University, Washington, D.C, U.S.A. Has work experience in various companies of Murugappa group of over 32 years.

Other than the entities forming part of the Promoter Group, Subsidiaries, Group Companies and Murugappa group, A Venkatachalam is not involved in any other ventures.





SN Promoter

7.



Name: S Vellayan

Date of birth and age: August 7, 1969, aged 53 years

Permanent account number: AADPV8920B

Address, Directorships and Profile:

For his address, directorships, and profile refer to "Our Management" on page 181.

Special achievements: Recipient of the Extraordinary Entrepreneur of the Year - TiECON 2014 Award

Promoter Profile

Other than the entities forming part of the Promoter Group, Subsidiaries, Group Companies and Murugappa group, S Vellayan is not involved in any other ventures.

8.



Name: V Narayanan

Date of birth and age: February 7, 1986, aged 37 years

Address: 9/5 Ambadi Road, Kotturpuram, Chennai – 600 085

Permanent account number: ADPPN2527F

Directorships:

Coromandel SQM Private Ltd.

2. Southern Indian Chamber of Commerce & Industry

Special achievements: He has independently developed the organic and waste management business in Coromandel International Limited. He promotes the specialty nutrients required for Indian soils through Coromandel International Limited's specialty nutrients division.

Profile:

He holds a bachelor's degree in law. He has previously held the positions KPMG, Europe.

Other than the entities forming part of the Promoter Group, V Narayanan is not involved in any other ventures.

Name: V Arunachalam

Date of birth and age: June 20, 1981, aged 41 years

Address: 9/5 Ambadi Road, Kotturpuram, Chennai 600 085

Permanent account number: ADWPA5110C

Directorships:

1. Ambadi Enterprises Limited

2. New Ambadi Estates Private Limited

Special achievements: Nil

Profile:

He holds a bachelor's degree in commerce from Loyola College and Msc. in accounting and finance from Lancaster University, United Kingdom specializing in financial analysis and liquidity evaluation. Has 13 years of experience in Murugappa group. He has worked in DBS Asset Management, Singapore and in Karma Capital Advisors. He has also been an Assistant General Manager at EID Parry India Limited. He then moved to our Company as an Assistant Vice President. In April 2013, he moved to Cholamandalam MS General Insurance Limited as Deputy Chief Investment Officer. He has been Head-CSPD at Coromandel International since October 2020.

Other than the entities forming part of the Promoter Group, Subsidiaries, Group Companies and Murugappa group, V Arunachalam is not involved in any other ventures.





10.



Name: Arun Venkatachalam

Date of birth and age: November 11, 1989, aged 33 years

Address: No 3, Bishop Garden, Off. Greenways Road, R A Puram Chennai 600 028

Permanent account number: AGIPV4181B

Directorships:

- 1. Payswiff Technologies Private Limited
- 2. Payswiff Solutions Private Limited
- 3. Payswiff Services Limited

Special achievements: Awarded Forbes 30 Under 30 - Asia Edition 2018 (Venture Capital & Finance)

Profile: He holds a master's degree in business administration from London Business School. He has professional experience in financial services from Enam Securities, Lazard India & Habrok Capital (London). Presently, he is part of the senior leadership at CG Power and Industrial Solutions Limited. He is also an early-stage investor in Indian technology startups in domains such as, fintech, B2B, market places and SaaS.

Other than the entities forming part of the Promoter Group, Subsidiaries, Group Companies and Murugappa group, Arun Venkatachalam is not involved in any other ventures.

Name: M M Venkatachalam

Date of birth and age: November 24, 1958, aged 64 years

Address: No. 10 (Old No.20/1), Valliammai Achi Road, Kotturpuram, Chennai - 600085

Permanent account number: AACPV2232K

Directorships:

- 1. E.I.D Parry (India) Limited
- 2. Coromandel International Limited
- 3. The Ramco Cements Limited
- Ramco Systems Limited
- 5. Coromandel Engineering Company Limited
- 6. USV Private Limited
- 7. Alampara Hotels And Resorts Private limited
- 8. New Ambadi Estates Private Limited
- 9. Ambadi Investments Limited
- 10. Parry Agro Industries Limited
- 11. M M Muthiah Sons Private Limited
- 12. M M Muthiah Research Foundation
- 13. Ootacamund Club

Special achievements: Nil

Profile:

He holds a graduate degree in agriculture and holds a master's degree in business administration from George Washington University, USA. He has held senior positions in the Murugappa group over a span of two and a half decades and he is the chairman of EID Parry



SN Promoter Profile

(India) Limited, Parry Agro Industries Limited and also serves on the boards of Ramco Cements Limited, Ramco Systems Limited, Coromandel Engineering Company.

Other than the entities forming part of the Promoter Group, Subsidiaries, Group Companies and Murugappa group, M M Venkatachalam is not involved in any other ventures.

12.



Name: M V Subbiah

Date of birth and age: February 2, 1939, aged 84 years

Address: No.22, Boat Club Road, Chennai - 600 028

Permanent account number: ABBPS0231K

Directorships: Nil

Special achievements: Is a recipient of many awards and accolades including the National HRD Award in 1988, the Distinguished Family Business Award for Murugappa family from IMD Lausanne in 2001, the JRD Tata Business Leadership Award in 2002, and honorary doctorate from Birmingham University (UK) in 2011. In 2012, he was conferred with the Padma Bhushan by the President of India.

Profile:

He is a third-generation member and former chairman of Murugappa group. Retired in January 2004 after working for 43 years in the family business. He has played an active role in transforming a number of group companies such as Carborundum Universal Limited, T.I. Cycles, and EID Parry India Limited.

Other than the entities forming part of the Promoter Group, Subsidiaries, Group Companies and Murugappa group, M V Subbiah is not involved in any other ventures.

13.



Name: M M Veerappan

Date of birth and age: March 3, 1987, aged 35 years

Address: Coromandel House, New No.14 (Old No.12), Boat Club Road, Chennai - 600 028

Permanent account number: ADZPV6217A

Directorships: Nil

Special achievements: Nil

Profile:

He holds a bachelor's degree in BA psychology, sociology and economics. He has over 11 years of experience in media and broadcasting. He is also the founder of Coromandel Productions Limited. Has worked with NDTV, Hindu, India and IMG Worldwide Singapore.

Other than the entities forming part of the Promoter Group, Subsidiaries, Group Companies and Murugappa group, M M Veerappan is not involved in any other ventures.

14.



Name: M M Muthiah

Date of birth and age: September 17, 1983, aged 39 years

Address: Coromandel House, New No.14 (Old No.12), Boat Club Road, Chennai – 600 028

Permanent account number: AHEPM0936C

Directorships:

- 1. Mahindra And Mahindra Limited;
- 2. E.I.D Parry (India) Limited;
- 3. Murugappa Morgan Thermal Ceramics Limited
- Algavista Greentech Private Limited

Special achievements: Nil

SN Promoter Profile

Profile:

He holds a bachelor's degree in management sciences from University of Warwick (Warwick Business School) and a master's degree in business administration from London Business School. He has work experience of over 15 years in a VARIOUS areas such as brand management, general management, financial planning & analysis, strategy, sales and marketing. For over a decade now, he has been working with start-ups and micro venture capital funds in the areas of SaaS, e-commerce, deep tech & consumer. He joined Carborundum Universal Limited in 2007, where he has handled the company's trading operations in North America and has also been the head of its wear ceramics business. He has also been Head - Nutraceuticals Business of the Murugappa group flagship – E.I.D.- Parry (India) Limited in 2015. In 2020 took charge as the Head of Strategy for E.I.D.- Parry (India) Limited, in addition to the role as Head of the Nutraceuticals Business. Presently, he is the Whole-time Director and Chief Executive Director of EID Parry India Limited since May, 2022.

Other than the entities forming part of the Promoter Group, Subsidiaries, Group Companies and Murugappa group, M M Muthiah is not involved in any other ventures.

Name: M V Muthiah

Date of birth and age: October 5, 1987, aged 35 years

Address: 22, A-3,2nd Floor, The Park Residences, Vellayan Road, Kotturpuram, Chennai –

600 085

Permanent account number: ANPPM1691K

Directorships:

1. Social Restaurants Private Limited

2. Ceres Enterprises Private Limited

3. Murugappa Educational and Medical Foundation

4. Wendt India Limited

Special achievements: Nil

Profile:

He holds a master's degree in management. He has previously worked as an analyst at Boston Consultancy Group, account executive at Lenton group in Hong Kong. He has also been associated with Chola MS General Insurance Limited and is a director on the board of several companies including Social Restaurants Private Limited.

Other than the entities forming part of the Promoter Group, Subsidiaries, Group Companies and Murugappa group, M V Muthiah is not involved in any other ventures.

Name: M V Subramanian

Date of birth and age: August 23, 1990, aged 32 years

Address: 22, A-1, The Park Residences, Vellayan Road, Kotturpuram, Chennai - 600 085

Permanent account number: BKMPS7421J

Directorships: Ceres Enterprises Private Limited

Special achievements: Nil

Profile:

He holds a bachelor's degree in business administration from University of Bath He has worked in Royal Enfield for eight years as the marketing Manager.

Other than the entities forming part of the Promoter Group, Subsidiaries, Group Companies and Murugappa group, M V Subramanian is not involved in any other ventures.

15.



16.



Our Company confirms that the PAN, driving license number, bank account number and passport number of each Individual Promoter would be submitted to the Stock Exchanges at the time of filing of this Draft Shelf Prospectus.

Interest of our Promoters in our Company

Except as a shareholder of our Company and as stated under "Capital Structure", beginning on page 48 and as disclosed in "Related Party Transactions" on page 240, our Promoters do not have interests in our Company. Further, for details pertaining to the transactions entered into between our Promoters and Promoter Group entities and our Company, please see "Our Management - Related Party Transactions" on page 181.

Our Promoters do not have any interest in any transaction in relation to property of our Company within two years preceding the date of filing of this Draft Shelf Prospectus or any property proposed to be acquired by our Company or in any transaction with respect to the acquisition of land, construction of building or supply of machinery.

Our Promoters do not propose to subscribe to this Issue.

Our Promoters have no financial or other material interest in the Issue and no benefit / interest will accrue to our Promoters or Promoter Group out of the objects of the Issue.

Other understanding and confirmations

Our Promoters have confirmed that neither they nor its directors have been identified as Wilful Defaulters by the RBI or any other governmental authority and are not a Promoter or a whole-time directors of any such company which has been identified as a Wilful Defaulter by the RBI or any other governmental authority or which has been in default of payment of interest or repayment of principal amount in respect of debt securities issued by it to the public, if any, for a period of more than six months. Further, no members of our Promoter Group have been identified as Wilful Defaulters.

Our Promoters have not been declared as a fugitive economic offender.

No violation of securities laws has been committed by our Promoters in the past and no regulatory action before SEBI, RBI or any other regulatory authority is currently pending against our Promoters except as disclosed in section titled "Outstanding Litigations and Defaults" on page 286.

Our Corporate and HUF Promoters were not promoters and our Individual Promoters were not promoters or directors of any company which was delisted within a period of ten years preceding the date of this Draft Shelf Prospectus, in accordance with Chapter V of the SEBI Delisting Regulations.

Our Promoters and Promoter Group are not restrained or debarred or prohibited from accessing the capital markets or restrained or debarred or prohibited from buying, selling, or dealing in securities under any order or directions passed for any reasons by the SEBI or any other authority or refused listing of any of the securities issued by any such entity by any stock exchange in India or abroad and are not promoters, directors or person in control of any other company which is prohibited from accessing or operating in capital markets under any order or direction passed by SEBI or any other regulatory or governmental authority.

No benefit or interest will accrue to our Promoters out of the objects of the Issue.

Payment of benefits to our Promoters during the last three years

Other than as disclosed in "*Related Party Transactions*" on page 240, our Company has not made payment of any benefit to our Promoters during the last three years preceding the date of this Draft Shelf Prospectus.

Common pursuits of our Promoters

Other than some of our Promoters that may be involved in entities forming part of the Promoter Group, Subsidiaries, Group Companies and Murugappa group, none of our Promoter are not engaged in businesses similar to ours.

Details of Equity Shares allotted to our Promoters during the last three Fiscal Years

Except as disclosed under "Capital Structure" on page 127, our Promoters have not been allotted any Equity Shares of our Company during the last three Fiscal Years.

SECTION V: FINANCIAL INFORMATION

DISCLOSURES ON EXISTING FINANCIAL INDEBTEDNESS

. The outstanding borrowings of our Company as on December 31, 2022 (as per IND AS) are as follows:

Sr. No.	Nature of borrowings	Amount (in INR) crores
1.	Secured borrowings*	INR 80,108.80
2.	Unsecured borrowings	INR 9,196.65
Total		INR 89,305.45

^{*} The secured borrowings include the securitisation outstanding amount of INR 8,221.08 crores as on December 31, 2022

DETAILS OF BORROWINGS OF THE COMPANY, AS ON THE LATEST QUARTER ENDED, I.E., DECEMBER 31, 2022:

(a) Details of Outstanding Secured Term Loan Facilities as on last quarter end date (December 31, 2022):-

Our Company's total principal amount outstanding for secured term loans/facility from banks as on December 31, 2022 is INR 50,964.48 crores and the total amount outstanding for secured term loans/facility from banks as on December 31, 2022 (as per IND AS) is INR 51,067.66 crores. The details of the borrowings are set out below:

Sr. No.	Name of lender	Type of Facility	Amount Sanctioned (in cr.)	Principal Amount outstanding (as on December 31, 2022) (in cr.)		Security
1.	ICICI Bank (Term Loan Facility 1) Date of sanction: April 28, 2022 as amended on May 10, 2022.	Rupee Term Loan	INR 500.00	INR 500.00	be made in 8 equal	Secured by exclusive charge on standard receivables to the extent of 1.15x.
2.	ICICI Bank (Term Loan Facility 2) Date of sanction: May 25, 2022 as amended on June 09, 2022.	Rupee Term Loan	INR 1,000.00	INR 1,000.00	be made in 8 equal	Secured by exclusive charge on standard receivables to the extent of 1.15x.
3.	ICICI Bank (Term Loan Facility 3) Date of sanction: November 11, 2021, as amended on November 15, 2021 and November 18, 2021.	Rupee Term Loan	INR 500.00	INR 500.00	be made in 8 equal	Secured by exclusive charge on standard receivables to the extent of 1.15x.
4.	ICICI Bank (Term Loan Facility 4) Date of sanction: November 11, 2021, as amended on November 15, 2021 and November 18, 2021.	Rupee Term Loan	INR 500.00	INR 500.00	be made in 8 equal	Secured by exclusive charge on standard receivables to the extent of 1.15x.
5.	ICICI Bank (Term Loan Facility 5) Date of sanction: December 18, 2019 as amended on February 4, 2020.	Rupee Term Loan	INR 600.00	INR 150.00	annual instalments with	receivables to the extent of 1.15 times on the facility outstanding.

Sr. No.	Name of lender	Type of Facility	Amount Sanctioned (in cr.)	Principal Amount outstanding (as on December 31, 2022) (in cr.)		Security
					disbursement.	
	ICICI Bank (Term Loan Facility 6) Date of sanction: February 16, 2021.	Rupee Term Loan	INR 1,000.00	INR 625.00	Principal repayment will be made in 8 equal quarterly instalments with the first repayment commencing from the last date of the 15 th month from the date of disbursement.	receivables to the extent of 1.15 times on the facility outstanding.
	Indian Bank (Term Loan Facility 1) Date of sanction: December 23, 2022.	Rupee Term Loan	INR 500.00	INR 500.00	be made in 20 quarterly instalments starting from the 3rd month following the date of the drawdown	Specific charge on standard receivables/book debts. List of book debts to be submitted to the bank on quarterly basis duly certified by chartered accountant. Security cover of 1.15x to be maintained.
	Indian Bank (Term Loan Facility 2) Date of sanction: September 26, 2022.	Rupee Term Loan	INR 1,000.00	INR 950.00	be made in 20 quarterly instalments starting from the 3rd month following the date of drawdown of each tranche. There shall be a total of 20 instalments. Repayment	(excluding standard receivables/book debts overdue beyond 90 days). List of book debts to be submitted to the bank on quarterly basis certified by chartered accountant. Security cover of 1.15x to be maintained.
	Indian Bank (Term Loan Facility 3) Date of sanction: January 07, 2021	Rupee Term Loan	INR 500.00	INR 333.33	be made in 9 equal half yearly instalments with first instalment commencing from the end of 9 th month from the date of first drawdown.	Specific charge on standard loan receivables/book debts. List of loan receivables to be submitted to the bank on a quarterly basis, duly certified by the chartered accountant. Security cover of 1.15x of the loan amount to be maintained.
	Indian Bank (Term Loan Facility 4) Date of sanction: March 26, 2019.	Loan	INR 1,000.00	INR 300.00	Principal repayment will be made in 10 equal half yearly instalments repayable in 5 years. Interest to be serviced as and when charged. Repayment commenced in September 2019.	receivables under loans advanced by the Company (both present and future) in the shape documents entered into between the

Sr. No.	Name of lender	Type of Facility	Amount Sanctioned (in cr.)	Principal Amount outstanding	Repayment Date / Schedule	Security
				(as on December 31, 2022) (in cr.)		
	Indian Bank (Term Loan Facility 5) Date of sanction: March 24, 2020.	Rupee Term Loan	INR 1,000.00	INR 500.00	with the first instalment commencing from the end of 6th month from	purchase standard receivables/book debts. List of book debts to be submitted to the bank on quarterly basis duly certified by chartered accountant. Security cover of 1.15x to be maintained.
	Indian Bank (Term Loan Facility 6) Date of sanction: June 14, 2019.	Rupee Term Loan	INR 500.00	INR 150.00	be made in 10 equal half yearly instalments with	
	Kotak Mahindra Bank (Term Loan Facility 1) Date of sanction: March 29, 2022.		INR 100.00	INR 85.00	instalments starting from the first instalment due at the end of 3rd month of	Exclusive charge on the receivables qualifying for PSL-Agri benefit under loans advanced by the Company (both present and future) in the shape of documents entered into between the Company and their borrower as well as other type of accruals arising from loan agreements (both present and future) entered into by the Company and their borrower while maintaining a margin of 1.15 times of the facility outstanding on present and future loan receivables of the Company throughout the tenor of the term loan.
	Kotak Mahindra Bank (Term Loan Facility 2) Date of sanction: November 19, 2021 as amended on December 08, 2021.		INR 100.00	INR 75.00	be made in 16 quarterly instalments starting from the end of 3 rd month of disbursement of each tranche within a period of	Pari Passu charge on the receivables under loans advanced by the Company (both present and future) in the shape of documents entered into between the Company and their borrower as well as other type of accruals arising from loan agreements (both present and future) entered into by the Company and their borrower while maintaining a margin of 1.15 times of the facility outstanding on present and future loan receivables of the Company throughout the tenor of the term loan.
	Kotak Mahindra Bank (Term Loan Facility 3)		INR 100.00	INR 75.00	instalments starting from	Exclusive charge on the receivables qualifying for PSL-Agri benefit under loans advanced by the Company

Sr. No.	Name of lender	Type of Facility	Amount Sanctioned (in cr.)	Principal Amount outstanding	Repayment Date / Schedule	Security
			(111 C1.)	(as on December 31, 2022) (in cr.)		
	Date of sanction: September 29, 2021 as amended on December 08, 2021.				tranche within a period of 60 months from the date of first disbursement.	(both present and future) in the shape of documents entered into between the Company and their borrower as well as other type of accruals arising from Loan Agreements (both present and future) entered into by the Company and their borrower while maintaining a margin of 1.15 times of the facility outstanding on present and future loan receivables of the Company throughout the tenor of the term loan.
	Kotak Mahindra Bank (Term Loan Facility 4) Date of sanction: September 28, 2020.		INR 250.00	INR 107.14	be made in 14 quarterly instalments starting from the end of 3 rd month of disbursement of each tranche within a period of 42 months from the date of first disbursement.	Pari Passu charge on the receivables under loans advanced by the Company (both present and future) in the shape of documents entered into between the Company and their borrower as well as other type of accruals arising from loan agreements (both present and future) entered into by the Company and their borrower while maintaining a margin of 1.15 times of the facility outstanding on present and future loan receivables of the Company throughout the tenor of the term loan.
	Kotak Mahindra Bank (Term Loan Facility 5) Date of sanction: December 29, 2020 as amended on December 08, 2021.		INR 200.00	INR 100.00	be made in 16 quarterly instalments starting from the end of 3rd month of disbursement of each tranche within a period of 48 months from the date of first disbursement.	Pari Passu charge on the receivables under loans advanced by the Company (both present and future) in the shape of documents entered into between the Company and their borrower as well as other type of accruals arising from loan agreements (both present and future) entered into by the Company and their borrower while maintaining a margin of 1.15 times of the facility outstanding on present and future loan receivables of the Company throughout the tenor of the term loan.
18.	Punjab National Bank (Term Loan Facility 1) Date of sanction: June 27, 2022 as amended on June 28, 2022.		INR 1,000.00	INR 950.00	Crores each starting from the end date of moratorium, <i>i.e.</i> , 3	
19.	Punjab National Bank (Term Loan Facility 2) Date of sanction: March 8, 2022.		INR 1,000.00	INR 900.00	Crores each starting from the end date of moratorium, i.e., 3	

Sr. No.	Name of lender	Type of Facility	Amount Sanctioned (in cr.)	Principal Amount outstanding (as on December 31, 2022) (in cr.)		Security
					disbursement of each tranche. Interest is to be paid monthly, as and when debited.	
	Punjab National Bank (Term Loan Facility 3) Date of sanction: December 21, 2022.		INR 1,000.00	INR 1,000.00		
	Punjab National Bank (erstwhile United Bank of India) (Term Loan Facility 4) Date of sanction: June 21, 2019 and June 26, 2019.		INR 500.00	INR 300.00	Principal repayment will be made in 5 equal half yearly instalments starting from March 31, 2022. Interest is to be paid on a monthly basis.	First Pari Passu charge on the standard receivables
	Punjab National Bank (erstwhile United Bank of India) (Term Loan Facility 5) Date of sanction: December 23, 2019.	Loan	INR 200.00	INR 150.00	Principal repayment will be 4 equal half yearly instalments of INR 50 Crores each starting from the end date of the moratorium period, which is a period of 27 months from the date of first disbursement.	2. First Pari Passu charge on the standard receivables under loans advanced by the Company (both present and future) in the shape of documents entered into between the Company and their borrower as well as other type of accruals arising from loan agreements (both present and future) entered into by the Company and their borrower while maintaining a margin of 1.15x of the facility outstanding on present and future loan receivables of the Company throughout the tenor of the term loan.
23.	IDBI Bank Limited (Term Loan Facility)		INR 150.00	INR 150.00	be made in 20 quarterly instalments from the date	First and exclusive charge on the specific receivables of the company, with a minimum margin of 1.10x to be

Sr. No.	Name of lender	Type of Facility	Amount Sanctioned (in cr.)	Principal Amount outstanding (as on December	Repayment Date / Schedule	Security
				31, 2022) (in cr.)		
	Date of sanction: March 29, 2022 as amended on September 27, 2022.					maintained, in the form and manner satisfactory to the lender.
24.	MUFG Bank, Ltd. (Term Loan Facility) Date of sanction: March 29, 2021.		INR 200.00	INR 200.00	be made in the form of	1.15x coverage covering the tenor of the loan.
25.	Union Bank of India (Term Loan Facility 1) Date of sanction: December 24, 2019 as amended on February 24, 2020.		INR 500.00	INR 500.00	Principal repayment will be made in 5 equal half yearly installments of INR 100.00 Crores each commencing after moratorium period of 30 months from the date of first disbursement.	Note. 2. Letter of undertaking from the Company confirming that no
26.	Union Bank of India (Term Loan Facility 2) Date of sanction: December 29, 2020.		INR 1,000.00	INR 600.00	Principal repayment will be made in 20 quarterly installments of INR 50.00 Crores each from the date of the first disbursement.	Note. 2. Letter of undertaking
	Karnataka Bank Limited (Term Loan Facility) Date of sanction: January 31, 2022.		INR 200.00	INR 160.00	be made in 10 equal quarterly instalments of INR 20 Crores each, after a moratorium of 4	First specific charge exclusive by way of hypothecation on standard receivables of the Company with asset cover of 1.15x of the outstanding amount at any point of time.
	Karur Vysya Bank Limited (Term Loan Facility) Date of sanction: February 01, 2022 and amended on		INR 300.00	INR 300.00	be made in 4 half yearly instalments of INR 75 Crores each after a moratorium period of 24 months from the date of	unencumbered standard

Sr. No.	Name of lender	Type of Facility	Amount Sanctioned (in cr.)	Principal Amount outstanding (as on December 31, 2022) (in cr.)	Repayment Date / Schedule	Security
	February 25, 2022.				Interest is to be serviced monthly rests and as and when debited.	maintained.
29.	Mizuho Bank Limited (Term Loan Facility 1) Date of sanction: June 29, 2021.		INR 150.00	INR 150.00	(i.e., after tenor of 18	
30.	Mizuho Bank Limited (Term Loan Facility 2) Date of sanction: August 23, 2022.		INR 400.00	INR 400.00	(i.e., after tenor of 36	
31.	The South Indian Bank Ltd. (Term Loan Facility 1) Date of sanction: July 22, 2022.		INR 200.00	INR 200.00	be made in 2 yearly instalments of INR	advanced by the Company (both present and future) with
32.	The South Indian Bank Ltd. (Term Loan Facility 2) Date of sanction: November 24, 2022.		INR 100.00	INR 100.00	be made in 2 yearly instalments of INR 50.00	advanced by the Company r (both present and future) with
33.	State Bank of India (Term Loan Facility 1) Date of sanction: September 27, 2019.		INR 3,400.00	INR 1,170.00	Principal repayment will be made in 4 equal annual instalments from the date of disbursement.	Exclusive specific hypothecation charge on the receivables, present and future, arising from the loans advanced by the Company to its borrowers who qualify as Micro and Small Enterprises ("MSME") (as mentioned in the RBI Circular No. RBI/2019-20/39FIDD.CO.Plan.BC.7/04. 09.01/2019-20 dated August 13, 2019 permitting Priority Sector Lending – On Lending by Banks to NBFCs. Security cover of 1.15x to be maintained.
34.	State Bank of India (Term Loan Facility 2)		INR 1,000.00	INR 800.00		Exclusive specific hypothecation charge on the rentals/instalments receivables present and future, as well as

Sr. No.	Name of lender	Type of Facility	Amount Sanctioned (in cr.)	Principal Amount outstanding (as on December 31, 2022) (in cr.)	Repayment Date / Schedule	Security
	Date of sanction: December 27, 2021.				date of disbursement.	other types of accruals arising from specific home equity/vehicle finance agreements entered into by the Company with a minimum asset coverage of 1.15x.
35.	State Bank of India (Term Loan Facility 3) Date of sanction: November 23, 2021.		INR 2,000.00	INR 1,600.00		Exclusive specific hypothecation charge on the rentals/instalments receivables present and future, as well as other types of accruals arising from specific home equity / vehicle finance agreements entered into by the Company with a minimum asset coverage of 1.15x.
36.	State Bank of India (Term Loan Facility 4) Date of sanction: July 15, 2021 and September 15, 2021.		INR 2,000.00	INR 1,120.00	instalments each, due	Exclusive specific hypothecation charge on the rentals/instalments receivables present and future, as well as other types of accruals arising from specific home equity / vehicle finance agreements entered into by the Company with a minimum asset coverage of 1.15x.
37.	State Bank of India (Term Loan Facility 5) Date of sanction: March 31, 2022.		INR 3,000.00 ¹	INR 3,034.49 ²	instalments each, due	Exclusive specific hypothecation charge on the rentals/instalments receivables present and future, as well as other types of accruals arising from specific home equity / vehicle finance agreements entered into by the Company with a minimum asset coverage of 1.15x.
38.	Axis Bank Limited (Term Loan Facility 1) Date of sanction: September 3, 2022.		INR 1,000.00	INR 1,000.00	yearly instalments post	Exclusive charge on the standard assets portfolio of receivables with asset cover of 1.15x to be maintained at all times.
39.	Axis Bank Limited (Term Loan Facility 2) Date of sanction: June 16, 2021.		INR 1,250.00	INR 1,250.00	instalments post	Exclusive charge on the standard assets portfolio of tractor receivables with asset cover of 1.15x to be maintained at all times for INR 850.00 Crore (Tranche A).
						Exclusive charge on the standard assets portfolio of receivables (other than tractor loans) qualifying for priority sector classification with asset cover of 1.15x to be maintained at all times for INR 400.00 Crore (Tranche B).

¹ Sanction limits consists of term loan limits of INR 3,000 Crore with a sub limit as a swing option of FCNR (B) on a fully hedged basis with a door to door tenor of 1 (one) year.

² The outstanding on account of sub-limits for FCNR (B) is INR 834.49 Crore.

Sr.	Name of lender	Type of	Amount	Principal	Repayment Date /	Security
No.		Facility	Sanctioned (in cr.)	Amount outstanding (as on December 31, 2022) (in cr.)		
40.	Axis Bank Limited (Term Loan Facility 3) Date of sanction: February 11, 2022.		INR 300.00	INR 300.00	instalments post	Exclusive charge on the standard assets portfolio of MSME category assets (other than receivables from micro enterprises category) with asset cover of 1.15x to be maintained at all times.
41.	Axis Bank Limited (Term Loan Facility 4) Date of sanction: November 23, 2021.		INR 2,000.00	INR 2,000.00	instalments post	Exclusive charge on the standard assets portfolio of: (i) tractor assets; (ii) micro category assets; (iii) MSME category assets (other than receivables from micro category) with asset cover of 1.15x to be maintained at all times.
42.	Axis Bank Limited (Term Loan Facility 5) Date of sanction: August 28, 2020.		INR 750.00	INR 250.00	Principal repayment will be made in 36 months repayable in 3 equal yearly instalments.	Exclusive charge on the standard assets portfolio of receivables with asset cover of 1.15x to be maintained at all times.
43.	Axis Bank Limited (Term Loan Facility 6) Date of sanction: February 24, 2021.		INR 550.00	INR 550.00	instalments post	Exclusive charge on the standard assets portfolio of tractor receivables with asset cover of 1.15x to be maintained at all times for INR 300.00 Crore (Tranche A). Exclusive charge on the standard assets portfolio of receivables (other than tractor loans) qualifying for priority sector classification with asset cover of 1.15x to be maintained at all times for INR 250.00 Crore (Tranche B).
44.	Axis Bank Limited (Term Loan Facility 7) Date of sanction: March 5, 2021.		INR 450.00	INR 450.00	instalments post	Exclusive charge on the standard assets portfolio of tractor receivables with asset cover of 1.15x to be maintained at all times for INR 250.00 Crore (Tranche A). Exclusive charge on the standard assets portfolio of receivables (other than tractor loans) qualifying for priority sector classification with asset cover of 1.15x to be maintained at all times for INR 200.00 Crore (Tranche B).
45.	Axis Bank Limited (Term Loan Facility 8) Date of sanction: March 23, 2020.		INR 350.00	INR 350.00	single bullet instalment at	Exclusive charge on the standard assets portfolio of receivables with asset cover of 1.15x to be maintained at all times.
46.	Bank of Baroda (Term Loan Facility 1)		INR 1,500.00	INR 1,400.00	Principal repayment will be made in 60 months repayable in 20 equal	Exclusive charge on the standard loan receivables (both present and future) (excluding receivables overdue beyond 90

Sr. No.	Name of lender	Type of Facility	Amount Sanctioned	Principal Amount	Repayment Date / Schedule	Security
110.		1 ucinty	(in cr.)	outstanding (as on December 31, 2022) (in cr.)		
	Date of sanction: June 8, 2022.					
47.	Bank of Baroda (erstwhile Vijaya Bank) (Term Loan Facility 2) Date of sanction: December 21, 2018.		INR 500.00	INR 500.00	be made in 48 months repayable in single bullet	Exclusive first charge by way of hypothecation of specific receivables of standard assets of the Company. Security cover of 1.15x to be maintained. The receivables shall consist only of principal amount excluding overdue/NPA and receivables arising out of loan on second hand vehicles.
48.	Bank of Baroda (Term Loan Facility 3) Date of sanction: December 7, 2019.		INR 500.00	INR 207.90	quarterly instalment commencing from the	specific standard loan receivables of new vehicle loans and home loan (both present and future) of the Company with asset cover of 1.15x to be maintained at all
49.	Bank of Baroda (Term Loan Facility 4) Date of sanction: December 11, 2020.		INR 1,000.00	INR 635.00	quarterly instalment	specific standard loan receivables of new vehicles and home loans (both present and future) of the company with asset cover of 1.15x to be maintained at all times.
50.	Bank of Baroda (Term Loan Facility 5) Date of sanction: March 13, 2019.		INR 2,500.00	INR 625.00	quarterly instalments	specific standard loan receivables of new vehicles (both present and future) of the company with asset cover of 1.15x to be maintained at all times.
51.	Bank of Baroda (Term Loan Facility 7) Date of sanction: January 22, 2019.		INR 1,000.00	INR 250.00		specific standard receivables (new vehicles) (both present and future). Security cover of 1.15x to be maintained.

Sr. No.	Name of lender	Type of Facility	Amount Sanctioned (in cr.)	Principal Amount outstanding (as on December 31, 2022) (in cr.)		Security
					is to be serviced as and when debited. Interest is to be serviced as and when debited.	
52.	Canara Bank (Term Loan Facility 1) Date of sanction: May 10, 2022.	Rupee Term Loan	INR 3,000.00	1	yearly instalment post	Exclusive charge on the standard receivables on loans advanced by the Company (both present and future) of the Company with asset cover of 1.15x to be maintained at all times.
53.	Canara Bank (Term Loan Facility 2) Date of sanction: December 28, 2021.	Rupee Term Loan	INR 4,500.00	INR 4,235.30	instalments post	Exclusive charge on the standard receivables on loans advanced by the Company (both present and future) of the Company with asset cover of 1.15x to be maintained at all times.
54.	DBS Bank Date of sanction: April 27, 2021.	Rupee Term Loan	INR 500.00	INR 500.00	be made in 36 months repayable in a single	Exclusive charge on the present and future receivables under the loans advanced by the Company. Security cover of 1.1.5x of the loan amount to be maintained.
55.	Federal Bank (Term Loan Facility 1) Date of sanction: September 21, 2022.	Rupee Term Loan	INR 250.00	INR 250.00	be made in 3 yearly instalments after a	Floating first pari passu charge on the receivables (excluding receivables overdue beyond 90 days) under the loans advanced by the Company (both present and future) with asset cover of 1.15x to be maintained at all times under the security trustee agreement.
	Federal Bank (Term Loan Facility 2) Date of sanction: September 29, 2022.	Rupee Term Loan	INR 250.00	INR 250.00	be made in 3 yearly instalments after a	Floating first pari passu charge on the receivables (excluding receivables overdue beyond 90 days) under the loans advanced by the Company (both present and future) with asset cover of 1.15x to be maintained at all times under the security trustee agreement.
	Federal Bank (Term Loan Facility 3) Date of sanction: March 15, 2021.	Rupee Term Loan	INR 250.00	INR 166.66	be made in 37 months	Floating first pari passu charge on the receivables (excluding receivables overdue beyond 60 days) under the loans advanced by the Company (both present and future) with asset cover of 1.15x to be maintained at all times under the security trustee agreement.
	Federal Bank (Term Loan Facility 4) Date of sanction: July 23, 2020.	Rupee Term Loan	INR 100.00	INR 33.33	be 37 months	Floating first pari passu charge on the receivables (excluding receivables overdue beyond 90 days) under the loans advanced by the Company (both present and future) with asset cover of 1.15x to be maintained at all times under the security trustee agreement.

Sr.	Name of lender	Type of			Repayment Date /	Security	
No.		Facility	Sanctioned (in cr.)	Amount outstanding (as on December 31, 2022) (in cr.)			
	HDFC Bank Limited (Term Loan Facility 1) Date of sanction: December 26, 2022.		INR 1,500.00	INR 1,500.00	be made in 14 equal quarterly instalments	Exclusive charge on specific standard receivables with a margin cover of 1.15x on POS basis.	
	HDFC Bank Limited (Term Loan Facility 2) Date of sanction: February 23, 2022.		INR 2,000.00	INR 1,571.42	be made in 14 equal	Exclusive charge on specific standard receivables with a margin cover of 1.15x.	
01.	HDFC Bank Limited (Term Loan Facility 3) Date of sanction: July 19, 2022.		INR 2,000.00	INR 1,857.14	be made in 14 equal	Exclusive charge on specific standard receivables with a margin cover of 1.15x.	
	HDFC Bank Limited (Term Loan Facility 4) Date of sanction: March 12, 2020.		INR 900.00	INR 90.00	be made in 10 equal		
	HDFC Bank Limited (Term Loan Facility 5) Date of sanction: December 24, 2020.		INR 500.00	INR 166.67	be made in 12 equal	Exclusive charge on specific standard receivables with a margin cover of 1.15x.	
	HDFC Bank Limited (Term Loan Facility 6) Date of sanction: August 26, 2020.		INR 2,500.00	INR 625.00	be made in 12 equal	Exclusive charge on specific standard receivables with a margin cover of 1.15x.	
	HDFC Bank Limited (Term Loan Facility 7) Date of sanction: January 12, 2018.		INR 250.00	INR 15.63	be made in 16 equal quarterly instalments post moratorium of 15	First pari passu charge on the receivables under the loans advanced by the Company (both present and future) with asset cover of 1.15x to be maintained at all times.	
	HDFC Bank Limited (Term Loan Facility 8) Date of sanction: February 17, 2021.		INR 1,500.00	INR 843.75	be made in 16 equal	Exclusive charge on specific standard receivables with a margin cover of 1.15x.	
	HDFC Bank Limited (Term Loan Facility 9) Date of sanction: May 29, 2021.		INR 2,000.00	INR 1,214.28	be made in 14 equal	Exclusive charge on specific standard receivables with a margin cover of 1.15x.	

Sr. No.	Name of lender	Type of Facility	Amount Sanctioned (in cr.)	Principal Amount outstanding (as on December 31, 2022) (in cr.)	Repayment Date / Schedule	Security
68.	IndusInd Bank Limited (Term Loan Facility 1) Date of sanction: March 1, 2022.		INR 475.00	INR 451.24	Principal repayment will be made in 60 months repayable in 20 quarterly instalments.	Exclusive charge on the standard assets portfolio of loan receivables with asset cover of 1.15x to be maintained at all times.
69.	IndusInd Bank Limited (Term Loan Facility 2) Date of sanction: March 27, 2021.	1	INR 750.00	INR 612.50	Principal repayment will be made in 60 months repayable in 20 quarterly instalments.	Exclusive charge on the standard assets portfolio of loan receivables (excluding receivables overdue for more than 90 days) with asset cover of 1.15x to be maintained at all times.
70.	Small Industries Development Bank of India ("SIDBI") Date of sanction: January 2, 2018.		INR 750.00	INR 30.00	be paid in 60 months repayable in 19 quarterly	First pari passu charge by way of hypothecation by such book debts and receivables of the Company with a minimum asset cover of 1.13x.
71.	SIDBI Date of sanction: November 21, 2019.	Rupee Term Loan	INR 975.00	INR 426.00	be made in 16 quarterly instalments commencing after a moratorium period of 12 months from the date of disbursement commencing from the 10 th day of the month in	
72.	SIDBI Date of sanction: March 22, 2021.	Rupee Term Loan	INR 500.00	INR 350.00	be made in 10 half yearly instalments after a moratorium period of 6 months from the date of each disbursement	
73.	SIDBI Date of sanction: November 18, 2022.	Rupee Term Loan	INR 2,500.00	INR 2,500.00	be made in equal quarterly instalments after a moratorium period of 3 months from the date of disbursement commencing from the 10th day of the month in	Exclusive charge by way of hypothecation on specified book debts and receivables of the secured loans provided by the Company to the beneficiaries including MSME which are standard assets in the books of the Company. The Company is required to maintain a security cover of 1.15x. The facility is also secured by demand promissory notes equivalent to the amount sanctioned.
74.	MUDRA Date of sanction: February 4, 2022.	Rupee Term Loan	INR 375.00	INR 272.70	Company in a period not exceeding 3 years in quarterly instalments, commencing after moratorium of 3 months	Exclusive first charge by way of hypothecation of all book debts and receivables of loans (collateral free MUDRA compliant loans provided by the Company) and which are standard assets in the books of the borrower with a minimum

Sr. No.	V -		Amount Sanctioned (in cr.)	Principal Amount outstanding (as on December 31, 2022) (in cr.)		Security
					disbursement.	asset cover of 1.10x.
Total			INR 69,625.00	INR 50,964.48		

^{*} The total amount outstanding after IND AS adjustment is INR 51,067.66 crores.

(b) Details of cash credit, working capital demand loans and overdraft facilities:-

Our Company's total principal amount outstanding for Cash Credit, working capital demand loans and overdraft facilities as on December 31, 2022 is INR 500.23 crores and the total amount outstanding for Cash Credit, working capital demand loans and overdraft facilities as on December 31, 2022 (as per IND AS) is INR 500.23 crores. Further, as part of the ordinary course of business of the Company, cheques to the tune of INR 1614.88 crores were issued but not presented as of December 31, 2022. The details of the borrowings are set out below:

Sr. No.	Name of lender	Type of Facility	Amount Sanctioned (in cr.)	Principal Amount outstanding (as on December 31, 2022) (in cr.)	Repayment Date / Schedule	Security
1.	Axis Bank Limited Date of sanction: September 03, 2022.	capital demand	INR 100.00	INR 0.23	Repayable on demand.	Pari passu charge on the present and future receivables of the Company excluding loan receivables charged to secure the term loans. The Company is required to maintain a minimum security cover of 1.15x.
2.	State Bank of India Date of sanction: March 31, 2022.	capital	INR 1,000.00	INR 500.00	Repayable on demand	First pari passu charge among consortium of banks on (standard) current assets and hypothecation of instalments, receivables from loan assets (excluding assets charged to term lenders/debenture holders/on an exclusive basis) i.e., receivables including instalments and rentals due from the hirers, lessees and loanees of the Company. The Company is required to maintain a minimum asset cover of 1.15x.
Total			INR 1,100.00	INR 500.23		

The total amount outstanding after IND AS adjustment is INR 2,115.11 crores.

(c) Details of Outstanding Unsecured Loan Facilities:-

Our Company's total principal amount outstanding for unsecured loans/facility as on December 31, 2022 is INR 200 crores and the total amount outstanding for unsecured loans/facility as on December 31, 2022 (as per IND AS) is INR 200 crores. The details of the borrowings are set out below:

^{**} Note: This table only captures details relating to scheduled payments. Under the financing documents other amounts such as default, penal or additional interest or premium may be payable on the occurrence of (or absence of) certain events, such prepayment, as also other costs, fees, and indemnity payments and reimbursements. The prepayment premium, where payable, is typically in the range of up to 1-3% of the prepaid amount.

Sr. No.	Name of lender	Type of Facility	Amount Sanctioned (in cr.)	Principal Amount outstanding (as on December 31, 2022) (in cr.)	Repayment Date / Schedule
1.	HDFC Bank Date of sanction: June 25, 2021.	Short Term Loan	INR 200.00	INR 200.00	Principal repayment will be made in 180 days from the date of disbursement.
Total				11(K 200.00	

^{*} The total amount outstanding after IND AS adjustment is INR 200 crores.

(d) Details of External Commercial Borrowings:-

Our Company's total principal amount outstanding for external commercial borrowings as on December 31, 2022 is INR 2,883.11 crores and the total amount outstanding for external commercial borrowings as on December 31, 2022 (as per IND AS) is INR 2,871.22 crores. The details of the borrowings are set out below:

Sr. No.	Name of lender	Type of Facility	Amount Sanctioned (in cr.)	Principal Amount outstanding (as on December 31, 2022) (in cr.)	Repayment Date / Schedule	Security
1.	International Finance Corporation ("IFC") Date of sanction: May 07, 2019.	External Commercial Borrowing	INR 642.38	INR 761.024	Repayable in a single bullet instalment 5 years from the date of disbursement.	First ranking exclusive charge on the receivables of the Company from a list of subloans provided by the Company to its borrowers including all present and future right, title and interest in and to such receivables and all claims, awards and judgments in favor of the Company under or in connection with such receivables. The Company is required to maintain a security cover of 1.15x.
2.	IFC Date of sanction: June 30, 2022.	External Commercial Borrowing	INR 798.80	INR 827.20		First ranking exclusive charge on the receivables of the Company from a list of subloans provided by the Company to its borrowers including all present and future right, title and interest in and to such receivables and all claims, awards and judgments in favor of the Company under or in connection with such receivables. The Company is required to maintain a security cover of 1.15x.
3.	Overseas Private Investment Corporation Date of sanction: September 16, 2019.	External Commercial Borrowing	INR 1,402.86	INR 1,294.886	be made in approximately equal quarterly instalments commencing from the 18th month from the date of execution of the facility agreement, <i>i.e.</i> , March 26, 2020. Interest shall be payable by the Company on the 20th day	Exclusive charge on the Company's current, non-impaired loan receivables in relation to the loans provided to SMEs and in connection with the vehicles purchased by SMEs for commercial purposes, together with all rights, title and interest thereto. The Company is required to a maintain a minimum security cover of

Sr. No.	Name of lender	Type of Facility	Amount Sanctioned (in cr.)	Principal Amount outstanding (as on December 31, 2022) (in cr.)	Repayment Date / Schedule	Security
					final payment date which is 8 years form the date of execution of the facility agreement <i>i.e</i> , March 26, 2020.	1.10x.
Total		INR 2,844.04	INR 2,883.11			

^{*} The total amount outstanding after IND AS adjustment is INR 2871.22 crores.

(e) Details of Outstanding Non-Convertible Securities as of last quarter end date (December 31, 2022):

Secured:

The total principal amount of outstanding secured non-convertible securities issued by our Company as on December 31, 2022 is INR 15,324.70 crores and the total outstanding amount as on December 31, 2022 (as per IND AS, after considering interest accrued thereon) is INR 15,833.73 crores, the details of which are set forth below:

Unsecured:

The total principal amount of outstanding unsecured non-convertible securities issued by our Company as on December 31, 2022 is INR 3,871.00 crores and the total outstanding amount as on December 31, 2022 (as per IND AS, after considering interest accrued thereon) is INR 4,036.16 crores, the details of which are set forth below:

Sr. No.	Series of NCS/ISIN	Tenor/ Period of Maturity	Coupon	Amount (in cr.)	Allotment	Schedule	Rating	Secured / unsecured	Security
1.		3650 days from the deemed date of allotment.	•	INR 25.00			ICRA AA (Positive)	Secured	Exclusive charge by way of hypothecation on standard receivables of the company (excluding loans overdue by more than 120 days) and a pari passu charge over an immovable property. Minimum security cover of 1x to be maintained.
2.		2191 days from the deemed date of allotment.		INR 80.00		1	IND AA++ (Stable)	Secured	Exclusive charge by way of hypothecation on standard receivables of the company (excluding loans overdue by 90 days) and a subservient charge over an immovable property. Minimum security cover of 1x to be maintained.
3.		-	p.a.	INR 70.00		April 11, 2024	IND AA++	Secured	Exclusive charge by way of hypothecation on standard receivables of the company (excluding loans overdue by 90 days) and a subservient charge over an immovable property. Minimum security cover of 1x to be

Sr. No.	Series of NCS/ISIN	Tenor/ Period of Maturity	Coupon	Amount (in cr.)	Date of Allotment	Redemption Date/ Schedule	Credit Rating	Secured / unsecured	Security
									maintained.
4.	INE121A07QC5 (Series 561)	1825 days from the deemed date of allotment.	9.06% p.a.	INR 1.00	August 01, 2018	August 01, 2023	ICRA AA+ (Stable)	Secured	Exclusive charge by way of hypothecation on standard receivables of the company (excluding loans overdue by 90 days) and a subservient charge over an immovable property. Minimum security cover of 1x to be maintained.
5.	INE121A07OT4 (Series 568)	1825 days from the deemed date of allotment.		INR 352.30	September 12, 2018	September 12, 2023	ICRA AA+	Secured	Exclusive charge by way of hypothecation on standard receivables of the Company. Minimum security cover of 1.15x to be maintained.
6.	INE121A07PD5 (Series 579)	1095 days from the deemed date of allotment.	•	INR 50.00		January 13, 2023	ICRA AA+	Secured	Exclusive charge by way of hypothecation on standard receivables of the company (excluding loans overdue by 90 days) and a first pari passu charge over an immovable property. Minimum security cover of 1x to be maintained.
7.	INE121A07PF0 (Series 581)	1094 days from the deemed date of allotment.	•	INR 110.00		February 10, 2023	IND AA++/ICR A AA+	Secured	Exclusive charge on standard receivables of the company (excluding loans overdue by 90 days) and a first pari passu charge over an immovable property. Minimum security cover of 1x to be maintained.
8.	INE121A07PF0 (Series 582)	from the deemed date of allotment.		INR 25.00	28, 2020		AA++/ICR A AA+	Secured	Exclusive charge on standard receivables of the company (excluding loans overdue by 90 days) and a first pari passu charge over an immovable property. Minimum security cover of 1x to be maintained.
9.	INE121A07PH6 (Series 584)	1095 days from the deemed date of allotment.	•	INR 150.00		May 29, 2023	ICRA AA+ (Stable)	Secured	Exclusive charge on standard receivables of the company (excluding loans overdue by 90 days) and a first pari passu charge over an immovable property. Minimum security cover of 1x to be

Sr. No.	Series of NCS/ISIN	Tenor/ Period of Maturity	Coupon	Amount (in cr.)	Date of Allotment	Redemption Date/ Schedule	Credit Rating	Secured / unsecured	Security
									maintained.
10.	INE121A07PM6 (Series 588)	1826 days from the deemed date of allotment.	1	INR 500.00	July 08, 2020	July 08, 2025	IND AA++(Stabl e)/ICRA AA+ (Stable)	Secured	Exclusive charge on standard receivables/PTC assets of the company (excluding loans overdue by 90 days) and a subservient charge over an immovable property. Minimum security cover of 1x to be maintained.
11.	INE121A07PL8 (Series 589)	1826 days from the deemed date of allotment.	7.88% p.a.	INR 125.00	July 08, 2020	July 08, 2025	IND AA++(Stabl e)/ICRA AA+ (Stable)	Secured	Exclusive charge on standard receivables of the company (excluding loans overdue by 90 days). Minimum security cover of 1x to be maintained.
12.	INE121A07PN4 (Series 590)	1461 days from the deemed date of allotment.	1	INR 200.00	July 31, 2020	July 31, 2024	IND AA++(Stabl e)/ICRA AA+ (Stable)	Secured	Exclusive charge on standard receivables of the company (excluding loans overdue by 90 days). Minimum security cover of 1x to be maintained.
13.	INE121A07PN4 (Series 591)	1454 days from the deemed date of allotment.	7.38% p.a.	INR 100.00	August 07, 2020	July 31, 2024	IND AA++(Stabl e)/ICRA AA+ (Stable)	Secured	Exclusive charge on standard receivables of the company (excluding loans overdue by 90 days). Minimum security cover of 1x to be maintained.
14.	INE121A07PO2 (Series 592)	881 days from the deemed date of allotment.	•	INR 500.00		March 21, 2023	ICRA AA+ (Stable)	Secured	Exclusive charge on standard receivables of the company (excluding loans overdue by 90 days). Minimum security cover of 1x to be maintained.
15.	INE121A07PP9 (Series 593)	1460 days from the deemed date of allotment.	1	INR 150.00		October 25, 2024	IND AA++(Stabl e)/ICRA AA+ (Stable)	Secured	Exclusive charge on standard receivables/PTC assets of the company (excluding loans overdue by 90 days) and a subservient charge over immovable property. Minimum security cover of 1x to be maintained.
16.	_	1460 days from the deemed date of allotment.	6.80% p.a.	INR 35.00		October 25, 2024	IND AA++(Stabl e)/ICRA AA+ (Stable)	Secured	Exclusive charge on standard receivables/PTC assets of the company (excluding loans overdue by 90 days) and a subservient

Sr. No.	Series of NCS/ISIN	Tenor/ Period of Maturity	Coupon	Amount (in cr.)	Date of Allotment	Redemption Date/ Schedule	Credit Rating	Secured / unsecured	Security
									charge over immovable property. Minimum security cover of 1x to be maintained.
	INE121A07PR5 (Series 595)	844 days from the deemed date of allotment.	•	INR 200.00		February 28, 2023	ICRA AA+ (Stable)	Secured	Exclusive charge on standard receivables of the company (excluding loans overdue by 90 days). Minimum security cover of 1x to be maintained.
	INE121A07PT1 (Series 597)	1461 days from the deemed date of allotment.	6.65% p.a.	INR 25.00	December 02, 2020	December 02, 2024	ICRA AA+ (Stable)	Secured	Exclusive charge on standard receivables of the company (excluding loans overdue by 90 days). Minimum security cover of 1x to be maintained.
		820 days from the deemed date of allotment.	•	INR 300.00	December 14, 2020	March 14, 2023	ICRA AA+ (Stable)	Secured	Exclusive charge on standard receivables of the company (excluding loans overdue by 90 days). Minimum security cover of 1x to be maintained.
	INE121A07PV7 (Series 599)	1095 days from the deemed date of allotment.	6.10% p.a.	INR 550.00	December 18, 2020	December 18, 2023	ICRA AA+ (Stable)	Secured	Exclusive charge on standard receivables of the company (excluding loans overdue by 90 days). Minimum security cover of 1x to be maintained.
		1654 days from the deemed date of allotment.	6.90% p.a.	INR 85.00	January 19, 2021	July 31, 2025	ICRA AA+ (Stable)	Secured	Exclusive charge on standard receivables of the company (excluding loans overdue by 90 days). Minimum security cover of 1x to be maintained.
	INE121A07PY1 (Series 602)	789 days from the deemed date of allotment.	•	INR 325.00		April 18, 2023	IND AA+ (Stable)	Secured	Exclusive charge on standard receivables of the company (excluding loans overdue by 90 days). Minimum security cover of 1x to be maintained.
		1095 days from the deemed date of allotment.	•	INR 585.00		February 23, 2024	ICRA AA+ (Stable)	Secured	Exclusive charge on standard receivables of the company. Minimum security cover of 1x to be maintained.
	INE121A07QA9 (Series 604)	730 days from the deemed date of	•	INR 250.00	May 11, 2021	May 11, 2023	ICRA AA+ (Stable)	Secured	Exclusive charge on standard receivables of the company. Minimum security

Sr. No.	Series of NCS/ISIN	Tenor/ Period of Maturity	Coupon	Amount (in cr.)	Date of Allotment	Redemption Date/ Schedule	Credit Rating	Secured / unsecured	Security
		allotment.							cover of 1x to be maintained.
25.	INE121A07QA9 (Series 605)	722 days from the deemed date of allotment.	•	INR 500.00		May 11, 2023	ICRA AA+ (Stable)	Secured	Exclusive charge on standard receivables of the company. Minimum security cover of 1x to be maintained.
26.	INE121A08OP0 (Series 606)	730 days from the deemed date of allotment.	•	INR 25.00	July 05, 2021	July 05, 2023	IND AA++	Unsecured	-
27.	`	1096 days from the deemed date of allotment.	1	INR 300.00	July 30, 2021	July 30, 2024	ICRA AA++	Secured	Exclusive charge on standard receivables of the company. Minimum security cover of 1x to be maintained.
28.	`	732 days from the deemed date of allotment.	1	INR 199.00		August 01, 2023	ICRA AA+ (Stable)	Secured	Exclusive charge on standard receivables of the company (excluding loans overdue by 90 days) and a subservient charge over an immovable property. Minimum security cover of 1x to be maintained.
29.	INE121A07QD3 (Series 609)	1096 days from the deemed date of allotment.	•	INR 200.00	August 04, 2021		ICRA AA++	Secured	Exclusive charge on standard receivables of the company. Minimum security cover of 1x to be maintained.
30.	INE121A07QE1 (Series 610)	1096 days from the deemed date of allotment.	•	INR 200.00	August 17, 2021	August 17, 2024	ICRA AA+	Secured	Exclusive charge on standard receivables of the company. Minimum security cover of 1x to be maintained.
31.	_	730 days from the deemed date of allotment.	•	INR 250.00	•	September 20, 2023	ICRA AA+	Secured	Exclusive charge on standard receivables of the company. Minimum security cover of 1x to be maintained.
32.	_	1095 days from the deemed date of allotment.	•	INR 500.00	December 07, 2021	December 06, 2024	ICRA AA+	Secured	Exclusive charge on the standard receivables of the company as per applicable relevant Reserve Bank of India regulations. Minimum security cover of 1x to be maintained.
33.	`	1094 days from the deemed date of		INR 360.00	December 29, 2021	December 27, 2024	ICRA AA+	Secured	Exclusive charge on the standard receivables of the company. Minimum security cover of 1x to be

Sr. No.	Series of NCS/ISIN	Tenor/ Period of Maturity	Coupon	Amount (in cr.)	Date of Allotment	Redemption Date/ Schedule	Credit Rating	Secured / unsecured	Security
		allotment.							maintained.
	INE121A07QI2 (Series 614)	1096 days from the deemed date of allotment.	•	INR 200.00	February 11, 2022	February 11, 2025	ICRA AA+	Secured	Exclusive charge on the charged receivables of the company (excluding loans overdue by 90 days). Minimum security cover of 1x to be maintained.
		1124 days from the deemed date of allotment	•	INR 400.00	February 11, 2022	March 11, 2025	ICRA AA+/IND AA+	Secured	Exclusive charge on the charged receivables of the company (excluding loans overdue by 90 days). Minimum security cover of 1x to be maintained.
36.	INE121A07QK8 (Series 616)	730 days from the deemed date of allotment.	•	INR 100.00	February 21, 2022	February 21, 2024	ICRA AA+	Secured	Exclusive charge on the charged receivables of the company (excluding loans overdue by 90 days). Minimum security cover of 1x to be maintained.
	INE121A07QJ0 (Series 617)	1078 days from the deemed date of allotment.	•	INR 97.40	March 29, 2022	March 11, 2025	ICRA AA+/IND AA+	Secured	Exclusive charge on the charged receivables of the company (excluding loans overdue by 90 days). Minimum security cover of 1x to be maintained.
	INE121A07QM4 (Series 618)	1826 days from the deemed date of allotment.		INR 270.00	March 29, 2022	March 29, 2027	ICRA AA+/IND AA+		Exclusive charge on the charged receivables of the company (excluding loans overdue by 90 days). Minimum security cover of 1x to be maintained.
39.	`	1826 days from the deemed date of allotment.	7.30% p.a.	INR 100.00	March 29, 2022	March 29, 2027	ICRA AA+	Secured	Exclusive charge on the charged receivables of the company (excluding loans overdue by 90 days). Minimum security cover of 1x to be maintained.
40.	INE121A07QN2 (Series 620)	1826 days from the deemed date of allotment.		INR 275.00	April 28, 2022	April 28, 2027	ICRA AA+/IND AA+	Secured	Exclusive charge on the charged receivables of the company (excluding loans overdue by 90 days). Minimum security cover of 1x to be maintained.
41.	INE121A07QO0 (Series 621)	1461 days from the deemed date of	•	INR 700.00	April 28, 2022	April 28, 2026	ICRA AA+/IND AA+	Secured	Exclusive charge on the charged receivables of the company (excluding loans overdue by 90 days).

Sr. No.	Series of NCS/ISIN	Tenor/ Period of Maturity	Coupon	Amount (in cr.)	Date of Allotment	Redemption Date/ Schedule	Credit Rating	Secured / unsecured	Security
		allotment.							Minimum security cover of 1x to be maintained.
	INE121A07QP7 (Series 622)	1826 days from the deemed date of allotment.	1	INR 350.00	May 18, 2022	May 18, 2027	ICRA AA+/IND AA+		Exclusive charge on the charged receivables of the company (excluding loans overdue by 90 days). Minimum security cover of 1x to be maintained.
43.	INE121A07QP7 (Series 623)	1797 days from the deemed date of allotment.	1	INR 105.00	June 16, 2022	May 18, 2027	ICRA AA+/IND AA+		Exclusive charge on the charged receivables of the company (excluding loans overdue by 90 days). Minimum security cover of 1x to be maintained.
44.	INE121A07QQ5 (Series 624)	1097 days from the deemed date of allotment.	1	INR 500.00	June 29, 2022	June 30, 2025	ICRA AA+/IND AA+		Exclusive charge on the charged receivables of the company (excluding loans overdue by 90 days). Minimum security cover of 1x to be maintained.
45.	INE121A07QR3 (Series 625)		p.a.	INR 800.00	July 14, 2022	January 14, 2026	ICRA AA+/IND AA+		Exclusive charge on the charged receivables of the company (excluding loans overdue by 90 days). Minimum security cover of 1x to be maintained.
	INE121A07PN4 (Series 626)	713 days from the deemed date of allotment.	•	INR 1,000.00	August 18, 2022	July 31, 2024	ICRA AA+/IND AA+		Exclusive charge on the charged receivables of the company (excluding loans overdue by 90 days). Minimum security cover of 1x to be maintained.
	INE121A07QS1 (Series 627)	547 days from the deemed date of allotment.		INR 320.00	August 29, 2022	February 27, 2024	ICRA AA+		Exclusive charge on the charged receivables of the company (excluding loans overdue by 90 days). Minimum security cover of 1x to be maintained.
	INE121A07PP9 (Series 628)	767 days from the deemed date of allotment.	•	INR 200.00	September 19, 2022	October 25, 2024	ICRA AA+/IND AA+		Exclusive charge on the charged receivables of the company (excluding loans overdue by 90 days). Minimum security cover of 1x to be maintained.
49.	INE121A07OI7		8.6179% p.a.	INR 1,000.00	November 15, 2022	April 11, 2024	IND AA+		Exclusive charge on the charged receivables of the company

Sr. No.	Series of NCS/ISIN	Tenor/ Period of Maturity	Coupon	Amount (in cr.)	Date of Allotment	Redemption Date/ Schedule	Credit Rating	Secured / unsecured	Security
	(Series 629)	date of allotment.							(excluding loans overdue by 90 days). Minimum security cover of 1x to be maintained.
50.	_	1096 days from the deemed date of allotment.	•	INR 500.00		November 21, 2025	ICRA AA+/IND AA+	Secured	Exclusive charge on the charged receivables of the company (excluding loans overdue by 90 days). Minimum security cover of 1x to be maintained.
51.	INE121A07QH4 (Series 631)	767 days from the deemed date of allotment.	1	INR 500.00	November 21, 2022	December 27, 2024	ICRA AA+	Secured	Exclusive charge on the charged receivables of the company (excluding loans overdue by 90 days). Minimum security cover of 1x to be maintained.
52.	INE121A07QU7 (Series 632)	1096 days from the deemed date of allotment.	1	INR 605.00	December 12, 2022	December 12, 2025	ICRA AA+/CARE AA+	Secured	Exclusive charge on the charged receivables of the company (excluding loans overdue by 90 days). Minimum security cover of 1x to be maintained.
53.		from the deemed	9.75% p.a. payable semi- annually ³	INR 400.00		January 10, 2030	-	Unsecured	-
54.	INE121A08MY6 (Series SD 33)	3651 days from the deemed date of allotment.		INR 15.00	September 30, 2013	September 29, 2023	ICRA AA+ (Stable)/CA RE AA+	Unsecured	-
55.	INE121A08NG1 (Series SD 35)	3652 days from the deemed date of allotment.	11.00% p.a.	INR 25.00		January 30, 2024	ICRA AA+ (Stable)/CA RE AA+	Unsecured	-
56.	INE121A08NH9 (Series SD 36)	3651 days from the deemed date of allotment.	11.00% p.a.	INR 20.00		February 23, 2024	ICRA AA+ (Stable)/CA RE AA+	Unsecured	-
57.	INE121A08NL1 (Series SD 38)	3653 days from the deemed date of allotment.		INR 25.00		March 26, 2024	ICRA AA+ (Stable)/CA RE AA+	Unsecured	-
58.	INE121A08NN7 (Series SD 40)	3653 days from the deemed date of		INR 25.00	April 25, 2014	2024	ICRA AA+ (Stable)/CA RE AA+	Unsecured	-

 $^{^3}$ $\,$ The coupon rate is variable and is 9.25% p.a. till July 10, 2022 and 9.75% thereafter.

Sr. No.	Series of NCS/ISIN	Tenor/ Period of Maturity	Coupon	Amount (in cr.)	Date of Allotment	Redemption Date/ Schedule	Credit Rating	Secured / unsecured	Security
		allotment.							
59.	(Series SD 41)	3653 days from the deemed date of allotment.	11.00% p.a.	INR 5.00	May 20, 2014	May 20, 2024	ICRA AA+ (Stable)/CA RE AA+/IND AA+	Unsecured	-
		3653 days from the deemed date of allotment.	11.00% p.a.	INR 15.00	June 11, 2014	June 11, 2024	ICRA AA+ (Stable)/CA RE AA+/IND AA+	Unsecured	_
	INE121A08NW8 (Series SD 46)	2556 days from the deemed date of allotment	9.08% p.a.	INR 50.00			IND AA+/ICRA A+	Unsecured	-
62.		2556 days from the deemed date of allotment.	9.20% p.a.	INR 50.00		November 09, 2023	ICRA AA+ (Positive)/I ND AA (Stable)	Unsecured	-
63.	(Series SD 48)	3652 days from the deemed date of allotment.	9.20% p.a.	INR 10.00	November 10, 2016	November 10, 2026	ICRA AA+ (Positive)/I ND AA (Stable)	Unsecured	-
	INE121A08NZ1 (Series SD 49)	2556 days from the deemed date of allotment.	9.10% p.a.	INR 15.00	November 16, 2016	November 16, 2023	ICRA AA+ (Positive)/I ND AA (Stable)	Unsecured	-
	INE121A08OA2 (Series SD 50)	2556 days from the deemed date of allotment.		INR 50.00		November 23, 2023	ICRA AA (Positive)/ IND AA (Stable)	Unsecured	-
	INE121A08OB0 (Series SD 51)	2556 from the deemed date of allotment.	-	INR 100.00		November 24, 2023	ICRA AA (Positive)/ IND AA (Stable)	Unsecured	-
		3652 days from the deemed date of allotment.	•		June 15, 2017	June 15, 2027	ICRA AA (Positive)/ IND AA (Stable)	Unsecured	-
	INE121A08OD6 (Series SD 53)	3650 days from the deemed date of allotment.	8.78% p.a.	INR 50.00	June 20, 2017	June 18, 2027	ICRA AA (Positive)/ IND AA (Stable)	Unsecured	-
69.	INE121A08OE4 (Series SD 54)	3652 days from the deemed date of allotment.	8.80% p.a.		June 28, 2017	June 28, 2027	ICRA AA (Positive)/ IND AA (Stable)	Unsecured	-
70.	INE121A08OF1	3652 days from the deemed		INR 150.00	August 30, 2017	August 30, 2027	CARE AA+ (Stable)/IN D AA+	Unsecured	-

Sr. No.	Series of NCS/ISIN	Tenor/ Period of Maturity	Coupon	Amount (in cr.)	Date of Allotment	Redemption Date/ Schedule	Credit Rating	Secured / unsecured	Security
	(Series SD 55)	date of allotment.					(Stable)		
71.	INE121A08OG9 (Series SD 56)	3651 days from the deemed date of allotment.	•	INR 200.00	March 26, 2018	March 24, 2028	CARE AA+ (Stable)/IN D AA+ (Stable)	Unsecured	_
72.		3649 days from the deemed date of allotment.	·	INR 115.00	March 28, 2018	March 24, 2028	CARE AA+ (Stable)/IN D AA+ (Stable)	Unsecured	-
73.	INE121A08OG9 (Series SD 58)	3641 days from the deemed date of allotment.	1	INR 165.00	April 5, 2018	March 24, 2028	CARE AA+ (Stable)/IN D AA+ (Stable)	Unsecured	_
74.	INE121A08OG9 (Series SD 59)	3641 days from the deemed date of allotment.	9.05% p.a.	INR 50.00	April 5, 2018	March 24, 2028	CARE AA+ (Stable)/IN D AA+ (Stable)	Unsecured	_
75.		3653 days from the deemed date of allotment.	•	INR 300.00	August 23, 2018	August 23, 2028	CARE AA+ (Stable)/IN D AA+ (Stable)	Unsecured	-
76.	(Series SD 62)	3654 days from the deemed date of allotment.	•	INR 200.00	October 04, 2021	October 06, 2031	ICRA AA+/IND AA+	Unsecured	-
77.		3651 days from the deemed date of allotment.		INR 150.00		February 27, 2032	ICRA AA+/IND AA+	Unsecured	-
78.		3653 days from the deemed date of allotment.	·	INR 290.00	December 06, 2022	December 06, 2032	ICRA AA+/IND AA+	Unsecured	_
79.	INE121A08MW0 (Series PDI 15)	Perpetual ⁴	12.80% p.a. with step-up option of 100 bps which shall come into effect if the call option is not exercised after 10 years.		February 7, 2013	Perpetual	[ICRA]AA- (Stable) CARE- A+	Unsecured	-
80.	INE121A08MZ3	Perpetual ⁵	12.60% p.a. with step- up option of		October 23, 2013	Perpetual	[ICRA]AA- (Stable)	Unsecured	-

Perpetual with call option with the issuer after 10 years from the date of allotment, only with prior approval of RBI. Perpetual with call option with the issuer after 10 years from the date of allotment, only with prior approval of RBI.

Sr. No.	Series of NCS/ISIN	Tenor/ Period of Maturity	Coupon	Amount (in cr.)	Date of Allotment	Redemption Date/ Schedule	Credit Rating	Secured / unsecured	Security
	(Series PDI 16)		100 bps which shall come into effect if the call option is not exercised after 10 years.				CARE- AA-		
	INE121A08NB2 (Series PDI 16A)	Perpetual ⁶	12.90% p.a. with step-up option of 100 bps which shall come into effect if the call option is not exercised after 10 years.	INR 50.00	October 30, 2013	Perpetual	[ICRA]AA- (Stable) CARE- AA-	Unsecured	-
	INE121A08NC0 (Series PDI 16B)	Perpetual ⁷	12.60% p.a. with step-up option of 100 bps which shall come into effect if the call option is not exercised after 10 years.		December 24, 2013		[ICRA]AA- (Stable) CARE- AA-	Unsecured	-
	INE121A08ND8 (Series PDI 16C)	Perpetual ⁸	12.50% p.a. with step-up option of 100 bps which shall come into effect if the call option is not exercised after 10 years.		December 27, 2013		[ICRA]AA- (Stable) CARE- AA-	Unsecured	-
	(Series PDI 16D)		12.50% p.a. with step-up option of 100 bps which shall come into effect if the call option is not exercised after 10 years.		27, 2013		[ICRA]AA- (Stable) CARE- AA-		-
85.	INE121A08NF3	Perpetual ¹⁰	12.60% p.a. with step-	INR 5.00	January	Perpetual	[ICRA]AA-	Unsecured	-

Perpetual with call option with the issuer after 10 years from the date of allotment, only with prior approval of RBI.

Perpetual with call option with the issuer after 10 years from the date of allotment, only with prior approval of RBI. Perpetual with call option with the issuer after 10 years from the date of allotment, only with prior approval of RBI. Perpetual with call option with the issuer after 10 years from the date of allotment, only with prior approval of RBI. Perpetual with call option with the issuer after 10 years from the date of allotment, only with prior approval of RBI.

Perpetual with call option with the issuer after 10 years from the date of allotment, only with prior approval of RBI.

Sr. No.	Series of NCS/ISIN	Tenor/ Period of Maturity	Coupon	Amount (in cr.)	Date of Allotment	Redemption Date/ Schedule	Credit Rating	Secured / unsecured	Security
	(Series PDI 16E)		up option of 100 bps which shall come into effect if the call option is not exercised after 10 years.		23, 2014		(Stable) CARE- AA-		
	INE121A08NJ5 (Series PDI 16F)	Perpetual ¹¹	12.90% p.a. with step-up option of 100 bps which shall come into effect if the call option is not exercised after 10 years.		February 25, 2014		[ICRA]AA- (Stable) CARE- AA-	Unsecured	
	INE121A08NS6 (Series PDI 17)	Perpetual ¹²	12.90% p.a. with step-up option of 100 bps which shall come into effect if the call option is not exercised after 10 years.		June 27, 2014		[ICRA]AA- (Stable) CARE- AA-	Unsecured	
	INE121A08NT4 (Series PDI 18)	Perpetual ¹³	12.90% p.a. with step-up option of 100 bps which shall come into effect if the call option is not exercised after 10 years.		July 9, 2014	•	[ICRA]AA- (Stable) CARE- AA-	Unsecured	-
	INE121A08NU2 (Series PDI 19)	Perpetual ¹⁴	12.80% p.a with step-up option of 100 bps which shall come into effect if the call option is not exercise after 10 years.		August 27, 2014		[ICRA]AA- (Stable) CARE- AA-	Unsecured	-

Perpetual with call option with the issuer after 10 years from the date of allotment, only with prior approval of RBI. Perpetual with call option with the issuer after 10 years from the date of allotment, only with prior approval of RBI. Perpetual with call option with the issuer after 10 years from the date of allotment, only with prior approval of RBI. Perpetual with call option with the issuer after 10 years from the date of allotment, only with prior approval of RBI.

Sr. No.	Series of NCS/ISIN	Tenor/ Period of Maturity	Coupon	Amount (in cr.)	Date of Allotment	Redemption Date/ Schedule	Credit Rating	Secured / unsecured	Security
	INE121A08OI5 (Series PDI 20)	Perpetual ¹⁵	10.88% p.a for the first 10 years with step-up option of 100 bps which shall come into effect if the call option is not exercise after 10 years.	250.00	February 12, 2019	•	IND AA Stable ICRA AA	Unsecured	
	INE121A08OJ3 (Series PDI 21)	Perpetual ¹⁶	10.83% p.a for the first 10 years with step-up option of 100 bps which shall come into effect if the call option is not exercise after 10 years.		March 29, 2019		IND AA Stable ICRA AA	Unsecured	-
	INE121A08OK1 (Series PDI 22)	Perpetual ¹⁷	10.75% for the first 10 years with step-up option of 100 bps which shall come into effect if the call option is not exercise after 10 years.		December 13, 2019	-	IND AA ICRA AA	Unsecured	
	INE121A08OL9 (Series PD1 23)	Perpetual ¹⁸	9.30% for the first 10 years with step-up option of 100 bps which shall come into effect if the call option is not exercise after 10 years.		November 3, 2020	•	IND AA ICRA AA	Unsecured	
	INE121A08OM7 (Series PDI 24)	Perpetual ¹⁹	9.25% for the first 10 years with step-up		March 08, 2021	•	IND AA ICRA AA	Unsecured	-

Perpetual with call option with the issuer after 10 years from the date of allotment, only with prior approval of RBI. Perpetual with call option with the issuer after 10 years from the date of allotment, only with prior approval of RBI. Perpetual with call option with the issuer after 10 years from the date of allotment, only with prior approval of RBI. Perpetual with call option with the issuer after 10 years from the date of allotment, only with prior approval of RBI. Perpetual with call option with the issuer after 10 years from the date of allotment, only with prior approval of RBI.

Sr. No.	Series of NCS/ISIN	Tenor/ Period of Maturity	Coupon	Amount (in cr.)	Date of Allotment	Redemption Date/ Schedule	Credit Rating	Secured / unsecured	Security
			option of 100 bps which shall come into effect if the call option is not exercise after 10 years.						
95.	INE121A08ON5 (Series PDI 25)	Perpetual ²⁰	9.20% p.a for the first 10 years with step-up option of 100 bps which shall come into effect if the call option is not exercise after 10 years.	100.00	May 25, 2021	_	ICRA AA IND AA	Unsecured	
96.	INE121A08OO3 (Series PDI 26)	Perpetual ²¹	9.05% for the first 10 years with step-up option of 100 bps which shall come into effect if the call option is not exercise after 10 years.		June 30, 2021	_	IND AA ICRA AA	Unsecured	-
97.	INE121A08OQ8 (Series PDI 27)	Perpetual ²²	8.98% p.a for the first 10 years with step-up option of 100 bps which shall come into effect if the call option is not exercise after 10 years.		September 6, 2021	_	IND AA ICRA AA	Unsecured	-
98.	INE121A08OT2 (Series PDI 28)	Perpetual ²³	9.10% for the first 10 years with step-up option of 100 bps which shall come into effect if the		March 7, 2022	_	IND AA ICRA AA	Unsecured	-

Perpetual with call option with the issuer after 10 years from the date of allotment, only with prior approval of RBI. Perpetual with call option with the issuer after 10 years from the date of allotment, only with prior approval of RBI. Perpetual with call option with the issuer after 10 years from the date of allotment, only with prior approval of RBI. Perpetual with call option with the issuer after 10 years from the date of allotment, only with prior approval of RBI.

Sr. No.	Series of NCS/ISIN	Tenor/ Period of Maturity	Coupon	Amount (in cr.)	Date of Allotment	Redemption Date/ Schedule	Credit Rating	Secured / unsecured	Security
			call option is not exercise after 10 years.						
	INE121A08OU0 (Series PDI 29)		the first 10 years with step-up option of 100 bps which shall come into effect if the call option is not exercise after 10 years.		2022	•	IND AA ICRA AA	Unsecured	-
	INE121A08OV8 (Series PDI 30)	Perpetual ²⁵	9.15% for the first 10 years with step-up option of 100 bps which shall come into effect if the call option is not exercise after 10 years.		August 23, 2022	•	IND AA ICRA AA	Unsecured	
	INE121A08OW6 (Series PDI 31)	Perpetual ²⁶	9.15% for the first 10 years with step-up option of 100 bps which shall come into effect if the call option is not exercise after 10 years.		September 27, 2022	_	IND AA ICRA AA	Unsecured	-
	INE121A08OX4 (Series PDI 32)	Perpetual ²⁷	9.15% for the first 10 years with step-up option of 100 bps which shall come into effect if the call option is not exercise after 10		October 28, 2022	•	IND AA ICRA AA	Unsecured	-

Perpetual with call option with the issuer after 10 years from the date of allotment, only with prior approval of RBI. Perpetual with call option with the issuer after 10 years from the date of allotment, only with prior approval of RBI. Perpetual with call option with the issuer after 10 years from the date of allotment, only with prior approval of RBI. Perpetual with call option with the issuer after 10 years from the date of allotment, only with prior approval of RBI.

Sr. No.	Series of NCS/ISIN	Tenor/ Period of Maturity	Coupon	Amount (in cr.)	Date of Allotment	Redemption Date/ Schedule	Credit Rating	Secured / unsecured	Security
			years.						
	INE121A08OY2 (Series PDI 33)	Perpetual ²⁸	9.15% for the first 10 years with step-up option of 100 bps which shall come into effect if the call option is not exercise after 10 years.		November 30, 2022	_	IND AA ICRA AA	Unsecured	
Tota	1	1		INR 19,195.70					

The total amount outstanding for secured non-convertible securities after IND AS adjustment is INR 15,833.73 crores and unsecured non-convertible securities after IND AS adjustment is INR 4,036.16 crores.

(f) List of Top 10 holders of non-convertible securities in terms of value (in cumulative basis) as on last quarter end date (December 31, 2022):

S. No	Name of holder of Non-convertible Securities	Amount (in cr.)	% of total non- convertible securities outstanding
1	State Bank of India	INR 1,950.00	10.16%
2	Aditya Birla Sun Life Mutual Fund	INR 1,205.00	6.28%
3	Larsen and Toubro Limited	INR 805.00	4.19%
4	SBI Mutual Fund	INR 780.20	4.06%
5	Kotak Mutual Fund	INR 650.00	3.39%
6	HDFC Life Insurance Company Limited	INR 640.00	3.33%
7	HDFC Mutual Fund	INR 580.00	3.02%
8	ICICI Prudential Mutual Fund	INR 575.00	3.00%
9	SBI Life Insurance Company Limited	INR 520.00	2.71%
10	Azim Premji Trust	INR 502.50	2.62%
Total		INR 8,207.70	42.76%

(g) Details of Outstanding Commercial Paper as at the end of the last quarter²⁹ in the following format:

Sr. No.	ISIN of Commercial Paper	Maturity Date	Amount Outstanding as on December 31, 2022 ³⁰ (in cr.)
1.	INE121A14TV5 (Series SA04)	March 20, 2023	INR 500.00
2.	INE121A14UC3 (Series SA15)	July 06, 2023	INR 50.00
3.	INE121A14UC3 (Series SA16)	July 06, 2023	INR 25.00
4.	INE121A14UC3 (Series SA17)	July 06, 2023	INR 50.00
5.	INE121A14UC3 (Series SA18)	July 06, 2023	INR 25.00
6.	INE121A14UE9 (Series SA19)	February 03, 2023	INR 200.00
7.	INE121A14UE9 (Series SA20)	February 03, 2023	INR 125,00
8.	INE121A14UE9 (Series SA21)	February 03, 2023	INR 100.00
9.	INE121A14UE9 (Series SA22)	February 03, 2023	INR 75.00
10.	INE121A14UD1 (Series SA23)	August 04, 2023	INR 50.00
11.	INE121A14UH2 (Series SA30)	January 18, 2023	INR 100.00
12.	INE121A14UI0 (Series SA 31)	January 09, 2023	INR 250.00
13.	INE121A14UI0 (Series SA 32)	January 09, 2023	INR 200.00
14.	INE121A14UI0 (Series SA 33)	January 09, 2023	INR 50.00
15.	INE121A14UJ8 (Series SA34)	January 13, 2023	INR 200.00

Perpetual with call option with the issuer after 10 years from the date of allotment, only with prior approval of RBI.

INE121A14UE9 (Series SA19 to SA22), INE121A14UH2 (Series SA30), INE121A14UI0 (Series SA31 to SA33), INE121A14UJ8 (Series SA34), INE121A14UL4 (Series SA36 and SA37), INE121A14UN0 (Series SA39), INE121A14UK6 (Series SA35) and INE121A14UM2 (Series SA38) were outstanding on December 31, 2022, but have since been redeemed and repaid in full on their respective maturity dates being February 3, 2023 (SA19 to SA22), January 18, 2023 (SA30), January 9, 2023 (SA31 to SA33), January 13, 2023 (SA34), February 7, 2023 (SA36 and SA37), January 31, 2023 (SA39), February 10, 2023 (SA35) and February 15, 2023 (SA38).

INE121A14UR1 (SA45 to SA50), INE121A14UQ3 (SA43 and SA44), INE121A14UP5 (SA42) and INE121A14UO8 (SA40 and SA41) have also been issued in the month of January, 2023.

Sr. No.	ISIN of Commercial Paper	Maturity Date	Amount Outstanding as on December 31, 2022 ³⁰
140.			(in cr.)
16.	INE121A14UK6 (Series SA35)	February 10, 2023	INR 1000.00
17.	INE121A14UL4 (Series SA36)	February 07, 2023	INR 500.00
18.	INE121A14UL4 (Series SA37)	February 07, 2023	INR 500.00
19.	INE121A14UM2 (Series SA38)	February 15, 2023	INR 500.00
20.	INE121A14UN0 (Series SA39)	January 31, 2023	INR 500.00
Total			INR 5,000.00

^{*} The total amount outstanding after IND AS adjustment is INR 4,960.49 crores.

(h) Details of the rest of the borrowing (if any including hybrid debt like FCCB, Optionally Convertible Debentures/Preference Shares):-

As of December 31, 2022, our Company has no outstanding amounts in relation to hybrid debt like FCCB, optionally convertible debentures/preference shares.

- (i) Restrictive Covenants: The loans availed by our Company contain certain restrictive covenants, including requirement for the Company to obtain prior written consent of the lenders for:
- (a) entering into any merger and amalgamation.
- (b) winding up or liquidating its affairs.
- (c) changing the general nature of its business.
- (d) making any amendments to its constitutional documents except in relation to the amendments made in the constitutional documents in compliance with regulatory requirements.

This is an indicative list and there may be such other additional terms under the various borrowing arrangements entered into by our Company and certain of our Subsidiaries.

For the purpose of the Issue, our Company has obtained the necessary consent from our lender, as required under the relevant borrowing arrangements for undertaking activities relating to the Issue.

(j) The amount of corporate guarantee issued by the Issuer along with details of the counterparty (viz. name and nature of the counterparty, subsidiary, Joint Venture entity, group company etc) on behalf of whom it has been issued.

As on the date of this Draft Shelf Prospectus, no corporate guarantees have been issued by the Issuer.

(k) Details of inter corporate loans

As on the date of this Draft Shelf Prospectus, our Company has no outstanding inter-corporate deposits.

(l) As on the date of this Draft Shelf Prospectus, there has been no default in payment of principal or interest on any existing term loan, debt security issued by the Issuer and other financial indebtedness including corporate guarantee issued by the Company, in the past 3 (three) years.

As on the date of this Draft Shelf Prospectus, our Company has not defaulted in payment of principal or interest on any existing term loan, debt security and other financial indebtedness including corporate guarantees issued by our Company, in the past 3 (three) years.

(m) As on the date of this Draft Shelf Prospectus, there has been no default and non-payment of statutory dues, except:

As on the date of this Draft Shelf Prospectus, there are no subsisting instances of non-payment or defaults in the payment of statutory dues by our Company.

(n) Details of any outstanding borrowings taken/ debt securities issued for consideration other than cash; whether (i) in whole or part; (ii) at a premium or discount, or (iii) in pursuance of an option or not;

As on December 31, 2022, our Company has no outstanding borrowings taken / debt securities issued (a) for consideration other than cash, whether in whole or in part, (b) at a premium or discount, other than (i) commercial papers, which are issued at discount and redeemable at face value, and (ii) non-convertible securities issued at a premium or discount as set out at point 15 of the Capital Structure under Section III of this Draft Shelf Prospectus, or (c) in pursuance of an option.

MATERIAL DEVELOPMENTS

There have been no material developments since April 1, 2022 and there haven't arisen any circumstances that would materially or adversely affect the operations, or financial condition or profitability of our Company or the value of its assets or its ability to pay its liabilities within the next 12 months, except as stated below.

1. Application to RoC for merger of Payswiff Solutions Private Limited and Payswiff Services Private Limited with Payswiff Technologies Private Limited.

Our Company's joint venture Payswiff Technologies Private Limited has filed an application with the RoC dated July 30, 2022 for merger with its subsidiaries. Payswiff Technologies Private Limited is awaiting final order from the NCLT.

2. **ESOP** allotments

During the period subsequent to March 31, 2022, the Company has made allotments of 738,905 Equity Shares with a face value of $\stackrel{?}{\stackrel{?}{$\sim}}$ 2 per share at various rates to employees who are eligible for equity shares of the company under Employee Stock Options Scheme, 2016 of our Company. The total consideration received by our Company for the issue of Equity Shares is $\stackrel{?}{\stackrel{?}{\stackrel{?}{$\sim}}}$ 17.70 crores.

3. Permission to undertake factoring business from RBI

Pursuant to the RBI circular dated January 20, 2022 all NBFC - Investment and Credit Companies (NBFC-ICC) with asset size of ₹ 1,000 crores and above are permitted to undertake factoring business. In this regard, our Company in the month of May 2022 had applied with RBI to obtain certificate of registration. In response to our application, RBI vide letter dated December 15, 2022, has permitted the Company to undertake factoring business and issued a certificate of registration under Section 3 of the Factoring Regulations Act, 2011. RBI has further advised the Company to commence the factoring business within six months from the date of the grant of certificate of registration.

4. Sale of Non-Performing Assets to Asset Reconstruction Company

During the period after March 31, 2022, the company has sold 156 accounts aggregating to ₹ 14.21 Crores for consideration of ₹5.62 crores. This has been disclosed by the company in December 2022 results.

5. Share Swap Agreement dated March 28, 2023 ("Share Swap Agreement") entered into amongst our Company and TVS Supply Chain Solutions Limited ("TVSSCSL"), White Data Systems India Private Limited ("WDSIPL"), Vellayan Narayanan, Vellayan Lakshmanan and S Ramesh Kumar

Our Company has entered into the Share Swap Agreement with TVSSCPL for the sale of 12,75,917 equity shares constituting 30.87% of the equity shares held by our Company in WDSIPL to TVSSCSL at a price of Rs.315.34 per share. As consideration for sale of WDSIPL shares, the Company will be issued 22,35,265 0.0001% compulsory convertible preference shares of face value of ₹1 each of TVSSCSL at an issue price of ₹180 per share (with a conversation ration of 1:1 where each compulsorily convertible preference share will convert into one equity share of ₹1 each of TVSSCSL) through preferential allotment via private placement. Consequently, WDSIPL will cease to be an associate of our Company upon completion of transaction for consideration other than cash.

RELATED PARTY TRANSACTIONS

RELATED PARTY TRANSACTIONS

For details of the related party transaction As at and for each of the years ended March 31, 2022, 2021 and 2020, as per the requirements under the applicable accounting standards, see "Financial Information" on page 372.

SECTION VI: ISSUE RELATED INFORMATION

TERMS OF THE ISSUE

Authority for this Issue

At the meeting of the Board of Directors of our Company held on January 31, 2023, the Board of Directors approved the issuance of NCDs of the face value ₹ 1,000 each, for an amount up to ₹ 5,000 crores in one or more tranches. Further, the present borrowing is within the borrowing limits of ₹110,000 crores under Section 180(1)(c) of the Companies Act, 2013 duly approved by the members of our Company vide their resolution passed at the AGM held on July 29, 2022. The NCDs pursuant to this Issue will be issued on terms and conditions as set out in the Shelf Prospectus and the relevant Tranche Prospectus for each Tranche Issue.

Principal terms and conditions of this Issue

The NCDs being offered as part of this Issue are subject to the provisions of the SEBI NCS Regulations, the relevant provisions of the Companies Act, 2013, our Memorandum and Articles of Association, the terms of this Draft Shelf Prospectus, the Shelf Prospectus, the relevant Tranche Prospectus the Application Forms, the Abridged Prospectus, the terms and conditions of the Debenture Trustee Agreement and the Debenture Trust Deed, other applicable statutory and/or regulatory requirements including those issued from time to time by SEBI, the Government of India, the Stock Exchanges, RBI and/or any other statutory or regulatory authorities relating to the offer, issue and listing of securities and any other documents that may be executed in connection with the NCDs.

Ranking of the NCDs

The NCDs would constitute secured and senior obligations of our Company and subject to any obligations under applicable statutory and/or regulatory requirements, shall be secured by way of an exclusive charge by way of hypothecation of Charged Receivables of the Company, created in favour of the Debenture Trustee, as specifically set out in and fully described in the Debenture Trust Deed, such that a security cover at least of 100% of the outstanding principal amounts and interest thereon is maintained at all times until the Maturity Date. The NCDs proposed to be issued under this Issue and all earlier issues of debentures, bond issuances and loans outstanding in the books of our Company having corresponding assets as security, shall rank *pari passu* without preference of one over the other except that priority for payment shall be as per applicable date of redemption / repayment. We have received necessary consent from the relevant lenders, debenture trustees and security trustees for creating an exclusive charge in favour of the Debenture Trustee in relation to the NCDs.

In terms of SEBI Circular no. SEBI/HO/MIRSD/CRADT/CIR/P/2020/218 dated November 3, 2020, our Company is required to obtain permissions or consents from or provide intimations to the prior creditors for proceeding with this Issue, if pari passu security is sought to be created. However, exclusive charge by way of hypothecation of Charged Receivables of the Company is being provided as security for this Issue and these assets have no prior charge by any creditor of our Company.

Security

The principal amount of the NCDs to be issued in terms of this Draft Shelf Prospectus together with all interest due and payable on the NCDs, subject to any obligations under applicable statutory and/or regulatory requirements shall be secured by way of an exclusive charge by way of hypothecation of Charged Receivables of the Company, with security cover of 100% on the outstanding principal amounts and interest thereon the interest due thereon issued pursuant to the Issue, created in favour of the Debenture Trustee, as specifically set out in and fully described in the Debenture Trust Deed. The security is estimated to be created prior to the listing of the NCDs with the stock exchanges.

Further, NCDs shall be considered as secured only if the charged asset is registered with sub-registrar and RoC or Central Registry of Securitisation Asset Reconstruction and Security Interest ("CERSAI") or Depository etc., as applicable, or is independently verifiable by the Debenture Trustee

Pursuant to the SEBI Circular no. SEBI/HO/MIRSD/CRADT/CIR/P/2020/218 dated November 3, 2020, our Company has entered into the Debenture Trustee Agreement with the Debenture Trustee and proposes to complete the execution of the Debenture Trust Deed before making the application for listing of the NCDs for the benefit of the NCD Holders, the terms of which shall govern the appointment of the Debenture Trustee and the issue of the NCDs.

Under the terms of the Debenture Trust Deed, our Company will covenant with the Debenture Trustee that it will pay the NCD Holders, the principal amount on the NCDs on the relevant redemption date and also that it will pay the interest due on NCDs on the rate specified in the relevant Tranche Prospectus for each Tranche Issue and in the Debenture Trust Deed.

The Debenture Trust Deed will also provide that our Company may withdraw any portion of the security and replace with another asset of the same or higher value ensuring the minimum security cover is maintained till the Maturity Date of the NCDs.

Without prejudice to the aforesaid, in the event our Company fails to execute the Debenture Trust Deed within the period specified in Regulation 18 of the SEBI NCS Regulations or such other time frame as may be stipulated from time-to-time, our Company shall also pay interest of at least 2% (two per cent) per annum to the NCD holders, over and above the interest rate

on the NCDs specified in the relevant Tranche Prospectus for each Tranche Issue, till the execution of the Debenture Trust Deed and in accordance with the applicable laws.

Debenture Redemption Reserve

In accordance with the recent amendments to the Companies Act, 2013, and the Companies (Share Capital and Debentures) Rules 2014, read with Rule 16 of the SEBI NCS Regulations, any non-banking finance company registered with Reserve Bank of India under section 45- IA of the RBI Act, 1934 ("NBFCs") that intends to issue debentures to the public are no longer required to create a DRR for the purpose of redemption of debentures. The Government, in the union budget for the Financial Year 2019-2020 had announced that NBFCs raising funds in public issues would be exempt from the requirement of creating a DRR.

Pursuant to the amendment to the Companies (Share Capital and Debentures) Rules, 2014, notified on August 16, 2019, and as on the date of filing this Draft Shelf Prospectus, our Company is not required to create DRR for the purpose of redemption of the NCDs. Accordingly, no debenture redemption reserve shall be created by our Company for the purpose of redemption of the NCDs or in connection with the Issue. The Company shall, as per the Companies (Share Capital and Debentures) Rules 2014 and other laws applicable from time to time, invest or deposit, as the case may be, the applicable amounts, within the specified timelines, in respect of debentures maturing during the year ending on the 3lst day of March of the next year, in any one or more methods of investments or deposits stipulated under the applicable law. Provided that the amount remaining invested or deposited, as the case may be, shall not at any time fall below the specified percentage, which is presently stipulated at 15% (fifteen percent) of the amount of the debentures maturing during the year ending on March 31 of the next year, in any of the following instruments or such other instruments as may be permitted under the applicable laws.

- 1. in deposits with any scheduled bank, free from any charge or lien;
- 2. in unencumbered securities of the Central Government or any State Government;
- 3. in unencumbered securities mentioned in sub-clause (a) to (d) and (ee) of section 20 of the Indian Trusts Act, 1882;
- 4. in unencumbered bonds issued by any other company which is notified under sub-clause (f) of section 20 of the Indian Trusts Act. 1882:

Provided further that the amount invested or deposited as above shall not be used for any purpose other than for redemption of debentures maturing during the year referred above.

Face Value

The face value of each of the NCDs shall be ₹ 1,000.

NCD Holder not a shareholder

The NCD Holders will not be entitled to any of the rights and privileges available to the equity and/or preference shareholders of our Company, except to the extent as may be prescribed under the Companies Act, 2013 and the rules prescribed thereunder, the SEBI LODR Regulations and any other applicable law.

Rights of the NCD Holders

Some of the significant rights available to the NCD Holders are as follows:

- 1. The NCDs shall not, except as provided in the Companies Act, 2013, our Memorandum and Articles of Association and/or the Debenture Trust Deed, confer upon the NCD Holders thereof any rights or privileges available to our members including the right to receive notices, or to attend and/or vote, at our general meeting. However, if any resolution affecting the rights attached to the NCDs is to be placed before the members, the said resolution will first be placed before the concerned registered NCD Holders for their consideration. In terms of Section 136 of the Companies Act, 2013, the NCD Holders shall be entitled to inspect a copy of the financial statements and copy of the Debenture Trust Deed at the Registered Office of our Company during business hours on a specific request made to
- 2. Subject to applicable statutory/ regulatory requirements and terms of the Debenture Trust Deed, including requirements of the RBI, the rights, privileges and conditions attached to the NCDs may be varied, modified and/or abrogated with the consent in writing of the holders of at least three-fourths of the outstanding amount of the NCDs or with the sanction of a special resolution passed at a meeting of the concerned NCD Holders, provided that nothing in such consent or resolution shall be operative against us, where such consent or resolution modifies or varies the terms and conditions governing the NCDs, if the same are not acceptable to us.
- 3. In case of NCDs held in (i) dematerialized form, the person for the time being appearing in the register of beneficial owners of the Depositories; and (ii) physical form on account of re-materialization, the registered NCD Holders or in case of joint-holders, the one whose name stands first in the register of debenture holders shall be entitled to vote in respect of such NCDs, either in person or by proxy, at any meeting of the concerned NCD Holders and every such

NCD Holder shall be entitled to one vote on a show of hands and on a poll, his/her voting rights on every resolution placed before such meeting of the NCD Holders shall be in proportion to the outstanding nominal value of NCDs held by him/her.

- 4. The NCDs are subject to the provisions of the SEBI NCS Regulations, provisions of the Companies Act, 2013, our Memorandum and Articles of Association, the terms of this Draft Shelf Prospectus the Shelf Prospectus, the relevant Tranche Prospectus for each Tranche Issue. The terms and conditions of the Debenture Trust Deed, requirements of the RBI, other applicable statutory and/or regulatory requirements relating to this issue and listing, of securities and any other documents that may be executed in connection with the NCDs.
- 5. For NCDs in physical form on account of re-materialization, a register of debenture holders will be maintained in accordance with Section 88 and Section 94 of the Companies Act, 2013 and all interest and principal sums becoming due and payable in respect of the NCDs will be paid to the registered holder thereof for the time being or in the case of joint-holders, to the person whose name stands first in the register of debenture holders as on the Record Date. For NCDs in dematerialized form, all interest and principal sums becoming due and payable in respect of the NCDs will be paid to the person for the time being appearing in the register of beneficial owners of the Depositories. In terms of Section 88(3) of the Companies Act, 2013, the register of beneficial owners maintained by a Depository for any NCDs in dematerialized form under Section 11 of the Depositories Act shall be deemed to be a register of debenture holders for this purpose. The same shall be maintained at the Registered Office of our Company under Section 94 of the Companies Act, 2013 unless the same has been moved to another location after obtaining the consent of the NCD Holders as given thereunder.
- 6. Subject to compliance with RBI, NCDs can be rolled over only with the consent of the NCD Holders of at least 75% of the outstanding amount of the NCDs after providing at least 15 days prior notice for such roll over and in accordance with the SEBI NCS Regulations. Our Company shall redeem the debt securities of all the debt securities holders, who have not given their positive consent to the roll-over.

The aforementioned rights of the NCD Holders are merely indicative. The final rights of the NCD Holders will be as per the terms of this Draft Shelf Prospectus and the Debenture Trust Deed.

Trustees for the NCD holders

We have appointed IDBI Trusteeship Services Limited to act as the Debenture Trustees for the NCD Holder(s) in terms of Regulation 8 of the SEBI NCS Regulations and Section 71(5) of the Companies Act, 2013 and the rules prescribed thereunder. Our Company and the Debenture Trustee will execute a Debenture Trust Deed, *inter alia*, specifying the powers, authorities and obligations of the Debenture Trustee and us with respect to NCDs. The NCD Holder(s) shall, without further act or deed, be deemed to have irrevocably given their consent to the Debenture Trustee or any of its agents or authorised officials to do all such acts, deeds, matters and things in respect of or relating to the NCDs as the Debenture Trustee may in its absolute discretion deem necessary or require to be done in the interest of the NCD Holder(s). Any payment made by us to the Debenture Trustee on behalf of the NCD Holder(s) shall discharge us *pro tanto* to the NCD Holder(s).

The Debenture Trustee will protect the interest of the NCD Holder(s) in the event of default by us in regard to timely payment of interest and repayment of principal and they will take necessary action at our cost.

Events of Default (including manner of voting/conditions of joining Inter Creditor Agreement)

Subject to the terms of the Debenture Trust Deed, the Debenture Trustee at its discretion may, or if so requested in writing by the holders of at least three-fourths of the outstanding amount of the NCDs or with the sanction of a special resolution, passed at a meeting of the NCD Holders, give notice to our Company specifying that the NCDs and/or any particular series of NCDs, in whole but not in part are and have become due and repayable on such date as may be specified in such notice, *inter alia*, if any of the events listed below occurs and is not cured within the cure period(s) (except in relation to (i) and (ii) below), as mutually agreed between the Company and the Debenture Trustee under the Transaction Documents. The description below is indicative and a complete list of events of default, its consequences and the cure periods will be specified in the Debenture Trust Deed. It is hereby clarified that point i and ii below shall not have a cure period, unless the failure to pay is caused by a technical error, in which case a cure period of 1 (one) Working Day shall be available with the Company.

Indicative list of Events of Default:

- i. default is committed in payment of the principal amount of the NCDs on the due date(s);
- ii. default is committed in payment of any interest on the NCDs on the due date(s);
- iii. Default is committed in the performance or observance of any material term, any covenants, conditions or agreements on the part of the Company under the Debenture Trust Deed or the other Transaction Documents or deeds entered into between the Company and the Debenture Holder(s)/ Beneficial Owner(s)/ Debenture Trustee;
- iv. Default is committed if any information given to the Company in the Draft Shelf Prospectus, the Shelf Prospectus, the relevant Tranche Prospectus, the Transaction Documents and/or other information furnished and/or the representations and warranties given/deemed to have been given by the Company to the Debenture Holder(s)/ Beneficial Owner(s) for financial assistance by way of subscription to the Debenture is or proves to be misleading or incorrect in any material respect or is found to be incorrect;

- v. a petition for winding up of the Company have been admitted and an order of a court of competent jurisdiction is made for the winding up of the Company or an effective resolution is passed for the winding up of the Company by the members of the Company is made otherwise than in pursuance of a scheme of amalgamation or reconstruction previously approved in writing by the Debenture Trustee and duly carried out into effect or consents to the entry of an order for relief in an involuntary proceeding under any such law, or consents to the appointment or taking possession by a receiver, liquidator, assignee (or similar official) for any or a substantial part of its property or any action is taken towards its re-organisation, liquidation or dissolution;
- vi. an application is filed by the Company, the financial creditor or the operational creditor (as defined under the Insolvency and Bankruptcy Code, 2016, as amended from time to time) before a National Company Law Tribunal under the Insolvency and Bankruptcy Code, 2016, as amended from time to time and the same has been admitted by the National Company Law Tribunal;
- vii. proceedings are initiated against the Company under the insolvency laws or a resolution professional has been appointed under the insolvency laws;
- viii. if in the opinion of the Debenture Trustee further receivables are to be included as security to meet the security cover and on advising the Company, the Company fails to include such receivables as part of the Charged Receivables created in favour of the Debenture Trustee to its reasonable satisfaction;
- ix. if without the prior written approval of the Debenture Trustee, the security or any part thereof is sold, disposed off, charged, encumbered or alienated, pulled down or demolished, other that as provided in the Debenture Trust Deed;
- x. an encumbrancer, receiver or liquidator takes possession of the assets charged as security or any part thereof, or has been appointed or allowed to be appointed of all or any part of the undertaking of the Company and such appointment is, in the opinion of the Debenture Trustee, prejudicial to the security hereby created;
- xi. if an attachment has been levied on the assets charged as security or any part thereof or certificate proceedings have been taken or commenced for recovery of any dues from the Company;
- xii. the Company without the consent of Secured NCD Holders / Debenture Trustee cease to carry on its business or gives notice of its intention to do so;
- xiii. one or more extra ordinary events, conditions or circumstances whether related or not, (including any change in Applicable Law) has occurred or might occur which could collectively or otherwise be expected to affect the ability of the Company to discharge its obligations under this Issue;
- xiv. the Company enters into amalgamation, reorganisation or reconstruction without the prior consent of the Debenture Trustee in writing;
- xv. in the opinion of the Debenture Trustee, the Security created for the benefit of Secured NCD Holders is in jeopardy; and
- xvi. Any other event described as an Event of Default in the Draft Shelf Prospectus, the Shelf Prospectus, this Tranche I Prospectus and the Transaction Documents.

Any event of default shall be called by the Debenture Trustee, upon request in writing of or by way of resolution passed by holders of 75% (seventy five percent) of the outstanding nominal value of all NCDs at any point of time, as set out in the Debenture Trust Deed, except for any default relating to points i, ii, under the "Indicative list of Events of Default" given above, where no such consent/resolution of NCD holders will be required for calling of event of default.

In accordance with the circular (SEBI/HO/MIRSD/CRADT/CIR/P/2020/203) dated October 13, 2020 issued by SEBI on "Standardisation of procedure to be followed by Debenture Trustee(s) in case of 'Default' by Issuers of listed debt securities", post the occurrence of a "default", the consent of the NCD Holders for entering into an inter-creditor agreement (the "ICA")/enforcement of security shall be sought by the debenture trustee after providing a notice to the investors in the manner stipulated under applicable law. Further, the meeting of the NCD Holders shall be held within the period stipulated under applicable law. In case(s) where majority of investors express their consent to enter into the ICA, the debenture trustee shall enter into the ICA on behalf of the investors upon compliance with the conditions as stipulated in the abovementioned circular. In case consents are not received for signing the ICA, the debenture trustee shall take further action, if any, as per the decision taken in the meeting of the investors. The consent of the majority of investors shall mean the approval of not less than 75% of the investors by value of the outstanding debt and 60% of the investors by number at the ISIN level.

Regulation 51 read with the Explanation to Clause A (11) in Part B of Schedule III of the SEBI Listing Regulations, defines 'default' as non-payment of interest or principal amount in full on the pre-agreed date which shall be recognized at the first instance of delay in the servicing of any interest or principal on debt.

It is hereby confirmed, in case of an occurrence of a "default", the Debenture Trustee shall abide and comply with the procedures mentioned in the abovementioned circular (SEBI/HO/MIRSD/CRADT/CIR/P/2020/203) dated October 13, 2020 issued by SEBI.

Minimum Subscription

In terms of the SEBI NCS Regulations, for an issuer undertaking a public issue of debt securities the minimum subscription for public issue of debt securities shall be 75% of the Base Issue. If our Company does not receive the minimum subscription of 75% of the Base Issue within the prescribed timelines under Companies Act and any rules thereto, the entire subscription amount shall be refunded to the Applicants within the timelines prescribed under Applicable Law. In the event, there is a delay,

by our Company in making the aforesaid refund within the prescribed time limit, our Company will pay interest at the rate of 15% per annum for the delayed period.

Under Section 39(3) of the Companies Act, 2013 read with Rule 11(2) of the Companies (Prospectus and Allotment of Securities) Rules, 2014 if the stated minimum subscription amount is not received within the specified period, the application money received is to be credited only to the bank account from which the subscription was remitted. To the extent possible, where the required information for making such refunds is available with our Company and/or Registrar, refunds will be made to the account prescribed. However, where our Company and/or Registrar does not have the necessary information for making such refunds, our Company and/or Registrar will follow the guidelines prescribed by SEBI in this regard including its circular HO/MIRSD/DOP1/CIR/P/2018/73 dated April 20, 2018.

Market Lot and Trading Lot

The NCDs shall be allotted in dematerialized form. As per the SEBI NCS Regulations, the trading of the NCDs is in dematerialised form and the tradable lot is one NCD.

Please note that the NCDs shall cease to trade from the Record Date (for payment of the principal amount and the applicable interest for such NCDs) prior to redemption of the NCDs.

Allotment in this Issue will be in electronic form multiples of one NCD. For further details of Allotment, see the "Issue Procedure" beginning on page 259.

Nomination facility to NCD Holders

In accordance with Section 72 of the Companies Act, 2013 (read with Rule 19 of the Companies (Share Capital and Debentures) Rules, 2014, the sole NCD Holder or first NCD Holder, along with other joint NCD Holders (being individual(s) may nominate any one person (being an individual) who, in the event of death of the sole holder or all the joint-holders, as the case may be, shall become entitled to the NCDs. Where the nomination is made in respect of the NCDs held by more than one person jointly, all joint holders shall together nominate any person as nominee. A person, being a nominee, becoming entitled to the NCDs by reason of the death of the NCD Holder(s), shall be entitled to the same rights to which he would be entitled if he were the registered holder of the NCD. Where the nominee is a minor, the NCD Holder(s) may make a nomination to appoint, in the prescribed manner, any person to become entitled to the NCDs, in the event of his death, during the minority. A nomination shall stand rescinded upon sale/transfer/alienation of the NCDs by the person nominating. A buyer will be entitled to make a fresh nomination in the manner prescribed. When the NCDs are held by two or more persons, the nominee shall become entitled to receive the amount only on the demise of all such NCD Holders. Fresh nominations can be made only in the prescribed form available on request at our Registered/ Corporate Office, at such other addresses as may be notified by us, or at the office of the Registrar to the Issue or the transfer agent.

NCD Holders are advised to provide the specimen signature of the nominee to enable us to expedite the transmission of the NCDs to the nominee in the event of demise of the NCD Holders. The signature can be provided in the Application Form or subsequently at the time of making fresh nominations. This facility of providing the specimen signature of the nominee is purely optional.

In accordance with the Section 72 read with the Companies (Share Capital and Debentures) Rules, 2014, any person who becomes a nominee by virtue of the above said Section, shall upon the production of such evidence as may be required by our Board, elect either:

- (a) To register himself or herself as the holder of the NCDs; or
- (b) To make such transfer of the NCDs, as the deceased holder could have done.

Further, our Board may at any time give notice requiring any nominee to choose either to be registered himself or herself or to transfer the NCDs, and if the notice is not complied with, within a period of 90 days, our Board may thereafter withhold payment of all interests or other monies payable in respect of the NCDs, until the requirements of the notice have been complied with.

A nomination may be cancelled or varied by nominating any other person in place of the present nominee, by the Secured NCD Holder who has made the nomination, by giving a notice of such cancellation or variation in the prescribed manner as per applicable laws. The cancellation or variation shall take effect from the date on which the notice of such variation or cancellation is received.

Since the allotment of Secured NCDs will be made only in dematerialized mode, there is no need to make a separate nomination with our Company. Nominations registered with the respective Depository Participant of the Applicant would prevail. If the investors require changing their nomination, they are requested to inform their respective Depository Participant.

Transfer/Transmission of NCD(s)

The NCDs shall be transferred or transmitted freely in accordance with the applicable provisions of the Companies Act, 2013. The NCDs held in dematerialized form shall be transferred subject to and in accordance with the rules/procedures as prescribed

by the Depositories and the relevant DPs of the transferor or transferee and any other applicable laws and rules notified in respect thereof. The transferee(s) should ensure that the transfer formalities are completed prior to the Record Date.

In the absence of the same, interest will be paid/redemption will be made to the person, whose name appears in the register of debenture holders maintained by the Depositories. In such cases, claims, if any, by the transferees would need to be settled with the transferor(s) and not with the Issuer or Registrar. The seller should give delivery instructions containing details of the buyer's DP account to his depository participant.

For further details, see "Issue Structure" beginning on page 255, for the implications on the interest applicable to NCDs held by individual NCD Holders on the Record Date and NCDs held by non-individual NCD Holders on the Record Date.

NCDs held in physical form, pursuant to any rematerialisation, as above, cannot be transferred except by way of transmission or transposition. Any trading of the NCDs issued pursuant to this Issue shall be compulsorily in dematerialized form only. The procedure for transmission of securities has been further simplified vide the Securities and Exchange Board of India (Listing Obligations and Disclosure Requirements) (Fourth Amendment) Regulations, 2022 Gazette Notification no. SEBI/LAD-NRO/GN/2022/80 dated April 25th, 2022.

Title

In case of:

- NCDs held in the dematerialised form, the person for the time being appearing in the register of beneficial owners maintained by the Depositories; and
- the NCDs held in physical form pursuant to rematerialization, the person for the time being appearing in the register of NCD Holders shall be treated for all purposes by our Company, the Debenture Trustee, the Depositories and all other persons dealing with such person, as the holder thereof and its absolute owner for all purposes whether or not it is overdue and regardless of any notice of ownership, trust or any interest in it or any writing on, theft or loss of the consolidated NCD certificates issued in respect of the NCDs and no person will be liable for so treating the NCD holder.

No transfer of title of an NCD will be valid unless and until entered on the register of NCD holders or the register of beneficial owners maintained by the Depositories prior to the Record Date. In the absence of transfer being registered, interest and/or maturity amount, as the case may be, will be paid to the person, whose name appears first in the register of the NCD Holders maintained by the Depositories and/or our Company and/or the Registrar, as the case may be. In such cases, claims, if any, by the purchasers of the NCDs will need to be settled with the seller of the NCDs and not with our Company or the Registrar. The provisions relating to transfer and transmission and other related matters in respect of our Company's shares contained in the Articles of Association of our Company and the relevant provisions of the Companies Act, 2013, shall apply, *mutatis mutandis* (to the extent applicable) to the NCD(s) as well.

Succession

Where NCDs are held in joint names and one of the joint NCD Holder dies, the survivor(s) will be recognized as the NCD Holder(s). It will be sufficient for our Company to delete the name of the deceased NCD Holder after obtaining satisfactory evidence of his death. Provided, a third person may call on our Company to register his name as successor of the deceased NCD Holder after obtaining evidence such as probate of a will for the purpose of proving his title to the NCDs. In the event of demise of the sole or first holder of the NCDs, our Company will recognise the executors or administrator of the deceased NCD Holders, or the holder of the succession certificate or other legal representative as having title to the NCDs only if such executor or administrator obtains and produces probate or letter of administration or is the holder of the succession certificate or other legal representation, as the case may be, from an appropriate court in India. Our Board of Directors or any other person authorised by our Board of Directors in their absolute discretion may, in any case, dispense with production of probate or letter of administration or succession certificate or other legal representation. In case of death of NCD Holders who are holding NCDs in dematerialised form, third person is not required to approach our Company to register his name as successor of the deceased NCD Holder. The successor of the deceased NCD Holder shall approach the respective Depository Participant for this purpose and submit necessary documents as required by the Depository Participant.

Where a non-resident Indian becomes entitled to the NCDs by way of succession, the following steps have to be complied with:

- 1. Documentary evidence to be submitted to the legacy cell of the RBI to the effect that the NCDs were acquired by the non-resident Indian as part of the legacy left by the deceased NCD Holder.
- 2. Proof that the non-resident Indian is an Indian national or is of Indian origin.
- 3. Such holding by a non-resident Indian will be on a non-repatriation basis.

Joint-holders

Where two or more persons are holders of any NCD(s), they shall be deemed to hold the same as joint holders with benefits of survivorship subject to other provisions contained in the Articles of Association.

Procedure for re-materialisation of NCDs

NCD Holders who wish to hold the NCDs in physical form may do so by submitting a request to their DP at any time after Allotment in accordance with the applicable procedure stipulated by the DP, in accordance with the Depositories Act and/or rules as notified by the Depositories from time to time. Holders of NCDs who propose to rematerialise their NCDs, would have to mandatorily submit details of their bank mandate along with a copy of any document evidencing that the bank account is in the name of the holder of such NCDs and their Permanent Account Number to the Company and the DP. No proposal for rematerialisation of NCDs would be considered if the aforementioned documents and details are not submitted along with the request for such rematerialisation.

Restriction on transfer of NCDs

There are no restrictions on transfers and transmission of NCDs allotted pursuant to this Issue. Pursuant to the SEBI LODR IV Amendment, NCDs held in physical form, pursuant to any rematerialisation, as above, cannot be transferred except by way of transmission or transposition, from December 4, 2018. However, any trading of the NCDs issued pursuant to this Issue shall be compulsorily in dematerialised form only.

Period of subscription

ISSUE SCHEDULE				
ISSUE OPENING DATE	As specified in relevant Tranche Prospectus			
ISSUE CLOSING DATE	As specified in relevant Tranche Prospectus			
PAY IN DATE	Application Date. The entire Application Amount is payable on Application			
DEEMED DATE OF The date on which the Board of Directors/or Debenture Committee approves the Allotment of the NCD				
ALLOTMENT	each Tranche Issue or such date as may be determined by the Board of Directors/ or a committee approved			
	by the Board of Directors thereof and notified to the Designated Stock Exchange. The actual Allotment of			
	NCDs may take place on a date other than the Deemed Date of Allotment. All benefits relating to the NCDs			
including interest on NCDs shall be available to the NCD Holders from the Deemed Date of Allo				

This Issue shall remain open for subscription on Working Days from 10 a.m. to 5 p.m.(Indian Standard Time) during the period indicated in the relevant Tranche Prospectus, except that this Issue may close on such earlier date or extended date as may be decided by the Board of Directors of our Company or Debenture Committee subject to compliance with Regulation 33A of the SEBI NCS Regulations. In the event of an early closure or extension of this Issue, our Company shall ensure that notice of the same is provided to the prospective investors through an advertisement in all the newspapers in which pre-issue advertisement and advertisement for opening or closure of this Issue have been given on or before such earlier or initial date of Issue closure. On the Issue Closing Date, the Application Forms will be accepted only between 10 a.m. and 3 p.m. (Indian Standard Time) and uploaded until 5 p.m. or such extended time as may be permitted by the Stock Exchanges. Further, pending mandate requests for bids placed on the last day of bidding will be validated by 5 p.m. (Indian Standard Time) on one Working Day after the Issue Closing Date. For further details please refer to the chapter titled "Issue Related Information" on page 241 of this Draft Shelf Prospectus.

Due to limitation of time available for uploading the Applications on the Issue Closing Date, Applicants are advised to submit their Application Forms one day prior to the Issue Closing Date and, no later than 3.00 p.m. (Indian Standard Time) on the Issue Closing Date. Applicants are cautioned that in the event a large number of Applications are received on the Issue Closing Date, there may be some Applications which are not uploaded due to lack of sufficient time to upload. Such Applications that cannot be uploaded will not be considered for allocation under the Issue. Application Forms will only be accepted on Working Days during the Issue Period. Neither our Company, nor the Lead Managers or Trading Members of the Stock Exchanges are liable for any failure in uploading the Applications due to failure in any software/hardware systems or otherwise. Please note that the Basis of Allotment under the Issue will be on the basis of date of upload of each application into the electronic book of the Stock Exchanges in accordance with the SEBI Operational Circular. However, in the event of oversubscription, on such date, the allotments would be made to the applicants on proportionate basis.

Taxation

Income tax is deductible at source on interest on debentures held by resident Indians as per the provisions of Section 193 of the IT Act. However, no income tax is deductible under Section 193 of the IT Act in the case of residents where such debentures are in dematerialized form and are listed on a recognized stock exchange. Accordingly, tax will not be withheld by our Company from payment of interest on NCD held by a person resident in India. However, this exception in Section 193 of the IT Act is removed by way of an amendment in Finance Bill, 2023. This will be applicable with effect from April 1, 2023 and will accordingly apply to the assessment year 2024-2025 (Financial Year 2023-2024) and subsequent assessment years, upon the said Finance Bill, 2023 being approved and enacted into the IT Act. Consequent to that, tax will be deducted at source at 10% on the interest credit (in case where interest is paid to Individual or HUF, no TDS will be deducted where interest paid is less than 5,000 and interest is paid by way of account payee cheque), in accordance with applicable law and as amended from time to time.

In case of NCDs held in physical form, as per the current provisions of the IT Act, tax will not be deducted at source from interest payable on such NCDs held by the investor, if such interest does not exceed $\leq 5,000$ in any Fiscal. If interest exceeds the prescribed limit of $\leq 5,000$ on account of interest on the NCDs, then the tax will be deducted at applicable rate. However in case of NCD Holders claiming non-deduction or lower deduction of tax at source, as the case may be, the NCD Holder should furnish either (a) a declaration (in duplicate) in the prescribed form i.e. (i) Form 15H which can be given by individuals who are of the age of 60 years or more (ii) Form 15G which can be given by all applicants (other than companies, and firms), or (b) a certificate, from the Assessing Officer which can be obtained by all applicants (including companies and firms) by making

an application in the prescribed form i.e. Form No.13. The aforesaid documents, as may be applicable, should be submitted at the office of the Registrar to the Issue quoting the name of the sole/ first NCD Holder, NCD folio number and the distinctive number(s) of the NCD held, at least seven days prior to the Record Date to ensure non-deduction/lower deduction of tax at source from interest on the NCD. The investors need to submit Form 15H/ 15G/certificate in original with the Assessing Officer for each Fiscal during the currency of the NCD to ensure non-deduction or lower deduction of tax at source from interest on the NCD.

Tax exemption certificate/document, if any, must be lodged at the office of the Registrar to the Issue at least seven days prior to the Record Date or as specifically required, failing which tax applicable on interest will be deducted at source on accrual thereof in our Company's books and/or on payment thereof, in accordance with the provisions of the IT Act and/or any other statutory modification, enactment or notification as the case may be. A tax deduction certificate will be issued for the amount of tax so deducted.

Subject to the terms and conditions in connection with computation of applicable interest on the Record Date, please note that in case the NCDs are transferred and/or transmitted in accordance with the provisions of this Draft Shelf Prospectus read with the provisions of the Articles of Association of our Company, the transferee of such NCDs or the deceased holder of NCDs, as the case may be, shall be entitled to any interest which may have accrued on the NCDs.

Maturity and Redemption

As specified in the relevant Tranche Prospectus.

Put / Call Option

As specified in the relevant Tranche Prospectus.

Deemed Date of Allotment

The date on which our Board of Directors or the Debenture Committee approves the Allotment of the NCDs for the Issue. The actual Allotment of NCDs may take place on a date other than the Deemed Date of Allotment. All benefits relating to the NCDs including interest on NCDs (as specified for each Tranche Issue by way of the relevant Tranche Prospectus) shall be available to the Debenture holders from the deemed date of allotment.

Application in the Issue

NCDs being issued through the relevant Tranche Prospectus can be applied for, through a valid Application Form filled in by the applicant along with attachments, as applicable. Further, Applications in this Issue shall be made through the ASBA facility only.

In terms of Regulation 7 of SEBI NCS Regulations, our Company will make public issue of the NCDs in the dematerialised form only.

However, in the terms of Section 8(1) of the Depositories Act, our Company at the request of the Investors who wish to hold the NCDs in physical form will rematerialise the NCDs. However, trading of the NCDs shall be compulsorily in dematerialised form only.

Application Size

Each Application should be for a minimum of 10 NCDs across all series collectively and in multiples of one NCD thereafter (for all series of NCDs taken individually or collectively), as specified in the relevant Tranche Prospectus.

Applicants can apply for any or all series of NCDs offered hereunder provided the Applicant has applied for minimum application size using the same Application Form.

Applicants are advised to ensure that applications made by them do not exceed the investment limits or maximum number of NCDs that can be held by them under applicable statutory and or regulatory provisions.

Terms of Payment

The entire issue price per NCD, is blocked in the ASBA Account on application itself. In case of allotment of lesser number of NCDs than the number of NCDs applied for, our Company shall unblock the excess amount paid on application to the applicant in accordance with the terms of the Shelf Prospectus and the relevant Tranche Prospectus.

Record Date

15 (fifteen) days prior to the interest payment date, and/or Redemption Date for NCDs issued under the relevant Tranche Prospectus. In case of redemption of NCDs, the trading in the NCDs shall remain suspended between the Record Date and the date of redemption. In case the Record Date falls on a day when the Stock Exchanges are having a trading holiday, the immediate subsequent trading day or a date notified by our Company to the Stock Exchanges, will be deemed as the Record Date.

Interest/Premium and Payment of Interest/Premium

Interest/ Coupon on NCDs

As specified in the relevant Tranche Prospectus for each Tranche Issue.

Payment of Interest

Amount of interest payable shall be rounded off to the nearest Rupee. In the event, the interest / payout of total coupon /redemption amount is a fraction and not an integer, such amount will be rounded off to the nearest integer. By way of illustration if the redemption amount is ₹ 1,837.50 then the amount shall be rounded off to ₹ 1,838. If the date of payment of interest does not fall on a Working Day, then the interest payment will be made on succeeding Working Day, however the calculation for payment of interest will be only till the originally stipulated Interest Payment Date. The dates of the future interest payments would be as per the originally stipulated schedule. Payment of interest will be subject to the deduction of tax as per Income Tax Act or any statutory modification or re-enactment thereof for the time being in force. In case the Redemption Date (also being the last Interest Payment Date) does not fall on a Working Day, the payment will be made on the immediately preceding Working Day, along with coupon/interest on the NCDs until but excluding the date of such payment. The interest/redemption payments shall be made only on the days when the money market is functioning in Mumbai.

Basis of payment of Interest

The Tenor, Coupon Rate / Yield and Redemption Amount applicable for each Series of NCDs shall be determined at the time of Allotment of NCDs pursuant to the relevant Tranche Prospectus. NCDs once allotted under any particular Series of NCDs shall continue to bear the applicable Tenor, Coupon/Yield and Redemption Amount as at the time of original Allotment irrespective of the category of NCD Holder on any Record Date, and such tenor, coupon/yield and redemption amount as at the time of original allotment will not be impacted by trading of any series of NCDs between the categories of persons or entities in the secondary market.

Mode of payment of Interest to NCD Holders

Payment of interest will be made (i) in case of NCDs in dematerialised form, the persons who, for the time being appear in the register of beneficial owners of the NCDs as per the Depositories, as on the Record Date and (ii) in case of NCDs in physical form on account of re-materialization, to the persons whose names appear in the register of debenture holders maintained by us (or to first holder in case of joint-holders) as on the Record Date.

We may enter into an arrangement with one or more banks in one or more cities for direct credit of interest to the account of the NCD Holders. In such cases, interest, on the interest payment date, would be directly credited to the account of those investors who have given their bank mandate.

We may offer the facility of NACH, NEFT, RTGS, Direct Credit and any other method permitted by RBI and SEBI from time to time to effect payments to NCD Holders. The terms of this facility (including towns where this facility would be available) would be as prescribed by RBI.

Manner of Payment of Interest / Refund / Redemption*

The manner of payment of interest / refund / redemption in connection with the NCDs is set out below*:

The bank details will be obtained from the Depositories for payment of Interest / refund / redemption as the case may be. Applicants who are holding the NCDs in electronic form, are advised to immediately update their bank account details as appearing on the records of the depository participant. Neither the Lead Managers, nor our Company, nor the Registrar to the Issue shall have any responsibility and undertake any liability arising from such details not being up to date.

The Registrar to the Issue will issue requisite instructions to the relevant SCSBs to un-block amounts in the ASBA Accounts of the Applicants representing the amounts to unblocked for the Applicants.

*In the event, the interest / payout of total coupon / redemption amount is a fraction and not an integer, such amount will be rounded off to the nearest integer. By way of illustration if the redemption amount is $\[\] 1,837.50$ then the amount shall be rounded off to $\[\] 1,838$.

The mode of interest / refund / redemption payments shall be undertaken in the following order of preference:

1. Direct Credit

Investors having their bank account with the Refund Bank, shall be eligible to receive refunds, if any, through direct credit. The refund amount, if any, would be credited directly to their bank account with the Refund Bank.

2. NACH

National Automated Clearing House which is a consolidated system of ECS. Payment would be done through NACH for Applicants having an account at one of the centres specified by the RBI, where such facility has been made available. This would be subject to availability of complete bank account details including Magnetic Ink Character Recognition ("MICR") code wherever applicable from the depository. Payments through NACH are mandatory for Applicants having a bank account at any of the centres where NACH facility has been made available by the RBI (subject to availability of all information for crediting the refund through NACH including the MICR code as appearing on a cheque leaf, from the depositories), except where applicant is otherwise disclosed as eligible to get payments through NEFT or Direct Credit or RTGS.

3. RTGS

Applicants having a bank account with a participating bank and whose interest payment/ refund/ redemption amounts exceed ₹ 200,000, or such amount as may be fixed by RBI from time to time, have the option to receive payments through RTGS. Such eligible Applicants who indicate their preference to receive interest payment/ refund/ redemption through RTGS are required to provide the IFSC code in the Application Form or intimate our Company and the Registrar to the Issue at least seven days prior to the Record Date. Charges, if any, levied by the Applicant's bank receiving the credit would be borne by the Applicant. In the event the same is not provided, interest payment/ refund/ redemption shall be made through NACH subject to availability of complete bank account details for the same as stated above.

4. NEFT

Payment of interest/ refunds/ redemption shall be undertaken through NEFT wherever the Applicants' banks have been assigned the Indian Financial System Code ("IFSC"), which can be linked to a MICR, if any, available to that particular bank branch. The IFSC Code will be obtained from the website of RBI as on a date immediately prior to the date of payment of refund, duly mapped with MICR numbers. Wherever the Applicants have registered their nine digit MICR number and their bank account number while opening and operating the demat account, the same will be duly mapped with the IFSC Code of that particular bank branch and the payment of interest/ refund/ redemption will be made to the applicants through this method.

5. Registered Post/Speed Post

For all other applicants, including those who have not updated their bank particulars with the MICR code, the interest payment / refund / redemption orders shall be dispatched through speed post/ registered post.

Please note that applicants are eligible to receive payments through the modes detailed in (1), (2) (3), and (4) herein above provided they provide necessary information for the above modes and where such payment facilities are allowed / available.

Please note that our Company shall not be responsible to the holder of NCDs, for any delay in receiving credit of interest / refund / redemption so long as our Company has initiated the process of such request in time.

6. The Registrar to the Issue shall instruct the relevant SCSB or in case of Bids by Retail Individual Investors applying through the UPI Mechanism to the Sponsor Bank, to revoke the mandate and to unblock the funds in the relevant ASBA Account to the extent of the Application Amount specified in the Application Forms for withdrawn, rejected or unsuccessful or partially successful Applications within six Working Days of the Issue Closing Date.

Printing of bank particulars on interest / redemption warrants

As a matter of precaution against possible fraudulent encashment of refund orders and interest/ redemption warrants due to loss or misplacement, the particulars of the Applicant's bank account are mandatorily required to be given for printing on the orders/ warrants. In relation to NCDs applied and held in dematerialized form, these particulars would be taken directly from the Depositories. In case of NCDs held in physical form on account of rematerialisation, the NCD Holders are advised to submit their bank account details with our Company/ Registrar to the Issue at least seven days prior to the Record Date failing which the orders/ warrants will be dispatched to the postal address of the NCD Holders as available in the records of our Company either through speed post, registered post.

Bank account particulars will be printed on the orders/ warrants which can then be deposited only in the account specified.

Loan against NCDs

Pursuant to RBI Circular dated June 27, 2013, our Company, being an NBFC, is not permitted to extend any loans against the security of its NCDs.

Buy Back of NCDs

Our Company may, at its sole discretion, from time to time, consider, subject to applicable statutory and/or regulatory requirements, buy-back the NCDs, upon such terms and conditions as may be decided by our Company.

Our Company may from time to time invite the NCD Holders to offer the NCDs held by them through one or more buy-back schemes and/or letters of offer upon such terms and conditions as our Company may from time to time determine, subject to applicable statutory and/or regulatory requirements. Such NCDs which are bought back may be extinguished, re-issued and/or resold in the open market with a view of strengthening the liquidity of the NCDs in the market, subject to applicable statutory and/or regulatory requirements.

Form of allotment and Denomination of NCDs

In case of Secured NCDs held in physical form on account of rematerialisation, a single certificate will be issued to the Secured NCD Holder for the aggregate amount of the Secured NCDs held ("Consolidated Certificate"). The Applicant can also request for the issue of Secured NCD certificates in denomination of one NCD ("Market Lot"). In case of NCDs held under different Options, as specified in the Prospectus, by a Secured NCD Holder, separate Consolidated Certificates will be issued to the NCD Holder for the aggregate amount of the Secured NCDs held under each Option. It is however distinctly to be understood that the Secured NCDs pursuant to this issue shall be traded only in demat form.

In respect of Consolidated Certificates, we will, only upon receipt of a request from the Secured NCD Holder, split such Consolidated Certificates into smaller denominations subject to the minimum of Market Lot. No fees would be charged for splitting of Secured NCD certificates in Market Lots, but stamp duty payable, if any, would be borne by the Secured NCD Holder. The request for splitting should be accompanied by the original NCD certificate which would then be treated as cancelled by us.

As per the SEBI NCS Regulations, the trading of the NCDs on the Stock Exchange shall be in dematerialized form only in multiples of 1 (one) NCD ("Market Lot"). Allotment in this Issue to all Allottees, will be in electronic form i.e., in dematerialised form and in multiples of one NCD. For details of allotment see "Issue Procedure" beginning on page 259.

Procedure for Redemption by NCD holders

The procedure for redemption is set out below:

NCDs held in physical form on account of rematerialisation

No action would ordinarily be required on the part of the NCD Holder at the time of redemption and the redemption proceeds would be paid to those NCD Holders whose names stand in the register of debenture holders maintained by us on the Record Date fixed for the purpose of Redemption. However, our Company may require that the NCD certificate(s), duly discharged by the sole holder/all the joint-holders (signed on the reverse of the NCD certificates) be surrendered for redemption on maturity and should be sent by the NCD Holders by Registered Post with acknowledgment due or by hand delivery to our office or to such persons at such addresses as may be notified by us from time to time. NCD Holders may be requested to surrender the NCD certificates in the manner as stated above, not more than three months and not less than one month prior to the redemption date so as to facilitate timely payment. We may at our discretion redeem the Secured NCDs without the requirement of surrendering of the NCD certificates by the holder(s) thereof. In case we decide to do so, the holders of NCDs need not submit the NCD certificates to us and the redemption proceeds would be paid to those NCD holders whose names stand in the register of debenture holders maintained by us on the Record Date fixed for the purpose of redemption of NCDs. In such case, the Secured NCD certificates would be deemed to have been cancelled. Also see the para "Payment on Redemption" given below.

Secured NCDs held in electronic form

No action is required on the part of Secured NCD holder(s) at the time of redemption of NCDs.

Payment on Redemption

The manner of payment of redemption is set out below:

NCDs held in physical form on account of rematerialisation

The payment on redemption of the NCDs will be made by way of cheque/pay order/ electronic modes. However, if our Company so requires, the aforementioned payment would only be made on the surrender of NCD certificates, duly discharged by the sole holder/ all the joint-holders (signed on the reverse of the NCD certificates). Dispatch of cheques/ pay orders, etc. in respect of such payment will be made on the redemption date or (if so requested by our Company in this regard) within a period of 30 days from the date of receipt of the duly discharged NCD certificate.

In case we decide to do so, the redemption proceeds in the manner stated above would be paid on the redemption date to those NCD Holders whose names stand in the register of debenture holders maintained by us on the Record Date fixed for the purpose of Redemption. Hence the transferees, if any, should ensure lodgment of the transfer documents with us at least seven days prior to the Record Date. In case the transfer documents are not lodged with us at least 7 days prior to the Record Date and we dispatch the redemption proceeds to the transferor, claims in respect of the redemption proceeds should be settled amongst the parties inter se and no claim or action shall lie against us or the Registrar to the Issue.

Our liability to NCD Holders towards their rights including for payment or otherwise shall stand extinguished from the redemption in all events and when we dispatch the redemption amounts to the NCD Holders.

Further, we will not be liable to pay any interest, income or compensation of any kind from the date of redemption of the NCDs.

NCDs held in electronic form

On the redemption date, redemption proceeds would be paid by cheque/ pay order/ electronic mode to those NCD Holders whose names appear on the list of beneficial owners given by the Depositories to us. These names would be as per the Depositories' records on the Record Date fixed for the purpose of redemption. These NCDs will be simultaneously extinguished to the extent of the amount redeemed through appropriate debit corporate action upon redemption of the corresponding value of the NCDs. It may be noted that in the entire process mentioned above, no action is required on the part of NCD Holders.

Our liability to NCD Holders towards his/their rights including for payment/ redemption in all events shall end when we dispatch the redemption amounts to the NCD Holders.

Further, we will not be liable to pay any interest, income or compensation of any kind from the date of redemption of the NCDs.

Right to reissue NCD(s)

Subject to the provisions of the Companies Act, 2013, where we have fully redeemed or repurchased any NCDs, we shall have and shall be deemed always to have had the right to keep such NCDs in effect without extinguishment thereof, for the purpose of resale or re-issue and in exercising such right, we shall have and be deemed always to have had the power to resell or reissue such NCDs either by reselling or re-issuing the same NCDs or by issuing other NCDs in their place. The aforementioned right includes the right to reissue original NCDs.

Common form of transfer

Our Company undertakes that there shall be a common form of transfer for the NCDs, if applicable and the provisions of the Companies Act, 2013 and all applicable laws including the FEMA and the rules and regulations thereunder shall be duly complied with in respect of all transfer of debentures and registration thereof.

Sharing of information

We may, at our option, use on our own, as well as exchange, share or part with any financial or other information about the NCD Holders available with us with our subsidiaries, if any and affiliates and other banks, financial institutions, credit bureaus, agencies, statutory bodies, as may be required and neither we or our affiliates nor their agents shall be liable for use of the aforesaid information.

Notices

All notices to the NCD Holder(s) required to be given by us or the Debenture Trustee shall be published in one English language newspaper having wide circulation and one regional language daily newspaper at the place where the registered office of the Company is situated and/or will be sent by post/ courier or through email or other electronic media to the Registered Holders of the NCD(s) from time to time.

Issue of duplicate NCD certificate(s)

If NCD certificate(s), issued pursuant to rematerialisation, is/ are mutilated or defaced or the cages for recording transfers of NCDs are fully utilised, the same may be replaced by us against the surrender of such certificate(s). Provided, where the NCD certificate(s) are mutilated or defaced, the same will be replaced as aforesaid only if the certificate numbers and the distinctive numbers are legible.

If any NCD certificate is destroyed, stolen or lost then upon production of proof thereof to our satisfaction and upon furnishing such indemnity/ security and/or documents as we may deem adequate, duplicate NCD certificates shall be issued. Upon issuance of a duplicate NCD certificate, the original NCD certificate shall stand cancelled.

Lien

As per the RBI circular dated June 27, 2013, the Company is not permitted to extend loans against the security of its debentures issued by way of private placement or public issues. The Company shall have the right of set-off and lien, present as well as future on the moneys due and payable to the NCD holders or deposits held in the account of the NCD holders, whether in single name or joint name, to the extent of all outstanding dues by the NCD holders to the Company, subject to applicable law.

Lien on pledge of NCDs

Our Company may, at its discretion, note a lien on pledge of NCDs if such pledge of NCD is accepted by any third party bank/institution or any other person for any loan provided to the NCD Holder against pledge of such NCDs as part of the funding, subject to applicable law.

Future Borrowings

We shall be entitled to make further issue of secured or unsecured debentures and/or raise term loans or raise further funds from time to time from any persons, banks, financial institutions or bodies corporate or any other agency by creating a charge on any assets, (a) subject to such consents and approvals and other conditions, as may be required under applicable law or existing financing agreements, including any intimation, if applicable under the Transaction Documents (b) provided the stipulated security cover for the Issue is maintained and compliance with other terms of the Transaction Documents.

Illustration for guidance in respect of the day count convention and effect of holidays on payments.

The illustration for guidance in respect of the day count convention and effect of holidays on payments, as required by SEBI Operational Circular will be as disclosed in the relevant Tranche Prospectus.

Payment of Interest

If Allotment is not made within the prescribed time period under applicable law, the entire subscription amount will be unblocked within the time prescribed under applicable law, failing which interest may be due to be paid to the Applicants, for the delayed period, as prescribed in applicable law. Our Company shall not be liable to pay any interest on monies liable to be refunded in case of (a) invalid applications or applications liable to be rejected, (b) applications which are withdrawn by the Applicant and/or (c) monies paid in excess of the amount of NCDs applied for in the Application Form. For further details, see "Issue Procedure - Rejection of Applications" beginning on page 259.

Listing

The NCDs proposed to be offered in pursuance of this Draft Shelf Prospectus will be listed on the BSE and NSE. Our Company has received an 'in-principle' approval from BSE by way of its letter bearing reference number [•] dated [•] and from NSE by way of its letter bearing reference number [•] dated [•]. The application for listing of the NCDs will be made to the Stock Exchanges at an appropriate stage.

If permissions to deal in and for an official quotation of our NCDs are not granted by the Stock Exchanges, our Company will forthwith repay, without interest, all moneys received from the Applicants in pursuance of this Draft Shelf Prospectus. Our Company shall ensure that all steps for the completion of the necessary formalities for listing and commencement of trading at the Stock Exchanges are taken within six Working Days from the Issue Closing Date. For the avoidance of doubt, it is hereby clarified that in the event of non-subscription to any one or more of the series, such series(s) of NCDs shall not be listed.

Guarantee/Letter of comfort

This Issue is not backed by a guarantee or letter of comfort or any other document and/or letter with similar intent.

Monitoring and Reporting of Utilisation of Issue Proceeds

There is no requirement for appointment of a monitoring agency in terms of the SEBI NCS Regulations. Our Board shall monitor the utilisation of the proceeds of the Issue. For the relevant quarters, our Company will disclose in our quarterly financial statements, the utilisation of the net proceeds of the Issue under a separate head along with details, if any, in relation to all such proceeds of the Issue that have not been utilised thereby also indicating investments, if any, of such unutilised proceeds of the Issue

Pre-Issue Advertisement

Subject to Section 30 of the Companies Act, 2013, our Company will issue a statutory advertisement on or before the Issue Opening Date. This advertisement will contain the information as prescribed in Schedule V of SEBI NCS Regulations in compliance with the Regulation 30(1) of SEBI NCS Regulations. Material updates, if any, between the date of filing of the Shelf Prospectus and the relevant Tranche Prospectus with RoC and the date of release of the statutory advertisement will be included in the statutory advertisement information as prescribed under SEBI NCS Regulations.

Pre-closure

Our Company, in consultation with the Lead Managers reserves the right to close the Issue at any time prior to the Issue Closing Date, subject to receipt of minimum subscription or as may be specified in the relevant Tranche Prospectus. Our Company shall allot NCDs with respect to the Applications received until the time of such pre-closure in accordance with the Basis of Allotment as described herein and subject to applicable statutory and/or regulatory requirements. In the event of such early closure of the Issue, our Company shall ensure that public notice of such early closure is published on or before such early date of closure or the Issue Closing Date, as applicable, through advertisement(s) in all those newspapers in which pre-issue advertisement and advertisement has been given.

Recovery Expense Fund

Our Company has created a recovery expense fund in the manner as specified by SEBI in circular no. SEBI/HO/MIRSD/CRADT/CIR/P/2020/207 dated October 22, 2020 as amended from time to time and Regulation 11 of the SEBI NCS Regulations with the Designated Stock Exchange and informed the Debenture Trustee regarding the creation of

such fund. The recovery expense fund may be utilised by Debenture Trustee, in the event of default by our Company under the terms of the Debenture Trust Deed, for taking appropriate legal action to enforce the security.		
	254	

ISSUE STRUCTURE

The following are the key terms of the NCDs. This section should be read in conjunction with, and is qualified in its entirety by more detailed information in "*Terms of the Issue*" beginning on page 241.

The NCDs being offered as part of the Issue are subject to the provisions of the SEBI NCS Regulations, the Debt Listing Agreement, SEBI Listing Regulations, and the Companies Act, 2013, the RBI Act, the terms of this Draft Shelf Prospectus, the Shelf Prospectus, the relevant Tranche Prospectus, the Application Form, the terms and conditions of the Debenture Trustee Agreement and the Debenture Trust Deed, and other applicable statutory and/or regulatory requirements including those issued from time to time by SEBI, RBI, the Government of India, and other statutory/regulatory authorities relating to the offer, issue and listing of NCDs and any other documents that may be executed in connection with the NCDs.

The key common terms and conditions of the Term Sheet are as follows:

Iggram	Chalamandalam Invastment and Finance Company Limited
Issuer Type of instrument	Cholamandalam Investment and Finance Company Limited Secured, Rated, Listed, Redeemable, Non-Convertible Debentures
Nature of the Instrument	Secured, Rated, Listed, Redeemable, Non-Convertible Debentures Secured, Rated, Listed, Redeemable, Non-Convertible Debentures
Mode of the Issue	Public Issue
Mode of Allotment*	In dematerialised form
Mode of Trading*	NCDs will be traded in dematerialised form
Lead Manager	A. K. Capital Services Limited.
Debenture Trustee	IDBI Trusteeship Services Limited
Depositories	NSDL and CDSL
Registrar to the Issue	KFIN Technologies Limited (formerly known as KFIN Technologies Private Limited)
Issue	Public issue of Secured, Rated, Listed, Redeemable, Non-Convertible Debentures of our Company
	of Face Value of ₹1,000 each for an amount aggregating up to ₹5,000 crores ("Shelf Limit")
3.6.	("Issue"), on the terms and in the manner set forth herein.
Minimum Subscription	As specified in the relevant Tranche Prospectus for each Tranche Issue.
Seniority	Senior
Issue Size	As specified in the relevant Tranche Prospectus for each Tranche Issue.
Base Issue Size	As specified in the relevant Tranche Prospectus for each Tranche Issue.
	As specified in the relevant Tranche Prospectus for each Tranche Issue.
Green shoe option (Amount)	DI
Eligible Investors	Please see "Issue Procedure – Who can apply?" on page 259.
•	Please see "Object of the Issue" on page 127.
which there is requirement of funds	N (01)
	Please see "Objects of the Issue" on page 127.
Coupon rate	As specified in the relevant Tranche Prospectus for each Tranche Issue.
Coupon Payment Date	As specified in the relevant Tranche Prospectus for each Tranche Issue.
Coupon Type	As specified in the relevant Tranche Prospectus for each Tranche Issue.
Coupon reset process	As specified in the relevant Tranche Prospectus for each Tranche Issue.
	As specified in the relevant Tranche Prospectus for each Tranche Issue.
investor	
Step up/ Step Down Coupon rates	As specified in the relevant Tranche Prospectus for each Tranche Issue.
Coupon payment frequency	As specified in the relevant Tranche Prospectus for each Tranche Issue.
Day count basis	Actual / Actual
Interest on application money	NA
Default Coupon rate	Our Company shall pay interest, over and above the agreed coupon rate, in connection with any
	delay in allotment, refunds, listing, dematerialized credit, execution of Debenture Trust Deed,
	payment of interest, redemption of principal amount beyond the time limits prescribed under
	applicable statutory and/or regulatory requirements, at such rates as stipulated/ prescribed under
	applicable laws.
	Our Company shall pay at least two percent per annum to the debenture holder, over and above the
	agreed coupon rate, till the execution of the trust deed if our Company fails to execute the trust deed
	within such period as prescribed under applicable law.
Tenor	As specified in the relevant Tranche Prospectus for each Tranche Issue.
Redemption Date	As specified in the relevant Tranche Prospectus for each Tranche Issue.
Redemption Amount	As specified in the relevant Tranche Prospectus for each Tranche Issue.
Redemption Premium/ Discount	As specified in the relevant Tranche Prospectus for each Tranche Issue.
Face Value	₹ 1,000 per NCD.
Issue Price	₹ 1,000 per NCD.
Discount at which security is issued	As specified in the relevant Tranche Prospectus for each Tranche Issue
and the effective yield as a result of	and the restrict of the state o
such discount	
Transaction Documents	Transaction Documents shall mean the Draft Shelf Prospectus, the Shelf Prospectus, the relevant
	Tranche Prospectus for each Tranche Issue, Abridged Prospectus read with any notices, corrigenda,
	addenda thereto, the Debenture Trust Deed, the Deed of Hypothecation and other documents, if
	applicable, the letters issued by the Rating Agency, the Debenture Trustee and/or the Registrar; and
	various other documents/ agreements/ undertakings, entered or to be entered by our Company with
	Lead Manager and/or other intermediaries for the purpose of the Issue including but not limited to

	the Issue Agreement, the Debenture Trustee Agreement, the Tripartite Agreements, the Public Issue
	Account and Sponsor Bank Agreement, the Registrar Agreement and the Consortium Agreement,
	and any other document that may be designated as a Transaction Document by the Debenture
	Trustee. For further details see, "Material Contracts and Document for Inspection" on page 368
Put option date	As specified in the relevant Tranche Prospectus for each Tranche Issue.
Put option price	As specified in the relevant Tranche Prospectus for each Tranche Issue.
Call option date	As specified in the relevant Tranche Prospectus for each Tranche Issue.
Call option price	As specified in the relevant Tranche Prospectus for each Tranche Issue.
Put notification time	As specified in the relevant Tranche Prospectus for each Tranche Issue.
Call notification time	As specified in the relevant Tranche Prospectus for each Tranche Issue.
Minimum Application size and in	₹ 10,000 (10 NCDs) and in multiple of ₹ 1,000 (1 NCD) thereafter.
multiples of NCD thereafter	
	One NCD
Market Lot / Trading Lot	One NCD
Pay-in date	Application Date. The entire Application Amount is payable on Application.
Credit Ratings / Rating of the	The NCDs proposed to be issued under the Issue have been rated ICRA AA+ / Stable and IND AA+
instrument	/ Stable for an amount of ₹ 5,000 crores by ICRA Limited and India Ratings & Research Private
	Limited, respectively, vide their rating letters dated March 16, 2023 and February 15, 2023 (further
	revalidated on March 20, 2023), respectively
Stock Exchange/s proposed for	BSE Limited and National Stock Exchange of India Limited.
listing of the NCDs	
Listing and timeline for listing	The NCDs are proposed to be listed on BSE and NSE. The NCDs shall be listed within six Working
	Days from the date of Issue Closure for each Relevant Tranche Issue. NSE has been appointed as
	the Designated Stock Exchange.
	· -
	For more information see "Other Regulatory and Statutory Disclosures" on page 305.
Modes of payment	Please see "Issue Structure – Terms of Payment" on page 255.
Issue opening date	As specified in the relevant Tranche Prospectus for each Tranche Issue.
Issue closing date**	As specified in the relevant Tranche Prospectus for each Tranche Issue.
Date of earliest closing of the issue,	As specified in the relevant Tranche Prospectus for each Tranche Issue.
if any	As specified in the relevant Tranche Prospectus for each Tranche Issue.
Record date	The record date for payment of interest in connection with the NCDs or repayment of principal in
Record date	connection therewith shall be 15 (fifteen) days prior to the relevant interest payment date or relevant
	Redemption Date for NCDs issued under the relevant Tranche Prospectus. In case of redemption of
	NCDs, the trading in the NCDs shall remain suspended between the record date and the date of
	redemption.
	In event the Record Date falls on day when the stock exchanges are having a trading holiday, the
	immediately subsequent trading day or a date notified by the Company to the stock exchanges shall
	be considered as Record Date.
Settlement mode of instrument	As specified in the relevant Tranche Prospectus for each Tranche Issue.
	As specified in the relevant Tranche Prospectus for each Tranche Issue and the Debenture Trust
	Deed. Any covenants later added shall be disclosed on the websites of the Stock Exchanges, where
clause, etc.)	the NCDs are proposed to be listed.
Issue Schedule	As specified in the relevant Tranche Prospectus for each Tranche Issue.
Description regarding security	The principal amount of the NCDs to be issued in terms of this Draft Shelf Prospectus together with
(where applicable) including type of	
security (movable/ immovable/	hypothecation of the Receivables of the Company as identified or to be identified under the Deed of
	Hypothecation ("Charged Receivables") for each Tranche Issue, created in favour of the Debenture
hypothecation/ mortgage etc.), date	Trustee, as specifically set out in and fully described in the Debenture Trust Deed, such that a
of creation of security/ likely date of	security cover minimum 100% of the outstanding principal amounts and interest thereon is
creation of security, minimum	maintained at all times until the Maturity Date.
security cover, revaluation,	
replacement of security, interest of	Without prejudice to the aforesaid, in the event our Company fails to execute the Debenture Trust
	ID 1 'd' d ' 1 'C' L' D 1.2' 10/1) Cd GEDINGGD 1.2' 1.4
the debenture holder over and	Deed within the period specified in Regulation 18(1) of the SEBI NCS Regulations or such other
	time frame as may be stipulated from time-to-time, our Company shall also pay interest of at least
	time frame as may be stipulated from time-to-time, our Company shall also pay interest of at least 2% (two per cent) per annum to the NCD holders, over and above the interest rate on the NCDs
above the coupon rate as specified in	time frame as may be stipulated from time-to-time, our Company shall also pay interest of at least
above the coupon rate as specified in the Debenture Trust Deed and	time frame as may be stipulated from time-to-time, our Company shall also pay interest of at least 2% (two per cent) per annum to the NCD holders, over and above the interest rate on the NCDs
above the coupon rate as specified in the Debenture Trust Deed and	time frame as may be stipulated from time-to-time, our Company shall also pay interest of at least 2% (two per cent) per annum to the NCD holders, over and above the interest rate on the NCDs specified in the relevant Tranche Prospectus, till the execution of the Debenture Trust Deed.
above the coupon rate as specified in the Debenture Trust Deed and	time frame as may be stipulated from time-to-time, our Company shall also pay interest of at least 2% (two per cent) per annum to the NCD holders, over and above the interest rate on the NCDs
above the coupon rate as specified in the Debenture Trust Deed and	time frame as may be stipulated from time-to-time, our Company shall also pay interest of at least 2% (two per cent) per annum to the NCD holders, over and above the interest rate on the NCDs specified in the relevant Tranche Prospectus, till the execution of the Debenture Trust Deed. The security shall be created prior to making the listing application for the NCDs with the Stock Exchange(s). For further details on date of creation of security/likely date of creation of security
above the coupon rate as specified in the Debenture Trust Deed and disclosed this Shelf Prospectus	time frame as may be stipulated from time-to-time, our Company shall also pay interest of at least 2% (two per cent) per annum to the NCD holders, over and above the interest rate on the NCDs specified in the relevant Tranche Prospectus, till the execution of the Debenture Trust Deed. The security shall be created prior to making the listing application for the NCDs with the Stock Exchange(s). For further details on date of creation of security/likely date of creation of security minimum security cover etc., please see "Terms of the Issue – Security" on page 241.
above the coupon rate as specified in the Debenture Trust Deed and	time frame as may be stipulated from time-to-time, our Company shall also pay interest of at least 2% (two per cent) per annum to the NCD holders, over and above the interest rate on the NCDs specified in the relevant Tranche Prospectus, till the execution of the Debenture Trust Deed. The security shall be created prior to making the listing application for the NCDs with the Stock Exchange(s). For further details on date of creation of security/likely date of creation of security minimum security cover etc., please see "Terms of the Issue – Security" on page 241. Our Company shall maintain a minimum 100% security cover on the outstanding principal amounts
above the coupon rate as specified in the Debenture Trust Deed and disclosed this Shelf Prospectus Security Cover	time frame as may be stipulated from time-to-time, our Company shall also pay interest of at least 2% (two per cent) per annum to the NCD holders, over and above the interest rate on the NCDs specified in the relevant Tranche Prospectus, till the execution of the Debenture Trust Deed. The security shall be created prior to making the listing application for the NCDs with the Stock Exchange(s). For further details on date of creation of security/likely date of creation of security minimum security cover etc., please see "Terms of the Issue – Security" on page 241. Our Company shall maintain a minimum 100% security cover on the outstanding principal amounts and interest thereon.
above the coupon rate as specified in the Debenture Trust Deed and disclosed this Shelf Prospectus	time frame as may be stipulated from time-to-time, our Company shall also pay interest of at least 2% (two per cent) per annum to the NCD holders, over and above the interest rate on the NCDs specified in the relevant Tranche Prospectus, till the execution of the Debenture Trust Deed. The security shall be created prior to making the listing application for the NCDs with the Stock Exchange(s). For further details on date of creation of security/likely date of creation of security minimum security cover etc., please see "Terms of the Issue – Security" on page 241. Our Company shall maintain a minimum 100% security cover on the outstanding principal amounts and interest thereon. Other than the conditions set out in the Debenture Trust Deed and as specified in the SEBI NCS
above the coupon rate as specified in the Debenture Trust Deed and disclosed this Shelf Prospectus Security Cover Condition precedent to the Issue	time frame as may be stipulated from time-to-time, our Company shall also pay interest of at least 2% (two per cent) per annum to the NCD holders, over and above the interest rate on the NCDs specified in the relevant Tranche Prospectus, till the execution of the Debenture Trust Deed. The security shall be created prior to making the listing application for the NCDs with the Stock Exchange(s). For further details on date of creation of security/likely date of creation of security minimum security cover etc., please see "Terms of the Issue – Security" on page 241. Our Company shall maintain a minimum 100% security cover on the outstanding principal amounts and interest thereon. Other than the conditions set out in the Debenture Trust Deed and as specified in the SEBI NCS Regulations, there are no conditions precedents to the Issue.
above the coupon rate as specified in the Debenture Trust Deed and disclosed this Shelf Prospectus Security Cover	time frame as may be stipulated from time-to-time, our Company shall also pay interest of at least 2% (two per cent) per annum to the NCD holders, over and above the interest rate on the NCDs specified in the relevant Tranche Prospectus, till the execution of the Debenture Trust Deed. The security shall be created prior to making the listing application for the NCDs with the Stock Exchange(s). For further details on date of creation of security/likely date of creation of security minimum security cover etc., please see "Terms of the Issue – Security" on page 241. Our Company shall maintain a minimum 100% security cover on the outstanding principal amounts and interest thereon. Other than the conditions set out in the Debenture Trust Deed and as specified in the SEBI NCS Regulations, there are no conditions precedents to the Issue.
above the coupon rate as specified in the Debenture Trust Deed and disclosed this Shelf Prospectus Security Cover Condition precedent to the Issue Condition subsequent to the Issue	time frame as may be stipulated from time-to-time, our Company shall also pay interest of at least 2% (two per cent) per annum to the NCD holders, over and above the interest rate on the NCDs specified in the relevant Tranche Prospectus, till the execution of the Debenture Trust Deed. The security shall be created prior to making the listing application for the NCDs with the Stock Exchange(s). For further details on date of creation of security/likely date of creation of security minimum security cover etc., please see "Terms of the Issue – Security" on page 241. Our Company shall maintain a minimum 100% security cover on the outstanding principal amounts and interest thereon. Other than the conditions set out in the Debenture Trust Deed and as specified in the SEBI NCS Regulations, there are no conditions precedents to the Issue. Other than the conditions set out in the Debenture Trust Deed and as specified in the SEBI NCS Regulations, there are no conditions subsequent to the Issue.
above the coupon rate as specified in the Debenture Trust Deed and disclosed this Shelf Prospectus Security Cover Condition precedent to the Issue Events of default (including manner	time frame as may be stipulated from time-to-time, our Company shall also pay interest of at least 2% (two per cent) per annum to the NCD holders, over and above the interest rate on the NCDs specified in the relevant Tranche Prospectus, till the execution of the Debenture Trust Deed. The security shall be created prior to making the listing application for the NCDs with the Stock Exchange(s). For further details on date of creation of security/likely date of creation of security minimum security cover etc., please see "Terms of the Issue – Security" on page 241. Our Company shall maintain a minimum 100% security cover on the outstanding principal amounts and interest thereon. Other than the conditions set out in the Debenture Trust Deed and as specified in the SEBI NCS Regulations, there are no conditions precedents to the Issue. Other than the conditions set out in the Debenture Trust Deed and as specified in the SEBI NCS Regulations, there are no conditions subsequent to the Issue.
above the coupon rate as specified in the Debenture Trust Deed and disclosed this Shelf Prospectus Security Cover Condition precedent to the Issue Events of default (including manner of voting/conditions of joining Inter	time frame as may be stipulated from time-to-time, our Company shall also pay interest of at least 2% (two per cent) per annum to the NCD holders, over and above the interest rate on the NCDs specified in the relevant Tranche Prospectus, till the execution of the Debenture Trust Deed. The security shall be created prior to making the listing application for the NCDs with the Stock Exchange(s). For further details on date of creation of security/likely date of creation of security minimum security cover etc., please see "Terms of the Issue – Security" on page 241. Our Company shall maintain a minimum 100% security cover on the outstanding principal amounts and interest thereon. Other than the conditions set out in the Debenture Trust Deed and as specified in the SEBI NCS Regulations, there are no conditions precedents to the Issue. Other than the conditions set out in the Debenture Trust Deed and as specified in the SEBI NCS Regulations, there are no conditions subsequent to the Issue.
above the coupon rate as specified in the Debenture Trust Deed and disclosed this Shelf Prospectus Security Cover Condition precedent to the Issue Events of default (including manner of voting/conditions of joining Inter Creditor Agreement)	time frame as may be stipulated from time-to-time, our Company shall also pay interest of at least 2% (two per cent) per annum to the NCD holders, over and above the interest rate on the NCDs specified in the relevant Tranche Prospectus, till the execution of the Debenture Trust Deed. The security shall be created prior to making the listing application for the NCDs with the Stock Exchange(s). For further details on date of creation of security/likely date of creation of security minimum security cover etc., please see "Terms of the Issue – Security" on page 241. Our Company shall maintain a minimum 100% security cover on the outstanding principal amounts and interest thereon. Other than the conditions set out in the Debenture Trust Deed and as specified in the SEBI NCS Regulations, there are no conditions precedents to the Issue. Other than the conditions set out in the Debenture Trust Deed and as specified in the SEBI NCS Regulations, there are no conditions subsequent to the Issue. Please see "Terms of the Issue – Events of Default" on page 241.
above the coupon rate as specified in the Debenture Trust Deed and disclosed this Shelf Prospectus Security Cover Condition precedent to the Issue Events of default (including manner of voting/conditions of joining Inter	time frame as may be stipulated from time-to-time, our Company shall also pay interest of at least 2% (two per cent) per annum to the NCD holders, over and above the interest rate on the NCDs specified in the relevant Tranche Prospectus, till the execution of the Debenture Trust Deed. The security shall be created prior to making the listing application for the NCDs with the Stock Exchange(s). For further details on date of creation of security/likely date of creation of security minimum security cover etc., please see "Terms of the Issue – Security" on page 241. Our Company shall maintain a minimum 100% security cover on the outstanding principal amounts and interest thereon. Other than the conditions set out in the Debenture Trust Deed and as specified in the SEBI NCS Regulations, there are no conditions precedents to the Issue. Other than the conditions set out in the Debenture Trust Deed and as specified in the SEBI NCS Regulations, there are no conditions subsequent to the Issue. Please see "Terms of the Issue – Events of Default" on page 241.
above the coupon rate as specified in the Debenture Trust Deed and disclosed this Shelf Prospectus Security Cover Condition precedent to the Issue Events of default (including manner of voting/conditions of joining Inter Creditor Agreement)	time frame as may be stipulated from time-to-time, our Company shall also pay interest of at least 2% (two per cent) per annum to the NCD holders, over and above the interest rate on the NCDs specified in the relevant Tranche Prospectus, till the execution of the Debenture Trust Deed. The security shall be created prior to making the listing application for the NCDs with the Stock Exchange(s). For further details on date of creation of security/likely date of creation of security minimum security cover etc., please see "Terms of the Issue – Security" on page 241. Our Company shall maintain a minimum 100% security cover on the outstanding principal amounts and interest thereon. Other than the conditions set out in the Debenture Trust Deed and as specified in the SEBI NCS Regulations, there are no conditions precedents to the Issue. Other than the conditions set out in the Debenture Trust Deed and as specified in the SEBI NCS Regulations, there are no conditions subsequent to the Issue. Please see "Terms of the Issue – Events of Default" on page 241.

	Designated Stock Exchange and informed the Debenture Trustee regarding transfer of amount toward such fund. The recovery expense fund may be utilised by Debenture Trustee, in the event of default by our Company under the terms of the Debenture Trust Deed, for taking appropriate legal action to enforce the security.
Conditions for breach of covenants	Upon occurrence of any default in the performance or observance of any term, covenant, condition
(as specified in Debenture Trust	or provision contained in the relevant Tranche Prospectus for each Tranche Issue and the Debenture
•	
Deed)	Trust Deed and, except where the Debenture Trustee certifies that such default is in its opinion incapable of remedy within the cure period, as set out in the Debenture Trust Deed (in which case no notice shall be required), it shall constitute an event of default.
	The Debenture Trustee may, at any time, waive, on such terms and conditions as to it shall seem
	expedient, any breach by the Company of any of the covenants and provisions in these presents
	contained without prejudice to the rights of the Debenture Trustee in respect of any subsequent
	breach thereof.
	Please see "Terms of the Issue - Events of default" on page 241.
Deemed date of Allotment	The date on which the Board of Directors/or the Debenture Committee approves the Allotment of
	the NCDs for the Issue or such date as may be determined by the Board of Directors/ or the Debenture
	Committee thereof and notified to the Designated Stock Exchanges. The actual Allotment of NCDs
	may take place on a date other than the Deemed Date of Allotment. All benefits relating to the NCDs
	including interest on NCDs (as specified for each Tranche Issue by way of the relevant Tranche
	Prospectus) shall be available to the Debenture Holders from the Deemed Date of Allotment.
Roles and responsibilities of the	As per SEBI (Debenture Trustee) Regulations, 1993, SEBI (Issue and Listing of Non-Convertible
Debenture Trustee	Securities) Regulation, 2021, Companies Act, the simplified listing agreement(s), and the Debenture
	Trust Deed, each as amended from time to time. Please see section titled "Terms of the Issue-
	Trustees for the NCD Holders" on page 241.
Risk factors pertaining to the Issue	Please see section titled "Risk Factors" on page 15.
Governing law and Jurisdiction	Any dispute in relation to NCDs shall be governed by laws of India and courts and tribunals in
Governing law and Jurisdiction	Chennai, India shall have exclusive jurisdiction to settle any disputes which may arise out of or in
	connection with the proposed issuance of NCDs.
Washing day consention / Don	
Working day convention / Day	Working Day means all days on which commercial banks in Mumbai are open for business. If the
count convention / Effect of	date of payment of interest does not fall on a Working Day, then the interest payment will be made
holidays on payment	on succeeding Working Day (the "Effective Date"), however the dates of the future interest
	payments would continue to be as per the originally stipulated schedule.
	Payment of interest will be subject to the deduction of tax as per Income Tax Act or any statutory
	modification or re-enactment thereof for the time being in force. In case the Maturity Date (also
	being the last Interest Payment Date) does not fall on a Working Day, the payment will be made on
	the immediately preceding Working Day, along with coupon/interest on the NCDs until but
	excluding the date of such payment.
Covenants	As specified in the relevant Tranche Prospectus for each Tranche Issue.
*In terms of Regulation 7 of the SERLNCS	Regulations, our Company will undertake this public issue of the NCDs in dematerialised form. Trading in NCDs

^{*}In terms of Regulation 7 of the SEBI NCS Regulations, our Company will undertake this public issue of the NCDs in dematerialised form. Trading in NCDs shall be compulsorily in dematerialized form.

For the list of documents executed/ to be executed, please see "Material Contracts and Documents for Inspection" on page 368.

While the NCDs are secured at least 100% of the outstanding principal amounts and interest thereon in favour of Debenture Trustee, it is the duty of the Debenture Trustee to monitor the security cover is maintained, however, the recovery of 100% of the amount shall depend on the market scenario prevalent at the time of enforcement of the security.

Debt securities shall be considered as secured only if the charged asset is registered with Sub-registrar or Registrar of Companies or CERSAI or Depository etc., as applicable, or is independently verifiable by the debenture trustee.

The specific terms of each instrument to be issued pursuant to an Issue shall be as set out in the relevant Tranche Prospectus for each Tranche Issue. Please see "Issue Procedure" on page 211 for details of category wise eligibility and allotment in the Issue.

Participation by any of the above-mentioned investor classes in this Issue will be subject to applicable statutory and/or regulatory requirements. Applicants are advised to ensure that Applications made by them do not exceed the investment limits or maximum number of NCDs that can be held by them under applicable statutory and/or regulatory provisions.

Applicants are advised to ensure that they have obtained the necessary statutory and/or regulatory permissions/consents/approvals in connection with applying for, subscribing to, or seeking allotment of NCDs pursuant to this Issue.

^{**} This Issue shall remain open for subscription on Working Days from 10 a.m. to 5 p.m.(Indian Standard Time) during the period indicated in the relevant Tranche Prospectus, except that this Issue may close on such earlier date or extended date as may be decided by the Board of Directors of our Company or Debenture Committee subject to compliance with Regulation 33A of the SEBI NCS Regulations. In the event of an early closure or extension of this Issue, our Company shall ensure that notice of the same is provided to the prospective investors through an advertisement in all the newspapers in which pre-issue advertisement and advertisement for opening or closure of this Issue have been given on or before such earlier or initial date of Issue closure. On the Issue Closing Date, the Application Forms will be accepted only between 10 a.m. and 3 p.m. (Indian Standard Time) and uploaded until 5 p.m. or such extended time as may be permitted by the Stock Exchanges. Further, pending mandate requests for bids placed on the last day of bidding will be validated by 5 p.m. (Indian Standard Time) on one Working Day after the Issue Closing Date. For further details please refer to the chapter titled "Issue Related Information" on page 241.

For further details, see "Issue Procedure" beginning on page 259.

Specified Terms of the NCDs

As specified in the relevant Tranche Prospectus for each Tranche Issue

Specified Terms of NCDs - Interest and Payment of Interest

As specified in the relevant Tranche Prospectus for each Tranche Issue.

Terms of Payment

The entire amount of face value of NCDs applied for will be blocked in the relevant ASBA Account maintained with the SCSB or under UPI mechanism (only for Retail Individual Investors), as the case may be, in the bank account of the Applicants that is specified in the ASBA Form at the time of the submission of the Application Form. In the event of Allotment of a lesser number of NCDs than applied for, our Company shall unblock the additional amount blocked upon application in the ASBA Account, in accordance with the terms of specified in "*Terms of the Issue*" on page 241.

The NCDs have not been and will not be registered, listed or otherwise qualified in any jurisdiction outside India and may not be offered or sold, and Applications may not be made by persons in any such jurisdiction, except in compliance with the applicable laws of such jurisdiction. In particular, the NCDs have not been and will not be registered under the U.S. Securities Act, 1933, as amended (the "Securities Act") or the securities laws of any state of the United States and may not be offered or sold within the United States or to, or for the account or benefit of, U.S. persons (as defined in Regulation S under the Securities Act) except pursuant to an exemption from, or in a transaction not subject to, the registration requirements of the Securities Act and applicable state securities laws. The Issuer has not registered and does not intend to register under the U.S. Investment Company Act, 1940 in reliance on section 3(c)(7) thereof. This Draft Shelf Prospectus may not be forwarded or distributed to any other person and may not be reproduced in any manner whatsoever, and in particular, may not be forwarded to any U.S. Person or to any U.S. address.

Applications may be made in single or joint names (not exceeding three). Applications should be made by Karta in case the Applicant is an HUF. If the Application is submitted in joint names, the Application Form should contain only the name of the first Applicant whose name should also appear as the first holder of the depository account held in joint names. In case of Application Form being submitted in joint names, the Applicants should ensure that the demat account is also held in the same joint names are in the same sequence in which they appear in the Application Form. If the depository account is held in joint names, the Application Form should contain the name and PAN of the person whose name appears first in the depository account and signature of only this person would be required in the Application Form. This Applicant would be deemed to have signed on behalf of joint holders and would be required to give confirmation to this effect in the Application Form. Please ensure that such Applications contain the PAN of the HUF and not of the Karta.

In the case of joint Applications, all payments will be made out in favour of the first Applicant. All communications will be addressed to the first named Applicant whose name appears in the Application Form and at the address mentioned therein.

Day Count Convention

Interest shall be computed on an actual/actual basis i.e. on the principal outstanding on the NCDs as per the SEBI Operational Circular.

Effect of holidays on payments

If the date of payment of interest does not fall on a Working Day, then the interest payment will be made on succeeding Working Day, however the calculation for payment of interest will be only till the originally stipulated Interest Payment Date. The dates of the future interest payments would be as per the originally stipulated schedule. Payment of interest will be subject to the deduction of tax as per Income Tax Act or any statutory modification or re-enactment thereof for the time being in force. In case the Redemption Date (also being the last Interest Payment Date) does not fall on a Working Day, the payment will be made on the immediately preceding Working Day, along with coupon/interest on the NCDs until but excluding the date of such payment. The interest/redemption payments shall be made only on the days when the money market is functioning in Mumbai.

Applicants are advised to ensure that they have obtained the necessary statutory and/or regulatory permissions/consents/approvals in connection with applying for, subscribing to, or seeking Allotment of NCDs pursuant to the Issue.

For further details, see the section titled "Issue Procedure" on page 259.

ISSUE PROCEDURE

This section applies to all Applicants. Pursuant to the SEBI Operational Circular, all Applicants are required to apply for in the Issue through the ASBA process. Please note that all Applicants are required to pay the full Application Amount or to ensure that the ASBA Account has sufficient credit balance such that the entire Application Amount can be blocked by the SCSB while making an Application. An amount equivalent to the full Application Amount will be blocked by the SCSBs in the relevant ASBA Accounts maintained with the SCSB or under UPI mechanism (only for Retail Individual Investors), as the case may be, in the bank account of the Applicants that is specified in the ASBA Form at the time of the submission of the Application Form. Applicants should note that they may submit their Applications to the Designated Intermediaries.

Applicants are advised to make their independent investigations and ensure that their Applications do not exceed the investment limits or maximum number of NCDs that can be held by them under applicable law or as specified in this Draft Shelf Prospectus.

Please note that this section has been prepared based on the SEBI Circular SEBI/HO/DDHS/P/CIR/2021/613 dated August 10, 2021, as amended from time to time (the "SEBI Operational Circular") and other related circulars. Retail Individual Investors should note that they may use the UPI mechanism to block funds for application value up to UPI Application Limit (an amount up to ₹ 500,000 for issues of debt securities pursuant to SEBI circular SEBI/HO/DDHS/P/CIR/2022/0028 dated March 8, 2022 or any other investment limit, as applicable and prescribed by SEBI from time to time) submitted through the app/web interface of the Stock Exchange or through intermediaries (Syndicate Members, Registered Stockbrokers, Registrar and Transfer agent and Depository Participants).

ASBA Applicants must ensure that their respective ASBA Accounts can be blocked by the SCSBs, in the relevant ASBA accounts for the full Application Amount. Applicants should note that they may submit their Applications to the Lead Manager or Members of the Syndicate or Registered Brokers at the Broker Centres or CDPs at the Designated CDP Locations or the RTAs at the Designated RTA Locations or designated branches of SCSBs as mentioned on the Application Form ASBA Applicants should note that they may submit their ASBA Applications to the Designated Intermediaries. Applicants are advised to make their independent investigations and ensure that their Applications do not exceed the investment limits or maximum number of NCDs that can be held by them under applicable law or as specified in this Draft Shelf Prospectus. Specific attention is drawn to the SEBI Operational Circular that provides for allotment in public issues of debt securities to be made on the basis of the date of upload of each application into the electronic book of the Stock Exchanges, as opposed to the date and time of upload of each such application.

Specific attention is drawn to the SEBI Operational Circular that provides for allotment in public issues of debt securities to be made on the basis of the date of upload of each application into the electronic book of the Stock Exchanges, as opposed to the date and time of upload of each such application

PLEASE NOTE THAT ALL DESIGNATED INTERMEDIARIES WHO WISH TO COLLECT AND UPLOAD APPLICATION IN THIS ISSUE ON THE ELECTRONIC APPLICATION PLATFORM PROVIDED BY THE STOCK EXCHANGE WILL NEED TO APPROACH THE STOCK EXCHANGE(S) AND FOLLOW THE REQUISITE PROCEDURES AS MAY BE PRESCRIBED BY THE STOCK EXCHANGE. THE FOLLOWING SECTION MAY CONSEQUENTLY UNDERGO CHANGE BETWEEN THE DATES OF THIS DRAFT SHELF PROSPECTUS, THE SHELF PROPSECTUS, RELEVANT TRANCHE PROSPECTUS, THE ISSUE OPENING DATE AND THE ISSUE CLOSING DATE.

THE LEAD MANAGER, THE CONSORTIUM MEMBERS AND THE COMPANY SHALL NOT BE RESPONSIBLE OR LIABLE FOR ANY ERRORS OR OMISSIONS ON THE PART OF THE TRADING MEMBERS / DESIGNATED INTERMEDIARIES IN CONNECTION WITH THE RESPONSIBILITY OF SUCH TRADING MEMBERS / DESIGNATED INTERMEDIARIES IN RELATION TO COLLECTION AND UPLOAD OF APPLICATIONS IN THIS ISSUE ON THE ELECTRONIC APPLICATION PLATFORM PROVIDED BY THE STOCK EXCHANGE. FURTHER, THE RELEVANT STOCK EXCHANGE SHALL BE RESPONSIBLE FOR ADDRESSING INVESTOR GRIEVANCES ARISING FROM APPLICATIONS THROUGH TRADING MEMBER/ DESIGNATED INTERMEDIARIES REGISTERED WITH SUCH STOCK EXCHANGE.

Please note that for the purposes of this section, the term "Working Day" shall mean all days on which the commercial banks in Mumbai are open for business, except with reference to the Issue Period, where Working Days shall mean all days, excluding Saturdays, Sundays and public holidays on which commercial banks in Mumbai are open for business. Furthermore, for the purpose the time period between the bid/ issue closing date and the listing of the NCDs, Working Days shall mean all days of the Stock Exchange excluding Saturdays, Sundays and bank holidays as specified by SEBI.

The information below is given for the benefit of Applicants. Our Company and the Members of the Consortium are not liable for any amendment or modification or changes in applicable laws or regulations, which may occur after the date of this Draft Shelf Prospectus.

PROCEDURE FOR APPLICATION

Who can apply?

The following categories of persons are eligible to apply in this Issue.

Category I

- Public financial institutions, scheduled commercial banks, and Indian multilateral and bilateral development financial institutions which are authorised to invest in the NCDs:
- Provident funds and pension funds each with a minimum corpus of ₹ 250 million, superannuation funds and gratuity funds, which are authorised to invest in the NCDs;
- Alternative Investment Funds, subject to investment conditions applicable to them under the Securities and Exchange Board of India (Alternative Investment Funds) Regulations, 2012;
- Resident Venture Capital Funds registered with SEBI;
- Insurance companies registered with the IRDAI;
- State industrial development corporations;
- Insurance funds set up and managed by the army, navy, or air force of the Union of India;
- Insurance funds set up and managed by the Department of Posts, the Union of India;
- Systemically Important Non-Banking Financial Company registered with the RBI and having a net-worth of more than ₹ 500 crores as per the last audited financial statements;
- National Investment Fund set up by resolution no. F.No. 2/3/2005-DDII dated November 23, 2005 of the Government of India published in the Gazette of India; and
- Mutual funds registered with SEBI.

Category II

- Companies within the meaning of Section 2(20) of the Companies Act, 2013;
- Statutory bodies/ corporations and societies registered under the applicable laws in India and authorised to invest in the NCDs;
- Co-operative banks and regional rural banks;
- Trusts including public/private charitable/religious trusts which are authorised to invest in the NCDs;
- Scientific and/or industrial research organisations, which are authorised to invest in the NCDs;
- Partnership firms in the name of the partners;
- Limited liability partnerships formed and registered under the provisions of the Limited Liability Partnership Act, 2008 (No. 6 of 2009);
- Association of Persons; and
- Any other incorporated and/ or unincorporated body of persons.

Category III

Resident Indian individuals or Hindu Undivided Families through the Karta applying for an amount aggregating to above ₹ 1,000,000 across all options of NCDs in this Issue.

Category IV

Resident Indian Individuals or Hindu Undivided Families through the Karta applying for an amount aggregating up to and including ₹1,000,000 across all options of NCDs in this Issue and shall include Retail Individual Investors who have submitted bid for an amount not more than UPI Application Limit (i.e. up to ₹ 500,000 for issues of debt securities pursuant to SEBI circular SEBI/HO/DDHS/P/CIR/2022/0028 dated March 8, 2022 or any other investment limit, as applicable and prescribed by SEBI from time to time) in any of the bidding options in the Issue (including Hindu Undivided Families applying through their Karta and does not include NRIs) through UPI Mechanism.

Please note that it is clarified that Persons Resident outside India shall not be entitled to participate in the Issue and any applications from such persons are liable to be rejected.

Participation of any of the aforementioned categories of persons or entities is subject to the applicable statutory and/or regulatory requirements in connection with the subscription to Indian securities by such categories of persons or entities.

Applicants are advised to ensure that Applications made by them do not exceed the investment limits or maximum number of NCDs that can be held by them under applicable statutory and or regulatory provisions. Applicants are advised to ensure that they have obtained the necessary statutory and/or regulatory permissions/consents/approvals in connection with applying for, subscribing to, or seeking allotment of NCDs pursuant to this Issue.

The Lead Manager, Members of Consortium and their respective associates and affiliates are permitted to subscribe in this Issue.

Applications cannot be made by:

- (a) The following categories of persons, and entities, shall not be eligible to participate in the Issue and any Applications from such persons and entities are liable to be rejected: Minors without a guardian name* (A guardian may apply on behalf of a minor. However, Applications by minors must be made through Application Forms that contain the names of both the minor Applicant and the guardian);
- (b) Foreign nationals NRI inter-alia including any NRIs who are (i) based in the USA, and/or, (ii) domiciled in the USA, and/or, (iii) residents/citizens of the USA, and/or, (iv) subject to any taxation laws of the USA;
- (c) Persons resident outside India and other foreign entities;
- (d) Foreign Institutional Investors;
- (e) Foreign Portfolio Investors;
- (f) Non Resident Indians;
- (g) Qualified Foreign Investors;
- (h) Overseas Corporate Bodies**;
- (i) Foreign Venture Capital Funds; and
- (j) Persons ineligible to contract under applicable statutory/ regulatory requirements.
- * Applicant shall ensure that guardian is competent to contract under Indian Contract Act, 1872

The Registrar to the Issue shall verify the above on the basis of the records provided by the Depositories based on the DP ID and Client ID provided by the Applicants in the Application Form and uploaded onto the electronic system of the Stock Exchanges by the Designated Intermediaries.

Based on the information provided by the Depositories, our Company shall have the right to accept Applications belonging to an account for the benefit of a minor (under guardianship). In case of such Applications, the Registrar to the Issue shall verify the above on the basis of the records provided by the Depositories based on the DP ID and Client ID provided by the Applicants in the Application Form and uploaded onto the electronic system of the Stock Exchanges.

** The concept of Overseas Corporate Bodies (meaning any company, partnership firm, society and other corporate body or overseas trust irrevocably owned/held directly or indirectly to the extent of at least 60% by NRIs), which was in existence until 2003, was withdrawn by the Foreign Exchange Management (Withdrawal of General Permission to Overseas Corporate Bodies) Regulations, 2003. Accordingly, OCBs are not permitted to invest in the Issue.

How to apply?

Availability of this Draft Shelf Prospectus, the Shelf Prospectus, the relevant Tranche Prospectus, Abridged Prospectus and Application Forms.

Physical copies of the Abridged Prospectus containing the salient features of the Shelf Prospectus, relevant Tranche Prospectus for each Tranche Issue together with Application Forms may be obtained from our Registered Office and Corporate Office, offices of the Lead Manager, offices of the Consortium Member, the Registrar to the Issue, Designated RTA Locations for RTAs, Designated CDP Locations for CDPs and the Designated Branches of the SCSBs.

Additionally, electronic copies of this Draft Shelf Prospectus, the Shelf Prospectus, relevant Tranche Prospectus and the Application Forms will be available.

(i) for download on the website of BSE and NSE at www.bseindia.com and www.nseindia.com, respectively, and the website of the Lead Manager at www.akgroup.co.in.

(ii) at the designated branches of the SCSBs and the Members of the Consortium at the Specified Locations.

Electronic copies of the Prospectus along with the downloadable version of the Application Form will be available on the websites of the Lead Managers, the Stock Exchanges, SEBI and SCSBs

Electronic Application Forms will also be available on the website of the Stock Exchanges and on the websites of the SCSBs that permit the submission of Applications electronically. A hyperlink to the website of the Stock Exchange for this facility will be provided on the website of the Lead Manager and the SCSBs. Further, Application Forms will also be provided to Designated Intermediaries at their request. A Unique Application number ("UAN") will be generated for every Application Form downloaded from the websites of Stock Exchanges

Our Company may also provide Application Forms for being downloaded and filled at such websites as it may deem fit. In addition, brokers having online demat account portals may also provide a facility of submitting the Application Forms virtually online to their account holders.

Trading Members of the Stock Exchanges can download Application Forms from the websites of the Stock Exchanges. Further, Application Forms will be provided to Trading Members of the Stock Exchanges at their request.

Please note that there is a single Application Form for all Applicants who are Persons Resident in India.

Please note that only ASBA Applicants shall be permitted to make an application for the NCDs.

Method of Application

In terms of SEBI Operational circular, an eligible investor desirous of applying in the Issue can make Applications only through the ASBA process only.

All Applicants shall mandatorily apply in the Issue through the ASBA process only. Applicants intending to subscribe in the Issue shall submit a duly filled Application form to any of the Designated Intermediaries. Designated Intermediaries (other than SCSBs) shall submit/deliver the Application Form (except the Application Form from a retail individual investor bidding using the UPI mechanism) to the respective SCSB, where such investor has a bank account and shall not submit it to any non-SCSB bank or any Escrow Bank.

Applicants are requested to note that in terms of the SEBI Operational Circular, SEBI has mandated issuers to provide, through a recognized stock exchange which offers such a facility, an online interface enabling direct application by investors to a public issue of debt securities with an online payment facility ("Direct Online Application Mechanism"). In this regard, SEBI has, through the SEBI Operational Circular, directed recognized Stock Exchange in India to put in necessary systems and infrastructure for the implementation of the SEBI Operational Circular and the Direct Online Application Mechanism. The Direct Online Application facility will be available for this Issue as per mechanism provided in the SEBI Operational Circular

Applicants should submit the Application Form only at the bidding centres, *i.e.* to the respective Members of the Consortium at the Specified Locations, the SCSBs at the Designated Branches, the Registered Broker at the Broker Centres, the RTAs at the Designated RTA Locations or CDPs at the Designated CDP Locations. Kindly note that Application Forms submitted by Applicants at the Specified Locations will not be accepted if the SCSB with which the ASBA Account, as specified in the Application Form is maintained has not named at least one branch at that location for the Designated Intermediaries for deposit of the Application Forms. A list of such branches is available at http://www.sebi.gov.in.

The relevant Designated Intermediaries, upon receipt of physical Application Forms from ASBA Applicants, shall upload the details of these Application Forms to the online platform of the Stock Exchanges and submit these Application Forms with the SCSB with whom the relevant ASBA Accounts are maintained.

An Applicant shall submit the Application Form, which shall be stamped at the relevant Designated Branch of the SCSB. Application Forms in physical mode, which shall be stamped, can also be submitted to be the Designated Intermediaries at the Specified Locations. The SCSB shall block an amount in the ASBA Account equal to the Application Amount specified in the Application Form. Further, the Application may also be submitted through the app or web interface developed by Stock Exchanges wherein the Application is automatically uploaded onto the Stock Exchange bidding platform and the amount is blocked using the UPI mechanism, as applicable.

Designated Intermediaries (other than SCSBs) shall not accept any Application Form from a RIB who is not applying using the UPI Mechanism. For RIBs using UPI Mechanism, the Stock Exchange shall share the bid details (including UPI ID) with the Sponsor Bank on a continuous basis to enable the Sponsor Bank to initiate UPI Mandate Request to RIBs for blocking of funds. An Applicant shall submit the Application Form, in physical form, the Application Form shall be stamped at the relevant Designated Branch of the SCSB. Application Forms in physical mode, which shall be stamped, can also be submitted to be the Designated Intermediaries at the Specified Locations. The SCSB shall block an amount in the ASBA Account equal to the Application Amount specified in the Application Form.

Our Company, our Directors, affiliates, associates and their respective directors and officers, Lead Manager and the Registrar to the Issue shall not take any responsibility for acts, mistakes, errors, omissions and commissions etc. in relation to ASBA Applications accepted by the Designated Intermediaries, Applications uploaded by SCSBs, Applications accepted but not uploaded by SCSBs or Applications accepted and uploaded without blocking funds in the ASBA Accounts. It shall be presumed that for Applications uploaded by SCSBs, the Application Amount has been blocked in the relevant ASBA Account. Further, all grievances against Designated Intermediaries in relation to this Issue should be made by Applicants directly to the relevant Stock Exchanges.

In terms of the SEBI Operational Circular, an eligible investor desirous of applying in this Issue can make Applications through the following modes:

- 1. **Through Self-Certified Syndicate Bank (SCSB) or intermediaries** (viz. Syndicate members, Registered Stock Brokers, Registrar and Transfer agent and Depository Participants)
 - a. An investor may submit the bid-cum-application form, with ASBA as the sole mechanism for making payment, physically at the branch of a SCSB, i.e. investor's bank. For such applications, the existing process of uploading of bid on the Stock Exchange bidding platform and blocking of funds in investors account by the SCSB would continue.
 - b. An investor may submit the completed bid-cum-application form to intermediaries mentioned above along with details of his/her bank account for blocking of funds. The intermediary shall upload the bid on the Stock Exchange bidding platform and forward the application form to a branch of a SCSB for blocking of funds.
 - c. An investor may submit the bid-cum-application form with a SCSB or the intermediaries mentioned above and use his / her bank account linked UPI ID for the purpose of blocking of funds, if the application value is Rs.5 Lakh or less. The intermediary shall upload the bid on the Stock Exchange bidding platform. The application amount would be blocked through the UPI mechanism in this case.

2. Through Stock Exchanges

- a. An investor may submit the bid-cum-application form through the App or web interface developed by Stock Exchange (or any other permitted methods) wherein the bid is automatically uploaded onto the Stock Exchange bidding platform and the amount is blocked using the UPI Mechanism.
- b. The Stock Exchanges have extended their web-based platforms i.e., 'BSEDirect' and 'NSE goBID' to facilitate investors to apply in public issues of debt securities through the web based platform and mobile app with a facility to block funds through Unified Payments Interface (UPI) mechanism for application value up to Rs. 5 Lakh. To place bid through 'BSEDirect' and 'NSE goBID' platform/ mobile app the eligible investor is required to register himself/ herself with BSE Direct/ NSE goBID.
- c. An investor may use the following links to access the web-based interface developed by the Stock Exchanges to bid using the UPI Mechanism: BSE: https://www.bsedirect.com; and NSE: https://www.nseindiaipo.com
- d. The BSE Direct and NSE goBID mobile application can be downloaded from play store in android phones. Kindly search for 'BSEdirect' or 'NSE goBID' on Google Playstore for downloading mobile applications
- To further clarify the submission of bids through the App or web interface, the BSE has issued operational e. guidelines and circulars dated December 28. 2020 available https://www.bseindia.com/markets/MarketInfo/DispNewNoticesCirculars.aspx?page=20201228-60, https://www.bseindia.com/markets/MarketInfo/DispNewNoticesCirculars.aspx?page=20201228-61. Similar circulars by NSE can be found here: x https://www1.nseindia.com/content/circulars/IPO46907.zip x https://www1.nseindia.com/content/circulars/IPO46867.zip. Further, NSE has allowed its 'GoBid' mobile application which is currently available for placing bids for non-competitive bidding shall also be available for applications of public issues of debt securities. For further details, see "Process for investor application submitted with UPI as mode of payment" on page 274.

Application Size

Each Application should be for a minimum of 10 NCDs and in multiples of one NCD thereafter for all options of NCDs, as specified in the relevant Tranche Prospectus.

Applicants can apply for any or all types of NCDs offered hereunder (any/all series) provided the Applicant has applied for minimum application size using the same Application Form.

Applicants are advised to ensure that applications made by them do not exceed the investment limits or maximum number of NCDs that can be held by them under applicable statutory and or regulatory provisions.

APPLICATIONS BY VARIOUS APPLICANT CATEGORIES

Applications by Mutual Funds

Pursuant to the SEBI circular SEBI/HO/IMD/DF2/CIR/P/2019/104 dated October 1, 2019 ("**SEBI Circular 2019**"), mutual funds are required to ensure that the total exposure of debt schemes of mutual funds in a particular sector shall not exceed 20 % of the net assets value of the scheme. Further, the additional exposure limit provided for financial services sector not exceeding 10 % of net assets value of scheme shall be allowed only by way of increase in exposure to HFCs. However the overall exposure in HFCs shall not exceed the sector exposure limit of 20 % of the net assets of the scheme. Further, the group level limits for debt schemes and the ceiling be fixed at 10 % of net assets value extendable to 15 % of net assets value after prior approval of the board of trustees.

A separate Application can be made in respect of each scheme of an Indian mutual fund registered with SEBI and such Applications shall not be treated as multiple Applications. Applications made by the asset management companies or custodians of a Mutual Fund shall clearly indicate the name of the concerned scheme for which the Application is being made. An Application Form by a mutual fund registered with SEBI for Allotment of the NCDs must also be accompanied by certified true copies of (i) its SEBI registration certificates (ii) the trust deed in respect of such mutual fund (iii) a resolution authorising investment and containing operating instructions and (iv) specimen signatures of authorized signatories. Failing this, our Company reserves the right to accept or reject any Application from a Mutual Fund for Allotment of the NCDs in whole or in part, in either case, without assigning any reason thereof.

Application by Scheduled Commercial Banks, Co-operative Banks and Regional Rural Banks

Scheduled commercial banks, co-operative banks and regional rural banks can apply in the Issue based upon their own investment limits and approvals. Applications by them for Allotment of the NCDs must be accompanied by certified true copies of (i) a board resolution authorising investments; and (ii) a letter of authorisation. Failing this, our Company reserves the right to accept or reject any Application from a Mutual Fund for Allotment of the NCDs in whole or in part, in either case, without assigning any reason thereof.

Pursuant to SEBI Operational Circular, SCSBs making applications on their own account using ASBA facility, should have a separate account in their own name with any other SEBI registered SCSB. Further, such account shall be used solely for the purpose of making application in public issues and clear demarcated funds should be available in such account for ASBA applications.

Application by Systemically Important Non-Banking Financial Companies

Systemically Important Non-Banking Financial Companies can apply in the Issue based upon their own investment limits and approvals. Applications by them for Allotment of the NCDs must be accompanied by certified true copies of (i) their memorandum and articles of association/charter of constitution; (ii) power of attorney; (iii) a board resolution authorising investments; and (iv) specimen signatures of authorised signatories. Failing this, our Company reserves the right to accept or reject any Application for Allotment of the NCDs in whole or in part, in either case, without assigning any reason thereof.

Application by Insurance Companies

Insurance companies registered with IRDAI can apply in this Issue based on their own investment limits and approvals in accordance with the regulations, guidelines and circulars issued by the IRDAI. The Application Form must be accompanied by certified true copies of their (i) certificate registered with the IRDAI; (ii) memorandum and articles of association/charter of constitution; (iii) power of attorney; (iv) resolution authorising investments/containing operating instructions; and (v) specimen signatures of authorised signatories. Failing this, our Company reserves the right to accept or reject any Application for Allotment of the NCDs in whole or in part, in either case, without assigning any reason thereof.

Applications by alternative investments funds

Applications made by 'alternative investment funds' eligible to invest in accordance with the SEBI AIF Regulations for Allotment of the NCDs must be accompanied by certified true copies of (i) SEBI registration certificate; (ii) a resolution authorising investment and containing operating instructions; and (iii) specimen signatures of authorised persons. The alternative investment funds shall at all times comply with the requirements applicable to it under the SEBI AIF Regulations and the relevant notifications issued by SEBI. Failing this, our Company reserves the right to accept or reject any Applications for Allotment of the NCDs in whole or in part, in either case, without assigning any reason thereof.

Applications by Trusts

In case of Applications made by trusts, settled under the Indian Trusts Act, 1882, as amended, or any other statutory and/or regulatory provision governing the settlement of trusts in India, must submit a (i) certified copy of the registered instrument for creation of such trust, (ii) power of attorney, if any, in favour of one or more trustees thereof, (iii) such other documents evidencing registration thereof under applicable statutory/regulatory requirements. Further, any trusts applying for NCDs pursuant to this Issue must ensure that (a) they are authorized under applicable statutory/regulatory requirements and their constitution instrument to hold and invest in debentures, (b) they have obtained all necessary approvals, consents or other authorisations, which may be required under applicable statutory and/or regulatory requirements to invest in debentures, and

(c) Applications made by them do not exceed the investment limits or maximum number of NCDs that can be held by them under applicable statutory and or regulatory provisions. Failing this, our Company reserves the right to accept or reject any Applications for Allotment of the NCDs in whole or in part, in either case, without assigning any reason thereof.

Applications by public financial institutions or statutory corporations, which are authorized to invest in the NCDs

The Application must be accompanied by certified true copies of: (i) any Act/ rules under which they are incorporated; (ii) board resolution authorising investments; and (iii) specimen signature of authorized person. Failing this, our Company reserves the right to accept or reject any Applications for Allotment of the NCDs in whole or in part, in either case, without assigning any reason thereof. Applications made by companies, bodies corporate and societies registered under the applicable laws in India

The Application must be accompanied by certified true copies of: (i) any Act/ rules under which they are incorporated; (ii) board resolution authorising investments; and (iii) specimen signature of authorized person. Failing this, our Company reserves the right to accept or reject any Applications for Allotment of the NCDs in whole or in part, in either case, without assigning any reason thereof.

$Applications \ made \ by \ Indian \ scientific \ and/or \ industrial \ research \ organizations, \ which \ are \ authorized \ to \ invest \ in \ the \ NCDs$

Applications by scientific and/ or industrial research organisations which are authorised to invest in the NCDs must be accompanied by certified true copies of: (i) any Act/rules under which such Applicant is incorporated; (ii) a resolution of the board of directors of such Applicant authorising investments; and (iii) specimen signature of authorized persons of such Applicant. Failing this, our Company reserves the right to accept or reject any Applications for Allotment of the NCDs in whole or in part, in either case, without assigning any reason thereof.

Applications made by Partnership firms formed under applicable Indian laws in the name of the partners and limited liability partnerships formed and registered under the provisions of the Limited Liability Partnership Act, 2008

Applications made by partnership firms and limited liability partnerships formed and registered under the Limited Liability Partnership Act, 2008 must be accompanied by certified true copies of: (i) the partnership deed for such Applicants; (ii) any documents evidencing registration of such Applicant thereof under applicable statutory/regulatory requirements; (iii) a resolution authorizing the investment and containing operating instructions; and (iv) specimen signature of authorized persons of such Applicant. Failing this, our Company reserves the right to accept or reject any Applications for Allotment of the NCDs in whole or in part, in either case, without assigning any reason thereof.

Applications under a power of attorney by limited companies, corporate bodies and registered societies

In case of Applications made pursuant to a power of attorney by Applicants from Category I and Category II, a certified copy of the power of attorney or the relevant resolution or authority, as the case may be, along with a certified copy of the memorandum of association and articles of association and/or bye laws must be lodged along with the Application Form.

In case of Applications made pursuant to a power of attorney by Applicants who are HNI Investors or Retail Individual Investors, a certified copy of the power of attorney must be lodged along with the Application Form.

In case of physical ASBA Applications made pursuant to a power of attorney, a certified copy of the power of attorney must be lodged along with the Application Form. Failing this, our Company reserves the right to accept or reject any Applications for Allotment of the NCDs in whole or in part, in either case, without assigning any reason thereof.

Our Company, in its absolute discretion, reserves the right to relax the above condition of attaching the power of attorney along with the Application Forms subject to such terms and conditions that our Company and the Lead Manager may deem fit.

Applications by associations of persons and/or bodies established pursuant to or registered under any central or state statutory enactment

In case of Applications made by associations of persons and/or bodies established pursuant to or registered under any central or state statutory enactment, must submit a (i) certified copy of the certificate of registration or proof of constitution, as applicable, (ii) power of attorney, if any, in favour of one or more persons thereof, (iii) such other documents evidencing registration thereof under applicable statutory/regulatory requirements. Further, any trusts applying for NCDs pursuant to this Issue must ensure that (a) they are authorized under applicable statutory/regulatory requirements and their constitution instrument to hold and invest in debentures, (b) they have obtained all necessary approvals, consents or other authorisations, which may be required under applicable statutory and/or regulatory requirements to invest in debentures, and (c) Applications made by them do not exceed the investment limits or maximum number of NCDs that can be held by them under applicable statutory and or regulatory provisions. Failing this, our Company reserves the right to accept or reject any Applications for Allotment of the NCDs in whole or in part, in either case, without assigning any reason thereof.

Applications by provident funds, pension funds, superannuation funds and gratuity funds which are authorized to invest in the NCDs

Applications by provident funds, pension funds, superannuation funds and gratuity funds which are authorised to invest in the NCDs, for Allotment of the NCDs must be accompanied by certified true copies of: (i) any Act/rules under which they are incorporated; (ii) a power of attorney, if any, in favour of one or more trustees thereof; (iii) a board resolution authorising investments; (iv) such other documents evidencing registration thereof under applicable statutory/regulatory requirements; (v) specimen signature of authorized person; (vi) a certified copy of the registered instrument for creation of such fund/trust; and (vii) any tax exemption certificate issued by the Income Tax authorities. Failing this, our Company reserves the right to accept or reject any Applications for Allotment of the NCDs in whole or in part, in either case, without assigning any reason thereof.

Applications by National Investment Funds

Application made by a national investment fund for Allotment of the NCDs must be accompanied by certified true copies of:
(i) a resolution authorising investment and containing operating instructions; and (ii) specimen signatures of authorized persons.

Failing this, our Company reserves the right to accept or reject any Applications for Allotment of the NCDs in whole or in part, in either case, without assigning any reason thereof.

Applications by non-banking financial companies

Non-banking financial companies can apply in this Issue based on their own investment limits and approvals. Applications made by non-banking financial companies registered with the RBI and under other applicable laws in India must be accompanied by certified true copies of: (i) board resolution authorising investments; and (ii) specimen signature of authorized person.

For each of the above applicant categories if the Application is not made in the form and along with the requirements set out above, the Company reserves the right to accept or reject any Applications in whole or in part, in either case, without assigning any reason therefor.

APPLICATIONS FOR ALLOTMENT OF NCDs IN THE DEMATERIALISED FORM

Submission of Applications

This section is for the information of the Applicants proposing to subscribe to the Issue. The Lead Manager and our Company are not liable for any amendments or modifications or changes in applicable laws or regulations, which may occur after the date of this Draft Shelf Prospectus and the Shelf Prospectus. Applicants are advised to make their independent investigations and to ensure that the Application Form is correctly filled up.

Our Company, our directors, affiliates, associates and their respective directors and officers, Lead Manager and the Registrar to the Issue shall not take any responsibility for acts, mistakes, errors, omissions and commissions etc. in relation to Applications accepted by and/or uploaded by and/or accepted but not uploaded by Consortium Member, Trading Members, Registered Brokers, CDPs, CRTAs and SCSBs who are authorised to collect Application Forms from the Applicants in the Issue, or Applications accepted and uploaded without blocking funds in the ASBA Accounts by SCSBs. It shall be presumed that for Applications uploaded by SCSBs, the Application Amount payable on Application has been blocked in the relevant ASBA Account. The list of branches of the SCSBs at the Specified Locations named by the respective SCSBs to receive Application Members of the Syndicate is available on the website (http://www.sebi.gov.in/sebiweb/other/OtherAction.do?doRecognised=yes) and updated from time to time or any such other website as may be prescribed by SEBI from time to time. For more information on such branches collecting Application Forms Specified Locations, see Members of the Syndicate at the website of http://www.sebi.gov.in/sebiweb/other/OtherAction.do?doRecognised=yes as updated from time to time or any such other website as may be prescribed by SEBI from time to time. The list of Registered Brokers at the Broker Centres, CDPs at the Designated CDP Locations or the CRTAs at the Designated CRTA Locations, respective lists of which, including details such as address and telephone number, are available at the websites of the Stock Exchange at www.bseindia.com. The list of branches of the SCSBs at the Broker Centres, named by the respective SCSBs to receive deposits of the Application Forms from the Registered Brokers will be available on the website of the SEBI (www.sebi.gov.in) and updated from time to time.

Applications can be submitted through either of the following modes:

a. Physically or electronically to the Designated Branches of the SCSB(s) with whom an Applicant's ASBA Account is maintained. In case of Application in physical mode, the Applicant shall submit the Application Form at the relevant Designated Branch of the SCSB(s). The Designated Branch shall verify if sufficient funds equal to the Application Amount are available in the ASBA Account and shall also verify that the signature on the Application Form matches with the Applicant's bank records, as mentioned in the Application Form, prior to uploading such Application into the electronic system of the Stock Exchange. If sufficient funds are not available in the ASBA Account, the respective Designated Branch shall reject such Application and shall not upload such Application in the electronic system of the Stock Exchange. If sufficient funds are available in the ASBA Account, the Designated Branch shall block an amount equivalent to the Application Amount and upload details of the Application in the electronic system of the Stock

Exchange. The Designated Branch of the SCSBs shall stamp the Application Form and issue an acknowledgement as proof of having accepted the Application. In case of Application being made in the electronic mode, the Applicant shall submit the Application either through the internet banking facility available with the SCSB, or such other electronically enabled mechanism for application and blocking funds in the ASBA Account held with SCSB, and accordingly registering such Application.

- Physically through the Members of Consortium, or Trading Members of the Stock Exchanges only at the Specified b. Cities (Mumbai, Chennai, Kolkata, Delhi, Ahmedabad, Rajkot, Jaipur, Bangalore, Hyderabad, Pune, Vadodara and Surat), i.e. Syndicate ASBA. Kindly note that ASBA Applications submitted to the Members of Consortium or Trading Members of the Stock Exchanges at the Specified Cities will not be accepted if the SCSB where the ASBA Account, as specified in the ASBA Application, is maintained has not named at least one branch at that Specified City for the Members of Consortium or Trading Members of the Stock Exchange, as the case may be, to deposit ASBA Applications (A list of such branches is available https://www.sebi.gov.in/sebiweb/other/OtherAction.do?doRecognised=yes).
- c. A UPI Investor making an Application in the Issue under the UPI Mechanism, where the Application Amount is up to the UPI Application Limit, can submit his Application Form physically to a SCSB or a Designated Intermediary. The Designated Intermediary shall upload the application details along with the UPI ID on the Stock Exchange's bidding platform using appropriate protocols. Kindly note that in this case, the Application Amount will be blocked through the UPI Mechanism once the mandate request has been successfully accepted by the Applicant.

A UPI Investor may also submit the Application Form for the Issue through BSE Direct, wherein the Application will be automatically uploaded onto the Stock Exchange's bidding platform and an amount equivalent to the Application Amount shall be blocked using the UPI Mechanism once the mandate request has been successfully accepted by the Applicant.

Upon receipt of the Application Form by the Designated Intermediaries, an acknowledgement shall be issued by the relevant Designated Intermediary, giving the counter foil of the Application Form to the Applicant as proof of having accepted the Application. Thereafter, the details of the Application shall be uploaded in the electronic system of the Stock Exchanges and the Application Form shall be forwarded to the relevant branch of the SCSB, in the relevant Collection Center, named by such SCSB to accept such Applications from the Designated Intermediaries (a list of such branches is available at https://www.sebi.gov.in/sebiweb/other/OtherAction.do?doRecognised=yes). Upon receipt of the Application Form, the relevant branch of the SCSB shall perform verification procedures including verification of the Applicant's signature with his bank records and check if sufficient funds equal to the Application Amount are available in the ASBA Account, as mentioned in the Application Form. If sufficient funds are not available in the ASBA Account, the relevant Application Form is liable to be rejected. If sufficient funds are available in the ASBA Account, the relevant branch of the SCSB shall block an amount equivalent to the Application Amount mentioned in the Application Form. The Application Amount shall remain blocked in the ASBA Account until approval of the Basis of Allotment and consequent transfer of the amount against the Allotted NCDs to the Public Issue Account(s), or until withdrawal/ failure of this Issue or until withdrawal/ rejection of the Application Form, as the case may be. In case of an Application not involving an Application by an RIB through UPI Mechanism, if sufficient funds are not available in the ASBA Account, the relevant Application Form is liable to be rejected. If sufficient funds are available in the ASBA Account, the relevant branch of the SCSB shall block an amount equivalent to the Application Amount mentioned in the Application Form. The Application Amount shall remain blocked in the ASBA Account until approval of the Basis of Allotment and consequent transfer of the amount against the Allotted NCDs to the Public Issue Account(s), or until withdrawal/failure of the Issue or until withdrawal/rejection of the Application Form, as the case may be.

In case of Application involving an Application by an RIB through UPI Mechanism, if an Applicant submits the Application Form with a Designated Intermediary and uses his/ her bank account linked UPI ID for the purpose of blocking of funds, where the application value is up to UPI Application Limit, the Application Amount will be blocked through the UPI Mechanism once the mandate request has been successfully accepted by the Applicant and the Designated Intermediary shall upload the Application on the bidding platform developed by the Stock Exchange. If an Applicant submits the Application Form through the application or web interface developed by Stock Exchange, the bid will automatically be uploaded onto the Stock Exchange bidding platform and the amount will be blocked using the UPI Mechanism once the mandate request has been successfully accepted by the Applicant.

Applicants must note that:

a. Physical Application Forms will be available with the Designated Branches of the SCSBs and with the Designated Intermediaries (other than Trading Members of the Stock Exchanges) at the respective Collection Centers; and electronic Application Forms will be available on the websites of the SCSBs and the Stock Exchanges at least one day prior to the Issue Opening Date. Physical Application Forms will also be provided to the Trading Members of the Stock Exchanges at their request. The Application Forms would be serially numbered. Further, the SCSBs will ensure that the electronic version of the Shelf Prospectus and the relevant Tranche Prospectus is made available on their websites. The physical Application Form submitted to the Designated Intermediaries shall bear the stamp of the relevant Designated Intermediary. In the event the Application Form does not bear any stamp, the same shall be liable to be rejected.

- b. The Designated Branches of the SCSBs shall accept Applications directly from Applicants only during the Issue Period. The SCSB shall not accept any Application directly from Applicants after the closing time of acceptance of Applications on the Issue Closing Date. However, the relevant branches of the SCSBs at Specified Locations can accept Application Forms from the Designated Intermediaries, after the closing time of acceptance of Applications on the Issue Closing Date, if the Applications have been uploaded. For further information on the Issue programme, please refer to "Issue Structure" on page 255 of this Draft Shelf Prospectus.
- c. Physical Application Forms directly submitted to SCSBs should bear the stamp of SCSBs, if not, the same are liable to be rejected.

Please note that ASBA Applicants can make an Application for Allotment of NCDs in the dematerialized form only.

Submission of Direct Online Applications

Please note that clarifications and/or confirmations regarding the implementation of the requisite infrastructure and facilities in relation to direct online applications and online payment facility have been sought from the Stock Exchanges.

In the event the Direct Online Application facility is implemented by the Stock Exchanges, relevant "know your customer" details of such Applicants will be validated online from the Depositories, on the basis of the DP ID and Client ID provided by them in the Application Form. On successful submission of a Direct Online Application, the Applicant will receive a system-generated unique application number ("UAN") and an SMS or an email confirmation on credit of the requisite Application Amount paid through the online payment facility with the Direct Online Application. On Allotment, the Registrar to the Issue shall credit NCDs to the beneficiary account of the Applicant and in case of refund, the refund amount shall be credited directly to the Applicant's bank account. Applicants applying through the Direct Online Application facility must preserve their UAN and quote their UAN in: (a) any cancellation/withdrawal of their Application; (b) in queries in connection with Allotment of NCDs and/or refund(s); and/or (c) in all investor grievances/complaints in connection with the Issue.

As per the SEBI Operational Circular, the availability of the Direct Online Applications facility is subject to the Stock Exchanges putting in place the necessary systems and infrastructure, and accordingly the aforementioned disclosures are subject to any further clarifications, notification, modification deletion, direction, instructions and/or correspondence that may be issued by the Stock Exchanges and/or SEBI.

Payment instructions

Payment mechanism for Applicants

An Applicant shall specify details of the ASBA Account Number in the Application Form and the relevant SCSB shall block an amount equivalent to the Application Amount in the ASBA Account specified in the Application Form.

An Applicant may submit the completed Application Form to Designated Intermediaries along with details of his/her bank account for blocking of funds. The intermediary shall upload the bid on the Designated Stock Exchange bidding platform and forward the application form to a branch of a SCSB for blocking of funds.

ASBA Applicants should ensure that they have funds equal to the Application Amount in the ASBA Account before submitting the ASBA Application to the Members of Consortium or Trading Members of the Stock Exchange, as the case may be, at the Specified Cities or to the Designated Branches of the SCSBs. An ASBA Application where the corresponding ASBA Account does not have sufficient funds equal to the Application Amount at the time of blocking the ASBA Account is liable to be rejected.

The Application Amount shall remain blocked in the ASBA Account until approval of the Basis of Allotment and consequent transfer of the amount against the Allotted NCDs to the Public Issue Account(s), or until withdrawal/ failure of the relevant Issue or until withdrawal/ rejection of the Application Form, as the case may be. Once the Basis of Allotment is approved, and upon receipt of intimation from the Registrar, the controlling branch of the SCSB shall, on the Designated Date, transfer such blocked amount from the ASBA Account to the Public Issue Account. The balance amount remaining after the finalization of the Basis of Allotment shall be unblocked by the SCSBs on the basis of the instructions issued in this regard by the Registrar to the respective SCSB within 6 (six) Working Days of the relevant Issue Closing Date. The Application Amount shall remain blocked in the ASBA Account until transfer of the Application Amount to the Public Issue Account, or until withdrawal/ failure of the relevant Issue or until rejection of the ASBA Application, as the case may be.

In case of Application involving an Application by an RIB through UPI Mechanism, an Applicant may submit the Application Form with a SCSB or the Designated mentioned above and use his / her bank account linked UPI ID for the purpose of blocking of funds, if the application value is up to the UPI Application Limit. The intermediary shall upload the bid on the Stock Exchange bidding platform. The application amount would be blocked through the UPI Mechanism once the mandate request has been successfully accepted by the Applicant in this case.

An Applicant may submit the Application Form through the App or web interface developed by Stock Exchanges wherein the bid is automatically uploaded onto the Stock Exchange bidding platform and the amount is blocked using the UPI Mechanism once the mandate request has been successfully accepted by the Applicant.

Upon receipt of an intimation from the Registrar to the Issue, the SCSBs shall, on the Designated Date, transfer such blocked amount from the ASBA Account to the Public Issue Account in terms of the Public Issue Account and Sponsor Bank Agreement. The balance amount remaining after the finalisation of the Basis of Allotment shall be unblocked by the SCSBs on the basis of the instructions issued in this regard by the Registrar to the Issue to the respective SCSB within six Working Days of the Issue Closing Date. The Application Amount shall remain blocked in the ASBA Account until transfer of the Application Amount to the Public Issue Account, or until withdrawal/ failure of the Issue or until rejection of the Application, as the case may be.

Additional information for Applicants

- 1. Application Forms submitted by Applicants whose beneficiary accounts are inactive shall be rejected.
- 2. No separate receipts will be issued for the money blocked on the submission of Application Form. However, the collection centre of the Designated Intermediaries will acknowledge the receipt of the Application Forms by stamping and returning to the Applicant the acknowledgement slip. This acknowledgement slip will serve as the duplicate of the Application Form for the records of the Applicant.
- 3. Applications should be submitted on the Application Form only. In the event that physical Application Forms do not bear the stamp of the Designated Intermediaries, or the relevant Designated Branch, as the case may be, they are liable to be rejected.
- 4. Application Forms submitted by Applicants shall be for allotment of NCDs only in dematerialized form.

Applicants are advised not to submit Application Forms to Public Issue Account Banks and the same will be rejected in such cases and the Applicants will not be entitled to any compensation whatsoever.

Filing of the Shelf Prospectus and the relevant Tranche Prospectus with ROC

A copy of the Shelf Prospectus and the relevant Tranche Prospectus shall be filed with the ROC in accordance with Section 26 and Section 31 of the Companies Act, 2013.

Pre-Issue Advertisement

Our Company will issue a statutory advertisement in compliance with of SEBI NCS Regulations on or before the Issue Opening Date of this Issue. This advertisement will contain the information as prescribed under the SEBI NCS Regulations and Section 30 of the Companies Act, 2013. Material updates, if any, between the date of filing of the Shelf Prospectus and the relevant Tranche Prospectus with the ROC and the date of release of the statutory advertisement will be included in the statutory advertisement.

General Instructions for completing the Application Form

- a. Applications must be made in prescribed Application Form only;
- b. Applicants should ensure that their Application Form is submitted either at a Designated Branch of a SCSB where the ASBA Account is maintained or with the Members of the Syndicate or Trading Members of the stock exchange(s) at the Specified Cities, and not directly to the escrow collecting banks (assuming that such bank is not a SCSB) or to the Company or the Registrar to the Issue.
- c. Applications through Syndicate ASBA, before submitting the physical Application Form to the Members of the Syndicate or Trading Members of the stock exchange(s), ensure that the SCSB where the ASBA Account, as specified in the ASBA Form, is maintained has named at-least one branch in that Specified City for the Members of the Syndicate or Trading Members of the stock exchange(s), as the case may be, to deposit ASBA Forms (A list of such branches is available at http://www.sebi.gov.in/sebiweb/home/list/5/33/0/0/ Recognised-Intermediaries)
- c. Application Forms must be completed in block letters in English, as per the instructions contained in the Shelf Prospectus, the relevant Tranche Prospectus, the Abridged Prospectus and the Application Form.
- c. Applications should be in single or joint names and not exceeding three names, and in the same order as their Depository Participant details (in case of Applicants applying for Allotment of the Bonds in dematerialised form) and Applications should be made by Karta in case the Applicant is an HUF. Please ensure that such Applications contain the PAN of the HUF and not of the Karta. If the Application is submitted in joint names, the Application Form should contain only the name of the first Applicant whose name should also appear as the first holder of the depository account held in joint names.
- d. Applicants applying for Allotment in dematerialized form must provide details of valid and active DP ID, Client ID and PAN clearly and without error. On the basis of such Applicant's active DP ID, Client ID and PAN provided in the Application Form, and as entered into the electronic Application system of Stock Exchanges by SCSBs, the Members of the Syndicate at the Syndicate ASBA Application Locations and the Trading Members, as the case may be, the

Registrar will obtain from the Depository the Demographic Details. Invalid accounts, suspended accounts or where such account is classified as invalid or suspended may not be considered for Allotment of the NCDs

- e. Applications must be for a minimum of 10 (Ten) NCDs and in multiples of 1 NCD thereafter. For the purpose of fulfilling the requirement of minimum application size of 10 (Ten) NCDs, an Applicant may choose to apply for 10 (Ten) NCDs or more in a single Application Form.
- f. If the depository account is held in joint names, the Application Form should contain the name and PAN of the person whose name appears first in the depository account and signature of only this person would be required in the Application Form. This Applicant would be deemed to have signed on behalf of joint holders and would be required to give confirmation to this effect in the Application Form.
- g. Applications should be made by Karta in case of HUFs. Applicants are required to ensure that the PAN details of the HUF are mentioned and not those of the Karta.
- h. Thumb impressions and signatures other than in English/Hindi/Gujarati/Marathi or any other languages specified in the 8th Schedule of the Constitution needs to be attested by a Magistrate or Notary Public or a Special Executive Magistrate under his/her seal;
- i. No separate receipts will be issued for the money payable on the submission of the Application Form. However, the Members of Consortium, Trading Members of the Stock Exchanges or the Designated Branches of the SCSBs, as the case may be, will acknowledge the receipt of the Application Forms by stamping and returning to the Applicants the Transaction Registration Slip ("TRS"). This TRS will serve as the duplicate of the Application Form for the records of the Applicant. Applicants must ensure that the requisite documents are attached to the Application Form prior to submission and receipt of acknowledgement from the relevant Lead Managers, Trading Member of the Stock Exchanges or the Designated Branch of the SCSBs, as the case may be.
- j. The Designated Intermediaries or the Designated Branches of the SCSBs, as the case may be, will acknowledge the receipt of the Application Forms by stamping and returning to the Applicants the acknowledgement slip. This acknowledgement slip will serve as the duplicate of the Application Form for the records of the Applicant. Applicants must ensure that the requisite documents are attached to the Application Form prior to submission and receipt of acknowledgement from the relevant Designated Intermediaries or the Designated Branch of the SCSBs, as the case may be.
- k. Every Applicant should hold a valid PAN and mention the same in the Application Form and submit the same. Applicant without PAN is liable to be rejected, irrespective of the amount
- 1. All Applicants are required to tick the relevant column of "Category of Investor" in the Application Form.
- m. Applicants should correctly mention the ASBA Account number and UPI ID in case applying through UPI mechanism, and ensure that funds equal to the Application Amount are available in the ASBA Account before submitting the Application Form and also ensure that the signature in the Application Form matches with the signature in Applicant's bank records, otherwise the Application is liable to be rejected
- n. Applicants must provide details of valid and active DP ID, UPI ID, Client ID and PAN clearly and without error. On the basis of such Applicant's active DP ID, UPI ID, Client ID and PAN provided in the Application Form, and as entered into the electronic Application system of Stock Exchanges by SCSBs, the Designated Intermediaries, the Registrar will obtain from the Depository the Demographic Details. Invalid accounts, suspended accounts or where such account is classified as invalid or suspended may not be considered for Allotment of the NCDs. If the ASBA Account holder is different from the Applicant, the Application Form should be signed by the ASBA Account holder, in accordance with the instructions provided in the Application Form. Not more than five Applications can be made from one single ASBA Account;
- o. For Applicants, the Applications in physical mode should be submitted to the SCSBs or a member of the Syndicate or to the Trading Members of the Stock Exchanges on the prescribed Application Form. SCSBs may provide the electronic mode for making Application either through an internet enabled banking facility or such other secured, electronically enabled mechanism for Application and blocking funds in the ASBA Account;
- p. Application Forms should bear the stamp of the Member of the Syndicate, Trading Member of the Stock Exchanges, Designated Intermediaries and/or Designated Branch of the SCSB. Application Forms which do not bear the stamp will be rejected.
- q. Applicant should correctly mention the ASBA Account number and UPI ID in case applying through UPI Mechanism and ensure that funds equal to the Application Amount are available in the ASBA Account before submitting the Application Form and ensure that the signature in the Application Form matches with the signature in the Applicant's bank records.

The series, mode of allotment, PAN, demat account no. etc. should be captured by the relevant Designated Intermediaries in the data entries as such data entries will be considered for allotment.

Applicants should note that neither the Designated Intermediaries nor the SCSBs, as the case may be, will be liable for error in data entry due to incomplete or illegible Application Forms. Our Company would allot the NCDs, as specified in the relevant Tranche Prospectus for the Issue to all valid Applications, wherein the Applicants have not indicated their choice of the relevant series of NCDs.

Applicants' PAN, Depository Account and Bank Account Details

ALL APPLICANTS APPLYING FOR ALLOTMENT OF THE NCDS SHOULD MENTION THEIR DP ID, UPI ID (IN CASE APPLYING THROUGH UPI MECHANISM), CLIENT ID AND PAN IN THE APPLICATION FORM. APPLICANTS MUST ENSURE THAT THE DP ID, UPI ID, CLIENT ID AND PAN GIVEN IN THE APPLICATION FORM IS EXACTLY THE SAME AS THE DP ID, UPI ID, CLIENT ID AND PAN AVAILABLE IN THE DEPOSITORY DATABASE. IF THE BENEFICIARY ACCOUNT IS HELD IN JOINT NAMES, THE APPLICATION FORM SHOULD CONTAIN THE NAME AND PAN OF BOTH THE HOLDERS OF THE BENEFICIARY ACCOUNT AND SIGNATURES OF BOTH HOLDERS WOULD BE REQUIRED IN THE APPLICATION FORM.

Applicants applying for Allotment in dematerialised form must mention their DP ID and Client ID in the Application Form and ensure that the name provided in the Application Form is exactly the same as the name in which the Beneficiary Account is held. In case the Application Form for Allotment in dematerialised form is submitted in the first Applicant's name, it should be ensured that the Beneficiary Account is held in the same joint names and in the same sequence in which they appear in the Application Form. In case the DP ID, Client ID and PAN mentioned in the Application Form for Allotment in dematerialised form and entered into the electronic system of the Stock Exchanges do not match with the DP ID, Client ID and PAN available in the Depository database or in case PAN is not available in the Depository database, the Application Form for Allotment in dematerialised form is liable to be rejected. Further, Application Forms submitted by Applicants applying for Allotment in dematerialised form, whose beneficiary accounts are inactive, will be rejected

On the basis of the DP ID, UPI ID, Client ID and PAN provided by them in the Application Form, the Registrar to the Issue will obtain from the Depository the Demographic Details of the Applicants including PAN and MICR code. These Demographic Details would be used for giving Allotment Advice and refunds, if any, to the Applicants. Hence, Applicants are advised to immediately update their Demographic Details (including bank account details) as appearing on the records of the Depository Participant and ensure that they are true and correct. Please note that failure to do so could result in delays in despatch/ credit of refunds, if any, to Applicants, delivery of Allotment Advice or unblocking of ASBA Accounts at the Applicants' sole risk, and neither the Members of the Consortium nor the Designated Intermediaries, nor the Registrar, nor the Banker(s) to the Issue, nor the SCSBs, nor our Company shall have any responsibility and undertake any liability for the same.

Applicants should note that in case the DP ID, Client ID and PAN mentioned in the Application Form, as the case may be and entered into the electronic Application system of the Stock Exchanges by the Members of the Consortium or the Designated Intermediaries, as the case may be, do not match with the DP ID, Client ID and PAN available in the Depository database or in case PAN is not available in the Depository database, the Application Form is liable to be rejected and our Company, the Members of the Consortium and the other Designated Intermediaries shall not be liable for losses, if any.

These Demographic Details would be used for all correspondence with the Applicants including mailing of the Allotment Advice and for refunds (if any) as applicable. The Demographic Details given by Applicants in the Application Form would not be used for any other purpose by the Registrar to the Issue except in relation to this Issue.

By signing the Application Form, Applicants applying for the NCDs would be deemed to have authorised the Depositories to provide, upon request, to the Registrar, the required Demographic Details as available on its records. The Demographic Details given by Applicant in the Application Form would not be used for any other purpose by the Registrar to the Issue except in relation to the Issue.

Allotment Advice would be mailed by speed post or registered post at the address of the Applicants as per the Demographic Details received from the Depositories. Applicants may note that delivery of Allotment Advice may get delayed if the same once sent to the address obtained from the Depositories are returned undelivered. Further, please note that any such delay shall be at such Applicants' sole risk and neither our Company, Banker(s) to the Issue, Registrar to the Issue nor the Lead Manager shall be liable to compensate the Applicant for any losses caused to the Applicants due to any such delay or liable to pay any interest for such delay. In case of refunds through electronic modes as detailed in the relevant Tranche Prospectus, refunds may be delayed if bank particulars obtained from the Depository Participant are incorrect.

In case of Applications made under powers of attorney, our Company in its absolute discretion, reserves the right to permit the holder of a power of attorney to request the Registrar to the Issue that for the purpose of printing particulars on and mailing of the Allotment Advice through speed post or registered post, the Demographic Details obtained from the Depository of the Applicant shall be used.

With effect from August 16, 2010, the beneficiary accounts of Applicants for whom PAN details have not been verified shall be suspended for credit and no credit of NCDs pursuant to this Issue will be made into the accounts of the Applicants. Application Forms submitted by Applicants whose beneficiary accounts are inactive shall be rejected. Furthermore, in case no corresponding record is available with the Depositories, which matches the three parameters, namely, DP ID, UPI ID, Client ID and PAN, then such Applications are liable to be rejected.

Applicants should note that the NCDs will be allotted to all successful Applicants only in dematerialized form. The Application Forms which do not have the details of the Applicant's depository account, including DP ID, Client ID and PAN and UPI ID (for retail individual investor Applicants bidding using the UPI mechanism), shall be treated as incomplete and will be rejected.

Unified Payments Interface (UPI)

Pursuant to the SEBI Operational Circular, the UPI Mechanism is an applicable payment mechanism for public debt issues (in addition to the mechanism of blocking funds maintained with SCSBs under ASBA) for applications by retail individual bidders through Designated Intermediaries. All SCSBs offering the facility of making applications in public issues shall also provide the facility to make applications using UPI. The Company will be required to appoint one SCSB as a Sponsor Bank to act as a conduit between the Stock Exchange and National Payments Corporation of India in order to facilitate the collection of requests and/or payment instructions of the investors.

Permanent Account Number (PAN)

The Applicant should mention his or her PAN allotted under the IT Act. For minor Applicants, applying through the guardian, it is mandatory to mention the PAN of the minor Applicant. However, Applications on behalf of the central or state government officials and the officials appointed by the courts in terms of a SEBI circular dated June 30, 2008 and Applicants residing in the state of Sikkim who in terms of a SEBI circular dated July 20, 2006 may be exempt from specifying their PAN for transacting in the securities market. In accordance with Circular No. MRD/DOP/Cir- 05/2007 dated April 27, 2007 issued by SEBI, the PAN would be the sole identification number for the participants transacting in the securities market, irrespective of the amount of transaction. Any Application Form, without the PAN is liable to be rejected, irrespective of the amount of transaction. It is to be specifically noted that the Applicants should not submit the general index register number i.e. GIR number instead of the PAN as the Application is liable to be rejected on this ground.

However, the exemption for the central or state government and the officials appointed by the courts and for investors residing in the State of Sikkim is subject to the Depository Participants' verifying the veracity of such claims by collecting sufficient documentary evidence in support of their claims. At the time of ascertaining the validity of these Applications, the Registrar to the Issue will check under the Depository records for the appropriate description under the PAN field i.e. either Sikkim category or exempt category.

Joint Applications

Applications can be made in joint names (not exceeding three). In the case of joint Applications, all payments will be made out in favour of the first Applicant. All communications will be addressed to first named in the Application whose name appears in the Application Form and at the address mentioned therein. If the depository account is held in joint names, the Application Form should contain the name and PAN of the person whose name appears first in the depository account and signature of only this person would be required in the Application Form. This Applicant would be deemed to have signed on behalf of joint holders and would be required to give confirmation to this effect in the Application Form.

Additional/ Multiple Applications

An Applicant is allowed to make one or more Applications for the NCDs, for the same or other Options of NCDs, as specified in the relevant Tranche Prospectus, subject to a minimum Application size of ₹1,000 and in multiples of ₹1,000 thereafter as specified in the relevant Tranche Prospectus. Any Application for an amount below the aforesaid minimum application size will be deemed as an invalid application and shall be rejected. Any Application made by any person in his individual capacity and an Application made by such person in his capacity as a karta of a HUF and/or as Applicant (second or third Applicant), shall not be deemed to be a multiple Application. For the purposes of allotment of NCDs under the Issue, Applications shall be grouped based on the PAN, i.e. Applications under the same PAN shall be grouped together and treated as one Application. Two or more Applications will be deemed to be multiple Applications if the sole or first Applicant is one and the same. For the sake of clarity, two or more applications shall be deemed to be a multiple Application for the aforesaid purpose if the PAN number of the sole or the first Applicant is one and the same.

Electronic registration of Applications

a. The Designated Intermediaries and Designated Branches of the SCSBs, as the case may be, will register the Applications using the on-line facilities of the Stock Exchanges. Direct Online Applications will be registered by Applicants using the online platform offered by the Stock Exchanges. The Lead Manager, our Company, and the Registrar to the Issue are not responsible for any acts, mistakes or errors or omission and commissions in relation to (i) the Applications accepted by the SCSBs, (ii) the Applications uploaded by the SCSBs, (iii) the Applications accepted but not uploaded by the SCSBs, (iv) Applications accepted and uploaded by Trading members of the Stock Exchanges

or (vi) the Applications accepted by and/or uploaded by and/or accepted but not uploaded by Consortium Member, Trading Members, Registered Brokers, CDPs, CRTAs and SCSBs who are authorised to collect Application Forms.

In case of apparent data entry error by the Designated Intermediaries or Designated Branches of the SCSBs, as the case may be, in entering the Application Form number in their respective schedules other things remaining unchanged, the Application Form may be considered as valid and such exceptions may be recorded in minutes of the meeting submitted to the Designated Stock Exchanges. However, the series, mode of allotment, PAN, demat account no. etc. should be captured by the relevant Designated Intermediaries or Designated Branches of the SCSBs in the data entries as such data entries will be considered for allotment/rejection of Application.

- b. The Stock Exchanges will offer an electronic facility for registering Applications for this Issue. This facility will be available on the terminals of the Designated Intermediaries and the SCSBs during the Issue Period. Designated Intermediaries can also set up facilities for off-line electronic registration of Applications subject to the condition that they will subsequently upload the off-line data file into the on-line facilities for Applications on a regular basis, and before the expiry of the allocated time on the Issue Closing Date. On the Issue Closing Date, the Designated Intermediaries and the Designated Branches of the SCSBs shall upload the Applications till such time as may be permitted by the Stock Exchanges. This information will be available with the Designated Intermediaries and the Designated Branches of the SCSBs on a regular basis. Applicants are cautioned that a high inflow of high volumes on the last day of the Issue Period may lead to some Applications received on the last day not being uploaded and such Applications will not be considered for allocation. For further information on the Issue programme, please refer to "Issue Structure" on page 255 of this Draft Shelf Prospectus.
- c. With respect to Applications submitted directly to the SCSBs at the time of registering each Application, other than Direct Online Applications, the Designated Branches of the SCSBs shall enter the requisite details of the Applicants in the on-line system including:
 - Application Form number
 - PAN (of the first Applicant, in case of more than one Applicant)
 - Investor category and sub-category
 - DP ID
 - Client ID
 - UPI ID (if applicable)
 - Number of NCDs applied for
 - Price per NCD
 - Bank code for the SCSB where the ASBA Account is maintained
 - Bank account number
 - Application amount
- d. With respect to Applications submitted to the Designated Intermediaries at the time of registering each Application, the requisite details of the Applicants shall be entered in the on-line system including:
 - Application Form number
 - PAN (of the first Applicant, in case of more than one Applicant)
 - Investor category and sub-category
 - DP ID
 - Client ID
 - UPI ID (if applicable)
 - Number of NCDs applied for
 - Price per NCD
 - Bank code for the SCSB where the ASBA Account is maintained

- Location
- Application amount
- e. A system generated acknowledgement will be given to the Applicant as a proof of the registration of each Application. It is the Applicant's responsibility to obtain the acknowledgement from the Designated Intermediaries and the Designated Branches of the SCSBs, as the case may be. The registration of the Application by the Designated Intermediaries and the Designated Branches of the SCSBs, as the case may be, does not guarantee that the NCDs shall be allocated/ Allotted by our Company. The acknowledgement will be non-negotiable and by itself will not create any obligation of any kind.
- f. Applications can be rejected on the technical grounds listed on page 280 of this Draft Shelf Prospectus or if all required information is not provided or the Application Form is incomplete in any respect.
- g. The permission given by the Stock Exchanges to use their network and software of the online system should not in any way be deemed or construed to mean that the compliance with various statutory and other requirements by our Company, the Lead Manager are cleared or approved by the Stock Exchanges; nor does it in any manner warrant, certify or endorse the correctness or completeness of any of the compliance with the statutory and other requirements nor does it take any responsibility for the financial or other soundness of our Company, the management or any scheme or project of our Company; nor does it in any manner warrant, certify or endorse the correctness or completeness of any of the contents of this Draft Shelf Prospectus; nor does it warrant that the NCDs will be listed or will continue to be listed on the Stock Exchanges.
- h. Only Applications that are uploaded on the online system of the Stock Exchanges shall be considered for allocation/ Allotment. The Lead Manager, Designated Intermediaries and the Designated Branches of the SCSBs shall capture all data relevant for the purposes of finalizing the Basis of Allotment while uploading Application data in the electronic systems of the Stock Exchanges. In order that the data so captured is accurate the Designated Intermediaries and the Designated Branches of the SCSBs will be given up to one Working Day after the Issue Closing Date to modify/ verify certain selected fields uploaded in the online system during the Issue Period after which the data will be sent to the Registrar for reconciliation with the data available with the NSDL and CDSL.

Process for investor application submitted with UPI as mode of payment

- a. Before submission of the application with the intermediary, the investor would be required to have / create a UPI ID, with a maximum length of 45 characters including the handle (Example: InvestorID@bankname).
- b. An investor shall fill in the bid details in the application form along with his/ her bank account linked UPI ID and submit the application with any of the intermediaries or through the stock exchange App/ Web interface, or any other methods as may be permitted.
- c. The intermediary, upon receipt of form, shall upload the bid details along with the UPI ID on the stock exchange bidding platform using appropriate protocols.
- d. Once the bid has been entered in the bidding platform, the Stock Exchange shall undertake validation of the PAN and Demat account combination details of investor with the depository.
- e. The Depository shall validate the aforesaid PAN and Demat account details on a near real time basis and send response to stock exchange which would be shared by stock exchange with intermediary through its platform, for corrections, if any.
- f. Once the bid details are uploaded on the Stock Exchange platform, the Stock Exchange shall send an SMS to the investor regarding submission of his / her application, at the end of day, during the bidding period. For the last day of bidding, the SMS may be sent the next working day.
- g. Post undertaking validation with the Depository, the Stock Exchange shall, on a continuous basis, electronically share the bid details along with investors UPI ID, with the Sponsor Bank appointed by the issuer.
- h. The Sponsor Bank shall initiate a mandate request on the investor i.e., request the investor to authorise blocking of funds equivalent to application amount and subsequent debit of funds in case of allotment
- i. The request raised by the Sponsor Bank, would be electronically received by the investor as a SMS / intimation on his / her mobile no. / mobile app, associated with the UPI ID linked bank account.
- j. The investor shall be able to view the amount to be blocked as per his / her bid in such intimation. The investor shall be able to view an attachment wherein the public issue bid details submitted by investor will be visible. After reviewing the details properly, the investor shall be required to proceed to authorize the mandate. Such mandate raised by sponsor bank would be a one-time mandate for each application in the public issue.

- k. An investor is required to accept the UPI mandate latest by 5 pm on the third working day from the day of bidding on the stock exchange platform except for the last day of the issue period or any other modified closure date of the issue period in which case, he / she is required to accept the UPI mandate latest by 5 pm the next working day.
- 1. An investor shall not be allowed to add or modify the bid(s) of the application except for modification of either DP ID/Client ID, or PAN ID but not both. However, the investor can withdraw the bid(s) and reapply.
- m. For mismatch bids, on successful validation of PAN and DP ID/ Client ID combination during T+1 modification session, such bids will be sent to Sponsor Bank for further processing by the Exchange on T+1 day till 1 PM.
- n. The facility of re-initiation/ resending the UPI mandate shall be available only till 5 pm on the day of bidding.
- o. Upon successful validation of block request by the investor, as above, the said information would be electronically received by the investors' bank, where the funds, equivalent to application amount, would get blocked in investors account. Intimation regarding confirmation of such block of funds in investors account would also be received by the investor.
- p. The information containing status of block request (e.g. accepted / decline / pending) would also be shared with the Sponsor Bank, which in turn would be shared with the Stock Exchange. The block request status would also be displayed on the Stock Exchange platform for information of the intermediary.
- q. The information received from Sponsor Bank, would be shared by stock exchange with RTA in the form of a file for the purpose of reconciliation.
- r. Post closure of the offer, the Stock Exchange shall share the bid details with RTA. Further, the Stock Exchange shall also provide the RTA, the final file received from the Sponsor Bank, containing status of blocked funds or otherwise, along with the bank account details with respect to applications made using UPI ID.
- s. The allotment of debt securities shall be done as per SEBI Operational Circular.
- t. The RTA, based on information of bidding and blocking received from the Stock Exchange, shall undertake reconciliation of the bid data and block confirmation corresponding to the bids by all investor category applications (with and without the use of UPI) and prepare the basis of allotment.
- u. Upon approval of the basis of allotment, the RTA shall share the 'debit' file with Sponsor bank (through Stock Exchange) and SCSBs, as applicable, for credit of funds in the public issue account and unblocking of excess funds in the investor's account. The Sponsor Bank, based on the mandate approved by the investor at the time of blocking of funds, shall raise the debit / collect request from the investor's bank account, whereupon funds will be transferred from investor's account to the public issue account and remaining funds, if any, will be unblocked without any manual intervention by investor or their bank.
- v. Upon confirmation of receipt of funds in the public issue account, the securities would be credited to the investor's account. The investor will be notified for full/partial allotment. For partial allotment, the remaining funds would be unblocked. For no allotment, mandate would be revoked and application amount would be unblocked for the investor.
- w. Thereafter, Stock Exchange will issue the listing and trading approval.
- x. Further, in accordance with the Operational Instructions and Guidelines for Making Application for Public Issue of Debt Securities through BSEDirect issued by BSE on December 28, 2020 the investor shall also be responsible for the following:
 - i. Investor shall check the Issue details before placing desired bids;
 - ii. Investor shall check and understand the UPI mandate acceptance and block of funds process before placing the bid:
 - iii. The receipt of the SMS for mandate acceptance is dependent upon the system response/ integration of UPI on Debt Public Issue System;
 - iv. Investor shall accept the UPI Mandate Requests within the stipulated timeline;
 - v. Investor shall note that the transaction will be treated as completed only after the acceptance of mandates by the investor by way of authorising the transaction by entering their UPI pin and successfully blocking funds through the ASBA process by the investor's bank;
 - vi. Investor shall check the status of their bid with respect to the mandate acceptance and blocking of funds for the completion of the transaction; and

- vii. In case the investor does not accept the mandate within stipulated timelines, in such case their bid will not be considered for allocation.
- y. Further, in accordance with circular issued by National Stock Exchange of India Limited for Introduction of Unified Payment Interface (UPI) for Debt IPO through NSE goBID on January 5, 2021 the investor shall also be responsible for the following:
 - After successful registration & log-in, the investors shall view and check the active Debt IPO's available from IPO dashboard.
 - ii. Investors shall check the issue/series details. Existing registered users of NSE goBID shall also be able to access once they accept the updated terms and condition.
 - iii. After successfully bidding on the platform, investors shall check the NSE goBID app/psp/sms for receipt of mandate & take necessary action.
 - iv. UPI mandate can be accepted latest by 5 pm on the third working day from the day of bidding on the stock exchange platform except for the last day of the issue period or any other modified closure date of the issue period in which case, he / she is required to accept the UPI mandate latest by 5 pm the next working day.
 - v. For UPI bid the facility of re-initiation/ resending the UPI mandate shall be available only till 5 pm on the day of bidding.
 - vi. Investors can use the re-initiation/ resending facility only once in case of any issue in receipt/acceptance of mandate.

The Investors are advised to read the operational guidelines mentioned for Making Application for Public Issue of Debt Securities through BSE Direct issued by BSE on December 28, 2020 and the circular issued by National Stock Exchange of India Limited for Introduction of Unified Payment Interface (UPI) for Debt IPO through NSE goBID on January 05, 2021 before investing through the through the app/ web interface of Stock Exchange(s)

Kindly note, the Stock Exchange(s) shall be responsible for addressing investor grievances arising from Applications submitted online through the App based/ web interface platform of Stock Exchanges or through their Trading Members

Further, the collecting bank shall be responsible for addressing any investor grievances arising from non-confirmation of funds to the Registrar despite successful realization/blocking of funds, or any delay or operational lapse by the collecting bank in sending the Application forms to the Registrar to the Issue.

General Instructions

Do's and Don'ts Applicants are advised to take note of the following while filling and submitting the Application Form

Do's

- Check if you are eligible to apply as per the terms of the relevant Tranche Prospectus and applicable law;
- Read all the instructions carefully and complete the Application Form in the prescribed form;
- Ensure that you have obtained all necessary approvals from the relevant statutory and/or regulatory authorities to apply for, subscribe to and/or seek Allotment of NCDs pursuant to the Issue;
- Ensure that the DP ID and Client ID and PAN mentioned in the Application Form, which shall be entered into the electronic system of the Stock Exchange are correct and match with the DP ID, Client ID and PAN available in the Depository database. Ensure that the DP ID and Client ID are correct and beneficiary account is activated. The requirement for providing Depository Participant details shall be mandatory for all Applicants;
- Ensure that you have mentioned the correct ASBA Account number (i.e., bank account number or UPI ID, as applicable) in the Application Form;
- Ensure that the Application Form is signed by the ASBA Account holder in case the Applicant is not the ASBA account holder:
- Ensure that you have funds equal to the Application Amount in the ASBA Account before submitting the Application Form to the respective Designated Branch of the SCSB, or to the Designated Intermediaries, as the case may be;
- Ensure that the Application Forms are submitted at the Designated Branches of SCSBs or the Bidding Centres provided in the Application Forms, bearing the stamp of the relevant Designated Intermediaries/Designated branch of the SCSB as the case may be;

- Before submitting the Application Form with the Designated Intermediaries ensure that the SCSB, whose name has been filled in the Application Form, has named a branch in that relevant Bidding Centre;
- Ensure that you have been given an acknowledgement as proof of having accepted the Application Form;
- In case of any revision of Application in connection with any of the fields which are not allowed to be modified on the electronic application platform of the Stock Exchanges as per the procedures and requirements prescribed by each relevant Stock Exchanges, ensure that you have first withdrawn your original Application and submit a fresh Application. For instance, as per the notice No: 20120831-22 dated August 31, 2012 issued by the BSE, fields namely, quantity, series, application no., sub-category codes will not be allowed for modification during the Issue. In such a case the date of the fresh Application will be considered for date priority for allotment purposes;
- Ensure that signatures other than in the languages specified in the 8th Schedule to the Constitution of India is attested by a Magistrate or a Notary Public or a Special Executive Magistrate under official seal;
- Ensure that you mention your PAN in the Application Form. In case of joint Applicants, the PAN of all the Applicants should be provided, and for HUFs, PAN of the HUF should be provided. Any Application Form without the PAN is liable to be rejected. Applicants should not submit the GIR Number instead of the PAN as the Application is liable to be rejected on this ground;
- In case of an HUF applying through its Karta, the Applicant is required to specify the name of an Applicant in the Application Form as 'XYZ Hindu Undivided Family applying through PQR', where PQR is the name of the Karta. However, the PAN number of the HUF should be mentioned in the Application Form and not that of the Karta;
- Ensure that the Applications are submitted to the Designated Intermediaries, or Designated Branches of the SCSBs, as the case may be, before the closure of application hours on the Issue Closing Date. For further information on the Issue programme, please refer to "Issue Structure" on page 255 of this Draft Shelf Prospectus.
- Ensure that you have correctly signed the authorisation /undertaking box in the Application Form or have otherwise provided an authorisation to the SCSB or Sponsor Bank, as applicable, via the electronic mode, for blocking funds in the ASBA Account equivalent to the Bid Amount mentioned in the Application Form, as the case may be, at the time of submission of the Bid. In case of Retail Individual Investor submitting their Bids and participating in the Offer through the UPI Mechanism, ensure that you authorise the UPI Mandate Request raised by the Sponsor Bank for blocking of funds equivalent to Bid Amount and subsequent debit of funds in case of Allotment.
- **Permanent Account Number:** Except for Application (i) on behalf of the central or state government and officials appointed by the courts, and (ii) (subject to SEBI circular dated April 3, 2008) from the residents of the state of Sikkim, each of the Applicants should provide their PAN. Application Forms in which the PAN is not provided will be rejected. The exemption for the central or state government and officials appointed by the courts and for investors residing in the state of Sikkim is subject to (a) the demographic details received from the respective depositories confirming the exemption granted to the beneficiary owner by a suitable description in the PAN field and the beneficiary account remaining in "active status"; and (b) in the case of residents of Sikkim, the address as per the demographic details evidencing the same;
- Ensure that if the depository account is held in joint names, the Application Form should contain the name and PAN of the person whose name appears first in the depository account and signature of only this person would be required in the Application Form. This Applicant would be deemed to have signed on behalf of joint holders and would be required to give confirmation to this effect in the Application Form;
- All Applicants are requested to tick the relevant column "Category of Investor" in the Application Form.
- Retail individual investors using the UPI Mechanism to ensure that they submit bids up to the application value of up to the UPI Application Limit as applicable and prescribed by SEBI from time to time.
- Investor using the UPI Mechanism should ensure that the correct UPI ID (with maximum length of 45 characters including the handle) is mentioned in the Bid cum Application Form.
- Investors bidding using the UPI Mechanism should ensure that they use only their own bank account linked UPI ID to make an application in the issue and submit the application with any of the intermediaries or through the Stock Exchange App/ Web interface.
- Ensure that you have mentioned the correct details of ASBA Account (i.e., bank account number or UPI ID, as applicable) in the Application Form;
- Ensure that the Demographic Details including PAN are updated, true and correct in all respects;

- In case of Retail Individual Investor submitting their Bids and participating in the Offer through the UPI Mechanism, ensure that you authorise the UPI Mandate Request raised by the Sponsor Bank for blocking of funds equivalent to Bid Amount and subsequent debit of funds in case of Allotment.
- Retail Individual Investors submitting Application Form using the UPI Mechanism, should ensure that the: (a) bank where the bank account linked to their UPI ID is maintained; and (b) the Mobile App and UPI handle being used for making the Bid, are listed on the website of SEBI at www.sebi.gov.in/sebiweb/other/OtherAction.do?doRecognisedFpi=yes&intmId=40
- Ensure that if the depository account is held in joint names, the Application Form should contain the name and PAN of the person whose name appears first in the depository account and signature of only this person would be required in the Application Form. This Applicant would be deemed to have signed on behalf of joint holders and would be required to give confirmation to this effect in the Application Form;
- All Applicants are requested to tick the relevant column "Category of Investor" in the Application Form.

In terms of SEBI Operational Circular, SCSBs making applications on their own account using ASBA facility, should have a separate account in their own name with any other SEBI registered SCSB. Further, such account shall be used solely for the purpose of making application in public issues and clear demarcated funds should be available in such account.

SEBI Operational Circular stipulates the time between closure of the Issue and listing at 6 (six) Working Days. In order to enable compliance with the above timelines, investors are advised to use ASBA facility only to make payment.

Don'ts

- Do not apply for lower than the minimum application size;
- Do not pay the Application Amount in cash, by cheque, by money order or by postal order or by stock invest;
- Do not send Application Forms by post instead submit the same to the Designated Intermediaries or Designated Branches of the SCSBs, as the case may be;
- Do not submit the Application Form to any non-SCSB bank or our Company.
- Do not submit an Application Form that does not have the stamp of the relevant Designated Intermediary or the Designated Branch of the SCSB, as the case may be.
- Do not fill up the Application Form such that the NCDs applied for exceeds the Issue size and/or investment limit or maximum number of NCDs that can be held under the applicable laws or regulations or maximum amount permissible under the applicable regulations;
- Do not submit the GIR number instead of the PAN as the Application is liable to be rejected on this ground;
- Do not submit incorrect details of the DP ID, Client ID, UPI ID and PAN or provide details for a beneficiary account which is suspended or for which details cannot be verified by the Registrar to the Issue;
- Do not submit the Application Forms without ensuring that funds equivalent to the entire Application Amount are available for blocking in the relevant ASBA Account;
- Do not submit Applications on plain paper or on incomplete or illegible Application Forms;
- Do not apply if you are not competent to contract under the Indian Contract Act, 1872;
- Do not submit an Application in case you are not eligible to acquire NCDs under applicable law or your relevant constitutional documents or otherwise;
- Do not submit Application Forms to a Designated Intermediary at a location other than Collection Centers;
- Do not submit an Application that does not comply with the securities law of your respective jurisdiction;
- Do not apply if you are a person ineligible to apply for NCDs under the Issue including Applications by persons resident outside India, NRI (*inter-alia* including NRIs who are (i) based in the USA, and/or, (ii) domiciled in the USA, and/or, (iii) residents/citizens of the USA, and/or, (iv) subject to any taxation laws of the USA);
- Do not make an application of the NCD on multiple copies taken of a single form.

- Payment of Application Amount in any mode other than through blocking of Application Amount in the ASBA Accounts shall not be accepted in the Issue;
- Do not submit more than five Application Forms per ASBA Account.
- Do not submit an Application Form using UPI ID, if the Application is for an amount more than UPI Application Limit;
- Do not submit a bid using UPI ID, if you are not a Retail Individual Investor;
- Do not apply through the UPI Mechanism using the incorrect UPI handle or using a bank account of an SCSB and/or mobile applications which are not mentioned in the list provided in the SEBI;
- Bidding through the UPI Mechanism using the incorrect UPI handle or using a bank account of an SCSB and/or mobile applications which are not mentioned in the list provided in the SEBI;
- If you are a Retail Individual Investor who is submitting the ASBA Application with any of the Designated Intermediaries and using your UPI ID for the purpose of blocking of funds, do not use any third party bank account or third-party linked bank account UPI ID.

Kindly note that Applications submitted to the Designated Intermediaries will not be accepted if the SCSB where the ASBA Account, as specified in the Application Form, is maintained has not named at least one branch at that location for the Designated Intermediaries to deposit such Application Forms. (A list of such branches is available at https://www.sebi.gov.in/sebiweb/other/OtherAction.do?doRecognised=yes).

Please refer to "Rejection of Applications" on page 280 of this Draft Shelf Prospectus for information on rejection of Applications.

Submission of completed Application Forms

For details in relation to the manner of submission of Application Forms, see "Issue Procedure" beginning on page 259.

OTHER INSTRUCTIONS

Depository Arrangements

We have made depository arrangements with NSDL and CDSL for issue and holding of the NCDs in dematerialised form. In this context:

- (i) Tripartite Agreement dated November 26, 1997 entered into between our Company, Registrar to the Issue (*formerly known as Karvy Consultants Limited*) and NSDL.
- (ii) Tripartite Agreement dated January 28, 2000 entered into between our Company, Registrar to the Issue (*formerly known as Karvy Consultants Limited*) and CDSL.
- (iii) An Applicant must have at least one beneficiary account with any of the Depository Participants of NSDL or CDSL prior to making the Application.
- (iv) The Applicant must necessarily provide the DP ID and Client ID details in the Application Form.
- (v) NCDs Allotted to an Applicant in the electronic form will be credited directly to the Applicant's respective beneficiary account(s) with the DP.
- (vi) Non-transferable Allotment Advice/ refund orders will be directly sent to the Applicant by the Registrar to this Issue.
- (vii) It may be noted that NCDs in electronic form can be traded only on Stock Exchanges having electronic connectivity with NSDL or CDSL. The Stock Exchanges have connectivity with NSDL and CDSL.
- (viii) Interest or other benefits with respect to the NCDs held in dematerialised form would be paid to those NCD holders whose names appear on the list of beneficial owners given by the Depositories to us as on Record Date. In case of those NCDs for which the beneficial owner is not identified by the Depository as on the Record Date/ book closure date, we would keep in abeyance the payment of interest or other benefits, till such time that the beneficial owner is identified by the Depository and conveyed to us, whereupon the interest or benefits will be paid to the beneficiaries, as identified, within a period of 30 days.
- (ix) The trading of the NCDs on the floor of the Stock Exchanges shall be in dematerialized form in multiples of One NCD only.

Allottees will have the option to rematerialise the NCDs Allotted under this Issue as per the provisions of the Companies Act, 2013 and the Depositories Act.

Please note that the NCDs shall cease to trade from the Record Date (for payment of the principal amount and the 387 applicable premium and interest for such NCDs) prior to redemption of the NCDs

PLEASE NOTE THAT TRADING OF NCDs ON THE FLOOR OF THE STOCK EXCHANGES SHALL BE IN DEMATERIALISED FORM ONLY IN MULTIPLE OF ONE NCD.

For further information relating to Applications for Allotment of the NCDs in dematerialised form, see "Issue Procedure" beginning on page 259.

Communications

All future communications in connection with Applications made in this Issue should be addressed to the Registrar to the Issue quoting all relevant details as regards the Applicant and its Application.

Applicants can contact our Company Secretary and Compliance Officer or the Registrar to the Issue in case of any pre Issue related problems and/or post Issue related problems such as non-receipt of Allotment Advice non-credit of NCDs in depository's beneficiary account/ etc. Please note that Applicants who have applied for the NCDs through Designated Intermediaries should contact the Stock Exchanges in case of any post Issue related problems, such as non-receipt of Allotment Advice / non-credit of NCDs in depository's beneficiary account/ etc.

Interest in case of Delay

Our Company undertakes to pay interest, in connection with any delay in allotment, demat credit and refunds, beyond the time limit as may be prescribed under applicable statutory and/or regulatory requirements, at such rates as stipulated under such applicable statutory and/or regulatory requirements.

Rejection of Applications

As set out below or if all required information is not provided or the Application Form is incomplete in any respect, our Board of Directors and / or any committee reserves it's full, unqualified and absolute right to accept or reject any Application in whole or in part and in either case without assigning any reason thereof.

Application may be rejected on one or more technical grounds, including but not restricted to:

- i. Application by persons not competent to contract under the Indian Contract Act, 1872, as amended, (other than minors having valid Depository Account as per Demographic Details provided by Depositories);
- ii. Applications accompanied by cash, draft, cheques, money order or any other mode of payment other than amounts blocked in the Applicant's ASBA Account maintained with an SCSB;
- iii. Applications not being signed by the sole/joint Applicant(s);
- iv. Applications not made through the ASBA facility;
- v. Number of NCDs applied for or Applications for an amount being less than the minimum Application size;
- vi. Applications submitted without blocking of the entire Application Amount. However, our Company may allot NCDs up to the value of application monies paid, if such application monies exceed the minimum application size as prescribed hereunder;
- vii. Investor Category in the Application Form not being ticked;
- viii. Application Amount blocked being higher or lower than the value of NCDs Applied for. However, our Company may allot NCDs up to the number of NCDs Applied for, if the value of such NCDs Applied for exceeds the minimum Application size;
- ix. ASBA Bank account details to block Application Amount not provided in the Application Form;
- x. Applications where a registered address in India is not provided for the Applicant;
- xi. In case of partnership firms (except LLPs), NCDs applied for in the name of the partnership and not the names of the individual partner(s);
- xii. Minor Applicants (applying through the guardian) without mentioning the PAN of the minor Applicant;
- xiii. PAN not mentioned in the Application Form, except for Applications by or on behalf of the central or state government and the officials appointed by the courts and by investors residing in the State of Sikkim, provided such claims have

- been verified by the Depository Participants. In case of minor Applicants applying through guardian, when PAN of the Applicant is not mentioned;
- xiv. DP ID and Client ID not mentioned in the Application Form;
- xv. GIR number furnished instead of PAN;
- xvi. Applications by OCBs;
- xvii. Applications for an amount below the minimum application size;
- xviii. Submission of more than five Application per ASBA Account;
- xix. Applications by persons who are not eligible to acquire NCDs of our Company in terms of applicable laws, rules, regulations, guidelines and approvals;
- xx. Applications under power of attorney or by limited companies, corporate, trust etc., submitted without relevant documents;
- xxi. Applications accompanied by Stock invest/ cheque/ money order/ postal order/ cash;
- xxii. Signature of sole Applicant missing, or, in case of joint Applicants, the Application Forms not being signed by the first Applicant (as per the order appearing in the records of the Depository);
- xxiii. Applications by persons debarred from accessing capital markets, by SEBI or any other regulatory authority.
- xxiv. Date of birth for first/sole Applicant (in case of Category III) not mentioned in the Application Form.
- xxv. Application Forms not being signed by the ASBA Account holder, if the account holder is different from the Applicant
- xxvi. Signature of the ASBA Account holder on the Application Form does not match with the signature available on the SCSB bank's records where the ASBA Account mentioned in the Application Form is maintained;
- xxvii. Application Forms submitted to the Designated Intermediaries or to the Designated Branches of the SCSBs does not bear the stamp of the SCSB and/or the Designated Intermediaries, as the case may be;
- xxviii. Applications not having details of the ASBA Account to be blocked;
- xxix. In case no corresponding record is available with the Depositories that matches three parameters namely, DP ID, Client ID, UPI ID and PAN or if PAN is not available in the Depository database;
- xxx. Inadequate funds in the ASBA Account to enable the SCSB to block the Application Amount specified in the Application Form at the time of blocking such Application Amount in the ASBA Account or no confirmation is received from the SCSB for blocking of funds;
- xxxi. SCSB making an Application (a) through an ASBA account maintained with its own self or (b) through an ASBA Account maintained through a different SCSB not in its own name or (c) through an ASBA Account maintained through a different SCSB in its own name, where clear demarcated funds are not present or (d) through an ASBA Account maintained through a different SCSB in its own name which ASBA Account is not utilised solely for the purpose of applying in public issues;
- xxxii. Applications for amounts greater than the maximum permissible amount prescribed by the regulations and applicable law:
- xxxiii. Authorization to the SCSB for blocking funds in the ASBA Account not provided or acceptance of UPI Mandate Request raised has not been provided;
- xxxiv. Applications by persons prohibited from buying, selling or dealing in shares, directly or indirectly, by SEBI or any other regulatory authority;
- xxxv. Applications by any person outside India;
- xxxvi. Applications by other persons who are not eligible to apply for NCDs under the Issue under applicable Indian or foreign statutory/regulatory requirements;
- xxxvii. Applications not uploaded on the online platform of the Stock Exchanges;
- xxxviii. Submission of more than five ASBA Forms per ASBA Account

- xxxix. Applications uploaded after the expiry of the allocated time on the Issue Closing Date, unless extended by the Stock Exchanges, as applicable;
- xl. Application Forms not delivered by the Applicant within the time prescribed as per the Application Form and the relevant Tranche Prospectus;
- xli. Applications by Applicants whose demat accounts have been 'suspended for credit' pursuant to the circular issued by SEBI on July 29, 2010 bearing number CIR/MRD/DP/22/2010;
- xlii. Where PAN details in the Application Form and as entered into the electronic system of the Stock Exchanges, are not as per the records of the Depositories;
- xliii. Applications providing an inoperative demat account number;
- xliv. Applications submitted to the Designated Intermediaries, at locations other than the Specified Cities or at a Designated Branch of a SCSB where the ASBA Account is not maintained, and Applications submitted directly to the Public Issue Account Bank (assuming that such bank is not a SCSB), to our Company or the Registrar to the Issue;
- xlv. Category not ticked;
- xlvi. Forms not uploaded on the electronic software of the Stock Exchanges;
- xlvii. In case of cancellation of one or more orders within an Application, leading to total order quantity falling under the minimum quantity required for a single Application;
- xlviii. Application Forms not delivered by the Applicant within the time prescribed as per the Application Form and this Draft Shelf Prospectus and as per the instructions in the Application Form;
- xlix. UPI Mandate Request is not approved by Retail Individual Investors.

Kindly note that Applications submitted to the Lead Manager, or Trading Members of the Stock Exchanges, Members of the Syndicate, Designated Intermediaries at the Specified Cities will not be accepted if the SCSB where the ASBA Account, as specified in the ASBA Form, is maintained has not named at least one branch at that Specified City for the Lead Manager, or Trading Members of the Stock Exchanges, Members of the Syndicate, Designated Intermediaries, as the case may be, to deposit Applications.

Mode of making refunds

The Registrar to the Issue shall instruct the relevant SCSB or in case of Bids by Retail Individual Investors applying through the UPI Mechanism to the Sponsor Bank, to revoke the mandate and to unblock the funds in the relevant ASBA Account to the extent of the Application Amount specified in the Application Forms for withdrawn, rejected or unsuccessful or partially successful Applications within six Working Days of the Issue Closing Date.

Our Company and the Registrar to the Issue shall credit the allotted NCDs to the respective beneficiary accounts/ dispatch the Letters of Allotment or letters of regret by registered post/speed post at the Applicant's sole risk, within six Working Days from the Issue Closing Date. We may enter into an arrangement with one or more banks in one or more cities for refund to the account of the applicants through Direct Credit/RTGS/NEFT/NACH.

Further,

- (a) Allotment of NCDs in this Issue shall be made within the time period stipulated by SEBI;
- (b) Credit to dematerialised accounts will be given within one Working Day from the Date of Allotment;
- (c) Interest at a rate of 15% per annum will be paid if the Allotment has not been made and/or the refund effected within five Working days from the Issue Closing Date, for the delay beyond five Working days; and
- (d) Our Company will provide adequate funds to the Registrar to the Issue for this purpose.

Retention of oversubscription

As specified in the relevant Tranche Prospectus for each Tranche Issue.

Basis of Allotment for NCDs

As specified in the relevant Tranche Prospectus for each Tranche Issue.

Allocation Ratio

Reservations shall be made for each of the Portions as specified in the relevant Tranche Prospectus for each Tranche Issue.

Unblocking of funds

The Registrar shall instruct the relevant SCSB to unblock the funds in the relevant ASBA Account for withdrawn, rejected or unsuccessful or partially successful ASBA Applications within the applicable regulatory timelines.

Information for Applicants

In case of ASBA Applications submitted to the SCSBs, in terms of the SEBI circular CIR/CFD/DIL/3/2010 dated April 22, 2010, the Registrar to the Issue will reconcile the compiled data received from the Stock Exchange and all SCSBs and match the same with the Depository database for correctness of DP ID, Client ID and PAN. The Registrar to the Issue will undertake technical rejections based on the electronic details and the Depository database. In case of any discrepancy between the electronic data and the Depository records, our Company, in consultation with the Designated Stock Exchange, the Lead Managers and the Registrar to the Issue, reserves the right to proceed as per the Depository records for such ASBA Applications or treat such ASBA Applications as rejected. In case of Applicants submitted to the Lead Managers, Consortium Members and Trading Members of the Stock Exchange at the Specified Cities, the basis of allotment will be based on the Registrar's validation of the electronic details with the Depository records, and the complete reconciliation of the final certificates received from the SCSBs with the electronic details in terms of the SEBI circular CIR/CFD/DIL/1/2011 dated April 29, 2011. The Registrar to the Issue will undertake technical rejections based on the electronic details and the Depository database. In case of any discrepancy between the electronic data and the Depository records, our Company, in consultation with the Designated Stock Exchange, the Lead Managers and the Registrar to the Issue, reserves the right to proceed as per the Depository records or treat such ASBA Application as rejected. Based on the information provided by the Depositories, our Company shall have the right to accept Applications belonging to an account for the benefit of a minor (under guardianship). In case of Applications for a higher number of NCDs than specified for that category of Applicant, only the maximum amount permissible for such category of Applicant will be considered for Allotment.

Investor Withdrawals and Pre-closure

Investor Withdrawal: Applicants are allowed to withdraw their Applications at any time prior to the Issue Closing Date.

Withdrawal of Applications after the Issue Period: In case an Applicant wishes to withdraw the Application after the Issue Closing Date or early closure date, the same can be done by submitting a withdrawal request to the Registrar prior to the finalization of the Basis of Allotment but not later than 2 (two) Working days from the Issue Closing Date or early closure date, as applicable.

Pre-closure: Our Company, in consultation with the Lead Manager reserves the right to close the Issue at any time prior to the Issue Closing Date, subject to receipt of minimum subscription which is 75% of the Base Issue before the Issue Closing Date. Our Company shall allot NCDs with respect to the Applications received at the time of such pre-closure in accordance with the Basis of Allotment as described hereinabove and subject to applicable statutory and/or regulatory requirements.

Further, the Issue will also be withdrawn by our Company in the event that the aggregate Applications received for the NCDs is lesser than the minimum subscription which is 75% of the Base Issue before the Issue Closing Date.

In the event of such early closure of this Issue, our Company shall ensure that public notice of such early closure is published on or before such early date of closure or the relevant Issue Closing Date of the Issue, as applicable, through advertisement(s) in all those newspapers in which pre-Issue advertisement and advertisement for opening or closure of this issue have been given.

Under Section 39(3) of the Companies Act, 2013 read with Rule 11(2) of the Companies (Prospectus and Allotment of Securities) Rules, 2014 if the stated minimum subscription amount has not been subscribed or received, as applicable, within the specified period, the application money received is to be unblocked/credited only to the bank account in/from which the subscription was blocked/remitted. To the extent possible, where the required information for making such refunds is available with our Company and/or Registrar, refunds will be made to the account prescribed. However, where our Company and/or Registrar does not have the necessary information for making such refunds, our Company and/or the Registrar will follow the guidelines prescribed by SEBI in this regard.

Issuance of Allotment Advice

Our Company shall ensure dispatch/and/or mail the Allotment Advice within 6 (six) Working Days of the Issue Closing Date to the Applicants. The Allotment Advice for successful Applicants will be mailed to their addresses as per the Demographic Details received from the Depositories. Instructions for credit of NCDs to the beneficiary account with Depository Participants shall be made within 6 (six) Working Days of the Issue Closing Date.

Our Company shall use best efforts to ensure that all steps for completion of the necessary formalities for commencement of trading at the Stock Exchanges where the NCDs are proposed to be listed are taken within 6 (six) Working Days from the Issue Closing Date.

Allotment Advices shall be issued, or Application Amount shall be unblocked within 15 (fifteen) days from the Issue Closing Date or such lesser time as may be specified by SEBI or else the Application Amount shall be unblocked in the ASBA Accounts

of the Applicants forthwith, failing which interest shall be due to be paid to the applicants at the rate of 15% per annum for the delayed period.

Our Company will provide adequate funds required for dispatch of Allotment Advice, as applicable, to the Registrar to the Issue

Revision of Applications

As per the notice no: 20120831-22 dated August 31, 2012 issued by BSE, cancellation of one or more orders (series) within an Application is permitted during the Issue Period as long as the total order quantity does not fall under the minimum quantity required for a single Application. However, please note that in case of cancellation of one or more orders (series) within an Application, leading to total order quantity falling under the minimum quantity required for a single Application will be liable for rejection by the Registrar.

Applicants may revise/ modify their Application details during the Issue Period, as allowed/permitted by the Stock Exchanges, by submitting a written request to the Designated Intermediary, as the case may be. However, for the purpose of Allotment, the date of original upload of the Application will be considered in case of such revision/modification. In case of any revision of Application in connection with any of the fields which are not allowed to be modified on the electronic Application platform of the Stock Exchanges as per the procedures and requirements prescribed by each relevant Stock Exchanges, Applicants should ensure that they first withdraw their original Application and submit a fresh Application. In such a case the date of the new Application will be considered for date priority for Allotment purposes.

Revision of Applications is not permitted after the expiry of the time for acceptance of Application Forms on Issue Closing Date. However, in order that the data so captured is accurate, the Designated Intermediaries will be given up to one Working Day after the Issue Closing Date to modify/verify certain selected fields uploaded in the online system during the Issue Period, after which the data will be sent to the Registrar to the Issue for reconciliation with the data available with the NSDL and CDSL.

Early Closure

Our Company, in consultation with the Lead Managers reserves the right to close the Issue at any time prior to the Closing Date of respective Prospectus, subject to receipt of minimum subscription for NCDs aggregating to 75% of the Base Issue Size. Our Company shall allot NCDs with respect to the Applications received at the time of such early closure in accordance with the Basis of Allotment as described hereinabove and subject to applicable statutory and/or regulatory requirements.

If our Company does not receive the minimum subscription of 75% of Base Issue Size within the timelines prescribed under applicable laws, the entire Application Amount shall be unblocked in the relevant ASBA Account(s) of the Applicants within eight Working Days from the Issue Closing Date as specified in the relevant Tranche Prospectus, or such time as may be specified by SEBI. In case of failure of the Issue due to reasons such as non-receipt of listing and trading approval from the Stock Exchanges wherein the Application Amount has been transferred to the Public Issue Account from the respective ASBA Accounts, such Application Amount shall be unblocked in the Applicants ASBA Account within two Working Days from the scheduled listing date, failing which the Company will become liable to refund the Application Amount along with interest at the rate 15 (fifteen) percent per annum from the scheduled listing date till the date of actual payment.

Utilisation of Application Amounts

The sum received in respect of the Issue will be kept in separate bank accounts and we will have access to such funds as per applicable provisions of law(s), regulations and approvals.

Impersonation

Attention of the Applicants is specifically drawn to the provisions of sub-Section (1) of Section 38 of the Companies Act, 2013, which is reproduced below:

"Any person who:

- (a) makes or abets making of an application in a fictitious name to a company for acquiring, or subscribing for, its securities; or
- (b) makes or abets making of multiple applications to a company in different names or in different combinations of his name or surname for acquiring or subscribing for its securities; or
- (c) otherwise induces directly or indirectly a company to allot, or register any transfer of, securities to him, or to any other person in a fictitious name,

shall be liable for action under Section 447."

The liability prescribed under Section 447 of the Companies Act 2013 for fraud involving an amount of at least ₹0.10 crore or 1.00% of the turnover of our Company, whichever is lower, includes imprisonment for a term which shall not be less than six

months extending up to 10 years (provided that where the fraud involves public interest, such term shall not be less than three years) and fine of an amount not less than the amount involved in the fraud, extending up to three times of such amount. In case the fraud involves (i) an amount which is less than ₹0.10 crore or 1.00% of the turnover of our Company, whichever is lower; and (ii) does not involve public interest, then such fraud is punishable with an imprisonment for a term extending up to five years or a fine of an amount extending up to ₹0.50 croreor with both.

Undertakings by our Company

We undertake that:

- a) All monies received pursuant to the Issue of Secured NCDs to public shall be transferred to a separate bank account as referred to in sub-section (3) of section 40 of the Companies Act, 2013.
- b) Details of all monies utilised out of Issue referred to in sub-item (a) shall be disclosed under an appropriate separate head in our Balance Sheet indicating the purpose for which such monies had been utilised.
- c) Details of all unutilised monies out of issue of Secured NCDs, if any, referred to in sub-item (a) shall be disclosed under an appropriate separate head in our Balance Sheet indicating the form in which such unutilised monies have been invested.
- d) The details of all utilized and unutilised monies out of the monies collected in the previous issue made by way of public offer shall be disclosed and continued to be disclosed in the balance sheet till the time any part of the proceeds of such previous issue remains unutilized indicating the purpose for which such monies have been utilized, and the securities or other forms of financial assets in which such unutilized monies have been invested.
- e) We shall utilize the Issue proceeds only upon allotment of the Secured NCDs, execution of the Debenture Trust Deed as stated in this Draft Shelf Prospectus and the Shelf Prospectus and on receipt of the minimum subscription of 75% of the Base Issue and receipt of listing and trading approval from the Stock Exchanges.
- f) The Issue proceeds shall not be utilized towards full or part consideration for the purchase or any other acquisition, *inter alia* by way of a lease, of any immovable property dealing of equity of listed companies or lending/investment in group companies.
- g) The allotment letter shall be issued, or Application Amount shall be unblocked within 15 days from the closure of the Issue or such lesser time as may be specified by SEBI, or else the Application Amount shall be refunded to the applicants forthwith, failing which interest shall be due to be paid to the applicants at the rate of 15% per annum for the delayed period.

Other Undertakings by our Company

Our Company undertakes that:

- a) Complaints received in respect of the Issue (except for complaints in relation to Applications submitted to Designated Intermediaries) will be attended to by our Company expeditiously and satisfactorily;
- b) Necessary cooperation to the relevant credit rating agency(ies) will be extended in providing true and adequate information until the obligations in respect of the Secured NCDs are outstanding;
- c) Our Company will take necessary steps for the purpose of getting the Secured NCDs listed within the specified time, i.e., within six Working Days from the Issue Closing Date;
- d) Funds required for dispatch of Allotment Advice will be made available by our Company to the Registrar to the Issue;
- e) Our Company will forward details of utilisation of the proceeds of the Issue, duly certified by the Statutory Auditor, to the Debenture Trustee;
- f) We shall make necessary disclosures/ reporting under any other legal or regulatory requirement as may be required by our Company from time to time;
- g) Our Company will provide a compliance certificate to the Debenture Trustee on an annual basis in respect of compliance with the terms and conditions of the Issue as contained in this Draft Shelf Prospectus and the Shelf Prospectus;
- h) Our Company will disclose the complete name and address of the Debenture Trustee in its annual report;
- i) We have created a recovery expense fund in the manner as specified by SEBI from time to time; and
- j) Inform the Debenture Trustee about the same.

SECTION VII: LEGAL AND OTHER INFORMATION

OUTSTANDING LITIGATIONS AND DEFAULTS

Except as stated in this section there are no outstanding: (i) criminal proceedings; (ii) actions by statutory / regulatory authorities; (iii) claims for any indirect and direct tax liability; and (iv) other litigations which are identified as material in terms of the Materiality Policy (as defined hereinafter below), each involving the Company, its Subsidiaries, its Directors, its Promoters and its Group Companies.

For the purpose of disclosures in this Draft Shelf Prospectus, our Company has considered the following litigation 'material' litigation:

- a. all pending proceedings whether civil or arbitral, of value exceeding more than 1% of our profit after tax on a standalone basis as on March 31, 2022 i.e. more than ₹21.46 crores;
- b. any other outstanding legal proceeding which is likely to have a material adverse effect on the financial position, profitability and cash flows of our Company which may affect the issue or the investor's decision to invest/continue to invest in the debt securities.

Save as disclosed below, there are no:

- a. litigation or legal action pending or taken by any Ministry or Department of the Government or a statutory authority against the Promoters of the Company during the last three years immediately preceding the year of the issue of the Draft Shelf Prospectus and any direction issued by such Ministry or Department or statutory authority upon conclusion of such litigation or legal action;
- b. litigation involving the Company, Promoters, Directors, Subsidiaries, Group Companies or any other person, whose outcome could have material adverse effect on the financial position of the Company, which may affect the issue or the investor's decision to invest/continue to invest in the debt securities;
- c. acts of material frauds committed against our Company in the last three years and the action taken by the Company;
- d. default and non-payment of statutory dues by the Company;
- e. pending proceedings initiated against the Company for economic offences and default; and
- f. inquiry, inspections or investigations initiated or conducted under the securities laws or Companies Act or any previous companies law in the last three years immediately preceding the year of issue of Draft Shelf Prospectus in the case of Company and its Subsidiaries; and if there were any prosecutions filed (whether pending or not); fines imposed or compounding of offences done in the last three years immediately preceding the year of the Draft Shelf Prospectus for the Company and its Subsidiaries.

Litigation involving our Company

Litigation against our Company

A. Criminal Proceedings

- 1. As on the date of this Draft Shelf Prospectus, there are 194 criminal cases filed by various persons against our Company and our employees. These cases have been filed in the ordinary course of business of the Company and are in the nature of, among others, (i) unauthorized seizure of the vehicles financed by the Company; (ii) harassment of the collection staff of our Company; and (iii) third party accident claims and disputes with and/or in relation to documentation, buyers, sales, insurance, EMI etc.
- 2. An FIR bearing number 610 of 2021 dated December 3, 2021 ("FIR") has been registered by the Sayana police station, Bulandsheher against our Company, certain of directors including Ramesh Rajan Natarajan, Rohan Verma, Bhama Krishnamurthy and Ravindra Kumar Kundu, certain promoters including Arun Alagappan, M A Alagappan, and M M Muthiah and certain employees of our Company (collectively the "Accused") pursuant to a complaint filed by Rahul Kumar ("Complainant"). It is alleged that the Accused have violated Sections 307, 323, 406, 420, 504 and 506 of Indian Penal Code, 1860. Further, a report dated April 7, 2022 was filed before the court by the police in this regard. The matter is currently pending.
- 3. A criminal complaint has been filed before C.M.M. Patiala House Courts at New Delhi ("Complaint") against our Company and certain directors including Ramesh Rajan Natarajan, Rohan Verma, Bhama Krishnamurthy and Ravindra Kumar Kundu, certain promoters including Arun Alagappan, M A Alagappan, and M M Muthiah and certain employees of our Company ("Accused"). It was alleged that the Accused have violated Sections 120B read with section 34, 406, 407, 409, 420, 467, 468, 471, 474, 476, 506, 507 and 511 of Indian Penal Code, 1860. The matter is currently pending.

B. Actions Taken by Regulatory and Statutory Authorities against our Company

1. Stamp Duty Matters

Our Company has received four notices and letters from the relevant District Registrar/ Collector ("Relevant Authority") alleging deficits in stamp duty paid by our Company in respect of, inter alia, agreements entered into by our Company with our borrowers and other third parties, and directing our Company to pay the deficit amounts of stamp duty within the stipulated timelines. Our Company has responded to these notices and letters, clarifying that the requisite stamp duty has been paid by our Company in respect of the agreements which it has executed and our Company has also filed a writ petition before the High Court for the State of Telangana at Hyderabad against the notice/proceeding before the District Registrar, Karimnagar. The matters are currently pending.

2. A petition under Section 213 (b) read with section 210 of the Companies Act, 2013 has been filed by Rahul Kumar against the Company before the National Company Law Tribunal, Chennai. As on the date of this Draft Shelf Prospectus, our Company has not received any notice/summon from the National Company Law Tribunal, Chennai. The matter is currently pending.

Economic Offences

Nil

Litigation by our Company

A. Criminal Proceedings

As on the date of this Draft Shelf Prospectus, the following are the outstanding criminal cases filed by our Company in respect of each of its verticals.

- In respect of the vehicle finance business of the Company, as of the date of this Draft Shelf Prospectus, there are (i) 79,288 cases filed by the Company under Section 138 of the Negotiable Instruments Act, 1881; (ii) 11,494 criminal cases in the nature of criminal complaints filed by the Company for cheating/secretion of vehicle; (iii) and 166 criminal petitions filed by the Company in relation to return of the property financed by the Company.
- 2. In respect of the home loans business of the Company, as of the date of this Draft Shelf Prospectus, there are (i) 1,450 cases filed by the Company under Section 138 of the Negotiable Instruments Act, 1881; and (ii) 39 the criminal cases in the nature of impersonation, multiple funding, unauthorized sale of property, etc.
- 3. In respect of the loan against property business of the Company, as of the date of this Draft Shelf Prospectus, there are 1,556 cases filed by the Company under Section 138 of the Negotiable Instruments Act, 1881 and Section 25 of the Payment and Settlement Act, 2007.
- 4. In respect of the small and medium-sized enterprises loans business of the Company, as of the date of this Draft Shelf Prospectus, there are 29 cases filed by the Company under Section 138 of the Negotiable Instruments Act, 1881.
- 5. Our Company ("Complainant") has filed a criminal complaint dated July 13, 2022 against Rahul Kumar, S Santhil K Varadarajan, International Media Corporation and others ("Accused") to Director General of Police, Chennai alleging that the Accused persons have committed extortion, criminal intimidation, criminal defamation and criminal conspiracy against the Complainant under sections 383, 384, 499, 500, 503, 506, read with 34 and 120 B of the IPC. The Complainant requested to further investigate the matter and register an FIR against the Accused persons.
- 6. In respect of consumer and small enterprises loans, as of the date of this Draft Shelf Prospectus, there are 135 cases filed by the Company under Section 25 of the Payment and Settlement Act, 2007 and 29 criminal cases filed by the Company.

B. Civil Litigation by our Company

Our Company has filed an arbitration case against Anand Sarnaaik, Divyani Sarnaaik, Goldyne Ventures and Holding Private Limited and Paradyne Infoservice Private Limited ("**Respondents**"). The Respondents are the borrowers of our Company and have borrowed ₹ 11,00,00,000 vide loan dated July 14, 2011 and ₹ 25,00,00,000 vide loan dated September 8, 2010 from our Company. Subsequently, the Respondents defaulted in paying monthly installments. Our Company as per the loan agreement invoked the arbitration proceedings and prayed that the arbitration tribunal may pass an award directing the Respondents to pay our Company jointly and severally the sum of ₹ 32,92,68,752.87 as on April 6, 2016 together with the interest at the rate of 24% per annum till the date realization and to direct the Respondents to pay the costs of the legal proceedings.

Recovery proceedings under the Securitisation and Reconstruction of Financial Assets and Enforcement of Securities Interest Act, 2002

In addition to the matters above, our Company is presently involved in 2,847 matters in relation to recovery of amounts under the Securitisation and Reconstruction of Financial Assets and Enforcement of Securities Interest Act, 2002, to exercise the right over secured assets for recovery of amounts due from various borrowers of our Company, whose accounts have been classified as non-performing assets, due to default in repayments.

Litigation involving our Directors

Litigation against our Directors

Material Civil Litigations

Nil

Criminal Proceedings

- 1. As on the date of this Draft Shelf Prospectus, there are 3 criminal cases filed against Ravindra Kumar Kundu and certain other employees of our Company. These cases have been filed in the ordinary course of business of the Company and are in the nature of, among others, (i) unauthorized seizure of the vehicles financed by the Company; (ii) harassment of the collection staff of our Company; and (iii) third party accident claims and disputes with and/or in relation to buyers, sales, insurance, EMI etc.
- 2. An FIR bearing number 610 of 2021 dated December 3, 2021 has been registered by the Sayana police station, Bulandsheher against our Directors, Ramesh Rajan Natarajan, Rohan Verma, Bhama Krishnamurthy and Ravindra Kumar Kundu. For details in relation to this case, see "— *Litigation against our Company Criminal Proceedings*".
- 3. A criminal complaint has been filed before C.M.M. Patiala House Courts at New Delhi against certain directors including Ramesh Rajan Natarajan, Rohan Verma, Bhama Krishnamurthy and Ravindra Kumar Kundu. For details in relation to this case, see "— *Litigation against our Company Criminal Proceedings*".

Actions Taken by Regulatory and Statutory Authorities

- 1. A complaint bearing reference number T-3/Misc/9/Kol/2016/AD(TB), dated July 16, 2018 was filed by the Enforcement Directorate ("ED") against PricewaterhouseCoopers Private Limited ("PWC") and certain employees, directors and ex-directors of PWC, including our director, Ramesh Rajan (the "Noticees"), who was the Chairman of PWC from June 27, 2007 to February 25, 2010. Pursuant to the complaint, the ED, under Sections 6(2), 6(3), 10(6) and 42 of FEMA levelled allegations against Ramesh Rajan. Further, the special director, ED ("Adjudicating Authority"), issued a show cause notice bearing reference number T-4/07/FEMA/Kol/SCN/2018-19/SD(ER)/1419, dated July 16, 2018 to the Noticees which was responded to by the Noticees through various letters stating that there is no contravention by them, as alleged. However, the Adjudicating Authority, by its order dated September 11, 2019 held the Noticees liable for contravention of FEMA and imposed a penalty on the Noticees including a penalty of ₹5,00,000 on our director, Ramesh Rajan. Against such order, Ramesh Rajan has filed an appeal before the appellate tribunal for Foreign Exchange and the matter is currently pending.
- 2. Indo National Limited, an entity in which N. Ramesh Rajan is an independent director and chairman of its board of directors has been fined for alleged cartelization by the Competition Commission of India. An appeal has been filed against the fine. The matter is currently pending.

Litigation by our Directors

Material Civil Litigations

Nil

Criminal Proceedings

Nil

Litigation involving our Promoters

Litigation against our Promoters

Criminal Proceedings

1. An FIR bearing number 610 of 2021 dated December 3, 2021 has been registered by the Sayana police station, Bulandsheher against our Promoters, Arun Alagappan, M A Alagappan, and M Murugappan. For details in relation to this case, see "— *Litigation against our Company — Criminal Proceedings*".

2. A criminal complaint has been filed before C.M.M. Patiala House Courts at New Delhi against certain directors including Arun Alagappan, M A Alagappan, and M M Murugappan. For details in relation to this case, see "– *Litigation against our Company – Criminal Proceedings*".

Litigation involving our Subsidiaries

Litigation against our Subsidiaries

Criminal Proceedings

A written complaint has been filed before the Commissioner of Police, Thiruvananthapuram against one of our Subsidiaries i.e., CSEC, by two of its customers alleging that the customers allegedly suffered losses owing to (i) unauthorized trading of shares by CSEC, and (ii) misguiding customers by presenting forged holding statements. Subsequently, an FIR no. 209 of 2011 dated April 2, 2011 was filed against CSEC at the Vanchiyoor Police Station, Thiruvananthapuram under Sections 409, 420, 465, 468 and 471 read with Section 34 of the IPC. CSEC has responded to the complaint through a letter dated April 4, 2011 and the matter is currently pending.

Litigation by our Subsidiaries

- 1. One of our Subsidiaries, Payswiff Technologies Private Limited ("**Transferee**") has filed a scheme of amalgamation under section 233 of the Companies Act, 2013, for amalgamation of Payswiff Solutions Private Limited ("**Transferor Company 1**") and Payswiff Services Private Limited ("**Transferor Company 2**"), wholly-owned subsidiaries of Transferee Company with the Transferee Company. Pursuant to the scheme, the existing holding of the Transferee Company in the Transferor Company 1 and Transferor Company 2 shall be cancelled. Further to such submission of the Scheme of Amalgamation, the Transferee Company received a communication dated December 21, 2022 from the Office of Regional Director, Ministry of Corporate Affairs, Telangana highlighting *inter alia*, the qualifications made by the statutory auditors of the Transferee Company in the audit reports for the financial years 2019-20, 2020-21 and 2021-22 with regard to the non-compliances under sections 42 and 186 of the Companies Act, 2013. Transferee has filed the compounding applications before the Registrar of Companies, Hyderabad. Final orders with regard to scheme of amalgamation and compounding applications are awaited.
- 2. Our Subsidiary, Payswiff Technologies Private Limited ("**Payswiff**") has made an application dated February 17, 2023 before the Registrar of Companies, Hyderabad, seeking compounding under Section 441 of the Companies Act, 2013. Payswiff issued and allotted equity shares on the preferential basis, wherein the monies received on application were not kept in a separate bank account and were used prior to allotment of shares, in contravention of Section 42 of the Companies Act, 2013. The approval of the regulatory authority is awaited.
- 3. Our Subsidiary, Payswiff Technologies Private Limited ("**Payswiff**") has made an application dated February 17, 2023 before the Registrar of Companies, Hyderabad, seeking compounding under Section 441 of the Companies Act, 2013. Payswiff granted a loan to its wholly-owned subsidiaries for which it has erroneously failed to charge interest as required under Section 186(7) of the Companies Act, 2013. The approval of the regulatory authority is awaited.

Litigation involving Group Companies

Nil

Tax Proceedings

Except as disclosed below, there are no claims related to direct and indirect taxes involving our Company, Subsidiaries, Directors and Promoters, likely to have a material adverse effect on the financial position, profitability and cash flows of our Company.

Nature of case	Number of cases	Amount involved (in ₹ crores)*
Proceedings involving the Company		
Direct Tax	16	169.01
Indirect Tax	19	262.34
Proceedings involving the Subsidiaries		
Direct Tax	2	0.04
Indirect Tax	Nil	Nil
Proceedings involving the Directors		
Direct Tax	Nil	Nil
Indirect Tax	Nil	Nil
Proceedings involving the Promoters		
Direct Tax	Nil	Nil
Indirect Tax	Nil	Nil

^{*} To the extent quantifiable

Details of inquiries, inspections or investigations initiated or conducted under the Securities laws, Companies Act, 1956 or the Companies Act, 2013 against our Company and its Subsidiaries in the last three years along with Section wise

details of prosecutions filed (whether pending or not), fines imposed or compounding of offences against our Company and its Subsidiaries in the last three years.

- a. The NSE vide its letters dated September 27, 2022 had imposed a monetary penalty aggregating to Rs. 7,11,540 against our Company for alleged non-compliance with Regulation 50(1), Regulation 57(1) and Regulation 60(2) of the Listing Regulations. Our Company has paid the requisite fine on March 22, 2023.
- b. The NSE vide its letter dated February 9, 2023 and March 17, 2023 had imposed a monetary penalty of Rs. 1,00,000 each on one of our Subsidiaries i.e., CSEC for submission of incorrect data towards periodical submission of client level holding, cash and cash equivalent, and bank balances, which were observed during their limited purpose offsite inspection during September 2022 and October 2022. The penalty amount will be deducted by NSE from the exchange dues account of CSEC once the bill for the same is raised by the NSE. As on date of this Draft Shelf Prospectus, the requisite penalty amount is yet to be deducted by the NSE.
- c. During the Financial Year ended March 31, 2016, by an impugned order dated May 19, 2015, SEBI had imposed a penalty of Rs. 7,00,000 on one of our Subsidiaries i.e., CSEC in May 2015 for acting as a broker and counter party broker for three clients who were allegedly involved in creation of artificial volume and price manipulation in the scrip of Richa Industries Limited. CSEC appealed against the aforementioned order before the SAT in July 2015 and obtained an interim stay after depositing Rs. 7,00,000 with SEBI. In June 2016, the SAT restored the matter to SEBI for a fresh hearing/decision. Subsequently, SEBI conducted a fresh hearing and vide its adjudication order dated April 30, 2020 imposed a penalty of Rs. 2,00,000 on CSEC. Subsequently, CSEC responded to SEBI, informing it that taking into account the sheer efflux of time and the quantum, it is not pursuing an appeal and requested SEBI for a refund of Rs. 5,00,000 along with interest. CSEC has since received the refund amount from SEBI and accordingly the matter is closed.

Details of litigation or legal action pending or taken by any ministry or government department or statutory authority against our Promoters during the last three years and any direction issued by any such ministry or department or statutory authority upon conclusion of such litigation or legal action, as on date of this Draft Shelf Prospectus.

Ni

Details of default, if any, including therein the amount involved, duration of default and present status, in repayment of statutory dues; debentures and interests thereon; deposits and interest thereon; and loan from any bank or financial institution and interest thereon.

Nil

Summary of reservations, qualifications or adverse remarks of auditors in the last five Fiscals immediately preceding the year of circulation of this offer letter and of their impact on the financial statements and financial position of our Company and the corrective steps taken and proposed to be taken by our Company for each of the said reservations or qualifications or adverse remarks.

Financial Year	Auditors Remark/ Qualifications	Impact on Financial Position	Corrective steps taken and proposed to be taken
Fiscal 2020	Audit Report - Emphasis of Matter	Impact of Covid - 19 pandemic and its possible consequential implication of the Company's operation and financial metrics.	-
		Our statutory auditors for the year ended March 31, 2020 have drawn attention to a matter, which describes the impact of COVID-19 pandemic, and its possible consequential implications on the Company's operations and financial metrics, including the Company's estimates of impairment of loans and that such estimates may be affected by the severity and duration of the pandemic	
Fiscal 2021	Audit Report - Emphasis of Matter	Impact of Covid - 19 pandemic and its possible consequential implication of the Company's operation and financial metrics. Our statutory auditors for the year ended March 31, 2020 have drawn attention to a matter, which describes the impact of COVID-19 pandemic, and its possible consequential implications on the Company's operations and financial metrics, including the Company's estimates of impairment of loans and that such estimates may be affected by the severity and duration of the pandemic.	

Details of acts of material frauds committed against the Company in the last three years, if any, and if so, the action taken by the Company in response:

S. No.	Year	Gross Amount (₹ in Lakh)	Modus Operandi	Recover y (₹ in Lakh)	Provision s (₹ in Lakh)	Action Taken by the Company
1	2019-20	5.32	Collection Field Executive ("CFE") had not deposited the cash collected from customers.	0.00	5.32	Police complaint filed against staff
			On verification it was identified that CFE was issuing offline receipts and was not handing over the cash.			
			Subsequently, CFE claimed the entire collected cash was misplaced.			
			On filing police complaint CFE absconded and his family members were not co- operating. Insurance claim was filed for recovery of disputed amount.			
			Police complaint has been filed and FMR 1 reported to RBI			
2	2019-20	68.18	Branch employees have colluded and were involved in the below issues:	0.21	67.98	Police complaint filed against staff
			Fake NOC issued to customers			
			Without the knowledge of the customer the RTGS payment has been split and paid into different customer accounts.			
			Sanctioned loan for a customer by fraudulently managing the loan process and documentation, vehicle documents, valuation and RTO process.			
3	2019-20	12.60	Branch employees have colluded and were involved in the below issues:	0.00	12.60	Police complaint filed against staff, customers and outsiders
			Fake NOC issued to customers.			
			 Without the knowledge of the customer the RTGS payment has been split and paid into different customer accounts. 			
			Sanctioned loan for a customer by fraudulently managing the loan process and documentation, vehicle documents, valuation and RTO process.			
4	2019-20	1.20	Branch employees have colluded and were involved in the below issues:	0.00	1.20	Police complaint filed against staff
			Fake NOC issued to customers.			
			Without the knowledge of the customer the RTGS payment has been split and paid into different customer accounts.			
			Sanctioned loan for a customer by fraudulently managing the loan process and documentation, vehicle documents, valuation and RTO process.			

S. No.	Year	Gross Amount (₹ in Lakh)	Modus Operandi	Recover y (₹ in Lakh)	Provision s (₹ in Lakh)	Action Taken by the Company
5	2019-20	5.01	CFE had collected cash from customers by issuing receipt, however, was not deposited.	4.43	0.58	Police complaint filed against staff
			CFE accepted that he had utilized the collected cash for personal use without depositing.			
			Police complaint has been filed and FMR 1 to be reported.			
6	2019-20	1.81	CFE had collected cash from customers by issuing receipts and not deposited the collected cash.	0.88	0.93	Police complaint filed against staff
			CFE accepted that he had utilized the collected cash for his personal use without depositing.			
			Out of the disputed amount recovered Rs. 0.88 lakhs balance is in the process of recovery.			
			Police complaint filed and insurance claim initiated.			
			FMR 1 to be reported to RBI.			
7	2019-20	54.26	On verification it as identified that before availing loan from the Company, customer had sold part of the property to a third party, however, loan has been sanctioned to the customer for the complete property.	0.00	54.26	Police complaint filed against customers
8	2019-20	37.75	Customer has sold the Company funded property to a third party and the same has been mortgaged with other financiers.	0.00	37.75	Police complaint filed against customers & outsiders
9	2019-20	21.96	Customer and builder colluded and has availed the loan. Builder has sold the same property to multiple parties.	0.00	21.96	Police complaint filed against customers & outsiders
10	2019-20	5.94	Customer had fraudulently removed the Company hypothecation. Out of that in two cases customer has availed loan from other financiers	0.00	5.94	Police complaint filed against customers
11	2019-20	2.81	Dealer and Branch Business Manager ("BBM") were found to be involved in the following issues:	2.81	0.00	Police complaint filed against staff, customers and outsiders
			Issuing fake NOC.			
			Misuse of the settlement amount given by the customer.			
			Not delivering the vehicle to the customer.			
12	2019-20	4.39	Dealer and BBM were found to be involved in the following issues:	0.00	4.39	Police complaint filed against staff, customers and outsiders
			Issuing fake NOC.			
			Misuse of the settlement amount given by the customer.			
			Not delivering the vehicle to the customer.			

S. No.	Year	Gross Amount (₹ in Lakh)	Modus Operandi	Recover y (₹ in Lakh)	Provision s (₹ in Lakh)	Action Taken by the Company
13	2019-20	4.62	Dealer and BBM were found to be involved in the following issues: Issuing fake NOC. Misuse of the settlement amount given by the customer. Not delivering the vehicle to the customer.	0.00	4.62	Police complaint filed against staff, customers and outsiders
14	2019-20	7.04	Dealer delivered the vehicle to the customer and the vehicle was not registered. On verification identified that customer colluded with the market dealer and has fraudulently registered the vehicle and has sold the vehicle to a third party.	0.00	7.04	Police complaint filed against customers
15	2019-20	362.23	Zonal credit manager has sent an incident report stating that while taking possession of customer property under the SARFAESI Act they identified that first floor of the property is mortgaged with PNB Housing finance.	0.00	362.23	Police complaint filed against customers & outsiders
16	2019-20	3.43	Based on market information verified customer Avinash Gaikwad's (XVFPPEV00002975826) vehicle (MH12KY7788) records in the RTO and found that customer has removed the Company's hypothecation from his vehicle using forged NOC's form the Company and Form 35. Thereafter, customer took loan from private financer Raghubir Buss Limited on the same vehicle.	0.14	3.29	Police complaint filed against customers
17	2019-20	5.18	Based on market information verified customer Avinash Gaikwad's (XVFPPEV00002975826) vehicle (MH12KY7788) records in the RTO and found that customer has removed the Company's HP from his vehicle using forged NOC's form the Company and Form 35. Thereafter, customer took loan from private financer Raghubir Buss Limited on the same vehicle.	0.50	4.68	Police complaint filed against customers
18	2019-20	5.98	Based on market information verified customer Avinash Gaikwad's (XVFPPEV00002975826) vehicle (MH12KY7788) records in the RTO and found that customer has removed the Company's HP from his vehicle using forged NOC's form the Company and Form 35. Thereafter, customer took loan from private financer Raghubir Buss Limited on the same vehicle.	0.00	5.98	Police complaint filed against customers
19	2019-20	1.57	Received market information that two-wheeler (Royal Enfield) loan amount of Rs. 140,000 to customer Madan Lal Birwa (XVFPAJM00002776487) disbursed without consent of customer and third party used the customer KYC.	1.57	0.00	Police complaint filed against staff and outsiders
20	2019-20	6.16	CFE has collected cash by issuing receipts to customers however misused the collected cash without depositing and	5.13	1.03	Police complaint filed against staff

S. No.	Year	Gross Amount (₹ in Lakh)	Modus Operandi	Recover y (₹ in Lakh)	Provision s (₹ in Lakh)	Action Taken by the Company
			uploaded fake deposit challan. FMR 1 reported to RBI			
21	2019-20	2.42	CFE has collected cash by issuing receipts to customers however misused the collected cash without depositing. FMR 1 reported to RBI	0.00	2.42	Police complaint filed against staff
22	2019-20	8.95	Based on the required documents provided by the customer, the loan was processed and sanctioned to the customer. However, post disbursal of the loan, customer was not paying the dues regularly. Retrieved Form B from the respective RTO ("Road Transport Office") and identified that the vehicle is registered in the name of third party and not hypothecated to the Company. On investigation identified that the customer had fraudulently sold the vehicle to a third party and using forged documents the vehicle has been registered in the name of third party.	0.00	8.95	Police complaint filed against customers
23	2020-21	3.29	Customer Uday Pal Singh had fraudulently sold the vehicle to a third party and third party had availed loan on the same vehicle from another financier.	3.29	0.00	Police Complaint filed against customer
24	2020-21	17.22	SFE had handed over the original vehicle documents to customer Mohan Kumar without completing the RTO works. Further customer had sold the vehicle to third party and third party had availed loan from different financier.	0.00	17.22	Police Complaint filed against staff & customer
25	2020-21	27.91	Credit operations executive Nidheesh has collected foreclosure amount from customers without issuing receipts and he has not deposited the amount in customer account.	19.55	8.36	Police Complaint filed against staff
26	2020-21	21.02	Without completing the construction of the property, customer in collusion with branch business manager, branch credit manager and SFE had availed full loan amount by submitting fake property photos.	21.02	0.00	Police Complaint filed against staff, customers & outsiders
27	2020-21	95.79	In five construction equipment used early default cases it was identified that third party has colluded with the customers and availed loans by providing forged asset proofs.	0.50	95.29	Police Complaint filed against staff, customers & outsiders
28	2020-21	8.38	Customer had fraudulently cancelled Company hypothecation and availed loan from different financier	0.20	8.18	Police Complaint filed against customer
29	2020-21	5.75	issuing receipt, however CFE had used the collected cash for personal use without depositing into Company's account CFE was absconding and FIR filed on the CFE. On January 21, 2021, police had arrested the CFE and discussion happening with family to recover the amount FMR1 reported to RBI.	0.00	5.75	Police Complaint filed against staff
30	2020-21	2.11	CFE had collected cash from customers by issuing receipts and without depositing the	2.11	0.00	Police Complaint filed against staff

S. No.	Year	Gross Amount (₹ in Lakh)	Modus Operandi	Recover y (₹ in Lakh)	Provision s (₹ in Lakh)	Action Taken by the Company
			amount used the collected cash for personal use. Branch followed with CFE and recovered the disputed amount. Police complaint has been filed FMR1 reported to RBI.			
31	2020-21	3.19	CFE had collected cash from customers by issuing receipts however CFE had misused the collected cash for personal use without depositing into the Company account by uploading fake challan. Complaint has been filed in court against CFE u/s 156 (3) and court has passed the order to police station for lodging the FIR against CFE. CFE has committed to deposit the disputed amount on or before 20th Feb'21 and FMR 1 has been reported to RBI.	2.69	0.50	Police Complaint filed against staff
32	2020-21	5.46	CFE had collected cash from customers by issuing receipts however CFE had misused the collected cash for personal use without depositing into Company's account by uploading fake challan Complaint filed in court against CFE u/s 156 (3) and police awaiting court order to register FIR against CFE. CFE has committed to deposit the disputed amount by February 10, 2021. FMR 1 reported to RBI.	0.00	5.46	Police Complaint filed against staff
33	2020-21	1.39	CFE had collected cash from customers by issuing receipts however CFE had misused the collected cash for personal use without depositing into Company's account by uploading unsealed challan. Initially part amount has been recovered from the CFE and later business followed with the CFE and recovered the balance amount. Police complaint has been filed on CFE. FMR1 reported to RBI.	1.39	0.00	Police Complaint filed against staff
34	2020-21	12.04	Customer has availed loan on a fraudulent vehicle, and it has been identified that the chassis number on the vehicle has been fabricated and the vehicle was fraudulently registered with Uttar Pradesh RTO. FMR1 reported to RBI.	0.83	11.21	Police Complaint filed against customer
35	2020-21	473.56	Builder has sold the same property to multiple persons by creating multiple property documents and customer has fraudulently availed the loan. FMR1 reported to RBI.	0.00	473.56	Police Complaint filed against customer
36	2020-21	5.67	Customer has cancelled Company hypothecation using fake NOC and sold the vehicle to third party. FMR1 reported to RBI	0.00	5.67	Police Complaint filed against customer
37	2020-21	5.50	Gwalior area business manager Pratap Veer Singh Bhadoria sent an incident report stating that Customer Vinaypratap Singh Sikarwar has availed two loans (XVFPGWA00002519248 / XVFPMRE00003218991) on his vehicle Maruti Suzuki Swift bearing registration	0.00	5.50	Police Complaint filed against customer

S. No.	Year	Gross Amount (₹ in Lakh)	Modus Operandi	Recover y (₹ in Lakh)	Provision s (₹ in Lakh)	Action Taken by the Company
			number MP06CA8877 and Customer has removed Company hypothecation sing forged NOC.			
38	2020-21	3.83	Regional business manager Atul Agarwal sent an incident report stating that customer Champa Ram (XTRANVF00003064596) fraudulently removed Company Hypothecation from RTO records by using fake NOC and presently vehicle is in the name of third party Heera Lal with NIL Hypothecation.	3.83	0.00	Police Complaint filed against customer
39	2020-21	8.52	On review of error post disbursement documentation cases, in the case of customer Mukesh Kumar it has been identified that the PDD was rejected for Endorsement NA and customer name mismatch. However, the issue was not resolved by the branch team.	8.52	0.00	Police Complaint filed against customer
40	2020-21	10.53	Regional Receivables Manager Deepak Rana sent an incident report stating that customer Suresh Malik (XVFPHSR00002169635) has sold the vehicle to third party Anil Malik and fraudulently Company hypothecation has been removed from RTO records (presently vehicle hypothecated to HDFC Bank).	10.53	0.00	Police Complaint filed against customer
41	2021-22	14.83	Based on the required documents of the customer provided by the dealership, used vehicle refinance loan was sanctioned to the customer and at the request of the customer the loan amount was disbursed to the dealer in order to facilitate the proposed customer to clear the earlier loan and thereafter get the loan endorsement in favor of the Company. Further the dealer had to repay the existing loan on the vehicle and then to hypothecate the vehicle to the Company. Since the dealer has not submitted the registration certificate, Form B was retrieved from the respective RTO ("Road Transport Office") and it was identified that the vehicle is registered in the name of customer and hypothecated to other financier, and customer confirmed that he has not received the loan amount. Further verification confirmed that the dealer has misused the said loan amount without hypothecating the vehicle to the Company.	0.00	14.83	Police Complaint filed against outsiders
42	2021-22	5.52	Based on the required documents provided by the customer, the loan was processed and sanctioned to the customer. Post disbursal of the loan customer was paying the dues regularly, but ceased the payment after sometime. Retrieved Form B from the respective RTO ("Road Transport Office") and it was identified that the vehicle is registered in the name of third party and hypothecated to a different financier. On verification, it was identified that dealer has delivered the vehicle to customer without endorsement to the Company. Hence, without closing the loan customer had sold the vehicle to a third	5.52	0.00	Police Complaint filed against customer

S. No.	Year	Gross Amount (₹ in Lakh)	Modus Operandi	Recover y (₹ in Lakh)	Provision s (₹ in Lakh)	Action Taken by the Company
			party and third party has availed loan from other financier.			
43	2021-22		Based on the required documents provided by the customers, the loans were processed and the disbursement amount was paid to the dealer for delivering the vehicles to these customers. The customers were not paying the dues and during collection follow up it has been identified that the dealer has not delivered the vehicles to the customers as well as in one of the case identified the dealer has availed loan from other financers on the same vehicle funded by the Company. Dealer has not provided the whereabouts of these vehicles and has misused the disbursement amount.	3.12		Police Complaint filed against outsiders
44	2021-22	5.52	As per process collection executive has to collect the due amount from the customer, and issue a valid official receipt to the customer and has to deposit the amount collected to the Company. In this instance the collection executive had collected the cash from various customers by issuing receipts; however, the collection executive has not deposited the collected cash to the company. On further verification it has been identified that the collection executive had absconded with the collected cash.	1.20	4.32	Police Complaint filed against staff
45	2021-22	14.72	Based on the required documents provided by the customer refinance-self-construction loan was sanctioned to the customer. However, post disbursal of the loan customer was not paying his dues regularly and not contactable. On verification of the property found that the given property is a vacant land and the building considered for the loan is located on the adjacent property. On further verification, it was found out that customer has provided property documents pertaining to the vacant land and has misguided the valuer by showing the building located on the adjacent property for providing the valuation report.	0.00	14.72	Police Complaint filed against customer
46	2021-22	23.50	Based on the required documents provided by the customer the loan was processed and sanctioned to the customer. Post disbursal of the loan, the customer was paying dues at irregular intervals. Further, received information that customer has availed multiple loans on the same property from different financiers by creating multiple property documents. On verification customer has verbally accepted that he has availed the loan from multiple financiers on the same property by fraudulently creating multiple property documents.	23.50	0.00	Police Complaint filed against customer
47	2021-22	3.21	As per process collection executive has to collect the due amount from the customer, and issue a valid official receipt to the customer and has to deposit the amount collected to the Company. In this instance the collection executive has collected the	0.00	3.21	Police Complaint filed against staff

S. No.	Year	Gross Amount (₹ in Lakh)	Modus Operandi	Recover y (₹ in Lakh)	Provision s (₹ in Lakh)	Action Taken by the Company
			cash from various customers by issuing receipts; however, the collection executive has not deposited the collected cash to the company. On further verification it has been identified that the collection executive absconded with the collected cash.			
48	2021-22	142.68	Based on the required documents provided by customers the loan was processed and sanctioned to the customers. As per process the RTO ("Road Transport Office") work was completed, and the vehicles were registered in the name of customer and endorsed to the company. Post disbursal of the loan, the customers were not paying their dues regularly. Meanwhile, received notice from police to produce the loan documents for some of the vehicles and police suspected that the vehicles were fraudulent. On further verification of the vehicles identified that the empanelled broker had forged the vehicle chassis and managed to register the fraudulent vehicles in the RTO. On verification customers accepted that they availed the loan on behalf of the broker and informed that the vehicles are with the broker. Hence, it has been confirmed that the broker has colluded with the customers and availed the loan on the fraudulent vehicles.	0.00	142.68	Police Complaint filed against outsiders
49	2021-22	3.24	As per process the collection executive has to collect the dues from customer and has to issue a valid official receipt. On collecting the amount, the collection executive has to deposit the amount in company bank account. In this instance the collection executive has collected the cash from various customers by issuing receipts, However, the collection executive has not deposited the collected cash in company bank account. On verification it has been identified that without depositing, the collection executive absconded with the collected cash.	0.00	3.24	Police Complaint filed against staff
50	2021-22	2.18	As per process collection executive has to collect the due amount from the customer, and issue a valid official receipt to the customer and has to deposit the amount collected to the company. In this instance the collection executive had collected the cash from various customers by issuing receipts; however, the collection executive has not deposited the collected cash to the company. On further verification it has been identified that the collection executive had absconded with the collected cash.	0.00	2.18	Police Complaint filed against staff
51	2021-22	2.15	Based on the required documents provided by the customer, the loan was processed and sanctioned to the customer. Accordingly, dealer delivered the vehicle to customer and provided invoice confirming the vehicle is in customer name and hypothecated to the Company.	2.15	0.00	Police Complaint filed against customer & outsider

S. No.	Year	Gross Amount (₹ in Lakh)	Modus Operandi	Recover y (₹ in Lakh)	Provision s (₹ in Lakh)	Action Taken by the Company
			However, post disbursal of the loan customer was not paying the dues regularly. Retrieved Form B from the respective RTO ("Road Transport Office") and identified that the vehicle is registered in the name of third party. On verification identified that dealer has delivered the vehicle to customer without Company hypothecation and without closing the loan, customer sold the vehicle to a third party.			
52	2021-22	5.57	Based on the required documents provided by the customer, the loan was processed and sanctioned to the customer. Accordingly, dealer delivered the vehicle to customer and provided invoice confirming the vehicle is in customer name and hypothecated to the Company. However post disbursal of the loan customer was not paying the dues regularly. Retrieved Form B from the respective RTO ("Road Transport Office") and identified that the vehicle is registered in the name of third party and not hypothecated to the Company. On verification identified that dealer has delivered the vehicle to customer without Company hypothecation and without closing the loan, customer sold the vehicle to a third party.	5.57	0.00	Police Complaint filed against customer & outsider
53	2021-22	5.79	Based on the required documents provided by customer, the loan was processed and sanctioned to customer. Dealer confirmed that the vehicle has been delivered to customer and provided an invoice confirming the vehicle is in customer name and hypothecated to the company. However, when customer was not paying the dues and on verification it was found that customer was not having the vehicle. Further verification it has been identified that due to dispute with the customer the dealer has taken back the vehicle and sold it to a third party. Verification of RTO ("Road Transport Office") records also confirmed that the dealer has sold the vehicle to third party.	1.00	0.00	Police Complaint filed against customer & outsider
54	2021-22	362.07	Based on the required documents provided by the customers the loans were processed and sanctioned to the customers. However, post disbursal of the loan the customers were not paying their dues regularly and it was found that the EMI's were paid by freelancers. Hence the cases were investigated, and the below issues were identified - 1) Customers were not the end users of the property and in many cases the properties were controlled by freelancers. 2) In few cases customers informed that they have taken commission from the freelancers for name lending and has compromised their documents for availing the loan. 3) The properties have been overvalued by the valuers as well as loans were sanctioned to unsold stock of the builders by inflating the property value. 4) branch credit manager and branch sales	82.02	280.05	Police Complaint filed against staff, customer & outsiders

S. No.	Year	Gross Amount (₹ in Lakh)	Modus Operandi	Recover y (₹ in Lakh)	Provision s (₹ in Lakh)	Action Taken by the Company
			manager, have overlooked the overvaluation and have sanctioned the loans, which has resulted in providing loans more than the actual value of the properties. 5) In some of the cases branch credit manager and branch sales manager has disbursed the loan amount to freelancers who has posed themselves as additional work contractors. 6) Investigation revealed that the customers, freelancers, additional work contractors have joined hands with the direct sales agents, branch sales manager and direct sales team to avail the loans more than the actual value of the properties.			
55	2021-22	52.97	Based on the required documents provided by the customer the loan was processed and sanctioned to the customer. Post disbursal of the loan, the customer was not paying the dues regularly. Hence, on verification, it was found that customer has not taken possession of the property. On further verification, it was identified that customers property is a tiled roofed house, hence to avail the loan customer has colluded with the direct sales team as well as with the valuers and has shown the adjacent property of a third party and availed the loan.	5.33	47.64	Police Complaint filed against staff, customer & outsiders
56	2021-22	1.04	As per process the collection executive has to collect the dues from customer and has to issue a valid official receipt. After collecting the amount, the collection executive has to deposit the amount in company bank account. In this instance the collection executive has collected cash from customers and without depositing the collected cash in Company's bank account the executive has absconded with the collected cash.	0.00	1.04	Police Complaint filed against staff
57	2021-22	5.34	Based on the required documents provided by the customer, the loan was processed and sanctioned to the customer. Since customer was not paying the dues regularly, and during collection visit it was found that customer was not having the vehicle. Hence, verified with the respective RTO ("Road Transport Office") and identified that the vehicle is registered in the name of third party and not hypothecated to the Company. On verification, it has been identified that customer has colluded with third party and has sold the vehicle fraudulently by removing Company hypothecation.	0.00	5.34	Police Complaint filed against customer & outsider
58	2021-22	5.35	Based on the required documents provided by the customer, the loan was processed and sanctioned to the customer. Since customer was not paying the dues regularly, and during collection visit it was found that customer was not having the vehicle. Hence, verified with the respective RTO ("Road Transport Office") and identified that the vehicle is registered in the name of third party and not hypothecated to the Company. On	0.00	5.35	Police Complaint filed against customer & outsider

S. No.	Year	Gross Amount (₹ in Lakh)	Modus Operandi	Recover y (₹ in Lakh)	Provision s (₹ in Lakh)	Action Taken by the Company
			verification, it has been identified that customer has colluded with third party and has sold the vehicle fraudulently by removing Company hypothecation.			
59	2021-22	15.59	Based on the required documents provided by the customer the loan was processed and sanctioned to the customer. Post disbursal of the loan, the customer was not paying the dues regularly. On verification at the property address found that the given property is a vacant land and the building considered for the loan is located on an adjacent property. On further verification, it was found out that customer has provided property documents pertaining to the vacant land and has misguided the valuer by showing the building located on the adjacent property for providing the valuation report.	0.00	15.59	Police Complaint filed against customer
60	2021-22	10.39	Based on the required documents provided by the customer the loan was processed and sanctioned to the customer. Post disbursal of the loan, the customer was not paying the dues regularly. On investigation it has been identified there is a mismatch in the property considered for the loan. On verification of the property documents it has been identified that customer has provided property documents pertaining to a vacant land and has misguided the valuer by showing a different property and has fraudulently availed the loan.	10.39	0.00	Police Complaint filed against customer
61	2021-22	16.68	Based on the required documents provided by the customers, the loan was processed and sanctioned to the customers. Since customers were not paying the dues regularly and not submitting the registration certificate copy of the vehicles, hence it was verified with the respective RTO ("Road Transport Office") and found out that the vehicles were already registered in third party name and not hypothecated to the Company. On further verification, It was identified that the dealer had taken back the vehicles from the customers and without cancelling the loan the dealer has sold the vehicles to third parties. This information was suppressed both by the customers and the dealer.	0.15	16.53	Police Complaint filed against customer & outsider
62	2022-23	1.39	As per process the collection executive has to collect the dues from customer and has to issue a valid official receipt. After collecting the amount, the collection executive has to deposit the amount in company bank account. In this instance the collection executive has collected cash from customers and without depositing the collected cash in company bank account the executive has absconded with the collected cash.	1.39	0.00	Police Complaint filed against staff
63	2022-23	6.93	As per process the collection executive has to collect the dues from customer and has to issue a valid official receipt. After	6.93	0.00	Police Complaint filed against staff

S. No.	Year	Gross Amount (₹ in Lakh)	Modus Operandi	Recover y (₹ in Lakh)	Provision s (₹ in Lakh)	Action Taken by the Company
			collecting the amount, the collection executive has to deposit the amount in company bank account. In this instance the collection executive has collected cash from customers by issuing receipts and without depositing the collected cash in company bank account the executive has misused the collected cash.			
64	2022-23	1.46	As per process the collection executive has to collect the dues from customer and has to issue a valid official receipt. After collecting the amount, the collection executive has to deposit the amount in company bank account. In this instance the collection executive has collected cash from customers by issuing receipts and without depositing the collected cash in company bank account the executive has misused the collected cash.	0.00	1.46	Police Complaint filed against staff
65	2022-23	19.83	Based on the required documents provided by customer the loan was processed and sanctioned to customer. Post disbursal of the loan, the customer was not paying the dues regularly. On repeated visits to the property customer was not contactable at the given address. On further verification, it was found that the property documents provided by the customer is a vacant land and it was identified that customer has availed loan by showing the building located on the adjacent property.	0.00	19.83	Police Complaint filed against customer & outsider
66	2022-23	19.52	Based on the required documents provided by the customers, the loans were processed and the disbursement amount was paid to the dealer for delivering the vehicles to these customers. Post disbursal of the loan customers were not paying the dues at regular intervals and during collection follow up it has been identified that the customers are not in possession of the vehicle. Investigation confirmed that the dealer and sales executive has colluded with customer's and misused the loan amount without delivering the vehicles.	0.00	19.52	Police Complaint filed against staff, customer & outsider
67	2022-23	29.13	Based on the required documents provided by the customers, the loans were processed and the disbursement amount was paid to the dealer for delivering the vehicles to the customers. Post disbursal of the loan customers were not paying the dues at regular intervals and during collection follow up it has been identified that the customers are not in possession of the vehicle. Investigation confirmed that the dealer has colluded with the customers and has misused the loan amount without delivering the vehicles.	0.54	28.59	Police Complaint filed against customer & outsider
68	2022-23	25.70	Based on the required documents provided by the customers, the loans were processed and the disbursement amount was paid to the dealer for delivering the vehicles to the customers. Post disbursal of the loan customers were not paying the dues at regular intervals and during collection follow up it has been identified that the	0.00	25.70	Police Complaint filed against customer & outsider

S. No.	Year	Gross Amount (₹ in Lakh)	Modus Operandi	Recover y (₹ in Lakh)	Provision s (₹ in Lakh)	Action Taken by the Company
			customers are not in possession of the vehicle. Investigation confirmed that the dealer has colluded with the customers and has misused the loan amount without delivering the vehicles			
69	2022-23	40.13	Based on the required documents provided by the customer the loan was processed and sanctioned to the customer. Subsequently on customer default collection team visited the property and identified that customer was holding possession only for the ground floor of the property and the first floor is in possession of third-party. On investigation cross checked the sub registrar records and it was identified that customer is only the owner of the ground floor.	0.00	40.13	Police Complaint filed against customer
70	2022-23	30.30	Based on the required documents provided by customer the loan was processed and sanctioned to customer. Post disbursal of the loan, the customer was not paying the dues regularly. On repeated visits to the property customer was not contactable at the given address. On investigation it has been identified that customer has availed loan by showing a wrong property, and the valuer has considered the wrong property and provided valuation report.	0.00	30.30	Police Complaint filed against customer & outsider
71	2022-23	6.21	Based on the required documents provided by the customer, the loan was processed and sanctioned to the customer. However, when customer stopped making the payment and based on collection verification retrieved Form B from the respective RTO ("Road Transport Office") and identified that the vehicle is registered in the name of third party and not hypothecated to the Company. On verification identified that customer had fraudulently removed Company hypothecation using fake documents and sold the vehicle to a third party without closing the loan.	0.00	6.21	Police Complaint filed against customer
72	2022-23	7.59	Based on the required documents provided by customer, the loan was processed and sanctioned to customer. The disbursement payment was released after collecting the original vehicle documents from customer. However, post disbursal of the loan customer was not cooperating to complete the RTO ("Regional Transport Office") formalities. On investigation verified with RTO and identified that the customer had sold the vehicle using forged documents and has transferred the vehicle ownership to a third party.	0.50	7.09	Police Complaint filed against customer
73	2022-23	17.35	Based on the required documents provided by customer the loan was processed and sanctioned to customer. Post disbursal of the loan, the customer was not paying the dues regularly. On repeated visits to the property customer was not contactable at the given address. On investigation it has been identified that customer has availed loan by showing a wrong property, and the	0.00	17.35	Police Complaint filed against customer & outsider

S. No.	Year	Gross Amount (₹ in Lakh)	Modus Operandi	Recover y (₹ in Lakh)	Provision s (₹ in Lakh)	Action Taken by the Company
			valuer has considered the wrong property and provided valuation report.			
74	2022-23	20.50	Based on the required documents provided by the customer, the loan was processed and sanctioned to the customer. However, post disbursal of the loan customer was not paying the dues regularly. On verification identified the property does not exist as per the property address. Investigation confirmed that customer has colluded with the seller and has fraudulently registered a wrong property and has availed the loan.		20.50	Police Complaint filed against customer & outsider

OTHER REGULATORY AND STATUTORY DISCLOSURES

Issuer's Absolute Responsibility

"The Issuer, having made all reasonable inquiries, accepts responsibility for and confirms that this Draft Shelf Prospectus contains all information with regard to the Issuer and the issue which is material in the context of the issue, that the information contained in the Draft Shelf Prospectus is true and correct in all material aspects and is not misleading in any material respect, that the opinions and intentions expressed herein are honestly stated and that there are no other facts, the omission of which make this document as a whole or any of such information or the expression of any such opinions or intentions misleading in any material respect."

Authority for this Issue

Our Board of Directors, through its resolution dated January 31, 2023 have approved the issuance of NCDs to the public, up to an amount not exceeding ₹ 5,000 crores.

The Shareholders by way of resolution passed under Section 180(1)(c) of the Companies Act, 2013 in its annual general meeting held on July 29, 2022, approved the borrowing limits of up to $\stackrel{?}{\underset{?}{?}}$ 110,000 crores. The Issue is within the borrowing limit approved by the shareholders.

Prohibition by SEBI

Our Company, persons in control of our Company and/or our Promoters and/or our Promoter Group and/or our Directors have not been restrained or prohibited or debarred by SEBI from accessing the securities market or dealing in securities and no such order or direction is in force. None of our Directors and/or our Promoter, is a director or promoter of another company which has been restrained, prohibited or debarred by SEBI from accessing the securities market or dealing in securities.

Our Company is not in default of payment of interest or repayment of principal amount in respect of non-convertible securities, for a period of more than six-months.

The Company confirms that there are no fines or penalties levied by SEBI or the Stock Exchanges pending to be paid by the Company as on the date of this Draft Shelf Prospectus.

No regulatory action is pending against the issuer or its promoters or directors before the Board or the Reserve Bank of India.

Categorisation as wilful defaulter

Our Company or persons in control of our Company or any of our Directors or our Promoter have not been categorised as willful defaulters by any bank or financial institution or consortium thereof, in accordance with the guidelines on willful defaulters issued by the RBI, ECGC or any other governmental / regulatory authority.

None of our Whole-time Directors and/or our Promoters, is a whole-time director or promoter of another company which has been categorised as a wilful defaulter.

Declarations Fugitive Economic Offender

None of our Directors and/or Promoters have been declared as Fugitive Economic Offender.

Other confirmations

None of our Company or our Directors or our Promoters, or person(s) in control of our Company was a promoter, director or person in control of any company which was delisted within a period of ten years preceding the date of this Draft Shelf Prospectus, in accordance with Chapter V of the SEBI Delisting Regulations.

Disclaimer Clause of SEBI

IT IS TO BE DISTINCTLY UNDERSTOOD THAT FILING OF THE OFFER DOCUMENT TO THE SECURITIES AND EXCHANGE BOARD OF INDIA (SEBI) SHOULD NOT IN ANY WAY BE DEEMED OR CONSTRUED THAT THE SAME HAS BEEN CLEARED OR APPROVED BY SEBI. SEBI DOES NOT TAKE ANY RESPONSIBILITY EITHER FOR THE FINANCIAL SOUNDNESS OF ANY SCHEME OR THE PROJECT FOR WHICH THE ISSUE IS PROPOSED TO BE MADE OR FOR THE CORRECTNESS OF THE STATEMENTS MADE OR OPINIONS EXPRESSED IN THE OFFER DOCUMENT. THE LEAD MANAGER(S), HAS CERTIFIED THAT THE DISCLOSURES MADE IN THE OFFER DOCUMENT ARE GENERALLY ADEQUATE AND ARE IN CONFORMITY WITH THE REGULATIONS. THIS REQUIREMENT IS TO FACILITATE INVESTORS TO TAKE AN INFORMED DECISION FOR MAKING INVESTMENT IN THE PROPOSED ISSUE.

IT SHOULD ALSO BE CLEARLY UNDERSTOOD THAT WHILE THE ISSUER IS PRIMARILY RESPONSIBLE FOR CORRECTNESS, ADEQUACY AND DISCLOSURE OF ALL RELEVANT INFORMATION IN THE OFFER DOCUMENT, THE LEAD MERCHANT BANKER IS EXPECTED TO EXERCISE DUE DILIGENCE TO ENSURE

THAT THE ISSUER DISCHARGES ITS RESPONSIBILITY ADEQUATELY IN THIS BEHALF AND TOWARDS THIS PURPOSE, THE LEAD MERCHANT BANKER, A. K. CAPITAL SERVICES LIMITED, CONFIRMS THAT COMMENTS RECEIVED ON THE DRAFT SHELF PROSPECTUS WILL BE SUITABLY ADDRESSED BEFORE FILING THE SHELF PROSPECTUS AND THE RELEVANT TRANCHE PROPSECTUS, AND TO THIS EFFECT, HAVE FURNISHED TO SEBI A DUE DILIGENCE CERTIFICATE DATED [●], WHICH READS AS FOLLOWS:



Disclaimer Clause of BSE

BSE LIMITED ("THE EXCHANGE") HAS GIVEN, VIDE ITS LETTER NO [•] DATED [•] PERMISSION TO THIS COMPANY TO USE THE EXCHANGE'S NAME IN THIS OFFER DOCUMENT AS ONE OF THE STOCK EXCHANGES ON WHICH THIS COMPANY'S SECURITIES ARE PROPOSED TO BE LISTED. THE EXCHANGE HAS SCRUTINIZED THIS OFFER DOCUMENT FOR ITS LIMITED INTERNAL PURPOSE OF DECIDING ON MATTER OF GRANTING THE AFORESAID PERMISSION TO THIS COMPANY. THE EXCHANGE DOES NOT IN ANY MANNER:

- a. WARRANT, CERTIFY OR ENDORSE THE CORRECTNESS OR COMPLETENESS OF ANY OF THE CONTENTS OF THIS OFFER DOCUMENT; OR
- b. WARRANT THAT THIS COMPANY'S SECURITIES WILL BE LISTED OR WILL CONTINUE TO BE LISTED ON THE EXCHANGE; OR
- c. TAKE ANY RESPONSIBILITY FOR THE FINANCIAL OR OTHER SOUNDNESS OF THIS COMPANY, ITS PROMOTER, ITS MANAGEMENT OR ANY SCHEME OR PROJECT OF THIS COMPANY;

AND IT SHOULD NOT FOR ANY REASON BE DEEMED OR CONSTRUED THAT THIS OFFER DOCUMENT HAS BEEN CLEARED OR APPROVED BY THE EXCHANGE. EVERY PERSON WHO DESIRES TO APPLY FOR OR OTHERWISE ACQUIRES ANY SECTURITIES OF THIS COMPANY MAY DO SO PURSUANT TO INDEPENDENT INQUIRY, INVESTIGATION AND ANALYSIS AND SHALL NOT HAVE ANY CLAIM AGAINST THE EXCHANGE WHATSOEVER BY REASON OF ANY LOSS WHICH MAY BE SUFFERED BY SUCH PERSON CONSEQUENT TO OR IN CONNECTION WITH SUCH SUBSCRIPTION/ACQUISITION WHETHER BY REASON OF ANYTHING STATED OR OMITTED TO BE STATED HEREIN OR FOR ANY OTHER REASON WHATSOEVER.

Disclaimer Clause of NSE

AS REQUIRED, A COPY OF THIS OFFER DOCUMENT HAS BEEN SUBMITTED TO NATIONAL STOCK EXCHANGE OF INDIA LIMITED (HEREINAFTER REFERRED TO AS NSE). NSE HAS GIVEN VIDE ITS LETTER REF.: [●] DATED [●] PERMISSION TO THE ISSUER TO USE THE EXCHANGE'S NAME IN THIS OFFER DOCUMENT AS ONE OF THE STOCK EXCHANGES ON WHICH THIS ISSUER'S SECURITIES ARE PROPOSED TO BE LISTED. THE EXCHANGE HAS SCRUTINIZED THIS OFFER DOCUMENT FOR ITS LIMITED INTERNAL PURPOSE OF DECIDING ON THE MATTER OF GRANTING THE AFORESAID PERMISSION TO THIS ISSUER.

IT IS TO BE DISTINCTLY UNDERSTOOD THAT THE AFORESAID PERMISSION GIVEN BY NSE SHOULD NOT IN ANY WAY BE DEEMED OR CONSTRUED THAT THE OFFER DOCUMENT HAS BEEN CLEARED OR APPROVED BY NSE; NOR DOES IT IN ANY MANNER WARRANT, CERTIFY OR ENDORSE THE CORRECTNESS OR COMPLETENESS OF ANY OF THE CONTENTS OF THIS OFFER DOCUMENT; NOR DOES IT WARRANT THAT THIS ISSUER'S SECURITIES WILL BE LISTED OR WILL CONTINUE TO BE LISTED ON THE EXCHANGE; NOR DOES IT TAKE ANY RESPONSIBILITY FOR THE FINANCIAL OR OTHER SOUNDNESS OF THIS ISSUER, ITS PROMOTER, ITS MANAGEMENT OR ANY SCHEME OR PROJECT OF THIS ISSUER.

EVERY PERSON WHO DESIRES TO APPLY FOR OR OTHERWISE ACQUIRE ANY SECURITIES OF THIS ISSUER MAY DO SO PURSUANT TO INDEPENDENT INQUIRY, INVESTIGATION AND ANALYSIS AND SHALL NOT HAVE ANY CLAIM AGAINST THE EXCHANGE WHATSOEVER BY REASON OF ANY LOSS WHICH MAY BE SUFFERED BY SUCH PERSON CONSEQUENT TO OR IN CONNECTION WITH SUCH SUBSCRIPTION /ACQUISITION WHETHER BY REASON OF ANYTHING STATED OR OMITTED TO BE STATED HEREIN OR ANY OTHER REASON WHATSOEVER.

Disclaimer Clause of RBI

A COPY OF THIS DRAFT SHLF PROSPECTUS HAS NOT BEEN FILED WITH OR SUBMITTED TO THE RESERVE BANK OF INDIA ("RBI"). IT IS DISTINCTLY UNDERSTOOD THAT THIS DRAFT SHELF PROSPECTUS SHOULD NOT IN ANY WAY BE DEEMED OR CONSTRUED TO BE APPROVED OR VETTED BY RBI. RBI DOES NOT ACCEPT ANY RESPONSIBILITY OR GUARANTEE ABOUT THE PRESENT POSITION AS TO THE FINANCIAL SOUNDNESS OF THE ISSUER OR FOR THE CORRECTNESS OF ANY OF THE

STATEMENTS OR REPRESENTATIONS MADE OR OPINIONS EXPRESSED BY THE ISSUER AND FOR DISCHARGE OF LIABILITY BY THE ISSUER. RBI NEITHER ACCEPTS ANY RESPONSIBILITY NOR GUARANTEE FOR THE PAYMENT OF ANY AMOUNT DUE TO ANY INVESTOR IN RESPECT OF THE PROPOSED NCDS

Disclaimer statement from the Issuer

THE ISSUER ACCEPTS NO RESPONSIBILITY FOR STATEMENTS MADE OTHERWISE THAN IN THIS DRAFT SHELF PROSPECTUS OR IN ANY ADVERTISEMENT OR ANY OTHER MATERIAL ISSUED BY OR AT THE INSTANCE OF OUR COMPANY AND THAT ANYONE PLACING RELIANCE ON ANY OTHER SOURCE OF INFORMATION WOULD BE DOING SO AT THEIR OWN RISK.

Undertaking by the Issuer

INVESTORS ARE ADVISED TO READ THE RISK FACTORS CAREFULLY BEFORE TAKING AN INVESTMENT DECISION IN THEISSUE. FOR TAKING AN INVESTMENT DECISION, INVESTORS MUST RELY ON THEIR OWN EXAMINATION OF THE ISSUER AND THE OFFER INCLUDING THE RISKS INVOLVED. THE NCDs HAVE NOT BEEN RECOMMENDED OR APPROVED BY ANY REGULATORY AUTHORITY IN INDIA, INCLUDING THE SECURITIES AND EXCHANGE BOARD OF INDIA (SEBI) NOR DOES SEBI GUARANTEE THE ACCURACY OR ADEQUACY OF THIS DOCUMENT. SPECIFIC ATTENTION OF INVESTORS IS INVITED TO THE STATEMENT OF THE "RISK FACTORS" CHAPTER ON PAGE 15.

OUR COMPANY, HAVING MADE ALL REASONABLE INQUIRIES, ACCEPTS RESPONSIBILITY FOR, AND CONFIRMS THAT THIS DRAFT SHELFPROSPECTUS CONTAINS ALL INFORMATION WITH REGARD TO THE ISSUER AND THE ISSUE, THAT THE INFORMATION CONTAINED IN THIS DRAFT SHELFPROSPECTUS IS TRUE AND CORRECT IN ALL MATERIAL ASPECTS AND IS NOT MISLEADING IN ANY MATERIAL RESPECT, THAT THE OPINIONS AND INTENTIONS EXPRESSED HEREIN ARE HONESTLY HELD AND THAT THERE ARE NO OTHER FACTS, THE OMISSION OF WHICH MAKE THIS DRAFT SHELFPROSPECTUS AS A WHOLE OR ANY OF SUCH INFORMATION OR THE EXPRESSION OF ANY SUCH OPINIONS OR INTENTIONS MISLEADING IN ANY MATERIAL RESPECT.

THE COMPANY HAS NO SIDE LETTER WITH ANY DEBT SECURITIES HOLDER EXCEPT THE ONE(S) DISCLOSED IN THIS DRAFT SHELFPROSPECTUS. ANY COVENANTS LATER ADDED SHALL BE DISCLOSED ON THE STOCK EXCHANGE WEBSITE WHERE THE NCDs ARE PROPOSED TO BE LISTED.

OUR COMPANY DECLARES THAT NOTHING IN THIS DRAFT SHELFPROSPECTUS IS CONTRARY TO THE PROVISIONS OF COMPANIES ACT, 2013 (18 OF 2013), THE SECURITIES CONTRACTS (REGULATION) ACT, 1956 AND THE SECURITIES AND EXCHANGE BOARD OF INDIA ACT, 1992 AND THE RULES AND REGULATIONS MADE THEREUNDER.

Disclaimer statement from the Lead Manager

THE LEAD MANAGERS ACCEPT NO RESPONSIBILITY FOR STATEMENTS MADE OTHERWISE THAN IN THIS DRAFT SHELF PROSPECTUS OR IN ADVERTISEMENT OR ANY OTHER MATERIAL ISSUED BY OR AT THE INSTANCE OF THE COMPANY AND THAT ANYONE PLACING RELIANCE ON ANY OTHER SOURCE OF INFORMATION WOULD BE DOING SO AT THEIR OWN RISK.

Disclaimer in Respect of Jurisdiction

THE ISSUE IS BEING MADE IN INDIA, TO INVESTORS FROM CATEGORY I, CATEGORY II, CATEGORY III AND CATEGORY IV. THIS DRAFT SHELF PROSPECTUS, THE SHELF PROSPECTUS AND THE RELEVANT TRANCHE PROSPECTUS WILL NOT, HOWEVER CONSTITUTE AN OFFER TO SELL OR AN INVITATION TO SUBSCRIBE FOR THE NCDS OFFERED HEREBY IN ANY JURISDICTION OTHER THAN INDIA TO ANY PERSON TO WHOM IT IS UNLAWFUL TO MAKE AN OFFER OR INVITATION IN SUCH JURISDICTION. ANY PERSON INTO WHOSE POSSESSION THIS DRAFT SHELF PROSPECTUS, THE SHELF PROPSECTUS AND THE RELEVANT TRANCHE PROSPECTUS COMES IS REQUIRED TO INFORM HIMSELF OR HERSELF ABOUT, AND TO OBSERVE, ANY SUCH RESTRICTIONS.

Disclaimer clause of India Ratings & Research Pvt Ltd

All credit ratings assigned by India Ratings are subject to certain limitations and disclaimers. Please read these limitations and disclaimers by following this link: https://www.indiaratings.co.in/rating-definitions. In addition, rating definitions and the terms of use of such ratings are available on the agency's public website www.indiaratings.co.in. Published ratings, criteria, and methodologies are available from this site at all times. India Ratings' code of conduct, confidentiality, conflicts of interest, affiliate firewall, compliance, and other relevant policies and procedures are also available from the code of conduct section of this site. (https://www.indiaratings.co.in/rating-definitions) (https://www.indiaratings.co.in).

Disclaimer clause of ICRA Limited

ICRA ratings should not be treated as recommendation to buy, sell or hold the rated debt instruments. ICRA ratings are subject to a process of surveillance, which may lead to revision in ratings. An ICRA rating is a symbolic indicator of ICRA's current opinion on the relative capability of the issuer concerned to timely service debts and obligations, with reference to the instrument rated. Please visit our website www.icra.in or contact any ICRA office for the latest information on ICRA ratings outstanding. All information contained herein has been obtained by ICRA from sources believed by it to be accurate and reliable, including the rated issuer. ICRA however has not conducted any audit of the rated issuer or of the information provided by it. While reasonable care has been taken to ensure that the information herein is true, such information is provided 'as is' without any warranty of any kind, and ICRA in particular, makes no representation or warranty, express or implied, as to the accuracy, timeliness or completeness of any such information. Also, ICRA or any of its group companies may have provided services other than rating to the issuer rated. All information contained herein must be construed solely as statements of opinion, and ICRA shall not be liable for any losses incurred by users from any use of this publication or its contents

Appointment of Debenture Trustee

The Company has appointed the Debenture Trustee in accordance with the terms of the Debenture Trustee Agreement.

Separately, the Company and the Debenture Trustee have agreed the payment of an acceptance fee of ₹20,000 (Indian Rupees Twenty Thousand Only) plus applicable GST (one-time payment, payable upfront and non-refundable) and a service charge of ₹20,000 (Indian Rupees Twenty Thousand Only) per annum plus applicable GST. The first such payment would become payable on the date of execution for the pro-rata period from execution date till March 31; thereafter, the service charges are payable on an annual basis in advance on April 1 every year till the redemption and satisfaction of charges in full.

Debenture Trustee Agreement

Our Company has entered into a Debenture Trustee Agreement with the Debenture Trustee which provides for, *inter alia*, the following terms and conditions:

The Debenture Trustee, either through itself or its agents / advisors / consultants, shall carry out requisite diligence to verify the status of encumbrance and valuation of the assets and whether all permissions or consents (if any) as may be required to create the security as stipulated in the Offer Documents (including each Tranche Prospectus) and applicable laws, has been obtained for each Tranche Issue. For the purpose of carrying out the due diligence as required in terms of applicable laws, the Debenture Trustee, either through itself or its agents/ advisors/ consultants, shall have the power to examine the books of account of the Company and to have the Company's assets inspected by its officers and/or external auditors/ valuers/ consultants/ lawyers/ technical experts/ management consultants appointed by the Debenture Trustee;

- 1. Our Company shall provide all assistance to the Debenture Trustee to enable verification from the Registrar of Companies, sub-registrar of assurances (as applicable), CERSAI, depositories, information utility or any other authority, as may be required, where the assets and/or prior encumbrances in relation to the assets proposed to secure the NCDs, whether owned by our Company or any other person, are registered / disclosed;
- 2. The Debenture Trustee shall have the power to either independently appoint, or direct our Company to (after consultation with the Debenture Trustee) appoint intermediaries, valuers, chartered accountant firms, practicing company secretaries, consultants, lawyers and other entities in order to assist in the diligence by the Debenture Trustee and the Debenture Trustee shall subsequently form an independent assessment that the assets for creation of security are sufficient to discharge the outstanding amounts on NCDs at all times. All costs, charges, fees and expenses that are associated with and incurred in relation to the diligence as well as preparation of the reports / certificates / documentation, including all out of pocket expenses towards legal or inspection costs, travelling and other costs, shall be solely borne by our Company;
- 3. Our Company has undertaken to promptly furnish all and any information as may be required by the Debenture Trustee, including such information as required to be furnished in terms of the applicable laws and the Debenture Trust Deed on a regular basis;
- 4. The Debenture Trustee, ipso facto does not have the obligations of a borrower or a principal debtor or a guarantor as to the monies paid/invested by investors for the NCDs.

Terms of carrying out due diligence

As per the SEBI Circular "SEBI/HO/MIRSD/CRADT/CIR/P/2020/218 dated November 3, 2020 titled "Creation of Security in issuance of listed debt securities and due diligence by debenture trustee(s)", the Debenture Trustee is required to exercise independent due diligence to ensure that the assets of the Issuer are sufficient to discharge the interest and principal amount with respect to the debt securities of the Issuer at all times.

Accordingly, the Debenture Trustee shall exercise due diligence as per the following process, for which our Company has consented to.

- (a) The Debenture Trustee, either through itself or its agents /advisors/consultants, shall carry out requisite diligence to verify the status of encumbrance and valuation of the assets and whether all permissions or consents (if any) as may be required to create the security as stipulated in the Offer Documents and the Applicable Laws, has been obtained. For the purpose of carrying out the due diligence as required in terms of the Applicable Laws, the Debenture Trustee, either through itself or its agents /advisors/consultants, shall have the power to examine the books of account of the Company and to have the Company's assets inspected by its officers and/or external auditors/valuers/consultants/lawyers/technical-experts/management consultants appointed by the Debenture Trustee.
- (b) The Company shall provide all assistance to the Debenture Trustee to enable verification from the registrar of companies, sub-registrar of assurances (as applicable), CERSAI, depositories, information utility or any other authority, as may be required, where the assets and/or prior encumbrances in relation to the assets proposed to secure the NCDs, whether owned by the Company or any other person, are registered / disclosed.
- (c) Further, in the event that existing charge holders or the concerned trustee on behalf of the existing charge holders, have provided conditional consent / permissions to the Company to create further charge on the assets, the Debenture Trustee shall also have the power to verify such conditions by reviewing the relevant transaction documents or any other documents executed between existing charge holders and the Company. The Debenture Trustee shall also have the power to intimate the existing charge holders about proposal of creation of further encumbrance and seeking their comments/ objections, if any.
- (d) Without prejudice to the aforesaid, the Company shall ensure that it provides and procures all information, representations, confirmations and disclosures as may be required in the sole discretion of the Debenture Trustee to carry out the requisite diligence in connection with the issuance and allotment of the NCDs, in accordance with the Applicable Laws.
- (e) All costs, charges, fees and expenses that are associated with and incurred in relation to the diligence as well as preparation of the reports/certificates/documentation, including all out of pocket expenses towards legal or inspection costs, travelling and other costs, shall be solely borne by the Company.

Process of Due Diligence to be carried out by the Debenture Trustee

Due Diligence will be carried out as per SEBI (Debenture Trustees) Regulations, 1993, SEBI NCS Regulations and circulars issued by SEBI from time to time.

Other confirmations

The Debenture Trustee undertakes that the NCDs shall be considered as secured only if the charged asset is registered with sub-registrar and Registrar of Companies or CERSAI or depository, etc., as applicable, or is independently verifiable by the Debenture Trustee.

The Debenture Trustee confirms that they have undertaken the necessary due diligence in accordance with applicable law, including the SEBI (Debenture Trustees) Regulations, 1993, read with the SEBI circulars titled (i) "Creation of Security in issuance of listed debt securities and 'due diligence' by debenture trustee(s)" dated November 3, 2020; and (ii) "Monitoring and Disclosures by Debenture Trustee(s)" dated November 12, 2020.

IDBI TRUSTEESHIP SERVICES LIMITED HAVE FURNISHED TO STOCK EXCHANGES A DUE DILIGENCE CERTIFICATE DATED MARCH 31, 2023, AS PER THE FORMAT SPECIFIED IN ANNEXURE A OF SEBI DUE DILIGENCE CIRCULAR WHICH READS AS FOLLOWS:

- 1. WE HAVE EXAMINED DOCUMENTS PERTAINING TO THE SAID ISSUE AND OTHER SUCH RELEVANT DOCUMENTS, REPORTS AND CERTIFICATIONS.
- 2. ON THE BASIS OF SUCH EXAMINATION AND OF THE DISCUSSIONS WITH THE ISSUER, ITS DIRECTORS AND OTHER OFFICERS, OTHER AGENCIES AND ON INDEPENDENT VERIFICATION OF THE VARIOUS RELEVANT DOCUMENTS, REPORTS AND CERTIFICATIONS, WE CONFIRM THAT:
 - A. THE ISSUER HAS MADE ADEQUATE PROVISIONS FOR AND / OR HAS TAKEN STEPS TO PROVIDE FOR ADEQUATE SECURITY FOR THE DEBT SECURITIES TO BE ISSUED.
 - B. THE ISSUER HAS OBTAINED THE PERMISSIONS / CONSENTS NECESSARY FOR CREATING SECURITY ON THE SAID PROPERTY(IES).
 - C. THE ISSUER HAS MADE ALL THE RELEVANT DISCLOSURES ABOUT THE SECURITY AND ALSO ITS CONTINUED OBLIGATIONS TOWARDS THE HOLDERS OF DEBT SECURITIES.
 - D. ISSUER HAS ADEQUATELY DISCLOSED ALL CONSENTS / PERMISSIONS REQUIRED FOR CREATION OF FURTHER CHARGE ON ASSETS IN OFFER DOCUMENT AND ALL

DISCLOSURES MADE IN THE OFFER DOCUMENT WITH RESPECT TO CREATION OF SECURITY ARE IN CONFIRMATION WITH THE CLAUSES OF DEBENTURE TRUSTEE AGREEMENT.

- E. ISSUER HAS DISCLOSED ALL COVENANTS PROPOSED TO BE INCLUDED IN DEBENTURE TRUST DEED (INCLUDING ANY SIDE LETTER, ACCELERATED PAYMENT CLAUSE ETC.), AND OFFER DOCUMENT
- F. ISSUER HAS GIVEN AN UNDERTAKING THAT CHARGE SHALL BE CREATED IN FAVOUR OF DEBENTURE TRUSTEE AS PER TERMS OF ISSUE BEFORE FILING OF LISTING APPLICATION.
- G. ALL DISCLOSURES MADE IN THE DRAFT OFFER DOCUMENT WITH RESPECT TO THE DEBT SECURITIES ARE TRUE, FAIR AND ADEQUATE TO ENABLE THE INVESTORS TO MAKE A WELL-INFORMED DECISION AS TO THE INVESTMENT IN THE PROPOSED ISSUE. WE HAVE SATISFIED OURSELVES ABOUT THE ABILITY OF THE ISSUER TO SERVICE THE DEBT SECURITIES.

Our Company undertakes that it shall submit the due diligence certificate from Debenture Trustee to the Stock Exchange as per format specified in Annexure A of the SEBI Due Diligence Circular.

Our Company and the Debenture Trustee will execute a Debenture Trust Deed specifying, inter alia, the powers, authorities and obligations of the Debenture Trustee and the Company, as per SEBI NCS Regulations applicable for the proposed NCD Issue.

Track record of past public issues handled by the Lead Manager

The track record of past issues handled by the Lead Manager, as required by SEBI circular number CIR/MIRSD/1/2012 dated January 10, 2012, is available at www.akgroup.co.in

Listing

The NCDs proposed to be offered through this Issue are proposed to be listed on BSE and NSE. An Application will be made to the BSE and NSE for permission to deal in and for official quotation in NCDs. NSE has been appointed as the Designated Stock Exchange.

If permission to deal in and for an official quotation of our NCDs is not granted by the Stock Exchanges, our Company will forthwith repay, without interest, all monies received from the applications in pursuance of the Shelf Prospectus and relevant Tranche Prospectus.

Our Company shall ensure that all steps for the completion of the necessary formalities for listing and commencement of trading at the Stock Exchanges mentioned above are taken within six Working Days from the date of closure of relevant Tranche.

For the avoidance of doubt, it is hereby clarified that in the event of under subscription, NCDs shall not be listed.

Our Company shall pay interest at 15% (fifteen) per annum if Allotment is not made and refund orders/allotment letters are not dispatched and/or demat credits are not made to investors within five Working Days of the Issue Closing Date or date of refusal of the Stock Exchange(s), whichever is earlier. In case listing permission is not granted by the Stock Exchange(s) to our Company and if such money is not repaid within the day our Company becomes liable to repay it on such account, our Company and every officer in default shall, on and from expiry of such date, be liable to repay the money with interest at the rate of 15% as prescribed under Rule 3 of Companies (Prospectus and Allotment of Securities) Rules, 2014 read with Section 26 of the 2013 Act, provided that the beneficiary particulars relating to such Applicants as given by the Applicants is valid at the time of the upload of the demat credit.

Consents

Consents in writing of: (a) our Directors, (b) Company Secretary and Compliance Officer, (c) Chief Financial Officer, (d) Lead Manager, (e) the Registrar to the Issue, (f) the Debenture Trustee to the Issue, (g) Legal Advisor to the Issue, (h) Credit Rating Agency, (i) Banker to our Company, (j) Consortium Member*; (k) Public Issue Account Bank, Refund Bank and Sponsor Bank*; (l) lenders, to act in their respective capacities, have been obtained and will be filed along with a copy of the Shelf Prospectus and relevant Tranche Prospectus with the RoC as required under Section 26 of the Companies Act, 2013. Further, such consents have not been withdrawn up to the time of delivery of this Draft Shelf Prospectus with the Stock Exchange.

The consent of the Statutory Auditors of our Company, M/s. Price Waterhouse LLP and M/s. Sundaram & Srinivasan, for (a) inclusion of their names as the Statutory Auditors, and (b) examination reports on the Reformatted Financial Information under Ind AS in the form and context in which they appear in this Draft Shelf Prospectus, have been obtained and has not withdrawn such consent and the same will be filed along with a copy of this Draft Shelf Prospectus.

^{*}The consents will be procured at the relevant Tranche Issue stage

Further, M/s. Sundaram & Srinivasan has consented for inclusion of the statement of possible tax benefits available to the debenture holders in the form and context in which they appear in this Draft Shelf Prospectus.

Expert Opinion

Except for the reports on Reformatted Financial Information dated March 31, 2021, our Company has not obtained any other expert opinion with respect to this Draft Shelf Prospectus.

The above experts are not, and has not been, engaged or interested in the formation or promotion or management, of the Company and have given their written consent to the Company as stated in the paragraph above and has not withdrawn such consent before the filing of this Draft Shelf Prospectus with the Stock Exchanges.

Common form of Transfer

Our Company undertakes that there shall be a common form of transfer for the NCDs, if applicable and the provisions of the Companies Act, 2013 applicable as on the date of this Draft Shelf Prospectus and all applicable laws shall be duly complied with in respect of all transfer of debentures and registration thereof.

Minimum Subscription

In terms of the SEBI NCS Regulations, for an issuer undertaking a public issue of debt securities the minimum subscription for public issue of debt securities shall be 75% of the Base Issue Size. If our Company does not receive the minimum subscription of 75% of Base Issue Size, prior to the Issue Closing Date the entire Application Amount shall be unblocked in the relevant ASBA Account(s) of the Applicants within six Working Days from the Issue Closing Date or such time as may be specified by SEBI provided wherein, the Application Amount has been transferred to the Public Issue Account from the respective ASBA Accounts, such Application Amount shall be refunded from the Refund Account to the relevant ASBA Accounts(s) of the Applicants within eight Working Days from the Issue Closing Date, failing which our Company will become liable to refund the Application Amount along with interest at the rate 15 (fifteen) percent per annum for the delayed period.

Under Section 39(3) of the Companies Act, 2013 and Rule 11(2) of the Companies (Prospectus and Allotment of Securities) Rules, 2014 if the stated minimum subscription amount is not received within the specified period, the application money received is to be credited only to the bank account from which the subscription was remitted. To the extent possible, where the required information for making such refunds is available with our Company and/or Registrar, refunds will be made to the account prescribed. However, where our Company and/or Registrar does not have the necessary information for making such refunds, our Company and/or Registrar will follow the guidelines prescribed by SEBI in this regard included in the SEBI Operational Circular.

Filing of this Draft Shelf Prospectus

The Draft Shelf Prospectus has been filed with the Stock Exchanges in terms of Regulation 27 of the SEBI NCS Regulations for dissemination on its website(s) prior to the opening of the Issue. The Draft Shelf Prospectus has also been displayed on the website of the Company and the Lead Manager.

Filing of the Shelf Prospectus and the relevant Tranche Prospectus with the RoC

A copy of the Shelf Prospectus and the relevant Tranche Prospectus shall be filed with the RoC in accordance with Section 26 and Section 31 of the Companies Act, 2013.

Debenture Redemption Reserve ("DRR")

In accordance with the Companies Act, 2013 and the Companies (Share Capital and Debentures) Rules 2014, any non-banking financial company that intends to issue debentures to the public is not required to create a DRR for the purpose of redemption of debentures.

Pursuant to the amendment to the Companies (Share Capital and Debentures) Rules 2014, notified on August 16, 2019, and as on the date of filing of this Draft Shelf Prospectus, the Company is not required to create DRR for the purpose of redemption of the NCDs. Accordingly, no debenture redemption reserve shall be created by our Company for the purpose of redemption of the NCDs or in connection with this Issue. The Company shall, as per the Companies (Share Capital and Debentures) Rules 2014 and other laws applicable from time to time, invest or deposit, as the case may be, the applicable amounts, within the specified timelines, in respect of debentures maturing during the year ending on the 3lst day of March of the next year, in any one or more methods of investments or deposits stipulated under the applicable law. Provided that the amount remaining invested or deposited, as the case may be, shall not at any time fall below the specified percentage, which is presently stipulated at fifteen percent of the amount of the debentures maturing during the year ending on March 31 of the next year, in any of the following instruments or such other instruments as may be permitted under the applicable laws.

- 1. in deposits with any scheduled bank, free from any charge or lien;
- 2. in unencumbered securities of the Central Government or any State Government;

- 3. in unencumbered securities mentioned in sub-clause (a) to (d) and (ee) of section 20 of the Indian Trusts Act, 1882; and
- 4. in unencumbered bonds issued by any other company which is notified under sub-clause (f) of section 20 of the Indian Trusts Act, 1882.

Provided further that the amount invested or deposited as above shall not be used for any purpose other than for redemption of debentures maturing during the year referred above

Recovery Expense Fund

Our Company has created a recovery expense fund in the manner as specified by SEBI in circular no. SEBI/HO/MIRSD/CRADT/CIR/P/2020/207 dated October 22, 2020 as amended from time to time and Regulation 11 of SEBI NCS Regulations with the Designated Stock Exchange and informed the Debenture Trustee regarding the creation of such fund. The recovery expense fund may be utilised by Debenture Trustee, in the event of default by our Company under the terms of the Debenture Trust Deed, for taking appropriate legal action to enforce the security.

Kindly note, any default committed by the Company in terms of the NCDs proposed to be issued shall be reckoned at each respective International Securities Identification Number level assigned to the respective Option(s) of NCDs issued

Issue related expenses

The expenses for this Issue include, inter alia, lead management fees and selling commission to the Lead Manager, Consortium Members and intermediaries as provided for in the SEBI Operational Circular, fees payable to debenture trustees, the Registrar to the Issue, SCSBs' commission/ fees, fees payable to sponsor bank, printing and distribution expenses, legal fees, advertisement expenses, listing fees and any other expense directly related to the Issue. The Issue expenses and listing fees will be paid by our Company. For details of Issue related expenses, see "Objects of the Issue" on page 127.

Underwriting

This Issue will not be underwritten.

Revaluation of Assets

Our Company has not revalued its assets in the last three Fiscal Years.

Reservation

No portion of this Issue has been reserved.

Previous Issues

Public / Rights Issues of Equity Shares in the last three years from this Draft Shelf Prospectus

Public Issue:

Our Company, Subsidiary or Group Companies have not undertaken any public issue of Equity Shares in last three years.

Rights Issue:

Our Company, our Subsidiaries and Group Company has not undertaken rights issue of equity shares in the last three years.

Previous Public Issues of Non - Convertible Debenture

Our Company, Subsidiary or Group Companies have not made any previous public issues of non - convertible debentures.

Utilisation details of previous issues

Our Company, Subsidiary and Group Companies, as applicable, have issued non-convertible debentures by way of various private placements, for which, our Company and Subsidiary have utilised the proceeds from such issuances in accordance with the use of proceeds set out in the respective offer documents and/or information memorandums under which such non-convertible debentures were issued which include, among others, its various financing activities, to repay its existing loans and for its business operations and for general corporate purposes in accordance with the object clause of the Memorandum of Association of our Company and Subsidiary, respectively, for further details of such non-convertible debentures, see "Disclosures on Existing Financial Indebtedness" beginning on page 207.

Benefit/ interest accruing to Promoters/ Directors out of the Object of the Issue

Neither the Promoters nor the Directors of our Company are interested in the Objects of the Issue.

Details regarding the Company and other listed companies under the same management within the meaning of Section 370(1B) of the Companies Act, which made any capital issue during the last three years

There are no public or rights or composite issue of capital by listed companies under the same management within the meaning of Section 370(1) (B) of the Companies Act, 1956 during the last three years.

Utilisation of proceeds by our Group Companies

No proceeds of the Issue will be paid to our Group Companies.

Delay in listing

There has been no delay in the listing of any non-convertible securities issued by our Company.

Details regarding lending out of issue proceeds of previous issues of debt securities (whether public issue or private placement)

Lending Policy

Please see "Our Business" on page 150 of this Draft Shelf Prospectus.

Loans given by our Company

The Company has not provided any loans/advances to associates, entities / persons related to the Board, senior management or our Promoters out of the proceeds of previous private placements of debentures.

Types of loans

Classification of loans/advances given

The detailed breakup of the types of loans given by the Company as on December 31, 2022 is as follows:

S. No.	Ticket Size	AUM (In Rs. crore)	AUM (%)
1.	Secured	90,214.07	94
2.	Unsecured	5,253.58	6
Total as	ssets under management (AUM)	97,858	97,858

Denomination of loans outstanding by LTV as on December 31, 2022:

LTV band	Outstanding amount (In Rs. crore)	%
Below 50%	12,747.60	13.29
Between 50-60%	7,843.27	8.18
Between 60-70%	12,191.96	12.71
Between 70-80%	12,711.14	13.26
More than 80%	45,669.53	47.63
Unsecured Loans	4,729.54	4.93
Total	95,893.04	100.00

Sectoral Exposure

The sectoral exposure of loans given by the Company as on December 31, 2022 is as follows:

S. No	Segment- wise breakup of AUM	Percentage of AUM
1.	Retail	
A.	Mortgages (home loans and loans against property)	28.57
B.	Vehicle Finance	64.19
C.	MSME	1.52
D.	Capital market funding (loans against shares, margin funding)	0.13
E.	Others	5.18
2.	Wholesale	
A.	Promoter Funding	0.06
B.	Others	0.34
Total		100.00%

Denomination of AUM by ticket size as on December 31, 2022:

S. No.	Ticket Size	AUM (In Rs. crore)	% of AUM
1.	Upto 2 Lakhs	4367.46	5
2.	Between 2 and 5 Lakhs	12,637.81	13
3.	Between 5 and 10 Lakhs	24,290.14	25

S. No.	Ticket Size	AUM (In Rs. crore)	% of AUM
4.	Between 10 and 25 Lakhs	25,623.42	27
5.	Between 25 and 50 Lakhs	12,018.88	13
6.	Between 50 Lakhs and 1 Crore	5,496.14	6
7.	Between 1 and 5 Crore	8,889.09	9
8.	Between 5 and 25 Crore	1,954.58	2
9.	Between 25 and 100 Crore	90.16	0
10.	More than 100 Crore	99.99	0
Total		95,467.66	100.00%

Geographical classification of AUM as on December 31, 2022:

S. No.	Top Five States	% of AUM
1.	Tamil Nadu	14.06
2.	Maharashtra	11.02
3.	Karnataka	7.16
4.	Rajasthan	6.33
5.	Gujarat	5.66
Total		44.22

Aggregated exposure to top 20 borrowers with respect to concentration of advances as on December 31, 2022

	Amount
Total exposure to twenty largest borrowers / customers (in ₹ crore)*	494.49
Percentage of exposures to twenty largest borrowers / customers to total exposure on borrowers / customers (in	0.01
(%)	

Includes loans and advances, interest accrued thereon

Aggregated exposure to top 20 borrowers with respect to concentration of exposures as on December 31, 2022

	Amount
Total Advances to twenty largest borrowers (in ₹ crore)*	498.01
Percentage of Advances to twenty largest borrowers to Total Advances (in %)	0.01

^{*} Includes loans and advances and interest accrued thereon.

Details of loans overdue and classified as non - performing in accordance with the RBI guidelines as on December 31, 2022

Movement of gross NPAs	Amount (in ₹ crore)
(a) Opening gross NPA	5,212.03
(b) Additions during the year	2,683.63
(c) Reductions during the year	(2,750.03)
(d) Closing balance of gross NPA	5,145.63

Movement of net NPA	Amount (in ₹ crore)
(a) Opening balance	3,629.79
(b) Additions during the year	1,976.14
(c) Reductions during the year	(2,063.75)
(d) Closing balance of the Net NPA	3,542.18

Movement of provisions for NPAs	Amount (in ₹ crore)
(a) Opening balance	1,582.24
(b) Provisions made during the year	707.50
(c) Write-off / write -back of excess provisions	(686.28)
(d) Closing balance	1,603.46

Segment-wise gross NPA as on December 31, 2022

S. No	Segment- wise breakup of gross NPAs	Gross NPA (%)
1.	Retail	
A.	Mortgages (home loans and loans against property)	5.63
B.	Vehicle Finance	5.80
C.	MSME	0.67
D.	Capital market funding (loans against shares, margin funding)	0.00
E.	Others	1.12
2.	Wholesale	
A.	Promoter Funding	0
B.	Others	0
Total		5.37

Details of any other contingent liabilities of the issuer based on Limited Review Financials including amount and nature of liability

S. No.	Particulars	Nature of Liability	Amount as on December 31, 2022
1	Income tax and Interest on Tax issues where the Company has gone on appeal	Contingent Liability	66.17
2	Decided in the Company's favour by Appellate Authorities and for which the Department is on further appeal with respect to Income Tax	Contingent Liability	0.28
3	Sales Tax issues pending before Appellate Authorities in respect of which the Company is on appeal	Contingent Liability	27.55
4	Decided in the Company's favour by Appellate Authorities and for which the Department is on further appeal with respect to Sales Tax	Contingent Liability	1.02
5	Service Tax & GST issues pending before Appellate Authorities in respect of which the Company is on appeal	Contingent Liability	199.92
6	Disputed claims against the Company lodged by various parties under litigation (to the extent quantifiable)	Contingent Liability	151.06

Promoter Shareholding

Please see "Capital Structure" beginning on page 48 for details with respect to Promoter shareholding in our Company as on the date of this Draft Shelf Prospectus.

Residual maturity profile of assets and liabilities as on December 31, 2022 (in Rs. crore)

	Up to 30/31 days	More than 1 month to 2 months	More than 2	More than 3 months to 6 months	More than 6	More than 1 year to 3 years	More than 3 years to 5 years	More than 5 years	Total
Particulars			months to 3 months		months to 1 year				In ₹ crore
Deposits	2,920.00	899.28	1,662.68	0.8	381.18	-	-	1,532.34	7,396.27
Advances	4,744.75	3,685.19	3,237.35	9,430.04	15,033.08	39,653.44	12,212.76	10,432.02	98,428.63
Investments	4	17.07	41.99	6.79	50.03	419.52	242.92	584.26	1,366.58
Borrowings	5,008.28	4,472.32	4,832.06	5,421.74	13,196.85	37,566.11	14,992.16	3,210.24	88,699.75
Foreign Currency Assets	-	-	-	-	-	-	-	-	-
Foreign currency liabilities	15.65	0	56.59	60.55	107.91	1,872.81	431.65	71.16	2,616.32

In case the issuer is a NBFC or HFC or PFI and the objects of the public issue entail loan to any entity which is a 'Group Company', then disclosures shall be made in the following format:

Sr No	Name of Borrower	Amount of Advance/ exposure to	Percentage of Exposure
		such borrower (Group Company) (₹ in million) (A)	= (A/ Total AUM)
1	NA	NA	NA

The disclosure above is not applicable to our Company as the objects of the public issue do not entail loan to any entity which is a 'Group Company'.

Dividend

Our Company has formulated a dividend distribution policy in compliance with Regulation 43 of SEBI LODR Regulations.

Other than as disclosed below, our Company has not declared any Dividend in the last three years and in the quarter and nine months ended December 31, 2022.

(Rs. In crores)

				1
Particulars	December 31, 2022	March 31, 2022	March 31, 2021	March 31, 2020
Equity Share Capital	164.43	164.21	164.01	163.92
Face Value per share	2	2	2	2
Interim Dividend per share	NA	1.3	1.3	1.7
Interim Dividend	NA	106.73	106.56	134.90
Interim Dividend Rate (%)	NA	65	65	85
Final Dividend per share	NA	0.7	0.7	0
Final Dividend	NA	57.50	57.42	-
Final Dividend Rate (%)	NA	35	35	0

Jurisdiction

Exclusive jurisdiction for the purpose of the Issue is with the competent courts of jurisdiction in Chennai, India.

Commission or Brokerage on Previous Issues

This is the maiden public issue of NCDs by the Company. Hence no commission has been paid in relation to any public issue of the NCDs.

Refusal of listing of any security of the issuer during last three years by any of the stock exchanges in India or abroad

There has been no refusal of listing of any security of our Company during the last three years prior to the date of this Draft Shelf Prospectus by any Stock Exchange in India.

Mechanism for redressal of investor grievances

KFin Technologies Limited (formerly known as KFIN Technologies Private Limited) has been appointed as the Registrar to the Issue to ensure that investor grievances are handled expeditiously and satisfactorily and to effectively deal with investor complaints.

Agreement dated March 29, 2023 between the Registrar to the Issue and our Company provides for settling of investor grievances in a timely manner and for retention of records with the Registrar to the Issue for a period of eight years from the last date of dispatch of the Allotment Advice, demat credit and refund through unblocking to enable the investors to approach the Registrar to the Issue for redressal of their grievances.

All grievances relating to the Issue may be addressed to the Registrar to the Issue and Compliance Officer giving full details such as name, address of the Applicant, number of NCDs applied for, amount paid on Application and the details of Member of Syndicate or Trading Member of the Stock Exchange where the Application was submitted.

All grievances relating to the ASBA process may be addressed to the Registrar to the Issue with a copy to either (a) the relevant Designated Branch of the SCSB where the Application Form was submitted by the ASBA Applicant, or (b) the concerned Member of the Syndicate and the relevant Designated Branch of the SCSB in the event of an Application submitted by an ASBA Applicant at any of the Syndicate ASBA Application Locations, giving full details such as name, address of Applicant, Application Form number, option applied for, number of NCDs applied for, amount blocked on Application.

Additionally, all grievances related to UPI process may be addressed to the Stock Exchange which shall be responsible for addressing investor grievances arising from applications submitted online through the app based/ web interface platform of the Stock Exchange or through its Trading Members. Further, in accordance with the Debt UPI Circular, the Designated Intermediaries shall be responsible for addressing any investor grievances arising from the Applications uploaded by them in respect of quantity, price or any other data entry or other errors made by them.

We estimate that the average time required by us or the Registrar to the Issue for the redressal of routine investor grievances will be three (3) Working Days from the date of receipt of the complaint. In case of non -routine complaints and complaints where external agencies are involved, we will seek to redress these complaints as expeditiously as possible

Registrar to the Issue



KFin Technologies Limited (formerly known as KFIN Technologies Private Limited)

Address: Selenium, Tower B, Plot No- 31 & 32, Financial District, Nanakramguda, Serilingampally, Hyderabad Rangareddi 500 032, Telangana, India

Tel: +91 40 6716 2222
Facsimile: +91 40 23431551
Email: chola.ncdipo@kfintech.com

Investor Grievance Email: einward.ris@kfintech.com

Website: www.kfintech.com Contact Person: M Murali Krishna SEBI Registration No.: INR000000221 CIN: L72400TG2017PLC117649

Compliance Officer of our Company

P. Sujatha is the Company Secretary and Compliance Officer of our Company for this Issue. The contact details of the Compliance Officer are as follows:

Address: Dare House, No. 2, N.S.C. Bose Road, Parrys, Chennai 600 001, Tamil Nadu, India

Tel: +91 44 4090 7172

Email: sujathap@chola.murugappa.com

Investors may contact the Registrar to the Issue or the Company Secretary and Compliance Officer in case of any pre-Issue or post-Issue related issues such as non-receipt of Allotment Advice, demat credit or refund orders.

Change in Auditors of our Company during the last three years

Except as disclosed below, there has been no changes in the statutory auditor of our Company:

Nan	ne of the Auditor	Address	Date of Appointment	Date of cessation if applicable	Date of Resignation if applicable	
M/s	Price Waterhouse LLP, Chartered Aaccountants	252, Veer Savarkar Marg, Shivaji Park, Dadar (West), Mumbai, 400 028, Maharashtra, India	July 30, 2021	-	-	
M/s	Sundaram & Srinivasan	#23, CP Ramaswamy Road, Alwarpet, Chennai 600 018, Tamil Nadu, India				
S.R.	. Batliboi and Associates	6 th Floor – "A" Block Tidel Park No. 4, Rajiv Gandhi Salai, Taramani Chennai – 600 113	July 27, 2017	-	July 30, 2021	

^{*}End of term as the first auditor of our Company at the seventh AGM

Auditor's Remarks or Emphasis of Matter by Auditors

Except as disclosed in "Risk Factors" and "Outstanding Litigations and Defaults", there are no reservations or qualifications or adverse remarks in the financial statements and financial position of our Company in the last three Fiscals and the nine month period ending December 31, 2022 immediately preceding this Draft Shelf Prospectus.

Trading

Debt securities issued by our Company, which are listed on BSE's and NSE's wholesale debt market are infrequently traded with limited or no volumes. Consequently, there has been no material fluctuation in prices or volumes of such listed debt securities.

Disclaimer statement from our Company, our Directors and the Lead Manager

Our Company, our Directors and the Lead Manager accepts no responsibility for statements made other than in this Draft Shelf Prospectus or in the advertisements or any other material issued by or at our Company's instance in connection with the Issue of the NCDs and anyone placing reliance on any other source of information including our Company's website, or any website of any affiliate of our Company would be doing so at their own risk. The Lead Manager accept no responsibility, save to the limited extent as provided in the Issue Agreement.

None among our Company or the Lead Manager or any Member of the Syndicate is liable for any failure in uploading the Application due to faults in any software/ hardware system or otherwise; the blocking of Application Amount in the ASBA Account on receipt of instructions from the Sponsor Bank on account of any errors, omissions or non-compliance by various parties involved in, or any other fault, malfunctioning or breakdown in, or otherwise, in the UPI Mechanism.

Investors who make an Application in the Issue will be required to confirm and will be deemed to have represented to our Company, the Lead Manager and their respective directors, officers, agents, affiliates, and representatives that they are eligible under all applicable laws, rules, regulations, guidelines and approvals to acquire the NCDs and will not issue, sell, pledge, or transfer the NCDs to any person who is not eligible under any applicable laws, rules, regulations, guidelines and approvals to acquire the NCDs. Our Company, the Lead Manager and their respective directors, officers, agents, affiliates, and representatives accept no responsibility or liability for advising any investor on whether such investor is eligible to acquire the NCDs being offered in the Issue.

Latest ALM statement

The following table describes the standalone ALM of our Company as on December 31, 2022:

INR Million	Over 1 Month	Over 2 Months	Over 3 Months	Over 3-6 Months	Over 6-12 Months	Over 1-3 Years	Over 3-5 Years	Over 5 Years	Total
Liabilities	1,101111	1,10110115	1,1011111	1/10114115	1/1011011	10015	2 0015	10015	
Borrowings	50,239.28	44,723.18	48,886.48	54,822.88	1,33,047.57	3,94,389.1	1,54,238.06	32,814.03	9,13,160.6
Other Liabilities	26 429 02	1 015 00	552 55	2 222 22	5,000,22	1 012 52	1 122 02	1 202 52	42 269 10
	26,438.92	1,815.98	553.55	3,333.32	5,908.33	1,913.52	1,122.03	1,282.53	42,368.19

INR Million	Over 1 Month	Over 2 Months	Over 3 Months	Over 3-6 Months	Over 6-12 Months	Over 1-3 Years	Over 3-5 Years	Over 5 Years	Total
Equity	WIGHT	Wioning	Williams	Months	Williams	1 cars	Tears	1 cars	
Equity	_	_	_	_	_	_	_	1,38,194.2	1,38,194.2
				_				3	3
Total									10,93,723.
	76,678.21	46,539.16	49,440.03	58,156.20	1,38,955.90	3,96,302.7	1,55,360.10	1,72,290.7	09
	ŕ	r	,	•		1		9	
Assets									
Cash & Bank									
Balances	29,199.97	8,992.78	16,626.75	8.02	3,811.77	-	-	15,323.41	73,962.70
Investments									
	40.00	170.73	419.86	67.87	500.30	4,195.24	2,429.17	5,842.59	13,665.76
Loans &									
Advances	47,447.50	36,851.95	32,373.50	94,300.38	1,50,330.85	3,96,534.4	1,22,127.56	1,04,320.1	9,84,286.3
						1		8	2
Fixed Assets									
	-	-	-	-	-	-	-	2,918.79	2,918.79
Other Assets									
	888.20	1,103.18	66.46	125.90	410.70	2,236.92	2,916.73	11,141.44	18,889.54
Total									1,09,372,3
	77,575.67	47,118.63	49,486.57	94,502.17	1,55,053.62	4,02,966.5	1,27,473.47	1,39,546.4	09
						6		1	
Mismatch							27,886.63	32,744.38	_
	897.46	579.47	46.54	36,345.97	16,097.72	6,663.86			
Cumulative								-	_
Mismatch	897.46	1,476.93	1,523.47	37,869.44	53,967.15	60,631.01	32,744.38	0.00	

Note: Basis unaudited provision return filed with RBI as on December 31, 2022.

REGULATIONS AND POLICIES

The following description is a summary of the important laws, regulations and policies that are applicable to our business. The information detailed below has been obtained from the various legislations, including rules and regulations promulgated by regulatory and statutory bodies, and the bye-laws of the respective local authorities that are available in the public domain. The regulations set out below may not be exhaustive and are merely intended to provide general information to the investors and are neither designed nor intended to substitute for professional legal advice. The statements below are based on the current provisions of Indian law and the judicial and administrative interpretations thereof, which are subject to change or modification by subsequent legislative, regulatory, statutory, administrative or judicial decisions.

In addition to the regulations and policies already specified in this Draft Shelf Prospectus, taxation statutes, the Information Technology Act 2000, various labour laws, environmental laws, corporate laws and other laws apply to us as they do to any other Indian company.

The RBI Act defines an NBFC as: (a) a financial institution which is a company; (b) a non-banking institution which is a company and which is in the principal business of receiving deposits, under any scheme or arrangement or in any other manner, or lending in any manner; or (c) such other non-banking institution or class of institutions, as the RBI may, with the previous approval of the Central Government and by notification in the Official Gazette, specify.

Any company which carries on the business of a non-banking financial institution as its principal business is to be treated as an NBFC. Since the term 'principal business' has not been defined in law, the RBI has clarified through a press release (Ref. No. 1998-99/1269) in 1999, that in order to identify a particular company as an NBFC, it will consider both the assets and the income pattern as evidenced from the last audited balance sheet of the company to decide its principal business. The company will be treated as an NBFC if its financial assets are more than 50% of its total assets (netted off by intangible assets) and income from financial assets should be more than 50% of the gross income. Both these tests are required to be satisfied as the determining factor for principal business of a company.

With effect from 1997, NBFCs were not permitted to commence or carry on the business of a non-banking financial institution without obtaining a certificate of registration ("CoR"). Further, with a view to imparting greater financial soundness and achieving the economies of scale in terms of efficiency of operations and higher managerial skills, RBI has raised the requirement of minimum net owned fund from ₹ 2.50 million to ₹ 20 million for the NBFC which commences business on or after April 21, 1999. Further, every NBFC is required to submit to the RBI a certificate, from its statutory auditor within one month from the date of finalization of the balance sheet and in any case not later than December 31st of that year, stating that it is engaged in the business of non-banking financial institution requiring it to hold a CoR.

Every NBFC is required to create a reserve fund and transfer thereto a sum not less than 20% of its net profit every year, as disclosed in the profit and loss account and before any dividend is declared. No appropriation can be made from such fund by the NBFC except for the purposes specified by the RBI from time to time and every such appropriation shall be reported to the RBI within 21 days from the date of such withdraw.

1. Regulation of systemically important NBFCs registered with the RBI

Systematically important NBFCs are primarily governed by the RBI Act, 1934 ("RBI Act"), Master Direction on Non-Banking Financial Company - Systemically Important Non-Deposit taking Company and Deposit taking Company (Reserve Bank) Directions, 2016 ("Master Directions") and the Non-Banking Financial Companies Acceptance of Public Deposits (Reserve Bank) Directions, 2016 ("Public Deposit Directions") in case the NBFC is permitted to accept public deposits. In addition to these regulations, NBFCs are also governed by various circulars, notifications, guidelines and directions issued by the RBI from time to time.

2. Types of NBFCs

NBFCs have been classified on the basis of the types of liabilities they access, types of activities they pursue and their perceived systemic importance.

Liabilities-based classification

NBFCs are classified on the basis of liabilities into two broad categories - a) deposit taking and b) non-deposit taking. Deposit taking NBFCs (NBFC - D) are subject to requirements of stricter capital adequacy, liquid assets maintenance, and exposure norms etc.

Further, in 2015, non-deposit taking NBFCs with asset size of Rs 5 billion and above were labelled as 'systemically important non-deposit taking NBFCs' (NBFC - ND - SI) and separate prudential regulations were made applicable to them.

Activity-based classification

As per the RBI circular dated February 22, 2019, it merged the three categories of NBFCs viz. Asset Finance Companies (AFCs), Loan Companies (LCs) and Investment Companies (ICs) into a new category called NBFC -

Investment and Credit Company (NBFC-ICC) with the below definition: "Investment and Credit Company - (NBFC-ICC)" means any company which is a financial institution carrying on as its principal business - asset finance, the providing of finance whether by making loans or advances or otherwise for any activity other than its own and the acquisition of securities; and is not any other category of NBFC as defined by RBI in any of its Master Directions. Within this broad categorization the different types of NBFCs are (a) investment and credit companies, (b) infrastructure finance companies, (c) infrastructure debt fund, (d) NBFC - micro finance institutions, (e) NBFC - factors, and (f) NBFC - non-operative financial holding company, (g) systemically important core investment companies and (h) mortgage guarantee companies.

Pursuant to the RBI circular dated February 22, 2019, our Company has been classified as NBFC-ICC.

3. Types of Activities that NBFCs are permitted to carry out

Although by definition, NBFCs are permitted to operate in similar sphere of activities as banks, there are a few important, key differences. The most important distinctions are:

- (i) an NBFC cannot accept deposits repayable on demand;
- (ii) NBFCs do not form part of the payment and settlement system and cannot issue cheques drawn on itself; and
- (iii) deposit insurance facility of Deposit Insurance and Credit Guarantee Corporation is not available to depositors of NBFCs, unlike in case of banks.

4. Regulatory Requirements of an NBFC under the RBI Act

Net Owned Fund

Section 45-IA of the RBI Act ("Section 45-IA") provides that to carry on the business of a NBFC, an entity would have to register as an NBFC with RBI and would be required to have a minimum net owned fund of ₹ 20 million, as RBI may, by notification in the Gazette, specify. For this purpose, the RBI Act has defined "net owned fund" to mean:

- (i) the aggregate of the paid-up equity capital and free reserves as disclosed in the latest balance sheet of the company, after deducting therefrom:
 - (a) accumulated balance of losses,
 - (b) deferred revenue expenditure; and
 - (c) other intangible assets; and
- (ii) further reduced by the amounts representing:
 - (a) investment by such companies in shares of (i) its subsidiaries, (ii) companies in the same group, (iii) other NBFCs, and
 - (b) the book value of debentures, bonds, outstanding loans and advances (including hire purchase and lease finance) made to, and deposits with (i) subsidiaries of such companies; and (ii) companies in the same group,

to the extent such amount exceeds 10% of (i) above.

Reserve Fund

In addition to the above, Section 45-IC of the RBI Act requires NBFCs to create a reserve fund and transfer therein a sum of not less than 20% of its net profits earned every year as disclosed in profit and loss account before declaration of dividend. Such a fund is to be created by every NBFC irrespective of whether it is a ND NBFC or not. Such sum cannot be appropriated by the NBFC except for the purpose as may be specified by the RBI from time to time and every such appropriation is required to be reported to the RBI within 21 days from the date of such withdrawal.

Further, in terms of the amendment of the Companies (Share Capital and Debentures) Rules, 2014 on August 16, 2019, NBFCs registered with RBI and HFCs registered with National Housing Bank are exempted from creation of debenture redemption reserve in case of public issue of debentures and privately placed debentures. However, listed NBFCs and HFCs shall on or before the April 30 in each year, invest or deposit, a sum which shall not be less than fifteen per cent, of the amount of its debentures maturing during the year ending on the March 31 of the next year in any one or more methods of investments or deposits as provided under Companies (Share Capital and Debentures) Rules, 2014, provided that the amount remaining invested or deposited, shall not at any time fall below fifteen percent of the amount of the debentures maturing during the year ending on March 31 of that year.

Maintenance of liquid assets

The RBI through notification dated January 31, 1998, as amended has prescribed that every NBFC shall invest and continue to invest in unencumbered approved securities valued at a price not exceeding the current market price of such securities an amount which shall, at the close of business on any day be not less than 10% in approved securities and the remaining in unencumbered term deposits in any scheduled commercial bank; the aggregate of which shall not be less than 15% of the public deposit outstanding at the last working day of the second preceding quarter.

NBFCs such as our Company, which do not accept public deposits, are subject to lesser degree of regulation as compared to a NBFC-D and are governed by the RBI's Master Directions.

An NBFC-ND is required to inform the RBI of any change in the address, telephone no's, etc. of its Registered Office, names and addresses of its directors/auditors, names and designations of its principal officers, the specimen signatures of its authorised signatories, within one month from the occurrence of such an event. Further, an NBFC-ND would need to ensure that its registration with the RBI remains current.

All NBFCs (whether accepting public deposits or not) having an asset base of ₹1,000 million or more or holding public deposits of ₹ 200 million lakhs or more (irrespective of asset size) as per their last audited balance sheet are required to comply with the RBI Guidelines for an Asset-Liability Management System.

5. Master Direction – Non-Banking Financial Company – Systemically Important Non-Deposit taking Company and Deposit taking Company (Reserve Bank) Directions, 2016 dated September 1, 2016, as amended (the "NBFC-ND-SI Directions")

The Master Directions are, *inter alia*, applicable to Systemically Important Non-Deposit taking Non-Banking Financial Company ("**NBFC-ND-SIs**") registered with the RBI under the provisions of the RBI Act.

The Master Directions which contain detailed directions on prudential norms for an NBFC-ND. The Master Directions, amongst other requirements prescribe guidelines regarding income recognition, asset classification, provisioning requirements, constitution of audit committee, capital adequacy requirements, and concentration of credit/investment.

Asset Classification

The Master Directions require that every NBFC (except NBFC-Micro Finance Institutions) shall after taking into account the degree of well-defined credit weaknesses and extent of dependence on collateral security for realization, classify its lease/hire purchase assets, loans and advances and any other forms of credit into the following classes:

- (i) Standard assets;
- (ii) Sub-standard assets;
- (iii) Doubtful assets; and
- (iv) Loss assets.

Further, such class of assets would not be entitled to be upgraded merely as a result of rescheduling, unless it satisfies the conditions required for such upgradation. Further, as per the Master Directions, the asset classification norms for NBFCs are given below:

- (i) A standard asset shall mean the asset in respect of which, no default in repayment of principal or payment of interest is perceived and which does not disclose any problem or carry more than normal risk attached to the business;
- (ii) A sub-standard asset shall mean (i) an asset that has been classified as NPA for a period not exceeding 12 months for the financial year ending March 31, 2018 and thereafter or (ii) an asset where the terms of the agreement regarding interest and/or principal have been renegotiated or rescheduled or restructured after commencement of operations, until the expiry of one year of satisfactory performance underthe renegotiated or rescheduled or restructured terms
- (iii) For all term loans, hire-purchase assets, lease assets and other assets, a doubtful asset shall mean an asset that has remained sub-standard for a period exceeding 12 months for the financial year ending March 31, 2018 and thereafter.
- (iv) Loss asset would mean:
 - (a) an asset which has been identified as loss asset by the applicable NBFC or its internal or external auditor or by the RBI during the inspection of the applicable NBFC, to the extent it is not written off by the applicable NBFC; and

- (b) an asset which is adversely affected by a potential threat of non-recoverability due to either erosion in the value of security or non-availability of security or due to any fraudulent act or omission on the part of the borrower.
- (v) Further, the Master Directions define NPA as:
 - (a) an asset, in respect of which, interest has remained overdue for a period of six months or more;
 - (b) a term loan inclusive of unpaid interest, when the instalment is overdue for a period of six months or more or on which interest amount remained overdue for a period of six months or more;
 - (c) a demand or call loan, which remained overdue for a period of six months or more from the date of demand or call or on which interest amount remained overdue for a period of six months or more;
 - (d) a bill which remains overdue for a period of six months or more;
 - (e) the interest in respect of a debt or the income on receivables under the head 'other current assets' in the nature of short term loans/advances, which facility remained overdue for a period of six months or more:
 - (f) any dues on account of sale of assets or services rendered or reimbursement of expenses incurred, which remained overdue for a period of six months or more;
 - (g) the lease rental and hire purchase instalment, which has become overdue for a period of twelve months or more;
 - respect of loans, advances and other credit facilities (including bills and discounted), outstanding under facilities purchased the balance the made available to accrued interest) the same borrower / beneficiary when any of the above credit facilities becomes non-performing asset

Provided that the period of 'six months or more' stipulated in sub-clauses (a) to (f) shall be 'five months or more' for the financial year ending March 31, 2016; 'four months or more' for the financial year ending March 31, 2017 and 'three months or more', for the financial year ending March 31, 2018 and thereafter.

Capital Adequacy Norms

Every NBFC shall maintain a minimum capital ratio consisting of Tier I capital and Tier II capital of not less than 15% of its aggregate risk weighted assets on balance sheet and of risk adjusted value of off-balance sheet items. The Tier I capital in respect of Applicable NBFCs, at any point of time, shall not be less than 10%.

Asset Liability Management

RBI has prescribed the 'Guidelines for Asset Liability Management ("ALM") System in relation to NBFCs', ("ALM Guidelines") that are applicable to all NBFCs through Guidelines on "Asset Liability Management (ALM) System for NBFCs" dated June 27, 2001 ("ALM Circular"). As per the ALM Circular, the applicable NBFCs with an asset base of ₹ 1,000 million, irrespective of whether they are accepting / holding public deposits or not, or holding public deposits of ₹ 200 million or more (irrespective of the asset size) as per their last audited balance sheet, are required to put in place an ALM system. The ALM Guidelines mainly address liquidity and interest rate risks. In case of structural liquidity, the negative gap (i.e. where outflows exceed inflows) in the 1 to 30/31 days' time-bucket should not exceed the prudential limit of 15% of cash outflows of each time-bucket and the cumulative gap of up to one year should not exceed 15% of the cumulative cash outflows of up to one year. In case these limits are exceeded, the measures proposed for bringing the gaps within the limit should be shown by a footnote in the relevant statement.

Pursuant to its circular dated November 4, 2019, the RBI has issued the 'Liquidity Risk Management Framework for Non-Banking Financial Companies and Core Investment Companies' (the "LRM Guidelines") in order to strengthen and raise the standard of the ALM framework applicable to NBFCs. The LRM Guidelines are required to be adhered to by all non-deposit taking NBFCs with asset size of ₹ 10,000 lakhs and above, systemically important Core Investment Companies and all deposit taking NBFCs (irrespective of their asset size). Further, all non-deposit taking NBFCs with asset size of ₹100 billion and above, and all deposit taking NBFCs irrespective of their asset size, are required to maintain a liquidity buffer in terms of liquidity coverage ratio by ensuring that they have sufficient high quality liquid asset ("HQLA") to survive any acute liquidity stress scenario lasting for 30 days. The stock of HQLA to be maintained by the NBFCs shall be minimum of 100% of total net cash outflows over the next 30 calendar days. The liquidity coverage ratio requirement shall be binding on NBFCs from December 1, 2020 with the minimum HQLAs to be held being 50% of the liquidity coverage ratio, progressively reaching up to the required level of 100% by December 1, 2024. All non-deposit taking NBFCs with asset size of ₹ 50 billion and above but less than ₹ 100 billion shall also maintain the required level of liquidity coverage ratio starting December 1, 2020 with the minimum

HQLAs to be held being 30% of the liquidity coverage ratio, progressively reaching up to the required level of 100% by December 1, 2024.

Fair Practices Code

The Master Directions prescribe a fair practices code that is required to be adhered to by NBFCs, and *inter alia*, includes the following:

- (i) Inclusion of necessary information affecting the interest of the borrower in the loan application form.
- (ii) Devising a mechanism to acknowledge receipt of loan applications and indicating a time frame within which such loan applications are to be disposed.
- (iii) Conveying, in writing, to the borrower in the vernacular language as understood by the borrower by means of sanction letter or otherwise, the amount of loan sanctioned along with the terms and conditions thereof. The acceptance of such terms and conditions should be kept on record by the NBFC.
- (iv) Giving notice to the borrower in the vernacular language as understood by the borrower of any change in the terms and conditions and ensuring that changes are effected only prospectively.
- (v) Refraining from interfering in the affairs of the borrowers except for the purposes provided in the terms and conditions of the loan agreement.
- (vi) Not resorting to undue harassment in the matter of recovery of loans.
- (vii) Lay down an appropriate grievance redressal mechanism for resolving disputes.
- (viii) Periodical review of the compliance of the fair practices code and the functioning of the grievances redressal mechanism at various levels of management, a consolidated report whereof may be submitted to the board of directors at regular intervals, as may be prescribed by it.

NBFCs shall constitute grievance redressal machinery as contained in RBI's circular on Grievance Redressal Mechanism, vide DNBS. CC. PD. No. 320/03.10. 01/2012-13 dated February 18, 2013 which states that at the operational level, all NBFCs shall display the name and contact details of the grievance redressal officer prominently at their branches/ places where business is transacted. The designated officer shall ensure that genuine grievances of customers are redressed promptly without involving any delay. It shall be clearly indicated that NBFCs' grievance redressal machinery shall also deal with the issue relating to services provided by the outsourced agency. Generally, a time limit of 30 (thirty) days may be given to the customers for preferring their complaints/ grievances. The grievance redressal procedure of the NBFC and the time frame fixed for responding to the complaints shall be placed on the NBFC's website.

Corporate Governance Guidelines

The Master Directions prescribed certain corporate governance norms required to be adhered to by NBFCs. The Master Directions, *inter alia*, provide for constitution of an audit committee, a nomination committee, an asset liability management committee and risk management committee and certain other norms in connection with disclosure, transparency and connected lending. Further, NBFCs with asset size of more than ₹500 billion in categories – investment and credit companies, infrastructure finance companies, micro finance institutions, factors and infrastructure debt funds are required to appoint a chief risk officer ("CRO") with clearly specified role and responsibilities. The CRO is required to function independently so as to ensure highest standards of risk management.

Norms for Excessive Interest Rates

The Master Directions directed all NBFCs to put in place appropriate internal principles and procedures in determining interest rates and processing and other charges. In addition to the aforesaid instruction, the Master Directions regulates the rates of interest charged by the NBFCs. These directions stipulate that the board of each NBFC is required to adopt an interest rate model taking into account the various relevant factors including cost of funds, margin and risk premium. The rate of interest and the approach for gradation of risk and the rationale for charging different rates of interest for different categories of borrowers are required to be disclosed to the borrowers in the application form and expressly communicated in the sanction letter. Further, this is also required to be made available on the NBFCs' website or published in newspapers and is required to be updated in the event of any change therein. Further, the rate of interest would have to be an annualized rate so that the borrower is aware of the exact rates that would be charged to the account.

KYC Guidelines

The RBI has issued a 'Master Direction on Know Your Customer (KYC) Direction' dated February 25, 2016, as amended, ("KYC Guidelines") and advised all regulated entities (including NBFCs) to adopt such guidelines with suitable modifications depending upon the activities undertaken by them and ensure that a proper policy framework

on KYC standards duly approved by the board of directors or any committee of the board of directors is put in place. The KYC policies are required to have certain key elements such as customer acceptance policy, customer identification procedures, monitoring of transactions and risk management. Persons authorised by NBFCs for collecting the deposits and their brokers/agents shall be fully compliant with the KYC Guidelines applicable to NBFC.

Monitoring of Frauds Directions

The RBI has issued a 'Master Direction on Monitoring of Frauds in NBFCs (Reserve Bank) Directions, 2016' dated September 29, 2016, as amended ("Monitoring of Frauds Directions") which are applicable to all deposit taking NBFCs and NBFC-ND-SIs, and requires them to put in place a reporting system for recording of frauds. All frauds are required to be reported to the RBI. Fraud reports are required to be submitted to the Central Fraud Monitoring Cell of the RBI in case amount of fraud is ₹ 10 million and above. In cases where the amount of fraud is less than ₹10 million, reports shall be sent to the regional office of the Department of Non-Banking Supervision of the RBI, under whose jurisdiction the registered office of the related entity falls. The amounts involved in frauds reported by the entity shall be disclosed in its balance sheet for the year of such reporting.

Returns Master Direction

The RBI has issued a 'Master Direction on Non-Banking Financial Company Returns (Reserve Bank) Directions, 2016' dated September 29, 2016 ("Returns Master Direction") which lists detailed instructions in relation to submission of returns prescribed by the RBI for various categories of NBFCs, including their periodicity, reporting time, due date, and the purpose of filing such returns.

Information Technology Framework

Reserve Bank of India has issued 'Master Direction - Information Technology Framework for the NBFC Sector' dated June 8, 2017 ("**TT Directions**"). The focus of the IT direction is on information technology governance, information technology policy, information and cyber security, information technology operations, information security audit, business continuity planning and information technology services outsourcing. These directions are categorized into two parts, those which are applicable to all NBFCs with asset size above ₹500 crores (considered as systemically important) and directions for NBFCs with asset size below ₹500 crores. The IT Directions, *inter alia*, mandate NBFCs to form an information technology strategy committee, to formulate an information technology policy, an information security policy and cyber security policy. The IT Directions also prescribe the time frame within which the mandated activities should be completed by the NBFC.

Directions on Managing Risks and Code of Conduct in Outsourcing of Financial Services by NBFCs dated November 9, 2017

The RBI has specified the activities and financial services that cannot be outsourced by NBFCs and provided the bases for deciding materiality of outsourcing. These directions lay down the regulatory and supervisory requirements and risk management practices to be adhered to by the NBFCs, including the adoption of a comprehensive outsourcing policy by the board of such NBFCs. The outsourcing of any activity by an NBFC does not diminish its obligations, and those of its board and senior management. Further, such NBFCs are required to have a robust grievance redress mechanism, which in no way shall be compromised on account of outsourcing.

Auditor's Report Directions

The RBI has issued a 'Master Direction on Non- Banking Financial Companies Auditor's Report (Reserve Bank) Directions, 2016' dated September 29, 2016 ("Auditor's Report Directions") which sets out disclosures that are to be included in every auditor's report on the accounts of an NBFC such as: (i) the validity of such NBFC's certificate of registration and whether the NBFC is entitled to continue to hold such certificate of registration in terms of its principal business criteria as of March 31 of the applicable year; and (ii) compliance with net owned fund requirements as laid down in the Master Directions.

Dividend Circular

The RBI has issued a circular on 'Declaration of Dividends by NBFCs' dated June 24, 2021 ("**Dividend Circular**") which specifies, inter alia, certain minimum prudential requirements (relating to its capital adequacy, net NPA and other criteria) for an NBFC to be eligible to declare dividend, the maximum permissible dividend payout ratio, the considerations to be taken into account by the board of directors of an NBFC while considering the proposal to declare dividend (such as supervisory findings of the RBI on divergence in classification and provisioning of NPAs, qualifications in the auditors' report to the financial statements, and long term growth plans) and the manner of reporting details of dividends declared. The Dividend Circular will be applicable to NBFCs for the declaration of dividends from the profits of the financial year ending March 31, 2022 and onwards

The Reserve Bank – Integrated Ombudsman Scheme, 2021 (the "Ombudsman Scheme") dated November 12, 2021

The RBI through its 'Statement on Developmental and Regulatory Policies' dated February 5, 2021, proposed the

integration of the Ombudsman Scheme for Non-Banking Financial Companies, 2018 with the Banking Ombudsman Scheme, 2006 and the Ombudsman Scheme for Digital Transactions, 2019 under the 'One Nation One Ombudsman' approach for grievance redressal and has done the same through the Ombudsman Scheme effective from November 12, 2021. This is intended to make the process of redressal of grievances easier by enabling the customers of the banks, NBFCs and non-bank issuers of prepaid payment instruments to register their complaints under the integrated scheme, with one centralized reference point.

The Ombudsman Scheme was introduced by the RBI with the object of enabling resolution of complaints in respect of certain services rendered by certain categories of NBFCs, to facilitate the satisfaction or settlement of such complaints, and matters connected therewith. Further, the RBI through its notification on Appointment of Internal Ombudsman by Non-Banking Financial Companies dated November 15, 2021 has established the office of Internal Ombudsman for NBFCs along with its roles and responsibilities.

The Ombudsman Scheme, *inter alia*, establishes the office of the ombudsman, specifies the procedure for the redressal of grievances and the mechanism for appeals against the awards passed by the ombudsman.

Appointment of Internal Ombudsman by Non-Banking Financial Companies dated November 15, 2021

The RBI notification requires the appointment of internal ombudsman by NBFCs fulfilling the following criteria as on the date of the circular: (a) Deposit-taking NBFCs (NBFCs-D) with 10 or more branches. (b) Non-Deposit taking NBFCs (NBFCs-ND) with asset size of ₹ 50 billion and above and having public customer interface. NBFCs are required to internally escalate all complaints that are partly or wholly rejected by the NBFC's internal grievance redress mechanism to the internal ombudsman for a final decision within a period of three weeks from the date of receipt of the complaint. Thereafter, the internal ombudsman and the NBFC are required to ensure that the final decision is communicated to the complainant within 30 days from the date of receipt of the complaint by the NBFC. In case any complaint is fully or partly rejected even after examination by the internal ombudsman, the NBFC is necessitated to advise to the complainant as part of the reply of the customer's option to approach the RBI Ombudsman for redress (if the complaint falls under the RBI Ombudsman mechanism) along with complete details.

Anti-Money Laundering

The Prevention of Money Laundering Act, 2002 ("PMLA") was enacted to prevent money-laundering and to provide for confiscation of property derived from or involved in, money-laundering and for matters connected therewith or incidental thereto. Section 12 of the PMLA inter alia casts certain obligations on reporting entities (as defined under the PMLA) in relation to preservation of records and reporting of transactions. The Government of India under PMLA has issued the Prevention of Money-laundering (Maintenance of Records) Rules, 2005, as amended ("PML Rules"). PMLA & PML Rules extends to all banking companies and financial institutions, including NBFCs and intermediaries.

Further the KYC Guidelines ensure that a proper policy frame work for the PMLA and PML Rules is put in place. Pursuant to the provisions of PMLA, PML Rules and the RBI direction, all NBFCs are advised to appoint a principal officer for internal reporting / reporting to Financial Intelligence Unit − India (FIU-IND) of suspicious transactions and cash transactions and to maintain a system of proper record (i) all cash transactions of value of more than ₹1 million - or its equivalent in foreign currency; (ii) all series of cash transactions integrally connected to each other which have been valued below ₹1 million or its equivalent in foreign currency, where such series of transactions have taken place within a month and the aggregate value of such transaction exceeds ₹1 million; (iii) all transactions involving receipts by non-profit organisations of value more than ₹1 million, or its equivalent in foreign currency; (iv) all cash transactions where forged or counterfeit transactions. The NBFCs shall also appoint a designated director who shall be responsible for ensuring overall compliance as required under the PMLA and the PML Rules.

Additionally, NBFCs should ensure that records pertaining to the identification of their customers and their address are obtained while opening the account and during the course of business relationship, and that the same are properly preserved for at least five years after the business relationship is ended. Also, NBFCs should maintain all necessary records of transactions with the customers, both domestic and international, for at least five years from the date of transaction. The identification records and transaction data is to be made available to the competent authorities upon request.

Master Circular on Prudential Norms

The RBI, pursuant to its 'Master Circular on Prudential Norms on Income Recognition, Asset Classification and Provisioning Pertaining to Advances' issued on October 1, 2021 ("Master Circular on Prudential Norms"), classifies NPAs into (i) standard assets; (ii) doubtful assets; and (iii) loss assets. The circular also specifies provisioning requirements specific to the classification of the assets. The Master Circular on Prudential Norms also lays down guidelines for classification of assets. It also urges the banks to ensure that while granting loans and advances, realistic repayment schedules may be fixed on the basis of cash flows with borrowers. Further, the Master Circular on Prudential Norms states that policy of income recognition should be objective and based on record of recovery rather than on any

subjective considerations. Similarly, the classification of assets of banks has to be done based on objective criteria which would ensure a uniform and consistent application of the norms.

RBI further issued 'Prudential norms on Income Recognition, Asset Classification and Provisioning pertaining to Advances – Clarifications' on November 12, 2021, read with its clarifications dated February 15, 2022, with a view to ensuring uniformity in the implementation of income recognition, asset classification and provisioning norms across all lending institutions. The circular, amongst other matters, requires borrower accounts to be flagged as overdue by lending institutions as part of their day-end processes for the due date, irrespective of the time of running such processes. Similarly, classification of borrower accounts as special mention accounts ("SMA") as well as NPA is required to be undertaken as part of day-end processes for the relevant date, such that the date of SMA/ NPA shall reflect the asset classification status of an account at the day-end of that calendar date. The circular clarifies that the SMA classification requirement for borrower accounts is applicable to all loans, including retail loans, irrespective of size of exposure of the lending institution. Further, the circular provides that upgradation of accounts classified as NPAs may be upgraded to 'standard' only if the entire arrears of interest and principal are paid by the borrower, as opposed to such upgradation being undertaken upon payment of only interest overdues.

The clarifications were made applicable immediately from the date of circular except for the instructions related to specification of due date / repayment date which were made applicable from December 31, 2021 and instructions related to non-performing assets classification in case of interest payments and customer education which will be applicable from March 31, 2022 onwards.

Guidelines on Risk-based Internal Audit ("RBIA") System for Select NBFCs and Urban Co-operative Banks (the "RBIA Guidelines")

RBIA for non-deposit taking NBFCs with an asset size of ₹50 billion and above (the "RBIA Applicable NBFCs"), was mandated by the RBI through its notification dated February 3, 2021 bearing reference number DoS.CO.PPG./SEC.05/11.01.005/2020-21. Under the RBIA Guidelines, RBIA Applicable NBFCs are required to implement the RBIA framework by March 31, 2022. The RBIA Guidelines, inter alia, are intended to enhance the efficacy of internal audit systems and contribute to the overall improvement of governance, risk management and control processes followed by RBIA Applicable NBFCs. Under the RBIA Guidelines, the board of directors of the RBIA Applicable NBFC must approve a policy clearly documenting the purpose, authority, and responsibility of the internal audit activity, with a clear demarcation of the role and expectations from risk management function and the RBIA function. It's also mandated that the policy be reviewed periodically, and that the internal audit function not be outsourced. Further, the RBIA Guidelines also require that the risk assessment of business and other functions of RBIA Applicable NBFCs should be conducted at least on an annual basis.

Master Circular dated January 5, 2022 on Bank Finance to Non- Banking Financial Companies

The circular lays down RBI's regulatory policy regarding financing of NBFCs by banks. The circular specifies, inter alia, certain guidelines for bank finance to NBFCs registered with RBI and bank finance to NBFCs not requiring registration. The circular further specifies activities which are not eligible for bank credits (such as certain bills discounted/rediscounted by NBFCs, investments of NBFCs both of current and long-term nature and unsecured loans by NBFCs to any company) and other prohibitions on bank finance to NBFCs. The aforesaid circular also prescribes the prudential ceilings for exposure of banks to NBFCs

6. Guidelines on Securitization of Standard Assets

The RBI through its master direction dated September 1, 2016, provided the guidelines on securitization of standard assets. Further, the guidelines provides that loans can only be assigned or securitized if the NBFC has held them in their books for a specified minimum period. The guidelines also provide a mandatory retention requirement for securitization and assignment transactions. However, to ease the liquidity for NBFCs, the RBI pursuant to the circular dated November 29, 2018, relaxed the Minimum Holding Period (MHP) requirement for originating NBFCs, in respect of loans of original maturity above 5 years, to receipt of repayment of six monthly instalments or two quarterly instalments (as applicable). The said dispensation was initially applicable till six months from the date of issuance of the circular. However, the RBI vide its circular dated May 29, 2019 had extended the dispensation till December 31, 2019, and subsequently vide its circular dated December 31, 2019 has extended the dispensation till June 30, 2020.

Certain requirements are to be met by the originating NBFCs on transactions involving transfer of assets through direct assignment of cash flows and the underlying securities. NBFCs can transfer a single standard asset or a part of such asset or a portfolio of such assets to financial entities through an assignment deed with the exception of (i) revolving credit facilities (e.g., credit card receivables); (ii) assets purchased from other entities; (iii) assets with bullet repayment of both principal and interest. However, these guidelines shall not apply to: (i) transfer of loan accounts of borrowers by an NBFC to other NBFCs/ FIs /banks and vice versa, at the request/ instance of borrower; (ii) trading in bonds; (iii) sale of entire portfolio of assets consequent upon a decision to exit the line of business completely. Such a decision shall have the approval of board of directors of the NBFC; (iv) consortium and syndication arrangements; (v) any other arrangement/ transactions, specifically exempted by the Reserve Bank of India.

In order to limit the extent of effective control of transferred assets by the seller in the case of direct assignment transactions, NBFCs shall not have any re-purchase agreement including through clean-up calls on the transferred assets.

Master Direction - Reserve Bank of India (Securitisation of Standard Assets) Directions, 2021

These directions are applicable to securitisation transactions undertaken subsequent to the issue of these directions. These are applicable to all transactions involving securitisation of standard assets involving Scheduled Commercial Banks, All India Term Financial Institutions, Small Finance Banks, Non-Banking Financial Companies (NBFCs) and Housing Finance Companies (HFCs). The directions provide a negative list i.e., list of the assets that cannot be securitised. The directions specify a minimum ticket size of Rs. 1 crore for issuance of securitisation notes. In the directions, RBI has the Minimum Retention Requirement (MRR) for different asset classes. For underlying loans with original maturity of 24 months or less, the MRR will be 5 per cent of the book value of the loans being securitised. For those with original maturity of more than 24 months as well as loans with bullet repayments, the MRR shall be 10 per cent of the book value of the loans being securitised. In the case of residential mortgage-backed securities, the MRR for the originator shall be 5 per cent of the book value of the loans being securitised, irrespective of the original maturity.

7. External Commercial Borrowings (ECB) Policy

The Reserve Bank of India has through the 'Master Direction on External Commercial Borrowings, Trade Credits and Structured Obligations' dated March 26, 2019 (the "ECB Policy"), notified the external commercial borrowings framework. Few of the changes as per the ECB Policy are, NBFCs, being eligible entities to receive FDI, are permitted to raise ECB up to USD 750 million or equivalent in a financial year under the automatic route and exceeding USD 750 million or equivalent in a financial year under the approval route and the eligible borrowers have been expanded to include all entities eligible to receive FDI. Vide RBI Notification No. FEMA. 3(R)(3)/2022-RB, dated 28.07.2022, the automatic route limit stands temporarily increased from USD 750 million or equivalent to USD 1.5 billion or equivalent. This relaxation was available for ECBs raised till December 31, 2022.

The ECB Policy, *inter alia*, provides for various aspects of ECB transactions, including eligible borrowers, recognised lenders, route of the ECB, minimum average maturity period, all-in-cost ceiling per annum.

8. Revised Regulatory Framework for NBFCs- Scale Based Classification

The RBI on October 22, 2021 put in place a revised regulatory framework for NBFCs ("**SBR Framework**") which are effective from October 1, 2022 read with the detailed guidelines put in place by the RBI in its circular dated April 19, 2022. The SBR Framework for NBFCs contemplates the following layers of NBFCs:

- (i) Base Layer: The Base Layer shall comprise of (a) non-deposit taking NBFCs below the asset size of ₹10 billion crore and (b) NBFCs undertaking the following activities- (i) NBFC-Peer to Peer Lending Platform (NBFC-P2P), (ii) NBFC-Account Aggregator (NBFC-AA), (iii) Non-Operative Financial Holding Company (NOFHC) and (iv) NBFCs not availing public funds and not having any customer interface.
- (ii) **Middle Layer:** The Middle Layer shall consist of (a) all deposit taking NBFCs (NBFC-Ds), irrespective of asset size, (b) non-deposit taking NBFCs with asset size of ₹1000 crore and above and (c) NBFCs undertaking the following activities (i) Standalone Primary Dealers (SPDs), (ii) Infrastructure Debt Fund Non-Banking Financial Companies (IDF-NBFCs), (iii) Core Investment Companies (CICs), (iv) Housing Finance Companies (HFCs) and (v) Infrastructure Finance Companies (NBFC-IFCs).
- (iii) **Upper Layer:** The Upper Layer shall comprise of those NBFCs which are specifically identified by the Reserve Bank as warranting enhanced regulatory requirement based on a set of parameters and scoring methodology. The top ten eligible NBFCs in terms of their asset size shall always reside in the upper layer, irrespective of any other factor. Further, the RBI, pursuant to its circular dated June 6, 2022, put in place provisioning norms in respect of 'standard' assets for NBFCs for the upper layer at certain specified rates.
- (iv) **Top Layer**: The Top Layer will ideally remain empty. This layer can get populated if the Reserve Bank is of the opinion that there is a substantial increase in the potential systemic risk from specific NBFCs in the Upper Layer.

The SBR Framework also prescribes specific regulatory changes for each of the different layers in the regulatory structure, that is, capital guidelines, prudential guidelines, governance guidelines and the transition path. Further, the RBI, pursuant to its circular dated April 19, 2022 also prescribed certain additional disclosure requirements to be made by NBFCs in their financial statements, applicable for annual financial statements for the year ending March 31, 2023 onwards. Further, our Company has been identified as NBFC-UL.

9. Loans and Advances - Regulatory Restrictions - NBFCs, dated April 19, 2022, as amended

The RBI introduced certain regulatory restrictions on lending in respect of NBFCs placed in different layers. The regulation states Loans and advances to Directors - Unless sanctioned by the Board of Directors/Committee of Directors, NBFCs shall not grant loans and advances aggregating 50 million and above to their directors (including the Chairman/Managing Director) or relatives of directors: (a) any firm in which any of their directors or their relatives is interested as a partner, manager, employee or guarantor, (b) any firm in which any of their directors or their relatives is interested as a partner, manager, employee or guarantor, (c) any company in which any of their directors, or their relatives is interested as a major shareholder, director, manager, employee or guarantor with respect to directors and separate set of guidelines for the advances to senior officers to the NBFCs, to the real estate sector and base layer guidelines.

10. RBI notification - Compliance Function and Role of Chief Compliance Officer (CCO) - NBFCs dated April 11, 2022, as amended

The NBFC-UL and NBFC-ML shall have an independent Compliance Function and a Chief Compliance Officer (CCO) latest by April 1, 2023 and October 1, 2023, respectively. The Board/Audit Committee (Board committee) shall ensure that an appropriate Compliance Policy is put in place and implemented. The Senior Management shall carry out an exercise, at least once a year, to identify and assess the major compliance risk facing the NBFC and formulate plans to manage it.

11. Registration of Factors (Reserve Bank) Regulations, 2022

The RBI on January 14, 2022 under section 3 read with section 31A of the Factoring Regulations, 2011 put in place a regulatory framework pertaining to the manner of granting certificate of registration to the companies which propose to do factoring business.

Law applicable to our Subsidiaries

In addition to the above, our Subsidiaries, are subject to various, laws, regulations and policies. Our Subsidiary, Cholamandalam Securities Limited, amongst other things, provides stock broking and depository participant services. The laws applicable to Cholamandalam Securities Limited, *inter alia*, include the SEBI (Stock Brokers) Regulations, 1992, SEBI (Intermediaries) Regulations, 2008, SEBI Master Circular for Stock Brokers dated June 1, 2018, SEBI (Research Analysts) Regulations, 2014 and Securities and Exchange Board of India (Depositories and Participants) Regulations, 2018.

Further, our Subsidiaries, Cholamandalam Home Finance Limited and Cholamandalam Securities Limited are registered as corporate agents with the IRDAI. The laws applicable to Cholamandalam Home Finance Limited and Cholamandalam Securities Limited as registered corporate agents include, *inter alia*, Insurance Act, 1938 and the Insurance Regulatory and Development Authority of India (Registration of Corporate Agents) Regulations, 2015.

PROVISIONS OF ARTICLES OF ASSOCIATION

Constitution

Table 'F' excluded Company to be governed by these Articles

The Regulations contained in the Table marked 'F' in Schedule I to the Companies Act, 2013 shall apply to the Company, except to the extent they are in conflict with the Articles set out hereunder.

The Regulations for the management of the Company and for the observance by the members thereto and their representatives, shall, subject to any exercise of the statutory powers of the Company with reference to the deletion or alteration of or addition to its Regulations by resolution as prescribed or permitted by the Companies Act, 2013, be such as are contained in these Articles.

Definitions and Interpretation: In these Articles — $\,$

"The Act" "The Act" means the Companies Act, 2013 or any statutory modification or re-enactment

thereof for the time being in force and the term shall be deemed to refer to the applicable section thereof which is relatable to the relevant Article in which the said term appears in

these Articles and any previous Company law, so far as may be applicable.

"Articles" or Regulations shall mean the Articles of Association of the Company as now

framed or as altered from time to time.

"Beneficial Owner" shall mean the beneficial owner as defined in Clause (a) of Sub-

Section (1) of Section 2 of the Depositories Act, 1996 as amended from time to time.

"Board of Directors" or "Board" "Board of Directors" or "Board", means the collective body of the Directors of the

Company.

"Body Corporate" or "Corporation" "Body Corporate" or "Corporation" includes a Company incorporated outside India but

does not include,

(1) a Cooperative Society registered under any law relating to Co-operative Societies,

(2) any other body corporate which the Central Government may by notification in the

Official Gazette specify in that behalf.

"Chairman" means Chairman of the Board from time to time.

"Committee" means a Committee of Directors constituted by the Board.

"The Company" or "This Company" means Cholamandalam Investment and Finance

Company Limited.

"Depository" shall mean a Depository as defined under Clause (e) of sub-section (1) of

Section (2) of the Depositories Act, 1996.

"Depositories Act, 1996" means and shall include any statutory modification or re-

enactment thereof and shall include all Rules and regulations made thereunder.

"Director" means a Director appointed to the Board.

"Dividend" "Dividend" includes any interim dividend.

"Document" includes summons, notice, requisition, order, declaration, form and register,

whether issued, sent or kept in pursuance of the Act or under any other law for the time

being in force or otherwise, maintained on paper or in electronic form.

"Executor" or "Administrator" "Executor" or "Administrator" means a person who has obtained probate or Letter of

Administration, as the case may be, from a competent Court, and shall also include the holder of a Succession certificate authorising the holder thereof to negotiate or transfer the share or shares of the deceased members, and shall also include the holder of a

certificate granted by the Administrator-General of any State in India.

"Independent Director" in relation to the Company, means a Director other than a

Managing Director or a Whole-time Director or a Nominee Director appointed to the

Board subject to the fulfilment of the criteria prescribed under Section 149(6) of the Act and Listing Regulations or such other regulation for the time being in force.

"In writing"

"In writing" means and includes printing, typewriting and any other usual substitutes for writing in electronic mode or otherwise.

"Key Managerial Personnel"

"Key Managerial Personnel" means-

- (i) the Chief Executive Officer or the Managing Director or the Manager;
- (ii) the Company Secretary;
- (iii) the Whole-time Director;
- (iv) the Chief Financial Officer; and
- (v) such other officer as may be prescribed by the Act or the Rules;

"Listing Regulations"

"Listing Regulations" shall mean SEBI (Listing Obligations and Disclosure Requirements) Regulations, 2015.

"Member"

"Member" means every person whose name is entered in the Register of Members from time to time, as the holder of the shares of the Company and includes every person holding shares of the Company and whose name is entered as a beneficial owner in the records of a Depository.

"Memorandum"

"Memorandum" means the Memorandum of Association of the Company (as amended from time to time).

"Month"

"Month" shall mean a calendar month.

"Managing Director"

"Managing Director" means a Director who, by virtue of these Articles or an agreement with the Company or a resolution passed in its General Meeting, or by its Board of Directors, is entrusted with substantial powers of management of the affairs of the Company and includes a Director occupying the position of Managing Director, by whatever name called.

"Manager"

"Manager" means an individual who, subject to the superintendence, control and direction of the Board of Directors, has the management of the whole, or substantially the whole, of the affairs of the Company, and includes a Director or any other person occupying the position of a Manager, by whatever name called, whether under a contract of service or not;

"Office"

"Office" means the registered office for the time being of the Company.

"Paid-up"

"Paid-up" shall include credited as fully paid-up.

"Person"

"Person" shall include individuals, bodies corporate (wherever incorporated), unincorporated associations and partnerships, (including limited partnerships) wherever formed or organised.

These presents or Articles or Regulations

'These presents' or 'Articles' or 'Regulations' shall mean these Articles of Association as now framed or altered from time to time and shall include the Memorandum where the context so requires.

The Register of Members

'The Register of Members' means the Register of Members to be maintained pursuant to Section 88 of the Act.

"Rules"

"Rules" means any rule made pursuant to section 469 of the Act or such other provisions pursuant to which the Central Government is empowered to make Rules, and shall include such Rules as may be amended from time to time.

"Seal"

"Seal" means the common seal of the Company.

"SEBI"

"SEBI" means Securities and Exchange Board of India

"Share"

"Share" means a share in the share capital of the Company and includes stock.

"Shareholders"

"Shareholders" means persons who holds shares of the Company from time to time.

"Special Resolution"

"Special Resolution" means special resolution as stated in Section 114 of the Act.

"Tribunal"

"Tribunal" means the National Company Law Tribunal constituted under Section 408 of the Act.

"Vice Chairman"

"Vice Chairman" means the Vice Chairman of the Board from time to time.

"Whole-time Director"

"Whole-time Director" includes a Director in whole time employment of the Company.

"Number"

Words importing the singular shall include the plural and plural shall include the singular

"Gender"

Words importing the masculine gender shall include the feminine gender and vice versa.

Expressions in the Articles to bear the same meaning as in the Act

Unless the context otherwise requires, words or expressions contained in these Articles shall bear the same meaning as in the Act or the Rules or any statutory modification thereof in force at the date at which these Regulations become binding on the Company. In case any word is not defined in these Articles such words or expressions shall bear the meaning as defined in the Act or the Rules as amended from time to time. In case any word or expression is not defined in the Act but defined in the Securities Contracts (Regulation) Act, 1956 (42 of 1956) or the Securities and Exchange Board of India Act, 1992 (15 of 1992) or the Depositories Act, 1996 (22 of 1996) such words shall have the meaning respectively assigned to it in those Acts as amended from time to time. In case any word or expression is not defined any of the above acts such words or expressions shall have the meaning respectively assigned to it in General Clauses Act, 1897 as amended from time to time.

Statutes or Regulations specifically referred to in these Articles shall include any statutory modifications made thereof from time to time.

Marginal notes

The marginal notes hereto are inserted for convenience and shall not affect the construction hereof and in these presents, unless there be something in the subject or context inconsistent therewith.

Share capital and variation of rights

Capital Clause

The Authorized Capital of the Company shall be as per Clause V of its Memorandum of Association.

Shares under control of Board

Subject to the provisions of the Act and these Articles, the shares in the capital of the Company shall be under the control of the Board who may issue, allot or otherwise dispose of the same or any of them to such persons, in such proportion and on such terms and conditions and either at a premium, at par or any other manner and at such time as they may from time to time think fit.

Board may allot shares otherwise than for cash

Subject to the provisions of the Act and these Articles, the Board may issue and allot shares in the capital of the Company on payment or part payment for any property or assets of any kind whatsoever sold or transferred, goods or machinery supplied or for services rendered or to be rendered to the Company in the acquisition and / or conduct of its business and any shares which may be so allotted may be issued as fully paid-up or partly paid-up otherwise than for cash, and if so issued, shall be deemed to be fully paid-up or partly paid-up shares, as the case may be.

Kinds of Share Capital

The Company may issue the following kinds of shares in accordance with these Articles, the Act, the Rules and other applicable laws:

- (a) Equity share capital:
 - (i) with voting rights; and / or
 - (ii) with differential rights as to dividend, voting or
- (b) otherwise in accordance with the Rules; and
- (c) Preference share capital.

Further issue of share capital

The Board or the Company, as the case may be, may, in accordance with the Act and the Rules, issue further shares to -

- (a) persons who, on the date of offer, are holders of equity shares of the Company; such offer shall be deemed to include a right exercisable by the person concerned to renounce the shares offered to him or any of them in favour of any other person; or
- (b) employees under any scheme / plan of employees' stock option subject to approval of shareholders by a special resolution; or
- (c) any persons, whether or not those persons include the persons referred to in clause (a) or clause (b) above subject to approval of shareholders by a special resolution.

Mode of further issue of shares

A further issue of shares may be made in any manner whatsoever as the Board may determine including by way of rights issue, preferential offer or private placement or any other mode, subject to and in accordance with the Act and the Rules.

Power to issue redeemable preference shares

Subject to the provisions of the Act, the Board shall have the power to issue or re-issue preference shares of one or more classes which are liable to be redeemed, or converted to equity shares, on such terms and conditions and in such manner as determined by the Board in accordance with the Act. Such preference shares shall be redeemable in accordance with the Act and the Rules made thereunder.

Issue of further shares not to affect rights of existing members

The rights conferred upon the holders of the shares of any class issued with preferred or other rights shall not, unless otherwise expressly provided by the terms of issue of the shares of that class, be deemed to be varied by the creation or issue of further shares ranking pari passu therewith.

Variation of members' rights

If at any time the share capital is divided into different classes of shares, the rights attached to any class (unless otherwise provided by the terms of issue of the shares of that class) may, subject to the provisions of the Act, and whether or not the Company is being wound up, be varied with the consent in writing, of the holders of three-fourths of the issued shares of that class or with the sanction of a special resolution passed at a separate meeting of the holders of the shares of that class or in such other manner as may be prescribed by the Act and the Rules.

Power to pay commission in connection with securities issued

The Company may exercise the powers to pay commission to any person for subscription of securities issued, conferred by section 40(6) of the Act read with Rules made thereunder, provided that the rate percent or the amount of the commission paid or agreed to be paid shall be in accordance with the provisions of the Act and the Rules and shall be disclosed in the manner required therein.

Rate of commission in accordance with Rules

The rate or amount of the commission shall not exceed the rate or amount prescribed in Rules made under section 40(6) of the Act.

Mode of payment of commission

The commission may be satisfied by the payment of cash or the allotment of fully or partly paid shares or partly in one way and partly in the other.

Issue of certificate

Every person whose name is entered as a member in the Register of Members shall be entitled to receive within 60 days after allotment or within 30 days from the date of receipt by the Company of the application for the registration of transfer or transmission or split within such other period as the conditions of issue shall provide -

- (a) one certificate for all his shares without payment of any charges; or
- (b) several certificates, each for one or more of his shares, upon payment of fee of twenty rupees for each certificate after the first.

Certificate to bear seal

Every certificate shall be under the seal and shall specify the shares to which it relates and the amount paid-up thereon.

Acceptance of shares

An application signed by or on behalf of the applicant for shares in the Company, followed by an allotment of any shares therein, shall be acceptance of shares within the meaning of these Articles and every person who thus or otherwise accepts any shares and whose name is on the Register shall for the purpose of these Articles be a member.

One certificate for shares held jointly

In respect of any share or shares held jointly by several persons, the Company shall not be bound to issue more than one certificate, and delivery of a certificate for a share to one of several joint holders shall be sufficient delivery to all such holders.

Company entitled to Dematerialize its

Notwithstanding anything contained in these Articles, the Company shall be entitled to dematerialise its existing shares, debentures and other securities, rematerialise its existing shares, debentures and other securities held in a Depository and/or offer further shares, debentures and other securities in dematerialized form pursuant to Depositories Act, 1996 and Rules framed there under.

Notwithstanding anything contained elsewhere in these Articles, where any shares/other securities of the Company are either issued or held in dematerialised form, the rights and obligations of all parties concerned and all matters connected therewith or incidental thereto, shall be governed by the provisions of the Depositories Act, 1996 and/or by the provisions of any other applicable law in force from time to time.

Option to receive share certificate or hold shares with Depository

A person subscribing to shares offered by the Company shall have the option either to receive certificates for such shares or hold the shares in a dematerialised form with a Depository. Where a person opts to hold any share with the Depository, the Company shall intimate such Depository the details of allotment of the share to enable the Depository to enter in its records the name of such person as the beneficial owner.

Issue of new certificate in place of one defaced, lost or destroyed

If any share certificate be worn out, defaced, mutilated or torn or if there be no further space on the back for endorsement of transfer, then upon production and surrender thereof to the Company, a new certificate may be issued in lieu thereof, and if any certificate is lost or destroyed then upon proof thereof to the satisfaction of the Company and on execution of such indemnity as the Company deems adequate, a new certificate in lieu thereof shall be given. Every certificate under this Article may be issued on payment of twenty rupees for each certificate or such amount as may be fixed by the Board.

Splitting and consolidation of share certificates

Any person (whether the registered holder of the shares or not) being in possession of any shares certificates for the time being may surrender the said share certificate or certificates to the Company and apply to the Company for the issue of two or more fresh share certificates comprising the same shares, bearing the same distinctive numbers comprised in the said certificate and in such separate lots as he may desire in lieu of such share certificate so surrendered or for the consolidation of the shares comprised in such surrendered certificates into one certificate and the Board shall issue one or more such certificates as the case may be in the name of the person or persons in whose name the original certificate or certificates stood and the new certificate so issued upon payment of fee of twenty rupees for each certificate shall be delivered to the person who surrendered the original certificate or to his order

Where any shares under the powers in that behalf therein contained are sold by the Board and the certificate thereof has not been delivered up to the Company the former holder of the said shares, the Board may issue a new certificate for such shares distinguishing it in such manner as they think fit from the certificate not so delivered up.

Company not to recognise shares held in trust by any person

Except as required by law, no person shall be recognised by the Company as holding any share upon any trust and the Company shall not be bound by, or be compelled in any way to recognise (even when having notice thereof) any equitable, contingent, future or partial interest in any share, or any interest in any fractional part of a share, or (except only as by these Regulations or by law otherwise provided) any other rights in respect of any share except an absolute right to the entirety thereof in the registered holder.

Provisions as to issue of certificates to apply mutatis mutandis to debentures etc.

The provisions of the foregoing Articles relating to issue of certificates shall mutatis mutandis apply to issue of certificates for any other securities of the Company including debentures (except where the Act otherwise requires).

Alteration of capital

Power to alter share capital

Subject to the provisions of the Act, the Company may -

- increase the share capital by such sum, to be divided into shares of such amount as it thinks expedient;
- (b) consolidate and divide all or any of its share capital into shares of larger amount than its existing shares:
- (c) convert all or any of its fully paid-up shares into stock, and reconvert that stock into fully paid-up shares of any denomination;
- (d) sub-divide its existing shares or any of them into shares of smaller amount than is fixed by the Memorandum so however, that in the subdivision the proportion between the amount paid and the amount,

if any, unpaid on each reduced shares shall be the same as it was in the case of the shares from which the reduced share is derived;

Provided that the resolution whereby any share is sub-divided may determine that, as between the holders of the shares resulting from such sub-division one or more of such shares shall have some preference or special advantage as regards the dividend, capital or otherwise over or as compared with the others.

(e) cancel any shares which, at the date of the passing of the resolution, have not been taken or agreed to be taken by any person and diminish the amount of its share capital by the amount of the shares so cancelled.

Provided that any consolidation and division which results in changes in the voting percentage of members shall require applicable approvals under the Act;

Where shares are converted into stock, the holders of stock may transfer the same or any part thereof in the same manner as, and subject to the same Articles under which, the shares from which the stock arose might before the conversion have been transferred, or

Provided that the Board may, from time to time, fix the minimum amount of stock transferable and restrict or forbid the transfer of fractions of that minimum, so, however, that such minimum shall not exceed the nominal amount of the shares from which the stock arose:

The holders of stock shall, according to the amount of stock held by them, have the same rights, privileges and advantages as regards dividends, voting at meetings of the Company, and other matters, as if they held the shares from which the stock arose; but no such privilege or advantage (except participation in the dividends and profits of the Company and in the assets on winding up) shall be conferred by an amount of stock which would not, if existing in shares, have conferred that privilege or advantage; such of these Articles of the Company as are applicable to paid-up shares shall apply to stock and the words "share" and "shareholder"/"member" shall include "stock" and "stock-holder" respectively.

The Company may reduce in any manner and in accordance with the provisions of the Act and the Rules —

(a) its share capital; and/or

as near thereto as circumstances admit.

- (b) any capital redemption reserve account; and/or
- (c) any securities premium account; and/or
- (d) any other Reserve as may be available.

Calls on shares

Shares converted into stock

Right of stockholders

Reduction of capital

Board may make calls

The Board may, from time to time, make calls upon the members in respect of any monies unpaid on their shares (whether on account of the nominal value of the shares or by way of premium) and not by the conditions of allotment thereof made payable at fixed times.

Provided that no call shall exceed one-fourth of the nominal value of the share or be payable at less than one month from the date fixed for the payment of the last preceding call.

Each member shall, subject to receiving at least fourteen days' notice specifying the time or times and place of payment, pay to the Company, at the time or times and place so specified, the amount called on his shares.

The Board may, from time to time, at its discretion, extend the time fixed for the payment of any call in respect of one or more members as the Board may deem appropriate in any circumstances, but no members shall be entitled to such extension save as a matter of grace and favour.

A call may be revoked or postponed at the discretion of the Board.

A call shall be deemed to have been made at the time when the resolution of the Board authorising the call was passed and may be required to be paid by installments.

Notice of call

Board may extend time for payment

Revocation or postponement of call

Call to take effect from date of resolution

Liability of joint holders of shares

The joint holders of a share shall be jointly and severally liable to pay all calls or instalments due in respect thereof.

When interest on call or instalment payable

If a sum called in respect of a share is not paid before or on the day appointed for payment thereof (the "due date"), the person from whom the sum is due shall pay interest thereon from the due date to the time of actual payment at such rate as may be determined by the Board.

Board may waive interest

The Board shall be at liberty to waive payment of any such interest wholly or in part.

Sums deemed to be calls

Any sum which by the terms of issue of a share becomes payable on allotment or at any fixed date, whether on account of the nominal value of the share or by way of premium, shall, for the purposes of these Articles, be deemed to be a call duly made and payable on the date on which by the terms of issue such sum becomes payable.

Effect of non-payment of sums

In case of non-payment of such sum, all the relevant provisions of these Articles as to payment of interest and expenses, forfeiture or otherwise shall apply as if such sum had become payable by virtue of a call duly made and notified.

Payment in anticipation of calls may carry interest

The Board -

- (a) may, if it thinks fit, receive from any member willing to advance the same, all or any part of the monies uncalled and unpaid upon any shares held by him; and
- (b) upon all or any of the monies so advanced, may (until the same would, but for such advance, become presently payable) pay interest at such as may be agreed upon between the Board and the member paying the sum in advance.

Nothing contained in this clause shall confer on the member (a) any right to participate in profits or dividends or (b) any voting rights in respect of the moneys so paid by him until the same would, but for such payment, become presently payable by him.

Instalment on shares to be duly paid

If by the conditions of allotment of any shares, the whole or part of the amount of issue price thereof shall be payable by instalment, then every such instalment shall, when due, be paid to the Company by the person who, for the time being and from time to time, is or shall be the registered holder of the share or the legal representative of a deceased registered holder.

Calls on shares of same class to be made on uniform basis

Where any calls for further share capital are made on shares, such calls shall be made on a uniform basis on all shares falling under the same class.

For the purposes of this Article, shares of the same nominal value on which different amounts have been paid-up shall not be deemed to fall under the same class.

Deposit and calls, etc., to be a debt payable immediately

The money, (if any), which the Board shall, on the allotment of any shares being made by them, require or direct to be paid by way of deposit, call or otherwise, in respect of any shares allotted by them, shall, immediately on the insertion of the name of the allottee in the Register of Members as the name of the holder of such shares, become a debt due to and recoverable by the Company from the allottee thereof, and shall be paid by him accordingly.

Partial payment not to preclude forfeiture

Neither a judgment nor a decree in favour of the Company for calls or other moneys due in respect of any share nor any part payment or satisfaction thereof nor the receipt by the Company of a portion of any money which shall from time to time be due from any member in respect of any share either by way of principal or interest nor any indulgence granted by the Company in respect of payment of any such money shall preclude the forfeiture of such shares as herein provided.

Provisions as to calls to apply *mutatis mutandis* to debentures, etc.

The provisions of these Articles relating to calls shall *mutatis mutandis* apply to any other securities including debentures of the Company.

Lien

Company's lien on shares

The Company shall have a first and paramount lien:

(a) on every share (not being a fully paid share), for all monies (whether presently payable or not) called, or payable at a fixed time, in respect of that share; and (b) on all shares (not being fully paid shares) standing registered in the name of a member, for all monies presently payable by him or his estate to the Company:

Provided that the Board may at any time declare any share to be wholly or in part exempt from the provisions of this clause.

Lien to extend to dividends, etc.

The Company's lien, if any, on a share shall extend to all dividends payable and bonuses declared from time to time in respect of such shares.

Waiver of lien in case of registration

Unless otherwise agreed, the registration of a transfer of shares shall operate as a waiver of the Company's lien.

The Board may at any time declare any shares wholly or in part to be exempt from the provisions of this clause.

Enforcing lien by sale

The Company may sell, in such manner as the Board thinks fit, any shares on which the Company has a lien:

Provided that no sale shall be made—

(a) unless a sum in respect of which the lien exists is presently payable;

Or

(b) until the expiration of fourteen days after a notice in writing stating and demanding payment of such part of the amount in respect of which the lien exists as is presently payable, has been given to the registered holder for the time being of the share or to the person entitled thereto by reason of his death or insolvency.

Upon any such sale as aforesaid the certificates in respect of the shares sold shall stand cancelled and become null and void and of no effect and the Board shall be entitled to issue a new certificate or certificates in lieu thereof to the purchaser or purchasers concerned.

Validity of sale

To give effect to any such sale, the Board may authorise some person to transfer the shares sold to the purchaser thereof.

Purchaser to be registered holder

The purchaser shall be registered as the holder of the shares comprised in any such transfer.

Purchaser not affected

The purchaser shall not be bound to see to the application of the purchase money, nor shall his title to the shares be affected by any irregularity or invalidity in the proceedings with reference to the sale.

Application of proceeds of sale

The proceeds of the sale after payment of the costs of such sale shall be received by the Company and applied towards payment of such part of the amount in respect of which the lien exists as is presently payable.

Payment of residual money

The residue, if any, shall, subject to a like lien for sums not presently payable as existed upon the shares before the sale, be paid to the person entitled to the shares at the date of the sale.

Outsider's lien not to affect Company's lien

In exercising its lien, the Company shall be entitled to treat the registered holder of any share as the absolute owner thereof and accordingly shall not (except as ordered by a court of competent jurisdiction or unless required by any statute) be bound to recognise any equitable or other claim to, or interest in, such share on the part of any other person, whether a creditor of the registered holder or otherwise. The Company's lien shall prevail notwithstanding that it has received notice of any such claim.

Forfeiture of shares

If call or instalment not paid notice must be given

If a member fails to pay any call, or instalment of a call or any money due in respect of any share, on the day appointed for payment thereof, the Board may, at any time thereafter during such time as any part of the call or instalment remains unpaid or ajudgement or decree in respect thereof remains unsatisfied in whole or in part, serve a notice on him requiring payment of so much of the call or instalment or other money as is unpaid, together with any interest which may have accrued and all expenses that may have been incurred by the Company by reason of non-payment.

Form of notice

The notice aforesaid shall:

- (a) name a further day (not being earlier than the expiry of fourteen days from the date of service of the notice) on or before which the payment required by the notice is to be made; and
- (b) state that, in the event of non-payment on or before the day so named, the shares in respect of which the call was made shall be liable to be forfeited.

In default of payment of shares to be forfeited

If the requirements of any such notice as aforesaid are not complied with, any share in respect of which the notice has been given may, at any time thereafter, before the payment required by the notice has been made, be forfeited by a resolution of the Board to that effect. Such forfeiture shall include all dividends declared or any other moneys payable in respect of the forfeited shares and not actually paid before the forfeiture.

Receipt of part amount or grant of indulgence not to affect forfeiture

Neither the receipt by the Company for a portion of any money which may from time to time be due from any member in respect of his shares, nor any indulgence that may be granted by the Company in respect of payment of any such money, shall preclude the Company from thereafter proceeding to enforce a forfeiture in respect of such shares as herein provided.

Entry of forfeiture in Register of Members

When any share shall have been so forfeited, notice of the forfeiture shall be given to the defaulting member and an entry of the forfeiture with the date thereof, shall forthwith be made in the Register of Members but no forfeiture shall be invalidated by any omission or neglect or any failure to give such notice or make such entry as aforesaid.

Effect of forfeiture

The forfeiture of a share shall involve extinction at the time of forfeiture, of all interest in and all claims and demands against the Company, in respect of the share and all other rights incidental to the share.

Sale of forfeited shares

A forfeited share shall be deemed to be the property of the Company and may be sold or re-allotted or otherwise disposed of in such manner as the Board thinks fit.

Cancellation of forfeiture

At any time before a sale, re-allotment or disposal as aforesaid, the Board may cancel the forfeiture on such terms as it thinks fit.

Members still liable to pay money owing at the time of forfeiture

A person whose shares have been forfeited shall cease to be a member in respect of the forfeited shares, but shall, notwithstanding the forfeiture, remain liable to pay, and shall pay, to the Company all monies which, at the date of forfeiture, were presently payable by him to the Company in respect of the shares.

Member still liable to pay money owing at time of forfeiture and interest All such monies payable shall be paid together with interest thereon at such rate as the Board may determine, from the time of forfeiture until payment or realisation. The Board may, if it thinks fit, but without being under any obligation to do so, enforce the payment of the whole or any portion of the monies due, without any allowance for the value of the shares at the time of forfeiture or waive payment in whole or in part.

Cessation of liability

The liability of such person shall cease if and when the Company shall have received payment in full of all such monies in respect of the shares.

Declaration of forfeiture

A duly verified declaration in writing that the declarant is a Director, the Manager or the secretary of the Company, and that a share in the Company has been duly forfeited on a date stated in the declaration, shall be conclusive evidence of the facts therein stated as against all persons claiming to be entitled to the share and that declaration and the receipt of the Company for the consideration, if any, given for the shares on the sale or disposition thereof, shall constitute a good title to the share.

Title of purchaser and transferee of forfeited shares

The Company may receive the consideration, if any, given for the share on any sale, reallotment or disposal thereof and may execute a transfer of the share in favour of the person to whom the share is sold or disposed of.

Transferee to be registered as holder

The transferee shall thereupon be registered as the holder of the share.

Transferee not affected

The transferee shall not be bound to see to the application of the purchase money, if any, nor shall his title to the share be affected by any irregularity or invalidity in the proceedings in reference to the forfeiture, sale, re-allotment or disposal of the share.

Validity of sale

Upon any sale after forfeiture or for enforcing a lien in exercise of the powers hereinabove given, the Board may, if necessary, appoint some person to execute an instrument for transfer of the shares sold and cause the purchaser's name to be entered in the Register

of Members in respect of the shares sold and after his name has been entered in the Register in respect of such shares the validity of the sale shall not be impeached by any person.

Cancellation of share certificate in respect of forfeited shares

Upon any sale, re-allotment or other disposal under the provisions of the preceding Articles, the certificate(s), if any, originally issued in respect of the relative shares shall (unless the same shall on demand by the Company has been previously surrendered to it by the defaulting member) stand cancelled and become null and void and be of no effect, and the Board shall be entitled to issue a duplicate certificate(s) in respect of the said shares to the person(s) entitled thereto.

Surrender of shares

The Board may, accept a surrender of any share from or by any member desirous of surrendering them on such terms as they think fit.

Sums deemed to be calls

The provisions of these Articles as to forfeiture shall apply in the case of non-payment of any sum which, by the terms of issue of a share, becomes payable at a fixed time, whether on account of the nominal value of the share or by way of premium, as if the same had been payable by virtue of a call duly made and notified.

Provisions as to forfeiture of shares to apply *mutatis mutandis* to debentures, etc.

The provisions of these Articles relating to forfeiture of shares shall *mutatis mutandis* apply to any other securities including debentures of the Company.

Transfer of shares

Instrument of transfer to be executed by transferor and transferee

The instrument of transfer of any share in the Company shall be executed by or on behalf of both the transferor and transferee.

The transferor shall be deemed to remain a holder of the share until the name of the transferee is entered in the Register of Members in respect thereof.

Form of Transfer

Subject to the provisions of these Articles, shares in the Company may be transferred by an instrument in writing in such form and by such procedure as from time to time may be prescribed by law.

Nothing in this Article shall apply to a transfer of securities effected by the transferor and transferee both of whom are entered as beneficial owners in the records of a Depository.

Application of Transfer

An application for the registration of a transfer of the shares in the Company may be made either by the transferor or the transferee.

Where the application is made by the transferor and relates to partly paid shares, the transfer shall not be registered unless the Company gives notice of the application to the transferee and the transferee makes no objection to the transfer within two weeks from the receipt of the notice.

For the purposes of this Article, above notice to the transferee shall be deemed to have been duly given if it is despatched by registered post to the transferee at the address given in the instrument of transfer and shall be deemed to have been duly delivered at the time at which it would have been delivered in the ordinary course of post.

The Company shall not register a transfer of shares in the Company unless a proper instrument of transfer duly stamped and executed by or on behalf of the transferor and by or on behalf of the transferee along with requisite documents as prescribed by law or by the Company at its own discretion, has been delivered to the Company along with the certificate relating to the shares, of if no such certificate is in existence, along with the letter of allotment of securities. Provided that where, on an application in writing made to the Company by the transferee and bearing the stamp required for an instrument of transfer, it is provided to the satisfaction of the Board that the instrument of transfer signed by or on behalf of the transferor and by or on behalf of the transferee has been lost, the Company may register the transfer on such terms as to indemnity as the Board may think fit, provided further that nothing in this Article shall prejudice any power of the Company to register as shareholder any person to whom the right to any shares in the Company has been transmitted by operation of law.

Board may refuse to register transfer

The Board may, subject to the right of appeal conferred by the Act decline to register -

- (a) the transfer of a share, not being a fully paid share, to a person of whom they do not approve; or
- (b) any transfer of shares on which the Company has a lien.

Subject to the provisions of the Act and the provisions of these Articles, or any statutory modification thereof for the time being in force, the Board may, at their own absolute and uncontrolled discretion, and without assigning any reason, decline to register or acknowledge any transfer of shares and, in particular, may so decline such transfer in cases mentioned hereinabove and such refusal shall not be affected by the fact that the proposed transferee is already a member. The registration of a transfer shall be conclusive evidence of the approval of the transfer by the Board.

Fee for Transfer/Transmission of shares

No fee shall be charged by the Company for transfer of shares or transmission of shares or for registration of any Powers of Attorney, Probates, Letter of Administration or similar documents except in respect of issue of fresh Share Certificates in lieu of surrendered certificates for consolidation, splitting or otherwise.

Board may decline to recognise instrument of transfer

In case of shares held in physical form, the Board may decline to recognise any instrument of transfer unless -

- (a) the instrument of transfer is duly executed and is in the form as prescribed in the Rules made under the Act;
- (b) the instrument of transfer is accompanied by the certificate of the shares to which it relates, and such other evidence as the Board may reasonably require to show the right of the transferor to make the transfer; and
- (c) the instrument of transfer is in respect of only one class of shares.

Notice of refusal to be given to transferor and transferee

If the Company refuses to register the transfer of any share or of any share right therein, the Company shall within one month from the date on which the instrument of transfer was lodged with the Company send notice of refusal of the transferee and transferor or to the person giving information of the transmission, as the case may be, and thereupon the provision of Section 56 of the Act or any statutory modification thereof for the time being in force shall apply.

Transfer by legal representative

A transfer of a share in the Company of a deceased member thereof made by his legal representative shall, although the legal representative is not himself a member, be as valid as if he had been a member at the time of the execution of the instrument of transfer.

Custody of Transfer

The instrument of transfer shall after registration be retained by the Company and shall remain in its custody. All instruments of transfer which the Board may decline to register shall on demand be returned to the persons depositing the same. The Board may cause to be destroyed all transfer deeds lying with the Company for a period as prescribed under the Act.

Transfer of shares when suspended

On giving of previous notice of at least seven days or such lesser period in accordance with the Act and Rules made thereunder or the Listing Regulations, the registration of transfers may be suspended at such times and for such periods as the Board may from time to time determine:

Provided that such registration shall not be suspended for more than thirty days at any one time or for more than forty five days in the aggregate in any year.

Register of Members

The Company shall maintain "Register of Members" in physical or electronic form and shall enter the particulars of every transfer or transmission of any shares and all other particulars of share as required by the Act in such register.

Closure of Register of Members

The Board of Directors may close the Register of Members or the register of debenture holders or the register of other security holders for any period or periods not exceeding in the aggregate forty-five days in each year, but not exceeding thirty days at any one time, subject to giving of previous notice of at least seven days or such lesser period as may be specified by SEBI after giving previous notice of not less than 7 days' by an advertisement in a vernacular newspaper in the principle vernacular language of the district and having wide circulation in the place where the registered office of the Company is situated, and at least once in English language in an English newspaper circulating in that district and having wide circulation in the place where the registered office of the Company is situated and publish the notice on the website of the Company or in such other manner as may be required by the Act, Rules or Regulations in force.

Provisions as to transfer of shares to apply *mutatis mutandis* to debentures, etc.

The provisions of these Articles relating to transfer of shares shall *mutatis mutandis* apply to any other securities including debentures of the Company.

Transmission of shares

Title to shares on death of a member

On the death of a member, the survivor or survivors where the member was ajoint holder, and his nominee or nominees (nominated as per section 72 of the Act) or legal representatives where he was a sole holder, shall be the only persons recognised by the Company as having any title to his interest in the shares. The executors or administrators of a deceased member or a holder of a Succession Certificate shall be the only person whom the Company will be bound to recognise as having any title to the shares registered in the name of such member and the Company shall not be bound to recognise such executors or administrators unless such executors or administrators shall have first obtained Probate of will or Letters of Administration as the case may be from a duly Constituted Court in India or Succession Certificate as may be applicable in terms of Indian Succession Act, 1925 and in absence of which, on production of such other documents as the Company may require subject to the provisions of the Act, Rules and regulations in this regard.

Provided that if the member is a member of a Joint Hindu family, the Board on being satisfied to that effect and on being satisfied that the shares standing in his name in fact belong to the joint family may recognize the survivors or the Karta thereof as having title to the shares registered in the name of such member after production of such documents as may be prescribed under the Act or Rules or regulations in force and at the discretion of the Board.

Notwithstanding anything contained hereinabove, in the event of any holder(s) of shares of the Company making any nomination as per section 72 of the Act, such nominee shall subject to and in accordance with the provisions of the Act, be recognised by the Company as having title to those shares in the event of death of the original holder.

Nothing in clause (1) shall release the estate of a deceased joint holder from any liability in respect of any share which had been jointly held by him with other persons.

Any person becoming entitled to a share in consequence of the death or insolvency of a member may, upon such evidence being produced as may from time to time properly be required by the Board and subject as hereinafter provided, elect, either -

- (a) to be registered himself as holder of the share; or
- (b) to make such transfer of the share as the deceased or insolvent member could have made.

The Board shall, in either case, have the same right to decline or suspend registration as it would have had, if the deceased or insolvent member had transferred the share before his death or insolvency.

The Company shall be fully indemnified by such person from all liability, if any, by actions taken by the Board to give effect to such registration or transfer.

If the person so becoming entitled shall elect to be registered as holder of the share himself, he shall deliver or send to the Company a notice in writing signed by him stating that he so elects.

If the person aforesaid shall elect to transfer the share, he shall testify his election by executing a transfer of the share.

All the limitations, restrictions and provisions of these regulations relating to the right to transfer and the registration of transfers of shares shall be applicable to any such notice or transfer as aforesaid as if the death or insolvency of the member had not occurred and the notice or transfer were a transfer signed by that member.

A person becoming entitled to a share by reason of the death or insolvency of the holder shall be entitled to the same dividends and other advantages to which he would be entitled if he were the registered holder of the share, except that he shall not, before being registered as a member in respect of the share, be entitled in respect of it to exercise any right conferred by membership in relation to meetings of the Company:

Provided that the Board may, at any time, give notice requiring any such person to elect either to be registered himself or to transfer the share, and if the notice is not complied with within ninety days, the Board may thereafter withhold payment of all dividends, bonuses or other monies payable in respect of the share, until the requirements of the notice have been complied with.

Estate of deceased member liable

Death or insolvency of a member

Board's right unaffected

Indemnity to the Company

Right to election of holder of share

Manner of testifying election

Limitations applicable to Notice

Claimant to be entitled to same advantage

Company's right to register transfer to apparent legal owner

The Company shall incur no liability or responsibility whether in consequence of their registering or giving effect to any transfer of shares made or purporting to be made, by any apparent legal owner thereof (as shown or appearing in the register of members) to the prejudice of persons having or claiming any equitable right, title or interest to or in the same shares not withstanding that the Company may have had notice of such equitable right or title or interest or notice prohibiting registration of such transfer and may have entered such notice or referred thereto in any book of the Company and the Company shall not be bound or required to regard or attend or give effect to any notice which may be given to it of any equitable right, title or interest or be under any liability whatsoever for refusing or neglecting so to do, though it may have been entered or referred to in the book of the Company; but the Company shall nevertheless be at liberty to have regard and attend to any such notice and give effect thereto, if the Board shall think fit.

Provisions as to transmission to apply *mutatis mutandis* to debentures, etc.

The provisions of these Articles relating to transmission by operation of law shall *mutatis mutandis* apply to any other securities including debentures of the Company.

Joint Holders

Joint-holders

Where two or more persons are registered as joint holders (not more than three) of any share, they shall be deemed (so far as the Company is concerned) to hold the same as joint tenants with benefits of survivorship, subject to the following and other provisions contained in these Articles.

Liability of Joint holders

The joint-holders of any share shall be liable severally as well as jointly for and in respect of all calls or instalments and other payments which ought to be made in respect of such share

Death of one or more joint-holders

On the death of any one or more of such joint-holders, the survivor or survivors shall be the only person or persons recognized by the Company as having any title to the share but the Board may require such evidence of death as they may deem fit, and nothing herein contained shall be taken to release the estate of a deceased joint-holder from any liability on shares held by him jointly with any other person.

Receipt of one joint holder sufficient

Any one of suchjoint holders may give effectual receipts of any dividends, interests or other moneys payable in respect of such share.

Delivery of certificate and giving of notice to first named holder

Only the person whose name stands first in the register of members as one of the joint-holders of any share shall be entitled to the delivery of certificate, if any, relating to such share or to receive notice (which term shall be deemed to include all relevant documents) and any notice served on or sent to such person shall be deemed service on all the joint-holders.

Vote of joint holders

Any one of two or more joint-holders may vote at any meeting either personally or by attorney or by proxy in respect of such shares as if he were solely entitled thereto and if more than one of such joint holders be present at any meeting personally or by proxy or by attorney then that one of such persons so present whose name stands first or higher (as the case may be) on the register in respect of such shares shall alone be entitled to vote in respect thereof. Several executors or administrators of a deceased member in whose (deceased member) sole name any share stands, shall for the purpose of this sub clause be deemed joint-holders.

Provisions as to joint holders as to shares to apply *mutatis mutandis* to debentures, etc.

The provisions of these Articles relating to joint holders of shares shall mutatis mutandis apply to any other securities including debentures of the Company registered in joint names.

Buy-back of shares

Buy-back of shares

Notwithstanding anything contained in these Articles but subject to applicable provisions of the Act or any other law for the time being in force, the Company may purchase its own shares or other specified securities.

General meetings

Annual General Meeting

The Company shall, in addition to any other meetings, hold a General Meeting (herein called as "Annual General Meeting") in accordance with the provisions herein specified and under the Act.

Due date for holding an Annual General Meeting

The Annual General Meeting of the Company other than the first Annual General Meeting shall be held within six months from the date of closing of the financial year;

Provided however that if the Registrar of Companies or any other statutory authority as prescribed by the Act, for any special reason, extends the time within which any Annual General Meeting shall be held by a further period not exceeding three months, then the Annual General Meeting may be held within additional time as fixed by the Registrar or such other authority.

Except in cases where the Registrar has given an extension of time as aforesaid for holding any Annual General Meeting, not more than fifteen months shall elapse between the date of one Annual General Meeting and that of the next.

Date, place and time of convening an Annual General Meeting

Subject to the provisions of the Act, every Annual General Meeting shall be called during business hours, that is, between 9 a.m. and 6 p.m. on any day not being a National Holiday.

The meeting shall be held either at the registered office of the Company or at some other place within the city where the registered office is situated as the Board may decide.

Extraordinary General Meeting

 $\label{thm:continuous} All \ General \ Meeting \ shall \ be \ called \ Extraordinary \ General \ Meeting.$

Powers of Board to call Extraordinary General Meeting

The Board may, whenever it thinks fit, call an Extraordinary General Meeting.

Calling of Extraordinary General Meeting on requisition

1. The Board of Directors shall, at the requisition made by such number of members and in such manner prescribed under the Act call an Extraordinary General Meeting of the Company. Such requisition from the members shall be provided in writing or electronic mode at least clear 21 days prior to the proposed date of such Extraordinary General Meeting.

The requisition shall set out the matters for the consideration of which the meeting is to be called and shall be signed by the requisitionists and shall be deposited at the registered office of the Company or sent to the Company by registered post addressed to the registered Office of the Company.

The requisition may consist of several documents in like forms each signed by one or more requisitionists.

Where two or more distinct matters are specified in the requisition, the provisions of subclause (1) above shall apply separately in regard to each such matter; and the requisition shall accordingly be valid only in respect of those matters in regard to which the condition specified in that sub-clause is fulfilled.

If the Board of Directors do not, within twenty-one days from the date of the receipt of a valid requisition in regard to any matters, proceed duly to call a meeting for the consideration of those matters on a day not later than forty-five days from the date of the receipt of the requisition, the meeting may be called by the requisitionists themselves within a period of three months from the date of the requisition.

A meeting called under sub-clause (5) above by the requisitionists shall be called and held in the same manner in which the meeting is called and held by the Board.

Any reasonable expenses incurred by the requisitionists by reason of the failure of the Board duly to call a meeting shall be reimbursed to the requisitionists by the Company and any sum so repaid shall be deducted from any fee or other remuneration under Section 197 of the Act payable to such of the Directors who were in default in calling the meeting.

Place of convening Extraordinary General Meeting

A meeting called by the requisitionists shall be held either at the registered office of the Company or at some other place within the city in which the registered office of the Company is situated. All other Extraordinary General Meetings called shall be held at any place within India.

Powers of the Tribunal to convene General Meeting

The Tribunal may subject to the provisions of Section 97 and 98 of the Act and the Rules, convene a meeting of members of the Company.

Proceedings at General Meetings

Notice of General meeting

A General Meeting of the Company may be called by giving not less than clear 21 days' notice either in writing or through electronic mode in such manner as prescribed by the Act and the Rules.

Provided that a General Meeting may be called after giving shorter notice if consent thereto is given in writing or through electronic mode by not less than 95% of the members entitled to vote at such meeting.

Provided that where any members of the Company are entitled to vote only on one or more resolution(s) to be moved at the meeting and not on the others, those members shall be taken into account of the purpose of this sub-clause in respect of the former resolution(s) but not in respect of the latter.

The notice of every meeting of the Company shall be given to—

- (a) every member of the Company, legal representative of any deceased member or the assignee of an insolvent member;
- (b) the auditor or auditors of the Company; and
- (c) every Director of the Company.

Contents of notice

The notice of a General Meeting shall specify the place, date, day and the hour of the meeting and shall contain a statement of the business to be transacted at such meeting. The notice shall also specify whether the meeting called is an Annual General Meeting or Extraordinary General Meeting.

Ordinary and Special business

- (a) in the case of an Annual General Meeting, all business to be transacted thereat shall be deemed special, other than—
 - the consideration of financial statements and the reports of the Board of Directors and auditors;
 - (ii) the declaration of any dividend;
 - (iii) the appointment of directors in the place of those retiring;
 - (iv) the appointment of, and the fixing of the remuneration of, the auditors;
- (b) in the case of any other meeting, all business shall be deemed to be special.

Quorum at General meeting

Waiver of notice

Any accidental omission to give notice (of any meeting to or the nonreceipt of any such notice) by any of the members or any other person entitled to receive such notice shall not invalidate the proceedings of or any resolution passed at such meeting.

No business shall be transacted at any General Meeting unless a quorum of members is present at the time when the meeting commenced business. The quorum shall be:

- (a) Five members personally present if the number of members as on the date of the meeting is not more than one thousand;
- (b) Fifteen members personally present if the number of members as on the date of the meeting is more than one thousand but up to five thousand;
- (c) Thirty members personally present if the number of members as on the date of the meeting exceeds five thousand;

Or such other number as may be prescribed under the Act from time to time.

Proceedings when quorum not present

If within half an hour from the time appointed for holding the meeting, the requisite quorum is not present, then the meeting, if called upon the requisition of members, shall stand cancelled and in any other case it shall stand adjourned to the same day in the next week at the same time and place, or to such other date and such other time and place as the Board may by notice decide by providing the requisite notice to the meeting as prescribed under Section 103 of the Act.

If at the adjourned meeting a quorum is not present within half an hour from the time appointed for the meeting, then the members present shall be a quorum.

Chairman of the meetings

The Chairman of the Board shall if willing presides as the Chairman at every General Meeting of the Company.

Directors to elect a Chairman

If there is no such Chairman, or if he is not present within fifteen minutes after the time appointed for holding the meeting, or is unwilling to act as Chairman of the meeting, the Vice-Chairman, if any, shall preside over such General Meeting. If the Vice-Chairman is not present within fifteen minutes after the time appointed for holding such meeting or being present he is unwilling to act as Chairman, then the Directors present shall elect one amongst them to be Chairman of the meeting.

Members to elect a Chairman

If at any meeting no Director is willing to act as Chairman or if no Director is present within fifteen minutes after the time appointed for holding the meeting, the members present shall, by show of hands unless a poll or electronic voting is demanded, choose one amongst them to be Chairman of the meeting.

Business confined to election of Chairman whilst chair vacant

No business shall be discussed or transacted at any General Meeting except election of Chairman whilst the chair is vacant.

Matters to be decided at a General Meeting

At any General Meeting, a resolution put to the vote at the meeting shall be decided by voting through electronic means (remote e-voting and e-voting at the meeting venue) or such other mode as may be prescribed and applicable to the Company pursuant to the provisions of the Act & Rules referred therein and Listing Regulations.

Evidence of passing a resolution

A declaration by the Chairman of the meeting of the passing of a resolution or poll or voting through electronic means and an entry to that effect in the books containing the minutes of the proceedings of the Company, shall be conclusive evidence of the fact of passing of such resolution or otherwise, without proof of the number or proportion of the votes cast in favour of or against such resolution.

Poll

If a poll is duly demanded, it shall be taken in such a manner as the Chairman directs, and the result of the poll shall be deemed to be a decision of the meeting on the resolution on which the poll was demanded.

Time and manner of taking poll

A poll demanded on the election of Chairman or on a question of adjournment shall be taken forthwith. A poll demanded on any question (other than the election of the Chairman or on a question of adjournment) shall be taken at such time, not being later than fortyeight hours from the time when the demand was made, as the Chairman of the meeting may direct. Subject to the provisions of the Act, the Chairman of the meeting shall have power to regulate the manner in which a poll shall be taken and the result of the poll shall be deemed to be the decision of the meeting on the resolution on which the poll was taken.

Withdrawal of poll

A demand for a poll may be withdrawn at any time by the persons who made the demand.

Scrutiniser at poll / evoting

Where a poll is to be taken or electronic voting facility is granted including for voting through postal ballot, the Chairman of the meeting shall appoint scrutiniser(s) to scrutinise the votes given on the poll/e- voting/voting on ballot paper and to report thereon to him. The manner in which the Chairman of the meeting shall get the poll/voting process scrutinised and report thereon shall be as per Companies (Management and Administration) Rules, 2014 and any amendment thereof.

The Chairman shall have power, at any time before the result of the poll/e-voting is declared, to remove a scrutiniser from office and to fill vacancies in the offices of scrutineers arising from such removal or from any other cause.

Demand for poll not to prevent transaction of other business

The demand for a poll shall not prevent the continuance of a meeting for the transaction of any business other than question on which the poll has been demanded.

Casting vote of Chairman at General Meeting

On any business at any General Meeting, in case of an equality of votes, whether on a show of hands or electronically or on a poll, the Chairman shall have a second or casting vote.

Reports, Statements and Registers laid on the table

At every Annual General Meeting of the Company there shall be laid on the table the Directors' report and audited statement of accounts, Auditors' Report (if not already incorporated in the audited statement of accounts), the Proxy Register with proxies and such other Registers and documents as may be required under the Act or Rules or any other regulation in force applicable to the Company.

Minutes of General Meetings

The Company shall cause minutes of all proceedings of every General Meeting to be kept in accordance with the provisions of the Act. Any such minutes kept as aforesaid shall be evidence of the proceedings recorded therein.

Inspection of minute books of General Meeting

The books containing the minutes of the proceedings of any General Meeting of the Company or a resolution passed by postal ballot shall:

- (a) be kept at the registered office of the Company; and
- (b) be open to inspection of any member without charge, during 11.00 a.m. to 1.00 p.m. on all working days other than Saturdays.

Powers to arrange security at Meetings

The Chairman, and also any person(s) authorised by him or the Board, may take any action before the commencement of any General Meeting, or any meeting of a class of members in the Company, which they may think fit to ensure the security of the meeting, the safety of people attending the meeting, and the future orderly conduct of the meeting. Any decision made in good faith under this Article shall be final, and rights to attend and participate in the meeting concerned shall be subject to such decision.

Adjournment of meeting

Chairman may adjourn the Meeting

The Chairman with the consent of any meeting at which a quorum is present (and if so directed by the meeting) adjourn the meeting from time to time and from place to place.

Business at adjourned meeting

No business shall be transacted at any adjourned meeting other than the business left unfinished at the meeting from which the adjournment took place.

Notice of adjourned meeting

When a meeting is adjourned for thirty days or more, notice of the adjourned meeting shall be given as in the case of an original meeting.

Save as aforesaid, and save as provided in the Act, it shall not be necessary to give any notice of an adjournment or of the business to be transacted at an adjourned meeting.

Voting rights

Entitlement to vote

Subject to any rights or restrictions for the time being attached to any class or classes of shares -

- (a) on a show of hands, every member present in person shall have one vote; and
- (b) on a poll or in e-voting, the voting rights of members (present in person or proxy) shall be in proportion to his share in the paid-up equity share capital of the Company.

Voting through electronic means

A member may exercise his vote at a meeting by electronic means in accordance with the Act and shall vote only once.

Vote of joint holders

In the case of joint holders, the vote of the senior who tenders a vote, whether in person or by proxy, shall be accepted to the exclusion of the votes of the other joint holders.

For this purpose, seniority shall be determined by the order in which the names stand in the Register of Members.

Manner of voting by members of unsound mind and minors

A member of unsound mind, or in respect of whom an order has been made by any court having jurisdiction in lunacy, may vote, whether on a show of hands (if permitted and applicable to the Company) or on a poll/e-voting, by his Committee or other legal guardian, and any such Committee or guardian may, on a poll, vote by proxy. If any member be a minor, the vote in respect of his share or shares shall be by his legal guardian.

Restriction on voting rights

No member shall be entitled to vote at any General Meeting unless all calls or other sums presently payable by him in respect of shares in the Company have been paid or in regard to which the Company has exercised any right of lien.

Proxy

Member may vote in person or otherwise

Any member entitled to attend and vote at a General Meeting shall be entitled to appoint another person (whether a member or not) as a proxy to attend and vote at the meeting on his behalf.

A proxy so appointed shall not have the right to speak at such meeting and shall not be entitled to vote except on a poll/e-voting.

A person appointed as a proxy shall act on behalf of such member or number of members not exceeding fifty and holding in aggregate not more than ten percent of the total share capital of the Company carrying voting rights or such number as may be prescribed.

Instrument of Proxy

The instrument appointing a proxy in such form as prescribed in the Rules shall be in writing under the hand of appointer or his attorney duly authorised in writing, or if the appointer is a Company either under the common seal or under the hand of an Officer or attorney so authorised. Proxies together with the power of attorney or any other authorisation document, if any, shall be deposited at the registered office of the Company not less than 48 hours before the time for holding the meeting or adjourned meeting at which the person named in the instrument proposes to vote, and in default the instrument of proxy shall not be treated as valid.

Proxy to be valid notwithstanding death of the Principal

16.3. A vote cast in accordance with the terms of an instrument of proxy shall be valid, notwithstanding the previous death or insanity of the principal or the revocation of the proxy or of the authority under which the proxy was executed:

Provided that no intimation in writing of such death, insanity, revocation of authority shall have been received by the Company at its registered office before the commencement of the meeting or adjourned meeting at which the proxy is used.

Appointment of Proxy for an adjourned meeting

16.4. Member who has not appointed a Proxy to attend and vote on his behalf at a Meeting may appoint a Proxy for any adjourned Meeting, not later than forty-eight hours before the time of such adjourned Meeting

Board of Directors

First Directors

The First Directors of the Company were:

- (a) Mr. A.M.M, Arunachalam
- (b) Mr. Bhupen Dalal
- (c) Mr. N. Damotharan
- (d) Mr. M.K. Kumar
- (e) Mr. V.T. Padmanabhan
- (f) Mr. J.V Somayajulu

Number of Directors

Unless otherwise determined by the Company in General Meeting, the number of Directors shall not be less than 3 (three) and shall not be more than 15 (fifteen). The Company may in General Meeting appoint more than fifteen Directors after passing a special resolution.

Appointment of Additional Directors

Subject to the provisions of the Act, the Board shall have power at any time, and from time to time, to appoint a person as an Additional Director, provided the number of the Directors and Additional Directors together shall not at any time exceed the maximum strength fixed for the Board by the Articles.

Duration of office of Additional Director

An Additional Director shall hold office up to the date of the next Annual General Meeting of the Company but shall be eligible for appointment by the Company as a Director subject to the provisions of the Act.

Appointment of Alternate Director

The Board may appoint an Alternate Director to act for a Director (hereinafter in this Article called "the Original Director") during his absence for a period of not less than three months from India. No person shall be appointed as an Alternate Director for an Independent

Director unless he is qualified to be appointed as an Independent Director under the provisions of the Act

Re-appointment provisions applicable to Original Director

If the term of office of the Original Director is determined before he returns to India the automatic reappointment of retiring Directors in default of another appointment shall apply to the Original Director and not to the Alternate Director.

Duration of office of Alternate Director

An Alternate Director shall not hold office for a period longer than that permissible to the Original Director in whose place he has been appointed and shall vacate the office if and when the Original Director returns to India.

Appointment of Nominee Director

Notwithstanding anything to the contrary contained in these Articles and pursuant to provisions of the Act and Rules made thereunder, the Board of Directors may from time to time appoint any such person as a "Nominee Director". For the purpose of this clause, "Nominee Director" means a Director nominated by any institution in pursuance of the provisions of any law for the time being in force, or of any agreement, or appointed by any Government, or any other person to represent its interests.

Appointment of Director to fill a casual vacancy

If the office of any Director appointed by the Company in General Meeting is vacated before his term of office expires in the normal course, the resulting casual vacancy may, be filled by the Board of Directors subject to the provisions of the Act.

Duration of office of Director appointed to fill casual vacancy

The Director so appointed shall hold office only up to the date up to which the Director in whose place he is appointed would have held office if it had not been vacated.

Resident Director

The Company shall have at least one Director who has stayed in India for a total period of not less than one hundred and eighty-two days in the previous calendar year.

Appointment of Independent Directors

The Company shall have such proportion of Independent Directors in the Board and be appointed in such manner as prescribed by the Act or Rules or the Listing Regulations in force.

The Independent Directors so appointed shall hold office for a term up to five consecutive years on the Board of the Company, but shall be eligible for re-appointment on passing of a special resolution by the Company.

Notwithstanding anything contained in the above mentioned provision of this clause, no Independent Director shall hold office for more than two consecutive terms, but such Independent Director shall be eligible for appointment after the expiration of three years of ceasing to become an Independent Director.

Provided that an Independent Director shall not, during the said period of three years, be appointed in or be associated with the Company in any other capacity, either directly or indirectly.

The Company and Independent Directors shall abide by the provisions specified in Schedule IV.

Woman Director

The Company shall have a Woman Director on the Board as prescribed by the Act from time to time.

Sitting fees

The Directors other than those in receipt of any salary from the Company may be paid a sitting fee of such sum as the Board may decide subject to the maximum limits prescribed by the Act or Rules made thereunder from time to time, for every meeting of the Board of Directors or Committee thereof, attended by them.

Remuneration of Directors

The remuneration payable to the Directors, including any Managing or Whole-time Director or Manager, if any, shall be determined in accordance with and subject to the provisions of the Act.

A Director who is neither in the whole time employment of the Company nor a Managing Director may be paid remuneration -

- (a) By way of a monthly, quarterly or annual payment subject to the applicable provisions of the Act; or
- (b) By way of commission if the Company by a special resolution authorises such payment.

The remuneration payable to Directors who are neither Managing Directors nor Whole-time Directors shall not exceed,—

one per cent of the net profits of the Company, if there is a Managing or Whole-time Director or Manager;

three percent of the net profits in any other case.

Provided further that the Company in General Meeting may, with the approval of the Central Government, authorise the payment of such remuneration at a rate exceeding one percent or, as the case may be, three percent of its net profits.

The aforesaid commission shall be paid among the non-Whole-time Directors in such manner and proportion as the Board may determine.

If any such Director holds office for a period less than one year during the financial year of the Company, then the said remuneration payable to him shall be computed proportionate to the period for which he has held office during the year.

Special Remuneration to Directors on Company's business or otherwise performing extra services

If any Director, being willing, be called upon to perform extra services, or special exertions or efforts for any of the purposes of the Company, the Board may arrange with such Director for such special remuneration for such extra services or special exertion or efforts either by a fixed sum or otherwise as may be determined by the Board and such remuneration may be in addition to his/her remuneration above provided subject to the limits prescribed under the Act.

Travelling and other expenses

In addition to the remuneration payable to them in pursuance of the Act, the Directors may be paid travelling, hotel and other expenses incurred by them—

- in attending and returning from meetings of the Board of Directors or any Committee thereof or General Meetings of the Company; or
- (b) in connection with the business of the Company.

Execution of negotiable Instruments

All cheques, promissory notes, drafts, hundis, bills of exchange and other negotiable instruments, and all receipts for monies paid to the Company, shall be signed, drawn, accepted, endorsed, or otherwise executed, as the case may be, by such person and in such manner as the Board shall from time to time by resolution determine.

Attendance

Every Director present at any meeting of the Board or of a Committee thereof shall sign his name in a book to be kept for that purpose. In case of Directors participating through Electronic mode, the attendance register shall be deemed to have been signed by the Directors participating through Electronic mode, if their attendance is recorded by the Chairman or the Company Secretary in the Attendance Register and Minutes of the meeting.

Disqualification for appointment of Director

Subject to the provisions of Section 164 of the Act, a person shall not be eligible for appointment as a Director, if -

- (a) he is of unsound mind and stands so declared by a competent court;
- (b) he is an undischarged insolvent;
- (c) he has applied to be adjudicated as an insolvent and his application is pending;
- (d) he has been convicted by a court of any offence, whether involving moral turpitude or otherwise, and sentenced in respect thereof to imprisonment for not less than six months and a period of five years has not elapsed from the date of expiry of the sentence:
- (e) Provided that if a person has been convicted of any offence and sentenced in respect thereof to imprisonment for a period of seven years or more, he shall not be eligible to be appointed as a Director in any Company;
- an order disqualifying him for appointment as a Director has been passed by a court or Tribunal and the order is in force;
- (g) he has not paid any calls in respect of any shares of the Company held by him, whether alone or jointly with others, and six months have elapsed from the last day fixed for the payment of the call;
- (h) he has been convicted of the offence dealing with related party transactions under section 188 at any time during the last preceding five years; or
- (i) he has not complied with sub-section (3) of section 152.

Notwithstanding anything contained in (d), (e), (g) aforesaid, the disqualifications referred to in those clauses shall not take effect—

- i. for thirty days from the date of conviction or order of disqualification;
- ii. where an appeal or petition is preferred within thirty days as aforesaid against the conviction resulting in sentence or order, until expiry of seven days from the date on which such appeal or petition is disposed off; or
- iii. where any further appeal or petition is preferred against order or sentence within seven days, until such further appeal or petition is disposed off.

No person who is or has been a Director of a company which—

vacant if:

- (a) has not filed financial statements or annual returns for any continuous period of three financial years; or
- (b) has failed to repay the deposits accepted by it or pay interest thereon or to redeem any debentures on the due date or pay interest due thereon or pay any dividend declared and such failure to pay or redeem continues for one year or more,

shall be eligible to be appointed / re-appointed as a Director for a period of five years from the date on which the said company fails to comply.

Subject to the provisions of Section 167 of the Act, the office of a Director shall become

- (a) he incurs any of the disqualifications specified in section 164;
- (b) he absents himself from all the meetings of the Board of Directors held during a period of twelve months with or without seeking leave of absence of the Board;
- (c) he acts in contravention of the provisions of section 184 relating to entering into contracts or arrangements in which he is directly or indirectly interested;
- (d) he fails to disclose his interest in any contract or arrangement in which he is directly or indirectly interested, in contravention of the provisions of section 184;
- (e) he becomes disqualified by an order of a court or the Tribunal;
- (f) he is convicted by a court of any offence, whether involving moral turpitude or otherwise and sentenced in respect thereof to imprisonment for not less than six months:

Provided that the office shall be vacated by the Director even if he has filed an appeal against the order of such court;

- (g) he is removed in pursuance of the provisions of this Act;
- (h) he, having been appointed a Director by virtue of his holding any office or other employment in the holding, subsidiary or associate Company, ceases to hold such office or other employment in that Company.

Subject to the provisions of Section 169 and other applicable provisions of the Act and these Articles, the Company may by an ordinary resolution remove any Director before the expiry of his period of office after giving him a reasonable opportunity of being heard.

A Special notice pursuant to Section 115 of the Act shall be given of any resolution to remove a Director under this Article or to appoint some other person in place of a Director so removed, at the meeting at which he is removed.

A vacancy created by the removal of a Director may, if he had been appointed by the Company in General Meeting or by the Board, be filled by the appointment of another Director in his place at the meeting at which he is removed, provided special notice of the intended appointment has been given as mentioned hereinabove.

Vacation of office of Director

Removal of Director

A Director so appointed shall hold office till the date up to which his predecessor would have held office if he had not been removed.

Directors may contract with Company

Subject to the provisions of the Act and, the Articles hereof and the observant and fulfilment thereof, Directors (including Managing Director) shall not be disqualified by reason of their office as such from contracting with the Company either as vendor, purchaser, agent, broker or otherwise, nor shall any such contract, or arrangement entered into by or on behalf of the Company in which any Director shall be in any way interested, be avoided nor shall any Director so contracting or being so interested be liable to account to the Company for any profit realised by any such contract or arrangement by reason only of such Director holding that office, or of the fiduciary relation thereby established, provided that the nature of his interest is disclosed by him/her as provided Section 184 of the Act.

Individual resolution for the appointment of Directors

At a General Meeting of the Company, a motion for appointment of two or more persons as Directors of the Company by a single resolution shall not be moved unless a proposal to move such a motion has first been agreed to at the meeting without any vote being given against it. A resolution moved in contravention of this Article and Section 162 of the Act shall be void whether or not objection was taken when it was moved.

Retirement and Rotation of Directors

Not less than two-third of the total number of Directors of the Company shall be persons whose period of office is liable to determination by retirement of directors by rotation.

At every Annual General Meeting of the Company one- third of such of the Directors for the time being as are liable to retire by rotation or if their number is neither three nor a multiple of three, then the number nearest to one-third shall retire by rotation. The Managing Director(s), Whole-time Director(s) and Independent Director(s) shall not, while they continue to hold that office, be subject to retirement by rotation except to the extent necessary to comply with the provisions of the Act. For the purpose of this Article, 'total number of Directors' shall not include Independent Directors of the Company whether appointed under this Act or any other law for the time being in force.

Ascertainment of Directors retiring by rotation

Subject to the provisions of the Act, the Directors to retire by rotation under the foregoing Article at every Annual General Meeting shall be those who have been longest in office since their last appointment, but as between persons who became Directors on the same day, those who are to retire shall, in default of and subject to any agreement among themselves, be determined by lot.

Retiring Directors to remain in office till successors appointed

At any meeting at which an election of Directors ought to take place, if the vacancy of the retiring Director is not filled up and the meeting has not expressly resolved not to fill the vacancy, the meeting shall stand adjourned till the same day in the next week, at the same time and place, or if that day is a national holiday, till the next succeeding day which is not a holiday, at the same time and place.

If at the adjourned meeting, the vacancy of the retiring Director is not filled up and that the meeting has also not expressly resolved not to fill up the vacancy, the retiring Directors shall be deemed to have been reappointed at the adjourned meeting subject to conditions prescribed under Section 152 of the Act.

The expression 'Retiring Director' means a Director retiring by rotation.

Retiring Director eligible for re-appointment

Subject to the provisions of the Act, a retiring Director shall be eligible for re-appointment and the Company at the Annual General Meeting at which a Director retires in manner aforesaid may fill up the vacated office by electing a person thereto.

Notice of Candidature for office of Director

Subject to the provisions of the Act, any person who is not a retiring Director shall be eligible for appointment to the office of Director at any General Meeting, if he, or some member intending to propose him as a Director has, not less than fourteen days before the meeting, left at the registered office of the Company, a notice in writing under his hand signifying his candidate for the office as a Director or, as the case may be, the intention of such member to propose him as a candidate for that office, as the case may be along with a deposit as prescribed by the Act which shall be refunded to such person or, as the case may be, to the member, if the person proposed gets elected as a Director or gets more than twenty-five per cent of total valid votes cast on such resolution.

Every person (other than a Director retiring by rotation or otherwise or a person who has left at the office of the Company a notice under Section 160 signifying his candidature for the office of a Director) proposed as a candidate for the office of a Director shall sign and file with the Company, his consent in writing to act as a Director, of appointed.

Directors to act only on certain business when number falls below minimum The continuing Directors may act notwithstanding any vacancy in the Board; but, if and so long as their number is reduced below the quorum fixed by the Act for a meeting of the Board, the continuing Directors or Director may act for the purpose of increasing the number of Directors to that fixed for the quorum, or of summoning a General Meeting of the Company, but for no other purpose.

Powers of Board

General powers of the Company vested in Board

The business of the Company shall be managed by the Board and the Board may exercise all such powers, and do all such acts and things, as the Company is by these Articles or otherwise authorized to exercise and do, and, not hereby or by the statute or otherwise directed or required to be exercised or done by the Company in General Meeting but subject nevertheless to the provisions of the Act and other laws and of the Memorandum of Association and these Articles and to any regulations, not being inconsistent with the Memorandum of Association and these Articles or the Act, from time to time made by the Company in General Meeting provided that no such regulation shall invalidate any prior act of the Board which would have been valid if such regulation had not been made.

Powers to be exercised by the Board only at the meeting

Without derogating the powers vested with the Board under these Articles, the Board shall exercise the powers stated in Section 179(3) of the Act and the Rules referred therein only by means of resolutions passed at the meeting of the Board.

Provided further that the Board may, by a resolution passed at a meeting, delegate to any Committee of Directors, the Managing Director, the Manager or any other principal officer of the Company or in the case of a branch office of the Company, the principal officer of the branch office, certain powers as laid out in (d) to (f of Section 179(3) of the Act and such other powers which may be delegated as prescribed by the Act subject to the conditions laid thereunder.

Consent of the Company necessary for exercise of certain powers

The Board of Directors shall not except with the consent of the Company at a General meeting exercise the powers specified in Section 180(1) of the Act.

Certain powers of the Board

Without prejudice to the powers conferred by Articles and so as not in any way to limit or restrict these powers, but subject to the restrictions contained in the last preceding two Articles and subject to the provisions of the Act the Board's powers shall include power:

- (a) to pay and charge to the capital account of the Company any commission or interest lawfully payable thereout under the provisions of the Act and in these Articles.
- (b) to purchase or otherwise acquire for the Company any shares, securities or other property right or privileges which the Company is authorized to acquire at such price and generally on such terms and conditions as the Board may think fit.
- (c) at their discretion to pay for any property or rights acquired by or services rendered to the Company, either wholly or partially in case, or in shares, bonds, debentures, debenture-stock or other securities of the Company, and any such shares may be issued either as fully paidup or with such amount credited as paid-up thereon as may be agreed upon; and any such bonds debentures, debentures-stock or other securities may be either specifically charged upon all or any part of the property of the Company and its uncalled capital or not so charged.
- (d) to insure and keep insured against loss or damage by fire or otherwise for such period and to such extent as they think proper all or any part of the buildings, machinery and goods, stores, produce and other movable property of the Company either separately or on jointly; also to insure all or any portion of the goods produce machinery and other articles imported or exported by the Company and to sell, assign, surrender or discontinue any policies of assurance effected in pursuance of this power.
- (e) to open accounts with any bank or bankers or with any permitted person and to pay money into and draw money from any such account from time to time as the Board may think fit.
- (f) To secure the fulfilment of any contracts or engagements entered into by the Company, mortgage or charge of all or any of the property of

the Company and its unpaid capital for the time being or in such other manner as they think fit.

- (g) To attach to any shares to be issued as the consideration or part of the consideration for any contract with or property acquired by the Company or in payment for services rendered to the Company, such conditions as to the transfer thereof as they think fit.
- (h) To accept from any member on such terms and conditions as shall be agreed a surrender of his shares or stock, or any part thereof, so far as may be permissible by law.
- (i) to appoint any person or persons (whether incorporated or not) to accept and hold in trust for the Company and property belonging to the Company or in which it is interested, or for any other purposes and to execute and do all such deeds and things as may be requisite in relation to any such trust, and to provide for the remuneration of such trustee or trustees.
- (j) To institute, conduct, defend, compound or abandon any legal proceedings by or against the Company or its officers, or otherwise concerning the affairs of the Company, and also to compound and allow time for payment or satisfaction of any debts due or of any claims or demands by or against the Company.
- (k) To refer any claim or demand by or against the Company or any differences to arbitration and observe and perform any awards made thereon
- (l) To act on behalf of the Company in all matters relating to bankrupts and insolvents.
- (m) To make and give receipts, releases and other discharges for moneys payable to the Company and for the claims and demands of the Company.
- (n) To determine from time to time who shall be entitled to sign on the Company's behalf bills, notes, receipts, acceptances, endorsements, cheques, dividend warrants, releases, contracts and documents and to give the necessary authority for such purposes.
- (o) To invest and deal with any moneys of the Company not immediately required for the purposes thereof; upon such security (not being shares of this Company), or without security and in such manner as they may think fit, and from time to time to vary or realize such investments, provided that save as permitted by Section 187 of the Act, all investment shall be made and held in the Company's name.
- (p) to execute in the name and on behalf of the Company in favour of any Director or other person who may incur or be about to incur any personal liability whether as principal or as surety for the benefit of the Company such mortgages of the Company's property (present and future) as they think fit, covenants, provisions and agreement as shall be agreed on.
- (q) to give to any Director, officer or other person employed by the Company an interest in any particular business or transaction either by way of commission on the gross expenditure thereon or otherwise or a share in the general profits of the Company, and such interest, commission or share of profits shall be treated as a part of the working expenses of the Company.
- (r) to subscribe or contribute or otherwise to assist or to guarantee money to charitable, benevolent religious, scientific, national, public, or any other institutions, objects or purposes, or for any exhibition.
- (s) before recommending any dividend to set aside out of the profits of the Company, such sums as they may think proper for depreciation, or to a Depreciation Fund, General Reserve, a Reserve Fund, Sinking Fund, Insurance Fund or any special or other fund or funds or account or accounts to meet contingencies, or to repay Redeemable Preference Shares, debentures or debenture stock and for special

dividends, and for equalizing dividends, and for repairing, improving, extending and maintaining any part of the property of the Company, and/or for such other purposes, (including the purposes referred to in the last two preceding Sub-Clauses) as the Board may in their absolute discretion think conducive to the interests of the Company, and to invest the several sums so set aside or so much thereof as required to be invested upon such investments (subject to the restrictions imposed by the Act) as the Board may think fit, and from time to time to deal with and vary such investments and dispose of and apply and expend all or any part thereof for the benefit of the Company, in such manner and for such purpose as the Director (subject to such restrictions as aforesaid) in their absolute discretion think conducive to the interests of the Company notwithstanding that the matters to which the Board apply or upon which they extend the same or any part thereof may be matters to or upon which the capital moneys of the Company might rightly be applied or expended and to divide the Reserve, General Reserve, or the Reserve Fund into such special funds as the Board may think fit, and to employ the assets constituting all or any of the above funds or accounts, including the Depreciation Fund, in the business of the Company or in the purchase or repayment of Redeemable Preference Shares, debentures or debenture-stock and that without being bound to keep the same separate from the other assets, and without being bound to pay or allow to the credit of such fund interest at such rate as the Board may think proper.

- (t) to appoint and at their discretion remove or suspend such managers, secretaries, officers, clerks agents and employees for permanent, temporary or special services as they may from time to time think fit, and to determine their powers and duties, and fix their salaries or emoluments and require security in such instances and to such amounts as they may think fit. And also without prejudice as aforesaid, from time to time to provide for the management and transaction of the affairs of the Company in any specified locality in India in such manner as they think fit shall be without prejudice to the general powers conferred by this Sub-Clause.
- (u) to comply with the requirements of any local law, which in their opinion it shall in the interests of the Company be necessary or expedient to comply with.
- (v) from time to time and at any time to establish any Committees for managing any of the affairs of the Company in any specified locality in India or elsewhere and to appoint any persons to be members of such Local Boards, or any managers, or agents, and to fix their remuneration.
- (w) subject to the provisions of Section 179 of the Act and these Articles and at any time to delegate to any such Local Board, or any member or members thereof or any managers so appointed any of the powers, authorities and discretions for the time being vested in the Board of Directors, and to authorities the Members for the time being of any such Committee, or any of them to fill up any vacancies therein and to act notwithstanding vacancies; and any such appointment or delegation under this Article may be made on such terms, and subject to such conditions as the Board of Directors may think fit, and the Board of Directors may at any time remove any person so appointed, and may annul or vary any such delegation.
- (x) generally subject to the provisions of the Act and these Articles to delegate the powers, authorities and discretions vested in the Directors to any person, firm, Company or fluctuating body of persons as aforesaid.
- (y) subject to the provisions of the Act and these Articles for or in relation to any of the matters aforesaid or otherwise for the purposes of the Company, to enter into all such negotiations and contracts and rescind and vary all such contracts and execute and do all such acts, deeds and things in the name and on behalf of the Company as they may consider expedient for or in relation to any of the matters aforesaid or otherwise for the purposes of the Company.

Attorney of the Company

Subject to the provisions of Section 179 of the Act, the Board/Committee may appoint at any time and from time to time by a power-of-attorney under the Company's Seal any person to be the attorney of the Company for such purposes and with such powers, authorities and discretions (not exceeding those vested in or exercisable by the Board in these Articles) and for such period and subject to such conditions as the Board may from time to time think fit, and any such appointment may (if the Board think fit) be made in favour of the members, or any of the members of any firm or Company, or the members, Directors, nominees or Managers of any firm or Company or otherwise in favour of any body or persons, whether nominated directly or indirectly by the Board and any such power-of-attorney may contain such provision for the protection or convenience of persons dealing with such attorney as the Board may think fit.

Power to authorise subdelegation

The Board may authorize any such delegate or attorney as aforesaid to sub-delegate all or any of the powers, authorities and discretion for the time being vested in them.

Board's duty to comply with the provisions of the Act

The Board shall duly comply with the provisions of the Act and in particular with the provision in regard to the registration of the particulars of mortgages and charges affecting the property of the Company or created by it, and to keeping a Register of the Directors, and to sending to the Registrar an annual list of members and a summary of particulars relating thereto, and notice of any consolidation or increase of share capital, and copies of special resolutions and a copy of the Register of Directors and notifications of any changes therein in the manner prescribed under the Act

Borrowing Powers

Powers to borrow

The Board of Directors may from time to time but with such consent of the Company in General Meeting as may be required under Section 180 of the Act, raise any money or any monies or sums of money for the purpose of the Company provided that the monies to be borrowed by the Company, together with the money already borrowed apart from temporary loans obtained from the Company's bankers in the ordinary course or business shall not without the sanction of the Company at a General Meeting exceed the aggregate of the paid-up capital of the Company and its free reserves that is to say reserves not set apart for any specific purpose and in particular but subject to the provisions of Section 179 of the Act, the Board may from time to time at their discretion raise or borrow or secure the payment of any sum or sums of money for the purpose of the Company, by the issue of debentures perpetual or otherwise including debentures convertible into shares of this or any other Company or perpetual annuities and security of any such money so borrowed, raised, or received, mortgage, pledge or charge, the whole or any part of the property, assets, or revenue of the Company present or future, including its uncalled capital by special assignment or otherwise or to transfer or convey the same absolutely or in trust and to give the lenders powers of sale of the property except uncalled capital and other powers as may be expedient and to purchase, redeem or pay off any securities.

Provided that every resolution passed by the Company in General Meeting in relation to the exercise of the power to borrow as stated above shall specify the total amount up to which monies may be borrowed by the Board of Directors.

Delegation of borrowing Powers

The Directors may by a resolution of a meeting of the Board delegate the above power to borrow money otherwise than on debentures to a Committee of Directors or the Managing Directors if any, within the limits prescribed.

Mode

Subject to the provisions of the Act, the Board may, from time to time, at their discretion, borrow monies in such mode as the Board may deem fit.

Redemption Reserve

The Board, may, out of the profits of the Company available for payment of dividend, set aside such sums as prescribed by the Act and the Rules for the purpose of redemption of debentures which may be issued by the Company in such amounts at such premium in such manner and at such period as the Board may think expedient.

Assignment of Debenture

Such debentures, debenture-stock, bonds or other securities may be made assignable free from any equities between the Company and the person to whom the same may be issued.

Terms of Debenture issue

Without prejudice to the provisions of the above mentioned clause 1, 2 & 3, any such debentures, debenture-stock, bonds or other securities may be issued at a discount, premium or otherwise, and with any special privileges as to redemption, drawings, allotment of shares of the Company appointment of Directors.

Provided that debentures, debenture-stock, bonds or other securities with the right to allotment or conversion into shares shall not be issued except with the sanction of the Company in General Meeting.

Any trust deed for the securing of any debenture/ debenture -stock and/or any mortgage deed and/or other bond for securing payment of monies borrowed by or due by the Company and/or any contract or any agreement made by the Company with any person, firm, body corporate, Government or authority who may render or agree to render any financial assistance to the Company by way of loans advanced or by guaranteeing of any loan borrowed or other obligations of the Company or by subscription to the share capital of the Company or provide assistance in any other manner, may provide for the appointment, from time to time, by any such mortgagee, lender, trustee or holders of debentures or contracting party as aforesaid, or one or more persons to be a Director or Directors of the Company. Such trust deed, mortgage deed, bond or contract may provide that the person appointing a Director as aforesaid may from time to time remove any Director so appointed by him and appoint any other person in his place and reviewed for filling up any casual vacancy created by such person vacating office as such Director. Such power shall determine and terminate on the discharge or repayment of the respective mortgage, loan or debt or debentures or on the termination of such contract and any person so appointed as Director under mortgage or bond or debenture trust deed or under such contract shall cease to hold office as such Director on the discharge of the same. Such appointment and provision in such document as aforesaid shall be valid and effective as if contained in these presents.

Register of charges or mortgages

The Board shall cause a proper register to be kept, in accordance with the Act, or all mortgages and charges specifically affecting the property of the Company and shall duly comply with the requirements of the Act in regard to the registration of mortgages and charges therein specified and otherwise.

Subsequent assignees of uncalled capital

Where any uncalled capital of the Company is charged, all persons taking any subsequent charge there on shall take the same subject to such prior charge and shall not be entitled, by notice to the shareholders or otherwise to obtain priority over such prior charge.

Charge in favour of Directors for indemnity

If the Directors or any of them or any other persons, shall become personally liable for the payment of any sum primarily due from the Company, the Board may execute or cause to be executed any mortgage, charge or security over or affecting the whole or any part of the assets of the Company by way of indemnity to secure the Directors or other persons so becoming liable as aforesaid from any loss in respect of such liability.

Proceedings of the Board

When meeting to be convened

The Board of Directors may meet for the conduct of business from time to time and shall so meet at least once in every three months and at least four such meetings shall be held in every year in such a manner that not more than one hundred and twenty days shall intervene between two consecutive meetings of the Board and may adjourn and otherwise regulate its meetings, as it deems fit.

Who may summon Board meeting

Any Director may, at any time summon a meeting of the Board, and Secretary or any person authorised by the Board in this behalf, on the requisition of a Director, shall convene a meeting of the Board in consultation with the Chairman or in his absence, the Managing Director or in his absence, the Whole-time Director.

Notice of Board meeting

A meeting of the Board shall be called by giving not less than seven days' notice in writing to every Director at his address registered with the Company and such notice shall be sent by hand delivery or by post or by electronic means.

Provided that a meeting of the Board may be called at shorter notice to transact urgent business subject to the condition that at least one Independent Director shall be present at the meeting. In case of absence of Independent Directors from such a meeting of the Board, decisions taken at such a meeting shall be circulated to all the Directors and shall be final only on ratification thereof by at least one Independent Director.

Participation at Board meetings

The participation of Directors in a meeting of the Board may be either in person or through video conferencing or audio visual means, as may be prescribed by the Rules or permitted under law.

Quorum for Board meetings

The quorum for a Board meeting shall be one-third of its total strength or two Directors, whichever is higher, and the participation of the Directors by video conferencing or by other audio visual means shall also be counted for the purposes of quorum as provided in the Act.

Where at any time the number of interested Directors as specified under Section 184 of the Act is equal to or exceeds two-thirds of the total strength of the Board, the number of Directors who are not interested Directors and present at the meeting, being not less than two, shall be the quorum during such time.

For the purpose of this clause, 'total strength' shall not include Directors whose places are vacant

Adjournment for want of quorum

Where a meeting of the Board could not be held for want of quorum, then the meeting shall automatically stand adjourned to the same day at the same time and place in the next week or if that day is a national holiday, till the next succeeding day, which is not a national holiday, at the same time and place.

Chairman and Vice Chairman

The Directors may from time to time elect a Chairman and a ViceChairman of the Board.

Who to preside at the meetings of the Board

All the meetings of the Directors shall be presided over by the Chairman if present, but if any meeting of Directors the Chairman be not present at the time appointed for holding the same, the ViceChairman, if present shall preside and if he be not present at such time or is unwilling to act as a Chairman then the Directors shall choose one of the Directors then present to preside at the meeting.

Matters at Board meeting how decided

Save as otherwise expressly provided in the Act, a meeting of the Directors for the time being at which a quorum is present shall be competent to exercise all or any of the authorities, powers and discretions by or under the Articles of the Company for the time being vested in or exercisable by the Directors generally and all matters arising at any meeting of the Board shall be decided by a majority of votes.

Casting vote of Chairman at Board meeting

In case of an equality of votes, the Chairman shall have a second or casting vote.

Committees

The Board may delegate any of their powers to Committees (subject to the provisions of the Act) consisting of such number or numbers of their body as they think fit and they may from time to time revoke or discharge any such Committee either wholly or in part, and either as to persons or purposes.

Participation at Committee Meetings

The participation of Directors in a meeting of the Committee may be either in person or through video conferencing or audio visual means, as may be prescribed by the Rules or permitted under law.

Chairman of Committee

A Committee may elect a Chairman of its meetings unless the Board, while constituting a Committee, has appointed a Chairman of such Committee.

Who to preside at meetings of Committee

If no such Chairman is elected, or if at any meeting the Chairman is not present within five minutes after the time appointed for holding the meeting, the members present may choose one of their members to be Chairman of the meeting.

Committee to meet

A Committee may meet and adjourn as it thinks fit.

Matters at Committee meeting how decided

Matters arising at any meeting of a Committee shall be determined by a majority of votes of the members present unless otherwise stated in the Act

Casting vote of Chairman at Committee meeting

In case of an equality of votes, the Chairman of the Committee shall have a second or casting vote.

Acts of Board or Committee valid notwithstanding defect of appointment

All acts done in any meeting of the Board or of a Committee thereof or by any person acting as a Director, shall, notwithstanding that it may be afterwards discovered that there was some defect in the appointment of any one or more of such Directors or of any person acting as aforesaid, or that they or any of them were disqualified or that his or their appointment had terminated, be as valid as if every such Director or such person had been duly appointed and was qualified to be a Director.

Passing of resolution by circulation

Subject to the provisions of the Act, a resolution in writing, signed, whether manually or by electronic mode or approved electronically through e-mail or any other permitted mode, by a majority of the members of the Board or of a Committee thereof, for the time being entitled to receive notice of a meeting of the Board or Committee, shall be valid and effective as if it had been passed at a meeting of the Board or Committee, duly convened and held.

Minutes of the proceedings of Board of Directors and Committees to be kept

The Board shall cause minutes of the meetings of the Board of Directors and of Committees of the Board to be duly entered in a book or books provided for the purpose in accordance with the relevant provisions of Section 118 of the Act. The minutes shall contain a fair and correct summary of the proceedings at the meeting including the following:

(a) the names of the Directors present at the meetings of the Board of Directors or of any Committee of the Board; (b) in the case of each resolution passed at the meeting, the names of the Directors, if any, dissenting from or not concurring in the resolution.

All such minutes of the meetings of the Directors, or of any Committees shall be signed by the Chairman of such meeting or the Chairman of the next succeeding meeting and all the minutes purported to be so signed shall for all purposes whatsoever be prima facie evidence of the actual passing of the resolutions recorded.

The Chairman of the Meeting may exclude at his absolute discretion such of the matters as are or would reasonably be regarded as defamatory of any person, irrelevant, or immaterial to the proceedings or detrimental to the interests of the Company.

Managing Director

Business to be carried on by the Managing Director

(a) Subject to the control and supervision of the Board of Directors, the business of the Company shall be carried on by one or more Managing Directors.

The Board may from time to time resolve to appoint one or more Managing Directors subject to the approval of the shareholders provided that such appointments shall not be made for a term of more than five years at a time or such term as prescribed by the Act.

- (b) If a Managing Director ceases to hold office as Director he shall ipso facto and immediately cease to be a Managing Director.
- (c) In the event of any vacancy arising in the office of a Managing Director or if the Board resolve to increase the number of Managing Directors, the vacancy shall be filled by the Board of Directors and the Managing Directors so appointed shall hold the office for such period as the Board of Directors may fix.

More than one Managing Director

Where there is more than one Managing Director, the Board may, for the limited purpose of reference, designate any of them as Joint Managing Director or in any other manner as it may deem fit.

Remuneration of Managing Director

A Managing Director may, be paid such remuneration (whether by way of salary, perquisites, commission or participation in profits, or otherwise or partly in one way and partly in another) as the Board with the approval of the members in General Meeting may determine.

Powers to be exercised severally

All powers and duties vested in the Managing Directors for the time being in accordance with the provisions of these presents or by a resolution of the Board of Directors may be exercised by any one of them.

Expenses to be charged to the Company

The Managing Directors shall be entitled to charge and be paid for all actual expenses, if any, which they may incur for or in connection with the business of the Company. They shall be entitled to appoint employees in connection with management of the affairs of the Company and shall be entitled to be paid by the Company for any remuneration that they may pay to such full-time employees/ part-time employees.

Power of Managing Directors

The Managing Directors, shall, subject to the supervision and control of the Board have power to do all acts and things which the Managing Directors shall think usual necessary or desirable in the management of the affairs of the Company. Without prejudice to their general powers conferred hereby, they shall have the following powers subject to the supervision and control of the Board:

- (a) to pay the costs, charges, and expenses, preliminary and incidental to the promotion, formation, establishment and registration of the Company and subsequent to the registration fees and stamps paid in respect thereof and the costs of advertising, printing, stationery, brokerage, legal charges, furniture and fittings of office and such other costs.
- (b) to sell for cash or on credit and either wholesale or in retail and for ready or future delivery and realize the proceeds of sale of property, movable or immovable or any rights or privileges belonging to the Company, or in which the Company is interested or over which the

Company may have any such powers of disposal and to exchange any such property or rights belonging to the Company for other property or rights.

- (c) to determine, from time to time who shall be entitled to sign on the Company's dividend warrants, releases, contracts, and documents and to give the necessary authority for such purposes.
- (d) to execute all deeds, agreements, contracts, receipt and other documents that may be necessary or expedient for the purposes of the Company and to make and give receipts, releases and other discharges for moneys or goods or property received in the usual course of business of the Company or lent or payable to or belonging to the Company and for the claims and for the claims and demands of the Company.
- (e) to institute, conduct, defend, compound or abandon any actions, suits and legal proceedings by or against the Company or its officers, or otherwise concerning the affairs of the Company and also to compound or compromise or submit to arbitration the same actions suits and legal proceedings.
- (f) to enter into, vary or cancel all manner of contracts on behalf of the Company.
- (g) to engage and in their discretion to remove, suspend, dismiss and remunerate bankers, legal advisers, accountants, Managers, cashiers, clerks, agents, commission agents, dealers, brokers, foremen, servants, employees or vary description and to employ and remunerate such professional or technical or skilled assistants as from time to time may in their opinion be necessary or advisable in the interests of the Company and upon such terms as to duration of employment, remuneration or otherwise and may require security in such instances and to such amounts as the Managing Directors think fit
- (h) to acquire by purchase, lease, exchange, pledge, hypothecation or otherwise transfer lands, estates, fields, buildings, office showrooms, godowns and other buildings in the State of Tamil Nadu or elsewhere Machinery, Engine, Plant, Rolling Stock, Tools, Machine Tools, Outfits, Stores, Hardware and any other materials of whatever description either on credit or for cash and for present or future delivery.
- to plant, develop, improve, cut down, process, sell or otherwise dispose of the products of the Company and to incur all expenses in this behalf.
- (j) to erect, maintain, repair, equip, alter and extend buildings and machinery in the State of Tamil Nadu or in any other place.
- (k) to enter into all such negotiations and contracts and rescind and vary all such contracts, and execute and do all such acts, deeds and things in the name and on behalf of the Company as they may consider expedient for or in relation to any of the matters aforesaid or otherwise for the purposes of the Company.
- (l) to pay all moneys due by the Company and look after the finance of the Company.
- (m) to open current and time-deposit accounts or other accounts with banker or bankers at their choice, and to operate on such accounts and also when necessary to overdraw or take loans on such account on the security of the Company or of any of its assets.
- (n) to draw, accept, endorse, discount, negotiate and discharge on behalf of the Company all bills of exchange, promissory notes, cheques, hundies, drafts, railway receipts, dock warrants, delivery orders, Government promissory notes, other Government instruments, bonds, debentures or debenture-stocks of Corporation, Local Bodies, Port Trusts, Improvement Trusts or other corporate bodies and to execute transfer deeds for transferring stocks, shares or stock

certificates of the Government and other local or corporate bodies in connection with any business or any subject of the Company.

- (o) Subject to the borrowing limits approved by the Board and the members, the Company may borrow from time to time such sums of money for the purposes of the Company upon such terms as may be expedient and with or without security.
- (p) to receive and give effectual receipts and discharge on behalf of and against the Company for moneys, funds, goods, or property lent, payable or belonging to the Company or for advances against goods/assets of the Company.
- (q) to make or receive advance of money, goods, machinery, plant and other things by way of sale, mortgage, hypothecation, lien, pledge, deposit or otherwise in such manner and on such terms as the Managing Director may deem fit.
- (r) to submit to arbitration and enforce the fulfilment of awards regarding any claims in which the Company may be interested, to adjust, settle or compromise any claims due to or by the Company and to give to debtors of the Company time for payment.
- (s) to institute, appear in or defend any legal proceeding in the name of and on behalf of the Company to sign any pledging and other documents to engage and to instruct any Advocate, Solicitors and Lawyers and to execute any vakalat or other authority in their favour and to compound and compromise any claim suit or proceedings.
- (t) to make all manner of insurances.
- (u) to delegate all or any of the powers, authorities and discretions for the time being vested in the Managing Directors and also from time to time provide by the appointment of an attorney or attorneys to sign, seal, execute, deliver register or causes to be registered all instruments, deeds, documents or writings, usually necessary or expedient for any of the purposes of the Company and not requiring the common seal of the Company. Provided that the Board may from time to time revoke withdraw alter or vary all or any of the above powers. Provided that the Managing Directors shall not exercise the power to –
 - (i) make calls of shareholders in respect of moneys unpaid on the shares of the Company;
 - (ii) borrow moneys or make loans except within the limits previously fixed by the Directors at a Board Meeting; or
 - (iii) invest funds of the Company within the limits previously fixed by the Board at its meeting.
- (v) to perform such other acts, things, deeds, matters as may be required for carrying on the operations of the Company.

Whole-time Directors

Whole-time Director

The Board of Directors may appoint one or more persons as Wholetime Director(s) and may designate them as Executive Chairman, Executive Director, President, Chief Executive Officer or any other appropriate designation as the Board may deem fit.

The Whole-time Director(s) shall function subject to the supervision and control of the Board of Directors and exercise such powers as conferred on them by the Board.

A Whole-time Director may be paid such remuneration (whether by way of salary, perquisites, commission or participation in profits, or otherwise or partly in one way and partly in another) as the Board with the approval of the members in General Meeting may, subject to the provisions of Section 196, 197 of the Act and Rules referred therein, or any other law applicable for the time being in force in that behalf, determine.

The Whole-time Director(s) shall not be liable to retire by rotation, so long as they hold such office.

Chief Executive Officer, Manager, Company Secretary and Chief Financial Officer

Chief Executive Officer, Company Secretary, Manager and Chief Financial Officer etc.

Subject to the provisions of the Act,—

A Chief Executive Officer, Manager, Company Secretary or Chief Financial Officer may be appointed by the Board for such term, at such remuneration and upon such conditions as it may think fit; and any Chief Executive Officer, Manager, Company Secretary or Chief Financial Officer so appointed may be removed by means of a resolution of the Board

A Director may be appointed as Chief Executive Officer, Manager, Company Secretary or Chief Financial Officer A Director may be appointed as Chief Executive Officer, Manager, Company Secretary or Chief Financial Officer.

Designated Directors

The Board of Directors shall have power, from time to time and at any time, to appoint any person who is in the employment of the Company as "Special Director" on such terms and conditions as to remuneration and otherwise as the Board may deem fit and at the discretion to remove or suspend such person from the said office. Any person so appointed shall not be a Director of the Company for any of the purposes of the Act, nor shall he have any of the powers of, or be subject to any of the duties of a Director.

The use of the word "Director" in the said designation shall not be construed as constituting such person a Director of the Company for any of the purposes of the Act.

Subject as aforesaid, every person appointed as "Special Director" shall exercise such powers and discharge such duties as the Board of Directors may from time to time determine.

Signing by Director and 23.4. Chief Executive Officer, Manager, Company Secretary or Chief Financial Officer etc.

performed All acts matters he those requiring orto or authentication/authorisation/approval a Director and Chief by Executive Officer/Manager/Company Secretary/Chief Financial Officer shall not be fulfilled by it being done by or to the same person acting both as a Director and as, or in the place of, a Chief Executive Officer/Manager/Company Secretary/Chief Financial Officer.

Dividends and Reserve

Company in General Meeting may declare dividends

The Company in General Meeting may subject to Section 123 of the Act declare dividends to be paid to members, but no dividend so declared shall exceed the amount recommended by the Board.

Interim dividends

Subject to the provisions of the Act, the Board may from time to time pay to the members such interim dividends of such amount on such class of shares and at such times as it may think fit.

Declaration of Dividend

Dividend shall be declared or paid by a Company for any financial year

- (a) out of the profits of the Company for that year arrived at after providing for depreciation in accordance with the provisions of this Act, or out of the profits of the Company for any previous financial year or years arrived at after providing for depreciation in accordance with the provisions of that sub-section and remaining undistributed, or out of both; or
- (b) out of money provided by the Central Government or a State Government for the payment of dividend by the Company in pursuance of a guarantee given by that Government.

Where, owing to inadequacy or absence of profits in any financial year, if the Company proposes to declare dividend out of the accumulated profits earned by it in its previous years and transferred to the reserves, such declaration of dividend shall be made subject to the fulfilment of the conditions as prescribed in the Rules.

No dividend shall be declared or paid by a Company from its reserves other than free reserves.

Setting aside sums for reserve

The Board may, before recommending any dividend, set aside out of the profits of the Company such sums as it thinks fit as a reserve or reserves which shall, at the discretion

of the Board, be applied for any purpose to which the profits of the Company may be properly applied, including provision for meeting contingencies or for equalising dividends; and pending such application, may, at the like discretion, either be employed in the business of the Company or be invested in such investments (other than shares of the Company) as the Board may, from time to time, think fit.

Carry forward of profits

The Board may also carry forward any profits which it may consider necessary not to divide, without setting them aside as a reserve.

Proportion of Dividend

Subject to the rights of persons, if any, entitled to shares with special rights as to dividends, all dividends shall be declared and paid according to the amounts paid or credited as paid up on the shares. No amount paid or credited as paid on a share in advance of calls shall be treated for the purpose of this Article as paid on the share.

Dividends to be apportioned

All dividends shall be apportioned and paid proportionately to the amounts paid or credited as paid on the shares during any portion or portions of the period in respect of which the dividend is paid; but if any share is issued on terms providing that it shall rank for dividend as from a particular date such share shall rank for dividend accordingly.

No member to receive dividend whilst indebted to the Company and Company's right to reimbursement therefrom

The Board may deduct from any dividend payable to any member all sums of money, if any, presently payable by him to the Company on account of calls or otherwise in relation to the shares of the Company.

Retention of dividends

The Board may retain dividends payable upon shares in respect of which any person is, under the Transmission Clause hereinbefore contained, entitled to become a member, until such person shall become a member in respect of such shares.

Dividend how remitted

Any dividend, interest or other monies payable in cash in respect of shares may be paid by electronic mode or by cheque or warrant sent through the post or such other manner as may be directed by the applicable laws, directed to the registered address of the holder or, in the case of joint holders, to the registered address of that one of the joint holders who is first named on the register of members, or to such person and to such address as the holder or joint holders may in writing direct.

Every dividend shall be paid or the warrant or instrument thereof shall be despatched within the time provided in the Act except in the following cases namely:

- Where the dividend could not be paid by reason of operation of any law;
- Where a shareholder has given directions to the Company regarding the payment of dividend and those directions cannot be complied with and the same has been communicated to the shareholder;
- Where there is a dispute regarding the right of the dividend;
- Where the dividend has been lawfully adjusted by the Company against any sum due to it from the shareholder; or

Instrument of payment

Every such cheque or warrant, if paid in physical form, shall be made payable to the order of the person to whom it is sent.

Discharge to Company

Payment in any way whatsoever shall be made at the risk of the person entitled to the money paid or to be paid. The Company will not be responsible for a payment which is lost or delayed. The Company will be deemed to having made a payment and received a good discharge for it if a payment using any of the foregoing permissible means is made.

Further, in case of joint holders, dividend paid to the first holder shall be an effective discharge.

No interest on dividends

No dividend shall bear interest against the Company.

Waiver of dividends

The waiver in whole or in part of any dividend on any share by any document (whether or not under seal) shall be effective only if such document is signed by the member (or the person entitled to the share in consequence of the death or bankruptcy of the holder) and delivered to the Company and if or to the extent that the same is accepted as such or acted upon by the Board.

Unclaimed or Unpaid Dividend

Notice of any dividend that may have been declared shall be given in manner hereinafter mentioned to the persons entitled to the shares therein mentioned. No unclaimed or unpaid dividends shall be forfeited by the Board.

The Board shall comply with applicable provisions of the Act in respect of any unclaimed or unpaid dividend including transfer of such dividends (and shares thereto) thereto to the Investor Education and Protection Fund in the manner as may be prescribed from time to time

Capitalisation of profits

Capitalisation

Sum how applied

The Company by resolution, as prescribed under the Act, in General Meeting may, upon the recommendation of the Board, resolve —

- (a) that it is desirable to capitalise any part of the amount for the time being standing to the credit of any of the Company's reserve accounts, or to the credit of the profit and loss account, or otherwise available for distribution; and
- (b) that such sum be accordingly set free for distribution in the manner specified in clause (2) below amongst the members who would have been entitled thereto, if distributed by way of dividend and in the same proportions.

The sum aforesaid shall not be paid in cash but shall be applied, subject to the provision contained in clause (3) below, either in or towards:

- (a) paying up any amounts for the time being unpaid on any shares held by such members respectively;
- (b) paying up in full, unissued shares or other securities of the Company to be allotted and distributed, credited as fully paid-up, to and amongst such members in the proportions aforesaid;
- (c) partly in the way specified in sub-clause (a) and partly in that specified in sub-clause (b).

A securities premium account and a capital redemption reserve account or any other permissible reserve account may, for the purposes of this Article, be applied in the paying up of unissued shares to be issued to members of the Company as fully paid bonus shares;

The Board shall give effect to the resolution passed by the Company in pursuance of this Article.

Powers of the Board for capitalisation

Whenever such a resolution as aforesaid shall have been passed, the Board shall -

- (a) make all appropriations and applications of the amounts resolved to be capitalised thereby, and all allotments and issues of fully paid shares or other securities, if any; and
- (b) generally do all acts and things required to give effect thereto.

Board's power to issue fractional certificate / coupon etc.

The Board shall have power—

- (a) to make such provisions, by the issue of fractional certificates/ coupons or by payment in cash or otherwise as it thinks fit, for the case of shares or other securities becoming distributable in fractions; and
- (b) to authorise any person to enter, on behalf of all the members entitled thereto, into an agreement with the Company providing for the allotment to them respectively, credited as fully paid-up, of any further shares or other securities to which they may be entitled upon such capitalisation, or as the case may require, for the payment by the Company on their behalf, by the application thereto of their respective proportions of profits resolved to be capitalised, of the amount or any part of the amounts remaining unpaid on their existing shares.

Agreement binding on members

Any agreement made under such authority shall be effective and binding on such members.

Accounts

Books of accounts to be kept

The Company shall keep at its registered office proper books of account and other relevant books and papers and financial statements for every financial year which give a true and fair view of the state of its affairs, including that of its branch office(s), if any.

The Board of Directors may decide to keep all or any of the books of account aforesaid and other relevant papers at such other place in India as it may decide subject to the provisions of Section 128 of the Act and the Rules referred therein.

Inspection by Directors

The books of account and books and papers of the Company, or any of them, shall be open to the inspection by any Director during business hours in accordance with the applicable provisions of the Act and the Rules.

Inspection by members

The Board shall from time to time determine whether and to what extent and at what times and places and under what conditions and regulations the accounts and books of the Company or any of them shall be open to the inspection of members not being Directors, and no member (not being a Director) shall have any right of inspecting any account or book or document of the Company except as conferred by law or authorized by the Board or by the Company in General Meeting.

Preservation of books of accounts of the Company

The books of account of every Company relating to a period of not less than eight financial years immediately preceding the current year together with the vouchers relevant to any entry in such books of account shall be preserved in good order.

Statement of Accounts to be furnished in General Meeting

The Board of Directors shall lay before each Annual General Meeting, the financial statements for the financial year (standalone) which includes balance sheet, profit and loss account for the financial year, cash flow statement, a statement of changes in equity, if applicable; and any explanatory note annexed to, or forming part of, any document referred hereinabove.

Consolidated Financial Statements to be furnished in General Meeting

The Company shall in addition to financial statements provided herein above prepare a consolidated financial statement of the Company and of all the subsidiaries of the Company which shall also be laid before the Annual General meeting of the Company along with the standalone financial statements.

Authentication of Financial Statements

The financial statements of the Company shall be approved by the Board of Directors before they are signed on behalf of the Board by the Chairman of the Company where he is authorised by the Board or by two Directors out of which one shall be Managing Director and the Chief Executive Officer, if he is a Director in the Company, the Chief Financial Officer and the Company Secretary of the Company.

Auditors' Report

The Auditors' report shall be attached to every financial statement.

Board's report to be attached to the Financial Statements

The report by the Board of Directors containing matters as prescribed under Section 134 of the Act and the Rules referred therein shall be signed in the manner prescribed in the Act and be annexed to the financial statements laid before a Company in a General Meeting.

Right of member to copies of audited financial statements

Without prejudice to the provisions of Section 101 of the Act, a copy of the financial statements, including consolidated financial statements, auditor's report and every other document required by law to be annexed or attached to the financial statements, which are to be laid before a Company in its General Meeting, shall be sent to every member of the Company, to every trustee for the debenture-holder of any debentures issued by the Company and to all persons other than such member or trustee, being the person so entitled, not less than twenty-one days before the date of the General meeting.

Provided that the provisions of this clause shall be deemed to be complied with, if the copies of the documents are made available for inspection at its registered office during working hours for a period of twenty-one days before the date of the meeting and a statement containing the salient features of such documents as prescribed by the Act or copies of the documents, as the Company may deem fit, is sent to every member of the Company and to every trustee for the holders of any debentures issued by the Company not less than twenty-one days before the date of the meeting unless the shareholders ask for full financial statements.

Audit

Accounts to be audited

27.1. The financial statements of the Company shall be audited by one or more Auditors to be appointed pursuant to the provisions of Section 139 of the Act and the Rules referred therein.

Appointment of Statutory Auditors

Subject to the Article 27.3 and the Provisions of the Act, the Company at an Annual General meeting shall appoint an individual or firm as a Statutory Auditor who shall hold office for a term as may be recommended by the Board and approved by the Members.

Provided that, subject to the provisions of the Act, the appointment of Statutory Auditors shall be ratified by members at every Annual General Meeting.

Term of Statutory Auditors and rotation

The Company shall not appoint:

- (a) an individual as auditor for more than one term of five consecutive years; and
- (b) an audit firm as auditor for more than two terms of five consecutive years:

Further, (i) an individual auditor who has completed his term under clause (a) shall not be eligible for re-appointment as auditor in the Company for five years from the completion of his term; (ii) an audit firm which has completed its term under clause (b), shall not be eligible for re-appointment as auditor in the Company for five years from the completion of such term.

The above conditions of term and rotation will be subject to the provisions of the Act from time to time.

Retiring Auditors eligible for reappointment

Subject to the Provisions of the Act and related Rules, a retiring auditor may be reappointed at an annual general meeting if

- He is not disqualified for re-appointment;
- He has not given the Company a notice in writing of his unwillingness to be reappointed;
- a resolution has not been passed at that meeting appointing some other auditor or providing expressly that he shall not be reappointed;

Eligibility, qualifications and disqualifications of Auditors

An individual or firm shall be appointed at the Annual General Meeting subject to the fulfilment of the eligibility criteria, qualifications and disqualifications prescribed under the Act.

Casual Vacancy in the office of Statutory Auditor

Any casual vacancy in the office of a Statutory Auditor shall be filled by the Board within thirty days from the date on which such vacancy arose.

But if such casual vacancy is as a result of resignation of a Statutory Auditor, such appointments will also be required to be approved by the members within 3 months from the date of recommendation by the Board in this regard.

Audit of Branch office

The Company shall comply with the provisions of Section 143 of the Act in relation to the audit of the accounts of Branch Offices of the Company.

Remuneration of Statutory Auditors

The Remuneration of the Statutory Auditors of the Company shall be fixed by the Company in General Meeting.

The remuneration shall, in addition to the fee payable to an auditor, include the expenses, if any, incurred by the auditor in connection with the audit of the Company and any facility extended to him but need not include any remuneration paid to him for any other service rendered by him at the request of the Company.

Appointment of Secretarial Auditor

The Board may appoint a Company Secretary in practice as a Secretarial Auditor, if so required under Section 204 of the Act and the Rules referred therein.

Appointment of Internal Auditor

The Board may appoint an Internal Auditor, if so required under Section 138 of the Act, who shall either be a Chartered Accountant or a Cost Accountant or such other professional as the Board may decide from time to time

Appointment of Cost Auditor

The Board may appoint a Cost Accountant in practice or such other professional as may be prescribed in the Act, if so directed by the Central Government under Section 148 of the Act from time to time.

The remuneration determined by the Board for the Cost Auditor is required to be ratified subsequently by the shareholders of the Company.

Powers and Duties of Auditors

The powers and duties of the Statutory Auditors, Cost Auditors and Secretarial Auditors shall be as per the provisions of Section 143 of the Act.

The Seal

The seal, its custody and use

The Board of Directors shall provide a Common Seal of the Company and they shall have power from time to time to destroy the same and substitute a new seal in lieu thereof. The Common Seal shall be kept at the registered office of the Company and committed to the custody of the Managing Director or Secretary.

Every deed or other instrument to which the Common Seal is required to be affixed shall, unless the same is executed by a duly constituted attorney for the Company or unless otherwise authorised by the Board, be signed by at least one Director in whose presence the Common Seal shall have been affixed and countersigned by the Secretary or such other person as may, from time to time, be authorised by the Board.

Notices

Service of documents and Notice

The Company shall send all documents or notices or other communications to members either personally or by post or registered post or speed post or courier to the address provided by him to the Company or through electronic mode or any other mode prescribed by the Act.

Where a notice is sent by post, service of notice shall be deemed to have been effected in the case of a notice of a meeting at the expiration of 48 hours after the notice is posted and in any other case at the time at which the letter would be delivered in the ordinary course of post.

Service on persons acquiring shares on death or insolvency of members

A document may be served by the Company to the persons entitled to a share in consequences of the death or insolvency of a member by sending it through the post or such other permitted mode addressed to them by name or by the title of representatives of the deceased or assignees of the insolvent or by any like description at the address (if any) supplied for the purpose by the persons claiming to be so entitled or (until such an address has been so supplied) by serving the document in any manner in which the same might have been served if death or insolvency had not occurred.

Notice to joint-holders

A notice/document may be given by the Company to the joint-holders of a share by giving it to the joint-holder named first in the register in respect of the share.

To whom notice of General Meeting to be given

Subject to the provisions of the Act and these Articles, the notice of General Meetings shall be given:

- (a) to members of the Company,
- (b) to the person entitled to a share in consequence of the death or insolvency of a member as provided by Article 29.2 or as authorised by the Act;
- (c) to Directors of the Company
- (d) to Debenture Trustee(s), if any
- (e) to the Statutory Auditor(s), Secretarial Auditor, if any and Cost Auditor, if any of the Company.
- (f) to any other person as specified under the Act from time to time

Service of notices by members

All notices to be given on the part of members to the Company shall be left at or sent by registered post or courier or speed post to the registered office of the Company or may be sent by means of such electronic mode or other mode as may be prescribed from time to time

Registers

Statutory registers

The Company shall keep and maintain at its registered office all statutory registers namely, register of charges, register of members, register of debenture holders, register of any other security holders, the register and index of beneficial owners and annual return, register of loans, guarantees, security and acquisitions, register of investments not held in its own name, register of contracts and arrangements and such other registers as may be prescribed from time to time for such duration as the Board may, unless otherwise

prescribed, decide, and in such manner and containing such particulars as prescribed by the Act and the Rules.

The registers and copies of annual return shall be open for inspection between 11 a.m. and 1 p.m. on all working days, other than Saturdays, at the registered office of the Company by the persons entitled thereto on payment, where required, of such fees as may be fixed by the Board but not exceeding the limits prescribed by the Rules.

The Company may exercise the powers conferred on it by the Act with regard to the keeping of a foreign register; and the Board may (subject to the provisions of the Act) make and vary such regulations as it may think fit with respect to the keeping of any such register.

The foreign register shall be open for inspection and may be closed, and extracts may be taken therefrom and copies thereof may be required, in the same manner, *mutatis mutandis*, as is applicable to the register of members.

Winding up

Foreign register

Winding up of Company

Subject to the applicable provisions of the Act and the Rules made thereunder -

If the Company shall be wound up and the assets available for distribution amongst members as such shall be insufficient to repay the whole of the paid-up capital or capital deemed to be paid-up, such assets shall be distributed so that as nearly as may be the losses shall be borne by the members in proportion to the capital paid-up or deemed to be paid-up at the commencement of the winding up, on the shares held by them respectively; and if in a winding up the assets available for distribution amongst the members shall be more than sufficient to repay the whole of the capital paid-up at the commencement of the winding up, the excess shall be distributed amongst the members in proportion to the capital paid-up or deemed to be paid-up at the commencement of the winding up on the shares held by them respectively. Where capital is paid-up on any shares in advance of calls upon the footing that the same shall carry interest, such capital shall be excluded and shall be repayable in full before any distribution is made on the paid-up capital or capital deemed to be paid-up together with interest at the rate agreed upon. The provisions of this article shall be subject to any special rights or liabilities attached to any special class of shares forming part of the capital of the Company.

If the Company shall be wound up, the liquidator may, with the sanction of a special resolution of the Company and any other sanctions required under the Act, divide amongst the members, in specie or kind, the whole or any part of the assets of the Company, whether they shall consist of property of the same kind or not.

For the purpose aforesaid, the liquidator may set such value as he deems fair upon any property to be divided as aforesaid and may determine how such division shall be carried out as between the members or different classes of members.

The liquidator may, with the like sanction, vest the whole or any part of such assets in trustees upon such trusts for the benefit of the contributories if he considers necessary, but so that no member shall be compelled to accept any shares or other securities whereon there is any liability.

Indemnity and Insurance

Directors and officers right to indemnity

Subject to the provisions of the Act, every Director, Managing Director, Manager, Whole-time Director, Chief Financial Officer, Company Secretary or any other officer for the time being of the Company shall be indemnified by the Company against any liability and it shall be the duty of the Board to pay out of the funds of the Company, all costs, losses and expenses (including travelling expenses) which any such officer may incur or become liable to by reasons of any contract entered into or act done, concurred in or omitted in or about the execution of his duty or supposed duty in his office and advice except such (if any) as he shall incur through his own wilful neglect or default respectively and no such officer shall be answerable for the acts, receipts, neglects or defaults of the other or others of them or for joining in any receipts for the sake of conformity or for any bankers or other persons with whom any money or assets belonging to the Company shall or may be lodged or deposited for safe custody or for any loss, misfortune or damage which may happen in the execution of his office or advice or in relation thereto unless the same shall happen by or through his own wilful neglect or default.

Subject as aforesaid, every Director, Managing Director, Manager, Company Secretary, Chief Financial Officer or other officer of the Company shall be indemnified against any liability incurred by him in defending any proceedings, whether civil or criminal in which

judgement is given in his favour or in which he is acquitted or discharged or in connection with any application under Section 463 of the Act in which relief is given to him by the Court

Insurance

The Company may take and maintain any insurance as the Board may think fit on behalf of its present and/or former Directors and Officers for indemnifying all or any of them against any liability for any acts in relation to the Company for which they may be liable but have acted honestly and reasonably.

General Power

General power

Wherever in the Act or Rules, it has been provided that the Company shall have any right, privilege or authority or that the Company could carry out any transaction only if the Company is so authorized by its Articles, then and in that case this Article authorizes and empowers the Company to have such rights, privileges or authorities and to carry out such transactions as have been permitted by the Act, without there being any specific Article in that behalf herein provided.

Secrecy

Secrecy

No member shall be entitled to visit any works of the Company without the permission of the Board or to require discovery of or any information respecting any detail of the Company's working, trading or any matter which is or may be in the nature of a secret, mystery of trade or secret process, which may relate to the conduct of the business of the Company and which in the opinion of the Directors, it will be inexpedient in the interest of the members of the Company to communicate to the public.

MATERIAL CONTRACTS AND DOCUMENTS FOR INSPECTION

The following contracts which are or may be deemed material have been entered or are to be entered into by our Company. These contracts and also the documents for inspection referred to hereunder, may be inspected at the Registered Office of our Company from 10:00 a.m. to 5:00 p.m. on any Working Day from the date of filing of this Draft Shelf Prospectus with the Stock Exchanges until the Issue Closing Date.

A. Material Contracts

- 1. Issue Agreement dated March 31, 2023 executed between our Company and the Lead Manager.
- 2. Registrar Agreement dated March 31, 2023 executed between our Company and the Registrar to the Issue.
- 3. Debenture Trustee Agreement dated March 31, 2023 executed between our Company and the Debenture Trustee.
- 4. Agreed form of Debenture Trust Deed to be executed between our Company and the Debenture Trustee.
- 5. Tripartite Agreement dated November 26, 1997 entered into between our Company, Registrar to the Issue (formerly known as Karvy Consultants Limited) and NSDL.
- 6. Tripartite Agreement dated January 28, 2000 entered into between our Company, Registrar to the Issue (formerly known as Karvy Consultants Limited) and CDSL.

B. Material Documents

- 1. Memorandum of Association and Articles of Association of our Company.
- 2. Certificate of incorporation dated August 17, 1978 issued to our Company, under the name 'Cholamandalam Investment and Finance Company Limited' by the Registrar of Companies, Tamil Nadu at Chennai.
- 3. Fresh certificate of incorporation dated April 12, 2006 issued to our Company pursuant to change of name of our Company from 'Cholamandalam Investment and Finance Company Limited' to 'Cholamandalam DBS Finance Limited' issued by the RoC.
- 4. Fresh certificate of incorporation dated June 2, 2010 issued to our Company pursuant to change of name of our Company from 'Cholamandalam DBS Finance Limited' to 'Cholamandalam Investment and Finance Company Limited'.
- 4. The certificate of registration bearing number 07-00306 dated June 9, 2011 issued by the RBI to commence/carry on the business of non-banking financial institution.
- 5. The certificate of registration bearing number N-07-00893 dated December 15, 2022 issued by the RBI to commence/ carry on the factoring business without accepting public deposits.
- 6. Share Subscription Agreement dated September 15, 2021 executed by and amongst our Company, Amit Jain, Amit Hooja, Paytail Commerce Private Limited, Vikas Garg and Amit Kumar Chaturvedi.
- 7. Share Purchase Agreement dated January 17, 2022, executed by and amongst our Company, Payswiff Technologies Private Limited and the sellers specified therein.
- 8. Scheme of Amalgamation between Payswiff Solutions Private Limited, Payswiff Services Private Limited, Payswiff Technologies Private Limited and their respective shareholders and creditors.
- 9. Share Swap Agreement dated March 28, 2023 entered amongst our Company and TVS Supply Chain Solutions Limited, White Data Systems India Private Limited, Vellayan Narayanan, Vellayan Lakshmanan and S Ramesh Kumar.
- 10. Credit rating letter and credit rating rationale dated February 15, 2023 (further revalidated on March 20, 2023) from India Ratings assigning a rating IND AA+/Stable to the NCDs.
- 11. Credit rating letter and credit rating rationale dated March 16, 2023 from ICRA assigning a rating [ICRA]AA+(Stable) to the NCDs.
- 12. Copy of the resolution passed at a meeting of Board of Directors held on January 31, 2023 authorising this Issue for an amount aggregating up to ₹ 5,000 crores.

- 13. Copy of the resolution passed by our Shareholders, pursuant to Sections 180(1)(a) and 180(1)(c) of the Companies Act, 2013, at the AGM held July 29, 2022, approving the overall borrowing limit and security creation limits of our Company.
- 14. Copy of the resolution of our Debenture Committee dated March 31, 2023 for approval of this Draft Shelf Prospectus.
- 15. Consents of our Directors, Lead Manager to the Issue, Chief Financial Officer, Company Secretary and Compliance Officer, Debenture Trustee for the NCDs, Credit Rating Agency for this Issue, Legal Advisor to the Issue, Bankers to the Company, the Registrar to the Issue, to include their names in this Draft Shelf Prospectus in their respective capacity.
- 16. The consent dated March 31, 2023 from the Joint Statutory Auditors of our Company, namely M/s. Price Waterhouse LLP and M/s. Sundaram & Srinivasan for inclusion of: (a) their names as the Joint Statutory Auditors and as "experts" as defined under Section 2(38) of the Companies Act, and (b) examination reports on the Reformatted Financial Information as at and for each of the years ended March 31, 2022, March 31, 2021, March 31, 2020.
- 17. Consent letter from M/s. Sundaram & Srinivasan for inclusion of the statement of possible tax benefits available to the debenture holders in the form and context in which they appear in this Draft Shelf Prospectus.
- 18. Statement of possible tax benefits dated March 31, 2023 issued by our M/s Sundaram and Srinivasan.
- 19. Annual reports of our Company for the financial years ended March 31, 2022, 2021 and 2020.
- 20. Examination report dated March 31, 2023 from the Joint Statutory Auditors of our Company in relation to the Reformatted Standalone Financial Information and Reformatted Consolidated Financial Information for the financial years ended March 31, 2022, March 31, 2021 and March 31, 2020.
- 21. Limited Review Financials as at and for the nine month period ended December 31, 2022.
- 22. Due diligence certificate dated [•] filed by the Lead Manager with SEBI.
- 23. Due diligence certificate dated March 31, 2023 from the Debenture Trustee to the Issue.
- 24. In-principle approval dated [•] for the Issue issued by BSE.
- 25. In-principle approval dated [●] for the Issue issued by NSE.

DECLARATION

We, the Directors of the Company, hereby certify and declare that all the applicable legal requirements in connection with the Issue and the Company including the all relevant provisions of the Companies Act, 2013, as amended, and the rules prescribed thereunder, to the extent applicable and the guidelines issued by the Government of India and/or the regulations/guidelines/circulars issued by the Reserve Bank of India, and the Securities and Exchange Board of India, established under Section 3 of the Securities and Exchange Board of India Act, 1992, as applicable, including the Securities and Exchange Board of India (Issue and Listing of Non-Convertible Securities) Regulations, 2021, as amended, provisions under the Securities Contracts (Regulation) Act, 1956, as amended, and rules made thereunder, including the Securities Contracts (Regulation) Rules, 1957, as amended, including the Securities and Exchange Board of India (Listing Obligations and Disclosure Requirements) Regulations, 2015, as amended, to the extent applicable, as the case may be have been complied with and no statement made in this Draft Shelf Prospectus is contrary to the provisions of the Companies Act, 2013, the Securities Contracts (Regulation) Act, 1956, the Securities and Exchange Board of India Act, 1992 or rules made there under, regulations or guidelines or circulars issued, as the case may be. We hereby confirm that the compliance with the Securities and Exchange Board of India Act, 1992 or rules made there under does not imply that payment of dividend or interest or repayment of debt securities, is guaranteed by the Central Government.

We further certify that all the disclosures and statements made in this Draft Shelf Prospectus are true, correct and complete in all material respects, are in conformity with Companies Act, 2013, Securities and Exchange Board of India (Issue and Listing of Non-Convertible Securities) Regulations, 2021, as amended, the Securities Contracts (Regulation) Act, 1956, as amended and rules made thereunder including the Securities Contracts (Regulation) Rules, 1957 and the Securities and Exchange Board of India (Listing Obligations and Disclosure Requirements) Regulations, 2015, as amended, the Securities and Exchange Board of India Act, 1992 or rules made there under, regulations or guidelines or circulars issued, as the case may be and do not omit disclosure of any material fact which may make the statements made therein, in light of circumstances under which they were made, misleading and that this Draft Shelf Prospectus does not contain any misstatements. Furthermore, all the monies received under this Issue shall be used only for the purposes and objects indicated in this Draft Shelf Prospectus. No information material to the subject matter of this form has been suppressed or concealed and whatever is stated in this Draft Shelf Prospectus is as per the original records maintained by the Promoter(s) subscribing to the Memorandum of Association and Articles of Association.

Signed by the Directors of our Company

Vellayan Subbiah

Chairman and Non-Executive Director

DIN: 01138759

M.A.M. Arunachalam

Non-Executive Director

DIN: 00202958

Anand Kumar

Non-Executive Independent Director

DIN: 00818724

Rohan Verma Non-Executive Independent Director

DIN: 01797489

Ravindra Kumar Kundu

Ramesh Rajan Natarajan

Non-Executive Independent Director

Executive Director

DIN: 07337155

DIN: 01628318

Bhama Krishnamurthy

Non-Executive Independent Director

DIN: 02196839

Date: March 31, 2023

Place: Chennai

DECLARATION

We, the Directors of the Company, hereby certify and declare that all the applicable legal requirements in connection with the Issue and the Company including the all relevant provisions of the Companies Act, 2013, as amended, and the rules prescribed thereunder, to the extent applicable and the guidelines issued by the Government of India and/or the regulations/guidelines/circulars issued by the Reserve Bank of India, and the Securities and Exchange Board of India, established under Section 3 of the Securities and Exchange Board of India Act, 1992, as applicable, including the Securities and Exchange Board of India (Issue and Listing of Non-Convertible Securities) Regulations, 2021, as amended, provisions under the Securities Contracts (Regulation) Act, 1956, as amended, and rules made thereunder, including the Securities Contracts (Regulation) Rules, 1957, as amended, including the Securities and Exchange Board of India (Listing Obligations and Disclosure Requirements) Regulations, 2015, as amended, to the extent applicable, as the case may be have been complied with and no statement made in this Draft Shelf Prospectus is contrary to the provisions of the Companies Act, 2013, the Securities Contracts (Regulation) Act, 1956, the Securities and Exchange Board of India Act, 1992 or rules made there under, regulations or guidelines or circulars issued, as the case may be. We hereby confirm that the compliance with the Securities and Exchange Board of India Act, 1992 or rules made there under does not imply that payment of dividend or interest or repayment of debt securities, is guaranteed by the Central Government.

We further certify that all the disclosures and statements made in this Draft Shelf Prospectus are true, correct and complete in all material respects, are in conformity with Companies Act, 2013, Securities and Exchange Board of India (Issue and Listing of Non-Convertible Securities) Regulations, 2021, as amended, the Securities Contracts (Regulation) Act, 1956, as amended and rules made thereunder including the Securities Contracts (Regulation) Rules, 1957 and the Securities and Exchange Board of India (Listing Obligations and Disclosure Requirements) Regulations, 2015, as amended, the Securities and Exchange Board of India Act, 1992 or rules made there under, regulations or guidelines or circulars issued, as the case may be and do not omit disclosure of any material fact which may make the statements made therein, in light of circumstances under which they were made, misleading and that this Draft Shelf Prospectus does not contain any misstatements. Furthermore, all the monies received under this Issue shall be used only for the purposes and objects indicated in this Draft Shelf Prospectus. No information material to the subject matter of this form has been suppressed or concealed and whatever is stated in this Draft Shelf Prospectus is as per the original records maintained by the Promoter(s) subscribing to the Memorandum of Association and Articles of Association.

Signed by the Directors of our Company

Bharath Vasudevan

Non-Executive Independent Director

DIN: 09104808

Date: March 31, 2023

Place: Singapore

ANNEXURE A: FINANCIAL INFORMATION

Financial Statements

Reformatted Standalone Financial Information as at and for the period ended March 31, 2022, March 31, 2021 and March 31, 2020
Reformatted Consolidated Financial Information as at and for the period ended March 31, 2022, March 31, 2021 and March 31, 2020
Limited Review Financials for the nine month period ended December 31, 2022

Price Waterhouse LLP Chartered Accountants 7th and 10th Floor, Menon Eternity, 165, St. Mary's Road, Alwarpet, Chennai - 600 018

To

The Board of Directors Cholamandalam Investment and Finance Company Limited Dare House, No. 2, N.S.C. Bose Road, Parrys, Chennai - 600 001

Independent Auditor's Report on Reformatted Standalone Financial Information in connection with the Public Offering of Secured Redeemable Non-Convertible Debentures of Cholamandalam Investment and Finance Company Limited

Dear Sirs,

- We have been requested by the Management of Cholamandalam Investment and Finance Company Limited (hereinafter referred to as the "Company" or the "Issuer") via their email of February 02, 2023 (the "Request") to examine the attached Reformatted Standalone Financial Information (defined below in paragraph 2). This report is issued in accordance with the terms of our agreement dated March 30, 2023.
- 2. We have examined the attached financial information, expressed in Indian Rupees in crores, of the Company, comprising:
 - (a) Reformatted Standalone Balance Sheet as at March 31, 2022, March 31, 2021 and March 31, 2020 (enclosed as Annexure I);
 - (b) Reformatted Standalone Statement of Profit and Loss (including Other Comprehensive Income) for the years ended March 31, 2022, March 31, 2021 and March 31, 2020 (enclosed as Annexure II);
 - (c) Reformatted Standalone Statement of Changes in Equity for the years ended March 31, 2022, March 31, 2021 and March 31, 2020 (enclosed as Annexure III);
 - (d) Reformatted Standalone Statement of Cash Flows for the years ended March 31, 2022, March 31, 2021 and March 31, 2020 (enclosed as Annexure IV); and
 - (e) Reformatted Statement of Basis of Preparation, Significant Accounting Policies, notes to accounts and other explanatory information (enclosed as Annexure V)

(hereinafter together referred to as the "Reformatted Standalone Financial Information"), prepared by the Management of the Company in connection with the Proposed Public Issue of Debt Securities of the Company (the "Public Issue") in accordance with the requirements of:

- i. Section 26 of the Companies Act, 2013 (the "Act") as amended from time to time;
- ii. Regulation 28(4) read with paragraph 2.2.8 of Part A of Schedule I of the Securities and Exchange Board of India (Issue and Listing of Non- Convertible Securities) Regulations, 2021, as amended to date (the "SEBI NCS Regulations") issued by the Securities and Exchange Board of India ("SEBI"); and
- iii. the Guidance Note on Reports in Company Prospectuses (Revised 2019) (the "Guidance Note") issued by the Institute of Chartered Accountants of India ("ICAI"), as amended from time to time, to the extent applicable.

The Reformatted Standalone Financial Information has been approved through circular resolution dated March 31, 2023 by the Debenture Committee of the Board of Directors of the Company for the purpose of inclusion in the Draft Shelf Prospectus ("Draft Shelf Prospectus") and initialled by us for identification purposes only.

Price Waterhouse LLP Chartered Accountants 7th and 10th Floor, Menon Eternity, 165, St. Mary's Road, Alwarpet, Chennai - 600 018

Management's Responsibility for the Reformatted Standalone Financial Information

3. The preparation of the Reformatted Standalone Financial Information for the purpose of inclusion in the Draft Shelf Prospectus to be filed with SEBI, National Stock Exchange of India Limited, BSE Limited and the Registrar of Companies ("RoC"), Chennai in connection with the proposed Public Issue, is the responsibility of the Management of the Company. The Reformatted Standalone Financial Information has been prepared by the Management of the Company adopting the Basis of Preparation stated in Note 2.1 to the Reformatted Standalone Financial Information. The Management's responsibility includes designing, implementing and maintaining internal control relevant to the preparation and presentation of the Reformatted Standalone Financial Information. The Management is also responsible for identifying and ensuring that the Company complies with the Act, SEBI NCS Regulations and the Guidance Note.

Auditor's Responsibilities

- 4. Pursuant to the Request, our responsibility is to report on whether the Reformatted Standalone Financial Information has been prepared, in all material aspects, in accordance with the Basis of Preparation stated in Note 2.1 to the Reformatted Standalone Financial Information. Our work was carried out considering the requirements of Section 26 of the Act, the SEBI NCS Regulations, the Guidance Note to the extent applicable, and other applicable authoritative pronouncements issued by the ICAI. Our work was performed solely to assist you in meeting your responsibilities in relation to your compliance with the Act, the SEBI NCS Regulations and the Guidance Note, in connection with the Public Issue.
- The Guidance Note requires that we comply with the ethical requirements of the Code of Ethics issued by the ICAI.
- 6. The Reformatted Standalone Financial Information has been prepared by the Company's Management from Audited Standalone Ind AS financial statements of the Company as at and for the years ended March 31, 2022, March 31, 2021 and March 31, 2020 prepared in accordance with the Indian Accounting Standards ("Ind AS") as prescribed under Section 133 of the Act and other accounting principles generally accepted in India (the "Standalone Ind AS Financial Statements"), which have been approved by the Board of Directors at their meetings held on May 05, 2022, May 07, 2021 and June 03, 2020, respectively.
- 7. For the purpose of our examination, we have relied on:
 - (a) Auditors' report issued by us on the Standalone Ind AS Financial Statements of the Company as at and for the year ended March 31, 2022 as referred in Paragraph 6 above, on which we issued an unmodified opinion vide our report dated May 05, 2022; and
 - (b) Examination Report issued by the previous auditors M/s S.R. Batliboi & Associates LLP (the "Previous Auditors") on the Reformatted Standalone Financial Information of the Company as at and for the years ended March 31, 2021 and March 31, 2020, on which they issued an unmodified opinion vide their report dated March 31, 2023. The audit for the financial years ended March 31, 2021 and March 31, 2020 was conducted by the Previous Auditors, and accordingly reliance has been placed on the Reformatted Standalone Balance Sheet and the Reformatted Standalone Statement of Profit and Loss (including Other Comprehensive Income), the Reformatted Statement of Changes in Equity, the Reformatted Statement of Cash Flows, the Summary Statement of Significant Accounting Policies, and other explanatory information (collectively, the "2021 and 2020 Reformatted Standalone Financial Information") and examined by them for the said years, on which the Previous Auditors have issued an unmodified opinion vide their examination report dated March 31, 2023. Our opinion included in this report for the said years is based on the report submitted by the Previous Auditors.

Price Waterhouse LLP Chartered Accountants 7th and 10th Floor, Menon Eternity, 165, St. Mary's Road, Alwarpet, Chennai - 600 018

Vide their aforementioned report, the Previous Auditors have:

(A) reported that:

- (i) the 2021 and 2020 Reformatted Standalone Financial Information have been prepared after regrouping, which is more fully described in significant accounting policies and notes included in the 2021 and 2020 Reformatted Standalone Financial Information.
- (ii) the figures of the years ended March 31, 2021 and March 31, 2020 have been regrouped (but not restated retrospectively for changes in accounting policies), wherever necessary, to conform to the classification adopted for the audited standalone financial statements of the Company as at and for the year ended March 31, 2022 on which the current joint auditors have issued an unmodified opinion dated May 05, 2022; and

(B) opined that

- (iii) the 2021 and 2020 Reformatted Standalone Financial Information after making regroupings/reclassifications as considered appropriate and disclosed have been prepared by the Company by taking into consideration the requirement of Section 26 of Part I of Chapter III of the Act and the Regulations.
- 8. We have not audited any standalone financial statements of the Company as of any date or for any period subsequent to March 31, 2022. Accordingly, we do not express any opinion on the standalone financial position, results or cash flows of the Company as of any date or for any period subsequent to March 31, 2022.

Opinion

- 9. Based on our examination and according to the information and explanations given to us, and based on reliance placed on the examination report submitted by the Previous Auditors for the respective years, we report that the Reformatted Standalone Financial Information has been prepared, in all material aspects, in accordance with the Basis of Preparation stated in Note 2.1 to the Reformatted Standalone Financial Information.
- 10. The Reformatted Standalone Financial Information do not reflect the effects of events that occurred subsequent to the respective dates of the reports on the audited Standalone Ind AS Financial Statements mentioned in paragraph 6 above.
- 11. This report should not in any way be construed as a re-issuance or re-dating of any of the prior audit reports issued by us or the Previous Auditors on the standalone financial statements of the Company.
- 12. We have no responsibility to update our report for events and circumstances occurring after the date of this report.

Emphasis of Matter

- 13. We draw attention to the following:
 - a) The Examination Report issued by the Previous Auditors on the Standalone Ind AS Financial Statements of the Company as at and for the year ended March 31, 2021, as referred in Paragraph 6 above, included the following Emphasis of Matter paragraph which have been reproduced below:

Price Waterhouse LLP Chartered Accountants 7th and 10th Floor, Menon Eternity, 165, St. Mary's Road, Alwarpet, Chennai - 600 018

"We draw attention to Note 2.2 of the Standalone Ind AS financial statements, which describes the impact of COVID-19 pandemic, and its possible consequential implications on the Company's operations and financial metrics, including the Company's estimates of impairment of loans and that such estimates may be affected by the severity and duration of the pandemic. Our opinion is not modified in respect of this matter."

b) The Examination Report issued by the Previous Auditors on the Standalone Ind AS Financial Statements of the Company as at and for the year ended March 31, 2020, as referred in Paragraph 6 above, included the following Emphasis of Matter paragraph which have been reproduced below:

"We draw attention to Note 2.2 of the Standalone Ind AS financial statements, which describes the impact of COVID-19 pandemic, and its possible consequential implications on the Company's operations and financial metrics, including the Company's estimates of impairment of loans and that such estimates may be affected by the severity and duration of the pandemic. Our opinion is not modified in respect of this matter"

Note 2.2 referred above has been reproduced as Note 2.2 to the Reformatted Standalone Financial Information.

Restriction on Use

14. This report is addressed to and is provided at the request of the Company to enable its Board of Directors to include this report in the Draft Shelf Prospectus, prepared in connection with the proposed Public Issue of the Company, to be filed by the Company with SEBI, National Stock Exchange of India Limited, BSE Limited and the RoC, Chennai. Our report should not be used, referred to, or distributed for any other purpose except with our prior consent in writing. Accordingly, we do not accept or assume any liability or any duty of care for any other purpose or to any other person to whom this report is shown or into whose hands it may come without our prior consent in writing.

For Sundaram and Srinivasan

Chartered Accountants
Firm Registration Number – 004207S

For Price Waterhouse LLP

Chartered Accountants Firm Registration Number – 3001112E/E300264

S. Usha

Partner Membership Number: 211785 UDIN: 23211785BGWCTT6893

Place: Chennai Date: March 31, 2023

A. J. Shaikh

Partner Membership Number: 203637 UDIN: 23203637BGXOXI7099

Place: Bangalore Date: March 31, 2023

- Reformation Statement of Ass	Note No.	As at March 31, 2022	As at March 31, 2021	₹ in Crores As at March 31, 2020
ASSETS		Haleli 31, 2022	March 31, 2021	Haicii 31, 2020
Financial Assets				
Cash and Cash Equivalents	5	2,658	1,448	3,457
Bank Balances other than Cash and Cash Equivalents	6	1,562	3,784	3,501
Derivative financial instruments	7	186	46	114
Receivables	8			
i) Trade Receivables		32	20	22
ii) Other Receivables		96	46	37
Loans	9	74,149	65,839	55,403
Investments	10	2,076	1,619	73
Other Financial Assets	11	321 81,080	536 73,338	387 62,994
Non- Financial Assets			73,330	02,334
Current tax assets(Net)		251	146	152
Deferred tax assets (Net)	12	671	764	521
Investment Property	13	-	-	-
Property, Plant and Equipment	14	240	204	257
Capital Work in Progress		23	-	-
Intangible assets under development		14	10	10
Intangible assets	15	15	16	17
Other Non-Financial Assets	16	69	70	51
		1,283	1,210	1,008
TOTAL ASSETS		82,363	74,548	64,002
LIABILITIES AND EQUITY Financial Liabilities				
Derivative financial instruments	7	170	127	-
Payables				
(I) Trade Payables				
i) Total outstanding dues of micro and small	33&50A	3	-	1
enterprises ii) Total outstanding dues of creditors other		80	53	38
than micro and small enterprises		80	33	36
(II) Other Payables				
i) Total outstanding dues of micro and small		-	-	-
enterprises ii) Total outstanding dues of creditors other		720	542	348
than micro and small enterprises		, 20	3.2	5.5
Debt Securities	17	13,321	12,358	7,327
Borrowings(Other than Debt Securities)	18	52,005	47,183	43,273
Subordinated Liabilities	19	3,848	4,190	4,406
Other Financial Liabilities	20	333	338	302
		70,480	64,791	55,695
Non-Financial Liabilities				
Current Tax Liabilities(Net)		-	42	-
Provisions	21	118	110	90
Other Non-Financial Liabilities	22	58_	46	46_
		176	198	136
Equity				
Equity Share Capital	23A	164	164	164
Other Equity	23B	11,543	9,395	8,007
		11,707	9,559	8,171

The accompanying notes are integral part of the Reformatted Standalone Financial Information

As per our report of even date

For Price Waterhouse LLP For Sundaram and Srinivasan For Cholamandalam Investment and Finance Company Limited

F - 5

Chartered Accountants Chartered Accountants ICAI Firm Regn No. 301112E/ E300264 ICAI Firm Regn No. 004207S

D Arul Selvan A.J. Shaikh S.Usha Ravindra Kumar Kundu Partner Partner President &CFO **Executive Director** Membership No: 203637 Membership Number:211785

Date: March 31, 2023

Place : Chennai

	Note No.	Year ended March 31, 2022	Year ended March 31, 2021	Year ended March 31, 2020
Revenue from Operations				
Interest Income	24A	9,567	9,224	8,124
Net gain on derecognition of financial instruments under amortised cost category		-	-	247
Fee Income	24B	384	207	190
Net gain on fair value change on financial instruments Sale of Services	24C 24D	13 85	5 80	16 76
Total Revenue from operations (I)	240	10,049	9,516	8,653
Other Income (II)	25	90	60	62
Total Income (III) = (I) + (II)		10,139	9,576	8,715
Expenses				
Finance costs	26	4,299	4,576	4,592
Impairment of financial Instruments (Net)	27	880	1,378	959
Employee benefits expense	28 13, 14 & 15	895 97	749 98	655 108
Depreciation and amortisation expense Other expenses	29	1,077	737	816
Total Expenses (IV)		7,248	7,538	7,130
Profit before tax (V) = (III) - (IV)		2,891	2,038	1,585
		_,===	_,	_,
Tax expense/(benefit) - Current tax		692	751	567
- Adjustment of tax relating to earlier periods		1	4	307
- Deferred tax		52	(231)	(34)
Net tax expense (VI)		745	524	533
Profit for the year - A = (V) - (VI)		2,146	1,514	1,052
Other Comprehensive income:				
i) Items that will not be reclassified to profit or loss:				
Re-measurement gains / (losses) of Post employment benefit Obligations (net)	t	-	(1)	(5)
Income tax impact		-	-	1
ii) Items that will be reclassified to profit or loss:				
Net Gain On Cashflow Hedge Reserve	42.8	162	(44)	(93)
Income tax impact		(41)	11	33
Other comprehensive income/(loss) net of tax for	the year (B)	121	(34)	(64)
Total comprehensive income net of tax for the year	r (A + B)	2,267	1,480	988
Familian and additional actions of the second	30			
Earnings per equity share of ₹ 2 each Basic (₹)	30	26.16	18.48	13.37
Diluted (₹)		26.11	18.45	13.35

The accompanying notes are integral part of the Reformatted Standalone Financial Information

As per our report of even date

For Price Waterhouse LLP For Sundaram and Srinivasan

For Cholamandalam Investment and Finance Company Limited

Chartered Accountants ICAI Firm Regn No. 301112E/ E300264 Chartered Accountants ICAI Firm Regn No. 004207S

A.J. Shaikh Partner

Membership No: 203637

S.Usha Partner

Membership Number:211785

D Arul Selvan President &CFO Ravindra Kumar Kundu Executive Director

Date: March 31, 2023 Place: Chennai A) Equity Share Capital Annexure III

1. Current reporting period

₹ in Crores

Balance as at March 31, 2021	year errors	at the beginning of		Balance as at March 31, 2022
164	-	164	0	164

					Reserve a	nd Surplus						
Particulars	Share application Money Pending for allotment	Capital Reserve	Securities Premium	Capital Redemption Reserve	General Reserve	Retained earnings	Statutory Reserve	Share Based Payments reserve	Debt instruments through Other Comprehens ive Income	Equity instruments through other comprehensi ve income	Effective portion of cashflow hedge	Total
Balance as at March 31, 2021	-	0*	2,866	33	3,739	1,240	1,590	34	-	(1)	(105)	9,396
Changes in accounting solicy/prior period errors Restated Balance at the beginning of the current reporting period	-	- 0*	- 2,866	- 33	- 3,739	- 1,240	- 1,590	- 34	-	- (1)	- (105)	- 9,396
Remeasurement of defined benefit plans	-	-	-	-	-	-		-		-	-	-
Total comprehensive ncome for the period, net of income tax	-	-	-	-	-	-		-		-	121	121
Dividend including tax	-	-	-	-	-	(164)		-		-	-	(164
Transfer to retained						2,147						2,147
Changes during the period	-	-	23	-	-	-		20		-	-	43
Transfer to reserves from letained earings during the year	-		-	-	1,000	(1,430)	430	-		-	-	-
Balance as at March 31, 2022	-	-	2,889	33	4,739	1,793	2,020	54	-	(1)	16	11,543

^{*}Represents amount lesst than Rs.0.5 crores

A) Equity Share Capital

1. Previous reporting period

₹ in Crores

	year errors	at the beginning of		Balance as on March 31, 2021
164	-	164	0	164

B)Other Equity (Refer Note 23B)

₹ in Crores

												₹ in Crores
					Reserve a	nd Surplus						
Particulars	Share application Money Pending for allotment	Capital Reserve	Securities Premium	Capital Redemption Reserve	General Reserve	Retained earnings	Statutory Reserve	Share Based Payments reserve	Debt instruments through Other Comprehens ive Income	Equity instruments through other comprehensi ve income	Effective portion of cashflow hedge	Total
Balance as at March	-	0*	2,856	33	2,988	893	1,280	30	-	(1)	(72)	8,007
31, 2020 Changes in accounting policy/prior period errors	-	-	-	-	-	-	-	-	-	-	-	-
Restated Balance at the beginning of the current reporting period	-	0*	2,856	33	2,988	893	1,280	30	-	(1)	(72)	8,007
Remeasurement of defined benefit plans	-	-	-	-	-	(1)	-	-	-	-	-	(1)
Total comprehensive income for the period, net of income tax	=	=	-	=	-	-		-	-	-	(33)	(33)
Dividend including tax	=	-	-	≘	=	(106)	-	=	-	=	-	(106)
Transfer to retained earnings	-	-	-	-	-	1,514	-	-	-	-	-	1,514
Changes during the period	=		10	-	1	-	-	4	-	-	-	15
Transfer to reserves from Retained earings during the year	-	-	-	-	750	(1,060)	310	-	-	-	-	-
Balance as at March 31, 2021	-	-	2,866	33	3,739	1,240	1,590	34	-	(1)	(105)	9,395

^{*}Represents amount lesst than Rs.0.5 crores

A) Equity Share Capital

Annexure III

1. Previous reporting period

₹ in Crores

				₹ In Crores
		at the beginning of		Balance as on March 31, 2020
156	-	156	8	164

B)Other Equity (Refer Note 23B)

₹ in Crores

					Reserve ar	nd Surplus						₹ in Crores
Particulars	Share application Money Pending for allotment	Capital Reserve	Securities Premium	Capital Redemption Reserve	General Reserve	Retained earnings	Statutory Reserve	Share Based Payments reserve	through Other	Equity instruments through other comprehensi ve income	Effective portion of cashflow hedge	Total
Balance as at March 31, 2019	-	0*	1,668	33	2,488	765	1,060	18	-	(1)	(12)	6,019
Changes in accounting policy/prior period errors	-	-	-	-	-	-	-	-	-	-	-	-
Restated Balance at the beginning of the current reporting period	-	0*	1,668	33	2,488	765	1,060	18	-	(1)	(12)	6,019
Remeasurement of defined benefit plans	-	-	-	-	-	(4)	-	-	-	-	-	(4)
Total comprehensive income for the period, net of income tax	÷	-	-	-	=	-		-	-	-	(60)	(60)
Dividend including tax	-	-	-	-	-	(200)	-	-	-	-	-	(200)
Transfer to retained earnings	-	-	-	-	÷	1,052	-	-	-	-	-	1,052
Changes during the period	-		1,188	-	500	-	220	12	-	-	-	1,920
Transfer to reserves from Retained earings during the year	-	-	-	-		(720)		-	-	-	-	(720)
Balance as at March 31, 2020	-	0*	2,856	33	2,988	893	1,280	30	-	(1)	(72)	8,007

^{*} Represents amount less than Rs. 0.5 crores

As per our report of even date

For Price Waterhouse LLP Chartered Accountants ICAI Firm Regn No. 301112E/ E300264 For Sundaram and Srinivasan Chartered Accountants ICAI Firm Regn No. 004207S For Cholamandalam Investment and Finance Company Limited

A.J. Shaikh Partner Membership Number: 203637 S.Usha Partner Membership Number:211785 **D Arul Selvan** President &CFO Ravindra Kumar Kundu Executive Director

Date : March 31, 2023 Place : Chennai

The accompanying notes are integral part of the Reformatted Standalone Financial Information

CHOLAMANDALAM INVESTMENT AND FINANCE COMPANY LIMITED Reformatted Standalone Statement of Cash Flows

Particulars		ended		ended		ended
	March	31, 2022	March 3	31, 2021	March	31, 2020
Cash Flow from Operating Activities						
Profit Before Tax		2,891		2,038		1,585
Adjustments to reconcile profit before tax to net cash flows: Depreciation and amortisation expense	97		98		108	
Impairment of financial instruments	880		1,378		959	
Finance Costs Loss on Sale of Property plant and equipment (Net)	4,299 0*		4,576 1		4,592 0*	
Net gain on fair value change in financial instrument Interest Income on bank deposits and other investments	(13) (242)		(5) (347)		(16) (282)	
Interest on Income Tax Refund	(6)		(4)		- (282)	
Short Term Rent Concessions Share based payment expense	(1) 20		(6) 6		- 12	
	20	5.024	· ·	F 607		F 272
Operating Profit Before Working Capital Changes		5,034 7,925		5,697 7,735		5,373 6,958
Adjustments for :- (Increase)/Decrease in operating Assets						
Loans	(9,191)		(11,814)		(8,098)	
Trade receivables Other Financial Assets	(62) 215		(8) (150)		(15) (278)	
Other Non Financial Assets	1	(9,037)	(19)	(11,991)	(1)	(8,392)
Proceeds from de-recognition of financial assets recognised at amortised cost		-		-		4,358
Increase/(Decrease) in operating liabilities and provisions						
Payables Other Financial liabilities	209 (26)		207 68		(89) 104	
Provisions Other Non Financial liabilities	10 12	205	19 0*	294	17 (18)	14
	12		Ü		(10)	
Cash Flow used in Operations		(907)		(3,962)		2,938
Finance Costs paid Interest Received on Bank Deposits and other investments	(4,116) 260		(4,546) 354		(4,715) 255	
and out the control of built beposite and outer investments	200	(3,856)	334	(4,192)	255	(4,460)
Income tax paid (Net of refunds)		(4,763) (845)		(8,154) (703)		(1,522) (573)
Net Cash Used in Operating Activities (A) Cash Flow from Investing Activities		(5,608)		(8,857)		(2,095)
Purchase of Property, plant and Equipment and Intangible Assets	(72)		(21)		(68)	
Capital Work in Progress	(23)		(31)		-	
Proceeds from Sale of Property, plant and equipment Investment in Subsidiaries/Associates	3 (460)		2		1	
Purchase of Mutual Funds Units	(42,113)		(17,684)		(52,275)	
Redemption of Mutual Funds Units Movement of Investment (net)	42,126 3		17,689 (1,546)		52,291	
Investment in Bank Fixed Deposits (net of withdrawals)	2,203		(290)		(2,929)	
Net Cash Used in Investing Activities (B)		1,667		(1,860)		(2,980)
Cash Flow from Financing Activities						
Proceeds from issue of Share Capital (Including Securities Premium)		23 (54)		9 (49)		1,196 (48)
Payment of Lease liabilities Proceeds from issue of Debt securities	9,501	(54)	18,761	(49)	19,405	(46)
Redemption of Debt securities Proceeds from Borrowing other than debt securities	(8,434) 25,275		(13,752) 48,567		(26,094) 45,164	
Repayment of Borrowings other than debt securities	(20,668)		(44,520)		(34,184)	
Proceeds from issue of subordinated liabilities Repayment of subordinated liabilities	545 (873)		145 (346)		450 (295)	
repayment of Subordinated habilities	(673)	5,346	(340)	8,855	(293)	4,446
Dividends Paid Net Cash From Financing Activities (C)		(164) 5,151		(107) 8,708		(200) 5,394
Net Increase/(Decrease) in Cash and Cash Equivalents (A+B+C)		1,210		(2,009)		319
Cash and Cash Equivalents at the Beginning of the Year		1,448		3,457		3,138
Cash and Cash Equivalents at the End of the Year Components of Cash and Cash Equivalents:		2,658		1,448		3,457
Cash on hand Balances with banks		16		32		3
- In Current Accounts		115		1,386		613
- In Deposit Accounts - Original maturity of 3 months or less Cheques, drafts on hand		2,500 27		30		2,840 1
Total		2,658		1,448		3,457
* Represents amount less than Rs.0.5 crores				•		*

The accompanying notes are integral part of the Reformatted Standalone Financial Information

As per our report of even date

For Price Waterhouse LLP For Sundaram and Srinivasan

For Cholamandalam Investment and Finance Company Limited

Chartered Accountants ICAI Firm Regn No. 301112E/ E300264

Chartered Accountants ICAI Firm Regn No. 004207S

S.Usha Partner Membership Number:211785

D Arul Selvan President &CFO

Ravindra Kumar Kundu Executive Director

Date : March 31, 2023 Place : Chennai

A.J. Shaikh Partner Membership No: 203637

1. Corporate information

Cholamandalam Investment and Finance Company Limited ("the Company") (CIN L65993TN1978PLC007576) is a public limited Company domiciled in India. The Company is listed on BSE Limited and National Stock Exchange of India Limited. The Company is one of the premier diversified non-banking finance companies in India, engaged in providing vehicle finance, home loans and Loan against property.

The Reformatted Standalone Financial Information are presented in INR which is also functional currency of the Company.

2.1 Basis of preparation

The Reformatted Standalone Financial Information of the Company comprises of the Reformatted Standalone Statement of Asset and Liabilities as at March 31, 2022, March 31, 2021 and March 31, 2020, Reformatted Standalone Statement of Profit and Loss (including Other Comprehensive Income), Reformatted Standalone Statement of Changes in Equity and Reformatted Standalone Cash Flow Statement for the each of the years ended March 31, 2022, March 31, 2021 and March 31, 2020 and Notes to the Reformatted Standalone Financial Information (collectively, the "Reformatted Standalone Financial Information"). The Reformatted Standalone Financial Information have been prepared by the Management of the Company for the purpose of inclusion in the Draft Shelf Prospectus ("Draft Prospectus") to be submitted/filed by the Company with the Securities and Exchange Board of India ("SEBI"), National Stock Exchange of India Limited and BSE Limited as per the requirements of Securities and Exchange Board of India (Issue and Listing of Non-Convertible Securities) Regulations, 2021, as amended issued by SEBI (the "SEBI NCS Regulations"), in connection with the public offering of Secured Redeemable Non-Convertible Debentures ("Offering"). The Reformatted Standalone Financial Information, which have been approved by the Board of Directors of the Company, have been prepared in accordance with the requirements of:

- a) Section 26 of the Companies Act, 2013 ("the Act") as amended;
- b) Regulation 28(4) read with Paragraph 2.2.28 of Part A of Schedule I of the SEBI NCS Regulations; and
- c) The Guidance Note on Reports in Company Prospectuses (Revised 2019) issued by the Institute of Chartered Accountants of India ("ICAI"), as amended (the "Guidance Note").

The Reformatted Standalone Financial Information have been prepared by the Management from the audited standalone financial statements of the Company as at and for each of the years ended March 31, 2022, March 31, 2021 and March 31, 2020, which are prepared in accordance with Indian Accounting Standards (Ind AS) specified under the Section 133 of the Companies Act, 2013, Companies (Indian Accounting Standards) Rules, 2015 as amended from time to time and other relevant provisions of the Act, which have been approved by the Board of Directors of the Company at their meetings held on May 5, 2022, May 7, 2021 and June 3, 2020 respectively. These Reformatted Standalone Financial Information do not reflect the effects of events that occurred subsequent to the respective dates of auditor's reports on audited standalone financial statements mentioned above

2.2 Presentation of financial information

Financial assets and financial liabilities are generally reported gross in the balance sheet. They are only offset and reported net when, in addition to having an unconditional legally enforceable right to offset the recognised amounts without being contingent on a future event, the parties also intend to settle on a net basis in all the following circumstances:

- The normal course of business
- The event of default

Notes to the Reformatted Standalone Financial Information

Annexure V

• The event of insolvency or bankruptcy of the Company and/or its counterparties

The Covid-19 pandemic has affected several countries across the world, including India, Consequent lockdowns and varying restrictions imposed by the government across several jurisdictions in which the Company operates has considerably impacted company's business operations during the year ended March 31, 2021.

In accordance with the Reserve bank of India (RBI) guidelines related to "Covid-19 regulatory package" dated March 27, 2020 and subsequent guidelines on EMI moratorium dated April 17, 2020 and May 23, 2020 the Company has offered moratorium to its customers based the eligibility for EMIs falling due between March 1, 2020 to August 31, 2020. Further, the Company offered resolution plans to its customers pursuant to RBI's guideline 'Resolution framework for Covid-19 related stress' dated August 6, 2020.

The impact of COVID-19 pandemic including the ongoing "second wave", on Company's operations and financial metrics, will depend on the future developments, which are highly uncertain. Management continues to monitor the evolving situation on an ongoing basis and management has considered events up to the date of these financial statements, to determine the financial implications including in respect of Expected Credit Loss (ECL) provisioning, as at March 31, 2021, and has made cumulative expected credit loss provision for loans as on March 31, 2021 which aggregates to Rs 2,444 crores (Rs 1,523 crores for March 31, 2020.) The Company holds a management overlay of Rs. 1,100 crores as at March31, 2021 (Rs 534 crores - March 31, 2020) as part of its ECL provision.

Given the dynamic and evolving nature of pandemic, these estimates are subject to uncertainty caused by the ongoing Covid-19 pandemic and related events.

3 Significant accounting policies

3.1 Financial instruments - initial recognition

3.1.1 Date of recognition

Financial assets and liabilities, with the exception of loans, debt securities, and borrowings are initially recognised on the trade date, i.e., the date that the Company becomes a party to the contractual provisions of the instrument. Loans are recognised when fund transfers are initiated to the customers' account or cheques for disbursement have been prepared by the Company (as per the terms of the agreement with the borrowers) or when the Company assumes unconditional obligations to release the disbursement amount to third party on the direction of the borrower, whichever is earlier. The Company recognises debt securities and borrowings when funds reach the Company.

3.1.2 Initial measurement of financial instruments

The classification of financial instruments at initial recognition depends on their contractual terms and the business model for managing the instruments. Financial instruments are initially measured at their fair value, except in the case of financial assets and financial liabilities recorded at FVTPL (Fair value through profit and loss). Transaction costs/fees which are directly attributable to acquisition of financial assets or financial liabilities are recognised immediately in Reformatted Standalone Statement of Profit and Loss in case of instruments measured at FVTPL and/or, are added to, or subtracted from, this amount for other categories.

Annexure V

3.1.3 Measurement categories of financial assets and liabilities

The Company classifies all of its financial assets and financial liabilities based on the business model for managing the assets and the asset's contractual terms, measured at either:

- · Amortised cost
- FVTPL
- FVOCI

3.2 Financial assets and liabilities

3.2.1 Bank balances, Loans, Trade receivables and financial investments at amortised cost

The Company measures financial assets at amortised cost if both of the following conditions are met:

- The financial asset is held within a business model with the objective to hold financial assets in order to collect contractual cash flows and
- The contractual terms of the financial asset give rise on specified dates to cash flows that are solely payments of principal and interest (SPPI) on the principal amount outstanding.

The details of these conditions are outlined below.

3.2.1.1 Business model assessment

The Company determines its business model at the level that best reflects how it manages its financial assets to achieve its business objective.

The Company's business model is not assessed on an instrument-by-instrument basis, but at a higher level of aggregated portfolios and is based on observable factors such as:

- How the performance of the business model and the financial assets held within that business model are evaluated and reported to the entity's key management personnel
- The risks that affect the performance of the business model (and the financial assets held within that business model) and, in particular, the way those risks are managed
- How managers of the business are compensated (for example, whether the compensation is based on the fair value of the assets managed or on the contractual cash flows collected)
- The expected frequency, value and timing of sales are also important aspects of the Company's assessment

The business model assessment is based on reasonably expected scenarios without taking 'worst case' or 'stress case' scenarios into account. If cash flows after initial recognition are realised in a way that is different from the Company's original expectations, the Company does not change the classification of the remaining financial assets held in that business model, but incorporates such information when assessing newly originated or newly purchased financial assets going forward.

3.2.1.2 The SPPI test

As a second step of its classification process the Company assesses the contractual terms of financial assets to identify whether they meet the SPPI test.

'Principal' for the purpose of this test is defined as the fair value of the financial asset at initial recognition and may change over the life of the financial asset (for example, if there are repayments of principal or amortisation of the premium/discount).

The most significant elements of interest within a lending arrangement are typically the consideration for the time value of money and credit risk. To make the SPPI assessment, the

Notes to the Reformatted Standalone Financial Information

Annexure V

Company applies judgement and considers relevant factors such as the currency in which the financial asset is denominated and the period for which the interest rate is set.

Contractual terms that introduce exposure to risk or volatility in contractual cashflow that are unrelated to a basic lending arrangement do not give rise to contractual cashflows that are SPPI, such financial assets are either classified as FVTPL /FVOCI

3.2.2 Investment in Mutual funds

The Company recognises the investment on trade date and is classified and measured, at fair value through profit or loss. Any gain/losses on disposal or subsequent re-measurement is recognised in the Reformatted Standalone Statement of Profit and Loss .

3.2.3 Equity instruments

Investment in Subsidiaries and Joint Ventures are carried at Cost in the Reformatted Financial Information as permitted under Ind AS 27.

The Company subsequently measures all equity investments other than investment in subsidiaries and associates, at fair value through profit or loss, unless the Company's management has elected to classify irrevocably some of its equity investments as equity instruments at FVOCI, when such instruments meet the definition of Equity under Ind AS 32 Financial Instruments: Presentation and are not held for trading. Such classification is determined on an instrument-by-instrument basis.

Gains and losses on these equity instruments are never recycled to profit or loss. Dividends are recognised in profit or loss as dividend income when the right of the payment has been established, except when the Company benefits from such proceeds as a recovery of part of the cost of the instrument, in which case, such gains are recorded in OCI (Other Comprehensive Income). Equity instruments at FVOCI are not subject to an impairment assessment.

3.2.4 Debt securities and other borrowed funds

After initial measurement, debt issued and other borrowed funds are subsequently measured at amortised cost. Amortised cost is calculated by taking into account any discount or premium on issue funds, and costs that are an integral part of the EIR.

3.2.5 Undrawn loan commitments

Undrawn loan commitments are commitments under which, over the duration of the commitment, the Company is required to provide a loan with pre-specified terms to the customer. Undrawn loan commitments are in the scope of the ECL requirements.

The nominal contractual value of undrawn loan commitments, where the loan agreed to be provided is on market terms, are not recorded in the balance sheet. The nominal values of these commitments together with the corresponding ECLs are disclosed in notes.

3.3 Reclassification of financial assets and liabilities

The Company does not reclassify its financial assets subsequent to their initial recognition, apart from the exceptional circumstances in which the Company acquires, disposes of, or terminates a business line. Financial liabilities are never reclassified.

3.4 Derecognition of financial assets and liabilities

3.4.1 Derecognition of financial assets

A modification of a financial asset occurs when the contractual terms governing the cash flows of a financial asset are renegotiated or otherwise modified between the initial recognition and maturity of the financial asset. A modification affects the amount and/or timing of the

Notes to the Reformatted Standalone Financial Information

Annexure V

contractual cash flows either immediately or at a future date. The company renegotiates loans to customers in financial difficulty to maximise collection and minimise the risk of default. Modification of loan terms is granted in cases where although the borrower made all reasonable efforts to pay under the original contractual terms, there is a risk of default or default has already happened and the borrower is expected to be able to meet the revised terms. The revised terms in most of the cases include an extension of the maturity of the loan, changes to the timing of the cash flows of the loan (principal and interest repayment). When a financial asset is modified the company assesses whether this modification results in derecognition. In accordance with the company's policy, a modification results in derecognition when it gives rise to substantially different terms. When the contractual terms of a financial asset are modified and the modification does not result in derecognition, the financial asset is considered as impaired, which is reviewed after a period of 12 months from the date of modification. In case of modifications done in compliance with regulatory guidelines/ directives, the financial asset's risk is considered to have increased significantly since initial recognition. Where a modification does not lead to derecognition, the company calculates the modification gain/loss comparing the gross carrying amount before and after the modification (excluding the ECL allowance).

A financial asset (or, where applicable, a part of a financial asset or part of a group of similar financial assets) is derecognised when the rights to receive cash flows from the financial asset have expired. The Company also derecognises the financial asset if it has both transferred the financial asset and the transfer qualifies for derecognition.

The Company has transferred the financial asset if, and only if, either:

• The Company has transferred its contractual rights to receive cash flows from the financial asset

Or

• It retains the rights to the cash flows, but has assumed an obligation to pay the received cash flows in full without material delay to a third party under a 'pass-through' arrangement.

Pass-through arrangements are transactions whereby the Company retains the contractual rights to receive the cash flows of a financial asset (the 'original asset'), but assumes a contractual obligation to pay those cash flows to one or more entities, when all of the following three conditions are met:

- The Company has no obligation to pay amounts to the eventual recipients unless it has collected equivalent amounts from the original asset, excluding short-term advances with the right to full recovery of the amount lent plus accrued interest at market rates
- The Company cannot sell or pledge the original asset other than as security to the eventual recipients
- The Company has to remit any cash flows it collects on behalf of the eventual recipients without material delay. In addition, the Company is not entitled to reinvest such cash flows, except for investments in cash or cash equivalents including interest earned, during the period between the collection date and the date of required remittance to the eventual recipients.

A transfer only qualifies for derecognition if either:

- The Company has transferred substantially all the risks and rewards of the asset Or
- The Company has neither transferred nor retained substantially all the risks and rewards of the asset, but has transferred control of the asset.

Notes to the Reformatted Standalone Financial Information

Annexure V

The Company considers control to be transferred if and only if, the transferee has the practical ability to sell the asset in its entirety to an unrelated third party and is able to exercise that ability unilaterally and without imposing additional restrictions on the transfer.

When the Company has neither transferred nor retained substantially all the risks and rewards and has retained control of the asset, the asset continues to be recognised only to the extent of the Company's continuing involvement, in which case, the Company also recognises an associated liability. The transferred asset and the associated liability are measured on a basis that reflects the rights and obligations that the Company has retained.

Continuing involvement that takes the form of a guarantee over the transferred asset is measured at the lower of the original carrying amount of the asset and the maximum amount of consideration the Company could be required to pay.

In case where transfer of a part of financial assets qualifies for de-recognition, any difference between the proceeds received on such sale and the carrying value of the transferred asset is recognised as gain or loss on de-recognition of such financial asset previously carried under amortisation cost category. The resulting interest only strip initially is recognised at FVTPL and re-assessed at the end of every reporting period.

3.4.2. Financial liabilities

A financial liability is derecognised when the obligation under the liability is discharged, cancelled or expires. Where an existing financial liability is replaced by another from the same lender on substantially different terms, or the terms of an existing liability are substantially modified, such an exchange or modification is treated as a derecognition of the original liability and the recognition of a new liability. The difference between the carrying value of the original financial liability and the consideration paid is recognised in profit or loss.

3.5 Impairment of financial assets

3.5.1 Overview of the ECL principles

The Company records allowance for expected credit losses for all financial assets other than FVTPL, together with loan commitments. Equity instruments are not subject to impairment.

Loans

The ECL allowance is based on the credit losses expected to arise over the life of the asset (the lifetime expected credit loss or LTECL), unless there has been no significant increase in credit risk since origination, in which case, the allowance is based on the 12 months' expected credit loss (12mECL) as outlined in Notes.

The 12mECL is the portion of LTECLs that represent the ECLs that result from default events on a financial instrument that are possible within the 12 months after the reporting date.

Both LTECLs and 12mECLs are calculated on either an individual basis or a collective basis, depending on the nature of the underlying portfolio of financial instruments.

The Company has established a policy to perform an assessment, at the end of each reporting period, of whether a financial instrument's credit risk has increased significantly since initial recognition, by considering the change in the risk of default occurring over the remaining life of the financial instrument.

Based on the above process, the Company categorises its loans into Stage 1, Stage 2 and Stage 3, as described below:

Annexure V

Stage 1:

When loans are first recognised, the Company recognises an allowance based on 12mECLs. Stage 1 loans also include facilities where the credit risk has improved and the loan has been reclassified from Stage 2 or Stage 3.

Stage 2:

When a loan has shown a significant increase in credit risk since origination, the Company records an allowance for the LTECLs. Stage 2 loans also include facilities, where the credit risk has improved and the loan has been reclassified from Stage 3.

Stage 3:

Loans considered credit-impaired. The Company records an allowance for the LTECLs.

3.5.2 The calculation of ECLs

The Company calculates ECLs to measure the expected cash shortfalls, discounted at an approximation to the EIR. A cash shortfall is the difference between the cash flows that are due to an entity in accordance with the contract and the cash flows that the entity expects to receive.

The key elements of the ECL are summarised below:

PD:

The *Probability of Default* is an estimate of the likelihood of default over a given time horizon. A default may only happen at a certain time over the assessed period, if the facility has not been previously derecognised and is still in the portfolio.

EAD:

The Exposure at Default is an estimate of the exposure at a future default date (in case of Stage 1 and Stage 2), taking into account expected changes in the exposure after the reporting date, including repayments of principal and interest, whether scheduled by contract or otherwise, expected drawdowns on committed facilities, and accrued interest from missed payments. In case of Stage 3 loans EAD represents exposure when the default occurred.

LGD:

The Loss Given Default is an estimate of the loss arising in the case where a default occurs at a given time. It is based on the difference between the contractual cash flows due and those that the lender would expect to receive, including from the realisation of any collateral. It is usually expressed as a percentage of the EAD.

Impairment losses and releases are accounted for and disclosed separately from modification losses or gains that are accounted for as an adjustment of the financial asset's gross carrying value

The mechanics of the ECL method are summarised below:

Stage 1:

The 12mECL is calculated as the portion of LTECLs that represent the ECLs that result from default events on a financial instrument that are possible within the 12 months after the reporting date. The Company calculates the 12mECL allowance based on the expectation of a default occurring in the 12 months following the reporting date. These expected 12-month default probabilities are applied to a forecast EAD and multiplied by the expected LGD and discounted by an approximation to the original EIR.

Stage 2:

When a loan has shown a significant increase in credit risk since origination, the Company records an allowance for the LTECLs. PDs and LGDs are estimated over the lifetime of the instrument. The expected cash shortfalls are discounted by an approximation to the original EIR.

Annexure V

Stage 3:

For loans considered credit-impaired, the Company recognises the lifetime expected credit losses for these loans. The method is similar to that for Stage 2 assets, with the PD set at 100%.

Loan commitment:

When estimating LTECLs for undrawn loan commitments, the Company estimates the expected portion of the loan commitment that will be drawn down over its expected life. The ECL is then based on the present value of the expected shortfalls in cash flows if the loan is drawn down. The expected cash shortfalls are discounted at an approximation to the expected EIR on the loan. For an undrawn loan commitment, ECLs are calculated and presented under provisions.

Other Financial assets:

The Company follows 'simplified approach' for recognition of impairment loss allowance on other financial assets. The application of simplified approach does not require the Company to track changes in credit risk and calculated on case-by-case approach, taking into consideration different recovery scenarios.

3.5.3 Forward looking information

The Company considers a broad range of forward looking information with reference to external forecasts of economic parameters such as GDP growth, Inflation etc., as considered relevant so as to determine the impact of macro-economic factors on the Company's ECL estimates.

The inputs and models used for calculating ECLs are recalibrated periodically through the use of available incremental and recent information. Further, internal estimates of PD, LGD rates used in the ECL model may not always capture all the characteristics of the market / external environment as at the date of the reformatted financial information. To reflect this, qualitative adjustments or overlays are made as temporary adjustments to reflect the emerging risks reasonably.

3.6 Collateral repossessed

The Company generally does not use the assets repossessed for the internal operations. The underlying loans in respect of which collaterals have been repossessed with an intention to realize by way of sale are considered as Stage 3 assets and the ECL allowance is determined based on the estimated net realisable value of the repossessed asset. Any surplus funds are returned to the borrower and accordingly collateral repossessed are not recorded on the balance sheet and not treated as non-current assets held for sale.

3.7 Write-offs

Financial assets are written off either partially or in their entirety only when the Company has no reasonable expectation of recovery. If the amount to be written off is greater than the accumulated loss allowance, the difference is recorded as an expense in the period of write off. Any subsequent recoveries are credited to impairment on financial instrument on Reformatted Standalone Statement of Profit and Loss.

3.8 Restructured, rescheduled and modified loans

The Company sometimes makes concessions or modifications to the original terms of loans such as changing the installment value or changing the tenor of the loan, as a response to the borrower's request. The Company considers the modification of the loan only before the loans gets credit impaired.

When the loan has been renegotiated or modified but not derecognised, the Company also reassesses whether there has been a significant increase in credit risk. The Company also

Notes to the Reformatted Standalone Financial Information

Annexure V

considers whether the assets should be classified as Stage 3. Once an asset has been classified as restructured, it will remain restructured for a period of one year from the date on which it has been restructured.

Loans which have been renegotiated or modified in accordance with RBI Notifications (including extensions granted) - RBI/2020-21/16 DOR.No.BP.BC/3/21.04.048/2020-21- Resolution Framework for COVID-19 related Stress and RBI/2020-21/17 DOR.No.BP.BC/4/21.04.048/2020-21- Micro, Small and Medium Enterprises (MSME) sector – Restructuring of Advances, have been classified as Stage 2 due to significant increase in credit risk for the years ended March 31, 2022 and March 31, 2021.

3.9 Derivative and Hedge accounting

Derivatives are only used for economic hedging purposes and not as speculative investments. However, where derivatives do not meet the hedge accounting criteria, they are classified as 'held for trading' for accounting purposes and are accounted for at FVTPL.

Derivatives are initially recognised at fair value at the date a derivative contract is entered into and are subsequently remeasured to their fair value at each balance sheet date. The resulting gain/loss is recognised in profit or loss immediately unless the derivative is designated and is effective as a hedging instrument, in which event the timing of the recognition in profit or loss depends on the nature of the hedge relationship.

The Company makes use of derivative instruments to manage exposures to interest rate and foreign currency. In order to manage particular risks, the Company applies hedge accounting for transactions that meet specified criteria

The Company makes use of derivative instruments to manage exposures to interest rate and foreign currency. In order to manage particular risks, the Company applies hedge accounting for transactions that meet specified criteria.

At the inception of a hedge relationship, the Company formally designates and documents the hedge relationship to which the Company wishes to apply hedge accounting and the risk management objective and strategy for undertaking the hedge. The documentation includes the Company's risk management objective and strategy for undertaking hedge, the hedging/economic relationship, the hedged item or transaction, the nature of the risk being hedged, hedge ratio and how the entity will assess the effectiveness of changes in the hedging instrument's fair value in offsetting the exposure to changes in the hedged item's fair value or cash flows attributable to the hedged risk. Such hedges are expected to be highly effective in achieving offsetting changes in fair value or cash flows and are assessed on an ongoing basis to determine that they actually have been highly effective throughout the financial reporting periods for which they were designated.

Hedges that meet the strict criteria for hedge accounting are accounted for as cash flow hedge.

A cash flow hedge is a hedge of the exposure to variability in cash flows that is attributable to a particular risk associated with a recognised asset or liability (such as all or some future interest payments on variable rate debt) or a highly probable forecast transaction and could affect profit or loss.

For designated and qualifying cash flow hedges, the effective portion of the cumulative gain or loss on the hedging instrument is initially recognised directly in OCI within equity (cash flow hedge reserve).

The ineffective portion of the gain or loss on the hedging instrument is recognised immediately as net gain/loss on fair value changes in the profit and loss statement.

When the hedged cash flow affects the Reformatted Standalone Statement of Profit and Loss, the effective portion of the gain or loss on the hedging instrument is recorded in the corresponding income or expense line of the Reformatted Standalone Statement of Profit and

Notes to the Reformatted Standalone Financial Information

Annexure V

Loss. When the forecast transaction subsequently results in the recognition of a non-financial asset or a non-financial liability, the gains and losses previously recognised in OCI are reversed and included in the initial cost of the asset or liability.

When a hedging instrument expires, is sold, terminated, exercised, or when a hedge no longer meets the criteria for hedge accounting, any cumulative gain or loss that has been recognised in OCI at that time remains in OCI and is recognised when the hedged forecast transaction is ultimately recognised in the Reformatted Standalone Statement of Profit and Loss. When a forecast transaction is no longer expected to occur, the cumulative gain or loss that was reported in OCI is immediately transferred to the Reformatted Standalone Statement of Profit and Loss.

3.10 Recognition of interest income

3.10.1 The effective interest rate method

Under Ind AS 109 interest income is recorded using the effective interest rate ('EIR') method for all financial instruments measured at amortised cost. The EIR is the rate that discounts estimated future cash receipts through the expected life of the financial instrument to the net carrying amount of the financial asset.

3.10.2 Interest Income

The EIR (and therefore, the amortised cost of the asset) is calculated by taking into account the fees and costs that are an integral part of the EIR. For credit-impaired financial assets interest income is calculated by applying the EIR to the amortised cost of the credit-impaired financial assets (i.e. the gross carrying amount less the allowance for expected credit losses).

3.11 Taxes

3.11.1 Current tax

Current tax comprises amount of tax payable in respect to the taxable income or loss for the year determined in accordance with Income Tax Act,1961 and any adjustment to tax payable or receivable in respect of prior years.

Current tax assets and liabilities for the current and prior years are measured at the amount expected to be recovered from, or paid to, the taxation authorities. The tax rates and tax laws used to compute the amount are those that are enacted, or substantively enacted, by the reporting date in the countries where the Company operates and generates taxable income.

Current tax assets and liabilities are offset only if there is a legally enforceable right to set off the recognised amounts and is intended to realise the asset and settle the liability on a net basis or simultaneously.

Current income tax relating to items recognised outside profit or loss is recognised outside profit or loss (either in other comprehensive income or in equity). Current tax items are recognised in correlation to the underlying transaction either in OCI or directly in equity. Management periodically evaluates positions taken in the tax returns with respect to situations in which applicable tax regulations are subject to interpretation and establishes provisions where appropriate.

Annexure V

3.11.2 Deferred Tax

Deferred tax is provided on temporary differences at the reporting date between the tax bases of assets and liabilities and their carrying amounts for financial reporting purposes.

Deferred tax liabilities are recognised for all taxable temporary differences. Deferred tax assets are recognised to the extent that it is probable that taxable profit will be available against which the deductible temporary differences, and the carry forward of unused tax credits and unused tax losses can be utilised.

The carrying amount of deferred tax assets is reviewed at each reporting date and reduced to the extent that it is no longer probable that sufficient taxable profit will be available to allow all or part of the deferred tax asset to be utilised. Unrecognised deferred tax assets are re-assessed at each reporting date and are recognised to the extent that it has become probable that future taxable profits will allow the deferred tax asset to be recovered.

Deferred tax assets and liabilities are measured at the tax rates that are expected to apply in the year when the asset is realised or the liability is settled, based on tax rates (and tax laws) that have been enacted or substantively enacted at the reporting date. Deferred tax relating to items recognised outside profit or loss is recognised outside profit or loss (either in other comprehensive income or in equity). Deferred tax items are recognised in correlation to the underlying transaction either in OCI or directly in equity.

Deferred tax assets and deferred tax liabilities are offset if a legally enforceable right exists to set off current tax assets against current tax liabilities and the deferred taxes relate to the same taxable entity and the same taxation authority and intends to settle on net basis.

3.12 Investment Property

Investment property represents property held to earn rentals or for capital appreciation or both.

Investment properties are measured initially at cost, including transaction costs. Subsequent to initial recognition, investment properties are stated at cost less accumulated depreciation and accumulated impairment loss, if any.

Depreciation on building classified as investment property has been provided on the straightline method over a period of 60 years based on the Company's estimate of their useful lives taking into consideration technical factors, which is the same as the period prescribed in Schedule II to the Companies Act 2013.

Though the Company measures investment property using cost based measurement, the fair value of investment property is disclosed in the notes. Fair values are determined based on an annual evaluation performed by an external independent valuer applying valuation models.

Investment properties are derecognised either when they have been disposed of or when they are permanently withdrawn from use and no future economic benefit is expected from their disposal. The difference between the net disposal proceeds and the carrying amount of the asset is recognised in the Reformatted Standalone Statement of Profit and Loss in the period of derecognition.

3.13 Property, plant and equipment

Property plant and equipment is stated at cost (net of tax/duty credits availed) excluding the costs of day-to-day servicing, less accumulated depreciation and accumulated impairment in value. Cost includes professional fees/charges related to acquisition of property plant and equipment. Changes in the expected useful life are accounted for by changing the amortisation period or methodology, as appropriate, and treated as changes in accounting estimates.

Subsequent expenditure incurred, is capitalised only if it results in economic useful life beyond the original estimate.

Depreciation is calculated using the straight-line method to write down the cost of property and equipment to their residual values over their estimated useful lives. Land is not depreciated.

Notes to the Reformatted Standalone Financial Information

Annexure V

Useful life of assets as per Schedule II:

Asset description	Estimated Useful Life
Buildings	60 years
Computer Equipment	3 years
Other Equipment	5 years
Leasehold improvements	Lease period or 5 years whichever is lower
Useful life of assets based on Management's	estimation and which are different from those

specified in schedule II:

Asset description	Estimated Useful Life
Furniture and Fixtures*	5 years
Vehicles*	5 years

^{*}The Company, based on technical assessment made by technical expert and management estimate, depreciates Furniture & Fixtures and vehicles over estimated useful lives which are different from the useful life prescribed in Schedule II to the Companies Act, 2013

The residual values, useful lives and methods of depreciation of property, plant and equipment are reviewed at each financial year end and adjusted prospectively, if appropriate.

Assets individually costing less than or equal to $\ref{thm:prop}$ 5,000 are fully depreciated in the year of acquisition

Property plant and equipment is derecognised on disposal or when no future economic benefits are expected from its use. Any gain or loss arising on derecognition of the asset (calculated as the difference between the net disposal proceeds and the carrying amount of the asset) is recognised in other income / expense in the Reformatted Standalone Statement of Profit and Loss in the year the asset is derecognised. The date of disposal of an item of property, plant and equipment is the date the recipient obtains control of that item in accordance with the requirements for determining when a performance obligation is satisfied in Ind AS 115.

3.14 Intangible assets

The Company's intangible assets mainly include the value of computer software.

An intangible asset is recognised only when its cost can be measured reliably and it is probable that the expected future economic benefits that are attributable to it will flow to the Company.

Intangible assets acquired separately are measured on initial recognition at cost. Subsequently, they are carried at cost less accumulated amortisation and impairment losses if any, and are amortised over their estimated useful life on the straight-line basis over a 3-year period or the license period whichever is lower.

The carrying amount of the assets is reviewed at each Balance sheet date to ascertain impairment based on internal or external factors. Impairment is recognised, if the carrying value exceeds the higher of the net selling price of the assets and its value in use.

3.15 Impairment of non-financial assets

The Company assesses, at each reporting date, whether there is an indication that an asset may be impaired. If any indication exists, or when annual impairment testing for an asset is required, the Company estimates the asset's recoverable amount. An asset's recoverable amount is the higher of an asset's or cash-generating unit's (CGU) fair value less costs of disposal and its value in use. Recoverable amount is determined for an individual asset, unless the asset does not generate cash inflows that are largely independent of those from other assets or Group of assets. When the carrying amount of an asset or CGU exceeds its recoverable amount, the asset is considered impaired and is written down to its recoverable amount.

In assessing value in use, the estimated future cash flows are discounted to their present value using a pre-tax discount rate that reflects current market assessments of the time value of money and the risks specific to the asset. In determining fair value less costs of disposal, recent market transactions are taken into account. If no such transactions can be identified, an

Notes to the Reformatted Standalone Financial Information

Annexure V

appropriate valuation model is used. These calculations are corroborated by valuation multiples, quoted share prices for publicly traded companies or other available fair value indicators.

The Company bases its impairment calculation on detailed budgets and forecast calculations, which are prepared separately for each of the Company's CGUs to which the individual assets are allocated. These budgets and forecast calculations generally cover a period of five years. For longer periods, a long-term growth rate is calculated and applied to project future cash flows after the fifth year. To estimate cash flow projections beyond periods covered by the most recent budgets/forecasts, the Company extrapolates cash flow projections in the budget using a steady or declining growth rate for subsequent years, unless an increasing rate can be justified. In any case, this growth rate does not exceed the long-term average growth rate for the products, industries, or country or countries in which the entity operates, or for the market in which the asset is used.

Impairment losses of continuing operations, are recognised in the Reformatted Standalone Statement of Profit and Loss.

For assets excluding goodwill, an assessment is made at each reporting date to determine whether there is an indication that previously recognised impairment losses no longer exist or have decreased. If such indication exists, the Company estimates the asset's or CGU's recoverable amount. A previously recognised impairment loss is reversed only if there has been a change in the assumptions used to determine the asset's recoverable amount since the last impairment loss was recognised. The reversal is limited so that the carrying amount of the asset does not exceed its recoverable amount, nor exceed the carrying amount that would have been determined, net of depreciation, had no impairment loss been recognised for the asset in prior years. Such reversal is recognised in the statement of profit or loss unless the asset is carried at a revalued amount, in which case, the reversal is treated as a revaluation increase.

3.16 Employee benefits

(i) Short-term obligations

Liabilities for wages and salaries, including non-monetary benefits that are expected to be settled wholly within 12 months after the end of the period in which the employees render the related service are recognised in respect of employees' services up to the end of the reporting period and are measured at the amounts expected to be paid when the liabilities are settled. The liabilities are presented as employee benefit obligations in the balance sheet.

(ii) Post-employment obligations

The company operates the following post-employment schemes:

- (a) defined contribution plans such as provident fund
- (b) defined benefit plans such as gratuity, pension, post-employment medical plans

a) <u>Defined Contribution Scheme</u>

Retirement benefit in the form of provident fund is a defined contribution scheme. The Company has no obligation, other than the contribution payable to the provident fund. The Company recognises contribution payable to the provident fund scheme as an expense, when an employee renders the related service. If the contribution payable to the scheme for service received before the balance sheet date exceeds the contribution already paid, the deficit payable to the scheme is recognised as a liability after deducting the contribution already paid. If the contribution already paid exceeds the contribution due for services received before the balance sheet date, then excess is recognised as an asset to the extent that the pre-payment will lead to, for example, a reduction in future payment or a cash refund.

Employees' State Insurance: The Company contributes to Employees State Insurance Scheme and recognizes such contribution as an expense in the Reformatted Standalone Statement of Profit and Loss in the period when services are rendered by the employees.

Superannuation: The Company contributes a sum equivalent to 15% of eligible employees' salary to a Superannuation Fund administered by trustees and managed by Life Insurance

Notes to the Reformatted Standalone Financial Information

Annexure V

Corporation of India ("LIC"). The Company has no liability for future Superannuation Fund benefits other than its contribution and recognizes such contributions as an expense in the Reformatted Standalone Statement of Profit and Loss in the period when services are rendered by the employees.

b) Defined Benefit Scheme

Gratuity: The Company makes contribution to a Gratuity Fund administered by trustees and managed by LIC. The Company accounts its liability for future gratuity benefits based on actuarial valuation, as at the Balance Sheet date, determined every year by an independent actuary using the Projected Unit Credit method.

Re-measurements, comprising of actuarial gains and losses, the effect of the asset ceiling, excluding amounts included in net interest on the net defined benefit liability and the return on plan assets (excluding amounts included in net interest on the net defined benefit liability), are recognised immediately in the balance sheet with a corresponding debit or credit to retained earnings through OCI in the period in which they occur. Remeasurements are not reclassified to profit or loss in subsequent periods.

Past service costs are recognised in profit or loss on the earlier of:

- ▶ The date of the plan amendment or curtailment, and
- ▶ The date that the Company recognises related restructuring costs

Net interest is calculated by applying the discount rate to the net defined benefit liability or asset. The Company recognises the following changes in the net defined benefit obligation as an expense in the Reformatted Standalone Statement of Profit and Loss:

- ► Service costs comprising current service costs, past-service costs, gains and losses on curtailments and non-routine settlements; and
- ▶ Net interest expense or income

c)<u>Compensated Absences</u>: The Company treats its liability for compensated absences based on actuarial valuation as at the Balance Sheet date, determined by an independent actuary using the Projected Unit Credit method.

Actuarial gains and losses are recognised in the Reformatted Standalone Statement of Profit and Loss in the year in which they occur and not deferred.

3.17 Share Based Payments

Stock options are granted to the employees under the stock option scheme. The costs of stock options granted to the employees (equity-settled awards) of the Company are measured at the fair value of the equity instruments granted. For each stock option, the measurement of fair value is performed on the grant date. The grant date is the date on which the Company and the employees agree to the stock option scheme. The fair value so determined is revised only if the stock option scheme is modified in a manner that is beneficial to the employees.

This cost is recognised, together with a corresponding increase in share-based payment (SBP) reserves in equity, over the period in which the performance and/or service conditions are fulfilled in employee benefits expense. The cumulative expense recognised for equity-settled transactions at each reporting date until the vesting date reflects the extent to which the vesting period has expired and the Company's best estimate of the number of equity instruments that will ultimately vest. The Reformatted Standalone Statement of Profit and Loss expense or Credit for a period represents the movement in cumulative expense recognised as at the beginning and end of that period and is recognised in employee benefits expense. On cancellation or lapse of options granted to employees, the compensation charged to Reformatted Standalone Statement of Profit and Loss is credited with corresponding decrease in equity.

Notes to the Reformatted Standalone Financial Information

Annexure V

The dilutive effect of outstanding options is reflected as additional share dilution in the computation of diluted earnings per share.

If the options vests in instalments (i.e. the options vest pro rata over the service period), then each instalment is treated as a separate share option grant because each instalment has a different vesting period.

3.18 Provisions and Contingent liabilities

Provisions are recognised only when the Company has a present obligation (legal or constructive) as a result of past events, and it is probable that an outflow of resources embodying economic benefits will be required to settle the obligation, and a reliable estimate can be made of the amount of the obligation. When the effect of the time value of money is material, the Company determines the level of provision by discounting the expected cash flows at a pre-tax rate reflecting the current rates specific to the liability. The expense relating to any provision is presented in the Reformatted Standalone Statement of Profit and Loss net of any reimbursement.

Provision are reviewed at each balance sheet date and adjusted to reflect the current best estimate. If it is no longer probable that an outflow of resources would be required to settle the obligation, the provision is reversed

Contingent liability is disclosed in case of present obligation arising from past events, when it is not probable that an outflow of resources will be required to settle the obligations and the present obligation arising from past events, when no reliable estimate is possible.

3.19 Dividends on ordinary shares

The Company recognises a liability to make cash distributions to equity holders when the distribution is authorised and the distribution is no longer at the discretion of the Company. As per the Companies Act, 2013 in India, a distribution is authorised when it is approved by the shareholders. A corresponding amount is recognised directly in equity.

3.20 Determination of Fair value

The Company measures financial instruments, such as, derivatives at fair value at each balance sheet date.

Fair value is the price that would be received to sell an asset or paid to transfer a liability in an orderly transaction between market participants at the measurement date. The fair value measurement is based on the presumption that the transaction to sell the asset or transfer the liability takes place either:

- ▶ In the principal market for the asset or liability, or
- ► In the absence of a principal market, in the most advantageous market for the asset or liability

The principal or the most advantageous market must be accessible by the Company.

The fair value of an asset or a liability is measured using the assumptions that market participants would use when pricing the asset or liability, assuming that market participants act in their economic best interest.

A fair value measurement of a non-financial asset takes into account a market participant's ability to generate economic benefits by using the asset in its highest and best use or by selling it to another market participant that would use the asset in its highest and best use.

The Company uses valuation techniques that are appropriate in the circumstances and for which sufficient data are available to measure fair value, maximising the use of relevant observable inputs and minimising the use of unobservable inputs.

Notes to the Reformatted Standalone Financial Information

Annexure V

In order to show how fair values have been derived, financial instruments are classified based on a hierarchy of valuation techniques, as summarised below:

- ▶ Level 1 financial instruments —Those where the inputs used in the valuation are unadjusted quoted prices from active markets for identical assets or liabilities that the Company has access to at the measurement date. The Company considers markets as active only if there are sufficient trading activities with regards to the volume and liquidity of the identical assets or liabilities and when there are binding and exercisable price quotes available on the balance sheet date.
- ▶ Level 2 financial instruments—Those where the inputs that are used for valuation and are significant, are derived from directly or indirectly observable market data available over the entire period of the instrument's life. Such inputs include quoted prices for similar assets or liabilities in active markets, quoted prices for identical instruments in inactive markets and observable inputs other than quoted prices such as interest rates and yield curves, implied volatilities, and credit spreads. In addition, adjustments may be required for the condition or location of the asset or the extent to which it relates to items that are comparable to the valued instrument. However, if such adjustments are based on unobservable inputs which are significant to the entire measurement, the Company will classify the instruments as Level 3.
- ▶ **Level 3 financial instruments** –Those that include one or more unobservable input that is significant to the measurement as whole.

For assets and liabilities that are recognised in the reformatted financial information on a recurring basis, the Company determines whether transfers have occurred between levels in the hierarchy by re-assessing categorisation (based on the lowest level input that is significant to the fair value measurement as a whole) at the end of each reporting period.

The Company evaluates the levelling at each reporting period on an instrument-by-instrument basis and reclassifies instruments when necessary based on the facts at the end of the reporting period.

3.21 Recognition of Income

Revenue (other than for those items to which Ind AS 109 Financial Instruments are applicable) is measured at fair value of the consideration received or receivable.

The Company recognises revenue from contracts with customers based on a five-step model as set out in Ind 115:

Step 1: Identify contract(s) with a customer: A contract is defined as an agreement between two or more parties that creates enforceable rights and obligations and sets out the criteria for every contract that must be met.

Step 2: Identify performance obligations in the contract: A performance obligation is a promise in a contract with a customer to transfer a good or service to the customer.

Step 3: Determine the transaction price: The transaction price is the amount of consideration to which the Company expects to be entitled in exchange for transferring promised goods or services to a customer, excluding amounts collected on behalf of third parties.

Step 4: Allocate the transaction price to the performance obligations in the contract: For a contract that has more than one performance obligation, the Company allocates the transaction price to each performance obligation in an amount that depicts the amount of consideration to which the Company expects to be entitled in exchange for satisfying each performance obligation.

Step 5: Recognise revenue when (or as) the Company satisfies a performance obligation.

Annexure V

3.21.1 Interest on overdue balances and Other Charges

Overdue interest in respect of loans is recognised upon realisation.

3.21.2 Fee Income & Sale of Service

- a) Fee income from loans are recognised upon satisfaction of following:
 - i) Completion of service
 - ii) and realisation of the fee income.
- b) Servicing and collections fees on assignment are recognised upon completion of service.
- c) Advertising income is recognised over the contract period as and when related services are rendered.

3.22 Dividend Income

Dividend income (including from FVOCI investments) is recognised when the Company's right to receive the payment is established and it is probable that the economic benefits associated with the dividend will flow to the entity and the amount of the dividend can be measured reliably. This is generally when the shareholders of the investee company approve the dividend.

3.23 Input Tax credit (Goods and Service Tax)

Input Tax Credit is accounted for in the books in the period when the underlying service / supply received is accounted to the extent permitted as per the applicable regulatory laws and when there is no uncertainty in availing / utilising the same. The ineligible input credit is charged off to the respective expense or capitalised as part of asset cost as applicable.

3.24 Foreign Currency transactions

The Company's reformatted financial information are presented in Indian Rupees (INR) which is also the Company's functional currency.

Transactions in foreign currencies are initially recorded by the Company at their respective functional currency spot rates at the date the transaction first qualifies for recognition.

Foreign currency denominated monetary assets and liabilities are translated at the functional currency spot rates of exchange at the reporting date and exchange gains and losses arising on settlement and restatement are recognized in the Reformatted Standalone Statement of Profit and Loss.

Foreign exchange differences are regarded as an adjustment to borrowing cost are presented in the Reformatted Standalone Statement of Profit and Loss within finance cost.

Non-monetary items that are measured in terms of historical cost in a foreign currency are translated using the exchange rates at the dates of the initial transactions. Non-monetary items measured at fair value in a foreign currency are translated using the exchange rates at the date when the fair value is determined. The gain or loss arising on translation of non-monetary items measured at fair value is treated in line with the recognition of the gain or loss on the change in fair value of the item (i.e., translation differences on items whose fair value gain or loss is recognized in OCI or profit or loss are also recognized in OCI or profit or loss, respectively).

3.25 Earnings Per Share

Basic Earnings Per Share is calculated by dividing the net profit or loss for the period attributable to equity shareholders by the weighted average number of equity shares outstanding during the period.

Earnings considered for Earnings per share is the net profit for the period after deducting preference dividend, if any, and attributable tax thereto for the period

The weighted average number of equity shares outstanding during the period and for all periods presented is adjusted for events, such as bonus shares, other than the conversion of potential equity shares, that have changed the number of equity shares outstanding, without a

Notes to the Reformatted Standalone Financial Information

Annexure V

corresponding change in resources. For the purpose of calculating diluted earnings per share, the net profit or loss for the period attributable to equity shareholders and the weighted average number of shares outstanding during the period is adjusted for the effects of all dilutive potential equity shares.

3.26 Segment Information

An operating segment is a component of the Company that engages in the business activities from which it may earn revenues and incur expenses , whose operating results are regularly reviewed by Company's executive vice president and Chief Financial officer("Chief operating decision maker")

Revenue and expenses have been identified to segments on the basis of their relationship to the operating activities of the Segment. Revenue and expenses, which relate to the enterprise as a whole and are not allocable to Segments on a reasonable basis have been included under "Un-allocable".

Assets and liabilities have been identified to segments on the basis of their relationship to the operating activities of the Segment. Assets and liabilities, which relate to the enterprise as a whole and are not allocable to Segments on a reasonable basis have been included under "Unallocable".

3.27 Cash Flow Statement

Cash flows are reported using the indirect method, where by profit / (loss) before tax is adjusted for the effects of transactions of non-cash nature and any deferrals or accruals of past or future cash receipts or payments

For the purpose of the Statement of Cash Flows, cash and cash equivalents as defined above, net of outstanding bank overdrafts as they are considered an integral part of cash management of the Company.

3.28 Cash and Cash equivalents

Cash and cash equivalent in the balance sheet comprise cash at banks and on hand and short-term deposits with an original maturity of three months or less, which are subject to an insignificant risk of changes in value.

3.29 Leases

The Company's lease asset consists of leases for buildings. The Company assesses whether a contract contains a lease, at inception of a contract. A contract is, or contains, a lease If the contract conveys the right to control the use of an identified asset for a period of time in exchange for consideration. To assess whether a contract conveys the right to control the use of an identified asset, the Company assesses whether: (i) the contract involves the use of an identified asset (ii) the Company has substantially all of the economic benefits from the use of the asset through the period of the lease and (iii) the Company has the right to direct the use of the asset.

At the date of commencement of the lease, the Company recognises a right-to-use asset and a corresponding lease liability for all lease arrangements in which it is a lessee, except for leases with a term of twelve months or less (short-term leases) and low value leases. For these short-term and low value leases, the Company recognises the lease payments as an operating expense on a straight-line basis over the term of the lease.

The right-to-use asset is initially recognised at cost which comprises of the initial amount of lease liability adjusted for lease payments made or prior to commencement date plus any direct cost i.e. lease incentives. They are subsequently measured at cost less accumulated depreciation and impairment loss if any.

Notes to the Reformatted Standalone Financial Information

Annexure V

Certain lease arrangements include the options to extend or terminate the lease before the end of the lease term. ROU assets and lease liabilities includes these options when it is reasonably certain that they will be exercised.

Right-to-Use assets are depreciated from the commencement date on a straight-line basis over the shorter of the lease term. Right to use assets are evaluated for recoverability whenever events or changes in the circumstances indicate that their carrying amounts may not be recoverable.

The lease liability is initially measured at amortised cost at the present value of the future lease payments. The lease payments are discounted using the incremental borrowing rates in the country of domicile of the leases. The Company has used single discount rate to a portfolio of leases with similar characteristics. Lease liabilities are remeasured with a corresponding adjustment to the related right to use asset if the Company changes its assessment if the whether it will exercise an extension or a termination option.

The Company has opted to presented the Right to use as a part of the block of asset to which the lease pertains to and consequently, the Right to use asset has been presented as a part of Property, plant and equipment under the Buildings block, whereas the lease liability is presented under Other Financial Liabilities in the Balance Sheet. Lease payments made by the Company are classified as financing cash flows.

The Company applies the short-term lease recognition exemption to its short-term leases of Buildings (i.e., those leases that have a lease term of 12 months or less from the commencement date and do not contain a purchase option). Lease payments on short-term leases are recognised as expense on a straight-line basis over the lease term.

4A. Significant accounting judgements, estimates and assumptions

The preparation of the Company's reformatted financial information requires management to make judgements, estimates and assumptions that affect the reported amount of revenues, expenses, assets and liabilities, and the accompanying disclosures, as well as the disclosure of contingent liabilities. Uncertainty about these assumptions and estimates could result in outcomes that require a material adjustment to the carrying amount of assets or liabilities affected in future period

In the process of applying the Company's accounting policies, management has made the following judgements/estimates, which have a significant risk of causing a material adjustment to the carrying amounts of assets and liabilities within the next financial year.

i. Business Model Assessment

The Company from time to time enters into direct bilateral assignment deals, which qualify for de-recognition under Ind AS 109. Accordingly, the assessment of the Company's business model for managing its financial assets becomes a critical judgment.

Further, the Company also made an investment in the Government securities in order to comply the liquidity ratio compliance as required by RBI pursuant to its master directions. The Company intends to hold these assets till maturity expects that any sale if any necessitated by requirements are likely to be infrequent and immaterial. Accordingly the related assessment becomes a critical judgement to determine the business model for such financial assets under Ind AS.

Refer Note 3.2.1.1 for related details.

Annexure V

ii. Fair value of financial instruments

The fair value of financial instruments is the price that would be received to sell an asset or paid to transfer a liability in an orderly transaction in the principal (or most advantageous) market at the measurement date under current market conditions (i.e., an exit price) regardless of whether that price is directly observable or estimated using another valuation technique. When the fair values of financial assets and financial liabilities recorded in the balance sheet cannot be derived from active markets, they are determined using a variety of valuation techniques that include the use of valuation models. The inputs to these models are taken from observable markets where possible, but where this is not feasible, estimation is required in establishing fair values. Judgements and estimates include considerations of liquidity and model inputs related to items such as credit risk (both own and counterparty), funding value adjustments, correlation and volatility. For further details about determination of fair value please see Fair value note in Accounting policy

iii. Impairment of financial asset

The measurement of impairment losses across all categories of financial assets requires judgement, in particular, the estimation of the amount and timing of future cash flows and collateral values when determining impairment losses and the assessment of a significant increase in credit risk. These estimates are driven by a number of factors, changes in which can result in different levels of allowances.

The Company's ECL calculations are outputs of complex models with a number of underlying assumptions regarding the choice of variable inputs and their interdependencies. Elements of the ECL models that are considered accounting estimates include:

- The Company's criteria for assessing if there has been a significant increase in credit risk and so allowances for financial assets should be measured on a LTECL basis and the qualitative assessment
- The segmentation of financial assets when their ECL is assessed on a collective basis
- Development of ECL models, including the various formulas and the choice of inputs
- Determination of temporary adjustments as qualitative adjustment or overlays based on broad range of forward looking information as economic inputs

The Company has considered the impact of Covid-19 pandemic and the moratorium given to borrowers pursuant to the Covid-19 regulatory package announced by Reserve Bank of India, in determination of impairment allowance for the year. Also refer note 2.3.It has been the Company's policy to regularly review its models in the context of actual loss experience and adjust when necessary.

iv. Leases

a) Determining the lease term of contracts with renewal and termination optionsCompany as lessee

The Company determines the lease term as the non-cancellable term of the lease, together with any periods covered by an option to extend the lease if it is reasonably certain to be exercised, or any periods covered by an option to terminate the lease, if it is reasonably certain not to be exercised. The Company applies judgement in evaluating whether it is reasonably certain whether or not to exercise the option to renew or terminate the lease. That is, it considers all relevant factors that create an economic incentive for it to exercise either the renewal or termination.

b) Estimating the incremental borrowing rate

The Company cannot readily determine the interest rate implicit in the lease, therefore, it uses its incremental borrowing rate (IBR) to measure lease liabilities. The IBR is the rate of interest that the Company would have to pay to for its borrowings.

Annexure V

v. Provisions and other contingent liabilities

When the Company can reliably measure the outflow of economic benefits in relation to a specific case and considers such outflows to be probable, the Company records a provision against the case. Where the probability of outflow is considered to be remote, or probable, but a reliable estimate cannot be made, a contingent liability is disclosed.

Given the subjectivity and uncertainty of determining the probability and amount of losses, the Company takes into account a number of factors including legal advice, the stage of the matter and historical evidence from similar incidents. Significant judgement is required to conclude on these estimates.

4B. New Standards and amendments

(i)Interest Rate Benchmark Reform - Amendments to Ind AS 107 and Ind AS 109:

The Ministry of Corporate Affairs had earlier notified amendments to Ind AS 109, Financial Instruments and Ind AS 107, Financial Instruments: Disclosures which were effective from April 1, 2020 (the Phase 1 amendments). Those amendments provided temporary reliefs from applying specific hedge accounting requirements to relationships affected by IBOR reform. The amendments to Ind AS 109, Financial Instruments and Ind AS 107, Financial Instruments: Disclosures which are effective from April 1, 2021 (the Phase 2 amendments) address the issues that arise during the reform of an interest rate benchmark rate, including the replacement of one benchmark rate with an alternative one.

The key reliefs provided by the Phase 2 amendments are as follows:

• Changes to contractual cash flows

When changing the basis for determining contractual cash flows for financial assets and liabilities (including lease liabilities), the reliefs have the effect that the changes, that are necessary as a direct consequence of IBOR reform and which are considered economically equivalent, will not result in an immediate gain or loss in profit and loss.

Hedge accounting

The hedge accounting reliefs will allow most Ind AS 109 hedge relationships that are directly affected by IBOR reform to continue. However, additional ineffectiveness might need to be recorded.

This amendment had no significant impact on the reformatted financial information of the Company

The amendments provide relief to lessees from applying Ind AS 116 guidance on lease modification accounting for rent concessions arising as a direct consequence of the Covid-19 pandemic. As a practical expedient, a lessee may elect not to assess whether a Covid-19 related rent concession from a lessor is a lease modification. A lessee that makes this election accounts for any change in lease payments resulting from the Covid-19 related rent concession the same way it would account for the change under Ind AS 116, if the change were not a lease modification.

The amendments are applicable for annual reporting periods beginning on or after the 1 April 2020. In case, a lessee has not yet approved the financial statements for issue before the issuance of this amendment, then the same may be applied for annual reporting periods beginning on or after the 1 April 2019.

This amendment had no significant impact on the reformatted financial information of the Company

Notes to the Reformatted Standalone Financial Information

Annexure V

(ii)Covid-19-related Rent Concessions - Amendments to Ind AS 116

As a result of the COVID-19 pandemic, rent concessions have been granted to lessees. Such concessions might take a variety of forms, including payment holidays and deferral of lease payments. Previously, an amendment to Ind AS 116, Leases provided lessees with an option to treat qualifying rent concessions in the same way as they would if they were not lease modifications. In many cases, this will result in accounting for the concessions as variable lease payments in the period in which they are granted. Entities applying the practical expedients must disclose this fact, whether the expedient has been applied to all qualifying rent concessions or, if not, information about the nature of the contracts to which it has been applied, as well as the amount recognised in profit or loss arising from the rent concessions. The relief was originally limited to reduction in lease payments that were due on or before 30 June 2021. However, it was subsequently extended to 30 June 2022.

Note: 5 CASH AND CASH EQUIVALENTS

	As at	As at	As at
Particulars	March 31, 2022	March 31, 2021	March 31, 2020
Cash on hand	16	32	3
Balances with banks		-	-
- In Current Accounts	115	1,386	613
- In Deposit Accounts - Original maturity of 3 months or less	2,500	-	2,840
Cheques, drafts on hand	27	30	1
Total	2,658	1,448	3,457

Note 6: BANK BALANCES OTHER THAN CASH AND CASH EQUIVALENTS

Particulars	As at March 31, 2022	As at March 31, 2021	As at March 31, 2020
- In Deposit Accounts - Original maturity more than 3 months	1.083	2,787	3,118
In Deposit Accounts Original maturity more than 5 months	1,003	2,707	3,110
- In earmarked accounts			
-Margin account for derivatives	139	106	4
- In Unpaid Dividend Accounts	1	1	1
- Deposits with Banks as collateral towards securitisation loan	339	320	378
- Deposits with Banks as collateral towards Overdraft facility (Refer note18)	-	570	
-Escrow account on unclaimed debentures	0*	-	-
 Other deposit Account on amalgamation of Cholamandalam Factoring Limited 	0*	0*	0*
Total	1,562	3,784	3,501
* Barrier to a second last the Barrier to a second			

* Represents amount less than Rs.0.5 crores

₹ in crores

Note: 7 Derivative financial instruments

Part I	As	at March 31, 20	122	As a	t March 31, 2021		As	at March 31, 20	20
	Notional amounts	Fair Value - Assets	<u>Fair Value -</u> Liabilities	Notional amounts	Fair Value - Assets	<u>Fair Value -</u> Liabilities	Notional amounts	Fair Value - Assets	<u>Fair Value -</u> Liabilities
(i)Other derivatives - Cross Currency Interest Rate Swap	1,897	108	-	2,344	26	9	2,344	114	-
(ii) Overnight Index Swaps	=	-	3	=	=	=	=	=	=
(iii) Forward Contracts	1,949	78	167	1,403	20	118	-	-	-
Total Derivative financial Instruments	3,846	186	170	3,747	46	127	2,344	114	-
Part II Included in above (Part I) are derivatives held for hedging and risk management purposes as follows:									
(i)Cash flow hedging:									
Others - Cross currency interest rate swap	1,897	108	-	2,344	26	9	2,344	114	-
(ii)Interest rate Swaps	-	-	3	=	=	=	-	=	=
(iii) Forward Contracts	1,949	78	167	1,403	20	118	-	-	-
Total Derivative financial Instruments	3,846	186	170	3,747	46	127	2,344	114	-

The Company has a Board approved policy for entering into derivative transactions. Derivative transaction comprises of Currency, Interest Rate Swaps and forward contracts. The Company undertakes such transactions for hedging interest / foreign exchange risk on borrowing. The Asset Liability Management Committee and Business Committee periodically monitors and reviews the risks involved.

The notional amount for interest rate swap represents the foreign currency borrowing on which Company has entered to hedge the variable interest rate.

₹ in crores

	As at	As at	As at
Particulars	March 31, 2022	March 31, 2021	March 31, 2020
(i)Trade Receivables (Refer Note 50A-Part1)			
Considered Good*	32	20	22
Subtotal (i)	32	20	22
(ii)Other Receivables			
Considered Good*	96	46	37
Subtotal (ii)	96	46	37
Total (i)+(ii)	128	66	59

Note: 9 LOANS (At amortised cost)

Particulars		As at March 31, 2022	As at March 31, 2021	As at March 31, 2020
(A)(i) Bills Discounted (ii) Term loans		371 76,107	134 68,150	86 56,840
(1)	Total (A) Gross	76,478	68,284	56,926
Less: Impairment Allowance for (i) & (ii)		(2,329)	(2,445)	(1,523)
	Total (A) Net	74,149	65,839	55,403
(B)(i) Secured by tangible assets (ii) Unsecured		75,086 1,392	67,854 430	56,634 292
Less: Impairment Allowance for (i) & (ii)	Total (B) - Gross	76,478 (2,329)	68,284 (2,445)	56,926 (1,523)
	Total (B) - Net	74,149	65,839	55,403
(C) (I) Loans In India (i) Public Sector		_	_	_
(ii) Others		76,478	68,284	56,926
Less: Impairment Allowance	Total (C)(I) - Net	(2,329) 74,149	(2,445) 65,839	(1,523) 55,403

All loans are in India and have been granted to individuals or entities other than public sector

The Company has not granted loans and advances in the nature of loans to Promoters, Directors , Key Managerial Personnel or related parties u/s2(76) either repayable on demand or without specifying terms/period. Refer related party disclosure (Note 37)

Secured indicates loans secured, wholly or partly, by way of hypothecation of automobile assets and / or pledge of securities and / or equitable mortgage of property and / or equipment and including undertaking to create a security.

Term loans includes unsecured short term loans to a subsidiary and associate. These loans have been classified under Stage 1 Category at the various reporting periods and related impairment provision as per the Company's accounting policy has been created. The details of the same are disclosed below:

	As at	As at	As at	
Particulars	March 31, 2022	March 31, 2021	March 31, 2020	
Loan - Outstanding Value				
Cholamandalam Securities Limited	5	-	7	
White Data System India Private Limited	3	3	3	
Impairment Allowance				
Cholamandalam Securities Limited	-	-	0*	
White Data System India Private Limited	0*	0*	-	
* Represents amount less than Rs 0.5 crores				

Note: 9.1 LOANS

An analysis of changes in the gross carrying amount and corresponding ECL allowances in relations to loans

All analysis of changes in the gloss carrying amoun	t and corresponding Eco	Gross Carryin				Impairment	allowance	
	Stage 1	Stage 2	Stage 3	Total	Stage 1	Stage 2	Stage 3	Total
Bill discounted Opening as on April 1, 2021 New assets originated	97	0*	37	134	1	0*	34	35
New assets originated	333	0*	-	333	3	0*	-	3
Exposure de-recongnised /matured/repaid	(93)	-	(3)	(96)	(1)	-	(2)	(3)
Transfer to Stage 1 Transfer to Stage 2	1	-	(1)	-	0*	-	0*	-
Transfer to Stage 3	(4)	-	4	-	0*	-	0*	-
Impact on account of exposures transferred during the period between								
stages	-	-	-	-	-	-	1	1
Impact of changes on items within the same stage	_	_	_	_	_	_	2	2
Closing as on March 31, 2022	334	0*	37	371	3	0*	35	38
Term loans								
Opening as on April 1, 2021 New assets originated	61,249 32,216	4,232 137	2,669 85	68,150 32,438	537 169	709 14	1,164 12	2,410 195
Exposure de-recongnised /matured/repaid	(20,992)	(2,164)	(786)	(23,942)	(367)	(263)	(152)	(782)
Transfer to Stage 1	508 (4,776)	(393) 4,833	(115)	-	101	(68) 90	(33)	-
Transfer to Stage 2 Transfer to Stage 3	(1,111)	(703)	(57) 1,814	-	(74) (22)	(123)	(16) 145	-
Impact on account of exposures transferred during the period between stages	1	49	77	127	-	384	441	825
Impact of changes on items within the same stage Write off*	198 (311)	32 (205)	99 (479)	329 (995)	13 (17)	2 (87)	116 (384)	131 (488)
Closing as on March 31, 2022					340		1,293	2,291
Closing as on March 31, 2022	66,982	5,818	3,307	76,107	340	658	1,293	2,291
Bills Discounted Opening as on April 1, 2020	51	0*	35	86	0*	0*	32	32
New assets originated	97	-	4	101	1	-	1	2
Exposure de-recongnised /matured/repaid								
Transfer to Stage 3	(51)	- 0*	(2) 0*	(53) -	0*	- 0*	(1) 0*	(1)
Impact on account of exposures								
transferred during the year between stages (net)	-	-	-	-	-	-	0*	0*
Impact of changes on items within the same stage (net)	-	-	-	-	-	-	2	2
Closing as on March 31, 2021	97	0*	37	134	1	0*	34	35
Term loans	F2 C00	2.020	2.121	56.040	201	222	067	
Opening as on April 1, 2020 New assets originated	52,689 24,249	2,020 153	2,131 76	56,840 24,478	391 376	233 62	867 27	1,491 465
Exposure de-reconquised /matured/repaid Transfer to Stage 1	(11,860) 655	(588) (568)	(475) (87)	(12,923)	(202) 89	(45) (61)	(81) (28)	(328)
Transfer to Stage 2	(3,529)	3,600	(71)	-	(83)	107	(24)	-
Transfer to Stage 3	(813) 1	(437) 105	1,250 79	185	(21) 1	(54) 482	75 345	- 828
Impact on account of exposures transferred during the year between stages								
Impact of changes on items within the same stage	-	-	84	84	-	-	191	191
Write off*	(143)	(53)	(318)	(514)	(14)	(15)	(208)	(237)
Closing as on March 31, 2021	61,249	4,232	2,669	68,150	537	709	1,164	2,410
Bills Discounted								
Opening as on April 1, 2019	54	0*	35	89	0*	0*	32	32
New assets originated Exposure de-recongnised /matured/repaid	51 (54)	0* 0*	3 (3)	54 (57)	0* 0*	0* 0*	1 (2)	1 (2)
Transfer to Stage 3 Impact on account of exposures	-	-	-	-	-	-	-	-
transferred during the year between stages								
(net) Impact of changes on items within the	-	-	-	-	-	-	-	-
same stage (net)	-	-	-	-	-	-	1	1
Closing as on March 31, 2020	51	0*	35	86	0*	0*	32	32
Term loans Opening as on April 1, 2019	49,984	2,076	1,404	53,464	187	197	515	899
New assets originated	25,492	258	95	25,845	287	40	40	367
Exposure de-reconquised /matured/repaid Transfer to Stage 1	(20,609) 596	(1,134) (560)	(485) (36)	(22,228)	(132) 62	(51) (52)	(75) (10)	(258)
Transfer to Stage 2 Transfer to Stage 3	(1,846)	1,872	(26)	-	(8)	15	(7) 43	-
Iranster to Stage 3 Impact on account of exposures	(761) 1	(429) 7	1,190 26	34	(3) 2	(40) 146	43 329	477
transferred during the year between stages								
Impact of changes on items within the same stage	-	-	45	45	-	-	87	87
Write off**	(168)	(70)	(82)	(320)	(3)	(22)	(56)	(81)
Closing as on March 31, 2020	52,689	2,020	2,131	56,840	392	233	866	1,491

Period	No. of cases	Principal outstanding	Overdue Instalments*
March 31,2022	87,914	2,032	1,449
March 31,2021	60,090	1,633	1,165
March 31,2020	48,732	1,153	981

^{*}Overdue instalments includes principal amount overdue and interest overdue

ECL across stages have been computed on collective basis.

The Company uses Days past due of the customer to determine the credit quality of loans

* Represents amount less than Rs.0.5 crores

**Total write off includes Loss on disposal of repossessed vehicles - Rs 601 Crores for the year ended March 31, 2022 (Rs 272 Crores -March 31, 2021.

* Represents amount less than Rs.0.5 crores

Note 9.2 Overdue greater than 90 days:-

Note: 10 INVESTMENTS	As at March 31, 2022	As at	As at March 31, 2020
Particulars	Pidicii 51/ 2022	Fidicii 51, 2021	
Investment in Equity Instruments*-Unquoted			
 a) Subsidiaries at cost Cholamandalam Home Finance Limited 4,24,00,000 Equity shares of ₹ 10 each fully paid up 	42	42	42
Cholamandalam Securities Limited 2,25,00,014 Equity shares of ₹ 10 each fully paid up	23	23	23
b) Joint Venture			
Payswiff Technologies Private Limited 27,73,227 Equity shares of ₹ 10 each fully paid up	450	-	-
c) Associate at cost			
White Data System India Private Limited 12,75,917 Equity shares of ₹ 10 each fully paid up	8	8	8
Vishvakarma Payments Private Limited 2,100 Equity shares of ₹ 10 each fully paid up ##	-	-	-
Paytail commerce Private limited 27,482 Equity shares of ₹ 10 each fully paid up	10	-	-
d) Others - Unquoted - FVOCI ** Amaravathi Sri Venkatesa Paper Mills Limited 2,93,272 Equity shares of ₹ 10 each fully paid up#	-	-	-
Saraswat Co-operative Bank Limited 1,000 Equity shares of ₹ 10 each fully paid up#	-	-	-
The Shamrao Vithal Co-operative Bank Limited 1,000 Equity shares of ₹ 25 each fully paid up#	-	-	-
Chola Insurance Distribution Services Private Limited 19,133 Equity shares of ₹10 each fully paid up#	-	-	-
Chennai Willingdon Corporate Foundation 5 shares of ₹ 10 each fully paid up#	-	-	-
e)Investment in Indian Government Securities - amortised cost (Issued by Government of India)	1,543	1,546	-
Total	2,076	1,619	73

Note:11 OTHER FINANCIAL ASSET

Particulars	As at March 31, 2022	As at March 31, 2021	As at March 31, 2020	
Unsecured - considered good				
At amortised cost Security deposits	25	23	24	
Other advances	7	3	5	
Covid Ex-gratia Claim Receivable	-	96	-	
Interest only strip receivable	289	414	358	
Total	321	536	387	

^{*}Investments are made in India
**The Company has designated certain unquoted equity instruments as FVOCI on the basis that these are not held for trading.

[#] represents amount less than Rs 0.5 crores.
represents amount less than Rs 0.5 crores.(March 31, 2022 & March 31,2021)

Net Deferred Tax Assets (A) - (B)

Particulars	As at March 31, 2022	As at March 31, 2021	As at March 31, 2020
Deferred Tax Assets			
Impairment allowance for financial instruments	575	615	377
Provision for Contingencies and Undrawn commitments	10	11	10
Provision for Compensated Absences and Gratuity	21	18	13
Impact of Effective interest rate adjustment on Financial Assets	46	63	78
Difference between Depreciation as per Books of Account and the Income Tax Act,			
1961.	16	11	9
Items recognised in OCI	-	39	28
Others	7	10	10
(A)	675	767	525
Deferred Tax Liability			
Impact of Effective interest rate adjustment on Financial Liabilities	2	3	4
Gain on de-recognition of loans	-	-	-
Items recognised in OCI	2	0*	-
(B)	4	3	4

	Year ended Marc	h 31,2022	Year ended Marc	h 31,2021	Year ended March 31,2020		
Particulars	Income Statement	OCI	Income Statement	OCI	Income Statement	OCI	
Deferred Tax Assets							
Impairment allowance for financial instruments	40	-	(238)	-	(53)	-	
Provision for Contingencies and Undrawn commitments	1	-	(1)	-	3	-	
Provision for Compensated Absences and Gratuity	(3)	-	(5)	-	0*	-	
Impact of Effective interest rate adjustment on Financial Assets	17	-	15	-	19		
Contract Liability as per IND AS 115	_	_	_	_	6	-	
Difference between Depreciation as per Books of Account and the					-		
Income Tax Act, 1961.	(5)	-	(2)	-	(3)	-	
Others	3	-	1	-	(2)	-	
(A)	53	=	(230)	=	(30)	=	
Deferred Tax Liability							
Impact of Effective interest rate adjustment on Financial Liabilities	1	-	1	-	4	-	
Re-measurement gains / (losses) on defined benefit plans (net)	-		-	0*	-	1	
Cashflow Hedge reserve	-	(41)	-	11	-	33	
(B)	1	(41)	1	11	4	34	
Net deferred tax charge / (reversal) (A) - (B)	52	41	(231)	(11)) (34)	(34)	

671

764

521

**Represents amount less than Rs.0.5 crores

**Purposents amount less than Rs.0.5 crores

Pursuant to the Taxation Laws (Amendment) Bill 2019, passed on 25th November 2019, the company had exercised the option permitted u/s 115BAA of the Income Tax Act, 1961, to compute income tax at revised rate (i.e.25.17%) from financial year 2019- 20 and accordingly, had re-measured deferred tax as at April 1, 2019. The re-measurement resulted in additional tax expense of Rs 128 crores in the statement of profit and loss and additional tax benefit of Rs 2 crores in other Comprehensive income for the year ended March,31 2020.

Note 13 INVESTMENT PROPERTY	₹ in Crores
Particulars	
Gross carrying amount as at April 1,	-
2019*	
Additions	-
Disposals	-
Gross carrying amount as at March 31, 2020*	-
Additions Disposals	
Gross carrying amount as at March 31,	-
2021*	
Additions	-
Disposals	-
Gross carrying amount as at March 31, 2022*	-
Accumulated depreciation and	
impairment	
Balance as at April 1, 2019	-
Depreciation for the year	-
Depreciation on disposals Balance as at March 31, 2020*	_
Depreciation for the year	0
Depreciation for the year Depreciation on disposals	
·	1 -
Balance as at March 31, 2021*	0
Depreciation for the year	0
Depreciation on disposals	0
Balance as at March 31, 2022*	0
Net Carrying amount	
As at March 31, 2020*	_
As at March 31, 2021*	_
As at March 31, 2021*	1
Useful Life of the asset (In Years)	60
, ,	Straight line
Method of depreciation	method

The Company's investment property consists of 4 properties and has let out one property as at March 31, 2022.

Income earned and expense incurred in connection with investment property

₹ in Crores

	Year ended	Year ended	Year ended
Particulars	March 31, 2022	March 31, 2021	March 31, 2020
Rental Income* Direct Operating expense from property that generated rental income*	-	-	-
Direct Operating expense from property that did not generate the rental income	-	-	-

ii) Contractual obligations

There are no contractual obligations to purchase, construct or develop investment property.

iii) Leasing Arrangements Certain investment properties are leased out to tenants under cancellable operating lease.

iv) Fair Value	As at March 31,	As at March 31,	As at March 31,
	2022	2021	2020
Investment Property (Rs. in Crores)	3	3	3

v) Sensitivity analysis

Particulars	Valuation technique	Significant unobservable inputs	Range (Weighted avg)	Sensitivity of the input to fair value	Fair Value (Rs. In Crores.)	Sensitivity (Rs. In Crores.)*
Investment Property	Professional	Price per Sq. feet	Rs.7000 - Rs.13,000	5%	3	0
As at March 31, 2022	valuer	The per equiteet	per Sq. ft.	5.0		Ü
Investment Property	Professional	Price per Sq. feet	Rs.7000 - Rs.13,000	5%	3	0
As at March 31, 2021	valuer		per Sq. ft.			
Investment Property	Professional	Price per Sq. feet	Rs.7000 - Rs.13,000	5%	3	0
As at March 31, 2020	valuer		per Sq. ft.			

vi)The Title Deeds of the Immovable Properties mentioned above are in the name of the company \ast Represents amount less than Rs.0.5 crores

Note 14 - PROPERTY, PLANT AND EQUIPMENT

Annexure V ₹ in Crores

Particulars	Freehold Land	Computer Equipment	Office Equipment	Furniture and Fixtures	Leasehold Improvements	Vehicles	Buildings (Ref Owned Assets	er Note below) Right Of Use Assets	Total
Gross carrying amount as at	40	58	21	18	37	16	26	-	216
April 1, 2019 Additions		24	8	7	12	6		155	213
Disposals	-	0*	1	1	0*	2	4	(6)	213
Gross carrying amount as at	40	82	28	24	49	20	23	149	415
March 31, 2020									
Additions	-	14	2	1	1	2	-	15	35
Disposals	-	0*	0*	0*	0*	4	-	0*	4
Gross carrying amount as at March 31, 2021	40	96	30	25	50	18	23	164	446
Additions	-	39	3	2	3	10	-	70	127
Disposals	-	6	0*	0*	0*	6	-	3	15
Gross carrying amount as at March 31, 2022	40	129	33	27	53	22	23	231	558
Accumulated depreciation / amortisation and impairment									
Balance as at April 1, 2019	-	32	9	11	15	4	1	-	72
Depreciation for the year	-	20	6	6	10	4	4	42	92
Depreciation on disposals	-	0*	0*	1	0*	1	4	-	6
Balance as at Mar 31, 2020	-	52	15	16	25	7	1	42	158
Depreciation for the year	-	19	5	3	9	4	-	46	86
Depreciation on disposals	-	0*	0*	0*	0*	2	0*	0*	2
Balance as at March 31, 2021	-	71	20	19	34	9	1	88	242
Depreciation for the year	-	21	5	3	8	4	0*	44	85
Depreciation on disposals	-	5	0*	0*	0*	4	-	-	9
Balance as at March 31, 2022	-	87	25	22	42	9	1	132	318
Net Carrying amount									
As at March 31, 2020	40	30	13	8	24	13	22	107	257
As at March 31, 2021	40	25	10	6	16	9	22	76	204
As at March 31, 2022	40	42	8	5	11	13	22	99	240
Useful Life of the asset (In Years)		3	5	5	5	5	60	upto 5	_
Method of depreciation					Straight-line	e method			

Note

- 1. Details of Immovable properties of land and buildings (Owned Assets), whose title deeds have been pledged in favour of Trustees for the benefit of debenture holders as security, has been explained in Note 17.1
- The Company has elected to include ROU assets pertaining to lease of buildings as part of the Property, plant and equipment as permitted under paragraph 47 of Ind AS 116.
 The Title Deeds of the Immovable Properties mentioned above are in the name of the company.
 Company has not carried out any revaluation of property, plant and equipment during the year ended March 31, 2022
 Represents amount less than Rs.0.5 crores

Notes to the Reformatted Standalone Financial Information

Note 15 INTANGIBLE ASSETS	₹ in Crores
Particulars	Computer Software
Gross carrying amount as at March 31, 2019	501tWale 51
Additions	13
Disposals	2
Gross carrying amount as at March 31, 2020	62
Additions	11
Disposals	-
Gross carrying amount as at March 31, 2021	73
Additions	11
Disposals	-
Gross carrying amount as at March 31, 2022	84
Assessment of the second secon	
Accumulated Amortization and impairment	
Balance as at March 31, 2019	31
Amortization for the year	16
Amortization on disposals	2 45
Balance as at March 31, 2020	
Amortization for the year	12
Amortization on disposals	
Balance as at March 31, 2021	57
Amortization for the year	12
Amortization on disposals	
Balance as at March 31, 2022	69
Net Carrying amount	
As at March 31, 2020	17
As at March 31, 2021	16
As at March 31, 2021	
,	15 3
Useful Life of the asset (In Years)	
Method of depreciation	Straight line method
	metriod

1. Company has not carried out any revaluation of intangible assets during the year ended March 31, 2022; March 31,2021; March 31,2020

Note: 16 OTHER NON FINANCIAL ASSETS			₹ in Crores
	As at	As at	As at
Particulars	March 31, 2022	March 31, 2021	March 31, 2020
Prepaid expenses	24	15	14
Capital advances	2	10	1
GST Input Credit	10	18	9
Others	33	27	27
Total	69	70	51

Annexure V

Notes to the Reformatted Standalone Financial Information

Annexure V
₹ in Crores

Note: 17 DEBT SECURITIES (at amortised cost)

Particulars	As at March 31, 2022	As at March 31, 2021	As at March 31, 2020
Redeemable Non-Convertible Debentures Medium-Term - Secured Medium-Term - Unsecured	10,530 25	9,343 -	5,744 -
Commercial Papers - Unsecured	2,766	3,015	1,583
Total	13,321	12,358	7,327

All debt securities have been contracted in India 17.1 Security

⁽i) Redeemable Non-Convertible Debentures - Medium-term is secured by way of specific charge on assets under hypothecation relating to Vehicle Finance, Loan against property, Bills discounted and other loans and *pari passu* charge on immovable property which are owned assets of the Company situated at Chennai.

⁽ii) The Company has not defaulted in the repayment of dues to its lenders.

17.2 Details of Debentures - Contractual principal repayment value
(i) Secured Redeemable Non-Convertible Debentures - Redeemable at par - No put call option

No of Debentures	Face Value ₹	Balance as March 31, 2022	at March 31, 2021	March 31, 2020	Due date of redemption	Rate of interest of	
	*	₹ in Crores		March 31, 2020			
2,700	10,00,000	270	-	-	Mar-27	7.30	
250	10,00,000	25	25	25	Nov-26		
5,000	10,00,000	500	500	0	Jul-25	7.92	
4,974	10,00,000	497	-	0	Mar-25	7.08	
2,000	10,00,000	200	-	-	Feb-25		
8,600	10,00,000	860	-	0	Dec-24	5.57 to 6.30	
1,500	10,00,000	150	150	150	Oct-24		
4,000	10,00,000	400	-	-	Aug-24	5.53 to 5.58	
6,000	10,00,000	600	300	0	Jul-24	5.46 to 7.38	
1,500	10,00,000	150	150	0	Apr-24	8.6179	
6,850	10,00,000	685	585	0	Feb-24	6.25 to 6.45	
5,500	10,00,000	550	550	-	Dec-23		
6,023	10,00,000	602	352	352		5.58 to 8.80	
1,990	10,00,000	199	-	-	Aug-23	9.06	
9,000	10,00,000	900	150	-	May-23	5.70 to 7.50	
3,250	10,00,000	325	325	0	Apr-23	6.26	
8,000	10,00,000	800	800	-	Mar-23	5.85 to 5.68	
3,350	10,00,000	335	335	135		5.70 to 7.41	
5,900	10,00,000	590	590	100	Dec-22	5.48 to 7.98	
6,150	10,00,000	615	615	150	Nov-22	5.45 to 8.00	
3,523	10,00,000	352	352	352	Sep-22	8.70	
2,000	10,00,000	200	200	-	Jun-22	7.20	
1,050	10,00,000	=	105	105	Mar-22	8.35 to 9.06	
2,000	10,00,000	=	200	-	Dec-21	6.93	
3,523	10,00,000	=	352	352	Sep-21	8.45	
3,250	10,00,000	=	325	125	Aug-21	6.74 to 8	
2,550	10,00,000	=	255	255		8.9765	
4,010	10,00,000	=	401	401	Jun-21	8.49 to 8.52	
4,100	10,00,000	=	410	-	May-21	6.90	
4,770	10,00,000	-	477	477		8.0874	
1,500	10,00,000	-	-	150	Mar-21		
600	10,00,000	-	-	60	Feb-21		
1,350	10,00,000	-	-	135	Jan-21	8.11	
3,500	10,00,000	-	-	350	Dec-20	8.00 to 8.98	
1,750	10,00,000	-	-	175	Oct-20		
2,200	10,00,000	-	-	220		8.10 to 9.10	
4,800	10,00,000	-	-	480		8.12 to 8.90	
800	10,00,000	-	-	80	Apr-20	8.10 to 9.02	
		9,805	8,504	4,629			

(ii) Secured Redeemable Non-Convertible Debentures - Redeemable at premium - No put call option

No of Debentures	Face Value		Balance as at			Due date of redemption Redemption price ₹	
No or Debentures	₹	March 31, 2022	March 31, 2021	March 31, 2020	Due date of redemption	Redemption price ?	Premium ₹
			₹ in Crores				
1000	10,00,000	100	-	0	Mar-27	14,22,599	4,22,599
1250	10,00,000	125	125	0	Jul-25	14,61,481	4,61,481
850	10,00,000	85	85	0	Jul-25	13,53,045	3,53,045
500	10,00,000	50	50	50	Jan-23	12,54,470	2,54,470
250	10,00,000	25	25	0	Dec-24	12,93,960	2,93,960
350	10,00,000	35	35	0	Oct-24	13,01,025	3,01,025
1100	10,00,000	=	110	110.00	May-21	12,94,211	2,94,211
1000	10,00,000	=	-	100.00	Mar-21	12,76,583	2,76,583
1150	10,00,000	=	-	115.00	Dec-20	11,92,230	1,92,230
2050	10,00,000	=	-	205.00	May-20	12,63,916	2,63,916
190	10,00,000	=	-	19.00	Apr-20	12,56,100	2,56,100
500	10,00,000	=	-	50.00	Apr-20	13,54,976	3,54,976
800	10,00,000	E	-	80.00	Apr-20	12,74,682	2,74,682
		420	430	729			

(iii) Secured Redeemable Non-Convertible Debentures - Redeemable at par - with Put option

No of Debentures	Face Value ₹	March 31, 2022	Balance as at March 31, 2021 ₹ in Crores	March 31, 2020	Due date of redemption	Put option date	Rate of interest %
10	10,00,000	1	1	1	Aug-23	Jul-21	9.06
		1	1	1			

(iv) UnSecured Redeemable Non-Convertible Debentures - Redeemable at par - No put call option

No of Debentures	Face Value ₹	March 31, 2022	Balance as at March 31, 2021	March 31, 2020	Due date of redemption	Put option date	Rate of interest %
			₹ in Crores				
250	10,00,000	25	5		Jul-23		5.12
		25	-	-	·		<u></u>

Note: 18 BORROWINGS (Other than Debt Securities) at amortised cost

Particulars	As at March 31, 2022	As at March 31, 2021	As at March 31, 2020
A)Term Loans			
i) (a) From Banks - Secured - Rupee Loans	41,874	35,682	32,962
- Foreign currency Loans	616	-	118
- External Commercial Borrowings	1,945	2,399	2,473
(b)From Banks - Unsecured			
- Short term loans	-	200	-
ii) From Other Parties - Secured - Financial Institutions - Rupee Loans - Rupee Loans	1,539	1,728	1,633
- External Commercial Borrowings	1,443	1,372	-
- Securitisation - Rupee Loans	3,433	4,345	4,631
B) Loan repayable on demand - Secured from Banks - Rupee Loans (Refer Note 6 and 18.1.(vi))	1,155	1,457	1,456
Total	52,005	47,183	43,273
Borrowings within India Borrowings Outside India	48,617 3,388	43,412 3,771	40,800 2,473

18.1 Security

- (i) Secured term loans from banks and financial institution are secured by way of specific /pari passu charge on assets under hypothecation relating to automobile financing and loans against immovable property.
- (ii) Loan repayable on demand is in the nature of Cash Credit from banks and is secured by way of floating charge on assets under hypothecation and other assets.
- (iii) The Company has not defaulted in the repayment of dues to its lenders.
- (iv) Securitisation rupee loan represents the net outstanding value (Net of Investment in Pass-through Certificates) of the proceeds received by the Company from securitisation trust in respect of loan assets transferred by the Company pursuant to Deed of Assignment. The Company has provided Credit enhancement to the trust by way of cash collateral and Bank guarantee.
- (v) The Company has utilised the borrowings for the purpose for which it was obtained
- (vi) The quarterly statements or returns of current assets filed by the company with banks are in agreement with books of accounts

					₹ in Crores
Rate of Interest	Maturity	Instalments		Amount outsta	anding
			March 31, 2022	March 31, 2021	March 31, 2020
Base Rate / MCLR	< 1year	1	1,400	863	1,058
		2	1,988	1,250	1,388
		3	-	300	572
		4 8	878 500	1,788 604	533 600
		12	-	200	-
	1 - 2 years	1	600	1,400	929
	1 2 years	2	1,100	1,929	967
		4	815	1,929	1,921
		8	500	604	600
		12	-	200	-
	2 - 3 years	1	50	333	1,300
		2	800	1,225	2,488
		3	78	-	-
		4	511	1,617	796
		6	=	-	-
		8	-	604	600
		12		200	-
	3 - 4 years	1 2	50	100 800	83
		3	45	-	1,633
		4	251	1,417	600
		6	-	78	0
		8	-	-	600
		12	-	200	-
	4 - 5 years	1	-	50	217
		2	=	-	900
		3	-	574	-
		4	-	251	400
		7	-	-	94
		9	-	150	-
	>5 years	1	-	-	50
Base Rate/ MCLR + spread	< 1year	1	600	3,850	3,375
0.10%)		2	250	-	-
		3	-	500	-
		4	-	-	800
	1 - 2 years	1	600	350	4,925
		2	250	300	· -
		3	-	500	188
		4	-	-	725
		5	-	-	125
	2 - 3 years	1	-	700	188
		2 3	=	300	300
		4	-	500	- 725
		6	-	-	125
	3 - 4 years	1	-	-	125
		2	-	-	300
		4 6	= -	-	725 125
	4- 5 years	1	_	-	-
	, , , , , , , , , , , , , , , , , , , ,	2	-	-	50
			-	-	<u>-</u>
Rate based on T Bill + Spread	< 1 year	1	1,716	482	744
		2 3	225 60	150	325
		4	1,414	417	- -
		12	200	-	-
	1 - 2 years	1	1,460	411	294
	1 1,0003	2	-	125	-
		3	125	-	-
		4 12	2,137 200	667	250
	2 - 3 years	1	1,080	250	- 294
	2 3 ,00.3	2	-	-	125
		3	435	125	-
		4	1,057	500	-
		12	200	-	-
	3 - 4 years	1	880	-	-
		2	286	-	-
		4	286	-	-
		9	150	=	-
	4 - 5 years	1	924	-	-
ixed Rate	< 1vone	4	111	-	<u>=</u>
ixeu Kate	< 1year	1	200	510 _	- 122
		2	100	160	122
	1 3 years	4	530	404	280
	1 - 2 years	1	333	200	-
		2 4	100	100	60 404
	2 - 3 years	1	380 1,516	394	404
	2 - 3 years	2	221	433	- -
		3	102	433	- -
		4	- 102	244	394
	3 - 4 years	1	1,517	-	-
	,	2	100	554	-
		4	-	-	244
	4 - 5 years	1	1,183	-	-
		2		434	121_

434

CHOLAMANDALAM INVESTM	ENT AND FINANCE COMPANY LIMITED				
Notes to the Reformatted Sta	andalone Financial Information				
Repo	< 1year	1	233	425	0
		2	829	150	0
		3	243	33	0
		4	1,133	830	180
		8	360	360	0
		12	833	833	0
	1 - 2 years	1	233	83	300
		2	300	150	0
		3	33	33	0
		4	2,517	496	0
		6	417	-	0
		8	-	360	360
		12	-	833	0
	2 - 3 years	1	601	83	0
		2	150	150	0
		3	252	33	0
		4	2,125	496	0
		6	=	417	0
		8	=	-	360
	3 - 4 years	1	=	101	0
		2	150	-	0
		3	19	38	0
		4	1,439	375	0
	4 - 5 years	1	35	-	0
		2	10	-	0
		3	794	-	0
		4	220	-	0
	> 5 Years	1	50	-	0_
Total			43,470	38,505	35,987
3M MIBOR + Spread	< 1year	1	75	_	40
3H HIBOK + Spread		1	- 75	- 75	0
USD 3M LIBOR + Spread	1-2 years < 1year	4	216	75 52	116.68
OSD SIN LIBOR 1 Spread	1-2 years	4	216	208	0
	2-3 years	4	216	208	0
	3 - 4 years	4	216	208	0
	4 - 5 years	4	215	208	0
	>5 Years	5	270	468	0
USD 6M LIBOR + Spread	< 1year	1	1,364	366	0
obb of Elbox 1 opicad	1-2 years	1	-	1,316	378.3
	2-3 years	1	697	-	1361.88
	3 - 4 years	1	-	673	0
	4 - 5 years	1	_	-	692
USD 12M LIBOR + Spread	< 1year	1	615	-	
TTT TITLE ON TOPICAL	1001	*	013		0
T-4-1			4 100	2 702	2 500
Total			4,100	3,782	2,589

The Company has raised funds in the form of Foreign Currency Loans/ External Commercial Borrowings whose interest payments are benchmarked to LIBOR rates.

The maturity of some of those contracts are beyond June 2023 (IBOR Transition date). Based on the assessment performed by the Company, no significant impact is assessed on those contracts upon this transition

Details of Securitised loan			Amount outstanding*		
Rate of Interest	Maturity	March 31, 2022	March 31, 2021	March 31, 2020	
	Less than 1 year	1,426	1,753	1,580	
Fixed	1-2 year	838	1,094	1,244	
(4.9% to 8%)	2-3 year	383	456	542	
	3-4 year	130	124	153	
	4-5 year	31	45	56	
	more than 5 years	81	130	172	
Total		2,889	3,602	3,747	
	Less than 1 year	68	65	68	
Floating	1-2 year	58	69	79	
Base Rate/ MCLR - spread	2-3 year	61	75	84	
(0.75% to 2.65%)	3-4 year	61	79	91	
	4-5 year	56	78	94	
	more than 5 years	237	372	467	
Total		541	738	883	

^{*} Represents amounts to be paid to the securitisation trust as per the securitisation cash flows net of amounts to be received against Investment in PTC.

Notes to the Reformatted Standalone Financial Information

Annexure V ₹ in Crores

Note: 19 SUBORDINATED LIABILITIES (at amortised cost)

Particulars	As at March 31, 2022	As at March 31, 2021	As at March 31, 2020
Perpetual Debt - Unsecured Subordinated Debt - Unsecured	1,329	1,489	1,496
a) Rupee Denominated Bonds	407	407	407
b) Other Subordinated Debts	2,112	2,294	2,503
Total	3,848	4,190	4,406

i) All Subordinated liabilities have been contracted in India except for Rupee denominated bonds.ii) The Company has not defaulted in the repayment of dues to its lenders.

CHOLAMANDALAM INVESTMENT AND FINANCE COMPANY LIMITED

Notes to the Reformatted Standalone Financial Information
19.1 Details of Subordinated Liabilities - Contractual principal repayment value
(1) Unsecured Redeemable Non-Convertible Debentures - Subordinated debt - Redeemable at par - No put call option

Annexure V

No of Debentures Face Value			Balance as at		Due date of redemption	Rate of interest 9
No or Debentures	₹	March 31, 2022	March 31, 2021	March 31, 2020	Due date of redemption	Rate of interest %
			₹ in Crores	•		
150	1,00,00,000	150	-	0	Feb-32	8.10
200	1,00,00,000	200	-	0	Oct-31	7.90
400	1,00,00,000	400	400	400.00	Jan-30	9.25
3000	10,00,000	300	300	300.00	Aug-28	9.75
5300	10,00,000	530	530	530.00	Mar-28	9.05
1500	10,00,000	150	150	150.00	Aug-27	8.53
2500	10,00,000	250	250	250.00	Jun-27	8.78 to 8.80
100	10,00,000	10	10	10.00	Nov-26	9.20
150	10,00,000	15	15	15.00	Jun-24	11.00
50	10,00,000	5	5	5.00	May-24	11.00
250	10,00,000	25	25	25.00	Apr-24	11.00
250	10,00,000	25	25	25.00	Mar-24	11.00
200	10,00,000	20	20	20.00	Feb-24	11.00
250	10,00,000	25	25	25.00	Jan-24	11.00
2000	10,00,000	200	200	200.00	Nov-23	9.08 to 9.20
500	10,00,000	50	50	50.00	Oct-23	9.08
150	10,00,000	15	15	15.00	Sep-23	11.00
600	10,00,000	60	60	60.00	Dec-22	11.05 to 11.25
3,150	10,00,000	0	315	315.00	Nov-21	10.02
1000	10,00,000	0	100	100.00	Jun-21	11.30
1000	10,00,000	0	100	100.00	May-21	11.30
100	10,00,000	0	-	10.00	Mar-21	11.00
100	10,00,000	0	-	10.00	Feb-21	11.00
150	10,00,000	0	-	15.00	Oct-20	11.00
500	10,00,000	0	-	50.00	Jul-20	10.70
115	10,00,000	0	-	11.50	May-20	11.00
1000	10,00,000	0	-	100.00	Apr-20	11.00
750	10,00,000	0	-	-	Dec-19	11.50
		2.430	2,595	2.792		

(ii) Unsecured Redeemable Non-Convertible Debentures - Subordinated debt -Redeemable at premium - No put call option

No of Debentures	Face Value ₹	March 31, 2022	Balance as at March 31, 2021 ₹ in Crores	March 31, 2020	Due date of redemption	Redemption price ₹	Premium ₹
150	10,00,000	15	15	15	Nov-23	17,57,947	7,57,947
		15	15	15			

(iii) Unsecured Redeemable Non-Convertible Debentures - Perpetual debt

No of Debentures	Face Value ₹	March 31, 2022	Balance as at March 31, 2021 ₹ in Crores	March 31, 2020	Maturity Date - Perpetual#	Rate of interest % (increase by 100 bps if call option is not exercised on the due date)
25	1,00,00,000	25	-	0	Mar-32	9.10
30	1,00,00,000	30	-	0	Sep-31	8.98
40	1,00,00,000	40	-	0	Jul-31	9.05
100	1,00,00,000	100	-	0	May-31	9.2
2000	5,00,000	100	100	0	Mar-31	9.25
900	5,00,000	45	45	0	Nov-30	9.30
1000	5,00,000	50	50	50	Dec-29	10.75
1120	5,00,000	56	56	56	Mar-29	10.83
5000	5,00,000	250	250	250	Feb-29	10.88
500	5,00,000	25	25	25	Aug-24	12.80
174	10,00,000	17	17	17	Jul-24	12.90
500	5,00,000	25	25	25	Jun-24	12.90
500	5,00,000	25	25	25	Feb-24	12.90
50	10,00,000	5	5	5	Jan-24	12.60
1,031	10,00,000	103	103	103	Dec-23	12.50 to 12.60
245	10,00,000	25	25	25	Oct-23	12.60
1,000	5,00,000	50	50	50	Oct-23	12.90
300	10,00,000	30	30	30	Feb-23	12.80
1450	10,00,000	145	145	145	Dec-22	12.70 to 12.80
860	5,00,000	43	43	43	Sep-22	12.75
2000	5,00,000	100	100	100	Sep-22 Aug-22	12.90
200	5,00,000	-	10	100	Mar-22	12.50
700	5,00,000	_	35	35	Jan-22	12.50
3,500	5,00,000	=	175	175	Dec-21	12.50 to 12.95
320	5,00,000	=	16	16	Aug-21	12.50
413	5,00,000	-	21	21	Jul-21	12.50
2,021	5,00,000	=	101	101		12.50
3000	5,00,000	-	-	150	Oct-20	12.05
		1,289	1,452	1,457		

<sup>1,289 1,452

#</sup> Company can redeem using Call option on the maturity date with prior approval of RBI.

Note: 20 OTHER FINANCIAL LIABILITIES			
Particulars	As at March 31,2022	As at March 31,2021	As at March 31,2020
Unpaid dividend	1	1	1
Advance from customers	30	52	18
Security deposits received	3	1	2
Collections towards derecognised assets pending remittance	178	189	160
Lease liability (Refer note 48)	110	89	120
Other liabilities	11	6	1
Total	333	338	302

₹	in	Cro	res

Particulars	As at March 31, 2022	As at March 31, 2021	As at March 31, 2020	
Provision for Employee Benefits - Compensated absences(Refer Note 35)	78	65	51	
,	78	65	51	
Other Provisions				
Provision for contingencies and service tax claims (Refer note 39)	39	43	38	

Provision for expected credit loss towards undrawn commitments (Refer Note 39)	1	1	1
	40	44	39
Total	118	109	90
			₹ in Crores

Note: 22 OTHER NON FINANCIAL LIABILITIES

Note: 21 PROVISIONS

Particulars	As at March 31, 2022	As at March 31, 2021	As at March 31, 2020
Income received in advance	6	12	17
Statutory liabilities	46	26	19
Others	6	8	10
Total	58	46	46

CHOLAMANDALAM INVESTMENT AND FINANCE COMPANY LIMITED Notes to the Reformatted Standalone Financial Information

Annexure V

As at March 31, 2		As at March 31, 20	21	As at March 31, 2020	
Nos.	Amount	Nos.	Amount	Nos.	Amount
					240
5,00,00,000		5,00,00,000		5,00,00,000	500
	740	_	740	=	740
82,17,55,591	164	82,07,18,899	164	82,02,61,529	164
<u>—</u>	164	<u>=</u>	164	=	164
02 10 71 021	164	02.00.25.120	164	01.05.77.750	164
					164 0*
6,54,500		6,54,500		6,54,500	164
	104	_	104	-	104
		_		_	164
	1,20,00,00,000 5,00,00,000	1,20,00,00,000 240 5,00,00,000 500 740 82,17,55,591 164 82,10,71,821 164	Nos. Amount Nos. 1,20,00,00,000 240 1,20,00,00,000 5,00,00,000 500 5,00,00,000 740 5,00,00,000 82,17,55,591 164 82,07,18,899 164 82,10,71,821 164 82,00,35,129 6,54,500 0* 6,54,500 6,54,500	Nos. Amount Nos. Amount 1,20,00,00,000 240 1,20,00,000 240 5,00,00,000 500 500 740 82,17,55,591 164 82,07,18,899 164 164 164 164 164 82,10,71,821 164 82,00,35,129 164 6,54,500 0* 6,54,500 0* 164 164 164 164	Nos. Amount Nos. Amount Nos. 1,20,00,00,000 240 1,20,00,00,000 240 1,20,00,00,000 500 500 500 500 500 500 500 500,00,000 600 500 500,00,000 600 500 500,00,000 600 500 500,00,000 60

a) Reconciliation of number of shares and amount outstanding	g at the beginning and at the end of	the year:				₹ in Crores
· ·	As at	As at		As at		
	March 31,	2022	March 31, 20	21	March 31,	2020
Equity Shares	Nos.	Amount	Nos.	Amount	Nos.	Amount
At the beginning of the year (₹2 /- each)	82,00,35,129	164	81,95,77,759	164	15,63,59,113	156
Additional shares pursuant to share split	-	-	-	-	62,54,36,452	-
Issued during the year						
a) Qualified institutional Placement	-	-	-		2,81,25,000	6
b) Preferential Issue to Holding Company	-	-	-		93,45,794	2
Employees Stock Option (ESOP) Scheme	10,36,692	0*	4,57,370	0*	3,11,400	0*
Outstanding at the end of the year - ₹2/- each	82,10,71,821	164	82,00,35,129	164	81,95,77,759	164
Forfeited shares						
Equity Shares - Amount originally paid up	6,54,500	0*	6,54,500	0*	6,54,500	0*

i)Terms/rights attached to Equity shares

The Company has only one class of equity shares having a par value of ₹ 2 (March 2019 -₹10)per share. All these shares have the same rights and preferences with respect to payment of dividend, repayment of capital and voting. The dividend proposed by the Board of Directors is subject to the approval of the shareholders in the ensuing Annual General Meeting except for interim dividend.

Repayment of capital will be in proportion to the number of equity shares held.

b) Equity Shares held by Holding Company#	As at	As at	As at
	March 31, 2022	March 31, 2021	March 31, 2020
Cholamandalam Financial Holdings Limited	37,28,85,889	37,28,85,889	37,28,85,889

c) Details of shareholding more than 5% shares in the Company#

c) Details of shareholding more than 5% shares in the Company#							
		As at	As at		As at		
	March	31, 2022	March 31,		March 31, 2020		
	Nos.	% holding in the	Nos.	% holding in	Nos.	% holding in the	
Equity Shares		class		the class		class	
Cholamandalam Financial Holdings Limited - Holding Company	37,28,85,889	45.41	37,28,85,889	45.47	37,28,85,889	45.50	
Cholamandalam Financial Holdings Limited - Holding Company	37,28,85,889	45.41	37,28,85,889	45.47	37,28,85,889	45.50	

d) Shares held by Promoters - Please refer Annexure A#

#As per records of the Company, including its register of shareholders/members and other declarations received from shareholders regarding beneficial interest, the above shareholding represents both legal and beneficial ownership of shares.

st Represents amount less than Rs.0.5 crores

	No. of shares as			0/ 1-	No. of shares	0/ 1-	No. of shares	0/ 1-	% Change	% Change	0/ 01
Promoters Name	on March 31, 2022	% to shares	No. of shares as on March 31, 2021	% to shares	as on March 31, 2020	% to shares	as on March 31, 2019	% to shares	during the year-2021-22	during the year-	% Change during the year-2019-20
Valli Annamalai	12,500		12,500		12,500		2,500	-	-	-	-
M Vellachi	11,60,427	0.14	1,94,660	0.02	1,94,660	0.02	38,932	0.02	0.12	-	-
M A M Arunachalam	65,000	0.01	65,000	0.01	65,000	0.01	13,000	0.01	,	-	-
Arun Alagappan	9,50,000	0.12	9,50,000	0.12	9,50,000	0.12	1,90,000	0.12	-	-	-
M.A.Alaqappan	24,88,760	0.30	24,88,760	0.30	24,88,760	0.30	4,92,376	0.31	-	-	-0.01
Lakshmi Chockalingam	6,685	-	6,685	-	6,685	-	1,337	-	-	-	-
A Vellayan	1,35,785	0.02	1,35,785	0.02	1,35,785	0.02	27,157	0.02	-	-	-
Lalitha Vellayan	1,39,630	0.02	1,39,630	0.02	1,39,630	0.02	27,926	0.02	-	-	-
Meyyammai Venkatachalam	50,255	0.01	50,255	0.01	50,255	0.01	10,051	0.01	- 0.26	-	- 0.03
M V Valli Murugappan	24.025	-	21,56,350	0.26	21,56,350	0.26	4,31,270	0.28	-0.26	-	-0.02
M M Muruqappan	21,035	0.03	21,035	0.03	21,035 2,51,880	0.03	4,207 50,376	0.03	-	-	-
A M Meyyammai	2,51,880	0.03	2,51,880	0.03	2,51,000	0.03	50,376	0.03		-	-
M V Subbiah HUF (M V Subbiah holds shares in the capacity of Karta)	10,000	-	10,000	-	10,000	_	2,000	-	-	-	=
Meenakshi Murugappan	245	-	245	-	245	-	49	-	-	-	-
Valli Alagappan	5,000	-	5,000	-	5,000	-	1,000	-	-	-	-
A Venkatachalam	2,09,605	0.03	2,09,605	0.03	2,09,605	0.03	41,921	0.03	-	-	-
V Narayanan	2,54,000	0.03	2,54,000	0.03	2,54,000	0.03	50,800	0.03	-	-	-
V Arunachalam	2,42,515	0.03	2,42,515	0.03	2,42,515	0.03	48,503	0.03	-	-	-
Arun Venkatachalam	4,03,750	0.05	4,03,750	0.05	4,03,750	0.05	80,750	0.05	-	-	-
Solachi Ramanathan	20,000	-	20,000	-	20,000	-	4,000	-	-	-	-
Vedika Meyyammai Arunachalam	1,08,280	0.01	1,08,280	0.01	1,08,280	0.01	21,656	0.01	-	-	-
A V Nagalakshmi	15,960		15,960		15,960		3,192	-		-	-
M V AR Meenakshi	8,53,155	0.10	8,53,155	0.10	8,53,155	0.10	1,70,631	0.11	ī	-	-0.01
A. Keertika Unnamalai	2,27,440	0.03	2,47,440	0.03	2,47,440	0.03	49,488	0.03	-	-	-
Sigapi Arunachalam	74,255	0.01	74,255	0.01	74,255	0.01		0.01	1	-	-
Uma Ramanathan	23,500	-	23,500	-	20,000	-	4,000	-	-	-	-
V Vasantha	1,250	-	1,250	-	1,250	-	250	-	-	-	-
Dhruv M Arunachalam	50,000	0.01	50,000	0.01	50,000	0.01	10,000	0.01	-	-	-
Kanika Subbiah	67,000	0.01	67,000	0.01	67,000	0.01	13,400	0.01	-	-	-
Pranav Alagappan	3,11,440	0.04	3,11,440	0.04	3,11,440	0.04	62,288	0.04		-	-
Valli Arunachalam	11,90,583	0.15	-	-	-	-	-	-	0.15	-	-
A Venkatachalam HUF (A											
Venkatachalam hols shares in the	7,000	-	7,000	-							
capacity of Karta)					-	-	-	-	-	-	-
A A Alagammai	2,894		2,894		6,540		1,308	-	=	-	-
Umayal R	49,455	0.01	49,455	0.01	49,455	0.01	9,891	0.01	-	-	-
Valliammai Muruqappan	12,890	-	12,890		12,890	-	2,578	- 0.04	-	-	-
Ambadi Enterprises Ltd	2,91,380	0.04	2,91,380	0.04	2,91,380 26,575	0.04	58,276 5,315	0.04	-	-	-
A M M Vellayan Sons P Ltd	26,575		26,575	-				-	-	-	-
Carborundum Universal Limited E.I.D. Parry (India) Ltd.	500 1,965		500 1,965	-	500 1,965	-	100 393	-	-	-	-
	1,41,750	0.02		0.02	1,41,750	0.02	28.350	0.02		-	-
M.M.Muthiah Research Foundation Ambadi Investments Limited	1,41,730	0.02	1,41,750	0.02	1,41,730	0.02	20,550	0.02			
(formerly Ambadi Investments	3,37,21,870	4.11	3,37,21,870	4.11							
Private Limited)	3,37,22,070		3,37,21,070		3,37,21,870	4.11	69,19,374	4.43	_	_	-0.32
Parry Enterprises India Ltd	1,965	-	1,965	-	1,965	-	393	-	-	-	-
Cholamandalam Financial Holdings	-7		-/		-/						
Limited (Formerly TIFinancial	37,28,85,889	45.41	37,28,85,889	45.47							
Holdings Ltd)					37,28,85,889	45.50	7,25,33,019	46.39	-0.06	-0.03	-0.89
AR Lakshmi Achi Trust	4,77,145	0.06	4,77,145	0.06	4,77,145	0.06	95,429	0.06	1	-	-
M A Alagappan Holdings Private	1,70,700	0.02	1 70 700	0.02							
Limited	1,70,700	0.02	1,70,700	0.02	1,70,700	0.02	31,000	0.02	-	-	-
Murugappa Educational and Medical	1,965	_	1,965	-							
Foundation	1,505		2,555		1,965	-	393	-	-	-	-
MA Murugappan Holdings LLP (M A	75 000	0.01	75.000	0.01				1			
Murugappan Holdings Private Ltd was	75,000	0.01	75,000	0.01	75,000	0.01	15,000	0.01			
converted its status to LLP)					75,000	0.01	15,000	0.01	-	-	-
Lakshmi Ramaswamy Family Trust(A			1								
A Alagammai & Lakshmi Ramaswamy	5,85,630	0.07	5,85,630	0.07				1			
Trustees holds shares for Trust)					5,85,630	0.07	1,17,126	0.07	_	_	_
Murugappan Arunachalam Children					3,03,030	0.07	1,17,120	0.07			
Trust(Sigappi Arunachalam,MAM											
Arunachalam, AM Meyammai are	74,405	0.01	74,405	0.01							
Trustees)					74,405	0.01	14,881	0.01	-	-	-
Valli Subbiah Benefit Trust (S					,		- 1,744-				
Vellayan & A Vellayan, Trustees holds	1,93,375	0.02	2,33,375	0.03							
shares for Trust)					2,33,375	0.03	46,675	0.03	-0.01	-	-
V S Bhairavi Trust (M V Subbiah &											
	1,88,875	0.02	1,88,875	0.02							
					1,88,875	0.02	45,000	0.03	-	-	-0.01
Kanika Subbiah, Trustees holds shares for Trust)								1 -			
Kanika Subbiah, Trustees holds shares for Trust) Arun Murugappan											
Kanika Subbiah, Trustees holds shares for Trust) Arun Murugappan ChildrenTrust(MAM Arunachalam &	1 41 160	0.02	1 41 160	0.02							
Kanika Subbiah, Trustees holds shares for Trust) Arun Murugappan ChildrenTrust(MAM Arunachalam & Sigappi Arunachalam Trustees holds	1,41,160	0.02	1,41,160	0.02							
Kanika Subbiah, Trustees holds shares for Trust) Arun Murugappan ChildrenTrust(MAM Arunachalam & Sigappi Arunachalam Trustees holds	1,41,160	0.02	1,41,160	0.02	1,41,160	0.02	28,232	0.02	-	-	-
Kanika Subbiah, Trustees holds shares for Trust) Arun Murugappan ChildrenTrust(MAM Arunachalam & Sigappi Arunachalam Trustees holds shares for Trust)	1,41,160	0.02	1,41,160	0.02	1,41,160	0.02	28,232	0.02	-	-	-
Kanika Subbiah, Trustees holds shares for Trust) Arun Murugappan ChildrenTrust(MAM Arunachalam & Sigappi Arunachalam Trustees holds	1,41,160	0.02	1,41,160	0.02	1,41,160	0.02	28,232	0.02	-	-	-

CHOLAMANDALAM INVESTMENT AND FINANCE COMPANY LIMITED Notes to the Reformatted Standalone Financial Information

Details of Shareholding of promote	ers and promoter Gr	oup as on Ma	arch 31,2022								Annexure V
Promoters Name	No. of shares as on March 31, 2022	% to shares	No. of shares as on March 31, 2021	% to shares	No. of shares as on March 31, 2020	% to shares	No. of shares as on March 31, 2019	% to shares	% Change during the year-2021-22	% Change during the year- 2020-21	% Change during the year-2019-20
K S Shambhavi Trust (M V Subbiah & S Vellayan, Trustees holds shares for Trust)	1,55,955	0.02	1,55,955	0.02	1,55,955	0.02	38,416	0.02	-	=	-
M V Seetha Subbiah Benefit Trust (S Vellayan & A Vellayan, Trustees holds shares for Trust)	2,64,000	0.03	2,64,000	0.03	2,64,000	0.03	52,800	0.03	-	-	-
Kadamane Estates - Firm- M.A.Alagappan holds shares in the capacity of Partner	3,55,850	0.04	3,55,850	0.04	3,55,850	0.04	-	-	-	-	0.04
M M Muthiah Family Trust (M M Murugappan, M M Muthiah, Trustees holds shares for Trust)	46,620	0.01	46,620	0.01	46,620	0.01	9,324	0.01	-	_	-
M M Veerappan Family Trust (M M Murugappan & Meenakshi Murugappan, Trustees holds shares for Trust)	46,055	0.01	46,055	0.01	46,055	0.01	9,211	0.01	_	_	_
M V Muthiah Family Trust (M M Venkatachalam & M V Muthiah, Trustees holds shares for Trust)	4,74,130	0.06	4,74,130	0.06	4,74,130	0.06	94,826	0.06		-	-
M V Subramanian Family Trust (M M Venkatachalam & M V Subramanian, Trustees holds shares for Trust)	4,74,130	0.06	4,74,130	0.06	4,74,130	0.06	94,826	0.06	_	_	_
M M Murugappan Family Trust (M M Murugappan & Meenakshi Murugappan Trustees holds shares forTrust)	3,33,000	0.04	3,33,000	0.04	3,33,000	0.04	66,600	0.04	-	-	-
Meenakshi Murugappan Family Trust (M M Murugappan & Meenakshi Murugappan, Trustees for Trust)	25,000	-	25,000	-	25,000	_	5,000	_	_	_	_
M M Venkatachalam Family Trust(M M Venkatachalam Lakshmi Venkatachalam, Trustees for Trust)	1,22,550	0.01	1,22,550	0.01	1,22,550	0.01	24,510	0.02	-	-	-0.01
Saraswathi Trust (M V Subbiah, S Vellayan & M V Seetha Subbiah, Trustees holds shares for Trust)	7,79,785	0.09	7,79,785	0.10	7,79,785	0.10	-	-	-0.01	-	0.10
Shambho Trust (M V Subbiah,S Vellayan,Trustees holds shares for Trust)	16,01,300	0.20	16,01,300	0.20	16,01,300	0.20	-	-	-	-	0.20
M.A.Alagappan((Holds shares on behalf of Kadamane Estates)	1	1	-	1	-	1	71,170	0.05	-	-	-0.05
S Vellayan	-	-	-	-	-	-	2,45,493	0.16	-	=	-0.16
M V Seetha Subbiah	-	-		-	-	-	86,727	0.06	-	-	-0.06
M V Subbiah	-	-	-	-	-	-	3,12,925	0.20	-	-	-0.20
Coromandel Engineering Company Limited	-	÷	-	-	-	-	262	-	-	-	-
Valli Subbiah							644	-	-	-	= =
	42,32,37,948	51.55	42,32,97,948	51.62	#######	51.66	8,29,64,828	###	1		

			Annexure V ₹ in Crores
NOTE 23B: OTHER EQUITY	As at March 31,2022	As at March 31,2021	As at March 31,2020
Statutory Reserve (Refer Note a)			
Balance at the beginning of the year	1,590	1,280	1,060
Add: Amount transferred from retained earnings	430	310	220
Closing balance at the end of the year	2,020	1,590	1,280
Capital Reserve (Refer Note b)			
Balance at the beginning of the year	0*	0*	0*
Add: Changes during the year Closing balance at the end of the year			
Capital Redemption Reserve (Refer Note c) Balance at the beginning of the year	33	33	33
Add: Changes during the period			-
Closing balance at the end of the year	33	33	33
Securities Premium Account (Refer Note d)			
Balance at the beginning of the year	2,866	2,856	1,668
Add: Premium on issue of shares on preferential basis (Refer note 23A) Add: Premium on issue of shares on Qualified Institutional placement) (Refer note 23A)	-	-	298 894
Add: Premium on ESOPs exercised	23	10	5
Less: Share issue expenses	-	-	(9
Closing balance at the end of the year	2,889	2,866	2,856
General Reserve (Refer Note e)			
Balance at the beginning of the year	3,739	2,988	2,488
Add: Amount transferred from Share Based Payment Reserve Add: Amount transferred from retained earnings	1,000	1 750	- 500
Closing balance at the end of the year	4,739	3,739	2,988
Share Based Payments Reserve (Refer Note f)			
Balance at the beginning of the year	34	30	18
Addition during the period Transfer to General reserve	21	5 (1)	12
Closing balance at the end of the year	55	34	30
Retained Earnings (Refer Note g)			
Balance at the beginning of the year	1,240	893	765
Profit for the year	2,147	1,514	1,052
Less: Dividend			
Equity Final	-	-	(88)
Equity - Interim	(164)	(107)	(78
Distribution tax on Equity Dividend Transfer to Statutory Reserve	(430)	(310)	(34 (220
Transfer to General Reserve	(1,000)	(750)	(500
Re-measurement Gain / (Loss) on Defined Benefit Obligations (Net) transferred to Retained Earnings	-	(1)	(4
Closing balance at the end of the year	1,793	1,239	893
Cash flow hedge reserve (Refer Note h)			
Balance at the beginning of the year	(106)	(72)	(12
Addition	121	(33)	(60
Closing balance at the end of the year	15	(105)	(72)
		(1)	(1
FVOCI Reserve (Refer Note i) Balance at the beginning of the year	(1)		(1
FVOCI Reserve (Refer Note i) Balance at the beginning of the year Closing balance at the end of the year	(1) (1)	(1)	(-
Balance at the beginning of the year Closing balance at the end of the year	(1) (1)		
Balance at the beginning of the year	11,543	9,395	0*

Notes to the Reformatted Standalone Financial Information

- a) Statutory reserve represents the reserve created as per Section 45IC of the RBI Act, 1934, pursuant to which a Non-Banking Financial Company shall create a reserve fund and transfer therein a sum not less than twenty per cent of its net profit annually as disclosed in the Statement of Profit and Loss account, before any dividend is declared.
- b) Capital reserve represents the reserve created on account of amalgamation of Chola Factoring Limited in the year 2013-14.
- c) Capital redemption reserve represents the amount equal to the nominal value of shares that were redeemed during the prior years. The reserve can be utilized only for limited purposes such as issuance of bonus shares in accordance with the provisions of the Companies Act, 2013
- d) Securities premium reserve is used to record the premium on issue of shares. The premium received during the year represents the premium received towards allotment of shares. The reserve can be utilized only for limited purposes such as issuance of bonus shares, buy back of its own shares and securities in accordance with the provisions of the Companies Act, 2013.
- e) The general reserve is a free reserve, retained from Company's profits and can be utilized upon fulfilling certain conditions in accordance with specific requirement of Companies Act, 2013.
- f) Under IND AS 102, fair value of the options granted is required to be accounted as expense over the life of the vesting period as employee compensation costs, reflecting the period of receipt of service. Share based payment reserve represents the among of reserve created for recognition of employee compensation cost at grant date and fair value of options vested and but not execersied by the employees and unvested options are recognised in statement of profit and loss account
- g) The amount that can be distributed by the Company as dividends to its equity shareholders is determined based on the financial position of the Company and also considering the requirements of the Companies Act, 2013. Thus, the amounts reported in retained earnings are not distributable in entirety.
- h) Cash flow hedge reserve represents the cumulative effective portion of gains or losses arising on changes in fair value of hedging instruments entered into for cash flow hedges, which shall be reclassified to profit or loss only when the hedged transaction affects the profit or loss, or included as a basis adjustment to the non-financial hedged item, consistent with the Company accounting policies.
- i) FVOCI Reserve represents the cumulative gains and losses arising on the revaluation of equity instruments measured at fair value through Other Comprehensive Income.

Revenue from Operations Note :24A-Interest Income (i) Interest - on financial assets measured at amortised cost	Year ended	Year ended	Year ended
	March 31, 2022	March 31, 2021	March 31, 2020
(a) Loans			_
- Bills Discounting	18	8	7
- Term loans	9,308	8,870	7,835
(b) Term Deposits With Banks			
- under lien	15	21	38
- free of lien	117	269	204
(C) Others			
 Deposits with Financial Institutions Investment in Government Securities 	14	23	40
	95	33	-
Total (A)	9,567	9,224	8,124
Note :24B-Fee Income (i) Fee Income* -Term loans	384	207	190
Total (B) *Services are rendered at a point in time	384	207	190
Note :24C-Net gain on fair value change on financial instruments Net gain on fair value changes on assets measured at FVTPL Investment in mutual funds Total (C)	13	5	16
	13	5	16
Note :24D-Sale of Services (i)Sale of Services (a) Servicing and Collection fee on Assignment (b) Other Service Income Total (D)	5	7	5
	80	73	71
	85	80	76
Note: Timing of revenue recognition Services rendered at a point in time Services rendered over a time Total	79	74	70
	6	6	6
	85	80	76

Note: 25 OTHER INCOME

Particulars	Year ended March 31,2022	Year ended March 31,2021	Year ended March 31,2020
Recovery of Bad debts	83	56	62
Interest on Income tax refund	6	4	-
Rent	1	0*	0*
Miscellaneous Income	-	-	0*
Total	90	60	62

Note: 26 FINANCE COSTS

Particulars	Year ended March 31,2022	Year ended March 31,2021	Year ended March 31,2020
Interest on financial liabilities measured at amortised cost			
- Debt securities	789	743	1,018
- Borrowings other than debt securities	3,074	3,380	3,123
- Subordinated liabilities	396	428	426
Others			
- Bank charges	19	16	13
- Interest on lease liability	9	9	12
- Interest on income tax	12	-	-
Total	4,299	4,576	4,592

Note: 27 IMPAIRMENT OF FINANCIAL INSTRUMENTS

	Year ended	Year ended	Year ended
Particulars	March 31,2022	March 31,2021	March 31,2020
Impairment provision			
- Loans - measured at amortised cost	880	1,378	959
Loss on sale of Investments	0*	-	-
Total	880	1,378	959

^{*} Represents amount less than Rs.0.5 crores

Note: 28 EMPLOYEE BENEFITS EXPENSE

Particulars	Year ended March 31,2022	Year ended March 31,2021	Year ended March 31,2020
Salaries, bonus and commission	811	693	583
Contribution to provident and other funds			
-Employees' provident fund	35	30	29
-Superannuation fund	4	3	3
Share based payment Expense	20	6	12
Gratuity expense (Refer note 35)	13	11	10
Staff welfare expenses	12	6	18
Total	895	749	655

Note: 29 OTHER EXPENSES

	Year ended	Year ended	Year ended
Particulars	March 31,2022	March 31,2021	March 31,2020
Rent and facility charges	12	7	13
Rates and taxes	52	20	11
Energy cost	11	10	14
Repairs and maintenance	6	4	4
Communication costs	31	28	31
Printing and stationery	18	12	15
Advertisement and publicity expenses	13	13	15
Directors fees, allowances and expenses	1	1	1
Auditors' remuneration (Refer note 32)	1	1	2
Legal and professional charges	120	41	45
Insurance	28	16	15
Travelling and conveyance	48	26	56
Information technology expenses	48	32	24
Loss on sale of property, plant and equipment(Net)	0*	1	0*
Recovery charges	425	267	289
Corporate social responsibility expenditure (Refer note 29.1)	36	32	29
Outsource cost	226	225	240
Miscellaneous expenses	3	3	14
	1,079	739	818
Less: Expenses recovered	(2)	(2)	(2)
Total	1,077	737	816

Particulars	Year ended	Year ended	Year ended
	March 31,2022	March 31,2021	March 31,2020
29.1 Details of CSR expenditure	•	•	
Gross Amount required to be spent towards CSR u/s 135 (5) of Companies Act , 2013 (A) Amount approved by the Board to be spent during the year	36	32	29
	36	32	29
Amount spent during the year (B) (a) Construction/ acquisition of asset	-	-	-
(b) Others	36	32	29
Excess/(shortfall) (A-B)	0*		0*
None of the CSR projects undertaken by the Company has been fall under definition of "On-going There is no amount required to be contributed to specified fund u/s 135(6) * Represents amount less than Rs.0.5 crores	Projects"		

Annexure V

30.

a) Earnings Per Share

Particulars	Year ended March 31, 2022	Year ended March 31, 2021	Year ended March 31, 2020
Profit After Tax Attributable to Equity Shareholders (₹ in crores)	2,146	1,514	1,052
Weighted Average Number of Equity Shares (Basic)	82,05,81,106	81,96,69,366	78,71,82,549
Add: Dilutive effect relating to ESOP	15,91,805	14,30,020	8,80,135
Weighted Average Number of Equity Shares (Diluted)	82,21,72,911	82,10,99,386	78,80,62,684
Earnings per Share - Basic (₹)	26.16	18.48	13.37
Earnings per Share - Diluted (₹)	26.11	18.45	13.35
Face Value Per Share (₹)	2	2	2

Note:

Earnings per Share calculations are done in accordance with Ind AS 33 "Earnings per Share".

b) Income tax reconciliation

The tax charge shown in the Reformatted Standalone Statement of Profit and Loss differs from the tax charge that would apply if all profits had been charged at India corporate tax rate. Reconciliation between the tax expense and the accounting profit multiplied by India's domestic tax rate

for the years ended 31 March, 2022 and 2021,2020 is, as follows:

₹ in crores

Poution Iour	Year ended			
Particulars	March 31, 2022 March 31, 202		March 31, 2020	
Accounting profit before tax from continuing operations	2,891	2,038	1,585	
Income tax rate of 25.17% (31 March 2021: 25.17%, 31 March 2020,: 25.17%)	727	513	399	
Effects of:				
Impact of difference in tax base for Donations and CSR Expense	9	8	3	
Share based payment expense – No deduction claimed under tax	5	2	3	
Impact Deduction u/s 80JJA	0*	0*	0*	
Other Adjustments	3	1	0*	
Impact of changes to the enacted rate on opening Deferred tax asset	-	-	128	
Income tax expense reported in Reformatted Standalone Statement of Profit and Loss		524	533	

^{*} Represents amount less than Rs. 0.5 crore

The effective income tax rate for 31 March, 2022 is 25.17% (31 March, 2021 and March 31,2020: 25.17%)

31. Transfer of financial assets

31.1 Transferred financial assets that are not derecognised in their entirety

The following tables provide a summary of financial assets that have been transferred in such a way that part or all of the transferred financial assets do not qualify for derecognition, together with the associated liabilities:

A) Securitisation

The Company has Securitised certain loans, however the Company has not transferred substantially all risks and rewards, hence these assets have not been de-recognised in its entirety.

₹ in crores

Particulars	As at	As at	As at	
Particulars	March 31, 2022	March 31, 2021	March 31, 2020	
Securitisations				
Carrying amount of transferred assets measured at amortised cost	3,750	4,752	4,928	
Carrying amount of associated liabilities (Debt securities - measured at amortised cost)	3,672	4,639	4,631	
Fair value of assets	3,805	4,761	4,860	
Fair value of associated liabilities	3,669	4,374	4,656	
Net position at Fair Value	136	388	204	

B) Direct bilateral assignment

The Company has transferred certain loans (measured at amortised cost) by way of direct bilateral assignment, as a source of finance.

As per the terms of these deals, since substantial risk and rewards related to these assets were transferred to the buyer, the assets have been de-recognised from the Company's balance sheet. The table below summarises the carrying amount of the derecognised financial assets measured at amortised cost and the gain/(loss) on derecognition, per type of asset.

₹ in crores

Particulars	As at March 31, 2022	As at March 31, 2021	As at March 31, 2020
Assignment			
Carrying amount of de-recognised financial asset	2,765	4,160	5,126
Carrying amount of Retained Assets at amortised cost	317	475	558

₹ in crores

Particulars	For the year ended March 31, 2022	For the year ended March 31, 2021	For the year ended March 31, 2020
Assignment			
Gain on sale of the de-recognised financial asset	-	-	247

31.2 Transferred financial assets that are derecognised in their entirety but where the company has continuing involvement

The Company has not transferred any assets that are derecognised in their entirety where the Company continues to have continuing involvement.

32. Auditors' Remuneration

₹ in crores

Particulars	Year E March 2022		Year Ended March 31, 2021	Year Ended March 31, 2020
Statutory Audit	1	0*	1	1
Audit of Interim financial statements	-	-	-	1
Limited Review	0*	0*	0*	0*
Tax Audit	-	1	0*	0*
Other Services	0*	0*	0*	0*
Reimbursement of Expenses (incl. input tax credit expensed)	0*	0*	0*	0*
Total	1	0#	1	2
Other services not covered in auditor remuneration in the Reformatted Standalone Statement of Profit and Loss				
Fees paid for services in connection with Qualified institutional placement and preferential allotment	1	-	-	2
Reimbursement of Expenses	-	-	-	0*

^{*} Represents amount less than Rs. 0.5 crore

33. Micro, Small & Medium Enterprises

Based on and to the extent of the information received by the Company from the suppliers during the year regarding their status under the Micro, Small and Medium Enterprises Development Act, 2006 (MSMED Act).

The relevant particulars are furnished below:

₹ in crores

Particulars	As at March 31, 2022	As at March 31, 2021	As at March 31, 2020
Principal amount due to suppliers under MSMED Act, as at the year end	3	-	1
Interest accrued and due to suppliers under MSMED Act, on the above amount as at the year end	-	-	-
Payment made to suppliers (other than interest) beyond the appointed day, during the year	-	-	-

[#] Represents the amount paid to the previous auditor during the year ended 31st March 2022

Notes to the Reformatted Standalone Financial Information

Annexure V

Interest paid to suppliers under MSMED Act (other than Section 16)	-	-	-
Interest paid to suppliers under MSMED Act (Section 16)	-	1	1
Interest due and payable to suppliers under MSMED Act, for payments already made	-	-	-
Interest accrued and remaining unpaid at the year end to suppliers under MSMED Act	-	-	_

34. a) Expenditure in Foreign Currencies

₹ in crores

Particulars	Year ended March 31, 2022	Year ended March 31, 2021	Year ended March 31, 2020
Travel	-	ı	0*
Membership fees	-	0*	0*
Interest on borrowings	215	122	98
License fees	5	2	1
Professional charges	0*	5	3

b) Remittances in Foreign Currencies

₹ in crores

Particulars	Year ended March 31, 2022	Year ended March 31, 2021	Year ended March 31, 2020
Purchase of Computer Equipment	13	3	11
Borrowing origination costs	0*	15	27
Repayment of Borrowing	405	-	-

c) There is no dividend paid in foreign currency.

35. Retirement Benefit

A) Defined contribution plan

A defined contribution plan is a post-employment benefit plan under which the Company pays fixed contributions and where there is no legal or constructive obligation to pay further contributions. During the year, the Company recognised Rs 35 crores (Previous Year Ended March 2021 - Rs 30 crores, March 2020 - 28 crores) to Provident Fund under Defined Contribution Plan, Rs 4 crores (Previous Year ended March 2021 - Rs 3 crores, March 2020 - 3 crores) for Contributions to Superannuation Fund and Rs 0.32 crores (Previous Year ended March 2021 - Rs 0.49 crores, March 2020 - 1.06 crores) for Contributions to Employee State Insurance Scheme in the Reformatted Standalone Statement of Profit and Loss.

^{*} Represents amount less than Rs. 0.5 crore

B) Defined Benefit Plan

1. Gratuity

The Company's defined benefit gratuity plan requires contributions to be made to a separately administered fund. The gratuity plan is funded with Life Insurance Corporation of India (LIC). The gratuity plan is governed by the Payment of Gratuity Act, 1972. Under the Act, employee who has completed five years of service is entitled to specific benefit. The level of benefits provided depends on the member's length of service and salary at retirement age. The following tables summarise the components of net benefit expense recognised in the statement of profit or loss and the funded status and amounts recognised in the balance sheet for the respective plans :

Change in Defined Benefit Obligation and Fair value of Plan assets:

₹ in crores

Particulars	Year March 2022	ended 31,	Year March 2021	ended 31,	Year March 2020	ended 31,
Defined Benefit Obligation at the beginning of the year		73		60		45
Current Service Cost		11		10		9
Interest Cost		5		4		3
Remeasurement Losses/(Gains)						
a. Effect of changes in financial assumptions		(2)		1		3
b. Effect of experience adjustments		2		0*		2
Benefits Paid		(4)		(2)		(2)
Defined Benefit Obligation at the end of the year		85		73		60
Change in Fair value of Plan Assets						
Fair Value of Plan Assets at the Beginning of the Year		53		46		35
Expected Returns on Plan Assets		3		3		2
Employer's Contribution		21		6		10
Benefits Paid		(4)		(2)		(1)
Return on plan assets (excluding interest income)		0*		-		0*
Transfer in/out		0*		-		-

Fair Value of Plan Assets at the end of the year	73	53	46	
Amount Recognised in the Balance Sheet				
Fair Value of Plan Assets as at the End of the Year	73	53	46	
Defined benefit obligation at the End of the Year	(85)	(73)	(60)	
Amount Recognised in the Balance Sheet under Other Payables	(12)	(20)	(14)	
Cost of the Defined Benefit Plan for the Year				
Current Service Cost	11	10	9	
Net interest Expense	5	4	3	
Expected Return on Plan Assets	(3)	(3)	(2)	
Net Cost recognized in the Reformatted Standalone Statement of Profit and Loss#	13	11	10	
Remeasurement Losses/(Gains)				
a) Effect of changes in financial assumptions	(2)	1	3	
b) Effect of experience adjustments	2	0*	2	
c) Return on plan assets (excluding interest income)	0*	-	0*	
Net cost recognized in Other Comprehensive Income	0*	1	5	
Assumptions				
Discount Rate	6.70% p.a.	6.25% p.a.	6.45% p.a	
Future salary increases	7.50% p.a.	7.50% p.a.	7.50% p.a.	
Attrition Rate				
- Senior management	13% p.a.	13% p.a.	13% p.a.	
- Middle management	13% p.a.	13% p.a.	13% p.a.	
- Others Expected rate of return on Plan	13% p.a.	13% p.a.	13% p.a.	
Assets	7.50% p.a.	7.50% p.a.	7.50% p.a.	
Mortality	Indian Assured Lives (2012- 14) Ultimate	Indian Assured Lives (2012- 14) Ultimate	Indian Assured Lives (2012- 14) Ultimate	
Maturity profile of Defined Benefit Obligations				

Notes to the Reformatted Standalone Financial Information

Annexure V

Weighted average duration (Based on discounted cash flows)	6 years	6 Years	6 Years
Expected Cash flows over the next (valued on undiscounted basis)			
Within the next 12 months (next annual reporting period)	12	9	6
Between 2 and 5 years	42	35	29
Between 5 and 10 years	39	33	28
Beyond 10 Years	43	38	34
Total Expected Cash flows	136	115	97

^{*} Represents amount less than Rs. 0.5 crore

Sensitivity Analysis:

₹ in crores

	March 31, 2022		March 31, 2021		March 31, 2020		
	Increase	Decrease	Increase	Decrease	Increase	Decrease	
Discount Rate (+/- 1%)	80	90	69	78	56	64	
Salary Growth Rate (+/-1%)	89	80	77	69	63	56	
Attrition Rate (+/- 50% of attrition rates)	83	86	71	76	58	63	
Mortality Rate (+/- 10% of mortality rates)	85	85	73	73	60	60	

Notes:

- The estimate of future salary increase takes into account inflation, seniority, promotion and other relevant factors.
- 2. The Company's best estimate of contribution during the next year is ₹ 24 crores as on March 31, 2022.
- 3. Discount rate is based on the prevailing market yields of Indian Government Bonds as at the Balance Sheet date for the estimated term of the obligation.
- 4. The entire Plan Assets are invested in insurer managed funds with Life Insurance Corporation of India (LIC).
- 5. The above sensitivity analysis are based on change in an assumption which is holding all the other assumptions constant. In practice, this is unlikely to occur, and changes in some assumptions may be correlated. When calculating the sensitivity of defined benefit obligation to significant actuarial assumptions the same method of present value of defined benefit obligations calculated with Projected unit cost method at the end of the reporting period has been applied while calculating defined benefit liability recognised in the balance sheet.
- 6. The method and type of assumptions used in preparing the sensitivity analysis does not change as compared to the prior period

[#] Recognised under Employee Benefit Expenses

Description of Risk exposures

Valuations are performed on certain basic set of pre-determined assumptions and other regulatory framework which may vary over time. Thus, the Company is exposed to various risks in providing the above gratuity benefit which are as follows:

- (a)Interest Rate risk: The plan exposes the company to the risk of fall in interest rates . A fall in interest rates will result in an increase in the ultimate cost of providing the above benefit and will thus result in an increase in the value of the liability(as shown in reformatted financial information).
- **(b)Liquidity Risk:** This is the risk that the company is not able to meet the short-term gratuity payouts .This may arise due to non-availability of enough cash/cash equivalent to meet the liabilities or holding of illiquid assets not being sold in time.
- (c)Salary Escalation Risk: The present value of the defined benefit plan is calculated with the assumption of salary increase rate of plan participants in future. Deviation in the rate of increase of salary in future for plan participants from the rate of increase in salary used to determine the present value of obligation will have a bearing on the plan's liability.
- (d)Demographic Risk: The Company has used certain mortality and attrition assumptions in valuation of the liability. The Company is exposed to the risk of actual experience turning out to be worse compared to the assumption.
- (e)Regulatory Risk: Gratuity benefit is paid in accordance with the requirements of the Payment of Gratuity Act,1972 (as amended from time to time). There is a risk of change in regulations requiring higher gratuity payouts (e.g. Increase in the maximum limit on gratuity of Rs. 20,00,000).
- **(f) Asset Liability Mismatching or Market Risk:** The duration of the liability is longer compared to duration of assets, exposing the Company to market risk for volatilities/fall in interest rate.
- **(g) Investment Risk:** The probability or likelihood of occurrence of losses relative to the expected return on an particular investment.

2. Compensated Absences

Assumptions	March 31, 2022	March 31, 2021	March 31, 2020	
Discount Rate	6.70% p.a.	6.25% p.a.	6.45% p.a	
Future salary increase	7.50% p.a.	7.50% p.a.	7.50% p.a.	
Attrition Rate				
Senior management	13% p.a.	13% p.a.	13% p.a.	
Middle management	13% p.a.	13% p.a.	13% p.a.	
Others	13% p.a	13% p.a	13% p.a	
Mortality	Indian Assured Lives (2012-14) Ultimate	Indian Assured Lives (2012-14) Ultimate	Indian Assured Lives (2012-14) Ultimate	

Notes to the Reformatted Standalone Financial Information

Annexure V

Notes:

- 1. The Company has not funded its Compensated Absences liability and the same continues to remain as unfunded as at March 31, 2022, March 31, 2021, March 31, 2020.
- 2. The estimate of future salary increase takes into account inflation, seniority, promotion and other relevant factors.
- 3. Discount rate is based on the prevailing market yields of Indian Government Bonds as at the Balance Sheet date for the estimated term of the obligation.

Notes to the Reformatted Standalone Financial Information

Annexure V

36. Segment Information

The Company is primarily engaged in the business of financing. All the activities of the Company revolve around the main business. Further, the Company does not have any separate geographic segments other than India

For management purposes, the Company has been organised into the following operating segments based on products and services, as follows

Vehicle Finance Loans - Loans to customers against purchase of new/used vehicles, tractors, construction equipment and loan to automobile dealers.

Loan against property - Loans to customer against immovable property

Home Loans - loans given for acquisition of residential property

Other loans - This includes, loan against shares and other unsecured loans

The Chief Operating Decision Maker (CODM) monitors the operating results of its business units separately for making decisions about resource allocation and performance assessment. Segment performance is evaluated based on operating profits or losses and is measured consistently with operating profits or losses in the reformatted financial information. However, income taxes are managed on a entity as whole basis and are not allocated to operating segments.

Note 36: Segment Information

Annexure V ₹ in Crores

	Year ended March 31, 2022					
Particulars	Vehicle finance	Loan against property	Home Loans	Others	Unallocable	Total
Revenue from Operations						
- Interest Income	7,089	1,560	594	82	242	9,567
- Net gain on derecognition of financial instruments under amortised cost category	-	-	-	-	-	-
- Fee Income	330	47	5	2	0*	384
- Net gain on Fair value change on financial instrument	-	-	-	-	13	13
- Sale of Services	80	4	1	-	-	85
- Others						
Segment revenue from Operations (I)	7,499	1,611	600	84	255	10,049
Other Income (II)	80	3	0*	0*	7	90
Total Segment Income - (I) + (II)	7,579	1,614	600	84	262	10,139
Expenses						
- Finance costs	3,202	907	262	40	(112)	4,299
- Impairment of Financial Instruments	723	106	44	7	0*	880
- Employee benefits expense	686	112	59	35	3	895
- Depreciation and amortisation expense	81	10	5	1	-	97
- Other expenses	887	70	41	42	37	1,077
Segment Expenses	5,579	1,205	411	125	(72)	7,248
Segment Profit / (loss) before taxation	2,000	409	189	(41)	334	2,891
Tax expense						745
Profit for the year						2,146

		Year ended March 31, 2021					
Particulars	Vehicle finance	Loan against property	Home Loans	Others	Unallocable	Total	
Revenue from Operations							
- Interest Income	6,935	1,443	467	32	347	9,22	
- Net gain on derecognition of financial instruments under amortised cost category	-	-	-	-	-		
- Fee Income	182	22	2	1	0*	20	
- Net gain on Fair value change on financial instrument	-	-	-	-	5	!	
- Sale of Services	71	5	4	-	-	80	
Segment revenue from Operations (I)	7,188	1,470	473	33	352	9,51	
- Other income (II)	52	3	-	1	4	60	
Total Segment Income - (I) + (II)	7,240	1,473	473	34	356	9,57	
Expenses							
- Finance costs	3,510	849	206	25	(14)	4,570	
- Impairment of Financial Instruments	1,180	148	55	-5	0*	1,37	
- Employee benefits expense	613	77	50	7	2	74	
- Depreciation and amortisation expense	84	10	4	0*	ı	9:	
- Other expenses	611	49	36	2	39	73	
Segment Expenses	5,998	1,133	351	29	27	7,538	
Segment Profit / (loss) before taxation	1,242	340	122	5	329	2,03	
Tax expense						52	
Profit for the year						1,514	

Notes to the Reformatted Standalone Financial Information

Note 36: Segment Information

-						Annexure V
			Year ende	ed Mar 31, 202	0	
Particulars	Vehicle finance	Loan against property	Home Loans	Others	Unallocable	Total
Revenue from Operations						
- Interest Income	6,268	1,253	295	25	283	8,124
- Net gain on derecognition of financial instruments under amortised cost category	93	62	92	-	-	247
- Fee Income	167	21	2	-	0*	190
- Net gain on Fair value change on financial instrument	-	-	-	-	16	16
- Sale of Services	66	7	3	-	-	76
Segment revenue from Operations (I)	6,594	1,343	392	25	299	8,653
- Other income (II)	61	1	-	-	-	62
Total Segment Income - (I) + (II)	6,655	1,344	392	25	299	8,715
Expenses						
Finance costs	3,475	795	168	15	139	4,592
- Net Loss on Fair value change on iinancial instrument	-	-	-	1	-	-
Impairment of financial Instruments	837	97	22	-3	6	959
Employee benefits expense	542	69	38	4	2	655
Depreciation and amortisation expense	91	10	3		4	108
Other expenses	685	56	31	5	39	816
Segment Expenses	5,630	1,027	262	21	190	7,130
Segment Profit / (loss) before taxation	1,025	317	130	4	109	1,585
Tax expense						533
Profit for the year						1,052

Notes to the Reformatted Standalone Financial Information

Note 36: Segment Information

Annexure V ₹ in Crores

Particulars	Vehicle finance	Loan against property	Home Loans	Others	Unallocable	Total
As on March 31, 2022						
Segment Assets	52,187	15,571	4,742	1,642	-	74,142
Unallocable Assets	-	-	-	-	8,221	8,22:
Total Assets						82,363
Segment Liabilities	44,769	13,357	4,068	1,409		63,603
Unallocable Liabilities	-	-	-	-	7,053	7,053
Total Liabilities						70,650
As on March 31, 2021						
Segment Assets	48,937	12,716	3,726	458	-	65,837
Unallocable Assets	-	1	-	-	8,712	8,712
Total Assets						74,549
Segment Liabilities	42,661	11,085	3,248	400	-	57,394
Unallocable Liabilities	-	-	-	-	7,595	7,59
Total Liabilities						64,989
As on March 31, 2020						
Segment Assets	42,150	10,568	2,449	225	-	55,392
Unallocable Assets	-	-	-	-	8,610	8,610
Total Assets					· · · · · · · · · · · · · · · · · · ·	64,002
Segment Liabilities	36,769	9,219	2,136	196	-	48,320
Unallocable Liabilities	-	-	-	-	7,511	7,51
Total Liabilities						55,83

In computing the segment information, certain estimates and assumptions have been made by the management.

As the assets are allocated to segment based on certain assumptions, hence additions to the Property, plant and equipment have not been disclosed separately for each specific segment.

There are no revenue from transactions with a single external customer or counter party which amounted to 10% or more of the Company's total revenue in the Current year and Previous year.

37. Related Party Disclosures

List of Related Parties:

- **Holding Company:** Cholamandalam Financial holdings limited (formerly known as TI Financial Holdings Limited)
- Entity having significant influence over holding Company: Ambadi Investments Limited
- Subsidiaries of the entity which has significant influence over holding Company: Parry Enterprises Limited and Parry Agro Limited.
- Fellow Subsidiaries: Cholamandalam MS General Insurance Company Limited, Cholamandalam Health Insurance Limited
- Joint Venture of Holding Company: Cholamandalam MS Risk services Limited
- **Subsidiaries**: Cholamandalam Securities Limited, Cholamandalam Home Finance Limited
- Joint Venture :Payswiff Technologies Private Limited and its subsidiaries(from 8th February 2022)
- Associate: White Data Systems India Private Limited, Vishvakarma Payments Private Limited(from 30th March 2021), Paytail Commerce Private Limited (from 15th September 2021)

Key Managerial Personnel:

- a) Mr. Arun Alagappan, Managing Director (from November 15, 2019 and upto February 14, 2021)
- b) Mr. D. Arulselvan, Chief Financial Officer
- c) Ms. P.Sujatha, Company Secretary
- d) Mr. Ravindra Kumar Kundu, Executive Director (from January 23, 2020)

Non-Executive Directors

- a) Mr. Ashok Kumar Barat
- b) Mr. M M Murugappan (upto November 11, 2020)
- c) Mr. N Ramesh Rajan
- d) Mr. Rohan Verma
- e) Ms. Bhama Krishnamurthy (from July 30, 2019)
- f) Mr. Vellavan Subbiah (From November 11, 2020)
- g) Mr. M A M Arunachalam(From January 29, 2021)
- h) Mr. Anand Kumar(From March16, 2021)
- i) Mr. Bharath Vasudevan (From March16, 2021)

a) Transactions during the year

₹ in crores

	•		₹ in crores
Particulars	Year ended March 31, 2022	Year ended March 31, 2021	Year ended March 31, 2020
Dividend Payments (Equity Shares)			
a) Cholamandalam Financial Holdings Limited	75	48	76
b) Ambadi Investments Limited	7	4	7
c) Parry Enterprises India Limited	0*	0*	0*
d) AR Lakshmi Archi Trust #	0*	-	-
e) M A Murugappan Holdings LLP#	0*	-	-
f) Kadamane Estates Co#	0*	-	-
Amount received towards Reimbursement of expenses			
a) Cholamandalam Financial Holdings Limited	1	1	1
b) Cholamandalam Securities Limited	4	2	2
c) Cholamandalam Home Finance Limited	52	35	39
d) Cholamandalam MS General Insurance Company Limited	0*	0*	1
e) Parry Enterprises India Limited	0*	0*	0*
f) Cholamandalam MS Risk Services Limited	-	0*	0*
g) White Data Systems India Private Limited	-	-	0*
Expenses – Reimbursed			
a) Cholamandalam Home Finance Limited	1	2	1
b) White Data Systems India Private Limited	0*	-	-
c) Cherry Tin Online Private Limited#	0*	-	-

Notes to the Reformatted Standalone Financial Information

Annexure V

	1	1	1
d) Cholamandalam Securities Limited	0*	-	0*
e) Cholamandalam MS General Insurance Company Limited	-	-	0*
Services Received			
a) Cholamandalam Securities Limited	0*	0*	0*
b) White Data Systems India Private Limited	0*	0*	0*
c) Parry Enterprises India Limited	2	1	7
d)Cholamandalam MS General Insurance Company Limited	2	2	2
e) Cholamandalam MS Risk Services Limited	0*	-	-
f) CE Info systems Private Limited	-	-	0*
Amount received towards other Reimbursements			
a) Cholamandalam Securities Limited	0*	0*	-
Rental Income			
a) Cholamandalam Securities Limited	0*	0*	0*
Rental Expense			
a) Cholamandalam Home Finance Limited	1	1	1
Loans given			
a) Cholamandalam Securities Limited	66	16	177
b) White Data Systems India Private Limited	3	3	3
c) Payswiff Solutions Private Limited	3	-	-
Loans recovered			
a) Cholamandalam Securities Limited	61	23	181
b) White Data Systems India Private Limited	3	3	3
c)) Payswiff Solutions Private Limited	3	-	-
Interest Income Received			
a) Cholamandalam Securities Limited	0*	0*	0*

Notes to the Reformatted Standalone Financial Information

Annexure V

b) White Data Systems India Private Limited	0*	0*	0*
c) Payswiff Solutions Private Limited	0*	-	-
Loans availed			
a) Cholamandalam Home Finance Limited	69	228	251
Loans repaid			
a) Cholamandalam Home Finance Limited	69	228	251
Interest Expense			
a) Cholamandalam Home Finance Limited	1	1	1
b)Cholamandalam MS General Insurance Company Limited	13	16	17
Subscriptions/Advertisement Expenses			
a) Finance Industry Development Council#	0*	-	-
Commission and Sitting fees to non-executive Directors	1	1	1

b) Balances Outstanding at the year end

₹ in crores

Particulars	As at March 31, 2022	As at March 31, 2021	As at March 31, 2020
Loans - Receivable			
a) Cholamandalam Securities Limited	5	-	7
b) White Data Systems India Private Limited	3	3	3
c) Medall Healthcare Private Limited#	17	-	-
Debt Securities – Payable			
a) Cholamandalam MS General Insurance Company Limited	(148)	(185)	(191)
Other Receivable / (Payable)			
a) Cholamandalam Financial Holdings Limited	-	0	-

Notes to the Reformatted Standalone Financial Information

Annexure V

b) Paytail Commerce Private Limited	4	-	-
c) Cholamandalam Securities Limited	0*	0	0*
d)Cholamandalam Home Finance Limited	6	3	1
e) Cholamandalam MS General Insurance Company Limited	-	0*	0*
f) White Data Systems India Private Limited	0*	0*	0*
g) Parry Enterprises India Limited	0*	0*	0*
h) Cholamandalam MS Risk Services Limited	0*	-	0*
i) Key Managerial personal	-	-	0*

a) Remuneration to Key Managerial Personnel

₹ in crores

Nature of Transaction	Year ended March 31, 2022	Year ended March 31, 2021	Year ended March 31, 2020
Short- term employee benefits	6	8	7
Post-employment pension (defined Contribution)	1	1	1
Dividend Payments	0*	0*	0*
Share based payments	3	0*	0*
Sale of Vehicle(s)	0*	0*	-
Sale of Asset	0*	-	-
Relatives of KMP and Directors	0*	0*	-

^{*} Represents amounts less than ₹ 0.5 crores

[#] Represents entities included as per Companies Act, 2013

Disclosure pursuant to Schedule V of Clause A.2 and 2A of Regulation 34 (3) and Regulation 53(f) of the SEBI (Listing Obligations and Disclosure Requirements) Regulations, 2015.

I. Disclosures relating Loans and Advances /Investments

₹ in crores

		₹ in crores					in crores
		2021-2022		2020-202	21	2019-2020	
SI N o	Loans and Advances in the nature of Loans	Outstan ding at the year end		Outstan ding at the year end	Maximu m Amount Outstand ing during year March 2021	Outstan ding at the year end	Maximu m Amount Outstan ding during year March 2020
А	<u>To Subsidiaries</u>						
	Cholamandalam Securities Limited	5	26	-	7	7	25
	Cholamandalam Home Finance Limited	-	-	-	28	-	22
В	<u>To Associates</u>						
	- White Data Systems India Private Limited	3	3	3	3	3	3
	To Joint Venture						
	Payswiff Technologies Private Limited and its subsidiaries	-	32	-	-	-	-
С	To Firms / Companies in which Directors are Interested (other than (A) and (B) above)	-	-	-	-	-	-
D	Investments by the loanee in the shares of parent company and subsidiary company	-	-	-	-	-	-

II. Cholamandalam Financial Holdings Limited (CFHL), promoter-group company holds 45.41% as on March 31, 2022 (45.47% as on March 31, 2021 and March 31, 2020 45.50%) of equity shares of the company. Disclosure relating to transactions with CFHL is given above.

38. Contingent Liabilities and Commitments

(a) Contested Claims not provided for:

₹ in crores

Particulars	As at March 31, 2022	As at March 31, 2021	As at March 31, 2020
Income tax and Interest on Tax issues where the Company has gone on appeal	300	225	231
Decided in the Company's favour by Appellate Authorities and for which the Department is on further appeal with respect to Income Tax	6	219	219
Sales Tax issues pending before Appellate Authorities in respect of which the Company is on appeal.	20	26	27
Decided in the Company's favour by Appellate Authorities and for which the Department is on further appeal with respect to Sales Tax	1	-	-
Service Tax & GST issues pending before Appellate Authorities in respect of which the Company is on appeal.	200	200	200
Disputed claims against the Company lodged by various parties under litigation (to the extent quantifiable)	145	108	85

i) The Company is of the opinion that for the above demands, based on the management estimate no significant liabilities are expected to arise.

(b) Commitments

₹ in crores

Particulars	As at March 31, 2022	As at March 31, 2021	As at March 31, 2020
Capital commitments	40	37	28
Disbursements – Undrawn lines	1,486	1,242	845

c) The Code on Social Security, 2020 ('The Code') relating to employee benefits during employment and post-employment benefits, received Presidential assent in September 2020. The Code has been published in the Gazette of India. However, the date on which the Code will come into effect has not been notified. The Ministry of Labour and Employment has also released draft rules thereunder on 13 November 2020 and has invited suggestions from stakeholders, which are under consideration by the Ministry. The Company will evaluate the rules, assess the impact, if any, and account for the same once the rules are notified and become effective.

ii) It is not practicable for the Company to estimate the timings of the cashflows, if any, in respect of the above pending resolution of the respective proceedings.

iii) The Company does not expect any reimbursement in respect of the above contingent liabilities.

iv)Future Cash outflows in respect of the above are determinable only on receipt of judgements/decisions pending with various forums/authorities.

Notes to the Reformatted Standalone Financial Information

Annexure V

39. Changes in Provisions

₹ in crores

Particulars	As at March	Additional	Utilisation/	As at March
Particulars	31, 2021	Provision	Reversal	31, 2022
Provision for Contingencies and Service Tax claims	43	1	5	39
Provision for Undrawn commitments	1	0*	-	1

Particulars	As at March	Additional	Utilisation/	As at March
1 di diculai 3	31, 2020	Provision	Reversal	31, 2021
Provision for Contingencies and	38	5	-	43
Service Tax claims				
Provision for Undrawn commitments	1	1	1	1

Particulars	As at March 31, 2019	Additional Provision	Utilisation/ Reversal	As at March 31, 2020
Provision for Contingencies and Service Tax claims	38	0*	-	38
Provision for Undrawn commitments	0*	1	-	1

^{*} Represents amounts less than ₹ 0.5 crores

Undrawn loan commitments are commitments under which the Company is required to provide a loan under pre-sanctioned terms to the customer.

The undrawn commitments provided by the Company are predominantly in the nature of limits provided for Automobile dealers based on the monthly loan conversions and partly disbursed loans for immovable properties. These undrawn limits are converted within a short period of time and do not generally remain undisbursed / undrawn beyond one year from the reporting date. The undrawn loan commitments amount outstanding as at March 31, 2022 is

₹ 1,486 crores (₹ 1,242 crores as at March 31, 2021, ₹ 845 crores as at March 31,2020).

The Company creates expected credit loss provision on the undrawn commitments outstanding as at the end of the reporting period and the related expected credit loss on these commitments as at March 31, 2022 is \gtrless 1 crore (\gtrless 1 crore as at March 31, 2021, \gtrless 1 crores as at March 31, 2020).

ESOP 2007

The Board at its meeting held on June 22, 2007, approved an issue of Stock Options up to a maximum of 5% of the issued Equity Capital of the Company (before Rights Issue) aggregating to 1,904,162 Equity Shares (prior to share split) in a manner provided in the SEBI (Employee Stock Option Scheme and Employee Stock Purchase Scheme) Guidelines.

ESOP 2016

The Board at its meeting held on October 7, 2016, approved to create, and grant from time to time, in one or more tranches, not exceeding 1,56,25,510 Employee Stock Options to or for the benefit of such person(s) who are in permanent employment of the company including some of subsidiaries, managing director and whole time director, (other than promoter/promoter group of the company, independent directors and directors holding directly or indirectly more than 10% of the outstanding equity shares of the company), as may be decided by the board, exercisable into nor than 1,56,25,510 equity shares of face value of Rs.2/- each fully paid-up, on such terms and in such manner as the board may decide in accordance with the provisions of the applicable laws and the provisions of ESO9 2016.

In this regard, the Company has recognised expense amounting to Rs. 20 crores (Rs 6 crores March 31,2021, Rs 12 crores March 31,2020) for employees services received during the year, shown under Employee Benefit Expenses (Refer Note 28).

The movement in Stock Options during the current period are given below:

		Options outstanding		During the	year 2021-22		Options outstanding			Exercise Price	Weighted Average Remaining
Particulars	Date of Grant	As at 31-Mar-2021	Addition in number of options on account of share split*	Options Granted	Options Forfeited/ Expired	Options Exercised and allotted	As at 31-Mar-2022	As at 31-Mar-2022	As at 31-Mar-2022		Contractual Life
Gt 25 Apr 2008	25-Apr-08	-	-	-	-	-	-	-	-	-	-
GT 27 JAN 2011A	27-Jan-11	-	-	-	-		-	-	-	-	-
GT 27 JAN 2011B	27-Jan-11	-	-	-	-	-	-	-	-	-	-
GT 30 APR 2011	30-Apr-11	10,240	-	-	-	10,240	-		-	33	-
GT 27 OCT 2011	27-Oct-11	8,580	-	-	-	8,580	-	-	-	31	
Total	-	18,820		-	-	18,820	-	-			

Employee Stock Option Plan 2016

		Options outstanding		During the	year 2021-22		Options outstanding	Options vested but not exercised	Options unvested	Exercise Price	Weighted Average Remaining
Particulars	Date of Grant	As at 31-Mar-2021	Addition in number of options on account of share split*	Options Granted	Options Forfeited/ Expired	Options Exercised and allotted	As at 31-Mar-2022	As at 31-Mar-2022	As at 31-Mar-2022		Contractual Life
GT25JAN2017	25-Jan-17	16,64,690	-	-	-	6,01,040	10,63,650	10,63,650	-	202	-
GT30JAN2018	30-Jan-18	2,04,085	-	-	-	84,675	1,19,410	1,89,240	-	262	-
GT30JAN2018A	30-Jan-18	87,300	-	-	-	-	87,300	17,470	-	262	-
GT23APR2018	23-Apr-18	26,940	-	-	-	-	26,940	13,470	13,470	312	0.06 years
GT26JUL2018	26-Jul-18	1,40,360	-	-	-	3,000	1,37,360	1,08,560	28,800	299	-
GT300CT2018	30-Oct-18	2,97,400	-	-	-	70,100	2,27,300	1,30,580	96,720	254	0.58 years
GT19MAR2019	19-Mar-19	5,71,180	-	-	-	1,36,260	4,34,920	2,86,750	1,48,170	278	0.97 years
GT30JUL2019	30-Jul-19	26,772	-	-	-	26,772	-	-	-	248	-
GT05NOV2019	05-Nov-19	2,50,040	-	-	-	51,740	1,98,300	32,940	1,65,360	316	1.10 years
GT23JAN2020	23-Jan-20	42,400	-	-	10,600	-	31,800	-	31,800	318	1.32 years
GT03JUNE2020	03-Jun-20	2,11,900	-	-	-	44,285	1,67,615	-	1,69,520	158	1.30 years
GT03JUNE2020A	03-Jun-20	1,905	-	-	-	-	1,905	-	-	158	1.30 years
GT07MAY2021	07-May-21	-	-	10,66,600	-	-	10,66,600	-	10,66,600	580	1.80 years
GT30JULY2021	30-Jul-21	-	-	24,700	-	-	24,700	-	24,700	487	2.03 years
GT290Ct2021	29-Oct-21	-	-	8,08,120	-	-	8,08,120	-	8,08,120	609	2.28 years
GT01FEB2022	01-Feb-22	-	-	1,26,100	-	-	1,26,100	-	1,26,100	630	2.54 years
Total		35,24,972	-	20,25,520	10,600	10.17.872	45,22,020	18,42,660	26,79,360		•

Note: Includes options (vested and unvested) issued employees of subsidiary as at March 31, 2022 - 11,276 options prior to share split (March 31, 2021 - 11,276 options)

*Equity shares of face value of ₹ 10/- have been split into face value of ₹ 2 per share on June 18, 2019, pursuant to resolution passed through postal ballot on June 3, 2019

CHOLAMANDALAM INVESTMENT AND FINANCE COMPANY LIMITED Notes to the Reformatted Standalone Financial Information 40-ESOP Disclosure The movement in Stock Options during the previous year are given below: Employee Stock Option Plan 2007

Annexure V

		Options outstanding		During the	Year 2020-21		Options outstanding	Options vested but not exercised	Options unvested		Weighted
Particulars	Date of Grant	As at 31-Mar-2020	Addition in number of options on account of share split*	Options Granted	Options Forfeited/ Expired	Options Exercised and allotted	As at 31-Mar-2021	As at 31-Mar-2021	As at 31-Mar-2021	Exercise Price	Average Remaining Contractual Life
Gt 25 Apr 2008	25-Apr-08	-	-	-	-	-	-	-	-	-	-
GT 27 JAN 2011A	27-Jan-11	23,120	-	-	-	23,120	-	-	-	38	-
GT 27 JAN 2011B	27-Jan-11	-	-	-	-	-	-	-	-	-	-
GT 30 APR 2011	30-Apr-11	25,240	-	-	-	15,000	10,240	10,240	-	33	-
GT 27 OCT 2011	27-Oct-11 _	29,760	-	-	-	21,180	8,580	8,580	-	31	-
Total	-	78,120	-	-	-	59,300	18,820	18,820	-		

Employee Stock Option Plan 2016

	Option outstand			During the	Year 2020-21		Options outstanding	Options vested but not exercised	Options unvested		Weighted
Particulars	Date of Grant	As at 31-Mar-2020	Addition in number of options on account of share split*	Options Granted	Options Forfeited/ Expired	Options Exercised and allotted	As at 31-Mar-2021	As at 31-Mar-2021	As at 31-Mar-2021	Exercise Price	Average Remaining Contractual Life
GT25JAN2017	25-Jan-17	21,18,600	-	-	1,92,140	2,61,770	16,64,690	16,64,690	-	202	-
GT30JAN2018	30-Jan-18	2,38,485	-	-	-	34,400	2,04,085	2,04,085	-	262	-
GT30JAN2018A	30-Jan-18	89,800	-	-	-	2,500	87,300	60,360	26,940	262	0.84 years
GT23APR2018	23-Apr-18	44,900	-	-	-	17,960	26,940	-	26,940	312	0.56 years
GT26JUL2018	26-Jul-18	2,74,860	-	-	1,31,500	3,000	1,40,360	86,600	53,760	299	0.32 years
GT300CT2018	30-Oct-18	3,67,300	-	-	44,900	25,000	2,97,400	1,03,960	1,93,440	254	1.08 years
GT19MAR2019	19-Mar-19	5,88,460	-	-	-	17,280	5,71,180	2,75,740	2,95,440	278	1.47 years
GT30JUL2019	30-Jul-19	31,632	-		4,860	· -	26,772	13,386	13,386	248	0.33 years
GT05NOV2019	05-Nov-19	2,75,600	-		-	25,560	2,50,040	29,560	2,20,480	316	1.73 years
GT23JAN2020	23-Jan-20	53,000	-		-	10,600	42,400	-	42,400	318	1.94 years
GT03JUNE2020	03-Jun-20	-	-	2,11,900	-	-	2,11,900	-	2,11,900	158	1.88 years
GT03JUNE2020A	03-Jun-20	-	-	1,905	-	-	1,905	-	1,905	158	0.18 years
Total		40,82,637	-	2,13,805	3,73,400	3,98,070	35,24,972	24,38,381	10,86,591		

Note: Includes options (vested and unvested) issued employees of subsidiary as at March 31, 2021 - 11,276 options prior to share split (March 31, 2020 - 11,276 options)

^{*}Equity shares of face value of ₹ 10/- have been split into face value of ₹ 2 per share on June 18, 2019, pursuant to resolution passed through postal ballot on June 3, 2019

		Options outstanding		During the	Year 2019-20		Options outstanding	Options vested but not exercised	Options unvested		Weighted Average
Particulars	Date of Grant	As at 31-Mar-2019	Addition in number of options on account of	Options Granted	Options Forfeited/ Expired	Options Exercised and allotted	As at 31-Mar-2020	As at 31-Mar-2020	As at 31-Mar-2020	Exercise Price	Remaining Contractual Life
Gt 25 Apr 2008	25-Apr-08	-	-	-	-		-		-	38	-
GT 27 JAN 2011A	27-Jan-11	9,163	36,652	-	-	22,695	23,120	23,120	-	38	-
GT 27 JAN 2011B	27-Jan-11	5,976	23,904	-	-	29,880	-	-	-	38	-
GT 30 APR 2011	30-Apr-11	7,948	31,792	-	-	14,500	25,240	25,240	-	33	-
GT28JUL2011	28-Jul-11	-	-	-	-	-	-	-	-	-	
GT 27 OCT 2011	27-Oct-11	7,936	31,744	-	-	9,920	29,760	29,760	-	31	-
Total	•	31,023	1,24,092	-	-	76,995	78,120	78,120	-		

Employee Stock On	otion Plan 2016										
		Options outstanding		During the \	/ear 2019-20		Options outstanding	Options vested but not exercised	Options unvested		Weighted Average
Particulars	Date of Grant	As at 31-Mar-2019	Addition in number of options on account of	Options Granted	Options Forfeited/ Expired	Options Exercised and allotted	As at 31-Mar-2020	As at 31-Mar-2020	As at 31-Mar-2020	Exercise Price	Remaining Contractual Life
GT25JAN2017	25-Jan-17	4,72,842	18,91,368	-	17,920	2,27,690	21,18,600	13,76,010	7,42,590	202	0.82 years
GT30JAN2018	30-Jan-18	49,040	1,96,160	-	-	6,715	2,38,485	1,46,535	91,950	262	0.84 years
GT30JAN2018A	30-Jan-18	17,960	71,840	-	-	-	89,800	35,920	53,880	262	1.34 years
GT23APR2018	23-Apr-18	8,980	35,920	-	-	-	44,900	8,980	35,920	312	1.19 years
GT26JUL2018	26-Jul-18	54,972	2,19,888	-	-	-	2,74,860	68,715	2,06,145	299	0.82 years
GT300CT2018	30-Oct-18	73,460	2,93,840	-	-	-	3,67,300	73,460	2,93,840	254	1.71 years
GT19MAR2019	19-Mar-19	1,17,692	4,70,768	-	-	-	5,88,460	1,46,060	4,42,400	278	2.09 years
GT30JUL2019	30-Jul-19	-	-	31,632	-	-	31,632	-	31,632	248	0.83 years
GT05NOV2019	05-Nov-19	-	-	2,75,600	-	-	2,75,600	-	2,75,600	316	2.30 years
GT23JAN2020	23-Jan-20	-	-	53,000	-	-	53,000	-	53,000	317	2.52 years
Total		7,94,946	31,79,784	3,60,232	17,920	2,34,405	40,82,637	18,55,680	22,26,957		

Note: Includes options (vested and unvested) issued employees of subsidiary as at March 31, 2020 - 11,276 options prior to share split (March 31, 2019 - 11,276 options)

The following tables list the inputs to the Black Scholes model used for the plans for the year ended March 31, 2022, March 31, 2021, March 31, 2020

ESOP 2007

				Variables		
Date of Grant	Risk Free Interest Rate	Expected Life	Expected Volatility	Dividend Yield	Price of the underlying Share in the Market at the time of the Option Grant (₹)	Fair Value of the Option (₹)
30-Jul-07	7.10% - 7.56%	3-6 years	40.64% -43.16%	5.65%	193.40	61.42
24-Oct-07	7.87% -7.98%	3-6 years	41.24% -43.84%	5.65%	149.90	44.25
25-Jan-08	6.14% -7.10%	3-6 years	44.58% -47.63%	5.65%	262.20	78.15
25-Apr-08	7.79% - 8.00%	2.5-5.5 years	45.78% - 53.39%	3.97%	191.80	76.74
30-Jul-08	9.14% - 9.27%	2.5-5.5 years	46.52% - 53.14%	3.97%	105.00	39.22
24-Oct-08	7.54% - 7.68%	2.5-5.5 years	48.2% - 55.48%	3.97%	37.70	14.01
27-Jan-11 - Tranche I - Tranche II	8%	4 years 3.4 years	59.50% 61.63%	10% 10%	187.60 187.60	94.82 90.62
30-Apr-11	8%	4 years	59.40%	25%	162.55	73.07
28-Jul-11	8%	4 years	58.64%	25%	175.35	79.17
27-Oct-11	8%	4 years	57.52%	25%	154.55	67.26

^{*}Equity shares of face value of ₹ 10/- have been split into face value of ₹ 2 per share on June 18, 2019, pursuant to resolution passed through postal ballot on June 3, 2019

The shareholders of the Company, at the 34th Annual General Meeting held on July 30, 2012, authorised extension of exercise period from 3 years from the date of vesting to 6 years from the date of vesting. Accordingly, the Company has measured the fair value of the options using the Black Scholes model immediately before and after the date of modification to arrive at the incremental fair value arising due to the extension of the exercise period. The incremental fair value so calculated is recognised from the modification date over the vesting period in addition to the amount based on the grant date fair value of the stock options.

The incremental (benefit)/cost due to modification of the exercise period from 3 years to 6 years from the date of vesting for the year ended March 31, 2022 is ₹ Nil (March 31,2021- ₹ Nil,March 31,2020- ₹ Nil)

The fair value of the options has been calculated using the Black Scholes model on the date of modification.

The assumptions considered for the calculation of the fair value (on the date of modification) are as follows:

Variables	Post Modification
Risk Free Interest Rate	7.92%-8.12%
Expected Life	0.12 years- 6.25 years
Expected Volatility	28.28%-63.00%
Dividend Yield	1.18%
Price of the underlying share in market at the time of the option grant.(₹)	212.05

ESOP :	2016
--------	------

ESOP 2016				Variables		
Date of Grant	Risk Free Interest Rate	Expected Life	Expected Volatility	Dividend Yield	Price of the underlying Share in the Market at the time of the Option Grant (\mathbb{Z})	Fair Value of the Option (₹)
25-Jan-17	6.36% - 6.67%	3.5 -6.51 years	33.39% -34.47%	0.54%	1,010.00	401.29
30-Jan-18	7.11%-7.45%	3.5 - 5.50 years	30.16%-31.46%	0.42%	1,309.70	496.82
30-Jan-18	7.11%-7.45%	3.5 - 5.50 years	30.16%-31.46%	0.42%	1,309.70	531.84
23-Apr-18	7.45%-7.81%	3.51 -6.51 years	30.33%-32.38%	0.42%	1,562.35	646.08
26-Jul-18	7.71%-7.92%	3.51 -5.51 years	30.56%-31.83%	0.43%	1,497.30	586.32
30-Oct-18	7.61%-7.85%	3.51 -6.51 years	32.34%-32.70%	0.51%	1,268.50	531.36
19-Mar-19	6.91% - 7.25%	3.51 -6.51 years	32.19% -32.59%	0.47%	1,390.05	564.13
30-Jul-19	6.15% - 6.27%	3.51 -4.51 years	32.21% -32.93%	0.52%	248.20	83.66*
05-Nov-19	6.15% - 6.27%	3.51 -4.51 years	32.21% -32.93%	0.52%	316.00	112.09*
23-Jan-20	6.15% - 6.27%	3.51 -4.51 years	32.21% -32.93%	0.52%	317.00	109.51*
03-Jun-20	5%	3.50 years	47.50%	1.33%	157.90	58.27*
07-May-21	5.12% - 6.02%	3.5 -6.51 years	52.06% - 43.62%	0.34%	580.30	276.84
30-Jul-21	5.25% - 6.20%	3.50 -6.51 years	52.06% - 43.65%	0.41%	487.15	232.48
29-Oct-21	5.22% - 6.17%	3.50 -6.51 years	53.2% -43.93%	0.33%	609.00	293.95
01-Feb-22	5.49% - 6.50%	3.50 -6.51 years	53.81% -44.42%	0.32%	629.50	309.23

^{*} Fair value option of equity shares issued under this grant is post share split with a face value of Rs 2/- each

41. Sharing of Costs

The Company shares certain costs / service charges with other companies. These costs have been allocated between the Companies on a basis mutually agreed between them, which has been relied upon by the Auditors.

42.1 Capital Management

The Company maintains an actively managed capital base to cover risks inherent in the business, meeting the capital adequacy requirements of Reserve Bank of India (RBI), maintain strong credit rating and healthy capital ratios in order to support business and maximise shareholder value. The adequacy of the Company's capital is monitored by the Board using, among other measures, the regulations issued by RBI.

The Company manages its capital structure and makes adjustments to it according to changes in economic conditions and the risk characteristics of its activities. In order to maintain or adjust the capital structure, the Company may adjust the amount of dividend payment to shareholders, return capital to shareholders or issue capital securities.

The Company has complied in full with the capital requirements prescribed by RBI over the reported period. The Capital adequacy ratio as of March 31, 2022 is 19.62% (March 31, 2021-19.10%, March 31, 2020 20.69%) as against the regulatory requirement of 15%.

42.2 FINANCIAL RISK MANAGEMENT

The key financial risks faced by the company are credit and market risks comprising liquidity risk, interest rate risk and foreign currency risks.

42.2.1 Credit Risk

Credit risk arises when a borrower is unable to meet his financial obligations to the lender. This could be either because of wrong assessment of the borrower's payment capabilities or due to uncertainties in his future earning potential. The effective management of credit risk requires the establishment of appropriate credit risk policies and processes.

42.2.1.1 Assessment Methodology

The company has comprehensive and well-defined credit policies across various businesses, products and segments, which encompass credit approval process for all businesses along with guidelines for mitigating the risks associated with them. The appraisal process includes detailed risk assessment of the borrowers, physical verifications and field visits. The company has a robust post sanction monitoring process to identify credit portfolio trends and early warning signals. This enables it to implement necessary changes to the credit policy, whenever the need arises. Also, being in asset financing business, most of the company's lending is covered by adequate collaterals from the borrowers. The company has a robust online application underwriting model to assess the credit worthiness of the borrower for underwriting decisions for its vehicle finance, Loan Against Property and home loan business. The company also has a well- developed model for the vehicle finance portfolio, to help business teams plan volume with adequate pricing of risk for different segments of the portfolio.

42.2.1.2 Risk Management and Portfolio Review

The company has a robust portfolio review mechanism. Key metrics like early delinquency, default rates are tracked, monitored and reviewed daily. Business teams review key trends in these Key Risk Indicators and location level strategies are adopted.

42.2.1.3 ECL Methodology

The Company records allowance for expected credit losses for all financial assets including loan commitments, other than those measured at FVTPL. Equity instruments carried at cost are not subject to impairment under the ECL methodology.

42.2.1.4 Assumptions and Estimation techniques

The Company calculates ECLs to measure the expected cash shortfalls, discounted at an approximation to the EIR. A cash shortfall is the difference between the cash flows that are due to an entity in accordance with the contract and the cash flows that the entity expects to receive. ECL is computed on collective basis. The portfolio is segmented based on shared risk characteristics for the computation of ECL.

The key elements of the ECL are summarised below:

42.2.1.4(a) PD

The Probability of Default is an estimate of the likelihood of default over a given time horizon. A default may only happen at a certain time over the assessed period, if the facility has not been previously derecognised and is still in the portfolio. While computing probability of default, significant outlier events are suitably handled to ensure it does not skew the outcomes.

A 12M marginal PD is computed by creating cohorts of accounts starting in Stage 1 at the beginning of the year and subsequently moving to Stage 3 at any point in time during the year.

A conditional average probability of default is computed by taking cohort of which were in Stage 2 at the beginning the year and subsequently moved to Stage 3 anytime in each subsequent year.

42.2.1.4(b) EAD

The Exposure at Default is an estimate of the exposure at a future default date (in case of Stage 1 and Stage 2), taking into account expected changes in the exposure after the reporting date, including repayments of principal and interest, whether scheduled by contract or otherwise, expected drawdowns on committed facilities, and accrued interest from missed payments. In case of Stage 3 loans EAD represents exposure when the default occurred.

42.2.1.4(c) LGD

The Loss Given Default is an estimate of the loss arising in the case where a default occurs at a given time. It is based on the difference between the contractual cash flows due and those that the lender would expect to receive, including from the realisation of any collateral. It is usually expressed as a percentage of the EAD. The recoveries are discounted back to the default date using customer IRR. This present value of recovery is used for LGD computation. A recovery rate (RR) computed as the ratio of present value of recovery to the EAD (1 - RR), gives the LGD.

42.2.1.5 Mechanics of the ECL method

Stage 1:

All loans (other than purchased credit impaired asset) are categorised as Stage 1 on initial recognition. The 12 months ECL is calculated as the portion of LTECLs that represent the ECLs that result from default events on a financial instrument that are possible within the 12 months after the reporting date. The Company calculates the 12 months ECL allowance based on the expectation of a default occurring in the 12 months following the reporting date. These expected 12-month default probabilities are applied to EAD and multiplied by the expected LGD and discounted by an approximation to the original EIR.

Stage 2:

Loans which are past due for more than 30 days are categorised as Stage 2. When a loan has shown a significant increase in credit risk since origination, the Company records an allowance for the LTECLs PDs and LGDs are estimated over the lifetime of the instrument. The expected cash shortfalls are discounted by an approximation to the original EIR.

Stage 3:

Loans which are past due for more than 90 days are categorised as Stage 3. For loans considered credit-impaired, the Company recognises the lifetime expected credit losses for these loans. The method is similar to that for Stage 2 assets, with the PD set at 100%

Restructured loans are categorised as Stage 3 on the date of restructuring and remain so for a period of one year. Post this, regular staging criteria applies.

Loans which have been renegotiated or modified in accordance with RBI Notifications for COVID-19 related stress, has been classified as Stage 2 due to significant increase in credit risk

The Post Implementation Staging of Loans restructured under Covid Resolution framework shall follow the Days Past Due of respective loan agreements.

In respect of new lending products introduced during the year, the company follows simplified matrix approach for determining impairment allowance based on industry practise in the absence of historical information. These loans constitutes less than 1% of the total loan book.

Loan Movement across stages during the year is given in a note 9.1

Loan commitment:

When estimating LTECLs for undrawn loan commitments, the Company estimates the expected portion of the loan commitment that will be drawn down over its expected life. The ECL is then based on the present value of the expected shortfalls in cash flows if the loan is drawn down. The expected cash shortfalls are discounted at an approximation to the expected EIR on the loan. For an undrawn loan commitment, ECLs are calculated and presented under provisions.

Other Financial assets:

The Company follows 'simplified approach' for recognition of impairment loss allowance on other financial assets. The application of simplified approach does not require the Company to track changes in credit risk and calculated on case by case approach, taking into consideration different recovery scenarios.

Notes to the Reformatted Standalone Financial Information

Annexure V

Based on Management's assessment of ECL on trade receivables/ other financial assets, the provisions are not material to reformatted financial information (Nil as at March 31, 2021 and March 31, 2020).

42.2.1.6 Incorporation of forward looking statements in ECL model

The Company considers a broad range of forward looking information with reference to external forecasts of economic parameters such as GDP growth, Inflation, Government Expenditure etc., as considered relevant so as to determine the impact of macro-economic factors on the Company's ECL estimates.

The inputs and models used for calculating ECLs are recalibrated periodically through the use of available incremental and recent information. Further, internal estimates of PD, LGD rates used in the ECL model may not always capture all the characteristics of the market / external environment as at the date of the reformatted financial information. To reflect this, qualitative adjustments or overlays are made as temporary adjustments to reflect the emerging risks reasonably.

Annual data from 2010 to 2026 (including forecasts for 5 years) were obtained from World Economic Outlook, October 2021 published by International Monetary Fund (IMF). IMF provides historical and forecasted data for important economic indicators country-wise. The data provided for India is used for the analysis. Macro variables that were compared against default rates at segment level to determine the key variables having correlation with the default rates using appropriate statistical techniques. Vasicek model has been incorporated to find the Point in Time (PIT) PD. The company has formulated the methodology for creation of macro-economic scenarios under the premise of economic baseline, upside and downside condition. A final PIT PD is arrived as the scenario weighted PIT PD under different macroeconomic scenarios.

42.2.1.7 Macro economic variables

Segment	Macro-Economic Variables correlat	ed for each segment
Heavy Commercial Vehicle	Gross domestic product, current prices USD	Inflation, end of period consumer prices
Light Commercial Vehicle	Gross domestic product, current prices USD	Inflation, end of period consumer prices
Car & MUV	Gross domestic product, current prices USD	Inflation, end of period consumer prices
Mini Light Commercial Vehicle	Gross domestic product per capita, constant prices USD	Inflation, end of period consumer prices
Used Vehicles	General government total expenditure	Gross domestic product per capita, constant prices USD
Shubh	General government total expenditure	Gross domestic product per capita, constant prices USD
Tractor	Inflation, average consumer prices	General government total expenditure
Construction Equipment	Gross domestic product per capita, constant prices USD	Gross domestic product, current prices USD

Notes to the Reformatted Standalone Financial Information

Annexure V

Loan Against Property	Gross domestic product, current prices USD	Inflation, end of period consumer prices
Home Loan	Inflation, average consumer prices	General government total expenditure

Since the company has used Gross Domestic Product (GDP) as a predominant macro economic variable the sensitivity around the same is given below:

(₹ in crores)

Year ended	Increase/(Decrease) of	Impact on Expected Credit
	GDP	Losses (ECL)-
		Increase/(Decrease)
March 31,2022	Decrease by 5%	5
March 31,2022	Increase by 5%	(5)

42.2.1.8 Concentration of credit risk and Collateral and Credit Enhancements

42.2.1.8(a) Concentration of credit risk

Concentration of credit risk arise when a number of counterparties or exposures have comparable economic characteristics, or such counterparties are engaged in similar activities or operate in same geographical area or industry sector so that collective ability to meet contractual obligations is uniformly affected by changes in economic, political or other conditions. The Company is in retail lending business on pan India basis targeting primarily customers who either do not get credit or sufficient credit from the traditional banking sector. Vehicle Finance (consisting of new and used Commercial Vehicles, Passenger Vehicles, Tractors, Construction Equipment and Trade advance to Automobile dealers) is lending against security (other than for trade advance) of Vehicle/ Tractor / Equipment and contributes to 69% of the loan book of the Company as of March 31, 2022 (72% as of March 31, 2021). Hypothecation endorsement is made in favour of the Company in the Registration Certificate in respect of all registerable collateral. Portfolio is reasonably well diversified across South, North, East and Western parts of the country. Similarly, sub segments within Vehicle Finance like Heavy Commercial Vehicles, Light Commercial Vehicles, Car and Multi Utility Vehicles, three wheeler and Small Commercial Vehicles, Refinance against existing vehicles, older vehicles (first time buyers), Tractors and Construction Equipment have portfolio share between 10% and 6% leading to well diversified sub product mix.

Loan Against Property is mortgage loan against security of existing immovable property (primarily self-occupied residential property) to self- employed non-professional category of borrowers and contributes to 22 % of the lending book of the Company as of March 31, 2022 (22% as of March 31, 2021). Portfolio is concentrated in North 35% with small presence in East 5%. South has 35% and West contributes 25% of the overall exposure of the company.

The Concentration of risk is managed by Company for each product by its region and its subsegments. Company did not overly depend on few regions or sub-segments as of March 31, 2022.

42.2.1.8(b) Collateral and Credit enhancements

Although collateral can be an important mitigation of credit risk, it is the Company's practice to lend on the basis of the customer's ability to meet the obligations out of cash flow resources other than placing primary reliance on collateral and other credit risk enhancements.

The Company obtains first and exclusive charge on all collateral that it obtains for the loans given. Vehicle Finance and Loan Against Property loans are secured by collateral at the time of

Notes to the Reformatted Standalone Financial Information

Annexure V

origination. In case of Vehicle loans, Company values the vehicle either through proforma invoice (for new vehicles) or using registered valuer for used vehicles. In case of Loan against Property, the value of the property at the time of origination will be arrived by obtaining two valuation reports from Company's empanelled valuers.

Hypothecation endorsement is obtained in favour of the Company in the Registration Certificate of the Vehicle/ Tractor / Equipment funded under the vehicle finance category.

Immovable Property is the collateral for Loan Against Property. Security Interest in favour of the Company is created by Mortgage through deposit of title deed which is registered wherever required by law.

In respect of Other loans, Home loans follow the same process as Loan Against Property and pledge is created in favour for the Company for loan against securities. 99% of the Company's term loan are secured by way of tangible Collateral.

In respect of some unsecured lending, the company obtains First Loss Default Guarantee or similar arrangement from external service providers as partial cover against potential credit default.

(₹ in crores)

Fair value of collateral held against credit impaired assets - March 31,2022

Maximum exposure to credit risk (a)	Vehicles (b)	Loan against property (c)	Other loans (d)	Net exposure (e)=(a-b-c-d)	Associated ECL	
3,305	2,330	2,410	238	(1,673)	1 ,267	

Fair value of collateral held against credit impaired assets - March 31,2021

Maximum exposure to credit risk (a)	exposure to credit Vehicles (b) Loan against		Other loans (d)	Net exposure (e)=(a-b-c-d)	Associated ECL
2,641	1,900	2,159	203	(1,622)	1,140

Note: Column (b), (c), (d) of the above table, represents fair value of collateral

Valuation of Collateral:

- a) Vehicles including construction equipment and tractors are valued at original cost less 20% depreciation per year on WDV
- b)Immovable property is valued based on the amount as per the valuation report at the time of sanctioning of loan
- c)Other loans are valued based on book debts at cost or securities at market value

42.2.2 Market Risk

Market Risk is the possibility of loss arising from changes in the value of a financial instrument as a result of changes in market variables such as interest rates, exchange rates. The company's exposure to market risk is a function of asset liability management and interest rate sensitivity assessment. The company is exposed to interest rate risk and liquidity risk, if the same is not managed properly. The company continuously monitors these risks and manages them through appropriate risk limits. The Asset Liability Management Committee (ALCO) reviews market-related trends and risks and adopts various strategies related to assets and liabilities, in line with the company's risk management framework. ALCO activities are in turn monitored and reviewed by a board sub-committee. In addition, the company has put in an Asset Liability Management (ALM) support group which meets frequently to review the liquidity position of the company.

42.2.2.1 Liquidity Risk

Liquidity risk is defined as the risk that the Company will encounter difficulty in meeting obligations associated with financial liabilities that are settled by delivering cash or another financial asset. Liquidity risk arises because of the possibility that the Company might be unable to meet its payment obligations when they fall due as a result of mismatches in the timing of the cash flows under both normal and stress circumstances. Such scenarios could occur when funding needed for illiquid asset positions is not available to the Company on acceptable terms. To limit this risk, management has arranged for diversified funding sources and adopted a policy of availing funding in line with the tenor and repayment pattern of its receivables and monitors future cash flows and liquidity on a daily basis. The Company has developed internal control processes and contingency plans for managing liquidity risk. This incorporates an assessment of expected cash flows and the availability of unencumbered receivables which could be used to secure funding by way of assignment if required. The Company also has lines of credit that it can access to meet liquidity needs. These are reviewed by the Asset Liability Committee (ALCO) on a monthly basis. The ALCO provides strategic direction and guidance on liquidity risk management. A sub-committee of the ALCO, comprising members from the Treasury and Risk functions, monitor liquidity risks on a weekly basis and decisions are taken on the funding plan and levels of investible surplus, from the ALM perspective. This sets the boundaries for daily cash flow management.

Analysis of Financial assets and Financial liabilities by remaining contractual maturities given in note 47.

42.2.2.2 Interest Rate Risk

The Company being in the business of lending raises money from diversified sources like market borrowings, term Loan from banks and financial institutions, foreign currency borrowings etc. Financial assets and liabilities constitute significant portion, changes in market interest rates can adversely affect the financial condition. The fluctuations in interest rates can be due to internal and external factors. Internal factors include the composition of assets and liabilities across maturities, existing rates and re-pricing of various sources of borrowings. External factors include macro-economic developments, competitive pressures, developments and global factors. The movement in interest rates (upward / downward) will impact the Net Interest Income depending upon rate sensitivity of the asset or liability. The company uses traditional gap analysis report to determine the vulnerability to movements in interest rates. The Gap is the difference between Rate Sensitive Assets (RSA) and Rate Sensitive Liabilities (RSL) for each time bucket. A positive gap indicates that the company can benefit from rising interest rates while a negative gap indicates that the company can benefit from declining interest rates. Based on market conditions, the company enters into interest rate swap to mitigate interest rate risk.

Notes to the Reformatted Standalone Financial Information

Annexure V

(₹ in crores)

Year ended	Increase/(Decrease)	Impact on Profit before
		Тах
March 31,2022	Increase by 100 bps	(143)
March 31,2022	Decrease by 100 bps	143

Year ended	Increase/(Decrease)	Impact on Profit before
		Тах
March 31,2021	Increase by 100 bps	(104)
March 31,2021	Decrease by 100 bps	104

42.2.2.3 Foreign Currency Risk

Foreign currency risk for the Company arise majorly on account of foreign currency borrowings. The Company manages this foreign currency risk by entering in to cross currency swaps and forward contract. When a derivative is entered in to for the purpose of being as hedge, the Company negotiates the terms of those derivatives to match with the terms of the hedge exposure.

The Company holds derivative financial instruments such as Cross currency interest rate swap to mitigate risk of changes in exchange rate in foreign currency and floating interest rate.

The Counterparty for these contracts is generally a bank. These derivative financial instruments are valued based on quoted prices for similar assets and liabilities in active markets or inputs that are directly or indirectly observable in market place.

42.2.2.4- Hedging Policy

The Company's policy is to fully hedge its foreign currency borrowings at the time of drawdown and remain so till repayment and hence the hedge ratio is 1:1.

42.2.2.4(a) Disclosure of Effects of Hedge Accounting

Cash flow Hedge

As at March 31, 2022

Foreign Exchange Risk on Cash Flow Hedge		of ng ıments of	Carrying Value of Hedging Instruments (₹ in crores)		/alue of Hedging Date		Changes in Fair value of Hedging Instrument (₹ in crores)	Change the va Hedged used basis recogn hedge effectiv (₹ in cu	lue of d Item as a for ising veness	Line item in Balance sheet
	Asset	Liability	Asset	Liability						
Cross Currency Interest rate swap	6	-	108	-	June 27, 2022 to June 20, 2028		91		164	Borrowings
Overnight Index Swaps	-	2		. 3	23, to 1 20,	ober 2022 March 2024	(3)		-	Borrowings
Forward contracts	1	3	78	167	202	e 20,	10		15	Borrowings
	of Hedging Instrum	ent sed in Oth hensive	r F	Effectivene recognised profit and le		from Hedg Rese Loss		w Stat		affected in of Profit because of sification
Foreign exchange risk and Interest rate risk	162	•		-			_	NA		

As at March 31, 2021

Foreign Exchange Risk on Cash Flow Hedge	Hedging Hedging Instruments			rying ue of Iging Da truments n crores)		urity e	Changes in Fair value of Hedging Instrument (₹ in crores)	Changes in the value of Hedged Item used as a basis for recognising hedge effectiveness (₹ in crores)		Line item in Balance sheet	
	Asset	Liability	Asse	t Liability							
Cross Currency Interest rate swap	6	1	20	6 9	March 18, 2022 to June 03, 2024		2022 June 79 (10)	Borrowings	
Forward contracts	-	26	20	118	March 21, 2022 to June 03, 2024		99	50		Borrowings	
	of Hedgin Instrun recogni	nent ised in Ot ehensive		Hedge Effectiven recognised profit and (₹ in crore	d in loss	from Hed Rese Loss	ge erve to Profit	ow	Line item Statement and Loss the Reclass	of Profit because of	
Foreign exchange risk and Interest rate risk	(45)			_			-		NA		

Notes to the Reformatted Standalone Financial Information

Annexure V

As at March 31, 2020

Foreign Exchange Risk on Cash Flow Hedge	Nominal Value of Hedging Instruments (No. of Contracts)		Carrying Value of Hedging Instruments (₹ in crores)		Maturity Date	Changes in Fair value of Hedging Instrument (₹ in crores)	Changes in the value of Hedged Item used as a basis for recognising hedge effectivenes (₹in crores)	Line item in Balance sheet
	Asset	Liability	Asset	Liability				
Cross Currency Interest rate swap	9	-	2,230	-	September 25, 2020 to June 03, 2024	114	(210)	Borrowings

Cash flow Hedge	Change in the value of Hedging Instrument recognised in Other Comprehensive Income (₹ in crores)	Hedge Effectiveness recognised in profit and loss (₹ in crores)	Amount from Cash Reserve to Loss (₹ in crores)		Line item Statement and Loss the Reclass	because	in ofit of
Foreign exchange risk and Interest rate risk	(92)	-		-			NA

43 Events after reporting date

There have been no events after the reporting date that require disclosure in the reformatted financial information.

Notes to the Reformatted Standalone Financial Information

Note 44 Annexure V

44.1 - Fair value of financial instruments not measured at fair value

Set out below is a comparison, by class, of the carrying amounts and fair values of the Company 's financial instruments that are not carried at fair value in the balance sheet. This table does not include the fair values of non-financial assets and non-financial liabilities.

₹ in Crores March 31, 2022 March 31, 2021 March 31, 2020 Fair Value Carrying Valu Fair Value Fair Value Financial Assets Cash and Cash Equivalents 2.658 2,658 1,448 3,457 3.457 1,448 Bank balances Other than Cash and Cash Equivalents 1.562 1.562 3.784 3.784 3.501 3.501 Receivables i) Trade Receivables 32 32 20 20 22 22 ii) Other Receivables 96 96 46 46 Loans 74 149 75.169 65,839 68,382 55,403 54703 Investments in Government Securities 1 543 1.427 1 546 1,469 Other Financial Assets 387 387 321 536 536 321 **Total Financial Assets** 80,361 81,265 73,219 75,685 62,807 62,107 Financial Liabilities Pavables i) Trade Payables - Due to MSME 3 ii) Trade Payables - Other than MSME 80 80 53 53 38 38 iii) Other Payables 720 720 542 542 348 348 Debt Securities 13 326 12 358 7 327 13 321 12 364 7 327 Borrowings(Other than Debt Securities) 52,485 47,183 43,273 43,234 52,005 47,156 Subordinated Liabilities 3,848 3,869 4,190 4,208 4,406 4,406 Other Financial Liabilities 333 338 302 302

70,310

70,816

64,664

55,695

55,656

64,661

The Management assessed that cash and cash equivalents, bank balance other than Cash and cash equivalents, receivable, other financial assets, payables and other financial liabilities approximates their carrying amount largely due to short term maturities of these instruments.

Note 44.2 - Fair value hierarchy

Total Financial Liabilities

The fair value of the financial assets and liabilities is included at the amount at which the instrument could be exchanged in a current transaction between willing parties, other than in a forced or liquidation sale. The following methods and assumptions were used to estimate the fair values of financial assets or liabilities disclosed under level 2 category.

- i) The fair value of loans have estimated by discounting expected future cash flows using discount rate equal to the rate near to the reporting date of the comparable product.
- ii) The fair value of debt securities, borrowings other than debt securities and subordinated liabilities have estimated by discounting expected future cash flows discounting rate
- iii) Derivatives are fair valued using observable inputs / rates.
- iv) The fair value of investment in Government securities are derived from rate equal to the rate near to the reporting date of the comparable product.

The following table provides the fair value measurement hierarchy of the Company's financial assets and financial liabilities

₹ in Crores Quantitative disclosure fair value measurement hierarchy of assets as at March 31, 2022 Fair value measurement using Carrying Value Quoted price in Significant Significant active markets (Level 1) unobservable inputs inputs Assets measured at Fair value FVOCI Equity Instruments Derivative financial instruments 186 186 Assets for which fair values are disclosed 74,149 75,169 Loans Investments in Government securities 1,543 1,427 Investment Properties * 0**

There have been no transfers between different levels during the period.

* Fair value of investment property is calculated based on valuation given by external independent valuer.

^{**} Represents amount less than Rs.0.5 crores

Annexure V antitative disclosure fair value ent hierarchy of liabilitie at March 21 2022

		Fair value measurement using				
	Carrying Value	Quoted price in active markets (Level 1)	Significant observable inputs (Level 2)	Significant unobservable inputs (Level 3)		
Liabilities measured at Fair value						
Derivative financial instruments	170	-	170	-		
Liabilities for which fair values are disclosed						
Debt Securities	13,321	-	13,326	=		
Borrowings(Other than Debt Securities)	52,005	=	52,485	=		
Subordinated Liabilities	3.848	-	3,869	-		

There have been no transfers between the level 1 and level 2 during the period.

Quantitative disclosure fair value measurement hierarchy of assets as at March 31, 2021

₹ in Crores

	Fair value measurement using				
	Carrying Value	Quoted price in active markets (Level 1)	observable inputs	Significant unobservable inputs (Level 3)	
Assets measured at Fair value					
FVOCI Equity Instruments	-	=	-	=	
Derivative financial instruments	46	-	46	=	
Assets for which fair values are disclosed					
Loans	65,839	-		68,382	
Investment in Government securities	1,546	-	1,469	-	
Investment Properties *	0**	-	-	304	

There have been no transfers between different levels during the period.

* Fair value of investment property is calculated based on valuation given by external independent valuer.
** Represents amount less than Rs.0.5 crores

Quantitative disclosure fair value measurement hierarchy of liabilities as at March 31 2021

₹ in Crores

		Fair value measurement using			
	Carrying Value	Quoted price in active markets (Level 1)	Significant observable inputs (Level 2)	Significant unobservable inputs (Level 3)	
Liabilities measured at Fair value					
Derivative financial instruments	127	-	127	-	
Liabilities for which fair values are disclosed					
Debt Securities	12,358	-	12,364	-	
Borrowings(Other than Debt Securities)	47,183	=	47,156	=	
Subordinated Liabilities	4,190	-	4,208	-	

There have been no transfers between different levels during the period.

Quantitative disclosure fair value measurement hierarchy of assets as at March 31, 2020

₹ in Crores

	Fair value measurement using				
	Carrying Value	Quoted price in	Significant	Significant	
Assets measured at Fair value					
FVOCI Equity Instruments	=	=	=	-	
Derivative financial instruments	114	-	114	-	
Assets for which fair values are disclosed					
Loans	55,403	=	54,703	-	
Investment Properties *	0**	=	-	3	

There have been no transfers between different levels during the period.

and the bird of the bound of the burner of t

in Cuausa

		Fair value measurement using			
	Carrying Value	Quoted price in	Significant	Significant	
iabilities measured at Fair value					
Derivative financial instruments	=	-	-	-	
iabilities for which fair values are disclosed					
Debt Securities	7,327	-	7,327	-	
Borrowings(Other than Debt Securities)	43,273	-	43,234	-	
Subordinated Liabilities	4,406	-	4,406	-	

There have been no transfers between different levels during the period.

		As at					
Particulars	March 31, 2022	March 31, 2021	March 31, 2020				
Financial Assets							
Cash and Cash Equivalents	2,658	1,448	3,457				
Bank balances other than Cash and Cash Equivalents	1,562	3,784	3,501				
Loans	74,149	65,839	55,403				
Other Financial Assets	321	536	387				
Investments in Government Securities	1,543	1,546	-				
Financial Liabilities							
Debt Securities	13,321	12,358	7,327				
Borrowings(Other than Debt Securities)	52,005	47,183	43,273				
Subordinated Liabilities	3,848	4,190	4,406				
Other Financial liabilities	333	338	302				

^{*} Fair value of investment property is calculated based on valuation given by external independent valuer.

^{**} Represents amount less than Rs.0.5 crores

Note 45- Maturity Analysis

The table below shows an analysis of assets and liabilities analysed according to when they are expected to be recovered or settled.

Annexure V ₹ in Crores

			₹ in Crores
		Matu	rity
	Amount	Within 12 months	After 12 months
As on March 31, 2022			
Financial Assets			
Cash and Cash Equivalents	2,658	2,658	-
Bank balances Other than Cash	1,562	1,405	157
and Cash Equivalents			
Derivative financial instruments	186	76	110
Receivables			-
i) Trade Receivables	32	32	-
ii) Other Receivables	96	96	-
Loans	74,149	21,128	53,021
Investments	2,076	9	2,067
Other Financial Assets	321	76	245
Total Financial Assets	81,080	25,480	55,600
Non- Financial Assets			
Current tax assets (Net)	251	_	251
Deferred tax assets (Net)	671	_	671
Investment Property	-	_	-
Property, Plant and Equipment	240	_	240
Capital Work in Progress	23	_	23
Intangible assets under development	14	-	14
Other Intangible assets	15	_	15
Other Non-Financial Assets	69	10	59
Total Non- Financial Assets	1,283	10	1,273
Financial Liabilities	470	22	4.40
Derivative financial instruments	170	22	148
Payables	2	2	
i) Trade Payables - Due to MSME	3 80	3 80	-
ii) Trade Payables - Other than MSME iii) Other Payables	720	720	-
Debt Securities	13,321	5,982	7,339
Borrowings(Other than Debt Securities)	52,005	18,516	33,489
Subordinated Liabilities	3,848	506	3,342
Other Financial Liabilities	333	208	125
Total Financial Liabilities	70,480	26,037	44,443
	•	•	,
Non-Financial Liabilities			
Current tax liabilities	-	-	-
Provisions	118	-	118
Other Non-Financial Liabilities	58	46	12
Total Non-Financial Liabilities	176	46	130

Note 45- Maturity Analysis

(Continued)			Annexure V ₹ in Crores
(Continued)		Matur	
	Amount	Within	After
	7	12 months	12 months
As on March 31, 2021			
Financial Assets			
Cash and Cash Equivalents	1,448	1,448	-
Bank balances Other than Cash	3,784	3,784	-
and Cash Equivalents	•	·	
Derivative financial instruments	46	-	46
Receivables			
i) Trade Receivables	20	20	-
ii) Other Receivables	46	46	-
Loans	65,839	19,719	46,120
Investments	1,619	97	1,522
Other Financial Assets	536	270	266
Total Financial Assets	73,338	25,384	47,954
Non- Financial Assets			
Current tax assets (Net)	146	_	146
Deferred tax assets (Net)	764	_	764
Investment Property	-	_	-
Property, Plant and Equipment	204	-	204
Capital Work in Progress	-	-	-
Intangible assets under development	10	-	10
Intangible assets	16	-	16
Other Non-Financial Assets	70	18	52
Total Non- Financial Assets	1,210	18	1,192
Total Non- Financial Assets	1,210	10	1,192
Financial Liabilities			
Derivative financial instruments	127	-	127
Payables			
i) Trade Payables - Due to MSME	-	-	-
ii) Trade Payables - Other than MSME	53	53	-
ii) Other Payables	542	542	-
Debt Securities	12,358	6,048	6,310
Borrowings(Other than Debt Securities)	47,183	16,918	30,265
Subordinated Liabilities Other Financial Liabilities	4,190	1,020	3,170
Total Financial Liabilities	338 64,791	292 24,873	39,918
Total Fillancial Liabilities	04,791	24,673	39,918
Non-Financial Liabilities			
Current tax liabilities	42	42	-
Provisions	110	110	-
Other Non-Financial Liabilities	46	33	13
Total Non-Financial Liabilities	198	185	13

Note 45- Maturity Analysis

Note 45- Maturity Analysis	Amount	Maturity Within 12 months	Annexure V ₹ in Crores / After 12 months
As on March 31, 2020 Financial Assets		12 months	12 months
Cash and Cash Equivalents Bank balances Other than Cash and Cash Equivalents	3,457 3,501	3,457 3,148	- 353
Derivative financial instruments Receivables	114	17	97
i) Trade Receivables ii) Other Receivables	22 37	22 37	-
Loans	55,403	12,286	43,117
Investments	73	-	73
Other Financial Assets	387	130	257
Total Financial Assets	62,994	19,097	43,897
Non- Financial Assets			
Current tax assets (Net)	152	_	152
Deferred tax assets (Net)	521	_	521
Investment Property	0*	0*	-
Property, Plant and Equipment	257	=	257
Capital Work in Progress	-		
Intangible assets under development	10	-	10
Other Intangible assets Other Non-Financial Assets	17 51	- 9	17 42
Other Non-Financial Assets	51	9	42
Total Non- Financial Assets	1,008	9	999
Financial Liabilities			
Derivative financial instruments	-	-	-
Payables	-	-	-
i) Trade Payables - Due to MSME	1	1	-
ii) Trade Payables - Other than MSME	38 348	38 348	-
ii) Other Payables Debt Securities	7,327	4,101	3,226
Borrowings(Other than Debt Securities)	43,273	11,897	31,376
Subordinated Liabilities	4,406	520	3,886
Other Financial Liabilities	302	290	12
Total Financial Liabilities	55,695	17,195	38,500
Non-Financial Liabilities			
Provisions	90	90	-
Other Non-Financial Liabilities	46	26	20
Total Non-Financial Liabilities	136	116	20

Note 46 - Change in liabilities arising from financing activities

Annexure V ₹ in Crores

\(\text{iii \ \text{cit}\)					
Particulars	April 01, 2021	Cash flows	Exchange Difference	Others	March 31, 2022
Debt Securities	12,358	1,067	-	(104)	13,321
Borrowings other than debt securities	47,183	4,607	119	96	52,005
Subordinated liabilities	4,190	(328)	-	(14)	3,848
Total	63,731	5,346	119	(22)	69,174

Particulars	April 01, 2020	Cash flows	Exchange Difference	Others	March 31, 2021
Debt Securities	7,327	5,009	-	22	12,358
Borrowings other than debt securities	43,273	4,047	(133)	(4)	47,183
Subordinated liabilities	4,406	(202)	-	(14)	4,190
Total	55,006	8.854	(133)	4	63.731

Particulars	April 01, 2019	Cash flows	Exchange Difference	Others	March 31, 2020
Debt Securities	14,184	(6,688)		(169)	7,327
Borrowings other than debt securities	32,124	10,981	203	(35)	43,273
Subordinated liabilities	4,259	155	-	(8)	4,406
Total	50,567	4,448	203	(212)	55,006

⁽i) Others column represents the effect of interest accrued but not paid on borrowing, amortisation of processing fees etc (ii) Liabilities represents of Debt securities, Borrowings (other than debt securities) and Subordinated Liabilities

Note 47
Analysis of Financial Assets and Financial Liabilities by remaining contractual maturities

Annexure V

₹ in Crores

As at March 31, 2022 Particulars	Upto 1 month	1 to 3 months	3 to 6 months	6 to 12 months	1 to 3 years	3 to 5 years	More than 5 Years	₹ in Crores
Financial Assets								
Cash and Cash Equivalents	2,658	_	_			_	_	2,658
Bank Balances other than Cash and	2,030	_	_	_			-	2,038
Cash Equivalents	1,155	8	16	61	190	112	70	1,612
Derivative financial instruments	-	75	-	-	33		78	186
Receivables								
i) Trade Receivables	32	-	-	-	-	-	-	32
ii) Other Receivables	96	-	-	-	-	-	-	96
Loans	5,055	6,058	7,518	14,113	38,934	15,272	22,977	1,09,927
Investments	-	11	37	49	194	194	1,591	2,076
Other Financial Assets	15	23	29	50	127	65	73	382
Total Undiscounted financial assets	9,011	6,175	7,600	14,273	39,478	15,643	24,789	1,16,969
Financial Liabilities								
Derivative financial instruments Payables	-	5	6	11	55	59	34	170
(I) Trade Payables								
i) Total outstanding dues of micro and small enterprises	3	-	-	-	-	-	-	3
ii) Total outstanding dues of creditors								
other than micro and small enterprises	80	-	-	-	-	-	-	80
(II) Other Payables								
i) Total outstanding dues of micro and small enterprises								-
ii) Total outstanding dues of creditors other than micro and small enterprises	720	-	-	-	-	-	-	720
Debt Securities	833	1,356	1,485	2,745	6,851	1,189	-	14,459
Borrowings(Other than Debt Securities)	1,628	4,286	6,074	8,857	26,257	9,793	704	57,599
Subordinated Liabilities	3	68	241	446	1,375	675	14,370	17,178
Other Financial Liabilities	228	10	13	23	62	15	-	351
Total Undiscounted financial	3,495	5,725	7,819	12,082	34,600	11,731	15,108	90,560
Total net Undiscounted financial assets/(liabilities)	5,516	450	(219)	2,191	4,878	3,912	9,681	26,409

Note 47
Analysis of Financial Assets and Financial Liabilities by remaining contractual maturities

As at March 31, 2021 ₹ in Crores

Annexure V

As at March 31, 2021								₹ in Crores
Particulars	Upto 1 month	1 to 3 months	3 to 6 months	6 to 12 months	1 to 3 years	3 to 5 years	More than 5 Years	Total
E'								
Financial Assets	1 110							
Cash and Cash Equivalents	1,448	-	-	-	-	-	-	1,448
Bank Balances other than Cash and Cash Equivalents	963	1,022	1,367	36	130	106	114	3,738
Derivative financial instruments	-	-	-	-	-	-	46	46
Receivables								
i) Trade Receivables	20	-	-	-	-	-	-	20
ii) Other Receivables	46	-	-	-	-	-	-	46
Loans	5,029	5,388	7,047	13,474	37,597	13,267	19,717	1,01,519
Investments	-	11	37	49	194	194	1,133	1,618
Other Financial Assets	16	129	44	75	183	106	107	660
Total Undiscounted financial		4	2.42			40.400		
assets	7,522	6,550	8,495	13,634	38,104	13,673	21,117	1,09,095
Financial Liabilities								
Derivative financial instruments	-	-	-	-	-	-	127	127
Payables								
(I) Trade Payables								
i) Total outstanding dues of micro and small enterprises	-	-	-	-	-	-	-	-
ii) Total outstanding dues of creditors other than micro and small enterprises	53	-	-	-	-	-	-	53
(II) Other Payables								
i) Total outstanding dues of micro and small enterprises	-	-	-	-	-	-	-	-
ii) Total outstanding dues of creditors other than micro and small enterprises	542	-	-	-	-	-	-	542
Debt Securities	1,131	2,707	1,086	1,481	5,529	1,604	27	13,565
Borrowings(Other than Debt Securities)	1,592	3,088	7,488	7,091	25,223	6,945	1,102	52,529
Subordinated Liabilities	3	380	128	783	1,663	763	15,334	19,054
Other Financial Liabilities	408	9	120	20	98	6	-	553
Total Undiscounted financial liabilities	3,729	6,184	8,714	9,375	32,513	9,318	16,590	86,423
Total net Undiscounted financial assets/(liabilities)	3,793	366	(219)	4,259	5,591	4,355	4,527	22,672

Analysis of Financial Assets and Financial Liabilities by remaining contractual maturities

₹ in Crores

Annexure V

As at March 31, 2020 Particulars	Upto 1 month	1 to 3 months	3 to 6 months	6 to 12 months	1 to 3 years	3 to 5 years	More than 5 Years	Total
Financial Assets								
Cash and Cash Equivalents	3,044	413	-	-	-	-	-	3,457
Bank Balances other than Cash and Cash Equivalents	20	130	3,027	63	224	48	163	3,675
Derivative financial instruments	-	-	17	-	78	19	-	114
Receivables								
i) Trade Receivables	22	-	-	-		-	-	22
ii) Other Receivables	37	-	-	-		-	-	37
Loans	1,917	1,159	2,964	11,970	34,841	13,326	15,835	82,012
Investments	-	-	-	-		-	73	73
Other Financial Assets	6	6	42	75	190	98	110	527
Total Undiscounted financial assets	5,046	1,708	6,050	12,108	35,333	13,491	16,181	89,917
Financial Liabilities								
Derivative financial instruments	-	-	-	-	-	-	-	-
Payables								
(I) Trade Payables								
i) Total outstanding dues of micro and small enterprises	1	-	-	-	-	-	-	1
ii) Total outstanding dues of creditors other than micro and small enterprises	38	-	-	-	-	-	-	38
(II) Other Payables								
i) Total outstanding dues of micro and small enterprises	-	-	-	-	-	-	-	-
ii) Total outstanding dues of creditors other than micro and small enterprises	348	-	-	-	-	-	-	348
Debt Securities	308	1,901	93	2,053	3,076	548	29	8,008
Borrowings(Other than Debt Securities)	946	1,377	3,795	8,560	26,431	7,987	844	49,940
Subordinated Liabilities	114	92	146	443	1,960	1,134	2,708	6,597
Other Financial Liabilities	246	9	13	26	90	20	-	404
Total Undiscounted financial liabilities	2,001	3,379	4,047	11,082	31,557	9,689	3,581	65,336
Total net Undiscounted financial assets/(liabilities)	3,045	(1,671)	2,003	1,026	3,776	3,802	12,600	24,581

Note 48: Disclosures in connection with IND AS 116 - Leases

Annexure V

The Company has taken office premises on lease for its operations.

The Company's obligations under its leases are secured by the lessor's title to the leased assets. Generally, the Company is restricted from assigning and subleasing the leased assets and some contracts require the Company to maintain certain financial ratios. There are several lease contracts that include extension and termination options and variable lease payments, which are further discussed below.

The Company also has certain leases of machinery with lease terms of 12 months or less. The Company applies the 'short-term lease' recognition exemptions for these leases.

Set out below are the carrying amounts of lease liabilities included under financial liabilities and right to use asset included in Property, Plant and Equipment and the movements during the period:

Other Disclosures

(i) Movement in the carrying value of the Right to Use Asset

₹ in Crores

Particulars - Buildings	As on March 31, 2022	As on March 31, 2021	As on March 31, 2020
Opening Balance	77	107	-
Depreciation charge for the Period	(44)	(45)	(42)
Additions during the Period	70	15	155
Adjustment/Deletion	(3)	-	(6)
Closing Balance	100	77	107

(ii) Classification of current and non current liabilities of the lease liabilities

₹ in Crores

Particulars	As on March 31, 2022		As on March 31, 2020
Current liabilities	47	43	50
Non Current Liabilities	63	46	70
Total Lease liabilities	110	89	120

(iii) Movement in the carrying value of the Lease Liability

₹ in Crores

	As on March	As on March	As on March
Particulars	31, 2022	31, 2021	31, 2020
Opening Balance	88	120	122
Interest Expense	9	9	11
Lease Payments [Total Cash Outflow]	(54)	(50)	(48)
Short term rent concession	(1)	(6)	-
Additions during the year	70	15	41
Adjustment/Deletion	(3)	0*	(6)
Closing Balance	109	88	120

(iv) Contractual Maturities of Lease liability outstanding

₹ in Crores

Particulars	As on March 31, 2022		As on March 31, 2020
Less than one year	50	45	53
One to five Years	77	55	85
More than Five years	-	-	0
Total	127	100	138

(v) The following are the amount recognised in the Profit or Loss statement

(Rs in Crores)

	F	or the year end	ed
Particulars	As on March 31, 2022	As on March 31, 2021	As on March 31, 2020
Depreciation expense of right-of-use assets	44	45	42
Interest expense on lease liabilities Expense relating to short-term leases (included in	9	9	12
other expenses) Expense relating to leases of low-value assets	1	1	1
(included in other expenses) Variable lease payments (included in other	-	-	-
expenses)		-	-
Total amount recognised in profit or loss	54	55	55

Lease expenses relating to short term leases aggregated to Rs 1 crore (Rs 1 crore - March 31, 2021, Rs 1 crore

- March 31,2020) during the year ended March 31, 2022.

Lease liabilities are recognised at weighted average incremental borrowing rate ranging from 8% to 12%.

The Company does not face a significant liquidity risk with regard to its lease liabilities as the current assets are sufficient to meet the obligations related to the lease liabilities as and when they fall due.

The Company has several lease contracts that includes extension and termination contracts. These options are negotiated by the Management to provide flexibility in managing the leased-asset portfolio and align with Company's business needs. Management exercises significant judgement in determining whether these extension and termination are reasonably certain to be exercised.

The company has not defaulted in its lease obligations

^{*} Represents amount less than Rs.0.5 crores

RBI Disclosures

The regulatory disclosures provided in these reformatted financial information are in accordance with the requirements of the RBI's Directions, 2021 dated September 24, 2021 (wherever applicable). The corresponding figures for the previous year ended March 31, 2021 and March 31,2020 have been restated in line with this notification for comparability purposes.

49. Disclosures to be made in Notes to Accounts by originators pursuant to RBI Directions, 2021 dated September 24, 2021

				₹ in crores		
SI. N o.	Particulars	As on March 2022	31,	As on March 31, 2021	As on March 31, 2020	
1.	No of SPEs holding assets for securitisation transactions originated by the originator (only the SPVs relating to outstanding securitization exposures to be reported here)		27	30	29	
2.	Total amount of securitised assets as per books of the SPEs	3	,672	4,640	4,981	
3.	Total amount of exposures retained by the originator to comply with MRR as on the date of balance sheet					
	a) Off-balance sheet exposures					
	First lossOthers		-	-	- 476	
	b) On-balance sheet exposures		321	318 - -	376 - -	
			242	- 300	308	
4.	Amount of exposures to securitisation transactions other than MRR					
	a) Off-balance sheet exposures i) Exposure to own securitisations	1 1 1 1		- - -		
	b) On-balance sheet exposures i) Exposure to own securitisations	- - -		- - -	- - -	

Notes to the Reformatted Standalone Financial Information

Annexure V

5.	Sale consideration received for the securitised assets	,	9,640	9,530
	Gain/loss on sale on account of securitisation	Nil	Nil	Nil
6.	Form and quantum (outstanding value) of services provided by way of, liquidity support, post-securitisation asset servicing, etc.		Nil	Nil
	First Loss Credit Facility – Bank Fixed Deposit	321	319	376
	Second Loss Credit Facility – Bank Fixed Deposit	17	-	-
7.	Performance of facility provided. Please provide separately for each facility viz. Credit enhancement, liquidity support, servicing agent etc. Mention percent in bracket as of total value of facility provided.			
	First Loss Credit Facility – Bank Fixed Deposit			
	(a) Amount paid (utilised)(b) Repayment	65(20.3%)	84 (23.9%)	-
	received(replenishment) (c) Outstanding amount *Amount represents less than 0.5 crore	65 (20.3%) 0* (0.05%)	50(14.2%) 34 (9.7%)	-
8.	Average default rate of portfolios observed in the past. Please provide breakup separately for each asset class i.e. RMBS, Vehicle Loans etc	Vehicle loans - 1.4%	Vehicle loans - 1.4%	Vehicle loans - 1.4%
		Loan against Property – 0.6%	Loan against Property - 0.7%	Loan against Property - 0.7%
9.	Amount and number of additional/top up loan given on same underlying asset. Please provide breakup separately for each asset class i.e. RMBS, Vehicle Loans etc			
	Vehicle Loans No. of Additional / Top up loan Amount of Loan Loan Against Property No. of Additional / Top up loan Amount of Loan	4,468 88 1,054 275	7,351 121 1,313 378	- - -
10	Investor complaints (a) Directly/Indirectly received and; (b) Complaints outstanding	Nil Nil	Nil Nil	Nil Nil

Annexure V ₹in Crores

Note 50 A - Additional Disclosures Under Schedule III Division III

Part 1 - Ageing Analysis
A. Trade Receivables ageing schedule as on March 31, 2022

Particulars							
	Less than 6	6 Months to 1			More than 3		
	Months	Year	1-2 years	2-3 years	years	Total	
(i)Undisputed Trade receivables -considered							
good	32	0*	-	-	-	32	
(ii) Undisputed							
Trade Receivables –which have							
significant increasein credit risk	-	-	-	-	-	-	
(iii) Undisputed							
Trade Receivables -credit impaired	-	-	-	-	-	-	
(iv) Disputed Trade							
Receivables-considered good	-	-	-	-	-	-	
(v) Disputed							
Trade Receivables - which have significant							
increase in credit risk	-	-	-	-	-	-	
(vi) Disputed Trade							
Receivables – credit							
impaired	-	-	-	-	-	-	
Total	32	0*	-	-	-	32	

B. Trade Receivables ageing schedule as on March 31, 2021

Particulars		Outstanding for	following perio	ds from due date	of transaction	
	Less than 6	6 Months to 1			More than 3	
	Months	Year	1-2 years	2-3 years	years	Total
(i)Undisputed Trade receivables -considered						
good	18	2	0*	-	-	20
(ii) Undisputed						
Trade Receivables –which have						
significant increase in credit risk	-	-	-	-	-	-
(iii) Undisputed						
Trade Receivables -credit impaired	-	-	-	-	-	-
(iv) Disputed Trade						
Receivables- considered good	-	-	-	-	-	-
(v) Disputed Trade						
Receivables - which have significant increase in						
credit risk	-	-	-	-	-	-
(vi) Disputed Trade						
Receivables – credit						
impaired	-	-	-	-	-	-
Total	18	2	0*	-	-	20

C. Trade Receivables ageing schedule as on March 31, 2020

Particulars		Outstanding for	following perio	ds from due date	of transaction	
	Less than 6	6 Months to 1			More than 3	
	Months	Year	1-2 years	2-3 years	years	Total
(i)Undisputed Trade receivables -considered						
good	22	0*	0*	-	-	22
(ii) Undisputed						
Trade Receivables –which have						
significant increase in credit risk	-	-	-	-	-	-
(iii) Undisputed						
Trade Receivables –credit impaired	-	-	-	-	-	-
(iv) Disputed Trade						
Receivables- considered good	-	-	-	-	-	-
(v) Disputed Trade						
Receivables - which have significant increase in						
credit risk	-	-	-	-	-	-
(vi) Disputed Trade						
Receivables – credit						
impaired	-	-	-	-	-	-
Total	22	0*	0*	-	-	22

D. Capital work in progress aging schedule for the year ended March 31, 2022

Capital -work -in progress	Amount in CWIP for a period of					
	More than 3					
	Less than 1 year	1-2 years	2-3 years	years	Total	
Projects in Progress	23	-	-	-	23	
Projects Temporarily Suspended	-	-	-		-	

 $[\]frac{Note;}{This amount pertains to one project which is expected to be completed by December 2022 * Represents amount less than Rs.0.5 crores$

Note 50 A - Additional Disclosures Under Schedule III Division III

E. Intangible assets under development aging schedule as on March 31, 2022

E. Intangible assets under development aging	schedule as on Mar	ch 31, 2022				
Intangible assets under development	Amount in Intangible assets under development for a period of					
				More than 3		
	Less than 1 year	1-2 years	2-3 years	years	Total	
Projects in Progress	10	3	1	0*	14	
Projects Temporarily Suspended	-	-	-	-	٠	

	To be completed in					
Name of the Project	Less than 1 year	1-2 years	2-3 years	More than 3 years		
New Loan Origination system -VF -Gallop	9	-	-	-		
Loan Origination system -Enhancements -Leap	1	-	-	-		
Dealer Portal -Dealer plus	1	-	-	-		
Dedupe system upgrade -Prime360	1	-	-	-		
Procure to Pay System- BAZ	0*	-	-	-		
Analytical Tool for Business Decision Making -						
Analytics BDM	0*	-	-	-		
Other Projects	2	-	-	-		
Total	14	-	-	-		

F. Intangible assets under development aging schedule as on March 31, 2021

r. Intangible assets under development agn	ig schedule as on Mai	CH 31, 2021				
Intangible assets under development	Amount	Amount in Intangible assets under development for a period of				
	More than 3					
	Less than 1 year	1-2 years	2-3 years	years	Total	
Projects in Progress	5	3	2	-	10	
Projects Temporarily Suspended	-	-	-	-	-	

	To be completed in					
Name of the Project	Less than 1 year	1-2 years	2-3 years	More than 3 years		
New Loan Origination system -VF -Gallop	-	2	-	-		
Loan Origination system -Enhancements -Leap	5		-	-		
Dealer Portal -Dealer plus	-	0*	-	-		
Loan Management System - Finnone	-	2	-	-		
Analytical Tool for Business Decision Making -						
Analytics BDM	-	0*	-	-		
Other Projects	1		-	-		
Total	6	4	-	-		

G. Intangible assets under development aging schedule as on March 31, 2020

Intangible assets under development	Amount	Amount in Intangible assets under development for a period of				
				More than 3		
	Less than 1 year	1-2 years	2-3 years	years	Total	
Projects in Progress	7	3		0*	10	
Projects Temporarily Suspended	-	-	-	-	-	

	To be completed in				
Name of the Project	Less than 1 year	1-2 years	2-3 years	More than 3 years	
New Loan Origination system -VF -Gallop	-	-	-	-	
Loan Origination system -Enhancements -Leap	-	6	-	-	
Dealer Portal -Dealer plus	-	-	1	-	
Loan Management System - Finnone	-	-	1	-	
Analytical Tool for Business Decision Making -					
Analytics BDM	-	-	0*	-	
Other Projects	2	-	-	-	
Total	2	6	2	-	

H.Trade Payables ageing schedule as on March 31, 2022

Particulars	Outstanding for following periods from due date of Transaction						
				More than 3			
	Less than 1 year	1-2 years	2-3 years	years	Total		
(i)MSME	3	-	-	-	3		
(ii)Others	80	0*	-	-	80		
(iii) Disputed dues - MSME	-	-	-	-	-		
(iv) Disputed dues - Others	-	-	-	-	-		
Total	83	-	-	-	83		

I.Trade Payables ageing schedule as on March 31, 2021

Particulars	Outstanding for following periods from due date of Transaction						
	Less than 1 year	1-2 years	2-3 years	More than 3 years	Total		
(i)MSME	-	-	-	-	-		
(ii)Others	52	0*	0*		52		
(iii) Disputed dues - MSME	-	-	-	-	-		
(iv) Disputed dues - Others	-	1	-	-	1		
Total	52	1	-	-	53		

J.Trade Payables ageing schedule as on March 31, 2020

Particulars	Outstanding for following periods from due date of Transaction						
				More than 3			
	Less than 1 year	1-2 years	2-3 years	years	Total		
(i)MSME	1	-	-	-	1		
(ii)Others	37	1	-	-	38		
(iii) Disputed dues - MSME	-	-	-	-	-		
(iv) Disputed dues - Others	-	-	-	-	-		
Total	38	1	-	-	39		

^{*} Represents amount less than Rs.0.5 crores

Annexure V ₹in Crores Annexure V ₹in Crores

Notes to the Reformatted Standalone Financial Information

Annexure V

Part - II - Other Disclosures

No proceedings have been initiated on or are pending against the group for holding benami property under the Benami Transactions (Prohibition) Act, 1988 (45 of 1988) and Rules made thereunder.

The Company has not been declared wilful defaulter by any bank or financial institution or government or any government authority.

As per the inforamation availabile with the company, Company has no transactions with the companies struck off under section 248 of the Companies Act, 2013 or section 560 of Companies Act, 1956.

There has been no charges or satisfaction yet to be registered with ROC beyond the statutory period.

The Company being an non-banking finance company, as part of its normal business, grants loans and advances to its customers, other entities and persons ensuring adherence to all regulatory requirements. Further, the company has also borrowed funds from banks, financial institutions in compliance with regulatory requirements in the ordinary course of business

Other than the transactions described above, no funds have been advanced or loaned or invested (either from borrowed funds or share premium or any other sources or kind of funds) by the Company to or in any other persons or entities, including foreign entities ("Intermediaries") with the understanding, whether recorded in writing or otherwise, that the Intermediary shall lend or invest in party identified by or on behalf of the Company (Ultimate Beneficiaries). The Company has also not received any fund from any parties (Funding Party) with the understanding that the Company shall whether, directly or indirectly lend or invest in other persons or entities identified by or on behalf of the Funding Party ("Ultimate Beneficiaries") or provide any guarantee, security or the like on behalf of the Ultimate Beneficiaries

Company has not traded or invested in Crypto currency or Virtual Currency.

Annexure V

50 -B Disclosure Pursuant to Reserve Bank of India Notification DNBS.193DG (VL) - 2007 dated February 22, 2007:

			₹ in crores
SI.	Particulars	Amount Outstanding	Amount Overdue
No.		as at March 31,	2022
(1)	<u>Liabilities:</u> Loans and Advances availed by the NBFC inclusive of interest accrued thereon but not paid:		
(a)	Debentures - Secured	10,530	
	- Unsecured (other than falling within the meaning of public deposits)	2,544	-
(b)	- Perpetual Debt Instrument Deferred Credits	1,329	-
(c) (d)	Term Loans Inter-Corporate Loans and Borrowings	50,850	-
(e)	Commercial Paper	2,766	-
	Other Loans	1,155	-
	(Represents Working Capital Demand Loans and Cash Credit from Banks along with Interest Accrued but Not Due on above)		
SI.	Particulars	Amount Outstanding	Amount Overdue
No.		as at March 31,	2021
(1) (a)	Liabilities: Loans and Advances availed by the NBFC inclusive of interest accrued thereon but not paid: Debentures	0.242	
	- Secured - Unsecured	9,343 2,701	-
	(other than falling within the meaning of public deposits) - Perpetual Debt Instrument	1,489	-
(b) (c)	Deferred Credits Term Loans	45,526	-
(d) (e)	Inter-Corporate Loans and Borrowings Commercial Paper Other Loans	- 3,015 1,657	- - -
	(Represents Working Capital Demand Loans & Cash Credit from Banks along with Interest Accrued but Not Due on above)		

Annexure V

₹ in crores

		1	t iii crores
		Amount	Amount
SI.	_ Particulars	Outstanding	Overdue
No.		as at March 31,	2020
	<u>Liabilities:</u>		
(1)	Loans and Advances availed by the NBFC inclusive of interest accrued thereon but not paid:		
(a)	Debentures		
	- Secured	5,744	-
	- Unsecured	2,909	-
	(other than falling within the meaning of public deposits)		
	- Perpetual Debt Instrument	1,496	-
(b)	Deferred Credits	-	-
(c)	Term Loans	41,818	-
(d)	Inter-Corporate Loans and Borrowings	-	-
(e)	Commercial Paper	1,583	-
	Other Loans	1,456	-
	(Represents Working Capital Demand Loans & Cash Credit from Banks along with Interest Accrued but Not Due on above)		

S.no	Particulars	Amount Outstanding as at 31-Mar-22	Amount Outstanding as at 31-Mar-21	Amount Outstanding as at 31-Mar-20
2	Break-up of Loans and Advances including Bills Receivables [other than those included in (3) below]:	31-Mar-22	31-Mar-21	31-Mar-20
	(including interest accrued)			
(a)	Secured	21,048	16,800	13,188
(b)	Unsecured	1,320	371	210
3	Break up of Leased Assets and Stock on Hire and Other Assets counting towards AFC activities			
(i)	Lease Assets including Lease Rentals Accrued and Due:	-	-	-
(ii)	Stock on Hire including Hire Charges under Sundry Debtors:			
	(a) Assets on hire	-	-	-
	(b) Repossessed assets	-	-	-
(iii)	Other Loans counting towards AFC Activities			
	(a) Loans where assets have been repossessed(Net)	-	-	-

Notes to the Reformatted Standalone Financial Information

Annexure V

	(b) Loans other than (a) above	51,781	48,668	42,005
4	Break-up of Investments (net of provision for diminution in value):			
I (i)	Current Investments: Quoted: Shares: (a) Equity	_		_
(1)	(b) Preference	-	-	-
(ii)	Debentures and Bonds	-	-	-
(iii)	Units of Mutual Funds	-	-	-
(iv)	Government Securities (Net of amortisation)	-	-	-
(v)	Others	-	-	-
II	Unquoted:			
(i)	Shares: (a) Equity	-	-	-
	(b) Preference	-	-	-
(ii)	Debentures and Bonds	-	-	-
(iii)	Units of Mutual Funds	-	-	-
(iv)	Government Securities	-	-	-
ı	Long-term Investments: Quoted:			
(i)	Shares:(a) Equity	-	-	-
	(b) Preference	-	-	-
(ii)	Debentures and Bonds	-	-	-
(iii)	Units of Mutual Funds	-	-	-
(iv)	Government Securities (Net of amortisation)	-	-	-
(v)	Others	-	-	
II (i)	Unquoted: Shares:			
	(a) Equity (Net of Provision for Diminution in Value of Investment)	533	73	73
(ii)	(b) Preference Debentures and Bonds	 -	-	- -
(iii)	Units of Mutual Funds	-	-	-
(iv) (v)	Government Securities Others Investment in Pass Through Certificates	1,543 -	1,546 -	-

Notes to the Reformatted Standalone Financial Information

Annexure V

	Investment property	0*	0*	0*	
	*Amount represents less than ₹				
	0.5 crore				

(5)	Borrower Group-wise Classification of Assets Financed as in (2) and (3) above						
	Category	Amount (Net of provision for performing assets)					
		Secured	Unsecured	Total			
	As at March 31, 2022						
1.	Related Parties # (a) Subsidiaries (b) Companies in the same	-	5	5			
	Group (c) Other Related Parties	-	-	-			
2.	Other than Related Parties	72,829	1,313	74,142			
	Total	72,829	1,320	74,149			
	As at March 31, 2021						
1.	Related Parties # (a) Subsidiaries (b) Companies in the same Group (c) Other Related Parties	-	3	3			
2.	Other than Related Parties	65,469	367	65,836			
	Total	65,469	370	65,839			
	As at March 31, 2020						
1.	Related Parties # (a) Subsidiaries (b) Companies in the same	-	7	7			
	Group (c) Other Related Parties	-	3 -	3 -			
2.	Other than Related Parties	55,193	200	55,392			
	Total	55,193	210	55,403			

^{*} Represents amounts less than ₹ 0.5 crores # Related Parties are as identified in Note 37 above.

(6)	Investor Group-wise Classification of all Investments (Current and Long Term) in Shares and Securities (both Quoted and Unquoted):						
	Category	Market value / Break - up Value or Fair Value or Net Asset Value	Book Value (Net of Provisioning)				
	As at March 31, 2022						
1.	Related Parties #						
(a)	Subsidiaries	65	65				
(b)	Joint Ventures	450	450				
(c)	Companies in the Same Group	-	-				
(d)	Other Related Parties	18	18				
2.	Other than Related Parties	1,426	1,543				
	Total	1,959	2,076				
	As at March 31, 2021						
1.	Related Parties #						
(a)	Subsidiaries	65	65				
(b)	Companies in the Same Group	-	-				
(c)	Other Related Parties	8	8				
2.	Other than Related Parties	1,546	1,546				
	Total	1,619	1,619				
	As at March 31, 2020						
1.	Related Parties #						
(a)	Subsidiaries	65	6,5				
(b)	Companies in the Same Group	-	-				
(c)	Other Related Parties	8	8				
2.	Other than Related Parties	0*	0*				
	Total	73	73				

^{*} Represents amounts less than ₹ 0.5 crores

[#]Related Parties are as identified in Note 37 above.

7	Other Information	Amount Outstanding as at				
7	Other Information	March 31, 2022	March 31, 2021	March 31, 2020		
(i)	Gross Non-Performing Assets					
	a) With Related Parties #	-	-	-		
	b) With Others	5,212	2,705	2,163		
(ii)	Net Non-Performing Assets					
	a) With Related Parties #	-	-	-		
	b) With Others	3,630	1,508	1,265		
(iii)	Assets Acquired in Satisfaction of Debt					
	a) With Related Parties #	-	-	-		
	b) With Others	-	-	-		

^{*} Represents amounts less than ₹ 0.5 crores

[#]Related Parties are as identified in Note 37 above.

Annexure V

51A. Disclosure Pursuant to Reserve Bank of India Notification RBI/2014-15/299 DNBR (PD) CC.No.002/03.10.001/2014-15 dated November 10, 2014:

i. Capital Adequacy Ratio

₹ in crores

	As at	As at	As at	
Particulars	March 31, 2022	March 31, 2021	March 31, 2020	
Tier I Capital	11,799	9,390	8,055	
Tier II Capital	2,237	2,440	2,850	
Total Capital	14,036	11,830	10,905	
Total Risk Weighted Assets	71,537	61,932	52,728	
Capital Ratios				
Tier I Capital as a Percentage of Total Risk Weighted Assets (%)	16.49%	15.16%	15.28%	
Tier II Capital as a Percentage of Total Risk Weighted Assets (%)	3.13%	3.94%	5.41%	
Total (%)	19.62%	19.10%	20.69%	
Amount of Subordinated Debt raised as Tier – II capital during the year	350	-	400	
Amount raised by issue of Perpetual Debt instruments during the year	195	145	50	

ii)Investments

				As at	As at	As at
		Particula	rs	March 31, 2022	March 31, 2021	March 31, 2020
1		Value of	Investments			
		Gross Valu	ue of Investments			
	(i)	(a)	In India	2,077	1,620	74
		(b)	Outside India	-	-	-
		Provisions	for Depreciation			
	(ii)	(a)	In India	(1)	(1)	(1)
	(b) Outside India		-	-	-	
		Net Value of Investments				
	(iii)	(a)	In India	2,076	1,619	73
		(b)	Outside India	-	-	-
	Movemo depreci		provisions held towards evestments.			
	(i)	Opening b	alance	1	1	1
2	(ii)	Add: Prov	isions made during the year	-	-	-
	(iii)	Less: Rev	ersal of provision during the year	-	-	-
	(iv)	Closing ba	lance	1	1	1

iii) Asset Liability Management Maturity pattern of certain items of assets and liabilities

As at March 31, 2022

Annexure V

₹ in Crores

s at March 31, 2022						t in Crores					
Particulars	1-7 days	8-14 days	15-30 days	1 to 2 months	2 to 3 months	3 to 6 months	6 to 12 months	1 to 3 years	3 to 5 years	More than 5 Years	Total
1 t - 1.11tst											
Liabilities											
Borrowing from Banks	1,032	63	345	876	2,919	5,406	7,752	23,694	9,159	580	51,826
Market Borrowings	0*	13	820	60	1,227	1,615	2,754	6,887	1,138	2,655	17,169
											-
Total	1,032	76	1,165	936	4,146	7,021	10,506	30,581	10,297	3,235	68,995
A											
Assets											
Advances (Net of Provision for Non Performing Assets)	478	224	1,069	1,745	1,592	6,276	9,743	26,980	12,213	13,829	74,149
Investment (Net of Provision for Diminution in Value of Investments)	-	-	-	-	6	3	-	-	-	2,067	2,076
Total	478	224	1,069	1,745	1,598	6,279	9,743	26,980	12,213	15,896	76,225

₹in Crores As at March 31, 2021 **Particulars** 1 to 2 2 to 3 6 to 12 More than 5 1-7 days 8-14 days 15-30 days 3 to 6 months 1 to 3 years 3 to 5 years Total Years months months months Liabilities 63 820 910 1,838 6,787 5,990 22,753 6,523 948 47,122 Borrowing from Banks 490 Market Borrowings 627 504 1,370 1,655 1,091 1,821 5,851 1,494 2,136 16,549 **Total** 490 690 1,324 2,280 3,493 7,878 7,811 28,604 8,017 3,084 63,671 Assets Advances (Net of Provision for Non 366 900 9,655 380 1,110 1,219 6,090 26,343 9,184 10,592 65,839 Performing Assets) Investment (Net of Provision for 11 37 49 195 194 1,133 1,619 Diminution in Value of Investments) Total 380 366 900 1,110 1,230 6,127 9,704 26,538 9,378 11,725 67,458

As at March 31, 2020 ₹ in lakhs Particulars 1 to 2 2 to 3 6 to 12 More than 5 1-7 days 8-14 days 15-30 days 3 to 6 months 1 to 3 years 3 to 5 years Total months months months Years Liabilities Borrowing from Banks 272 48 402 224 739 2,691 7,225 23,669 7,330 673 43,273 Market Borrowings 13 394 1,150 1,172 1,983 11,733 12 796 141 2,096 3,976 284 61 796 1,020 1,889 2,832 9,321 27,645 8,502 2,656 55,006 Total Assets Advances (Net of Provision for Non 102 45 294 412 55,403 288 2,300 8,845 25,521 8,786 8,810 Performing Assets) Investment (Net of Provision for 73 73 Diminution in Value of Investments) Total 102 45 294 288 412 2,300 8,845 25,521 8,786 8,883 55,476

^{*} Represents amount less than Rs.0.5 crores

Annexure V

iv. Exposure to the Real Estate Sector, both Direct and Indirect

₹ in crores

		R In Crores				
Cat	tegory	As at March 31, 2022	As at March 31, 2021	As at March 31, 2020		
Cus	rect Exposure (Net of Advances from stomers)					
(i)	Residential Mortgages -					
pro or t	nding fully secured by mortgages on residential perty that is or will be occupied by the borrower that is rented:					
	dividual housing loans upto₹ 15 lakhs - ividual housing loans more than ₹ 15 lakhs	5,069 13,745	3,116 12,968	1,713 10,415		
(ii)	Commercial Real Estate -					
est con bui ind	nding secured by mortgages on commercial real ates (office buildings, retails space, multipurpose inmercial premises, multi-family residential ldings, multi-tenanted commercial premises, ustrial or warehouse space, hotels, land quisition, development and construction etc.). - Fund Based - Non Fund based	2,709	1,577	1,441		
) Investments in Mortgage Backed curities (MBS) and other securitized posures -	-	-	-		
	Residential	-	-	-		
b.	Commercial Real Estate	-	-	-		
	direct Exposure					
Nat	nd based and non-fund based exposures on cional Housing Bank (NHB) and Housing Finance mpanies (HFCs).	-	-	-		
Tot	tal Exposure	21,523	17,661	13,569		

Note:

The above summary is prepared based on the information available with the Company.

Notes to the Reformatted Standalone Financial Information

Annexure V

v. Exposure to the Capital Market

₹ in crores

	Particulars	As at March 31, 2022	As at March 31, 2021	As at March 31, 2020
(i)	direct investment in equity shares, convertible bonds, convertible debentures and units of equity-oriented mutual funds the corpus of which is not exclusively invested in corporate debt;		-	-
(ii)	Advances against shares/bonds/debentures or other securities or on clean basis to individuals for investment in shares (including IPOs/ ESOPs), convertible bonds, convertible debentures, and units of equity-oriented mutual funds;	,	-	-
(iii)	advances for any other purposes where shares or convertible bonds or convertible debentures or units of equity oriented mutual funds are taken as primary security;		31	8
(iv)	Advances for any other purposes to the extent secured by the collateral security of shares or convertible bonds or convertible debentures or units of equity oriented mutual funds i.e. where the primary security other than shares/convertible bonds /convertible debentures / units of equity oriented mutual funds' does not fully cover the advances;		-	-
(v)	secured and unsecured advances to stockbrokers and guarantees issued on behalf of stock brokers and market makers;		-	-
(vi)	Loans sanctioned to corporates against the security of shares/bonds/ debentures or other securities or on clean basis for meeting promoter's contribution to the equity of new companies in anticipation of raising resources;	3	-	-
(vii)	bridge loans to companies against expected equity flows/issues;	· –	-	-
(viii)	all exposures to Venture Capital Funds (both registered and unregistered)	-	-	-
	Pending Disbursements	12	48	50
Tota	Il Exposure	83	79	58

vi. Other Regulator Registration

S.No	Regulator	Registration no
1	Ministry of Company Affairs	CIN: L65993TN1978PLC007576
2	Reserve Bank of India	Certificate of Registration dt. 09/06/2011 No. 07-00306

vii. Penalties levied by the above Regulators - Nil

viii. Ratings assigned by Credit Rating Agencies

	As at March 31, 2022	As at March 31, 2021	As at March 31, 2020	
Commercial paper & Non- convertible Debentures – Short Term	ICRA A1+,CRISIL A1+	ICRA A1+,CRISIL A1+	ICRA A1+,CRISIL A1+	
Working Capital Demand Loans	ICRA A1+	ICRA A1+	ICRA A1+	
Cash Credit	ICRA AA+	ICRA AA+	ICRA AA+	
Bank Term Loans	ICRA AA+	ICRA AA+	ICRA AA+	
Non-Convertible Debentures – Long term	ICRA AA+, IND AA+	ICRA AA+, IND AA+	ICRA AA+, IND AA+	
Subordinated Debt	ICRA AA+, CARE AA+, CRISIL AA+, IND AA+	ICRA AA+, CARE AA+, CRISIL AA+, IND AA+	ICRA AA+, CARE AA+, CRISIL AA+, IND AA+	
Perpetual Debt	ICRA AA, CARE AA, IND AA	ICRA AA, CARE AA, IND AA	ICRA AA, CARE AA, IND AA	

ix. Concentration of Advances

₹ in crores

			V III CI OI C3
	As at March 31, 2022	As at March 31, 2021	As at March 31, 2020
Total Advances to twenty largest borrowers	359	372	296
Percentage of Advances to twenty largest borrowers to Total Advances of the NBFC	0.47%	0.54%	0.52%

x. Concentration of Exposures

			V III CIOICS
	As at March 31, 2022	As at March 31, 2021	As at March 31, 2020
Total Exposure to twenty largest borrowers/customers	359	378	296
Percentage of Exposures to twenty largest borrowers /Customers to Total Exposure of the NBFC on borrowers/customers.	0.47%	0.54%	0.52%

Notes to the Reformatted Standalone Financial Information

Annexure V

xi. Concentration of NPAs

₹ in crores

	As at March 31, 2022	As at March 31, 2021	As at March 31, 2020
Total Exposure to top four NPA accounts		36	31

xii. Sector-wise NPAs

SI.No	Sector	Percentage of NPAs to Total Advances in that sector as on March 31, 2022	to Total Advances in	Percentage of NPAs to Total Advances in that sector as on March 31, 2020
1	Agriculture & allied activities	-	-	100%
2	MSME	-	-	-
3	Corporate borrowers	1	-	-
4	Services	-	-	-
5	Unsecured personal loans	0.12%	-	-
6	Auto loans	6.65%	3.08%	2.91%
7	Other loans	7.39%	6.51%	6.39%

Notes to the Reformatted Standalone Financial Information

Annexure V

xiii. Movement of NPAs

~			
•	ın	cro	rΔc
_	111	CI U	. ==

Part	iculars	3	31-Mar-22	31-Mar-21	31-Mar-20
(i)	Net N	PAs to Net Advances(%)	4.85%	2.25%	2.26%
(ii)	Movement of Gross NPA				
	(a)	Opening balance	2,706	2,164	1,439
	(b)	Additions during the year	4,336	1,494	1,358
	(c)	Reductions during the year	1,829	952	633
	(d)	Closing balance	5,213	2,706	2,164
(iii)	Mover	nent of Net NPA			
	(a)	Opening balance	1,508	1,266	892
	(b)	Additions during the year	3,336	852	857
	(c)	Reductions during the year	1,214	610	483
	(d)	Closing balance	3,630	1,508	1,266
(iv)	Movement of provisions for NPAs (excluding prassets)			sions on standard	
	(a)	Opening balance	1,197	898	546
	(b)	Provisions made during the year	1000	641	502
	(c)	Write-off / write-back of excess provisions	615	342	150
	(d)	Closing balance	1,582	1,197	898

Notes to the Reformatted Standalone Financial Information

Annexure V

xiv. Disclosure on Restructured Accounts

₹In crores					
Type of Restructuring	Asset classification details	Standard Advances	Sub- standard Advances	Doubtful Advances	Loss Advances
	Number of borrowers	13,702	641	-	-
Restructured loans as on April 1, 2021	Amount Outstanding	1,322	71	-	1
	Provision thereon	187	20	-	-
	Number of borrowers	37,135	16,297	-	1
Fresh Restructured during the year	Amount Outstanding	2,940	1,048	-	-
	Provision thereon	315	128	-	-
	Number of borrowers	10,477	-	1	1
Upgradations to restructured category	Amount Outstanding	554	-	-	-
	Provision thereon	55	-	-	-
Restructured loans ceases to attract	Number of borrowers	-	-	-	-
ceases to attract higher provision or additional risk weight	Amount Outstanding	-	-	-	-
at the end of year	Provision thereon	-	_	1	1
Downgrade of	Number of borrowers	-	8500	47	-
restructured accounts during the year	Amount Outstanding	-	685	9	ı
	Provision thereon	-	163	3	-
Write-off of	Number of borrowers	3,647	1,442	-	1
restructured accounts during the year	Amount Outstanding	296	95	-	-
during the year	Provision thereon	39	14	-	-
	Number of borrowers	38,912	13,388	19	-
Restructured loans as on March 31, 2022	Amount Outstanding	2,843	982	2	-
	Provision thereon	292	237	1	-

Notes to the Reformatted Standalone Financial Information

Annexure V

Type of Restructuring	Asset classification details	Standard Advances	Sub- standard Advances	Doubtful Advances	Loss Advances
	Number of borrowers	-	158	18	1
Restructured loans as on April 1, 2020	Amount Outstanding	-	24	4	-
	Provision thereon	-	7	1	-
	Number of borrowers	13,541	966	3	-
Fresh Restructured during the year	Amount Outstanding	1,310	88	0*	-
	Provision thereon	162	13	0*	-
	Number of borrowers	804	3	-	-
Upgradations to restructured category	Amount Outstanding	69	0*	-	-
	Provision thereon	9	0*	-	-
Restructured loans ceases to attract higher	Number of borrowers	-	-	-	-
provision or additional risk weight at the end	Amount Outstanding	-	-	-	-
of year	Provision thereon	-	-	-	-
Downgrade of	Number of borrowers	-	356	7	-
restructured accounts during the year	Amount Outstanding	-	36	1	-
<i>3</i> ,	Provision thereon	-	8	0*	-
Write-off of	Number of borrowers	16	29	-	-
restructured accounts during the year	Amount Outstanding	2	5	-	-
	Provision thereon	0*	2	-	-
	Number of borrowers	13,702	641	-	-
Restructured loans as on March 31, 2021	Amount Outstanding	1,322	71	-	-
	Provision thereon	187	20	-	-

Notes to the Reformatted Standalone Financial Information

Annexure V

Type of	Asset classification	Standard	Sub- standard	Doubtful	Loss
Restructuring	details	Advances	Advances	Advances	Advances
	Number of	_		_	_
	borrowers		96		
	Amount	_	10	-	-
Restructured loans	Outstanding		10		
as on April 1, 2019	Provision thereon	-	2	-	-
as on April 1, 2015	Number of				
	borrowers	94	89	15	-
	Amount			2	
	Outstanding	15	13	3	-
Fresh Restructured		2			_
during the year	Provision thereon		3	1	
	Number of	7.4		-	-
	borrowers	71	-		
Ungradations to	Amount Outstanding	3	_	-	-
Upgradations to restructured	Outstanding		_		
category	Provision thereon	0*	_	-	-
- catego. y					
	Number of	-	_	-	-
Restructured loans	borrowers		_		
ceases to attract	Amount				
higher provision or additional risk	Outstanding	_	-	_	_
weight at the end	Outstanding				
of year	Provision thereon	-	-	-	-
•	Number of			4	
	borrowers	_	83	4	-
Downgrade of	Amount	_			_
restructured	Outstanding		13	0*	
accounts during		_			_
the year	Provision thereon		3	0*	
	Number of			_	_
	borrowers	8	15		
Write-off of	Amount	1		_	_
restructured	Outstanding		2		
accounts during	Durantaian II	0*	0*	-	_
the year	Provision thereon Number of	U*	U^_		
	Number of borrowers	-	158	18	-
	Amount		130		
Restructured loans	Outstanding	-	24	4	-
as on March 31,				_	
2020	Provision thereon	_	7	1	_

^{*} Represents amounts less than ₹ 0.5 crores

Note: Includes accounts restructured under Covid resolution framework 1.0 and 2.0

Annexure V

xv. Customer Complaints

No. Of Complaints

	Particulars	March 31, 2022	March 31, 2021	March 31, 2020
(a)	Pending as at beginning of the year	0	8	11
(b)	Received during the year	812	1,169	1331
(c)	Redressed during the year	812	1,177	1334
(d)	Pending as at end of the year	0	0	8

52. Disclosure of frauds reported during the year ended March 31, 2021 Vide DNBS. PD. CC NO. 256/ 03.10.042/ 2011-12 dated March 02, 2012

There were 107 cases (March 31, 2021, March 31, 2020 - 66 cases, 115 Cases) of frauds amounting to ₹ 8 crores (March 31, 2021 - ₹7 crores, March 31,2020 - ₹7 crores) reported during the year. The Company has recovered an amount of ₹1 crores (March 31, 2021 - ₹ 0* crores, March 31,2020 - ₹ 0* crores). The un-recovered amounts are either pending settlement with the insurance companies or have been fully provided/ written off.

53. Disclosure of Comparison of provision as per IRAC norms and ECL pursuant to RBI circular, vide DNBS.PD.CC.No.109/22.10.106/2019-20 dated March 13, 2020.

March 31, 2022

Asset classification as per RBI Norms	Asset classification as per Ind AS 109	Gross carrying amount as per Ind AS ⁽²⁾	Loss allowance (provision) as required under Ind AS 109	Net carrying amount	Provisions required as per IRACP norms	Difference between Ind AS 109 provisions and IRACP norms
(1)	(2)	(3)	(4)	(5)=(3)- (4)	(6)	(7) = (4)- (6)
Performing Assets						
Standard	Stage 1	67,059	330	66,729	256	74
Substandard	Stage 1	258	13	245	24	(11)
Doubtful - upto 1 year	Stage 1	1	0*	1	0*	0*
Standard	Stage 2	4,207	417	3,790	353	64
Substandard	Stage 2	1,604	242	1,362	150	92
Doubtful -	Stage 2					
upto 1 year		5	1	4	1	0*
1 - 3 years	Stage 2	1	0*	1	0*	0*

^{*} Represents amounts less than ₹ 0.5 crores

Notes to the Reformatted Standalone Financial Information

Annexure V

Non						
Performing						
Assets (NPA)						
Substandard	Stage 3	1,814	619	1,195	177	442
Substantaara	otage 3	1,011	019	1,133	1,,	112
Doubtful -		715	300	415	128	172
upto 1 year	Stage 3					
1 - 3 years	Stage 3	543	235	308	131	104
More than 3		259	163	96	107	56
years	Stage 3					
Loss	Stage 3	11	9	2	7	2
Subtotal for		3,342	1,326	2,016	550	776
NPA						
Other items						
Other items such as						
guarantees,						
loan	Stage 1	1,486	1	1,485	_	1
commitment	Stage 1	1,100		1,103		
etc., which are						
in the scope of						
Ind AS 109 but						
not covered	Stage 2	-	-	-	-	-
under Income						
Recognition,						
Asset						
Classification and						
Provisioning						
(IRACP)						
norms	Stage 3					
	Stage 3	1,486	1	1,485		1
Subtotal		1,700	•	1,405		•
Jubiotai						
Total	Stage 1	68,804	344	68,460	280	64
	Stage 2	5,817	660	5,157	504	156
	Stage 3	3,342	1,326	2,016	550	776
	Total	77,964	2,330	75,634	1,333	997

Notes to the Reformatted Standalone Financial Information

Annexure V

March -2021

Asset classification as per RBI Norms	Asset classification as per Ind AS 109	Gross carrying amount as per Ind AS	Loss allowance (provision) as required under Ind AS 109	Net carrying amount	Provisions required as per IRACP norms	Difference between Ind AS 109 provisions and IRACP norms
(1)	(2)	(3)	(4)	(5)=(3)- (4)	(6)	(7) = (4)- (6)
Performing Assets						
Standard	Stage 1	61,348	537	60,811	229	308
	Stage 2	4,231	710	3,521	382	328
Non Performing Assets (NPA) Substandard	Stage 3	1,358	470	888	131	339
Sabstandara	otage 3	1,330	170	000	131	333
Doubtful - upto 1 year	Stage 3	575	258	317	100	158
1 - 3 years	Stage 3	462	264	198	139	125
More than 3 years	Stage 3	276	174	102	154	20
Loss	Stage 3	33	31	2	29	2
Subtotal for NPA	Stuge 3	2,704	1,197	1,507	553	644
Other items such as guarantees, loan	Stage 1	1,242	1	1,241	-	1
commitment etc., which are in the scope of Ind AS 109 but not covered	Stage 2	-	-	-	-	-
under Income Recognition, Asset Classification and Provisioning (IRACP)		-	-	-	-	-
norms	Stage 3					
Subtotal		1,242	1	1,241	-	1
Total	Stage 1	62,590	538	62,052	229	309
	Stage 2	4,231	710	3,521	382	328
	Stage 3	2,704	1,197	1,507	553	644
	Total	69,525	2,445	67,080	1,164	1,281

March 31, 2020

Notes to the Reformatted Standalone Financial Information

Annexure V

Asset classification as per RBI Norms	Asset classification as per Ind AS 109	Gross carrying amount as per Ind AS ⁽²⁾	Loss allowance (provision) as required under Ind AS 109	Net carrying amount	Provisions required as per IRACP norms	Difference between Ind AS 109 provisions and IRACP norms
(1)	(2)	(3)	(4)	(5)=(3)- (4)	(6)	(7) = (4)- (6)
Performing Assets				-		
Standard	Stage 1	52,742	391	52,351	353	38
Substandard	Stage 1	-	-	-	-	-
Doubtful - upto 1 year	Stage 1	-	-	-	-	-
Standard	Stage 2	2,021	233	1,787	89	144
Substandard	Stage 2	-	-	-	-	-
Doubtful - upto 1 year	Stage 2	1	-	1	-	-
1 - 3 years	Stage 2	-	-	-	-	-
Non Performing Assets (NPA)						
Substandard	Stage 3	1,172	430	742	117	313
Doubtful - upto 1 year	Stage 3	370	158	212	85	73
1 - 3 years	Stage 3	384	177	207	142	34
More than 3 years	Stage 3	209	106	103	120	(14)
Loss	Stage 3	28	28	0	28	0
Subtotal for NPA	July 5	2,163	898	1,265	492	406
Other items such as guarantees, loan	Stage 1	845	1	844	-	1
commitment etc., which are in the scope of Ind AS 109 but not covered	Stage 2	-	-	-	-	-
under Income Recognition, Asset Classification and Provisioning (IRACP) norms	Stage 3	-	-	-	-	-
Subtotal						

Notes to the Reformatted Standalone Financial Information

Annexure V

		845	1	844	-	1
Total	Stage 1	53,587	393	53,195	353	40
	Stage 2	2,021	233	1,787	89	144
	Stage 3	2,163	898	1,265	492	406
	Total	57,771	1,524	56,247	934	590

^{*} Represents amounts less than ₹ 0.5 crores

- 1) As required by the RBI Notification dated March 13, 2020, the Company has complied with the requirements of Ind AS and the Guidelines and Policies approved by the Board in recognition of impairment of financial instruments. The overall impairment provision made under Ind AS is higher than the prudential floor (including the provision requirement specified in the notification referred to in Note 9 of this statement) prescribed by RBI
- 2) Gross carrying amount as per Ind AS represents gross exposures inclusive of securitisation balances transferred by the Company but will not qualify for de-recognition and interest income on Stage III assets which will not form part of Provisions required as per IRACP norms

54. Disclosure on Moratorium – Covid 19 Regulatory package – Asset Classification and provisioning for the year ended March 31, 2022 in pursuant to the Notification Vide: DOR.No.BP.BC.63/21.04.048/2019-20 dated April 17, 2020.

Particulars	March 31, 2022	March 31, 2021	March 31, 2020
Amount in SMA/overdue categories as of February 29, 2020	Nil	13,202	13,202
Respective amounts in SMA/overdue categories, where the moratorium/deferment was extended, in terms of paragraph 2 and 3 (as of February 29, 2020)	Nil	11,677	11,733
Respective amount where asset classification benefits is extended (net of accounts which have moved out of SMA/overdue category during the moratorium period)*	Nil	Nil	1,017
Provisions made during the period (As per para 4, Applicable to NBFC's covered under Ind AS)**	Nil	Nil	124
Provisions adjusted against slippages in terms of paragraph 6 of the circular	Nil	Nil	_
Residual provision	Nil	Nil	124

^{*}there are nil accounts where asset classification benefit has been extended as on March 31, 2021. Post the moratorium period, the movement of aging has been at actuals.

^{**} The above provision does not include management overlay provision of Rs 20 crores as of March 31, 2020.

Disclosure on one – time restructuring for the year ended March 31, 2021 pursuant to RBI notification RBI/2020- 21/16/DOR.NO.BP.BC/3/21.04.048/2020-21 dated August 6,2020.

Type of	No. of	Exposure to	Of (B)	Additional	Increase in
borrower	accounts	account	aggregate	funding	provisions on
	where	mentioned in	amount of	sanction, if any,	account of
	resolution	(A) before	debt that	including	implementation
	plan has	implementation	was	between	of the
	been	of the plan (B)	converted	invocation of	resolution plan
	implemented	- Rs in crores	into other	the plan and	- Rs in crores
	under this		securities	implementation	
	window (A)				
Personal	1,504	281	-	-	19
Loans					
Corporate	-	-	-	-	-
persons #					
Of which	-	-	-	-	-
MSME					
Others	-	-	-	-	-
Total	1,504	281	-	-	19

[#] As defined in section 3(7) of Insolvency and Bankruptcy Code 2016.

b) enterprises (MSME) sector – Restructuring of advances having exposure less than or equal to Rs. 25 crores)

Type of borrower	No. of accounts where	Exposure to account
	resolution plan has been	mentioned in (A) before
	implemented under this	implementation of the
	window (A)	plan (B) Rs in crores
MSMEs	12,610	1,182

Exposure means principal outstanding and overdues.

55. Disclosures pursuant to RBI Notification - RBI/2020-21116 DOR No.BP.13C/3121 .C4,048/2020-21 dated 6 August 2020 and Notification RBI/2021-2022/31 dated May 5,2021

Type of	Exposure to	Of (A)	Of (A)	Of (A) amount	Exposure to
borrower	accounts	aggregate	amount	paid by the	accounts
	classified as	debt that	written	borrowers	classified as
	standard	slipped during	off during	_	standard
	consequent to	the year	the year	year	consequent to
	implementation				implementation
	of resolution				of resolution
	plan- Position				plan- Position
	as at March				as at March
	31,2021 (A)				31,2022
Personal	340	34	1	7	299
Loans					
Corporate	-	-	-	-	-
persons #					
Of which	-	-	-	-	-
MSME		_		_	_
Others*	4,431	717	104	1,104	2,505
Total	4,771	751	105	1,111	2,804

[#] As defined in Section 3(7) of the Insolvency and Bankruptcy Code. 2016

56.1 Liquidity Risk

Public disclosure on liquidity risk -March 31, 2022

(i) Funding concentration based on significant counterparty (both deposits and borrowings)

Sr. No.	No. of Significant	Amount	% of Total	% of Total
	Counterparties	(Rs. In crores)	Deposits	Liabilities
1	15	47,946	NA	67.8%

(ii) <u>Top 20 large deposits (amount in Rs. Crore and % of total deposits)</u> Not Applicable

(iii) Top 10 borrowings (amount in Rs. Crore and % of total borrowings)

Amount (Rs. In crores)	% of Total Borrowings
19,148	27.8%

(iv) Funding concentration based on significant instrument / product

Sr. No.	Name of the instrument / product	Amount	%of Total
		(Rs. In crores)	Liabilities
1	Rupee Term Loans	44,550	63.0%
2	NCDs (including PDI & Sub Debt)	13,586	19.2%

^{*} Others consists of Vehicle finance and loan against property

Notes to the Reformatted Standalone Financial Information

Annexure V

	TOTAL	68,792	97.4%
7	Rupee Denominated Bonds	400	0.6%
6	FCNR (B) Loans	615	0.9%
5	Securitisation	3,431	4.9%
4	ECB Loans	3,410	4.8%
3	CPs	2,800	4.0%

(v) Stock Ratios:

(a) Commercial papers as a % of total public funds, total liabilities and total assets :

Commercial Papers as a % of total public funds	4.1%
Commercial Papers as a % of total liabilities	4.0%
Commercial Papers as a % of total assets	3.4%

(b) Non-convertible debentures (original maturity of less than one year) as a % of total public funds, total liabilities and total assets –

Not Applicable. Non-convertible debentures of original maturity of less than one year have not been issued

(c) Other short-term liabilities, if any as a % of total public funds, total liabilities and total assets :

Other Short-term liabilities as a % of total public funds	1.6%
Other Short-term liabilities as a % of total liabilities	1.5%
Other Short-term liabilities as a % of total assets	1.3%

(vi) Institutional set-up for liquidity risk management:

Liquidity risk is defined as the risk that the Company will encounter difficulty in meeting obligations associated with financial liabilities that are settled by delivering cash or another financial asset. Liquidity risk arises because of the possibility that the Company might be unable to meet its payment obligations when they fall due as a result of mismatches in the timing of the cash flows under both normal and stress circumstances. Such scenarios could occur when funding needed for illiquid asset positions is not available to the Company on acceptable terms. To limit this risk, management has arranged for diversified funding sources and adopted a policy of availing funding in line with the tenor and repayment pattern of its receivables and monitors future cash flows and liquidity on a daily basis. The Company has developed internal control processes and contingency plans for managing liquidity risk. This incorporates an assessment of expected cash flows and the availability of unencumbered receivables which could be used to secure funding by way of assignment if required. The Company also has lines of credit that it can access to meet liquidity needs. These are reviewed by the Asset Liability Committee (ALCO) on a monthly basis. The ALCO provides strategic direction and guidance on liquidity risk management. A sub-committee of the ALCO, comprising members from the Treasury and Risk functions, monitor liquidity risks on a weekly basis and decisions are taken on the funding plan and levels of investible surplus, from the ALM perspective. This sets the boundaries for daily cash flow management.

Notes:

- 1) A "Significant Counterparty" is defined as a single counterparty or group of connected or affiliated counterparties accounting in aggregate for more than 1% of total liabilities.
- 2) A "significant instrument/product" is defined as a single instrument/product of group of similar instruments/products which in aggregate amount to more than 1% of the total liabilities.
- 3) Total Borrowing has been computed as Gross Total Debt basis extant regulatory ALM guidelines.

Notes to the Reformatted Standalone Financial Information

Annexure V

- 4) Total Liabilities has been computed as Total Assets less Equity share capital less Reserve & Surplus and computed basis extant regulatory ALM guidelines.
- 5) Commercial Paper for stock ratio is the Gross outstanding (i.e. Maturity amount).
- 6) Other Short-term Liabilities represents liabilities other than borrowings which are payable within one year ,basis extant regulatory ALM guidelines.
- 7) Public Funds = Total Borrowings as computed above.

Refer Note No 47 for the summary of maturity profile of undiscounted cash flows of the Company's financial assets and financial liabilities as at reporting period.

56.2 Liquidity Coverage Ratio

The Liquidity Coverage Ratio (LCR) is a key compliance requirement for a resilient and stable financial sector. Its objective is the promotion of short-term resilience of the liquidity risk profile of financial institutions by ensuring that it has sufficient High Quality Liquid Assets (HQLA) to survive a significant stress scenario lasting for one month. The Liquidity Coverage Ratio is expected to improve the financial sector's ability to absorb shocks arising from financial and economic stress, whatever the source, thus reducing the risk of spill over from the financial sector to the real economy.

Liquidity Management of the company is supervised by the Asset Liability Committee. The management is of the view that the company has in place robust processes to monitor and manage liquidity risks and sufficient liquidity cover to meet its likely future short-term requirements.

The company has a diversified mix of borrowings with respect to the source, type of instrument, tenor and nature of security. The Asset Liability Committee constantly reviews and monitors the funding mix and ensures the optimum mix of funds based on the cash flow requirements, market conditions and keeping the interest rate view in consideration. Additionally, the Company has lines of credit that it can access to meet liquidity needs.

These are reviewed by the Asset Liability Committee (ALCO) on a monthly basis. The Asset Liability Committee provides strategic direction and guidance on liquidity risk management. A sub-committee of the Asset Liability Committee, comprising members from the Treasury and Risk functions, monitor liquidity risks on a weekly basis and decisions are taken on the funding plan and levels of investible surplus, from the Asset Liability Management perspective. This sets the boundaries for daily cash flow management.

In line with RBI regulations, the cash outflows and inflows have been stressed by 115% and 75% of their respective original values for computing LCR. The key drivers on the inflow side are the expected collections from the performing assets of the company and on the outflow side the scheduled maturities. The High Quality Liquid Assets are entirely held in Government Securities which are classified as Level 1 assets with no haircut.

Notes to the Reformatted Standalone Financial Information

Annexure V

₹ in crores

	T	T	,	10163
Particulars	Q1 FY22- Avg	Q2 FY22- Avg	Q3 FY22- Avg	Q4 FY22- Avg
High Quality Liquid Assets	1,465	1,474	1,456	1,427
Cash Outflows:				
Deposits			-	-
Un-Secured wholesale funding	938	12	534	1,087
Secured wholesale funding	1,815	3,062	1,335	1,225
Additional Requirements, of which				
(i) Outflows related to derivatives exposures and other collateral requirements.	-	-	-	-
(ii) Outflows related to loss of funding on debt products	-	-	-	-
(iii) Credit and Liquidity facilities	-	-	-	-
Other Contractual funding obligations	1,960	1,799	2,192	2,466
Other Contingent funding obligations	127	132	138	147
Total Cash Outflows	4,840	5,005	4,199	4,925
Cash Inflows				
Secured Lending	-	-	-	-
Inflows from fully performing exposures	1,828	2,134	2,384	2,605
Other cash inflows	3,802	3,670	1,943	2,489
Total Cash Inflows	5,230	5,804	4,327	5,094
TOTAL HIGH QUALITY LIQUID ASSETS	1,465	1,474	1,456	1,427
TOTAL NET CASH FLOWS	1,210	1,251	1,050	1,231
LIQUIDITY COVERAGE RATIO (%)	121%	118%	139%	116%

March -2021

Particulars	Q3 FY21-Avg	Q4 FY21-Avg
High Quality Liquid Assets	1,528	1,481
Cash Outflows:		
Deposits	-	-
Un-Secured Borrowing	920	1,035
Secured Borrowing (Incl. Securitisation Payout)	897	2,786
Additional Requirements, of which		
(i) Outflows related to derivatives exposures and other collateral requirements.	-	-
(ii) Outflows related to loss of funding on debt products	-	-
(iii) Credit and Liquidity facilities	-	-
Other Contractual funding obligations	1,733	2,056
Other Contingent funding obligations	98	110
Total Cash Outflows	3,648	5,987
Cash Inflows		
Secured Lending	-	-
Inflows from fully performing exposures	2,161	2,185

Notes to the Reformatted Standalone Financial Information

Annexure V

Other cash inflows	3,618	3,225
Total Cash Inflows	5,779	5,410
TOTAL HIGH QUALITY LIQUID ASSETS	1,528	1,481
TOTAL NET CASH FLOWS	912	1,497
LIQUIDITY COVERAGE RATIO (%)	168%	99%

The LCR has been consistently maintained above 100% through the year which is well over the regulatory threshold of 60%. The company has internal risk thresholds for LCR approved by the Risk Managing Committee which is higher than the regulatory requirement. The High Quality Liquid Assets (HQLA) as on March 31,2022 is held in the form of Government Securities to meet the LCR requirements

The company has maintained LCR well above the regulatory threshold of 60% throughout the financial year. All foreign currency borrowings are fully hedged at the time of drawl of each loan. Hence there is no risk to the company on account of derivatives or collateral calls thereof or mismatch in currency.

Price Waterhouse LLP Chartered Accountants 7th and 10th Floor, Menon Eternity, 165, St. Mary's Road, Alwarpet, Chennai - 600 018

To

The Board of Directors Cholamandalam Investment and Finance Company Limited Dare House, No. 2, N.S.C. Bose Road, Parrys, Chennai - 600 001

Independent Auditor's Report on Reformatted Consolidated Financial Information in connection with the Public Offering of Secured Redeemable Non-Convertible Debentures of Cholamandalam Investment and Finance Company Limited

Dear Sirs,

- 1) We have been requested by the Management of Cholamandalam Investment and Finance Company Limited (hereinafter referred to as the "Company" or the "Issuer") via their email of February 02, 2023 (the "Request") to examine the attached Reformatted Consolidated Financial Information (defined below in paragraph 2). This report is issued in accordance with the terms of our agreement dated March 30, 2023.
- 2) We have examined the attached consolidated financial information, expressed in Indian Rupees in crores, of the Company and its subsidiaries (the Company and its subsidiaries together referred to as the "Group"), its joint venture and its associates (as applicable for respective year), comprising:
 - (a) Reformatted Consolidated Balance Sheet as at March 31, 2022, March 31, 2021 and March 31, 2020 (enclosed as Annexure I);
 - (b) Reformatted Consolidated Statement of Profit and Loss (including Other Comprehensive Income) for the years ended March 31, 2022, March 31, 2021 and March 31, 2020 (enclosed as Annexure II);
 - (c) Reformatted Consolidated Statement of Changes in Equity for the years ended March 31, 2022, March 31, 2021 and March 31, 2020 (enclosed as Annexure III);
 - (d) Reformatted Consolidated Statement of Cash Flows for the years ended March 31, 2022, March 31, 2021 and March 31, 2020 (enclosed as Annexure IV); and
 - (e) Reformatted Statement of Basis of Preparation, Significant Accounting Policies, notes to accounts and other explanatory information (enclosed as Annexure V)

(hereinafter together referred to as the "Reformatted Consolidated Financial Information"), prepared by the Management of the Company in connection with the Proposed Public Offering of Secured Redeemable Non-Convertible Debentures of the Company (the "Public Issue") in accordance with the requirements of:

- i. Section 26 of the Companies Act, 2013 (the "Act") as amended from time to time;
- ii. Regulation 28(4) read with paragraph 2.2.8 of Part A of Schedule I of the Securities and Exchange Board of India (Issue and Listing of Non- Convertible Securities) Regulations, 2021, as amended to date (the "SEBI NCS Regulations") issued by the Securities and Exchange Board of India ("SEBI"); and
- iii. the Guidance Note on Reports in Company Prospectuses (Revised 2019) (the "Guidance Note") issued by the Institute of Chartered Accountants of India ("ICAI"), as amended from time to time, to the extent applicable.

Price Waterhouse LLP Chartered Accountants 7th and 10th Floor, Menon Eternity, 165, St. Mary's Road, Alwarpet, Chennai - 600 018

The Reformatted Consolidated Financial Information has been approved through a circular resolution dated March 31, 2023 by the Debenture Committee of the Board of Directors of the Company for the purpose of inclusion in the Draft Shelf Prospectus ("Draft Shelf Prospectus") and initialled by us for identification purposes only.

Management's Responsibility for the Reformatted Consolidated Financial Information

3) The preparation of the Reformatted Consolidated Financial Information for the purpose of inclusion in the Draft Shelf Prospectus to be filed with SEBI, National Stock Exchange of India Limited, BSE Limited and the Registrar of Companies ("RoC"), Chennai in connection with the proposed Public Issue, is the responsibility of the Management of the Company. The Reformatted Consolidated Financial Information has been prepared by the Management of the Company adopting the Basis of Preparation stated in Note 2.1 to the Reformatted Consolidated Financial Information. The Management's responsibility includes designing, implementing and maintaining internal control relevant to the preparation and presentation of the Reformatted Consolidated Financial Information. The Management is also responsible for identifying and ensuring that the Company complies with the Act, SEBI NCS Regulations and the Guidance Note.

Auditor's Responsibilities

- 4) Pursuant to the Request, our responsibility is to report on whether the Reformatted Consolidated Financial Information has been prepared, in all material aspects, in accordance with the Basis of Preparation stated in Note 2.1 to the Reformatted Consolidated Financial Information. Our work was carried out considering the requirements of Section 26 of the Act, the SEBI NCS Regulations, the Guidance Note to the extent applicable, and other applicable authoritative pronouncements issued by the ICAI. Our work was performed solely to assist you in meeting your responsibilities in relation to your compliance with the Act, the SEBI NCS Regulations and the Guidance Note in connection with the Public Issue.
- 5) The Guidance Note requires that we comply with the ethical requirements of the Code of Ethics issued by the ICAI.
- 6) The Reformatted Consolidated Financial Information has been prepared by the Company's Management from audited Consolidated Ind AS financial statements of the Group and its associates and joint venture (as applicable for respective year) as at and for the years ended March 31, 2022, March 31, 2021 and March 31, 2020 prepared in accordance with the Indian Accounting Standards ("Ind AS") as prescribed under Section 133 of the Act and other accounting principles generally accepted in India (the "Consolidated Ind AS Financial Statements"), which have been approved by the Board of Directors at their meetings held on May 05, 2022, May 07, 2021 and June 03, 2020, respectively.
- 7) For the purpose of our examination, we have relied on:
 - Auditors' report issued by us on the Consolidated Ind AS Financial Statements of the Group and its associates and joint venture as at and for the year ended March 31, 2022 as referred in Paragraph 6 above, on which we issued an unmodified opinion vide our report dated May 05, 2022; and

Price Waterhouse LLP Chartered Accountants 7th and 10th Floor, Menon Eternity, 165, St. Mary's Road, Alwarpet, Chennai - 600 018

ii) Examination Report issued by the Company's previous auditors M/s S.R. Batliboi & Associates LLP (the "Previous Auditors") on the Reformatted Consolidated Financial Information of the Group and its associates as at and for the years ended March 31, 2021 and March 31, 2020, on which they issued an unmodified opinion vide their report dated March 31, 2023. The audit for the financial years ended March 31, 2021 and March 31, 2020 was conducted by the Previous Auditors, and accordingly reliance has been placed on the Reformatted Consolidated Balance Sheet and the Reformatted Consolidated Statement of Profit and Loss (including Other Comprehensive Income), the Reformatted Consolidated Statement of Changes in Equity, the Reformatted Consolidated Statement of Cash Flows, the Summary Statement of Significant Accounting Policies, and other explanatory information (collectively, the "2021 and 2020 Reformatted Consolidated Financial Information") and examined by them for the said years, on which the Previous Auditors have issued an unmodified opinion vide their examination report dated March 31, 2023. Our opinion included in this report for the said years is based on the report submitted by the Previous Auditors. Vide their aforementioned report, the Previous Auditors have:

(A) reported that:

- (i) the 2021 and 2020 Reformatted Consolidated Financial Information have been prepared after regrouping, which is more fully described in significant accounting policies and notes to the 2021 and 2020 Reformatted Consolidated Financial Information.
- (ii) the figures of the years ended March 31, 2021 and March 31, 2020 have been regrouped (but not restated retrospectively for changes in accounting policies), wherever necessary, to conform to the classification adopted for the audited consolidated financial statements of the Group and its associates as at and for the year ended March 31, 2022 on which the current joint auditors have issued an unmodified opinion dated May 05, 2022; and

(B) opined that

- (iii) the 2021 and 2020 Reformatted Consolidated Financial Information after making regroupings / reclassifications as considered appropriate and disclosed have been prepared by the Company by taking into consideration the requirement of Section 26 of Part I of Chapter III of the Act and the Regulations.
- 8) We have not audited any consolidated financial statements of the Group and its associates and joint venture as of any date or for any period subsequent to March 31, 2022. Accordingly, we do not express any opinion on the consolidated financial position, results or cash flows of the Company as of any date or for any period subsequent to March 31, 2022.

Opinion

- 9) Based on our examination and according to the information and explanations given to us, and based on reliance placed on the Examination Report submitted by the Previous Auditors for the respective years, we report that the Reformatted Consolidated Financial Information has been prepared, in all material aspects, in accordance with the Basis of Preparation stated in Note 2.1 to the Reformatted Consolidated Financial Information.
- 10) The Reformatted Consolidated Financial Information do not reflect the effects of events that occurred subsequent to the respective dates of the reports on the audited Consolidated Ind AS Financial Statements mentioned in paragraph 6 above.

Price Waterhouse LLP Chartered Accountants 7th and 10th Floor, Menon Eternity, 165, St. Mary's Road, Alwarpet, Chennai - 600 018

- 11) This report should not in any way be construed as a re-issuance or re-dating of any of the prior audit reports issued by us or Previous Auditors on the Consolidated financial statements of the Group and its associates and joint venture.
- 12) We have no responsibility to update our report for events and circumstances occurring after the date of this report.

Emphasis of Matter

- 13) We draw attention to the following:
 - a) The Examination Report issued by the Previous Auditors on the 2021 and 2020 Reformatted Consolidated Financial Information of the Company as at and for the year ended March 31, 2021, as referred in Paragraph 6 above, included the following Emphasis of Matter paragraph/(s)s which have been reproduced below:

"We draw attention to Note 2.2 to the accompanying Consolidated Ind AS financial statements, which describes the impact of COVID-19 pandemic, and its possible consequential implications on the Company's operations and financial metrics, including the Company's estimates of impairment of loans and that such estimates may be affected by the severity and duration of the pandemic. Our opinion is not modified in respect of this matter."

Note 2.2 referred above has been reproduced as Note 2.2 to the Reformatted Consolidated Financial Information.

b) The Examination Report issued by the Previous Auditors on the 2021 and 2020 Reformatted Consolidated Financial Information of the Company as at and for the year ended March 31, 2020, as referred in Paragraph 6 above, included the following Emphasis of Matter paragraph/(s)s which have been reproduced below:

"We draw attention to Note 2.2 to the accompanying Consolidated Ind AS financial statements, which describes the impact of COVID-19 pandemic, and its possible consequential implications on the Company's operations and financial metrics, including the Company's estimates of impairment of loans and that such estimates may be affected by the severity and duration of the pandemic. Our opinion is not modified in respect of this matter."

Note 2.2 referred above has been reproduced as Note 2.2 to the Reformatted Consolidated Financial Information.

Price Waterhouse LLP Chartered Accountants 7th and 10th Floor, Menon Eternity, 165, St. Mary's Road, Alwarpet, Chennai - 600 018

Other Matter

- 14) As indicated in our audit report dated May 05, 2022 on the Consolidated Ind AS financial statements for the year ended March 31, 2022, referred in paragraph 6 above, the following Other Matters have been included:
 - a) "We did not audit the financial statements of 2 subsidiaries, whose financial statements reflect total assets of Rs 18,074.01 Lakhs as at March 31 2022, total revenue of Rs 9,638.53 lakhs, profit after tax of Rs 1,228.05 lakhs total comprehensive income (comprising of profit and other comprehensive income) of Rs 2,732 lakhs and net cash inflows amounting to Rs 838.54 lakhs for the year ended on that date, as considered in the consolidated financial statements. These financial statements have been audited by other auditors whose reports have been furnished to us by the Management, and our opinion on the consolidated financial statements insofar as it relates to the amounts and disclosures included in respect of these subsidiaries, and our report in terms of subsection (3) of Section 143 of the Act including report on Other Information insofar as it relates to these subsidiaries, is based solely on the reports of the other auditors.
 - b) The consolidated financial statements also include the Group's share of loss of Rs 538 lakhs and total comprehensive income of Rs (538) lakhs for the year ended March 31 2022 as considered in the consolidated financial statements, in respect of 3 associates and 1 joint venture respectively, whose financial statements have not been audited by us. These financial statements are unaudited and have been furnished to us by the Management, and our opinion on the consolidated financial statements insofar as it relates to the amounts and disclosures included in respect of these joint venture and associates and our report in terms of sub-section (3) of Section 143 of the Act including report on Other Information insofar as it relates to the aforesaid associates and joint venture, is based solely on such unaudited financial statements. In our opinion and according to the information and explanations given to us by the Management, these financial statements are not material to the Group.

Our opinion on the consolidated financial statements, and our report on Other Legal and Regulatory Requirements below, is not modified in respect of the above matters with respect to our reliance on the work done and the reports of the other auditors and the financial statements certified by the Management."

- 15) We draw attention to the following:
 - a) The Examination Report issued by the Previous Auditors on 2021 and 2020 Reformatted Consolidated Financial Information of the Company as at and for the year ended March 31, 2021, as referred in Paragraph 6 above, included the following Other Matter paragraph which have been reproduced below:

Price Waterhouse LLP Chartered Accountants 7th and 10th Floor, Menon Eternity, 165, St. Mary's Road, Alwarpet, Chennai - 600 018

"The Consolidated Ind AS financial statements include the Group's share of net loss of Rs. 53 lakhs for the year ended March 31, 2021, as considered in the Consolidated financial statements, in respect of two associates whose financial statements and other financial information have not been audited and whose unaudited financial statements, other unaudited financial information have been furnished to us by the Management. Our opinion, in so far as it relates to the amounts and disclosures included in respect of the associates, and our report in terms of sub-sections (3) of Section 143 of the Act in so far as it relates to the aforesaid associates, is based solely on such unaudited financial statements and other unaudited financial information. In our opinion and according to the information and explanations given to us by the Management, these financial statements and other financial information are not material to the Group. Our opinion above on the Consolidated Ind AS Financial Statements, and our report on Other Legal and Regulatory Requirements below, is not modified in respect of the above matter."

b) The Examination Report issued by the Previous Auditors on the 2021 and 2020 Reformatted Consolidated Financial Information of the Company as at and for the year ended March 31, 2020, as referred in Paragraph 6 above, included the following Other Matter paragraph which have been reproduced below:

"The Consolidated Ind AS financial statements include the Group's share of net loss of Rs. 42 lakhs for the year ended March 31, 2020, as considered in the Consolidated Ind AS financial statements, in respect of one associate, whose financial statements, other financial information have not been audited and whose unaudited financial statements, other unaudited financial information have been furnished to us by the Management. Our opinion, in so far as it relates amounts and disclosures included in respect of this associate, and our report in terms of sub-sections (3) of Section 143 of the Act in so far as it relates to the aforesaid associate, is based solely on such unaudited financial statements and other unaudited financial information. In our opinion and according to the information and explanations given to us by the Management, these financial statements and other financial information are not material to the Group. Our opinion above on the Consolidated Ind AS financial statements, and our report on Other Legal and Regulatory Requirements below, is not modified in respect of the above matters with respect to our reliance on the work done and the reports of the other auditors and the financial statements and other financial information certified by the Management."

a) We did not examine the financial information of 2 subsidiaries, whose financial information reflect total assets of Rs 181 crores as at March 31, 2022, total revenue of Rs 96 crores, profit after tax of Rs 12 crores, total comprehensive income (comprising of profit and other comprehensive income) of Rs 27 crores and net cash inflows amounting to Rs 8 crores for the year ended on that date, as considered in the Consolidated Reformatted Financial Information. These financial information are unexamined, and our opinion on the Reformatted Consolidated Financial Information insofar as it relates to the amounts and disclosures included in respect of these subsidiaries, are based solely on audited financial statements of the respective subsidiaries which are audited by other auditors.

Price Waterhouse LLP Chartered Accountants 7th and 10th Floor, Menon Eternity, 165, St. Mary's Road, Alwarpet, Chennai - 600 018

b) The consolidated financial information also include the Group's share of loss of Rs. 5 crores and total comprehensive income of Rs. (5 crores) for the year ended March 31, 2022 as considered in the Consolidated Reformatted Financial Information, in respect of 3 associate companies and 1 joint venture respectively, whose financial information have not been audited by us. These financial information are unexamined and have been furnished to us by the Management, and our opinion on the Consolidated Reformatted Financial Information insofar as it relates to the amounts and disclosures included in respect of these joint venture and associate companies insofar as it relates to the aforesaid joint venture and associates, is based solely on such unaudited financial information.

In our opinion and according to the information and explanations given to us by the Management, these financial information are not material to the Group.

Restriction on Use

17) This report is addressed to and is provided at the request of the Company to enable its Board of Directors to include this report in the Draft Shelf Prospectus, prepared in connection with the proposed Public Issue of the Company, to be filed by the Company with SEBI, National Stock Exchange of India Limited and BSE Limited and the RoC, Chennai. Our report should not be used, referred to, or distributed for any other purpose except with our prior consent in writing. Accordingly, we do not accept or assume any liability or any duty of care for any other purpose or to any other person to whom this report is shown or into whose hands it may come without our prior consent in writing.

For Sundaram and Srinivasan

Chartered Accountants
Firm Registration Number – 004207S

For Price Waterhouse LLP

Chartered Accountants Firm Registration Number – 3001112E/E300264

S. Usha

Partner Membership Number: 211785 UDIN: 23211785BGWCTU4417

Place: Chennai Date: March 31, 2023

A. J. Shaikh

Partner Membership Number: 203637 UDIN: 23203637BGXOXJ5465

Place: Bangalore Date: March 31, 2023

-	Note No.	As at	As at	₹ in crores As at
	Note No.	As at March 31, 2022	AS at March 31, 2021	AS at March 31, 2020
ASSETS				
Financial Assets				
Cash and cash equivalents	7	2,699	1,480	3,480
Bank balances other than cash and cash equivalents	8	1,603	3,799	3,520
Derivative financial instruments	9	187	46	114
Receivables	10			
i) Trade receivables		71	57	30
ii) Other receivables Loans	11	90	42	36 55,396
Investments	12	74,145	65,839	33,390
i) Associate	46.2	33	24	25
ii) Others	12	1,576	1,560	8
iii) Joint Venture	46	446	, - -	-
Other financial assets	13	335	568	413
		81,185	73,415	63,022
Non- Financial Assets		252	140	163
Current tax assets	1.4	252	148	163
Deferred tax assets (Net) Investment property	14 15	675	769 -	527
Property, plant and equipment	16	242	208	262
Capital Work in Progress	10	23	-	-
Intangible assets under development		14	10	11
Other intangible assets	17	16	19	21
Other non-financial assets	18	72	75	52
		1,294	1,229	1,036
TOTAL ASSETS		82,479	74,644	64,058
LIABILITIES AND EQUITY Financial Liabilities Derivative financial instruments	9	170	127	_
Payables (I) Trade payables				
i) Total outstanding dues of micro and small enterprises	36 & 51	3	-	1
ii) Total outstanding dues of creditors other than micro and small enterprises		125	99	57
(II) Other payables i) Total outstanding dues of micro and		-	-	-
small enterprises ii) Total outstanding dues of creditors		720	543	348
other than micro and small enterprises				
Debt securities	19	13,321	12,358	7,326
Borrowings(Other than Debt securities)	20	52,004	47,182	43,273
Subordinated liabilities Other financial liabilities	21 22	3,848 339	4,190 346	4,406 309
Ottler Illiancial liabilities	22	70,530	64,845	55,720
			01/013	55/720
Non-Financial Liabilities				
Current tax Liabilities		-	42	-
Deferred tax Liabilities (Net)		1	-	-
Provisions	23	120	111	91
Other non-financial liabilities	24	59 180	47 200	47 138
			200	136
Equity				
Equity share capital	25	164	164	164
Other equity	26	11,605	9,435	8,036
Total Equity		11,769	9,599	8,200
TOTAL LIABILITIES AND EQUITY		82,479	74,644	64,058
			,	,

The accompanying notes are integral part of the Reformatted Consolidated financial information

Chartered Accountants

As per our report of even date

For Price Waterhouse LLP For Sundaram and Srinivasan For Cholamandalam Investment and Finance Company Limited

Chartered Accountants

ICAI Firm Regn No. 301112E/ E300264 ICAI Firm Regn No. 004207S

A.J .Shaikh S.Usha D Arul Selvan Ravindra Kumar Kundu Partner Membership Number:211785 President &CFO **Executive Director** Partner Membership No: 203637

Date : March 31, 2023 F - 142

Place : Chennai

				₹ in crores
	Note No.	Year ended March 31, 2022	Year ended March 31, 2021	Year ended March 31, 2020
Revenue from Operations				
Interest income	27A	9,567	9,225	8,124
Net gain on derecognition of financial instruments		_	-	247
Fee & commission income	27B	473	269	249
Net gain on fair value change on financial instrument	27C	16	5	16
Sale of services	27D	85	80	76
Total Revenue from operations (I)		10,141	9,579	8,712
Other income (II)	28	91	60	62
Total Income (III) = (I) + (II)		10,232	9,639	8,774
Expenses				
Finance costs	29	4,298	4,575	4,592
Impairment of financial instruments	30	880	1,378	959
Employee benefits expense Depreciation and amortisation expense	31 15, 16 & 17	957 101	791 102	699
Other expenses	32	1,088	745	111 825
Total Expenses (IV)		7,324	7,591	7,186
Profit before tax (V) = (III) - (IV)		2,908	2,048	1,588
Tax expense/(benefit) Current tax Pertaining to profit for the current period		694	753	568
Adjustment of tax relating to earlier periods		1	755	-
Deferred tax	14	54	(230)	(34)
Net tax expense (VI)		749	527	534
Profit for the period - A = (V) - (VI)		2,159	1,521	1,054
Share of loss from Associates (net of tax) Share of loss from Joint Venture (net of tax)		(1) (4)		- -
Profit for the period		2,154	1,521	1,054
Other Comprehensive income:				
i) Items that will not be reclassified to profit or loss:				
Re-measurement gains / (losses) of Post employment benefit Obligations (net)		-	(1)	(5)
Income tax impact		-	-	1
Net (Loss) / gain on equity instruments designated at FVOCI for the year		16	6	(6)
Income tax impact ii) Items that will be reclassified to profit or loss:		(1)	-	-
Cashflow Hedge Reserve		162	(45)	(92)
Income tax impact		(41)	11	32
Other comprehensive income/(loss) net of	tax for the year (B)	136	(29)	(70)
Total Comprehensive Income net of tax (A)) + (B)	2,290	1,492	984

				₹ in crores
	Note No.	Year ended March 31, 2022	Year ended March 31, 2021	Year ended March 31, 2020
Profit for the period attributable to :				
Equity holders of the Parent Company		2,154	1,521	1,054
Non-Controlling Interest		-	-	-
Other Comprehensive Income (net of tax	κ) for the period attributable to :			
Equity holders of the Parent Company		136	(29)	(70)
Non-Controlling Interest		-		
Total Comprehensive Income for the per	iod attributable to :			
Equity holders of the Parent Company		2,290	1,492	984
Non-Controlling Interest		-		
Earnings per equity share of ₹ 2 each	33			
Basic (₹) Diluted (₹)		26.24 26.19	18.55 18.52	13.39 13.37
Diluted (X)		20.19	16.52	13.37
The accompanying notes are integral par	rt of the Reformatted Consolidated	d financial information		

As per our report of even date

For Price Waterhouse LLP For Sundaram and Srinivasan For Cholamandalam Investment and Finance Company Limited

Chartered Accountants ICAI Firm Regn No. 301112E/ E300264 Chartered Accountants ICAI Firm Regn No. 004207S

A.J .Shaikh S.Usha D Arul Selvan Ravindra Kumar Kundu
Partner Partner Persident &CFO Executive Director
Membership No: 203637 Membership Number:211785

Date: March 31, 2023 Place: Chennai

Reformatted Consolidated Statement of Changes in Equity

A) Equity Share Capital

₹ in crores

 ance as on March 2021	Equity Share capital due to	at the beginning of		Balance as on March 31, 2022
164	-	164	-	164

B)Other Equity		1 = -															
Particulars	Share application money pending allotment	Equity component of compound financial instruments	Capital Reserve	Securities Premium	Capital Redemption Reserve	General Reserve	Retained earnings	Reserve and Statutory Reserve	Share Based Payments reserve	Debt instruments through Other Comprehensi ve Income	Equity instruments through other comprehen sive income	Effective portion of cashflow hedge	n Surplus	the financial statements of a foreign	Other items of Other Comprehen sive Income	Money received against share warrants	Total
Balance as on March 31, 2021	-	-	-	2,866	33	3,761	1,251	1,590	35	-	5	(106)	1	- eneration	-	1	9,435
Changes in accounting policy/prior period	-	-	-	-	-	-	-	-	-	-	-	-	-	-	-	-	-
Restated Balance at the beginning of the current reporting period	-	-	-	2,866	33	3,761	1,251	1,590	35	-	5	(106)	-	-	-	-	9,435
Remeasurement of defined benefit plans	-	-	-	-	-	-	-		-		-	-	-	-	-	-	=
Total comprehensive income for the period, net of income tax	-		-	-	-	-			-		15	122	-	-	-	-	137
Dividend including tax	-		-	-	-	-	(164)		-		-	-		-	-	-	(164)
Transfer to retained earnings							2,154								-	-	2,154
Changes during the period	-		=	23	-	-	-		20		-	-	-	-	-	-	43
Trasfer to Reserves from retained earnings during the period	-	-	-	-	-	1,000	(1,430)	430	-	-	-	-	-	-	-	1	-
Balance as on March 31, 2022	-	-	-	2,889	33	4,761	1,811	2,020	55	-	20	16	-	-	-	-	11,605

Annexure III ₹ in crores

A) Equity Share Capital

Balance as on March 31, 2020	Changes in Equity Share capital due to prior period	at the beginning of		Balance as on March 31, 2021
164	_	164	0	164

B)Other Equity

	Share	Equity component						Reserve and	Surplus								
Particulars	application money pending allotment	of compound financial instruments	Capital Reserve	Securities Premium	Capital Redemption Reserve	General Reserve	Retained earnings	Statutory Reserve	Share Based Payments reserve	Debt instruments through Other Comprehensi ve Income	Equity instruments through other comprehen sive income	Effective portion of cashflow hedge	n Surplus	Exchange differences on translating the financial statements of a foreign operation	Other items of Other Comprehen sive Income	Money received against share warrants	Total
Balance as on March 31, 2020	-	-	-	2,857	33	3,010	898	1,280	31	-	(1)	(72)	-	-	-	-	8,036
Changes in accounting policy/prior period errors	-	-	-	-	-	-	-	-	-	-	-	-	1	-	-	-	-
Restated Balance at the beginning of the current reporting period	-	-	-	2,857	33	3,010	898	1,280	31	-	(1)	(72)	-	-	-	-	8,036
Remeasurement of defined benefit plans	-	-	-	-	-	-	(1)	-	1	-	-	-	-	-	-	-	(1)
Total comprehensive income for the period, net of income tax	-	-	-	-	-	-		-	-	-	6	(34)	-	-	-	-	(28)
Dividend including tax	=	-	-	-	-	-	(107)	=	,	-	-	-	•	-	-	-	(107)
Transfer to retained earnings	-	-	-	-	-	-	1,521	-	-	-	-	-	-	-	-	-	1,521
Changes during the period	-	-	-	9	-	1	-	-	4	-	-	-	-	-	-	-	14
Trasfer to Reserves from retained earnings during the period	-	-	-	-	-	750	(1,060)	310	1	-	-	-	-	1	-	-	-
Balance as on March 31, 2021	-	-	-	2,866	33	3,761	1,251	1,590	35	-	5	(106)	-	-	-	-	9,435

A) Equity Share Capital

₹ in crores

31, 2019	Equity Share capital due to	at the beginning of		Balance as on March 31, 2020
156	-	156	8	164

B)Other Equity

	Share	Equity component						Reserve and	Surplus								
Particulars	application money pending allotment	of compound financial instruments	Capital Reserve	Securities Premium	Capital Redemption Reserve	General Reserve	Retained earnings	Statutory Reserve	Share Based Payments reserve	Debt instruments through Other Comprehensi ve Income		Effective portion of cashflow hedge	n Surplus	Exchange differences on translating the financial statements of a foreign	Other items of Other Comprehen sive Income	Money received against share warrants	Total
Balance as on March 31, 2019	-	-	-	1,669	33	2,510	768	1,060	19	-	5	(12)	-	-	-	-	6,052
Changes in accounting policy/prior period errors	-	-	-	-	-	-	-	-	-	-	-	-	-	-	-	-	-
Restated Balance at the beginning of the current reporting period	-	-	-	1,669	33	2,510	768	1,060	19	-	5	(12)	-	-	-	-	6,052
Remeasurement of defined benefit plans	-	-	-	-	-	-	(4)	-		-	-	-	-	-	-	-	(4)
Total comprehensive income for the period, net of income tax	-	-	-	-	-	-	-	-		-	(6)	(60)	-	-	-	-	(66)
Dividend including tax	-	-	-	-	-	-	(200)	-	-	-	-	-	-	-	-	-	(200)
Transfer to retained earnings	-	-	-	-	-	-	1,054	-	-	-	-	-	-	-	-	-	1,054
Changes during the period	-	-	-	1,188	-	-	-	-	12	-	-	-	-	-	-	-	1,200
Trasfer to Reserves from retained earnings during the						500	(720)	220									-
Balance as on March 31. 2020	-	-	-	2,857	33	3,010	898	1,280	31	-	(1)	(72)	-	-	-	-	8,036

For Price Waterhouse LLP For Sundaram and Srinivasan For Cholamandalam Investment and Finance Company Limited

Chartered Accountants Chartered Accountants ICAI Firm Reqn No. 301112E/ E300264 ICAI Firm Reqn No. 004207S

A.J. Shaikh S.Usha D Arul Selvan Partner President &CFO Executive Director Executive Director Executive Director President &CFO Executive Director Executive Director

Date: March 31, 2023 Place: Chennai

Particulars	Year ended Ma	rch 31,2022	Year ended M	larch 31,2021	₹ in crores Year ended March 31,2020		
		-			31,20	J20	
Cash Flow from Operating Activities Profit Before Tax		2,908		2,048		1,588	
Adjustments to reconcile profit before tax to net cash flows:		2,908		2,048		1,300	
Depreciation and amortisation expense	101		102		111		
Impairment of financial instruments Finance Costs	880 4,298		1,322 4,576		959 4,592		
Loss on Sale of Property plant and equipment (Net) Change in fair value of financial instruments - Loss	-		1		1		
Net gain on fair value change in financial instruments Interest Income on bank deposits and other investments	(16) (242)		(5) (348)		(15) (244)		
Dividend on Investments	-		-		-		
Income tax refund Short Term Rent Concessions	(7) (1)		(4) (6)		-		
Share based payment expense	20	5,033	5	5,643	12	5,416	
Operating Profit Before Working Capital Changes		7,941		7,691		7,004	
		7,541		7,031		7,004	
Adjustments for :- (Increase)/Decrease in operating Assets							
Loans Trade Receivables	(9,186) (62)		(11,766) (33)		(8,102) 15		
Other Financial Assets	233	(0.042)	(155)	(44.072)	(289)	(0.070)	
Other Non Financial Assets	3	(9,012)	(19)	(11,973)	3	(8,373)	
Proceeds from de-recognition of financial assets recognised at amortised cost		-		-		4,358	
Increase/(Decrease) in operating liabilities & Provisions	300		163		(95)		
Payables Other Financial liabilities	206 (24)		163 140		102		
Provisions Other NonFinancial liabilities	9 12	203	19	322	17 (17)	7	
- Carles Horn Harrison Haddinges		203		322	(17)		
Cash Flow used in Operations		(868)		(3,960)		2,996	
Finance Costs paid	(4,117)		(4,544)		(4,715)		
Dividend received	- 261		355		225		
Interest Received on Bank Deposits and Other Investments	201	(3,856)	333	(4,189)	223	(4,490)	
		(4,724)		(8,149)		(1,494)	
Income tax paid (Net of refunds)		(847)		(699)		(581)	
Net Cash Used in Operating Activities (A)		(5,571)		(8,848)		(2,075)	
Cash Flow from Investing Activities							
Purchase of Property, Plant and Equipment and Intangible Assets Capital Work in Progress	(72) (23)		(33)		(71)		
Proceeds from Sale of Property, Plant and Equipment	2		2		1		
Investment in Bank Fixed Deposits (Net of withdrawals) Purchase of Mutual Funds Units	2,177 (42,113)		(286) (17,684)		(2,942) (52,275)		
Redemption of Mutual Funds Units Investment in Joint Venture and Associate	42,126 (460)		17,689		52,291		
Increase in investments (net)	3		(1,546)		-		
Net Cash Used in Investing Activities (B)		1,640		(1,858)		(2,996)	
Cash Flow from Financing Activities							
Proceeds from issue of Share Capital (Including Securities Premium)		23		9		1,196	
Payment of Lease liabilities		(55)		(50)		(49)	
Proceeds from issue of debt securities	9,501		18,761		19,405		
Redemption of Debt securities Borrowing - Other than debt securities	(8,434) 25,206		(13,752) 48,339		(26,094) 44,914		
Repayment of borrowing - Other than debt securities	(20,599)		(44,292)		(33,973)		
Proceeds from issue of subordinated liabilities Repayment of subordinated liabilities	545 (873)		145 (347)		450 (295)		
_		5,346		8,854		4,407	
Dividends Paid		(164)		(107)		(200)	
Net Cash Flow From Financing Activities (C)		5,150		8,706		5,354	
Net Increase / (Decrease) in Cash and Cash Equivalents (A+B+C)		1,219		(2,000)		283	
Cash and Cash Equivalents at the Beginning of the Year (Refer Note below)		1,480		3,480		3,197	
Cash and Cash Equivalents at the End of the period (Refer Note Below) Components of Cash and Cash Equivalents:		2,699		1,480		3,480	
Cash on hand		16		32		3	
Balances with banks - In Current Accounts		117		1,389		615	
- In Deposit Accounts - Original maturity 3 months or less Cheques, drafts on hand		2,540 26		29 30		2,861 1	
Total		2,699		1,480		3,480	
Note:							
Cash and Cash Equivalents at the End of the period as per Balance Sheet Less: On Other bank balances		2,699		1,480		3,480	
Cash and cash equivalents for cashflow purpose							

The accompanying notes are integral part of the Reformatted Consolidated financial information

For Price Waterhouse LLP Chartered Accountants ICAI Firm Regn No. 301112E/ E300264

For Sundaram and Srinivasan Chartered Accountants ICAI Firm Regn No. 004207S

For Cholamandalam Investment and Finance Company Limited

A.J. Shaikh Partner Membership No: 203637

S.Usha Partner Membership Number:211785

D Arul Selvan President &CFO

Ravindra Kumar Kundu Executive Director

Date : March 31, 2023 Place : Chennai

Annexure V

1. Corporate Information

Cholamandalam Investment and Finance Company Limited ("the Company") (CIN L65993TN1978PLC007576) is a public limited Company domiciled in India and the equity shares of the Company are listed on BSE Limited and National Stock Exchange of India Limited. The Company and its subsidiaries viz. Cholamandalam Securities Limited and Cholamandalam Home Finance Limited (together hereinafter referred to as "Group"). The Group is one of the premier diversified financial services companies in India, engaged in providing vehicle finance, home loans and Loan against property, business of broking and distribution of financial products.

The Consolidated financial statements are presented in INR which is also functional currency of the Group.

2.1 Basis of Consolidation

The Reformatted Consolidated Financial Information of the Company and its subsidiaries (the Company and its subsidiaries together referred to as the "Group") and its associate companies and joint venture venture (as applicable for respective year) comprises of the Reformatted Consolidated Statement of Asset and Liabilities as at March 31, 2022, March 31, 2021 and March 31, 2020, Reformatted Consolidated Statement of Profit and Loss (including Other Comprehensive Income), Reformatted Consolidated Statement of Changes in Equity and Reformatted Consolidated Cash Flow Statement for the each of the years ended March 31, 2022, March 31, 2021 and March 31, 2020 and Notes to the Reformatted Consolidated Financial Information (collectively, the "Reformatted Consolidated Financial Information"). The Reformatted Consolidated Financial Information have been prepared by the Management of the Group for the purpose of inclusion in the Draft Shelf Prospectus ("Draft Prospectus") to be submitted/filed by the Company with the Securities and Exchange Board of India ("SEBI"), National Stock Exchange of India Limited and BSE Limited as per the requirements of Securities and Exchange Board of India (Issue and Listing of Non-Convertible Securities) Regulations, 2021, as amended issued by SEBI (the "SEBI NCS Regulations"), in connection with the public offering of Secured Redeemable Non-Convertible Debentures ("Offering"). The Reformatted Consolidated Financial Information, which have been approved by the Board of Directors of the Company, have been prepared in accordance with the requirements of:

- a) Section 26 of the Companies Act, 2013 ("the Act") as amended;
- b) Regulation 28(4) read with Paragraph 2.2.28 of Part A of Schedule I of the SEBI NCS Regulations; and
- c) The Guidance Note on Reports in Company Prospectuses (Revised 2019) issued by the Institute of Chartered Accountants of India ("ICAI"), as amended (the "Guidance Note").

The Reformatted Consolidated Financial Information have been prepared by the Management from the audited consolidated financial statements of the Group and its Associates and joint venture (as applicable for respective year) as at and for each of the years ended March 31, 2022, March 31, 2021 and March 31, 2020, which are prepared in accordance with Indian Accounting Standards (Ind AS) specified under the Section 133 of the Companies Act, 2013, Companies (Indian Accounting Standards) Rules, 2015 as amended from time to time and other relevant provisions of the Act, which have been approved by the Board of Directors of the Company at their meetings held on May 5, 2022, May 7, 2021 and June 3, 2020 respectively. These Reformatted Consolidated Financial Information do not reflect the effects of events that occurred subsequent to the respective dates of auditor's reports on audited consolidated financial statements mentioned above.

Annexure V

2.2. Impact of Covid-19 on Business

The Covid-19 pandemic has affected several countries across the world, including India, Consequent lockdowns and varying restrictions imposed by the government across several jurisdictions in which the Company operates has considerably impacted company's business operations during the year ended March 31, 2021.

In accordance with the Reserve bank of India (RBI) guidelines related to "Covid-19 regulatory package" dated March 27, 2020 and subsequent guidelines on EMI moratorium dated April 17, 2020 and May 23, 2020 the Company has offered moratorium to its customers based the eligibility for EMIs falling due between March 1, 2020 to August 31, 2020. Further, the Company offered resolution plans to its customers pursuant to RBI's quideline 'Resolution framework for Covid-19 related stress' dated August 6, 2020.

The impact of COVID-19 pandemic including the ongoing "second wave", on Company's operations and financial metrics, will depend on the future developments, which are highly uncertain. Management continues to monitor the evolving situation on an ongoing basis and management has considered events up to the date of these financial statements, to determine the financial implications including in respect of Expected Credit Loss (ECL) provisioning, as at March 31, 2021, and has made cumulative expected credit loss provision for loans as on March 31, 2021 which aggregates to Rs 2,444 crores (Rs 1,523 crores for March 31, 2020.) The Company holds a management overlay of Rs. 1,100 crores as at March31, 2021 (Rs 534 crores - March 31, 2020) as part of its ECL provision.

Given the dynamic and evolving nature of pandemic, these estimates are subject to uncertainty caused by the ongoing Covid-19 pandemic and related events.

Annexure V

3A Particulars of consolidation

The financial statements of the following subsidiaries/associates/joint venture (all incorporated in India) have been considered for consolidation:

Name of the Company	Percentage of voting Power as on							
	March 31, 2022	March 31, 2021	March 31, 2020					
Cholamandalam Securities Limited (CSEC)	100.00%	100.00%	100.00%					
Cholamandalam Home Finance Limited (CHFL)	100.00%	100.00%	100.00%					
White Data Systems India Private Limited	30.87%	30.87%	30.87%					
Vishvakarma Payments Private Limited	21.00%	21.00%	-					
Paytail Commerce Private Limited	16.29%	-	-					
Payswiff Technologies Private Limited*	73.82%	-	-					

^{*} Even though, the Group holds 73.82% of the paid up equity capital of Payswiff Technologies Private Limited(Payswiff), however, in view of founder reserved matters and dispute resolution mechanism envisaged in the shareholder agreement executed between the Group and founders of Payswiff, the Group is considered to have joint control over the entity as per Ind AS 28 read with IND AS 110. Hence it is classified as investment in Joint venture

3B Investment in Associates/Joint Venture

An associate is an entity over which the Group has significant influence. Significant influence is the power to participate in the financial and operating policy decisions of the investee.

A Joint venture is a joint arrangement whereby parties that have joint control of the arrangement have rights to the net assets of the arrangement.

The Group's investments in its associates & joint ventures are accounted for using the equity method. Under the equity method, the investment in associates & joint ventures is initially recognised at cost. The carrying amount of the investment is adjusted to recognise changes in the Group's share of net assets of the associates & joint ventures since the acquisition date. Goodwill relating to the associates & joint ventures is included in the carrying amount of the investment and is not tested for impairment individually.

The statement of profit and loss reflects the Group's share of the results of operations of the associates & joint ventures. Any change in OCI of those investees is presented as part of the Group's OCI. In addition, when there has been a change recognised directly in the equity of the associates & joint ventures, the Group recognises its share of any changes, when applicable, in the statement of changes in equity. Unrealised gains and losses resulting from transactions between the Group and the associates are eliminated to the extent of the interest in the associates & joint ventures.

If an entity's share of losses of an associates & joint ventures equal or exceeds its interest in the associates & joint ventures (which includes any long-term interest that, in substance, form part of the Group's net investment in the associates), the entity discontinues recognising its share of further losses. Additional losses are recognised only to the extent that the Group has incurred legal or constructive obligations or made payments on behalf of the associates. If the associates & joint ventures subsequently reports profits, the entity resumes recognising its share of those profits only after its share of the profits equals the share of losses not recognised.

Annexure V

The aggregate of the Group's share of profit or loss of associates & joint ventures is shown on the face of the statement of profit and loss.

The financial statements of the associates & joint ventures are prepared for the same reporting period as the Group. When necessary, adjustments are made to bring the accounting policies in line with those of the Group.

After application of the equity method, the Group determines whether it is necessary to recognise an impairment loss on its investment in its associates & joint ventures. At each reporting date, the Group determines whether there is objective evidence that the investment in the associates is impaired. If there is such evidence, the Group calculates the amount of impairment as the difference between the recoverable amount of the associates & joint ventures and its carrying value, and then recognises the impairment loss with respect to the Group's investment in associates & joint ventures.

Upon loss of significant influence over the associates, the Group measures and recognises any retained investment at its fair value. Any difference between the carrying amount of the associates upon loss of significant influence and the fair value of the retained investment and proceeds from disposal is recognised in profit or loss.

4. Presentation of financial statements

The Group presents its balance sheet in order of liquidity. An analysis regarding recovery or settlement within 12 months after the reporting date (current) and more than 12 months after the reporting date (non-current) is presented in notes to the financial statements.

Financial assets and financial liabilities are generally reported gross in the balance sheet. They are only offset and reported net when, in addition to having an unconditional legally enforceable right to offset the recognised amounts without being contingent on a future event, the parties also intend to settle on a net basis in all of the following circumstances:

- ▶ The normal course of business
- ► The event of default
- ▶ The event of insolvency or bankruptcy of the Group and/or its counterparties

5. Significant accounting policies

5.1 Financial instruments - initial recognition

5.1.1 Date of recognition

Financial assets and liabilities, with the exception of loans, debt securities, and borrowings are initially recognised on the trade date, i.e., the date that the Group becomes a party to the contractual provisions of the instrument. Loans are recognised when fund transfers are initiated to the customers' account or cheques for disbursement have been prepared by the Group (as per the terms of the agreement with the borrowers). The Group recognises debt securities and borrowings when funds reach the Group.

5.1.2 Initial measurement of financial instruments

All financial instruments are recognised initially at fair value, including transaction costs that are attributable to the acquisition of financial instrument, except in the case of financial instruments which are FVTPL (Fair value through profit and loss), where the transaction costs are charged to the statement of profit and loss.

Annexure V

5.1.3 Measurement categories of financial assets and liabilities

The Group classifies all of its financial assets based on the business model for managing the assets and the asset's contractual terms, measured at either:

- > Amortised cost
- ➤ FVTPL
- > FVOCI

5.1.4 Financial assets and liabilities

5.1.4.1 Bank balances, Loans, Trade receivables and financial investments at amortised cost

The Group measures financial assets at amortised cost if both of the following conditions are met:

- > The financial asset is held within a business model with the objective to hold financial assets in order to collect contractual cash flows and
- > The contractual terms of the financial asset give rise on specified dates to cash flows that are solely payments of principal and interest (SPPI) on the principal amount outstanding.

The details of these conditions are outlined below.

5.1.4.1.1 Business model assessment

The Group determines its business model at the level that best reflects how it manages Group's of financial assets to achieve its business objective.

The Group's business model is not assessed on an instrument-by-instrument basis, but at a higher level of aggregated portfolios and is based on observable factors such as:

- ► How the performance of the business model and the financial assets held within that business model are evaluated and reported to the entity's key management personnel
- ► The risks that affect the performance of the business model (and the financial assets held within that business model) and, in particular, the way those risks are managed
- ► How managers of the business are compensated (for example, whether the compensation is based on the fair value of the assets managed or on the contractual cash flows collected)
- ► The expected frequency, value and timing of sales are also important aspects of the Group's assessment

The business model assessment is based on reasonably expected scenarios without taking 'worst case' or 'stress case' scenarios into account. If cash flows after initial recognition are realised in a way that is different from the Group's original expectations, the Group does not change the classification of the remaining financial assets held in that business model, but incorporates such information when assessing newly originated or newly purchased financial assets going forward.

5.1.4.1.2 The SPPI test

As a second step of its classification process the Group assesses the contractual terms of financial instruments to identify whether they meet the SPPI test.

Annexure V

'Principal' for the purpose of this test is defined as the fair value of the financial asset at initial recognition and may change over the life of the financial asset (for example, if there are repayments of principal or amortisation of the premium/discount).

The most significant elements of interest within a lending arrangement are typically the consideration for the time value of money and credit risk. To make the SPPI assessment, the Group applies judgement and considers relevant factors such as the currency in which the financial asset is denominated, and the period for which the interest rate is set.

5.1.5 Investment in Mutual funds

The Group recognises the investment on trade date and is classified and measured, at fair value through profit or loss. Any gain/losses on disposal or subsequent re-measurement is recognised in the statement of Profit and Loss.

5.1.6 Equity instruments

The Group subsequently measures all equity investments at fair value through profit or loss, unless the Group's management has elected to classify irrevocably some of its equity investments as equity instruments at FVOCI, when such instruments meet the definition of Equity under Ind AS 32 *Financial Instruments: Presentation* and are not held for trading. Such classification is determined on an instrument-by-instrument basis.

Gains and losses on these equity instruments are never recycled to profit or loss. Dividends are recognised in profit or loss as dividend income when the right of the payment has been established, except when the Group benefits from such proceeds as a recovery of part of the cost of the instrument, in which case, such gains are recorded in OCI (Other Comprehensive Income). Equity instruments at FVOCI are not subject to an impairment assessment.

5.1.7 Debt securities and other borrowed funds

After initial measurement, debt issued and other borrowed funds are subsequently measured at amortised cost. Amortised cost is calculated by taking into account any discount or premium on issue funds, and costs that are an integral part of the Effective Interest rate(EIR).

5.1.8 Undrawn loan commitments

Undrawn loan commitments are commitments under which, over the duration of the commitment, the Group is required to provide a loan with pre-specified terms to the customer. Undrawn loan commitments are in the scope of the ECL requirements.

The nominal contractual value of undrawn loan commitments, where the loan agreed to be provided is on market terms, are not recorded in the balance sheet. The nominal values of these commitments together with the corresponding ECLs are disclosed in notes.

5.1.9 Reclassification of financial assets and liabilities

The Group does not reclassify its financial assets subsequent to their initial recognition, apart from the exceptional circumstances in which the Group acquires, disposes of, or terminates a business line. Financial liabilities are never reclassified. The Group did not reclassify any of its financial assets or liabilities during the reporting period.

Annexure V

5.2 Derecognition of financial assets and liabilities

5.2.1 Derecognition of financial assets

The Group derecognises a financial asset, such as a loan to a customer, when the terms and conditions have been renegotiated to the extent that, substantially, it becomes a new loan, with the difference recognised as a derecognition gain or loss, to the extent that an impairment loss has not already been recorded. The newly recognised loans are classified as Stage 1 for ECL measurement purposes, unless the new loan is deemed to be POCI.

When assessing whether or not to derecognise a loan to a customer, amongst others, the Group considers the following factors:

- Change in currency of the loan
- Introduction of an equity feature
- Change in counterparty

If the modification is such that the instrument would no longer meet the SPPI criterion.

If the modification does not result in cash flows that are substantially different, the modification does not result in derecognition. Based on the change in cash flows discounted at the original EIR, the Group records a modification gain or loss, to the extent that an impairment loss has not already been recorded.

A financial asset (or, where applicable, a part of a financial asset or part of a group of similar financial assets) is derecognised when the rights to receive cash flows from the financial asset have expired. The Group also derecognises the financial asset if it has both transferred the financial asset and the transfer qualifies for derecognition.

The Group has transferred the financial asset if, and only if, either:

► The Group has transferred its contractual rights to receive cash flows from the financial asset

Or

It retains the rights to the cash flows but has assumed an obligation to pay the received cash flows in full without material delay to a third party under a 'pass-through' arrangement.

Pass-through arrangements are transactions whereby the Group retains the contractual rights to receive the cash flows of a financial asset (the 'original asset'), but assumes a contractual obligation to pay those cash flows to one or more entities when all of the following three conditions are met:

- ► The Group has no obligation to pay amounts to the eventual recipients unless it has collected equivalent amounts from the original asset, excluding short-term advances with the right to full recovery of the amount lent plus accrued interest at market rates
- ► The Group cannot sell or pledge the original asset other than as security to the eventual recipients
- The Group has to remit any cash flows it collects on behalf of the eventual recipients without material delay. In addition, the Group is not entitled to reinvest such cash flows, except for investments in cash or cash equivalents including interest earned, during the period between the collection date and the date of required remittance to the eventual recipients.

Annexure V

A transfer only qualifies for derecognition if either:

- ► The Group has transferred substantially all the risks and rewards of the asset Or
- ► The Group has neither transferred nor retained substantially all the risks and rewards of the asset, but has transferred control of the asset

The Group considers control to be transferred if and only if, the transferee has the practical ability to sell the asset in its entirety to an unrelated third party and is able to exercise that ability unilaterally and without imposing additional restrictions on the transfer.

When the Group has neither transferred nor retained substantially all the risks and rewards and has retained control of the asset, the asset continues to be recognised only to the extent of the Group's continuing involvement, in which case, the Group also recognises an associated liability. The transferred asset and the associated liability are measured on a basis that reflects the rights and obligations that the Group has retained.

Continuing involvement that takes the form of a guarantee over the transferred asset is measured at the lower of the original carrying amount of the asset and the maximum amount of consideration the Group could be required to pay.

In case where transfer of a part of financial assets qualifies for de-recognition, any difference between the proceeds received on such sale and the carrying value of the transferred asset is recognised as gain or loss on de-recognition of such financial asset previously carried under amortisation cost category. The resulting interest only strip initially is recognised at FVTPL.

5.2.2. Financial liabilities

A financial liability is derecognised when the obligation under the liability is discharged, cancelled or expires. Where an existing financial liability is replaced by another from the same lender on substantially different terms, or the terms of an existing liability are substantially modified, such an exchange or modification is treated as a derecognition of the original liability and the recognition of a new liability. The difference between the carrying value of the original financial liability and the consideration paid is recognised in profit or loss.

5.3 Impairment of financial assets

5.3.1 Overview of the ECL principles

The Group records allowance for expected credit losses for all loans, other debt financial assets not held at FVTPL, together with loan commitments, in this section all referred to as 'financial instruments'. Equity instruments are not subject to impairment under Ind AS 109.

The ECL allowance is based on the credit losses expected to arise over the life of the asset (the lifetime expected credit loss or LTECL), unless there has been no significant increase in credit risk since origination, in which case, the allowance is based on the 12 months' expected credit loss (12mECL) as outlined in these notes.

The 12mECL is the portion of LTECLs that represent the ECLs that result from default events on a financial instrument that are possible within the 12 months after the reporting date.

Both LTECLs and 12mECLs are calculated on either an individual basis or a collective basis, depending on the nature of the underlying portfolio of financial instruments.

The Group has established a policy to perform an assessment, at the end of each reporting period, of whether a financial instrument's credit risk has increased significantly since initial

Annexure V

recognition, by considering the change in the risk of default occurring over the remaining life of the financial instrument.

Based on the above process, the Group categorises its loans into Stage 1, Stage 2 and Stage 3, as described below:

Stage 1:

When loans are first recognised, the Group recognises an allowance based on 12mECLs. Stage 1 loans also include facilities where the credit risk has improved and the loan has been reclassified from Stage 2.

Stage 2:

When a loan has shown a significant increase in credit risk since origination, the Group records an allowance for the LTECLs. Stage 2 loans also include facilities, where the credit risk has improved and the loan has been reclassified from Stage 3.

Stage 3:

Loans that has been credit-impaired are based on the following, for which it records an allowance for the LTECLs.

- a) Contractual payments of either principal or interest are past due for more than 90 days;
- b) The loan is considered to be in default by the management.

The calculation of ECLs

The Group calculates ECLs to measure the expected cash shortfalls, discounted at an approximation to the EIR. A cash shortfall is the difference between the cash flows that are due to an entity in accordance with the contract and the cash flows that the entity expects to receive.

The key elements of the ECL are summarised below:

PD:

The *Probability of Default* is an estimate of the likelihood of default over a given time horizon. A default may only happen at a certain time over the assessed period, if the facility has not been previously derecognised and is still in the portfolio.

EAD:

The *Exposure at Default* is an estimate of the exposure at a future default date (in case of Stage 1 and Stage 2), taking into account expected changes in the exposure after the reporting date, including repayments of principal and interest, whether scheduled by contract or otherwise, expected drawdowns on committed facilities, and accrued interest from missed payments. In case of Stage 3 loans EAD represents exposure when the default occurred.

LGD:

The Loss Given Default is an estimate of the loss arising in the case where a default occurs at a given time. It is based on the difference between the contractual cash flows due and those that the lender would expect to receive, including from the realisation of any collateral. It is usually expressed as a percentage of the EAD.

Impairment losses and releases are accounted for and disclosed separately from modification losses or gains that are accounted for as an adjustment of the financial asset's gross carrying value

Annexure V

The mechanics of the ECL method are summarised below:

Stage 1:

The 12mECL is calculated as the portion of LTECLs that represent the ECLs that result from default events on a financial instrument that are possible within the 12 months after the reporting date. The Group calculates the 12mECL allowance based on the expectation of a default occurring in the 12 months following the reporting date. These expected 12-month default probabilities are applied to a forecast EAD and multiplied by the expected LGD and discounted by an approximation to the original EIR.

Stage 2:

When a loan has shown a significant increase in credit risk since origination, the Group records an allowance for the LTECLs PDs and LGDs are estimated over the lifetime of the instrument. The expected cash shortfalls are discounted by an approximation to the original EIR.

Stage 3:

For loans considered credit-impaired, the Group recognises the lifetime expected credit losses for these loans. The method is similar to that for Stage 2 assets, with the PD set at 100%.

Loan commitment:

When estimating LTECLs for undrawn loan commitments, the Group estimates the expected portion of the loan commitment that will be drawn down over its expected life. The ECL is then based on the present value of the expected shortfalls in cash flows if the loan is drawn down. The expected cash shortfalls are discounted at an approximation to the expected EIR on the loan. For an undrawn loan commitment, ECLs are calculated and presented under provision.

5.3.2 Forward looking information

The Group considers a broad range of forward looking information with reference to external forecasts of economic parameters such as GDP growth, unemployment rates etc., as considered relevant so as to determine the impact of macro-economic factors on the Group's ECL estimates.

The inputs and models used for calculating ECLs are recalibrated periodically through the use of available incremental and recent information. Further, internal estimates of PD, LGD rates used in the ECL model may not always capture all the characteristics of the market / external environment as at the date of the financial statements. To reflect this, qualitative adjustments or overlays are made as temporary adjustments to reflect the emerging risks reasonably

5.4 Collateral repossessed

In connection with recovery of outstanding dues from borrowers, the Group from time to time and in the normal course of business, resorts to regular repossession of collateral provided against vehicle loans and in certain cases, also exercises its right over property through legal procedures which include seizure of property (wherever applicable). Such assets repossessed are not used for the internal operations. As per the Group's accounting policy, repossessed assets are not recorded in the balance sheet, and instead their estimated realisable value is considered in determining the ECL allowance for the related Stage 3 financial assets.

Annexure V

5.5 Write-offs

Financial assets are written off either partially or in their entirety only when the Group has no reasonable expectation of recovery. If the amount to be written off is greater than the accumulated loss allowance, the difference recorded as an expense in the period of write off. Any subsequent recoveries are credited to impairment on financial instrument in the Consolidated statement of profit and loss.

5.6 Restructured, rescheduled and modified loans

The Group sometimes makes concessions or modifications to the original terms of loans such as changing the instalment value or changing the tenor of the loan, as a response to the borrower's request. The Group considers the modification of the loan only before the loans gets credit impaired.

When the loan has been renegotiated or modified but not derecognised, the Group also reassesses whether there has been a significant increase in credit risk. The Group also considers whether the assets should be classified as Stage 3. Once an asset has been classified as restructured, it will remain restructured for a period of year from the date on which it has been restructured.

Loans which have been renegotiated or modified in accordance with RBI Notifications - RBI/2020-21/16 DOR.No.BP.BC/3/21.04.048/2020-21- Resolution Framework for COVID-19 related Stress and RBI/2020-21/17 DOR.No.BP.BC/4/21.04.048/2020-21- Micro, Small and Medium Enterprises (MSME) sector – Restructuring of Advances have been classified as Stage 2 due to significant increase in credit risk.

5.7 Derivative and Hedge accounting

Derivatives are only used for economic hedging purposes and not as speculative investments. However, where derivatives do not meet the hedge accounting criteria, they are classified as 'held for trading' for accounting purposes and are accounted for at FVPL.

Derivatives are initially recognised at fair value at the date a derivative contract is entered into and are subsequently remeasured to their fair value at each balance sheet date. The resulting gain/loss is recognised in profit or loss immediately unless the derivative is designated and is effective as a hedging instrument ,in which event the timing of the recognition in profit or loss depends on the nature of the hedge relationship

The Group makes use of derivative instruments to manage exposures to interest rate and foreign currency. In order to manage particular risks, the Group applies hedge accounting for transactions that meet specified criteria.

At the inception of a hedge relationship, the Group formally designates and documents the hedge relationship to which the Group wishes to apply hedge accounting and the risk management objective and strategy for undertaking the hedge. The documentation includes the Group's risk management objective and strategy for undertaking hedge, the hedging/economic relationship, the hedged item or transaction, the nature of the risk being hedged, hedge ratio and how the entity will assess the effectiveness of changes in the hedging instrument's fair value in offsetting the exposure to changes in the hedged item's fair value or cash flows attributable to the hedged risk. Such hedges are expected to be highly effective in achieving offsetting changes in fair value or cash flows and are assessed on an ongoing basis to determine that they actually have been highly effective throughout the financial reporting periods for which they were designated.

Annexure V

Hedges that meet the strict criteria for hedge accounting are accounted for as cash flow hedge

A cash flow hedge is a hedge of the exposure to variability in cash flows that is attributable to a particular risk associated with a recognised asset or liability (such as all or some future interest payments on variable rate debt) or a highly probable forecast transaction and could affect profit or loss.

For designated and qualifying cash flow hedges, the effective portion of the cumulative gain or loss on the hedging instrument is initially recognised directly in OCI within equity (cash flow hedge reserve).

The ineffective portion of the gain or loss on the hedging instrument is recognised immediately in net gain/loss on fair value changes in the profit and loss statement.

When the hedged cash flow affects the statement of profit and loss, the effective portion of the gain or loss on the hedging instrument is recorded in the corresponding income or expense line of the statement of profit and loss. When the forecast transaction subsequently results in the recognition of a non-financial asset or a non-financial liability, the gains and losses previously recognised in OCI are reversed and included in the initial cost of the asset or liability.

When a hedging instrument expires, is sold, terminated, exercised, or when a hedge no longer meets the criteria for hedge accounting, any cumulative gain or loss that has been recognised in OCI at that time re-mains in OCI and is recognised when the hedged forecast transaction is ultimately recognised in the statement of profit and loss. When a forecast transaction is no longer expected to occur, the cumulative gain or loss that was reported in OCI is immediately transferred to the statement of profit and loss.

5.8 Recognition of interest income

5.8.1 The effective interest rate method

Under Ind AS 109 interest income is recorded using the effective interest rate ('EIR') method for all financial instruments measured at amortised cost. The EIR is the rate that discounts estimated future cash receipts through the expected life of the financial instrument to the net carrying amount of the financial asset.

Interest Income

The EIR (and therefore, the amortised cost of the asset) is calculated by taking into account the fees and costs that are an integral part of the EIR. The Group recognises interest income using a rate of return that represents the best estimate of a constant rate of return over the life of the loan. For credit-impaired financial assets interest income is calculated by applying the EIR to the amortised cost of the credit-impaired financial assets (i.e. the gross carrying amount less the allowance for expected credit losses).

5.9 Taxes

5.9.1 Current Tax

Current tax assets and liabilities for the current and prior years are measured at the amount expected to be recovered from, or paid to, the taxation authorities. The tax rates and tax laws used to compute the amount are those that are enacted, or substantively enacted, by the reporting date in the countries where the Group operates and generates taxable income.

Current income tax relating to items recognised outside profit or loss is recognised outside profit or loss (either in other comprehensive income or in equity). Current tax items are recognised in correlation to the underlying transaction either in OCI or directly in equity. Management periodically evaluates positions taken in the tax returns with respect to

Annexure V

situations in which applicable tax regulations are subject to interpretation and establishes provisions where appropriate.

5.9.2 Deferred Tax

Deferred tax is provided on temporary differences at the reporting date between the tax bases of assets and liabilities and their carrying amounts for financial reporting purposes.

Deferred tax liabilities are recognised for all taxable temporary differences, except:

- ▶ In respect of taxable temporary differences associated with investments in subsidiaries, where the *timing* of the reversal of the temporary differences can be controlled and it is probable that the temporary differences will not reverse in the foreseeable future
 - Deferred tax assets are recognised for all deductible temporary differences, the carry forward of unused tax credits and any unused tax losses. Deferred tax assets are recognised to the extent that it is probable that taxable profit will be available against which the deductible temporary differences, and the carry forward of unused tax credits and unused tax losses can be utilised, except:
- ▶ When the deferred tax asset relating to the deductible temporary difference arises from the initial recognition of an asset or liability in a transaction that is not a business combination and, at the time of the transaction, affects neither the accounting profit nor taxable profit or loss
- ▶ In respect of deductible temporary differences associated with investments in subsidiaries, associates and interests in joint ventures, deferred tax assets are recognised only to the extent that it is probable that the temporary differences will reverse in the foreseeable future and taxable profit will be available against which the temporary differences can be utilised

The carrying amount of deferred tax assets is reviewed at each reporting date and reduced to the extent that it is no longer probable that sufficient taxable profit will be available to allow all or part of the deferred tax asset to be utilised. Unrecognised deferred tax assets are re-assessed at each reporting date and are recognised to the extent that it has become probable that future taxable profits will allow the deferred tax asset to be recovered.

Deferred tax assets and liabilities are measured at the tax rates that are expected to apply in the year when the asset is realised or the liability is settled, based on tax rates (and tax laws) that have been enacted or substantively enacted at the reporting date. Deferred tax relating to items recognised outside profit or loss is recognised outside profit or loss (either in other comprehensive income or in equity). Deferred tax items are recognised in correlation to the underlying transaction either in OCI or directly in equity.

Deferred tax assets and deferred tax liabilities are offset if a legally enforceable right exists to set off current tax assets against current tax liabilities and the deferred taxes relate to the same taxable entity and the same taxation authority.

5.9.3 Minimum Alternative Tax (MAT)

Minimum alternate tax (MAT) paid in a year is charged to the statement of profit and loss as current tax for the year. The deferred tax asset is recognised for MAT credit available only to the extent that it is probable that the concerned Group will pay normal income tax during the specified period, i.e., the period for which MAT credit is allowed to be carried forward. In the year in which the Group recognizes MAT credit as an asset, it is created by way of credit to the statement of profit and loss and shown as part of deferred tax asset. The Group reviews the "MAT credit entitlement" asset at each reporting date and writes down the asset to the extent that it is no longer probable that it will pay normal tax during the specified period.

Annexure V

5.10 Investment Property

Investment property represents property held to earn rentals or for capital appreciation or both.

Investment properties are measured initially at cost, including transaction costs. Subsequent to initial recognition, investment properties are stated at cost less accumulated depreciation and accumulated impairment loss, if any.

Depreciation on building classified as investment property has been provided on the straightline method over a period of 60 years based on the Group's estimate of their useful lives taking into consideration technical factors, which is the same as the period prescribed in Sch II to the Companies Act 2013.

Though the Group measures investment property using cost based measurement, the fair value of investment property is disclosed in the notes. Fair values are determined based on an annual evaluation performed by an external independent valuer applying valuation models.

Investment properties are derecognised either when they have been disposed of or when they are permanently withdrawn from use and no future economic benefit is expected from their disposal. The difference between the net disposal proceeds and the carrying amount of the asset is recognised in the statement of profit and loss in the period of derecognition.

5.11 Property, plant and equipment

Property plant and equipment is stated at cost excluding the costs of day-to-day servicing, less accumulated depreciation and accumulated impairment in value. Changes in the expected useful life are accounted for by changing the amortisation period or methodology, as appropriate, and treated as changes in accounting estimates.

Depreciation is calculated using the straight–line method to write down the cost of property and equipment to their residual values over their estimated useful lives which is similar to those provided under Schedule II. Land is not depreciated.

Useful life of assets which is same as those prescribed as per Schedule II of the Companies Act, 2013:

Asset description	Estimated Useful Life
Buildings	60 years
Computer Equipment	3 years
Other Equipment	5 years
Leasehold improvements	Lease period or 5 years whichever is lower

Useful life of assets based on Management's estimation and which are different from those specified in schedule II:

Asset description	Estimated Useful Life	
Furniture and Fixtures *	5 years	
Vehicles *	5 years	
Membership card of stock exchanges	10 years	

^{*}The Group, based on technical assessment made by technical expert and management estimate, depreciates Furniture & Fixtures and vehicles over estimated useful lives which are different from the useful life prescribed in Schedule II to the Companies Act, 2013.

Annexure V

The residual values, useful lives and methods of depreciation of property, plant and equipment are reviewed at each financial year end and adjusted prospectively, if appropriate.

Assets individually costing less than or equal to $\stackrel{?}{\sim}$ 5,000 are fully depreciated in the year of acquisition.

Property plant and equipment is derecognised on disposal or when no future economic benefits are expected from its use. Any gain or loss arising on derecognition of the asset (calculated as the difference between the net disposal proceeds and the carrying amount of the asset) is recognised in other income / expense in the statement of profit and loss in the year the asset is derecognised. The date of disposal of an item of property, plant and equipment is the date the recipient obtains control of that item in accordance with the requirements for determining when a performance obligation is satisfied in Ind AS 115.

Right-of-use assets are depreciated from the commencement date on a straight-line basis over the shorter of the lease term and useful life of the underlying asset.

5.12 Intangible assets

The Group's other intangible assets mainly include the value of computer software. An intangible asset is recognised only when its cost can be measured reliably and it is probable that the expected future economic benefits that are attributable to it will flow to the Group. Intangible assets acquired separately are measured on initial recognition at cost. Subsequently, they are carried at cost less accumulated amortisation and impairment losses if any, and are amortised over their estimated useful life on the straight line basis over a 3 year period or the license period whichever is lower. The carrying amount of the assets is reviewed at each Balance sheet date to ascertain impairment based on internal or external factors. Impairment is recognised, if the carrying value exceeds the higher of the net selling price of the assets and its value in use.

5.13 Impairment of non-financial assets

The Group assesses, at each reporting date, whether there is an indication that an asset may be impaired. If any indication exists, or when annual impairment testing for an asset is required, the Group estimates the asset's recoverable amount. An asset's recoverable amount is the higher of an asset's or cash-generating unit's (CGU) fair value less costs of disposal and its value in use. Recoverable amount is determined for an individual asset, unless the asset does not generate cash inflows that are largely independent of those from other assets or Group of assets. When the carrying amount of an asset or CGU exceeds its recoverable amount, the asset is considered impaired and is written down to its recoverable amount.

In assessing value in use, the estimated future cash flows are discounted to their present value using a pre-tax discount rate that reflects current market assessments of the time value of money and the risks specific to the asset. In determining fair value less costs of disposal, recent market transactions are taken into account. If no such transactions can be identified, an appropriate valuation model is used. These calculations are corroborated by valuation multiples, quoted share prices for publicly traded companies or other available fair value indicators.

The Group bases its impairment calculation on detailed budgets and forecast calculations, which are prepared separately for each of the Group's CGUs to which the individual assets are allocated. These budgets and forecast calculations generally cover a period of five years. For longer periods, a long-term growth rate is calculated and applied to project future cash flows after the fifth year. To estimate cash flow projections beyond periods covered by the most recent budgets/forecasts, the Group extrapolates cash flow projections in the budget using a steady or declining growth rate for subsequent years, unless an increasing rate can

Annexure V

be justified. In any case, this growth rate does not exceed the long-term average growth rate for the products, industries, or country or countries in which the entity operates, or for the market in which the asset is used.

Impairment losses of continuing operations, are recognised in the statement of profit and loss.

For assets excluding goodwill, an assessment is made at each reporting date to determine whether there is an indication that previously recognised impairment losses no longer exist or have decreased. If such indication exists, the Group estimates the asset's or CGU's recoverable amount. A previously recognised impairment loss is reversed only if there has been a change in the assumptions used to determine the asset's recoverable amount since the last impairment loss was recognised. The reversal is limited so that the carrying amount of the asset does not exceed its recoverable amount, nor exceed the carrying amount that would have been determined, net of depreciation, had no impairment loss been recognised for the asset in prior years. Such reversal is recognised in the statement of profit or loss unless the asset is carried at a revalued amount, in which case, the reversal is treated as a revaluation increase.

Goodwill is tested for impairment annually and when circumstances indicate that the carrying value may be impaired. Impairment is determined for goodwill by assessing the recoverable amount of each CGU (or group of CGUs) to which the goodwill relates. When the recoverable amount of the CGU is less than its carrying amount, an impairment loss is recognised. Impairment losses relating to goodwill cannot be reversed in future periods.

Intangible assets with indefinite useful lives are tested for impairment annually at the CGU level, as appropriate, and when circumstances indicate that the carrying value may be impaired.

5.14 Employee benefits

(i) Short-term obligations

Liabilities for wages and salaries, including non-monetary benefits that are expected to be settled wholly within 12 months after the end of the period in which the employees render the related service are recognised in respect of employees' services up to the end of the reporting period and are measured at the amounts expected to be paid when the liabilities are settled. The liabilities are presented as employee benefit obligations in the balance sheet.

(ii) Post-employment obligations

The Group operates the following post-employment schemes:

- (a) defined contribution plans such as provident fund
- (b) defined benefit plans such as gratuity, pension, post-employment medical plans

Retirement benefit in the form of provident fund is a defined contribution scheme. The Group has no obligation, other than the contribution payable to the provident fund. The Group recognises contribution payable to the provident fund scheme as an expense, when an employee renders the related service. If the contribution payable to the scheme for service received before the balance sheet date exceeds the contribution already paid, the deficit payable to the scheme is recognised as a liability after deducting the contribution already paid. If the contribution already paid exceeds the contribution due for services received before the balance sheet date, then excess is recognised as an asset to the extent that the pre-payment will lead to, for example, a reduction in future payment or a cash refund.

Employees' State Insurance: The Group contributes to Employees State Insurance Scheme and recognizes such contribution as an expense in the Statement of Profit and Loss in the period when services are rendered by the employees.

Annexure V

Superannuation: The Group contributes a sum equivalent to 15% of eligible employees' salary to a Superannuation Fund administered by trustees and managed by Life Insurance Corporation of India ("LIC"). The Group has no liability for future Superannuation Fund benefits other than its contribution and recognizes such contributions as an expense in the Statement of Profit and Loss in the period when services are rendered by the employees.

The Group makes contribution to a Gratuity Fund administered by trustees and managed by LIC. The Group accounts its liability for future gratuity benefits based on actuarial valuation, as at the Balance Sheet date, determined every year by an independent actuary using the Projected Unit Credit method.

Re-measurements, comprising of actuarial gains and losses, the effect of the asset ceiling, excluding amounts included in net interest on the net defined benefit liability and the return on plan assets (excluding amounts included in net interest on the net defined benefit liability), are recognised immediately in the balance sheet with a corresponding debit or credit to retained earnings through OCI in the period in which they occur. Remeasurements are not reclassified to profit or loss in subsequent periods.

Past service costs are recognised in profit or loss on the earlier of:

The date of the plan amendment or curtailment, and

The date that the Group recognises related restructuring costs

Net interest is calculated by applying the discount rate to the net defined benefit liability or asset. The Group recognises the following changes in the net defined benefit obligation as an expense in the Consolidated statement of profit and loss:

- ► Service costs comprising current service costs, past-service costs, gains and losses on curtailments and non-routine settlements; and
- Net interest expense or income.

5.15 Share Based Payments

Stock options are granted to the employees under the stock option scheme. The costs of stock options granted to the employees (equity-settled awards) of the Group are measured at the fair value of the equity instruments granted. For each stock option, the measurement of fair value is performed on the grant date. The grant date is the date on which the Group and the employees agree to the stock option scheme. The fair value so determined is revised only if the stock option scheme is modified in a manner that is beneficial to the employees.

This cost is recognised, together with a corresponding increase in share-based payment (SBP) reserves in equity, over the period in which the performance and/or service conditions are fulfilled in employee benefits expense. The cumulative expense recognised for equity-settled transactions at each reporting date until the vesting date reflects the extent to which the vesting period has expired and the Group's best estimate of the number of equity instruments that will ultimately vest. The statement of profit and loss expense or Credit for a period represents the movement in cumulative expense recognised as at the beginning and end of that period and is recognised in employee benefits expense.

The dilutive effect of outstanding options is reflected as additional share dilution in the computation of diluted earnings per share.

If the options vests in instalments (i.e. the options vest pro rata over the service period), then each instalment is treated as a separate share option grant because each instalment has a different vesting period.

Annexure V

5.16 Provisions

Provisions are recognised when the Group has a present obligation (legal or constructive) as a result of past events, and it is probable that an outflow of resources embodying economic

benefits will be required to settle the obligation, and a reliable estimate can be made of the amount of the obligation. When the effect of the time value of money is material, the Group determines the level of provision by discounting the expected cash flows at a pre-tax rate reflecting the current rates specific to the liability. The expense relating to any provision is presented in the statement of profit and loss net of any reimbursement.

5.16.1 Provision for Claw Back of Commission Income

The estimated liability for claw back of commission income is recorded in the period in which the underlying revenue is recognised. These estimates are established using historical information on the nature, frequency and expected average cost of claw back and management estimates regarding possible future incidence. The estimates used for accounting of claw back claims are reviewed periodically and revisions are made as required.

5.17 Dividends on ordinary shares

The Group recognises a liability to make cash distributions to equity holders of the parent when the distribution is authorised and the distribution is no longer at the discretion of the Group. As per the Companies Act, 2013 in India, a distribution is authorised when it is approved by the shareholders. A corresponding amount is recognised directly in equity.

5.18 Determination of Fair value

The Group measures financial instruments, such as, derivatives at fair value at each balance sheet date.

Fair value is the price that would be received to sell an asset or paid to transfer a liability in an orderly transaction between market participants at the measurement date. The fair value measurement is based on the presumption that the transaction to sell the asset or transfer the liability takes place either:

- ▶ In the principal market for the asset or liability, or
- ▶ In the absence of a principal market, in the most advantageous market for the asset or liability

The principal or the most advantageous market must be accessible by the Group.

The fair value of an asset or a liability is measured using the assumptions that market participants would use when pricing the asset or liability, assuming that market participants act in their economic best interest.

A fair value measurement of a non-financial asset takes into account a market participant's ability to generate economic benefits by using the asset in its highest and best use or by selling it to another market participant that would use the asset in its highest and best use.

The Group uses valuation techniques that are appropriate in the circumstances and for which sufficient data are available to measure fair value, maximising the use of relevant observable inputs and minimising the use of unobservable inputs.

In order to show how fair values have been derived, financial instruments are classified based on a hierarchy of valuation techniques, as summarised below:

▶ **Level 1 financial instruments** —Those where the inputs used in the valuation are unadjusted quoted prices from active markets for identical assets or liabilities that the Group has access to at the measurement date. The Group considers markets as active only if there are sufficient trading activities with regards to the volume and liquidity of the

Annexure V

identical assets or liabilities and when there are binding and exercisable price quotes available on the balance sheet date.

- ▶ Level 2 financial instruments—Those where the inputs that are used for valuation and are significant, are derived from directly or indirectly observable market data available over the entire period of the instrument's life. Such inputs include quoted prices for similar assets or liabilities in active markets, quoted prices for identical instruments in inactive markets and observable inputs other than quoted prices such as interest rates and yield curves, implied volatilities, and credit spreads. In addition, adjustments may be required for the condition or location of the asset or the extent to which it relates to items that are comparable to the valued instrument. However, if such adjustments are based on unobservable inputs which are significant to the entire measurement, the Group will classify the instruments as Level 3.
- ▶ **Level 3 financial instruments** –Those that include one or more unobservable input that is significant to the measurement as whole.

For assets and liabilities that are recognised in the financial statements on a recurring basis, the Group determines whether transfers have occurred between levels in the hierarchy by reassessing categorisation (based on the lowest level input that is significant to the fair value measurement as a whole) at the end of each reporting period.

The Group evaluates the levelling at each reporting period on an instrument-by-instrument basis and reclassifies instruments when necessary based on the facts at the end of the reporting period.

5.19 Recognition of Income

Revenue (other than for those items to which Ind AS 109 Financial Instruments are applicable) is measured at fair value of the consideration received or receivable.

The Group recognises revenue from contracts with customers based on a five step model as set out in Ind 115:

Step 1: Identify contract(s) with a customer: A contract is defined as an agreement between two or more parties that creates enforceable rights and obligations and sets out the criteria for every contract that must be met.

Step 2: Identify performance obligations in the contract: A performance obligation is a promise in a contract with a customer to transfer a good or service to the customer.

Step 3: Determine the transaction price: The transaction price is the amount of consideration to which the Group expects to be entitled in exchange for transferring promised goods or services to a customer, excluding amounts collected on behalf of third parties.

Step 4: Allocate the transaction price to the performance obligations in the contract: For a contract that has more than one performance obligation, the Group allocates the transaction price to each performance obligation in an amount that depicts the amount of consideration to which the Group expects to be entitled in exchange for satisfying each performance obligation.

Step 5: Recognise revenue when (or as) the Group satisfies a performance obligation.

5.19.1 Interest on overdue balances and Other Charges

Overdue interest in respect of loans is recognised upon realisation.

5.19.2 Fee Income & Sale of Services

- a) Fee income from loans are recognised upon satisfaction of following:
 - i) Completion of service
 - ii) and realisation of the fee income.
- Servicing and collections fees on assignment are recognised upon completion of service.

Annexure V

- Advertising income is recognised over the contract period as and when related services are rendered.
- d) Revenue from contract with customer is recognised point in time when performance obligation is satisfied (when the trade is executed). These include brokerage fees which is charged per transaction executed.

5.19.3 Contract Balances

Contract assets

A contract asset is the right to consideration in exchange for services transferred to the customer. If the Group performs by transferring services to a customer before the customer pays consideration or before payment is due, a contract asset is recognised for the earned consideration that is conditional.

Contract liabilities

A contract liability is the obligation to transfer services to a customer for which the Group has received consideration (or an amount of consideration is due) from the customer. If a customer pays consideration before the Group transfers services to the customer, a contract liability is recognised when the payment is made or the payment is due (whichever is earlier). Contract liabilities are recognised as revenue when the Group performs under the contract.

5.20 Dividend Income

Dividend income (including from FVOCI investments) is recognised when the Group's right to receive the payment is established and it is probable that the economic benefits associated with the dividend will flow to the entity and the amount of the dividend can be measured reliably. This is generally when the shareholders approve the dividend.

5.21 Input Tax credit (Goods and Service Tax)

Input Tax Credit is accounted for in the books in the period when the underlying service / supply received is accounted to the extent permitted as per the applicable regulatory laws and when there is no uncertainty in availing / utilising the same. The ineligible input credit is charged off to the respective expense or capitalised as part of asset cost as applicable.

5.22 Foreign Currency transactions

The Group's financial statements are presented in Indian Rupees (INR) which is also the Group's functional currency.

Transactions in foreign currencies are initially recorded by the Group at their respective functional currency spot rates at the date the transaction first qualifies for recognition.

Foreign currency denominated monetary assets and liabilities are translated at the functional currency spot rates of exchange at the reporting date and exchange gains and losses arising on settlement and restatement are recognized in the statement of profit and loss.

Non-monetary items that are measured in terms of historical cost in a foreign currency are translated using the exchange rates at the dates of the initial transactions. Non-monetary items measured at fair value in a foreign currency are translated using the exchange rates at the date when the fair value is determined. The gain or loss arising on translation of non-monetary items measured at fair value is treated in line with the recognition of the gain or loss on the change in fair value of the item (i.e., translation differences on items whose fair value gain or loss is recognized in OCI or profit or loss are also recognized in OCI or profit or loss, respectively).

Annexure V

5.23 Earnings Per Share

Basic Earnings Per Share is calculated by dividing the net profit or loss for the period attributable to equity shareholders by the weighted average number of equity shares outstanding during the period.

The weighted average number of equity shares outstanding during the period and for all periods presented is adjusted for events, such as bonus shares, other than the conversion of potential equity shares, that have changed the number of equity shares outstanding, without a corresponding change in resources. For the purpose of calculating diluted earnings per share, the net profit or loss for the period attributable to equity shareholders and the weighted average number of shares outstanding during the period is adjusted for the effects of all dilutive potential equity shares.

5.24 Segment Information

The accounting policies adopted for Segment reporting are in line with the accounting policies of the Group with the following additional policies:

Revenue and expenses have been identified to segments on the basis of their relationship to the operating activities of the Segment. Revenue and expenses, which relate to the enterprise as a whole and are not allocable to Segments on a reasonable basis have been included under "Un-allocable".

Assets and liabilities have been identified to segments on the basis of their relationship to the operating activities of the segment. Assets and liabilities, which relate to the enterprise as a whole and are not allocable to segments on a reasonable basis have been included under "Un-allocable".

5.25 Cash and Cash equivalents

Cash and cash equivalent in the balance sheet comprise cash at banks and on hand and short-term deposits with an original maturity of three months or less, which are subject to an insignificant risk of changes in value.

5.26 Cash Flow Statement

Cash flows are reported using the indirect method, where by profit / (loss) before tax is adjusted for the effects of transactions of non-cash nature and any deferrals or accruals of past or future cash receipts or payments

For the purpose of the Statement of Cash Flows, cash and cash equivalents as defined above, net of outstanding bank overdrafts as they are considered an integral part of cash management of the Group.

5.27 Leases

The Group's lease asset consists of leases for buildings. The Group assesses whether a contract contains a lease, at inception of a contract. A contract is, or contains, a lease If the contract conveys the right to control the use of an identified asset for a period of time in exchange for consideration. To assess whether a contract conveys the right to control the use of an identified asset, the Group assesses whether: (i) the contract involves the use of an identified asset (ii) the Group has substantially all of the economic benefits from the use of the asset through the period of the lease and (iii) the Group has the right to direct the use of the asset.

At the date of commencement of the lease, the Group recognises a right-of-use asset ("ROU") and a corresponding lease liability for all lease arrangements in which it is a lessee, except for leases with a term of twelve months or less (short-term leases) and low value leases. For these short-term and low value leases, the Group recognises the lease payments as an operating expense on a straight-line basis over the term of the lease.

Annexure V

Certain lease arrangements include the options to extend or terminate the lease before the end of the lease term. ROU assets and lease liabilities includes these options when it is reasonably certain that they will be exercised.

Right-of-Use assets are depreciated from the commencement date on a straight-line basis over the shorter of the lease term. Right to use assets are evaluated for recoverability whenever events or changes in the circumstances indicate that their carrying amounts may not be recoverable.

The lease liability is initially measured at amortised cost at the present value of the future lease payments. The lease payments are discounted using the incremental borrowing rates in the country of domicile of the leases. Lease liabilities are remeasured with a corresponding adjustment to the related right to use asset if the Group changes its assessment if the whether it will exercise an extension or a termination option.

ROU asset has been presented under Property, plant and equipment while lease liability is presented under Other Financial Liabilities in the Balance Sheet. Lease payments made by the Group are classified as financing cash flows.

The Group applies the short-term lease recognition exemption to its short-term leases of Buildings (i.e., those leases that have a lease term of 12 months or less from the commencement date and do not contain a purchase option). Lease payments on short-term leases are recognised as expense on a straight-line basis over the lease term.

5.28 Trade receivable

The Group follows 'simplified approach' for recognition of impairment loss allowance on trade receivables. The application of simplified approach does not require the Group to track changes in credit risk. Rather, it recognises impairment loss allowance based on lifetime ECLs at each reporting date, right from its initial recognition. The Group uses a provision matrix to determine impairment loss allowance on portfolio of its trade receivables. The provision matrix is based on its historically observed default rates over the expected life of the trade receivables and is adjusted for forward-looking estimates. At every reporting date, the historical observed default rates are updated for changes in the forward-looking estimates.

6A. Significant accounting judgements, estimates and assumptions

The preparation of the Group's financial statements requires management to make judgements, estimates and assumptions that affect the reported amount of revenues, expenses, assets and liabilities, and the accompanying disclosures, as well as the disclosure of contingent liabilities. Uncertainty about these assumptions and estimates could result in outcomes that require a material adjustment to the carrying amount of assets or liabilities affected in future period

In the process of applying the Group's accounting policies, management has made the following judgements/estimates, which have a significant risk of causing a material adjustment to the carrying amounts of assets and liabilities.

i) De-recognition of Financial instruments

The Group enters into securitisation transactions where financial assets are transferred to a structured entity for a consideration. The financial assets transferred qualify for derecognition only when substantial risk and rewards are transferred.

This assessment includes judgements reflecting all relevant evidence including the past performance of the assets transferred and credit risk that the Group has been exposed to. Based on this assessment, the Group believes that the credit enhancement provided

Annexure V

pursuant to the transfer of financial assets under securitisation are higher than the loss incurred on the similar portfolios of the Group hence it has been concluded that securitisation transactions entered by the Group does not qualify de-recognition since substantial risk and rewards of the ownership has not been transferred. The transactions are treated as financing arrangements and the sale consideration received is treated as borrowings.

ii) Fair value of financial instruments

The fair value of financial instruments is the price that would be received to sell an asset or paid to transfer a liability in an orderly transaction in the principal (or most advantageous) market at the measurement date under current market conditions (i.e., an exit price) regardless of whether that price is directly observable or estimated using another valuation technique. When the fair values of financial assets and financial liabilities recorded in the balance sheet cannot be derived from active markets, they are determined using a variety of valuation techniques that include the use of valuation models. The inputs to these models are taken from observable markets where possible, but where this is not feasible, estimation is required in establishing fair values. Judgements and estimates include considerations of liquidity and model inputs related to items such as credit risk (both own and counterparty), funding value adjustments, correlation and volatility. For further details about determination of fair value please see Fair value note in Accounting policy

iii) Impairment of financial asset

The measurement of impairment losses across all categories of financial assets requires judgement, in particular, the estimation of the amount and timing of future cash flows and collateral values when determining impairment losses and the assessment of a significant increase in credit risk. These estimates are driven by a number of factors, changes in which can result in different levels of allowances.

The Group's ECL calculations are outputs of complex models with a number of underlying assumptions regarding the choice of variable inputs and their interdependencies. Elements of the ECL models that are considered accounting estimates include:

- ► The Group's criteria for assessing if there has been a significant increase in credit risk and so allowances for financial assets should be measured on a LTECL basis and the qualitative assessment
- ▶ The segmentation of financial assets when their ECL is assessed on a collective basis
- ▶ Development of ECL models, including the various formulas and the choice of inputs
- ▶ Determination of temporary adjustments as qualitative adjustment or overlays based on broad range of forward looking information as economic inputs

The Group has considered the impact of Covid-19 pandemic and the moratorium given to borrowers pursuant to the Covid-19 regulatory package announced by Reserve Bank of India, in determination of impairment allowance for the year. Also refer note 2.3.

It has been the Group's policy to regularly review its models in the context of actual loss experience and adjust when necessary.

iv) Leases

a. Determining the lease term of contracts with renewal and termination options – Group as lessee

The Group determines the lease term as the non-cancellable term of the lease, together with any periods covered by an option to extend the lease if it is reasonably

Annexure V

certain to be exercised, or any periods covered by an option to terminate the lease, if it is reasonably certain not to be exercised. The Group applies judgement in evaluating whether it is reasonably certain whether or not to exercise the option to renew or terminate the lease. That is, it considers all relevant factors that create an economic incentive for it to exercise either the renewal or termination.

b. Estimating the incremental borrowing rate

The Group cannot readily determine the interest rate implicit in the lease, therefore, it uses its incremental borrowing rate (IBR) to measure lease liabilities. The IBR is the rate of interest that the Group would have to pay to for its borrowings.

v) Provisions and other contingent liabilities

When the Group can reliably measure the outflow of economic benefits in relation to a specific case and considers such outflows to be probable, the Group records a provision against the case. Where the probability of outflow is considered to be remote, or probable, but a reliable estimate cannot be made, a contingent liability is disclosed.

Given the subjectivity and uncertainty of determining the probability and amount of losses, the Group takes into account a number of factors including legal advice, the stage of the matter and historical evidence from similar incidents. Significant judgement is required to conclude on these estimates.

vi) Business Model Assessment.

The Group from time to time enters into direct bilateral assignment deals, which qualify for de-recognition under Ind AS 109. Accordingly, the assessment of the business model for managing its financial assets its financial assets becomes a critical judgement.

Further, the Group also made an investment in the Government securities in order to comply the liquidity ratio compliance as required by RBI pursuant to its master directions. The Group intends to hold these assets till maturity expects that any sale if any necessitated by requirements are likely to be infrequent and immaterial. Accordingly the related assessment becomes a critical judgement to determine the business model for such financial assets under Ind AS.

Refer Note 5.1.4.1.1 for related details.

6B. Amendments to Ind AS 116: Covid-19-Related Rent Concessions

The amendments provide relief to lessees from applying Ind AS 116 guidance on lease modification accounting for rent concessions arising as a direct consequence of the Covid-19 pandemic. As a practical expedient, a lessee may elect not to assess whether a Covid-19 related rent concession from a lessor is a lease modification. A lessee that makes this election accounts for any change in lease payments resulting from the Covid-19 related rent concession the same way it would account for the change under Ind AS 116, if the change were not a lease modification.

The amendments are applicable for annual reporting periods beginning on or after the 1 April 2020. In case, a lessee has not yet approved the financial statements for issue before the issuance of this amendment, then the same may be applied for annual reporting periods beginning on or after the 1 April 2019. This amendment had no significant impact on the Consolidated financial statements of the Group.

Note: 7 CASH AND CASH EQUIVALENTS

Particulars	As at March 31, 2022	As at March 31, 2021	As at March 31, 2020
Cash on hand	16	32	3
Balances with banks			-
- In Current Accounts	117	1,389	615
- In Deposit Accounts - Original maturity 3 months or less	2,540	29	2,861
Cheques, drafts on hand	26	30	1
Total	2,699	1,480	3,480

Note 8: BANK BALANCES OTHER THAN CASH AND CASH EQUIVALENTS

	As at March 31, 2022	As at March 31, 2021	As at March 31, 2020
Particulars		1101011 01, 2021	
- In Deposit Accounts - Original maturity more than 3 months			
	1,083	2,787	3,118
- Non current bank balances	41	15	19
- In earmarked accounts			
-Margin account for borrowings	139	106	4
- In Unpaid Dividend Accounts	1	1	1
- Deposits with Banks as collateral towards securitisation loan	339	320	378
-Deposits with Banks as collateral towards Overdraft facility (Refer Note 20)	-	570	-
-Escrow account on unclaimed debentures	_	_	
Other deposit Account on amalgamation of Cholamandalam Factoring Limited	_	_	_
Total	1,603	3,799	3,520

Note 9: DERIVATIVE FINANCIAL INSTRUMENTS

Part I	As Notional amounts	at 31st March Fair Value - Assets	2022 Fair Value - Liabilities	Notional amounts	As at 31st March 2021 Fair Value -Assets	<u>Fair Value -</u> Liabilities	Notional amounts	As at 31st March 2020 Fair Value -Assets	<u>Fair Value -</u> Liabilities
(i)Other derivatives - Cross Currency Interest Rate Swap	1,897	108	-	2,344	26	9	2,344	114	
(ii) Overnight Index Swaps	-	-	3	-	-	-	2,5	-	_
(iii) Forward Contracts	1,949	79	167	1,403	20	118	-	-	-
Total Derivative financial Instruments	3,846	187	170	3,747	46	127	2,344	114	
Included in above (Part I) are derivatives held for hedging and risk management purposes as follows: (i)Cash flow hedging: Others - Cross currency interest rate swap	1,897	108	-	2,344	26	9	2,344	114	-
(ii) Overnight Index Swaps	-	-	3	-	-	-	-	-	-
(iii) Forward Contracts	1,949	79	167	1,403	20	118	-	-	-
Total Derivative financial Instruments	3,846	187	170	3,747	46	127	2,344	114	-

The Group has a Board approved policy for entering into derivative transactions. Derivative transaction represents Currency ,Interest Rate Swaps and forward contracts. The Group undertakes such transactions for hedging interest/foreign exchange risk on borrowings. The Asset Liability Management Committee and Business Committee periodically monitors and reviews the risks involved.

The notional amount for interest rate swap represents the foreign currency borrowing on which Company has entered to hedge the variable interest rate.

Note: 10 RECEIVABLES

Particulars	As at March 31, 2022	As at March 31, 2021	As at March 31, 2020
(i)Trade Receivables			
Secured - Considered good*	32	30	27
Unsecured - Considered good	39	27	3
	71	57	30
Provision for Impairment on receivables	-	-	-
	71	57	30
Trade Receivables credit impaired	-	-	-
Provision for Impairment on receivables	-	-	-
Total Trade receivables			
Considered good	71	57	30
Trade Receivables credit impaired	-	-	-
Total	71	57	30
Provision for Impairment on receivables		-	
Subtotal (i)	71	57	30
(ii)Other Receivables			
Considered Good*	90	42	36
Subtotal (ii)	90	42	36
Total (i)+(ii)	161	99	66

*Includes dues from related parties Refer Note 39(b) and Refer Note 51 - Part 1 for ageing
No trade or other receivable are due from directors or other officers of the company either severally or jointly with any other person.

₹ in crores

Note: 11 LOANS (At amortised cost)

Particulars		As at March 31, 2022	As at March 31, 2021	As at March 31, 2020
(A)(i) Bills Discounted (ii) Term loans		371 76,103	134 68,149	86 56,833
	Total (A) Gross	76,474	68,283	56,919
Less: Impairment Allowance for (i) & (ii)		(2,329)	(2,444)	(1,523)
	Total (A) Net	74,145	65,839	55,396
(B)(i) Secured (ii) Unsecured		75,082 1,392	67,853 430	56,635 284
(ii) Olisecured	Total (B) - Gross	76,474	68,283	56,919
Less: Impairment Allowance	(2, 0.000	(2,329)	(2,444)	(1,523)
-	Total (B) - Net	74,145	65,839	55,396

All loans are in India and have been granted to individuals or entities other than public sector.

The Company has not granted loans and advances in the nature of loans to Promoters, Directors, Key Managerial Personnel or related parties u/s2(76) either repayable on demand or without specifying terms/period. Refer related party disclosure(Note 39)

Secured indicates loans secured, wholly or partly, by way of hypothecation of automobile assets and / or pledge of securities and / or equitable mortgage of property and / or advances generated out of loans and / or equipments and including undertaking to create a security.

Term loans includes unsecured short term loan to an associate. The loans have been classified under Stage 1 Category at the various reporting periods and related impairment provision as per the Group's accounting policy has been created. The details of the same are disclosed below:

	As at	As at	As at
Particulars	March 31, 2022	March 31, 2021	March 31, 2020
Loan - Oustanding Value			<u> </u>
White Data System India Private Limited - Associate	3	3	3
Impairment Provision			
White Data System India Private Limited - Associate*	0	0	0

^{*} Represents amount less than Rs 50 lakhs

₹ in crores

Note: 11.1 LOANS

An analysis of changes in the gross carrying amount and corresponding ECL allowances in relations to loans

		Gross Carrying				Impairment all		
	Stage 1	Stage 2	Stage 3	Total	Stage 1	Stage 2	Stage 3	Total
Bills discounted								
pening as on April 1, 2021 ew assets originated	97 333	-	37	134 333	1 3	-	34	3
ew assets originated xposure de-recognised /Matured/Repaid	(93)		(3)	(96)	(1)		(2)	(
ransfer to Stage 1	1	-	(1)	-	- '11'	-	- 127	- '
ransfer to Stage 2	-	-	-	-	-		-	-
ransfer to Stage 3	(4)	-	4	-	-	-		-
mpact on account of exposures transferred during the	-	-	-		-	-	1	
eriod between stages mpact of changes on items within the same stage							2	
Closing as on March 31, 2022	334	-	37	371	3	-	35	3
erm loans	44.054				500			
pening as on April 1, 2021 ew assets originated	61,251 32,211	4,231 137	2,666 85	68,148 32,433	537 169	710 14	1,163 12	2,4:
xposure de-recognised /Matured/Repaid	(20,992)	(2,164)	(785)	(23,941)	(366)	(263)	(152)	(78
ransfer to Stage 1	508	(393)	(115)	- (25,512)	101	(68)	(33)	-
ransfer to Stage 2	(4,776)	4.833	(57)	-	(74)	90	(16)	-
ansfer to Stage 3	(1.110)	(703)	1.813	-	(22)	(123)	145	-
npact on account of exposures transferred during the eriod between stages	1	49	77	127	-	384	440	8
npact of changes on items within the same stage frite off*	198 (311)	33 (205)	99 (478)	330 (994)	13 (17)	2 (87)	116 (384)	13 (48
losing as on March 31, 2022	66,980	5,818	3,305	76,103	341	659	1,291	2,29
Ils Discounted pening as on April 1, 2020	51	_	34	86	_	4	32	
w assets originated	97		4	101	1	- 7	1	
	(51)		(1)	(53)			(1)	
posure de-recongnised / Recovery from Active Loans	(31)		(1)	(33)			(1)	
covery from Matured Loans	-	-	-	-		-		-
ansfer to Stage 3		-	-	-	-	(4)	-	
pact on account of exposures transferred during the year	-	-	-	-	-	-	-	-
tween stages (net) spact of changes on items within the same stage (net)	_	-			-	-	2	
osing as on March 31, 2021	97	-	37	134	1	-	34	3
	•							
erm loans pening as on April 1, 2020								
ew assets originated	52.690 24,249	2.020 153	2.129 76	56.840 24,478	391 376	233 62	867 27	1.4
posure de-recongnised / Recovery from Active Loans	(11,860)	(588)	(475)	(12,923)	(202)	(45)	(80)	(3
covery from Matured Loans	-	-	-	-	-	-	-	-
ansfer to Stage 1	655	(568)	(87)	-	89	(61)	(28)	-
ansfer to Stage 2	(3.529)	3.600	(71)	-	(83)	107	(24)	-
ansfer to Stage 3	(813)	(437)	1.250	-	(21)	(54)	75	-
pact on account of exposures transferred during the year	1	105	78	184	1	481	345	8
tween stages npact of changes on items within the same stage			84	84			191	1
rite off*	(143)	(53)	(318)	(514)	(14)	(15)	(208)	(2
losing as on March 31, 2021	61,251	4,231	2,666	68,149	537	710	1,163	2,40
ills Discounted pening as on April 1, 2019								
ew assets originated / Increase in existing assets (Net)	54 51	-	35 3	89 54	-	-	32 1	
posure de-recognised / matured / repaid	(54)		(3)	(57)			(2)	
ansfer to Stage 3	- (34)	-	- (3)	- (3/)	-	-	- (2)	
npact on account of exposures transferred during the year	-	-	-	-	-	-	-	-
tween stages (net) spact of changes on items within the same stage (net)				_	_		1	
osing as on March 31, 2020	51		35	86			32	3
rm loans								
ening as on April 1, 2019	49.973	2.076	1.404	53.453	187	197	515	8
w assets originated / Increase in existing assets (Net)	25.492	258	95	25.845	286	40	40	3
oosure de-recognised / matured / repaid	(20,604)	(1,134)	(485)	(22,223)	(132)	(51)	(75)	(2
insfer to Stage 1	596	(560)	(37)	-	62	(52)	(10)	
ansfer to Stage 2	(1.846)	1.872	(26)	-	(8)	15	(7)	
nsfer to Stage 3	(761)	(429)	1.190	-	(3)	(40)	43	
pact on account of exposures transferred during the year ween stages	1	7	26	34	2	146	329	4
npact of changes on items within the same stage trite off	(168)	- (70)	45 (82)	45 (321)	- (3)	(22)	87 (56)	(
			/	/				
osing as on March 31, 2020	52,683	2.020	2.129	56.833	391	233	867	1.4

ECL across stages have been computed on collective basis.

The Group uses Days past due of the customer to determine the credit quality of loans

*Total write off includes Loss on disposal of repossessed vehicles - Rs 601 crores for the year ended March 31, 2022 (Rs 272 crores -March 31, 2021)

Note 11.2 Overdue greater than 90 days as on March 31,2022

Period	No. of cases	Principal outstanding as at Mar 31, 2022	Overdue Instalments*
March 31,2022	87,914	2,032	1,449
March 31,2021	60,090	1,633	1,165
March 31,2020	48,732	1,153	981

*Overdue instalments includes principal amount overdue and interest overdue

Note	: 1	2	INV	EST	MEN	TS
------	-----	---	-----	-----	-----	----

Particulars	As at March 31, 2022	As at March 31, 2021	As at March 31, 2020
Investment in Equity Instruments* a) Unquoted - FVOCI **			
Amaravathi Sri Venkatesa Paper Mills Limited 293,272 Equity shares of ₹ 10 each fully paid up#	-	-	-
Saraswat Co-operative Bank Limited 1,000 Equity shares of ₹ 10 each fully paid up# The Shamrao Vithal Co-operative Bank Limited	-	-	-
1,000 Equity shares of ₹ 25 each fully paid up# Chennai Willingdon Corporate Foundation 5 shares of ₹ 10 each: cost ₹ 50 only#	-	-	-
Chola Insurance Services Private Ltd. 19,133 Equity shares of ₹10 each fully paid up Madras Enterprises Private Limited	-	-	-
30,286 equity shares of ₹10 each fully paid up March 31, 2021 - Nil Shares MSE Financial Ltd	-	-	-
4,10,400 Equity shares of ₹1 each fully paid up March 31, 2021 - 2,85,000 Equity Shares#	-	-	-
b) Quoted - FVOCI Bombay Stock Exchange Limited 1,95,000 Equity shares of ₹ 2 each fully paid up			
March 31, 2021 - 65000 Equity Shares Coromandel Engineering Co. Ltd	18	4	2
25,00,100 Equity shares of ₹ 10 each fully paid up	8	7	3
c) Unquoted - FVTPL Faering Capital India Evolving Fund 21,662 units of ₹10 each fully paid up(as on March 31,2020-27,263 units)	6	3	3
d) Investment in Government Securities - amortised cost (Issued by Government of India)	1,544	1,546	-
Total	1,576	1,560	8

^{*}Investments are made in India

Note: 13 OTHER FINANCIAL ASSET

Particulars	As at March 31, 2022	As at March 31, 2021	As at March 31, 2020
At amortised cost Unsecured - considered good (unless otherwise stated)			
Security deposits	39	54	50
Interest only strip receivable	289	414	358
Covid Ex-gratia Claim Receivable	=	96	-
Other advances	7	4	5
Total	335	568	413

^{**} The Group has designated certain unquoted investments as FVOCI on the basis that these are not held for trading.

 $[\]ensuremath{\text{\#}}$ represents amount less than Rs 50 lakhs.

Note 14: Deferred Tax

	As at	As at	As at
Particulars	March 31, 2022	March 31, 2021	March 31, 2020
Deferred Tax Assets			
Impairment allowance for financial instruments	575	615	377
Provision for Contingencies and undrawn commitments	10	11	10
Provision for Claw back	-	-	-
Provision for Compensated Absences and Gratuity	21	18	13
Impact of Effective interest rate adjustment on Financial Assets	46	63	78
Difference in depreciation as per Books of Accounts and Income Tax Act, 1961	16	16	10
Carry forward of tax losses	1	-	2
MAT credit entitlement	3	-	3
Items recognised in OCI	-	39	28
Others	7	9	10
(A)	679	771	531
Deferred Tax Liability			
Impact of Effective interest rate adjustment on Financial Liabilities	1	2	4
Fair Valuation of Investment	2	-	-
Items recognised in OCI	1	-	-
(B)	4	2	4_
Net Deferred Tax Assets (A) - (B)	675	769	527

	Year ended Ma Income	rch 31, 2022	Year ended Marc	h 31, 2021	Year ended Ma Income	rch 31, 2020
Particulars	Statement	OCI	Statement	OCI	Statement	OCI
Deferred Tax Assets						
Impairment allowance for financial instruments	40	-	(237)	-	(53)	-
Provision for Contingencies and undrawn commitments	1	-	(1)	-	4	-
Provision for Claw back	-	-	-	-	-	-
Provision for Compensated Absences and Gratuity	(3)	-	(5)	-	-	-
Impact of Effective interest rate adjustment on Financial Assets	17	-	15	-	19	-
Contract liability as per IND AS 115	-	-	-	-	6	-
Difference in depreciation as per Books of Accounts and Income Tax Act, 1961	-	-	(6)	-	(3)	-
Carry forward of tax losses and MAT entitlement credit	(4)	-	4	-	-	-
Others	2	-	1	-	(2)	-
(A)	53	-	(229)	-	(29)	-
Deferred Tax Liability						
Impact of Effective interest rate adjustment on Financial Liabilities	1	-	2	-	4	-
Fair Valuation of Investment	(2)	-	-	-	-	-
Re-measurement gains / (losses) on defined benefit plans (Net)	- ' '	-	-	-	-	1
Net (Loss)/gain on equity instrument designated at FVOCI	-	(1)	-	-	-	-
Cashflow Hedge Reserve	-	(41)	-	11	-	32
(B)	(1)	(42)	2	11	4	33
Net deferred tax charge / (reversal) (A) - (B)	54	42	(230)	(11) (34)	(33)

Pursuant to the Taxation Laws (Amendment) Bill 2019, passed on 25th November 2019, one of the companies in the Group had exercised the option permitted u/s 115BAA of the Income Tax Act, 1961 ,to compute income tax at revised rate (i.e.25.17%) from current financial year and accordingly, had re-measured deferred tax as at April 1, 2019. The re-measurement resulted in additional tax charge of Rs 128 crores in the statement of profit and loss and additional tax benefit of Rs 2 crores in other Comprehensive income for the previous year.

CHOLAMANDALAM INVESTMENT AND FINANCE COMPANY LIMITED **Notes to the Reformatted Consolidated Financial Information**

Note 15 INVESTMENT PROPERTIES

₹	in	crorec

	₹ In crores
Particulars	
Gross carrying amount as at April 1, 2019**	-
Additions	-
Disposals	-
Gross carrying amount as at March 31, 2020**	-
Additions	-
Disposals	<u> </u>
Gross carrying amount as at March 31, 2021**	-
Additions	-
Disposals	-
Gross carrying amount as at March 31, 2022**	-
Accumulated depreciation and impairment	
Balance as at April 1, 2019	
• •	-
Depreciation for the year	-
Depreciation on disposals	-
Balance as at March 31, 2020** Depreciation for the year	-
Depreciation on disposals	
Balance as at March 31, 2021**	_
Depreciation for the period	_
Depreciation on disposals	_
Balance as at March 31, 2022**	_
·	
Net Carrying amount	
As at March 31, 2020	-
As at March 31, 2021	-
As at March 31, 2022	-
Useful Life of the asset (In Years)	60
Method of depreciation	Straight line
	method

The Group's investment property consists of 4 properties and has let out one property as at March 31, 2022 **Represents amount less than Rs 1,00,00,000

i) Income earned and expense incurred in connection with Investment Property

₹ in crores

	Year ended	Year ended	Year ended
<u>Particulars</u>	March 31, 2022	March 31, 2021	March 31, 2020
Rental Income**	-	-	-
Direct Operating expense from property that generated rental			
income	-	-	-
Direct Operating expense from property that did not generate			
rental income	-	-	-

^{**}Represents amount less than Rs 1,00,00,000

ii) Contractual obligations
There are no contractual obligations to purchase, construct or develop investment property.

iii) Leasing Arrangements

Certain investment properties are leased out to tenants under cancellable operating lease.

₹ in crores

iv) Fair Value	As at	As at	As at	
	March 31, 2022	March 31, 2021	March 31, 2020	
Investment Property	3	3	3	

() Sancitivity analysis

v) Sensitivity analysis Particulars	Valuation technique	Significant unobservable inputs	Range (Weighted avg)	Sensitivity of the input to fair value	Fair Value (Rs in crores)	Sensitivity (Rs in crores)
Investment Property As at March 31, 2022	Professional valuer		Rs.7000 - Rs.13,000 per Sq. ft.	5%	3	0
Investment Property As at March 31, 2021	Professional valuer		Rs.7000 - Rs.13,000 per Sa. ft.	5%	3	0
Investment Property As at March 31, 2020	Based on Market value	Price per Sq. feet	Rs.7000 - Rs.13,000 per Sq. ft.	5%	3	0

vi)The Title Deeds of the Immovable Properties mentioned above are in the name of the company

Note 16 - PROPERTY, PLANT AND EQUIPMENT

₹ in crores

							Buildings (Refer No below)		V III Crores
Particulars	Freehold Land	Computer Equipment	Office Equipment	Furniture and Fixtures	Leasehold Improvements	Vehicles	Own Assets	Right of Use Asset	Total
Gross carrying amount as at April 1, 2019	40	59	22	19	37	16	25	-	218
Additions	-	25	7	7	14	6	1	153	212
Disposals	-	-	1	1	0	2	4	-	8
Gross carrying amount as at March 31, 2020	40	84	29	25	50	20	22	153	423
Additions	-	14	1	1	1	2	-	15	35
Disposals	-	-	-	-	-	4	-	-	4
Gross carrying amount as at March 31, 2021	40	98	30	26	51	18	22	168	454
Additions	-	38	3	2	3	10	-	70	126
Disposals	-	5	-	-	-	6	-	7	18
Gross carrying amount as at March 31, 2022	40	131	33	28	54	22	22	231	562
Accumulated depreciation / amortisation and impairment									
Balance as at April 1, 2019	-	33	9	11	15	4	1	-	73
Depreciation for the year Depreciation on disposals	-	20	- 6	7 1	10	4	4 4	43	94 6
Balance as at March 31, 2020	-	53	15	17	25	7	1	43	161
Depreciation for the year	-	20	5	3	9	4	-	46	87
Depreciation on disposals	-	-	-	-	1	2	-	-	3
Balance as at March 31, 2021	-	73	20	20	33	9	1	89	245
Depreciation for the period	-	20	5	3	9	4	-	45	86
Depreciation on disposals	-	5	-	-	-	4	-	2	11
Balance as at March 31, 2022	-	88	25	23	42	9	1	132	320
Net Carrying amount									
As at March 31, 2020	40	31	14	8	25	13	21	110	262
As at March 31, 2021	40	25	10	6	18	9	21	79	208
As at March 31, 2022	40	43	8	5	12	13	21	99	242
Useful Life of the asset (In Years)		3	3 5 5 5 5 60 upto 5						
Method of depreciation			Straight-line method						

Note

1. Details of Immovable properties of land and buildings, whose title deeds have been pledged in favour of Trustees for the benefit of debenture holders as security, has been explained in Note 19.1

^{2.} The Group has elected to include ROU assets pertaining to lease of buildings as part of the Property, plant and equipment as permitted under paragraph 47 of Ind AS 116.

^{3.} The Title Deeds of the Immovable Properties mentioned above are in the name of the Group

^{4.}Group has not carried out any revaluation of property, plant and equipment during the year ended March 31, 2022

CHOLAMANDALAM INVESTMENT AND FINANCE COMPANY LIMITED

Notes to the Reformatted Consolidated Financial Information

Note:17 OTHER INTANGIBLE ASSETS	₹ in crores
	Computer
Particulars	Software
Gross carrying amount as at March 31, 2019	54
Additions	16
Disposals	2
Gross carrying amount as at March 31, 2020	68
Additions	13
Disposals	_
Gross carrying amount as at March 31, 2021	81
Additions	12
Disposals	
Gross carrying amount as at March 31, 2022	93
Accumulated Amortization and impairment	
Balance as at April 1, 2019	32
Amortization for the year	17
Amortization on disposals	2
Balance as at March 31, 2020	47
Amortization for the year	15
Amortization on disposals	-
Balance as at March 31, 2021	62
Amortization for the period	15
Amortization on disposals	-
Balance as at March 31, 2022	77
Not Committee and the control of the	
Net Carrying amount	
As at March 31, 2020	21
As at March 31, 2021	19
As at March 31, 2022	16
Useful Life of the asset (In Years)	3
Method of depreciation	Straight line
	method

Note: 18 OTHER NON FINANCIAL ASSETS

₹ in crores

	As at	As at	As at
Particulars	March 31, 2022	March 31, 2021	March 31, 2020
Unsecured - considered good			
Prepaid expenses	25	16	15
Capital advances	1	10	1
Other assets	34	27	27
GST Input Credit	12	22	9
Total	72	75	52

Note: 19 DEBT SECURITIES (at amortised cost)

Particulars	As at March 31, 2022	As at March 31, 2021	As at March 31, 2020
Redeemable Non-Convertible Debentures Medium-Term - Secured Medium-Term - Unsecured	10,530 25	9,343 -	5,744 -
Commercial Papers - Unsecured	2,766	3,015	1,582
Total	13,321	12,358	7,326

- All debt securities have been contracted in India
 19.1 Security

 (i) Redeemable Non-Convertible Debentures Medium-term is secured by way of specific charge on assets under hypothecation relating to Vehicle Finance, Loan against property, Bills discounted and other loans and pari passu charge on immovable property situated at Chennai.
- (ii) The Group has not defaulted in the repayment of dues to its lenders.

CHOLAMANDALAM INVESTMENT AND FINANCE COMPANY LIMITED Notes to the Reformatted Consolidated Financial Information

19.2 Details of Debentures - Contractual principal repayment value
(i) Secured Redeemable Non-Convertible Debentures - Redeemable at par - No put call option

No of	Face Value		Balance as at	Due date of redemption	Rate of interest %	
Debentures	₹	March 31, 2022		March 31, 2020	Due date of redemption	Rate of interest
			₹ in crores			
2,700	10,00,000	270	-	-	Mar-27	7.30
250	10,00,000	25	25	25	Nov-26	8.55
5,000	10,00,000	500	500	-		7.92
4,974	10,00,000	497	-	-	Mar-25	7.08
2,000	10,00,000	200	-	-	Feb-25	5.85
8,600	10,00,000	860	-	-	Dec-24	5.57 to 6.30
1,500	10,00,000	150	150	-	Oct-24	
4,000	10,00,000	400	-	-	Aug-24	5.53 to 5.58
6,000	10,00,000	600	300	-	Jul-24	
1,500	10,00,000	150	150	150	Apr-24	
6,850	10,00,000	685	585	-		6.25 to 6.45
5,500	10,00,000	550	550	-	Dec-23	6.10
6,023	10,00,000	602	352	352	Sep-23	5.58 to 8.80
1,990	10,00,000	199	-	-	Aug-23	9.06
9,000	10,00,000	900	150	-	May-23	5.70 to 7.50
3,250	10,00,000	325	325	-	Apr-23	6.26
8,000	10,00,000	800	800	-	Mar-23	5.85 to 5.68
3,350	10,00,000	335	335	135	Feb-23	5.70 to 7.41
5,900	10,00,000	590	590	100	Dec-22	5.48 to 7.98
6,150	10,00,000	615	615	150	Nov-22	5.45 to 8.00
3,523	10,00,000	352	352	352	Sep-22	8.70
2,000	10,00,000	200	200	-	Jun-22	7.20
1,050	10,00,000	-	105	105	Mar-22	8.35 to 9.06
2,000	10,00,000	-	200	-	Dec-21	6.93
3,523	10,00,000	-	352	352	Sep-21	8.45
3,250	10,00,000	-	325	125	Aug-21	6.74 to 8
2,550	10,00,000	-	255	255	Jul-21	8.98
4,010	10,00,000	-	401	401	Jun-21	8.49 to 8.52
4,100	10,00,000	-	410	-	May-21	6.90
4,770	10,00,000	-	477	477	Apr-21	8.09
1,500	10,00,000	-	-	150	Mar-21	8.85
600	10,00,000	-	-	60	Feb-21	
1,350	10,00,000	-	-	135	Jan-21	8.11
3,500	10,00,000	-	-	350	Dec-20	8.00 to 8.98
1750	10,00,000	-	-	175	Oct-20	7.75
2200	10,00,000	-	-	220	Jun-20	8.10 to 9.10
4800	10,00,000	-	-	480	May-20	8.12 to 8.90
800	10,00,000	-	-	80		8.10 to 9.02
		9,806	8,505	4,630		

(ii) Secured Redeemable Non-Convertible Debentures - Redeemable at premium - No put call option

No of	Face Value		Balance as at		Due date of redemption	Redemption price ₹	December 3
Debentures	₹	March 31, 2022	March 31, 2021	March 31, 2020	Due date of redemption	Redemption price 3	Premium ₹
			₹ in crores				
1000	10,00,000	100	-	-	Mar-27	14,22,599	4,22,599
1250	10,00,000	125	125	-	Jul-25	14,61,481	4,61,481
850	10,00,000	85	85	-	Jul-25	13,53,045	3,53,045
500	10,00,000	50	50	50	Jan-23	12,54,470	2,54,470
250	10,00,000	25	25	-	Dec-24	12,93,960	2,93,960
350	10,00,000	35	35	-	Oct-24	13,01,025	3,01,025
1100	10,00,000	-	110	110	May-21	12,94,211	2,94,211
1000	10,00,000	-	-	100	Mar-21	12,76,583	2,76,583
1150	10,00,000	-	-	115	Dec-20	11,92,230	1,92,230
2050	10,00,000	-	-	205	May-20	12,63,916	2,63,916
190	10,00,000	-	-	19	Apr-20	12,56,100	2,56,100
500	10,00,000	-	-	50	Apr-20	13,54,976	3,54,976
800	10,00,000	-	-	80	Apr-20	12,74,682	2,74,682
		420	430	729			

(iii) Secured Redeemable Non-Convertible Debentures - Redeemable at par - with Put option

No of Debentures	Face Value ₹	March 31, 2022	Balance Marc ₹ in cro	h 31, 2021 March	31, 2020	Due date of redemption	Put option date	Rate of interest %
10	10,00,000		1	1	1	Aug-23	Jul-21	9.06
			1	1	1			

(iv) UnSecured Redeemable Non-Convertible Debentures - Redeemable at par - No Put Call option

No of Face Value		Balance as at			Due date of redemption	Put option date	Rate of interest %
Debentures	₹	March 31, 2022	March 31, 2021 ₹ in crores	March 31, 2020		r at option date	nate of interest 70
10	10,00,000	2	25 -	-	Jul-23		9.06
		2	5 -	-			

Note: 20 BORROWINGS (Other than Debt Securities) at amortised cost

Particulars	As at March 31, 2022	As at March 31, 2021	As at March 31, 2020
A)Term Loans			
(i)(a)From Banks - Secured - Rupee Loans	41,874	35,682	32,962
 Foreign currency Loans External Commercial Borrowings 	616 1,945	- 2,399	118 2,473
(b) From Banks - Unsecured - Short term loans	-	200	-
ii) From Other Parties - Secured			
(a) Financial Institutions - Rupee Loans	1,539	1,728	1,633
(b) External Commercial Borrowings	1,443	1,372	-
(c) Securitisation - Rupee Loans	3,433	4,344	4,631
B) Loan repayable on demand - Secured from Banks - Rupee Loans (Refer Note 8 and 20.1(vi))	1,154	1,457	1,456
Total	52,004	47,182	43,273
Borrowings within India Borrowings Outside India	48,616 3,388	43,411 3,771	40,800 2,473

20.1 Security

- (i) Secured term loans from banks and financial institution are secured by way of specific /pari passu charge on assets under hypothecation relating to automobile financing and loans against immovable property.
- (ii) Loan repayable on demand is in the nature of Cash Credit from banks and is secured by way of floating charge on assets under hypothecation and other assets.
- (iii) The Group has not defaulted in the repayment of dues to its lenders.
 (iv) Securitisation borrowing represents the net outstanding value (Net of Investment in Pass-through Certificates) of the proceeds received by the Group from securitisation trust in respect of loan assets transferred by the Group pursuant to Deed of Assignment. The Group has provided Credit enhancement to the trust by way of cash collateral and Bank guarantee and also refer note $\boldsymbol{8}$
- (v) The Group has utilised the borrowings for the purpose for which it was obtained
- (vi) The quarterly statements or returns of current assets filed by the company with banks are in agreement with books of accounts

CHOLAMANDALAM INVESTMENT AND FINANCE COMPANY LIMITED Notes to the Reformatted Consolidated Financial Information

Rate of Interest	Maturity	Instalments	₹ in crores Amount outstanding			
			March 31, 2022	March 31, 2021	March 31, 2020	
Base Rate / MCLR	< 1year	1	1,400	863	1,058	
		2 3	1,988	1,250 300	1,388 57	
		4 8	878 500	1,788 604	53 60	
		12	-	200	-	
	1 - 2 years	1 2	600	1,400	92 96	
		3	1,100	1,929	96	
		4	815	1,929	1,92	
		8 12	500	604 200	60	
	2 - 3 years	1	50	333	1,30	
		2 3	800 78	1,225	2,48	
		4	511	1,617	79	
		8 12	- -	604 200	60	
	3 - 4 years	1	50	100	8	
		2 3	- 45	800	1,63	
		4	251	1,417	60	
		6 8	-	78	60	
		12	-	200		
	4 - 5 years	1 2	-	50	21 90	
		3	-	574	-	
		4 7	-	251	40 9	
		9	- -	150	9	
	> 5 Years	1	-	=	5	
Base Rate/ MCLR + spread	< 1year	1	600	3,850	3,37	
(0.10)		2	250	-	-	
		3 4	=	500	80	
	1 - 2 years	1	600	350	4,92	
	,	2	250	300		
		3 4	-	500	18 72	
		5	-	-	/2	
	2 2	6 1	-	- 700	12 18	
	2 - 3 years	2	-	300	30	
		3	-	500		
		4 6	-	=	72 12	
	3 - 4 years	1	-	-	12	
		2 4	-	-	30 72	
		6	-	-	12	
	4- 5 years	1 2	-	-	- 5	
	>5 Years	1	-	-	-	
Rate based on T Bill + Spread	< 1 year	1	1,716	482	74	
		2 3	225	150	32	
		4	60 1,414	417		
	1 - 2 years	12 1	200 1.460	- 411	29	
	,	2 3	125	125	-	
		4	2,137	667	25	
		12	200	-		
	2 - 3 years	1 2	1,080	250	29- 12	
		3	435	125		
		4 12	1,057 200	500	:	
	3 - 4 years	1	880	Ē		
		2 4	286 286	=		
		9	150	-		
	4 - 5 years	1 4	924 111	-		
Fixed Rate	< 1year	1	200	510		
		2 4	100 530	160 404	12 28	
	1 - 2 years	1	333	200		
		2 4	100 380	100 394	6 40	
			-	-	40	
	2 - 3 years	1	1,516	-		
		2 3	221 102	433		
		4	-	244	39	
	3 - 4 years	1	- 1,517	-		
	,	2	100	554		
	4 - 5 years	4 1	- 1,183	-	24	
	,-2.0	2	-	434	12	

CHOLAMANDALAM INVESTM				Annexure V	
Notes to the Reformatted C Repo	onsolidated Financial Info < 1year	ormation 1	233	425	
керо	< Iyeai	2	233 829	150	-
		3	243	33	-
		4	1,133	830	180
		8	360	360	100
		12	833	833	
		12	-	-	
	1 - 2 years	1	233	83	300
	1 2 years	2	300	150	-
		3	33	33	_
		4	2,517	496	_
		6	417	-	_
		8	-	360	360
		12	<u>-</u>	833	-
	2 - 3 years	1	601	83	_
	2 3 / ca. 3	2	150	150	_
		3	252	33	_
		4	2,125	496	_
		6	-	417	-
		8	-	-	360
		•	-	-	-
	3 - 4 years	1	_	101	_
	,	2	150	-	-
		3	19	38	-
		4	1,439	375	-
	4 - 5 years	1	35	-	-
	,	2	10	-	-
		3	794	-	-
		4	220	-	-
	> 5 Years	1	50	-	-
Total			43,470	38,507	35,985
USD 2Y MIBOR + Spread	< 1year	1		-	40
3M MIBOR + Spread	< 1year	1	75	-	-
	1-2 years	1		75	-
USD 3M LIBOR + Spread	< 1year	4	216	52	117
	1-2 years	4	216	208	-
	2-3 years	4	216	208	-
	3-4 years	4	216	208	-
	4 - 5 years	4 5	216	208	-
LICE ON LIBOR : Carred	>5 Years	1	269	468	-
USD 6M LIBOR + Spread	< 1year		1,364	365	-
	1-2 years	1	-	1,316	378
	2-3 years	1	697	-	1,362
	3 - 4 years		-	673	-
UCD 42M LYDOD . Comed	4 - 5 years	1	-	-	696
USD 12M LIBOR + Spread	< 1year	1	615	=	-
Total			4,100	3,781	2,593

The Group has raised funds in the form of Foreign Currency Loans/ External Commercial Borrowings whose interest payments are benchmarked to LIBOR rates. The maturity of some of those contracts are beyond June 2023 (IBOR Transition date). Based on the assessment performed by the Group, no significant impact is assessed on those contracts upon this transition

Details of Securitised loan		Ame	ount outstanding*	
Rate of Interest	Maturity	March 31, 2022	March 31, 2021	March 31, 2020
	Less than 1 year	1,426	1,753	1,580
Fixed	1-2 year	838	1,094	1,244
(4.9% to 8%)	2-3 year	383	456	542
	3-4 year	130	124	153
	4-5 year	31	44	56
	more than 5 years	81	130	172
Total		2,889	3,601	3,747
	Less than 1 year	68	65	68
Floating	1-2 year	58	69	79
Base Rate/ MCLR - spread	2-3 year	61	75	84
(0.75% to 2.65%)	3-4 year	61	79	91
	4-5 year	56	78	94
	more than 5 years	237	372	467
Total	·	541	738	883

^{*} Represents amounts to be paid to the securitisation trust as per the securitisation cash flows net of amounts to be received against Investment in PTC.

Note: 21 SUBORDINATED LIABILITIES (at amortised cost)

Particulars	As at March 31, 2022	As at March 31, 2021	As at March 31, 2020
Perpetual Debt - Unsecured	1,329	1,489	1,496
Subordinated Debt - Unsecured			
a) Rupee Denominated Bonds	407	407	407
b) Other Subordinated Debts	2,112	2,294	2,503
Total	3,848	4,190	4,406

⁽i) All Subordinated liabilities have been contracted in India except for Rupee denominated bonds. (ii) The Group has not defaulted in the repayment of dues to its lenders.

CHOLAMANDALAM INVESTMENT AND FINANCE COMPANY LIMITED Notes to the Reformatted Consolidated Financial Information

21.1 Details of Subordinated Liabilities - Contractual principal repayment value
(i) Unsecured Redeemable Non-Convertible Debentures - Subordinated debt - Redeemable at par - No put call option

No of	Face Value	Bala	nce as at		Due date of redemption	Rate of interest 9
Debentures	₹			March 31, 2020	Due date of redemption	Rate of interest 7
			crores			
150	1,00,00,000	150	-	-	Feb-32	8.10
200	1,00,00,000	200	-	-	Oct-31	7.90
400	1,00,00,000	400	400	400	Jan-30	9.25
3000	10,00,000	300	300	300	Aug-28	9.75
5300	10,00,000	530	530	530	Mar-28	9.05
1500	10,00,000	150	150	150	Aug-27	8.53
2500	10,00,000	250	250	250	Jun-27	8.78 to 8.80
100	10,00,000	10	10	10	Nov-26	9.20
150	10,00,000	15	15	15	Jun-24	11.00
50	10,00,000	5	5	5	May-24	11.00
250	10,00,000	25	25	25	Apr-24	11.00
250	10,00,000	25	25	25	Mar-24	11.00
200	10,00,000	20	20	20	Feb-24	11.00
250	10,00,000	25	25	25	Jan-24	11.00
2000	10,00,000	200	200	200	Nov-23	9.08 to 9.20
500	10,00,000	50	50	50	Oct-23	9.08
150	10,00,000	15	15	15	Sep-23	11.00
600	10,00,000	60	60	60	Dec-22	11.05 to 11.25
3,150	10,00,000	=	315	315	Nov-21	10.02
1000	10,00,000	-	100	100	Jun-21	11.30
1000	10,00,000	-	100	100	May-21	11.30
100	10,00,000	=	-	10	Mar-21	11.00
100	10,00,000	=	-	10	Feb-21	11.00
150	10,00,000	=	-	15	Oct-20	11.00
500	10,00,000	=	-	50	Jul-20	10.70
115	10,00,000	=	-	12	May-20	11.00
1000	10,00,000	=	-	100	Apr-20	11.00
750	10,00,000	-	-	-	Dec-19	11.50
		2,430	2,595	2,792		

(ii) Unsecured Redeemable Non-Convertible Debentures - Subordinated debt -Redeemable at premium - No put call option

No of Debentures	Face Value ₹	Balance as at March 31, 2022 ₹ in crores	March 31, 2021	March 31, 2020	Due date of redemption	Redemption price ₹	Premium ₹
150	10,00,000	15	15	15	Nov-23	17,57,947	7,57,947
		15	15	15			

(iii) Unsecured Redeemable Non-Convertible Debentures - Perpetual debt

		Balance a	ac at			Rate of interest % (increase by 100 bps if
		March 31, 2022		March 31, 2020	Maturity Date	call option is not
No of Debentures	Face Value ₹	1101011 51, 2022	₹ in crores		- Perpetual #	exercised on the due date)
25	1,00,00,000	25	-		Mar-32	9.10
30	1,00,00,000	30	-	-	Sep-31	8.98
40	1,00,00,000	40	-	-	Jul-31	9.05
100	1,00,00,000	100	-	-	May-31	9.2
2000	5,00,000	100	100	-	Mar-31	9.25
900	5,00,000	45	45	_	Nov-30	9.30
1000	5,00,000	50		50	Dec-29	10.75
1120	5,00,000	56		56	Mar-29	10.83
5000	5,00,000	250		250	Feb-29	10.88
500	5,00,000	250		25	Aug-24	12.80
174	10,00,000	17		17	Jul-24	12.90
500	5,00,000	25		25	Jun-24 Jun-24	12.90
500	5,00,000	25		25	Feb-24	12.90
50	10,00,000	5		5	Jan-24	12.60
1,031	10,00,000	103		103	Dec-23	12.50 to 12.60
245		25		25		12.60
1,000	10,00,000				Oct-23	12.90
300	5,00,000	50		50	Oct-23	12.90
	10,00,000	30		30	Feb-23	
1450	10,00,000	145		145	Dec-22	12.70 to 12.80
860	5,00,000	43		43	Sep-22	12.75
2000	5,00,000	100		100	Aug-22	12.90
200 700	5,00,000	-	10 35	10 35	Mar-22 Jan-22	12.50 12.50
3,500	5,00,000 5,00,000	-	175	175	Jan-22 Dec-21	12.50 12.50 to 12.95
3,300	5,00,000	-	1/5	16	Aug-21	12.50 to 12.95
413	5,00,000	-	21	21	Jul-21	12.50
2,021	5,00,000	_	101	101	Jun-21	12.50
3,000	5,00,000	-		150	Oct-20	12.05
		1,289	1,452	1,457		

[#] Group can redeem using Call option on the maturity date with prior approval of RBI.

Note: 22 OTHER FINANCIAL LIABILITIES			
	As at	As at	As at
Particulars	March 31, 2022	March 31, 2021	March 31, 2020
Unpaid dividend	1	1	1
Advance from customers	33	55	20
Security deposits received	3	1	2
Collections towards derecognised assets pending remittance	178	189	159
Lease liability (Refer Note 49)	110	93	124
Other liabilities	14	7	3
Total	339	346	309

Note: 23 PROVISIONS

Particulars	As at March 31, 2022	As at March 31, 2021	As at March 31, 2020
Provision for Employee Benefits Compensated absences(Refer Note 37)	79	66	52
	79	66	52
Other Provisions			
Provision for contingencies and service tax claims (Refer Note 41)	40	44	38
Provision for expected credit loss towards undrawn commitments (Refer note 41)	1	1	1
	41	45	39
Total	120	111	91

Note: 24 OTHER NON FINANCIAL LIABILITIES

	As at	As at	As at
Particulars	March 31, 2022	March 31, 2021	March 31, 2020
Income received in advance	6	12	17
Statutory liabilities	47	27	20
Others	6	8	10
Total	59	47	47

_ .

					₹ in crores
As at		As at		As at	
March 31,	2022	March 31, 20	21	March 31, 20	20
Nos.	Amount	Nos.	Amount	Nos.	Amount
1,20,00,00,000	240	1,20,00,00,000	240	1,20,00,00,000	240
5,00,00,000	500	5,00,00,000	500	5,00,00,000	500
<u> </u>	740		740		740
82,17,55,591	164	82,02,61,529	164	82,02,61,529	164
	164		164	<u> </u>	164
82,10,71,821	164	82,00,35,129	164	81,95,77,759	164
6,54,500	-	6,54,500	-	6,54,500	-
• • • •	164		164		164
		_			
<u> </u>	164	<u>=</u>	164	<u></u>	164
	Nos. 1,20,00,00,000 5,00,00,000 82,17,55,591	March 31, 2022 Nos. Amount 1,20,00,00,000 240 5,00,00,000 500 740 82,17,55,591 164 164 82,10,71,821 164 6,54,500 - 164	March 31, 2022 March 31, 20 Nos. Amount Nos. 1,20,00,00,000 240 1,20,00,00,000 5,00,00,000 500 5,00,00,000 740 82,17,55,591 164 82,02,61,529 164 82,10,71,821 164 82,00,35,129 6,54,500 - 6,54,500	March 31, 2022 March 31, 2021 Nos. Amount Nos. Amount 1,20,00,00,000 240 1,20,00,000,000 500 5,00,00,000 500 5,00,00,000 740 82,17,55,591 164 82,02,61,529 164 164 164 164 164 82,10,71,821 164 82,00,35,129 164 6,54,500 - - - 164 6,54,500 - - 164 164 164 164	March 31, 2022 March 31, 2021 March 31, 2021 March 31, 2021 Nos. Amount Nos. Amount Nos. 1,20,00,00,000 240 1,20,00,00,000 500 500 5,00,00,000 500 500 5,00,00,000 82,17,55,591 164 82,02,61,529 164 82,02,61,529 164 164 164 164 82,02,61,529 82,10,71,821 164 82,00,35,129 164 81,95,77,759 6,54,500 - - 6,54,500 - 164 6,54,500 - 6,54,500 -

a) Reconciliation of number of shares and amount outstanding at the beginning and at the end of the year /period:

•	As at March 31, 1		As at March 31, 20	21		As at March 31, 2020
Equity Shares	Nos.	Amount	Nos.	Amount	Nos.	Amount
At the beginning of the year	82,00,35,129	164	81,95,77,759	164	15,63,59,113	156
Additional shares pursuant to share split during the period					62,54,36,452	-
Issued during the year						
a) Qualified institutional Placement	=	-	-	-	2,81,25,000	6
b) Preferential Issue to Holding Company	=	-	-	-	93,45,794	2
c) Employees Stock Option (ESOP) Scheme	10,36,692	=	4,57,370	÷	62,57,47,852	=
Outstanding at the end of the year	82,10,71,821	164	82,00,35,129	164	81,95,77,759	164
Forfeited shares Equity Shares - Amount originally paid up	6,54,500	-	6,54,500	-	6,54,500	-

Terms/rights attached to Equity shares

Cholamandalam Financial Holdings Limited

The Company has only one class of equity shares having a par value of ₹ 2 per share. All these shares have the same rights and preferences with respect to payment of dividend, repayment of capital and voting. The dividend proposed by the Board of Directors is subject to the approval of the shareholders in the ensuing Annual General Meeting except for interim dividend.

Repayment of capital will be in proportion to the number of equity shares held.

b) Equity Shares held by Holding Company	As at	As at	As at
	March 31, 2022	March 31, 2021	March 31, 2020

c) Details of shareholding more than 5% shares in the Company

c) Details of shareholding more than 5% shares in the Company	As at		As at	:		As at	
	March 31, 2022		March 31, 2021			March 31, 2020	
Equity Shares	Nos.	% holding in the class	Nos.	% holding in the class	Nos.	% holding in the class	
				45.47	37,28,85,889	45.50	

37,28,85,889

37,28,85,889

37,28,85,889

As per records of the Company, including its register of shareholders/members and other declarations received from shareholders regarding beneficial interest, the above shareholding represents both legal and beneficial ownership of shares.

d) Shares held by Promoters as on March 31,2022 - Please refer Annexure A

As per records of the Company, including its register of shareholders/members and other declarations received from shareholders regarding beneficial interest, the above shareholding represents both legal and beneficial ownership of shares.

Notes to the Reformatted Consolidated Financial Information			_
	As at	As at	₹ in crores As at
NOTE 26: OTHER EQUITY	March 31,2022	March 31,2021	March 31,2020
Statutory Reserve (Refer Note a) Balance at the beginning of the year	4 500	4 200	4 050
Add: Amount transferred from retained earnings	1,590 430	1,280 310	1,060 220
Closing balance at the end of the year	2,020	1,590	1,280
Canital Reserve (Refer Note In)			
Capital Reserve (Refer Note b) Balance at the beginning of the year	-	-	-
Add: Changes during the year Closing balance at the end of the year	-	-	-
Capital Redemption Reserve (Refer Note c)			
Balance at the beginning of the year Add: Changes during the year	33	33	33
Closing balance at the end of the year	33	33	33
Securities Premium Account (Refer Note d)			
Balance at the beginning of the year	2,866	2,857	1,669
Add: Premium on issue of shares on preferential basis (Refer note 25A) Add: Premium on issue of shares on Qualified Institutional placement) (Refer note 25A)		-	298 894
Add: Premium on ESOPs exercised	23	9	5
Less: Share issue expenses	-	-	(9)
Closing balance at the end of the year	2,889	2,866	2,857
General Reserve (Refer Note e) Balance at the beginning of the year	3,761	3,010	2,510
Add: Amount transferred from retained earnings	1,000	750	500
Add: Amount transferred from Share Based Payment Reserve Closing balance at the end of the year	4,761	3,761	3,010
closing balance at the end of the year	4,761	3,761	3,010
Share Based Payments Reserve (Refer Note f)			
Balance at the beginning of the year Addition during the year	35 20	30 6	19 12
Transfer to General reserve Closing balance at the end of the year	- 55	(1) 35	- 31
		33	
Retained Earnings (Refer Note g) Balance at the beginning of the year	1,251	898	768
Profit for the year	2,154	1,521	1,054
Less: Dividend			
Equity - Final	-	-	(88)
Equity - Interim Equity - Proposed	(164)	(107)	(78)
Distribution tax on Equity Dividend	-	-	(34)
Transfer to Statutory Reserve Transfer to General Reserve	(430) (1,000)	(310) (750)	(220) (500)
Re-measurement Gain / (Loss) on Defined Benefit Obligation (Net) transferred to	(1,000)		
Retained Earnings	-	(1)	(4)
Closing balance at the end of the year	1,811	1,251	898
Cashflow hedge reserve (Refer Note h) Balance at the beginning of the year Addition	(106) 122	(72) (34)	(12) (60)
Closing balance at the end of the year	16	(106)	(72)
FVOCI Reserve (Refer Note i)		(200)	(7-7
Balance at the beginning of the year	5	(1)	5
Addition	15	6	(6)
Closing balance at the end of the year	20	5	(1)
Share Application Money pending Allotment at the end of the period /year	-	-	
Total Other Equity	11,605	9,435	8,036

- a) Statutory reserve represents the reserve created as per Section 45IC of the RBI Act, 1934, pursuant to which a Non-Banking Financial Company shall create a reserve fund and transfer therein a sum not less than twenty per cent of its net profit every year as disclosed in the Statement of Profit and Loss account, before any dividend is declared.
- b) Capital reserve represents the reserve created on account of amalgamation of Chola Factoring Limited in the year 2013-14.
- c) Capital redemption reserve represents the amount equal to the nominal value of shares that were redeemed during the prior years. The reserve can be utilized only for limited purposes such as issuance of bonus shares in accordance with the provisions of the Companies Act, 2013

d)Securities premium reserve is used to record the premium on issue of shares. The premium received during the period represents the premium received towards allotment of equity shares issued under ESOP scheme. The reserve can be utilized only for limited purposes such as issuance of bonus shares, buy back of its own shares and securities in accordance with the Section 52 of the Companies Act, 2013

- e) The general reserve is a free reserve, retained from Group's profits and can be utilized upon fulfilling certain conditions in accordance with specific requirement of Companies Act, 2013.
- f) Under IND AS 102, fair value of the options granted is required to be accounted as expense over the life of the vesting year as employee compensation costs, reflecting the year of receipt of service.
- g) The amount that can be distributed by the Group as dividends to its equity shareholders is determined based on the financial position of the Company and also considering the requirements of the Companies Act, 2013. Thus, the amounts reported in retained earnings are not distributable in entirety.
- h) Cash flow hedge reserve represents the cumulative effective portion of gains or losses arising on changes in fair value of hedging instruments entered into for cash flow hedges, which shall be reclassified to profit or loss only when the hedged transaction affects the profit or loss, or included as a basis adjustment to the non-financial hedged item, consistent with the Group accounting policies.
- i) FVOCI Reserve represents the cumulative gains and losses arising on the revaluation of equity instruments measured at fair value through Other Comprehensive Income.

Proposed Dividend

The Board of Directors of the Company have recommended a final dividend of 35% being ₹ 0.70 per share on the equity shares of the Company, for the year ended March 31, 2022 (₹ 0.70 per share - March 31, 2021) which is subject to approval of shareholders. Consequently the proposed dividend has not been recorded in the books in accordance with IND AS 10.

CHOLAMANDALAM INVESTMENT AND FINANCE COMPANY LIMITED Notes to the Reformatted Consolidated Financial Information

Annexure A	
------------	--

Annexure A Details of Shareholding of promoters an	d promoter Group as on	March 31,202	2								
Promoters Name	No. of shares as on March 31, 2022	% to shares	No. of shares as on March 31, 2021	% to shares	No. of shares as on March 31, 2020	% to shares	No. of shares as on March 31, 2019	% to shares	% Change during the year 2021-22	% Change during the year 2020-21	% Change during the year 2019-20
Valli Annamalai	12,500	-	12,500	-	12,500	-	2,500	-	-	-	-
M Vellachi M A M Arunachalam	11,60,427 65,000	0.14	1,94,660 65,000	0.02	1,94,660 65,000	0.02	38,932 13,000	0.02	(0.12)	-	-
Arun Alagappan	9,50,000	0.01	9,50,000	0.12	9,50,000	0.12	1,90,000	0.12			-
M.A.Alagappan	24,88,760	0.30	24,88,760	0.30	24,88,760	0.30	4,92,376	0.31		-	0.01
A Vellayan	6,685 1,35,785	0.02	6,685 1,35,785	0.02	6,685 1,35,785	0.02	1,337 27,157	0.02	-	-	-
Lalitha Vellayan	1,39,630	0.02	1,39,630	0.02	1,39,630	0.02	27,926	0.02	-	-	-
Meyyammai Venkatachalam M V Valli Murugappan	50,255	0.01	50,255 21,56,350	0.01 0.26	50,255 21,56,350	0.01 0.26	10,051 4,31,270	0.01	0.26	-	0.02
M M Murugappan	21,035	-	21,035	-	21,035	-	4,207	-	-	-	-
A M Meyyammai	2,51,880	0.03	2,51,880	0.03	2,51,880	0.03	50,376	0.03	-		·
M V Subbiah HUF (M V Subbiah holds shares in the capacity of Karta)	10,000	-	10,000	-	10,000	-	2,000	-	-	-	-
Meenakshi Murugappan	245	-	245	-	245	-	49	-		-	-
Valli Alagappan	5,000	-	5,000	-	5,000	-	1,000	-	-	-	-
A Venkatachalam	2,09,605	0.03	2,09,605	0.03	2,09,605	0.03	41,921	0.03		-	-
V Narayanan	2,54,000	0.03	2,54,000	0.03	2,54,000	0.03	50,800	0.03		_	-
V Arunachalam	2,42,515	0.03	2,42,515	0.03	2,42,515	0.03	48,503	0.03	-	_	-
Arun Venkatachalam	4,03,750	0.05	4,03,750	0.05	4,03,750	0.05	80,750	0.05		_	_
Solachi Ramanathan	20,000	-	20,000	-	20,000	-	4,000	-	-	_	_
Vedika Meyyammai Arunachalam	1,08,280	0.01	1,08,280	0.01	1,08,280	0.01	21,656	0.01		_	_
A V Nagalakshmi	15,960	-	15,960	-	15,960	-	3,192	-		_	_
M V AR Meenakshi	8,53,155	0.10	8,53,155	0.10	8,53,155	0.10	1,70,631	0.11	-	_	0.01
A. Keertika Unnamalai	2,27,440	0.03	2,47,440	0.03	2,47,440	0.03	49,488	0.03		_	_
Sigapi Arunachalam	74,255	0.01	74,255	0.01	74,255	0.01	14,851	0.01	-	_	_
Uma Ramanathan	23,500	-	23,500	-	20,000	-	4,000	-		_	_
V Vasantha	1,250	-	1,250	-	1,250	-	250	-	-	-	-
Dhruv M Arunachalam	50,000	0.01	50,000	0.01	50,000	0.01	10,000	0.01	•	-	-
Kanika Subbiah	67,000	0.01	67,000	0.01	67,000	0.01	13,400	0.01	-	_	-
Pranav Alagappan	3,11,440	0.04	3,11,440	0.04	3,11,440	0.04	62,288	0.04	-	-	-
Valli Arunachalam	11,90,583	0.15	-	-	-	-	-	-	(0.15)	-	-
A Venkatachalam HUF (A Venkatachalam hols shares in the capacity of Karta)	7,000	-	7,000	-	-	-	-	-	_	-	-
A A Alagammai	2,894	-	2,894	-	6,540	-	1,308	-	_	-	-
Umayal R	49,455	0.01	49,455	0.01	49,455	0.01	9,891	0.01	_	-	-
Valliammai Murugappan	12,890	-	12,890	-	12,890	-	2,578	-	_	-	-
Ambadi Enterprises Ltd	2,91,380	0.04	2,91,380	0.04	2,91,380	0.04	58,276	0.04		-	-
A M M Vellayan Sons P Ltd	26,575	-	26,575	-	26,575	·	5,315	-	-	-	-
Carborundum Universal Limited	500	-	500	-	500	-	100	-	-	-	-
E.I.D. Parry (India) Ltd.	1,965	-	1,965	-	1,965	-	393	-	-	-	-
M.M.Muthiah Research Foundation	1,41,750	0.02	1,41,750	0.02	1,41,750	0.02	28,350	0.02	-	-	-
Ambadi Investments Limited (formerly Ambadi Investments Private Limited)	3,37,21,870	4.11	3,37,21,870	4.11	3,37,21,870	4.11	69,19,374	4.43	-	-	0.32
Parry Enterprises India Ltd	1,965	-	1,965	-	1,965	-	393	-	-	-	-
Cholamandalam Financial Holdings Limited (Formerly TIFinancial Holdings Ltd)	37,28,85,889	45.41	37,28,85,889	45.47	37,28,85,889	45.50	7,25,33,019	46.39	0.06	0.03	0.89
AR Lakshmi Achi Trust	4,77,145	0.06	4,77,145	0.06	4,77,145	0.06	95,429	0.06	-	-	-
M A Alagappan Holdings Private Limited	1,70,700	0.02	1,70,700	0.02	1,70,700	0.02	31,000	0.02	-	-	-
Murugappa Educational and Medical Foundation	1,965	-	1,965	-	1,965	-	393	-	-	-	-

MA Murugappan Holdings LLP (M A Murugappan Holdings Private Ltd was converted its status to LLP)	75,000	0.01	75,000	0.01	75,000	0.01	15,000	0.01	-	-	-
Lakshmi Ramaswamy Family Trust(A A Alagammai & Lakshmi Ramaswamy Trustees holds shares for Trust)	5,85,630	0.07	5,85,630	0.07	5,85,630	0.07	1,17,126	0.07		_	_
Murugappan Arunachalam Children Trust(Sigappi Arunachalam,MAM Arunachalam, AM Meyammai are Trustees)	74,405	0.01	74,405	0.01	74,405	0.01	14,881	0.01		_	_
Valli Subbiah Benefit Trust (S Vellayan & A Vellayan, Trustees holds shares for Trust)	1,93,375	0.02	2,33,375	0.03	2,33,375	0.03	46,675	0.03	0.01	-	-
V S Bhairavi Trust (M V Subbiah & Kanika Subbiah, Trustees holds shares for Trust)	1,88,875	0.02	1,88,875	0.02	1,88,875	0.02	45,000	0.03	-	-	0.01
Arun Murugappan ChildrenTrust(MAM Arunachalam & Sigappi Arunachalam Trustees holds shares for Trust)	1,41,160	0.02	1,41,160	0.02	1,41,160	0.02	28,232	0.02	-	-	-
MA.Alagappan Grand Children Trust (Arun Alagappan and AA Alagammai, Trustees holds shares for Trust)	1,57,250	0.02	1,57,250	0.02	1,57,250	0.02	31,450	0.02		_	_
K S Shambhavi Trust (M V Subbiah & S Vellayan, Trustees holds shares for Trust)	1,55,955	0.02	1,55,955	0.02	1,55,955	0.02	38,416	0.02		_	_
M V Seetha Subbiah Benefit Trust (S Vellayan & A Vellayan, Trustees holds shares for Trust)	2,64,000	0.03	2,64,000	0.03	2,64,000	0.03	52,800	0.03		_	_
Kadamane Estates - Firm- M.A.Alagappan holds shares in the capacity of Partner	3,55,850	0.04	3,55,850	0.04	3,55,850	0.04	-	-	-	_	(0.04)
M M Muthiah Family Trust (M M Murugappan, M M Muthiah, Trustees holds shares for Trust)	46,620	0.01	46,620	0.01	46,620	0.01	9,324	0.01	-	-	-
M M Veerappan Family Trust (M M Murugappan & Meenakshi Murugappan, Trustees holds shares for Trust)	46,055	0.01	46,055	0.01	46,055	0.01	9,211	0.01	-	-	-
M V Muthiah Family Trust (M M Venkatachalam & M V Muthiah, Trustees holds shares for Trust)	4,74,130	0.06	4,74,130	0.06	4,74,130	0.06	94,826	0.06	-	-	-
M V Subramanian Family Trust (M M Venkatachalam & M V Subramanian, Trustees holds shares for Trust)	4,74,130	0.06	4,74,130	0.06	4,74,130	0.06	94,826	0.06	-	-	-
M M Murugappan Family Trust (M M Murugappan & Meenakshi Murugappan Trustees holds shares forTrust)	3,33,000	0.04	3,33,000	0.04	3,33,000	0.04	66,600	0.04	-	-	-
Meenakshi Murugappan Family Trust (M M Murugappan & Meenakshi Murugappan, Trustees for Trust)	25,000	-	25,000	-	25,000	-	5,000	-		-	-
M M Venkatachalam Family Trust(M M Venkatachalam Lakshmi Venkatachalam, Trustees for Trust)	1,22,550	0.01	1,22,550	0.01	1,22,550	0.01	24,510	0.02		-	0.01
Saraswathi Trust (M V Subbiah, S Vellayan & M V Seetha Subbiah, Trustees holds shares for Trust)	7,79,785	0.09	7,79,785	0.10	7,79,785	0.10	-	-	0.01	-	(0.10)
Shambho Trust (M V Subbiah,S Vellayan,Trustees holds shares for Trust)	16,01,300	0.20	16,01,300	0.20	16,01,300	0.20	-	-		_	(0.20)
M.A.Alagappan((Holds shares on behalf of Kadamane Estates)	-	-	-	-	-	-	71,170	0.05		_	0.05
S Vellayan	-	-	-	-	-	-	2,45,493	0.16		_	0.16
M V Seetha Subbiah		-	-	-	-	-	86,727	0.06		_	0.06
M V Subbiah		-	-	-	-	-	3,12,925	0.20		_	0.20
Coromandel Engineering Company Limited	-	-	-	-	-	-	262	-	-	_	_
Valli Subbiah	-	-	-	-	-	-	644	-	-	_	_
	42,32,37,948	51.56	42,32,97,948	51.63	42,32,91,094	51.66	8,29,64,828	53.06	0.07	0.03	1.40

Revenue from Operations	Year ended March 31, 2022	Year ended March 31, 2021	Year ended March 31, 2020
Note: 27A-Interest income (i) Interest - on financial assets measured at amortised cost			
(a) Loans			
-Bills Discounting -Term Loans	18 9,307	8 8,870	7 7,834
(b) Bank Deposits	15		
- under lien - free of lien	15 118	21 270	38 205
(C) Others			
 Deposits with Financial Institutions Investment in Government Securities 	14 95	23 33	40 -
Total (A)	9,567	9,225	8,124
Note: 27B-Fee & Commission income i) Fee & Commission income * -Term loans -Others	384 89	207 62	190 59
Total (B) *Services are transferred at a point in time	473	269	249
Note: 27C-Net gain on fair value change on financial instrument Net gain on fair value changes on assets measured at FVTPL			
-Investments in mutual funds	16	5	16
Total (C)	16	5	16
Note: 27D-Sale of Services			
(i)Sale of Services (Refer note below) (a) Servicing and Collection fee on Assignment	5	7	5
(b) Other Service Income	80	73	71
Total (D)	85	80	76
Note: Timing of revenue recognition Services transferred at a point in time	79	74	70
Services transferred over a time	6	6	6
Total	85	80	76

₹ in crores

Note: 28 OTHER INCOME						
Particulars	Year ended March 31,2022	Year ended March 31,2021	Year ended March 31,2020			
Recovery of Bad debts	83	56	62			
Interest income on Income tax refund Dividend Income	7	4 -	- -			
Rent	1	-	-			
Profit on sale of Property, Plant & Equipment (Net)	-	-	-			
Miscellaneous Income	_	-	-			
Total	91	60	62			

₹ in crores

Noto	20	ETN	IANCE	$: \cap \cap$	CTC

Particulars	Year ended March 31,2022	Year ended March 31,2021	Year ended March 31,2020
Interest on financial liabilities measured at amortised cost			
- Debt Securities	789	743	1,018
- Borrowings Other than Debt securities	3,072	3,379	3,122
- Subordinated Liabilities	397	428	426
Others			
- Bank charges	19	15	14
- Interest on lease liability	9	10	12
- Interest on income tax	12	-	
Total	4,298	4,575	4,592

Note: 30 IMPAIRMENT OF FINANCIAL INSTURMENTS

Particulars	Year ended March 31,2022	Year ended March 31,2021	Year ended March 31,2020
Impairment provision	March 31,2022	March 31,2021	March 31,2020
- Loans - measured at amortised cost	880	1,378	959
Loss on sale of Investment	-	-	-
Total	880	1,378	959

Note: 31 EMPLOYEE BENEFITS EXPENSE

Particulars	Year ended March 31,2022	Year ended March 31,2021	Year ended March 31,2020
Salaries, Bonus and Commission	872	734	627
Contribution to Provident and Other Funds			
-Employees' Provident Fund	36	30	29
-Superannuation Fund	4	3	3
Share based employee payments	20	6	12
Gratuity Expense (Refer note 37)	13	11	10
Staff Welfare Expenses	12	7	18
Total	957	791	699

Note: 32 OTHER EXPENSES

	Year ended	Year ended	Year ended
Particulars	March 31,2022	March 31,2021	March 31,2020
Rent and facility charges	11	6	12
Rates and Taxes	52	21	12
Energy cost	11	10	14
Repairs and Maintenance	6	4	4
Communication Costs	32	28	31
Business development expense	<u>-</u>	-	-
Brokerage	5	3	2
Printing and Stationery	18	12	15
Advertisement and publicity Expenses	13	13	15
Directors Fees, allowances and expenses	1	1	1
Auditors' Remuneration	1	1	2
Legal and Professional Charges	120	43	45
Insurance	29	16	16
Travelling and Conveyance	49	27	57
Information Technology Expenses	50	33	26
Loss on Sale of Property, Plant and Equipment (Net)	-	-	_
Recovery Charges	424	267	290
Corporate Social Responsibility Expenditure	37	32	29
Outsource cost	227	225	240
Miscellaneous Expenses (Refer note 32.2)	3	3	14
The contained to the contained	1,089	745	826
Less: Expenses Recovered	(1)		(1)
Total	1,088	745	825

Annexure V

33. Earnings per share

Particulars	Year ended March 31, 2022	Year ended March 31, 2021	Year ended March 31, 2020
Profit After Tax Attributable to Equity Shareholders (₹ in crores)	2,154	1,521	1,054
Weighted Average Number of Equity Shares (Basic) Add: Dilutive effect relating to	82,05,81,106 15,91,805	81,96,69,366	78,71,82,549 8,80,135
ESOP/CCPS Weighted Average Number of Equity Shares (Diluted)	82,21,72,911	82,10,99,386	78,80,62,834
Earnings per Share - Basic (₹) Earnings per Share - Diluted (₹) Face Value Per Share (₹)	26.24 26.19 2.00	18.55 18.52 2.00	13.39 13.37 2.00

Note:

Earnings per Share calculations are done in accordance with Ind AS 33 "Earnings per Share".

34. Income tax reconciliation

The tax charge shown in the statement of profit and loss differs from the tax charge that would apply if all profits had been charged at Indian corporate tax rate. A reconciliation between the tax expense and the accounting profit multiplied by India's domestic tax rate for the year ended March 31, 2022 ,March 31, 2021& March 31,2020 is as follows:

₹ in crores

	t in crores			
	Year ended			
Particulars	March 31,	March 31,	March 31,	
	2022	2021	2020	
Accounting profit before tax from continuing operations	2,908	2,048	1,588	
Income tax rate of 25.17% (March 31, 2021: 25.17%) Effects of:	732	515	392	
Impact of difference in tax base for Donations & CSR expense	9	8	3	
Share based payment expense – No deduction claimed under tax	5	1	3	
Impact of Deduction u/s 80JJA Other adjustments	3	2	- 7	
Impact of changes to enacted rate on opening Deferred tax asset	-	-	128	
Income tax expense reported in Consolidated statement of Profit and Loss	749	527	534	

Annexure V

35. Transfer of financial assets

35.1 Transferred financial assets that are not derecognised in their entirety

The following tables provide a summary of financial assets that have been transferred in such a way that part or all of the transferred financial assets do not qualify for derecognition, together with the associated liabilities:

A) Securitisation

The Group has Securitised certain loans, however the Group has not transferred substantially all risks and rewards, hence these assets have not been de-recognised.

₹ in crores

Particulars	As at March 31, 2022	As at March 31, 2021	As at March 31, 2020
Securitisations			
Carrying amount of transferred assets measured at amortised cost	3,750	4,752	4,928
Carrying amount of associated liabilities (Borrowings other than Debt securities - measured at amortised cost)	3,672	4,639	4,631
Fair value of assets	3,805	4,761	4,860
Fair value of associated liabilities	3,428	4,374	4,656
Net position at Fair Value	377	388	204

B) Direct bilateral assignment

The Group has transferred certain loans (measured at amortised cost) by way of direct bilateral assignment, as a source of finance.

As per the terms of these deals, since substantial risk and rewards related to these assets were transferred to the buyer, the assets have been de-recognised from the Group's balance sheet.

The table below summarises the carrying amount of the derecognised financial assets measured at amortised cost and the gain/(loss) on derecognition, per type of asset.

₹ in crores

Particulars	As at March 31, 2022	As at March 31, 2021	As at March 31, 2020
Assignment			
Carrying amount of de-recognised financial asset	2,765	4,160	5,126
Carrying amount of Retained Assets at amortised cost	317	475	558

Annexure V

₹ in crores

Particulars	For the year ended March 31, 2022	For the year ended March 31, 2021	For the year ended March 31, 2020
Assignment			
Gain on sale of the de- recognised financial asset	-	-	247

35.2 The Group has not transferred any assets that are derecognised in their entirety where the Group continues to have continuing involvement.

36. Micro, Small & Medium Enterprises

Based on and to the extent of the information received by the Group from the suppliers during the year regarding their status under the Micro, Small and Medium Enterprises Development Act, 2006 (MSMED Act) are furnished below:

₹ 'crores

Particulars	As at March 31, 2022	As at March 31, 2021	As at March 31, 2020
Principal amount due to suppliers under MSMED Act, as at the year end	3	-	1
Interest accrued and due to suppliers under MSMED Act, on the above amount as at the year end	1	1	-
Payment made to suppliers (other than interest) beyond the appointed day, during the year	1	1	-
Interest paid to suppliers under MSMED Act (other than Section 16)	1	ı	-
Interest paid to suppliers under MSMED Act (Section 16)	1	1	-
Interest due and payable to suppliers under MSMED Act, for payments already made	-	-	-
Interest accrued and remaining unpaid at the year end to suppliers under MSMED Act	-	1	-

37. Retirement Benefit

A) Defined contribution plan

A defined contribution plan is a post-employment benefit plan under which the Group pays fixed contributions and where there is no legal or constructive obligation to pay further contributions. During the period, the Group recognised Rs 35 crores (Previous year - Rs 30 crores) to Provident Fund under Defined Contribution Plan, Rs 4 crores (Previous year - Rs 3 crores) for Contributions to Superannuation Fund and Rs 0.33 crores (Previous year - Rs 0.50 crores) for Contributions to Employee State Insurance Scheme in the Statement of Profit and Loss.

Annexure V

B) Gratuity

The Group's defined benefit gratuity plan requires contributions to be made to a separately administered fund. The gratuity plan is funded with Life Insurance Corporation of India (LIC). The gratuity plan is governed by the Payment of Gratuity Act, 1972. Under the Act, employee who has completed five years of service is entitled to specific benefit. The level of benefits provided depends on the member's length of service and salary at retirement age. The following tables summarise the components of net benefit expense recognised in the statement of profit or loss and the funded status and amounts recognised in the balance sheet for the respective plans:

Change in Defined Benefit Obligation and Fair Value of Plan assets:

₹ in crores

Particulars	Year ended March 31, 2022	Year ended March 31, 2021	Year ended March 31, 2020
Defined Benefit Obligation at the			
beginning of the year	74	61	46
Current Service Cost	12	10	9
Interest Cost	4	4	3
Remeasurement Losses/(Gains)			
a.Effect of changes in financial	(2)	1	2
assumptions			
b.Effect of experience adjustments	2	-	-
Benefits Paid	(4)	(2)	(1)
Transfer in/out	-	-	1
Defined Benefit Obligation at the	86	74	61
end of the year			
Change in Fair value of Plan			
Assets Fair Value of Plan Assets at the			
Beginning of the Year	54	47	35
Expected Returns on Plan Assets	3	3	3
Employer's Contribution	_	_	
Benefits Paid	21	6	11
	(4)	(2)	(2)
Return on plan assets (excluding	-	-	-
interest income) Fair Value of Plan Assets at the			
end of the year	74	54	47
Amount Recognised in the			
Balance Sheet			
Fair Value of Plan Assets as at the			
End of the Year	74	54	47
Defined benefit obligation at the End			
of the Year	(86)	(74)	(61)
Amount Recognised in the Balance Sheet under Other Payables	(12)	(20)	(14)

Annexure V

₹ in crores

Particulars	Year ended March 31, 2022	Year ended March 31, 2021	Year ended March 31, 2020
Cost of the Defined Benefit Plan			
for the Year			
Current Service Cost	12	10	9
Net interest Expense	4	4	3
Expected Return on Plan Assets	(3)	(3)	(3)
Net Cost recognized in the	13	11	9
statement of Profit and Loss*			
Remeasurement Losses/(Gains)			
a) Effect of changes in			
financial assumptions	(2)	1	3
b) Effect of experience			
adjustments	2	-	2
c) Changes in demographic			
assumptions	-	-	-
d) Return on plan assets			
(excluding interest			
income) Net cost recognized in Other	-	-	-
Comprehensive Income	_	1	5
Assumptions	<u> </u>	<u> </u>	<u> </u>
Discount Rate	6.700/	6.850/	6.4504
	6.70% p.a	6.25% p.a.	6.45% p.a.
Future salary increase	7.50% p.a	7.50% p.a.	7.50% p.a.
Attrition Rate			
- Senior management	13% p.a.	13% p.a.	13% p.a.
- Middle management	13% p.a.	13% p.a.	13% p.a.
- Others	13% p.a 6.70% -	13% p.a 6.25% -	13% p.a
Expected rate of return on Plan Assets	7.50%p.a	7.10%p.a	7.50% p.a.
Mortality	Indian Assured	Indian Assured	Indian Assured
Hortanty	Lives (2012-14)	Lives (2012-14)	Lives (2012-14)
	Ultimate	Ultimate	Ultimate
		0.0	
Maturity profile of Defined			
Benefit Obligations			
	6 Years	6 Years	6 Years
Weighted average duration (Based			
on discounted cash flows)			
Expected Cash flows over the next (valued on undiscounted basis)			
Within the next 12 months (next	12	10	6
annual reporting period)	43	35	30
Between 2 and 5 years	39	34	29
Between 5 and 10 years	44	38	34
Beyond 10 Years	138	117	99

Annexure V

₹ in crores

Particulars	Year ended March 31, 2022	Year ended March 31, 2021	Year ended March 31, 2020
Total Expected Cash flows			

^{*}Recognised under Employee Benefit Expenses

Sensitivity Analysis:

	March 31, 2022		March 31, 2021		March 31, 2020	
	Increase	Decrease	Increase	Decrease	Increase	Decrease
Discount Rate (+/- 1%)	81	92	68	79	69	78
Salary Growth Rate (+/-						
1%)	91	82	79	70	77	69
Attrition Rate (+/- 50%						
of attrition rates)	85	88	73	77	70	76
Mortality Rate (+/- 10%						
of mortality rates)	86	86	73	73	60	60

Notes:

- 1. The estimate of future salary increase takes into account inflation, seniority, promotion and other relevant factors.
- 2. The Group's best estimate of contribution during the next year is ₹ 25 crores
- 3. Discount rate is based on the prevailing market yields of Indian Government Bonds as at the Balance Sheet date for the estimated term of the obligation.
- 4. The entire Plan Assets are invested in insurer managed funds with Life Insurance Corporation of India (LIC).
- 5. The above sensitivity analysis are based on change in an assumption which is holding all the other assumptions constant. In practice, this is unlikely to occur, and changes in some assumptions may be correlated. When calculating the sensitivity of defined benefit obligation to significant actuarial assumptions the same method of present value of defined benefit obligations calculated with Projected unit cost method at the end of the reporting period has been applied while calculating defined benefit liability recognised in the balance sheet.
- 6. The method and type of assumptions used in preparing the sensitivity analysis does not change compared to the prior period

Description of Risk exposures

Valuations are performed on certain basic set of pre-determined assumptions and other regulatory framework which may vary over time. Thus, the Group is exposed to various risks in providing the above gratuity benefit which are as follows:

(a)Interest Rate risk: The plan exposes the Group to the risk of fall in interest rates . A fall in interest rates will result in an increase in the ultimate cost of providing the above benefit and will thus result in an increase in the value of the liability (as shown in financial statements).

Annexure V

- **(b)Liquidity Risk:** This is the risk that the Group is not able to meet the short-term gratuity payouts .This may arise due to non-availability of enough cash/cash equivalent to meet the liabilities or holding of illiquid assets not being sold in time.
- (c)Salary Escalation Risk: The present value of the defined benefit plan is calculated with the assumption of salary increase rate of plan participants in future .Deviation in the rate of increase of salary in future for plan participants from the rate of increase in salary used to determine the present value of obligation will have a bearing on the plan's liability.
- **(d)Demographic Risk:** The Group has used certain mortality and attrition assumptions in valuation of the liability. The Group is exposed to the risk of actual experience turning out to be worse compared to the assumption.
- **(e)Regulatory Risk:** Gratuity benefit is paid in accordance with the requirements of the Payment of Gratuity Act,1972 (as amended from time to time). There is a risk of change in regulations requiring higher gratuity payouts (e.g. Increase in the maximum limit on gratuity of Rs. 20,00,000
- **(f)Asset Liability Mismatching or Market Risk:** The duration of the liability is longer compared to duration of assets , exposing the Group to market risk for volatilities/fall in interest rate.
- **(g)Investment Risk:**The probability or likelihood of occurrence of losses relative to the expected return on an particular investment.

C) Compensated Absences

Assumptions	March 31,2022	March 31,2021	March 31,2020
Discount Rate	6.70% p.a.	6.25% p.a.	6.45% p.a.
Future salary			
increase	7.50% p.a.	7.50% p.a.	7.50% p.a.
Attrition Rate			
- Senior			
management			
- Middle	13% p.a.	13% p.a.	13% p.a.
management	13% p.a.	13% p.a.	13% p.a.
- Others	13% p.a	13% p.a	13% p.a
Mortality	Indian Assured	Indian Assured	Indian Assured
	Lives (2012-14)	Lives (2012-14)	Lives (2012-14)
	Ultimate	Ultimate	Ultimate

Notes:

- 1. The Group has not funded its Compensated Absences liability and the same continues to remain as unfunded as at March 31, 2022.
- 2. The estimate of future salary increase takes into account inflation, seniority, promotion and other relevant factors.
- 3. Discount rate is based on the prevailing market yields of Indian Government Bonds as at the Balance Sheet date for the estimated term of the obligation.

CHOLAMANDALAM INVESTMENT AND FINANCE COMPANY LIMITED

Notes to the Reformatted Consolidated Financial Information

Annexure V

38. Segment Information

The Group is primarily engaged in the business of financing. All the activities of the Group revolve around the main business. Further, the Group does not have any separate geographic segments other than India

During year ended March 31, 2022, for management purposes, the Group has been organised into the following operating segments based on products and services, as follows

- Vehicle Finance Loans to customers against purchase of new/used vehicles, tractors, construction equipments and loan to automobile dealers.
- Loan against property Loans to customer against immovable property
- Home Loans loans given for acquisition of residential property
- Others -Loan against shares, and other unsecured loans & security broking and insurance agency business.

The Chief Operating Decision Maker (CODM) monitors the operating results of its business units separately for making decisions about resource allocation and performance assessment. Segment performance is evaluated based on operating profits or losses and is measured consistently with operating profits or losses in the financial statements. However, income taxes are managed on an entity as whole basis and are not allocated to operating segments.

Note 38: Segment reporting

	Year ended March 31, 2022					
Particulars	Vehicle finance	Loan Against property	Home Loans	Others	Unallocable	Total
Revenue from Operations						
Interest Income	7,089	1,560	594	82	242	9,567
Net gain on derecognition of financial instruments under amortised cost category	-	-	-	-	-	-
Fee Income	330	47	5	91	-	473
Net gain on Fair value change on financial instrument	-	-	-	3	13	16
Sale of Services	80	4	1	-	-	85
Segment revenue from Operations (I)	-	-	-	-	-	
Other income (II)	80	3	-	1	7	91
Total Segment Income (I) + (II)	7,579	1,614	600	177	262	10,232
Expenses						
Finance costs	3,202	907	262	38	(111)	4,298
Impairment of Financial Instruments	723	106	44	7	-	880
Employee benefits expense	686	112	59	97	3	957
Depreciation and amortisation expense	81	10	5	5	-	101
Other expenses	887	70	40	54	37	1,088
Segment Expenses	5,579	1,205	410	201	(71)	7,324
Segment Profit before taxation	2,000	409	190	(24)	333	2,908
Tax expense						749
Share of loss from associate and Joint Venture				(5)		(5)
Profit for the year						2,154

	Year ended March 31, 2021					
Particulars	Vehicle finance	Loan Against property	Home Loans	Others	Unallocable	Total
Revenue from Operations						
Interest Income	6,935	1,443	467	33	347	9,225
Net gain on derecognition of financial instruments	·					·
under amortised cost category	-	-	-	-	-	-
Fee Income	182	22	2	63	-	269
Net gain on Fair value change on financial instrument	-	-	-	-	5	5
Sale of Services	71	5	4	-	-	80
Segment revenue from Operations (I)	-	-	-	-	-	
Other income (II)	52	3	-	1	4	60
Total Segment Income (I) + (II)	7,240	1,473	473	97	356	9,639
Expenses						
Finance costs	3,510	849	206	24	(14)	4,575
Impairment of Financial Instruments	1,180	148	55	(5)	- 1	1,378
Employee benefits expense	613	77	50	49	2	791
Depreciation and amortisation expense	84	10	4	4	-	102
Other expenses	611	49	36	10	39	745
Segment Expenses	5,998	1,133	351	82	27	7,591
Segment Profit before taxation	1,242	340	122	15	329	2,048
Tax expense						527
Share of loss from associate				-		-
Profit for the year						1,521

Note 38: Segment reporting

₹ in crores

	Year ended March 31, 2020					
Particulars	Vehicle finance	Loan Against property	Home Loans	Others	Unallocable	Total
Revenue from Operations						
Interest Income	6,268	1,253	295	25	283	8,124
Net gain on derecognition of financial instruments under amortised cost category	93	62	92	-	-	247
Fee Income	167	20	2	60	-	249
Net gain on Fair value change on financial instrument	-	-	-	-	16	16
Sale of Services	66	7	3	-	-	76
Segment revenue from Operations (I)	-	-	-	-	-	
Other income (II)	61	1	-	-	-	62
Total Segment Income (I) + (II)	6,655	1,343	392	85	299	8,774
Expenses						
Finance costs	3,474	795	168	15	140	4,592
Impairment of Financial Instruments	837	97	21	(3)	7	959
Employee benefits expense	542	69	38	49	1	699
Depreciation and amortisation expense	91	10	2	4	4	111
Other expenses	685	56	31	14	39	825
Segment Expenses	5,629	1,027	260	79	191	7,186
Segment Profit before taxation	1,026	316	132	6	108	1,588
Tax expense						534
Share of loss from associate				-		-
Profit for the year						1,054

Vehicle finance	Loan Against property	Home Loans	Others	Unallocable	Total
52,187	15,571	4,742	1,757	8,222	74,257 8,222 82,479
44,769	13,357	4,068	1,463	7,053	63,657 7,053 70,710
48,937	12,716	3,725	554	8,712	65,932 8,712 74,644
42,661	11,085	3,248	456	7,595	57,450 7,595 65,045
42,150	10,569	2,449	280	8,610	55,448 8,610 64,058
36,768	9,219	2,136	224	7,511	48,347 7,511 55,858
	52,187 44,769 48,937 42,661	finance property 52,187 15,571 44,769 13,357 48,937 12,716 42,661 11,085 42,150 10,569	finance property Home Loans 52,187 15,571 4,742 44,769 13,357 4,068 48,937 12,716 3,725 42,661 11,085 3,248 42,150 10,569 2,449	finance property Home Loans Others 52,187 15,571 4,742 1,757 44,769 13,357 4,068 1,463 48,937 12,716 3,725 554 42,661 11,085 3,248 456 42,150 10,569 2,449 280	finance property Home Loans Others Unallocable 52,187 15,571 4,742 1,757 8,222 44,769 13,357 4,068 1,463 7,053 48,937 12,716 3,725 554 8,712 42,661 11,085 3,248 456 7,595 42,150 10,569 2,449 280 8,610 36,768 9,219 2,136 224

In computing the segment information, certain estimates and assumptions have been made by the management, which have been relied upon.

As the assets are allocated to segment based on certain assumptions, hence additions to the Property, plant and equipment have not been disclosed separately for each specific segment.

There are no revenue from transactions with a single external customer or counter party which amounted to 10% or more of the Group's total revenue in the Current year and Previous year.

39. Related Party Disclosures

List of Related Parties:

- **Holding Company:** Cholamandalam Financial holdings limited (formerly known as TI Financial Holdings Limited)
- Entity having significant influence over holding Company: Ambadi Investments Limited
- Subsidiaries of the entity which has significant influence over holding Company: Parry Enterprises India Limited and Parry Agro Limited.
- Fellow Subsidiaries: Cholamandalam MS General Insurance Company Limited
- Joint Venture of Holding Company: Cholamandalam MS Risk services Limited
- **Associate**: White Data Systems India Private Limited, Vishvakarma Payments Private Limited(from 30th March 2021), Paytail Commerce Private Limited (from 15th September 2021)
- Joint Venture: Payswiff Technologies Private Limited and its subsidiaries (from 8th February 2022)

• Key Managerial Personnel:

- c. Mr. Arun Alagappan, Managing Director (upto February 14, 2021)
- d. Mr. D. Arulselvan, Chief Financial Officer
- e. Ms. P.Sujatha, Company Secretary
- f. Mr. Ravindra Kumar Kundu, Executive Director

Non-Executive Directors

- a) Mr. Ashok Kumar Barat
- b) Mr. M M Murugappan (upto November 11, 2020)
- c) Mr. N Ramesh Rajan
- d) Mr. Rohan Verma
- e) Ms. Bhama Krishnamurthy
- f) Mr. Vellayan Subbiah (From November 11, 2020)
- g) Mr. M A M Arunachalam(From January 29, 2021)
- h) Mr. Anand Kumar(From March16, 2021)
- i) Mr. Bharath Vasudevan (From March16, 2021)

a) Transactions during the period

		<u> </u>	n crores
Particulars	Year ended March 31, 2022	Year ended March 31, 2021	Year ended March 31, 2020
Dividend Payments (Equity Shares)			
a) Cholamandalam Financial Holdings Limited	75	48	76
b) Ambadi Investments Limited	7	4	7
c) Parry Enterprises India Limited	*	*	*
d) AR Lakshmi Archi Trust #	*	-	-
e) M A Murugappan Holdings LLP#	*	*	-
f) Kadamane Estates Co #	*	*	-
Amount received towards reimbursement of			
expenses a) Cholamandalam Financial Holdings Limited	1	1	1
b) Cholamandalam MS General Insurance	*	*	1
Company Limited			T
c) Parry Enterprises India Limited	*	*	*
	_	*	*
d) Cholamandalam MS Risk Services Limited			
Services Received a) Cholamandalam MS General Insurance Company Limited b) Parry Enterprises India Limited c) White Data Systems India Private Limited	2 2 *	2 1 *	2 7 *
d) Cholamandalam MS Risk Services Limited Expenses – Reimbursed	*	-	-
a) White Data Systems India Private Limitedb) Cherry Tin Online Private Limited#c) Parry Enterprises India Limited	* * *	- - -	- - -
Services rendered a) Cholamandalam MS General Insurance	59	40	36
Company Limited		. •	
b) Cholamandalam Financial Holdings Limited	*	*	*
c) Ambadi Investments Limited	-	*	-
d) Key Managerial Personnel	*	*	-
e) Parry Enterprises India Limited	*	-	-
Loans given			
a) White Data Systems India Private Limited	3	3	3
b) Payswiff Solutions Private Limited	3	-	-
Loans recovered			
a) White Data Systems India Private Limitedb) Payswiff Solutions Private Limited	3 3	3 -	3 -
Interest Expense			
 a) Cholamandalam MS General Insurance Company Limited 	13	16	17

Notes to the Reformatted Consolidated Financial Information

Annexure V

Interest Income a) White Data Systems India Private Limited b) Payswiff Solutions Private Limited	*	* -	*
Subscriptions/Advertisement Expenses a) Finance Industry Development Council#	*	-	-
Commission and Sitting fees to non-executive Directors	1	1	1

b) Balances Outstanding at the year end.

			₹ in crores
Particulars	As at March 31, 2022	As at March 31, 2021	As at March 31, 2020
Loans - Receivable			
 a) White Data Systems India Private limited 	3 17	3	3
b) Medall Healthcare Private Limited#	17		
Debt Securities - Payable			
 a) Cholamandalam MS General Insurance Company Limited 	(148)	(185)	(191)
Other Receivable / (Payable)			
a) Cholamandalam Financial Holdings Limited	*	*	-
b) Paytail Commerce Private Limited c) Cholamandalam MS General	4	-	-
Insurance Company Limited d) White Data Systems India Private	7	3	3
Limited	*	*	*
e) Parry Enterprises India Limited	*	*	*
f) Cholamandalam MS Risk services			
Limited	*	-	*
g) Ambadi Investments Limited	*	-	-
h)Key Managerial Personnel	-	-	*

[#] Represents entities included as per Companies Act

c) Remuneration to Key Managerial Personnel

₹ in crores

Nature of Transaction	Year ended March 31, 2022	Year ended March 31, 2021	Year ended March 31, 2020
Short- term employee benefits	6	8	7
Post-employment pension (defined Contribution)	1	1	1
Dividend Payments	*	*	*
Share based payments	3	*	*
Sale of Vehicle(s)	*	*	-
Sale of Asset	*	-	-
Relatives of KMP and Directors	*	*	-

^{*} Represents amounts less than ₹ 1 crore

40. Contingent Liabilities and Commitments

(a) Contested Claims not provided for:

Particulars	As at March 31, 2022	As at March 31, 2021	As at March 31, 2020
Income tax and Interest on Tax issues where the Group has gone on appeal	300	225	231
Decided in the Group's favour by Appellate Authorities and for which the Department is on further appeal with respect to Income Tax	6	219	219
Sales Tax issues pending before Appellate Authorities in respect of which the Group is on appeal.	20	26	27
Decided in the Group's favour by Appellate Authorities and for which the Department is on further appeal with respect to Sales Tax	1	1	-
Service Tax & GST issues pending before Appellate Authorities in respect of which the Group is on appeal.	200	200	200
Disputed claims against the Group lodged by various parties under litigation (to the extent quantifiable)	145	108	85
Order in respect of alleged violations of the Provisions of SEBI Act	-	-	-
Disputed claims pertaining to Service Tax payable on turnover charges and ineligible Service Tax Input Credit	-	-	-

i) The Group is of the opinion that the above demands based on management estimate no significant liabilities are expected to arise.

ii) It is not practicable for the Group to estimate the timings of the cashflows, if any, in respect of the above pending resolution of the respective proceedings.

iii) The Group does not expect any reimbursement in respect of the above contingent liabilities.

CHOLAMANDALAM INVESTMENT AND FINANCE COMPANY LIMITED

Notes to the Reformatted Consolidated Financial Information

Annexure V

iv) Future Cash outflows in respect of the above are determinable only on receipt of judgements/decisions pending with various forums/authorities.

b)Commitments

₹ in crores

Particulars	As at March 31, 2022	As at March 31, 2021	As at March 31, 2020
Capital commitments	40	37	28
Disbursements – Undrawn lines	1,486	1,242	845

c) The Code on Social Security, 2020 (' The Code') relating to employee benefits during employment and post-employment benefits, received Presidential assent in September 2020. The Code has been published in the Gazette of India. However, the date on which the Code will come into effect has not been notified. The Ministry of Labour and Employment has also released draft rules thereunder on 13 November 2020 and has invited suggestions from stakeholders, which are under consideration by the Ministry. The Group will evaluate the rules, assess the impact, if any, and account for the same once the rules are notified and become effective.

d) Bank Guarantee:

₹ in crores

Particulars	As at	As at	As at
	March 31,	March 31,	March 31,
	2022	2021	2020
Outstanding bank guarantees given to stock exchanges/stock holding corporation of India limited to meet margin requirements	31	15	16

41. Changes in Provisions

₹ in crores

				V III CI 01 C5
	As at	Additional	Utilisation	As at
Particulars	March 31,	Provision		March 31,
	2021		Reversal	2022
Provision for Contingencies	44	1	5	40
and Service Tax claims				
Provision for Expected credit	1	-	-	1
loss allowance towards				
Undrawn commitments				

₹ in crores

Particulars	As at March 31, 2020	Additional Provision	Utilisation Reversal	As at March 31, 2021
Provision for Contingencies and Service Tax claims	38	6	-	44
Provision for Expected credit loss allowance towards Undrawn commitments	1	1	1	1

Undrawn loan commitments are commitments under which the Group is required to provide a loan under pre-sanctioned terms to the customer.

CHOLAMANDALAM INVESTMENT AND FINANCE COMPANY LIMITED

Notes to the Reformatted Consolidated Financial Information

loss allowance towards Undrawn commitments Annexure V

				₹ in crores
Particulars	As at March 31,	Additional Provision	Utilisation	As at March 31,
	2019		Reversal	2020
Provision for Contingencies	38	-	-	38
and Service Tax claims				
Provision for Expected credit	1	1	-	1

The undrawn commitments provided by the Group are predominantly in the nature of limits provided for Automobile dealers based on the monthly loan conversions and partly disbursed loans for immovable properties. These undrawn limits are converted within a short period of time and do not generally remain undisbursed / undrawn beyond one year from the reporting date. The undrawn loan commitments amount outstanding as at March 31, 2022 is ₹ 1,486 crores (₹1,242 crores as at March 31, 2021, ₹845 crores as at March 31, 2020).

The Group creates expected credit loss provision on the undrawn commitments outstanding as at the end of the reporting period and the related expected credit loss on these commitments as at March 31, 2022 is ₹1 crore (₹ 1 crore as at March 31, 2021, 1 crore as at March 31, 2020).

The Board at its meeting held on June 22, 2007, approved an issue of Stock Options up to a maximum of 5% of the issued Equity Capital of the Company (before Rights Issue) aggregating to 1,904,162 Equity Shares (prior to share split) in a manner provided in the SEBI (Employee Stock Option Scheme and Employee Stock Purchase Scheme) Guidelines.

The Board at its meeting held on October 7, 2016, approved to create, and grant from time to time, in one or more tranches, not exceeding 1,56,25,510 Employee Stock Options to or for the benefit of such person(s) who are in permanent employment of the company including some of subsidiaries, managing director and whole time director, (other than promoter/promoter group of the company, independent directors and directors holding directly or indirectly more than 10% of the outstanding equity shares of the company), as may be decided by the board, exercisable into not more than 1,56,25,510equity shares of face value of Rs.2/- each fully paid-up, on such terms and in such manner as the board may decide in accordance with the provisions of the applicable laws and the provisions of ESOP 2016.

In this regard, the Group has recognised expense amounting to Rs 20 crores for employees services received during the year, shown under Employee Benefit Expenses (Refer Note 31).

The movement in Stock Options during the current period are given below: Employee Stock Option Plan 2007

		Options outstanding		During th	ie year		Options outstanding	Options vested but not exercised	Options unvested	Exercise Price	Weighted Average Remaining
Particulars	Date of Grant	As at 31-Mar-2021	Addition in number of options on account of share split*	Options Granted	Options Forfeited/ Expired	Options Exercised and allotted	As at 31-Mar-2022	As at 31-Mar-2022	As at 31-Mar-2022		Contractual Life
Gt 25 Apr 2008	25-Apr-08	=	=	-	=	=	-	=	=	=	-
GT 27 JAN 2011A	27-Jan-11	-	-	-	-	-	-	-	-	-	-
GT 27 JAN 2011B	27-Jan-11	-	-	-	-	-	-	-	-	-	-
GT 30 APR 2011	30-Apr-11	10,240	-	-	-	10,240	-	-	-	33	-
GT 27 OCT 2011	27-Oct-11_	8,580	=	-	-	8,580	-	=	_	31	
Total	-	18,820	-	-	-	18,820	-	-	-		

Employee Stock Option Plan 2016

		Options outstanding		During the	e year		Options outstanding	Options vested but not exercised	Options unvested	Exercise Price	-
Particulars	Date of Grant	As at 31-Mar-2021	Addition in number of options on account of share split*	Options Granted	Options Forfeited/ Expired	Options Exercised and allotted	As at 31-Mar-2022	As at 31-Mar-2022	As at 31-Mar-2022		0.06 years -0.58 years 0.97 years -1.10 years 1.32 years 1.30 years 1.30 years 1.80 years 2.03 years 2.03 years
GT25JAN2017	25-Jan-17	16,64,690	=	-	-	6,01,040	10,63,650	10,63,650	-	202	-
GT30JAN2018	30-Jan-18	2,04,085	=	-	-	84,675	1,19,410	1,89,240	-	262	-
GT30JAN2018A	30-Jan-18	87,300	=	-	-	-	87,300	17,470	-	262	-
GT23APR2018	23-Apr-18	26,940	-	-	-	-	26,940	13,470	13,470	312	0.06 years
GT26JUL2018	26-Jul-18	1,40,360	-	-	-	3,000	1,37,360	1,08,560	28,800	299	-
GT300CT2018	30-Oct-18	2,97,400	-	-	-	70,100	2,27,300	1,30,580	96,720	254	0.58 years
GT19MAR2019	19-Mar-19	5,71,180	-	-	-	1,36,260	4,34,920	2,86,750	1,48,170	278	0.97 years
GT30JUL2019	30-Jul-19	26,772	=	-	-	26,772	-	=	-	248	-
GT05NOV2019	05-Nov-19	2,50,040	=	-	-	51,740	1,98,300	32,940	1,65,360	316	1.10 years
GT23JAN2020	23-Jan-20	42,400	=	-	10,600	-	31,800	=	31,800	318	1.32 years
GT03JUNE2020	03-Jun-20	2,11,900	-	-	-	44,285	1,67,615	-	1,69,520	158	1.30 years
GT03JUNE2020A	03-Jun-20	1,905	=	-	-	· -	1,905	=	· · · -	158	1.30 years
GT07MAY2021	07-May-21	· -	-	10,66,600	-	-	10,66,600	-	10,66,600	580	1.80 years
GT30JULY2021	30-Jul-21	_	-	24,700	_	-	24,700	-	24,700	487	2.03 years
GT290Ct2021	29-Oct-21	_	-	8,08,120	_	_	8,08,120	-	8,08,120	609	
GT01FEB2022	01-Feb-22	-	=	1,26,100	-	-	1,26,100	-	1,26,100	630	2.54 years
Total	-	35,24,972	-	20,25,520	10,600	10,17,872	45,22,020	18,42,660	26,79,360		

^{*}Equity shares of face value of Rs 10/- have been split into face value of 2 per share on June 18, 2019, pursuant to resolution passed through postal ballot on June 3, 2019

CHOLAMANDALAM INVESTMENT AND FINANCE COMPANY LIMITED Notes to the Reformatted Consolidated Financial Information 42-ESOP Disclosure The movement in Stock Options during the previous year are given below: Employee Stock Option Plan 2007

		Options outstanding		During the Ye	ar 2020-21		Options outstanding	Options vested but not exercised	Options unvested		Walakad
Particulars	Date of Grant	As at 31-Mar-2020	Addition in number of options on account of share split*	Options Granted	Options Forfeited/ Expired	Options Exercised and allotted	As at 31-Mar-2021	As at 31-Mar-2021	As at 31-Mar-2021	Exercise Price	Weighted Average Remaining Contractual Life
Gt 25 Apr 2008	25-Apr-08	-	-	-	-	-	-	-	-	-	-
GT 27 JAN 2011A	27-Jan-11	23,120	-	-	-	23,120	-	-	-	38	-
GT 27 JAN 2011B	27-Jan-11		-	-	-	-	-	-	-	-	-
GT 30 APR 2011	30-Apr-11	25,240	-	-	-	15,000	10,240	10,240	-	33	-
GT 27 OCT 2011	27-Oct-11_	29,760	-	-	-	21,180	8,580	8,580	_	31	
Total		78,120		-	-	59,300	18,820	18,820	-		

Employee	Stock	Option	Plan	2016	

		Options outstanding		During the Yea	r 2020-21		Options outstanding	Options vested but not exercised	Options unvested		
Particulars GT25JAN2017	Date of Grant	As at 31-Mar-2020	Addition in number of options on account of share split*	Options Granted	Options Forfeited/ Expired	Options Exercised and allotted	As at 31-Mar-2021	As at 31-Mar-2021	As at 31-Mar-2021	Exercise Price	Weighted Average Remaining Contractual Life
GT25JAN2017	25-Jan-17	21,18,600	-	-	1,92,140	2,61,770	16,64,690	16,64,690	-	202	-
GT30JAN2018	30-Jan-18	2,38,485	-	-	-	34,400	2,04,085	2,04,085	-	262	-
GT30JAN2018A	30-Jan-18	89,800	-	-	-	2,500	87,300	60,360	26,940	262	0.84 years
GT23APR2018	23-Apr-18	44,900	-	-	-	17,960	26,940	-	26,940	312	0.56 years
GT26JUL2018	26-Jul-18	2,74,860	-	-	1,31,500	3,000	1,40,360	86,600	53,760	299	0.32 years
GT300CT2018	30-Oct-18	3,67,300	-	-	44,900	25,000	2,97,400	1,03,960	1,93,440	254	1.08 years
GT19MAR2019	19-Mar-19	5,88,460	-	-	-	17,280	5,71,180	2,75,740	2,95,440	278	1.47 years
GT30JUL2019	30-Jul-19	31,632	-		4,860	-	26,772	13,386	13,386	248	0.33 years
GT05NOV2019	05-Nov-19	2,75,600	_		· -	25,560	2,50,040	29,560	2,20,480	316	1.73 years
GT23JAN2020	23-Jan-20	53,000			_	10,600	42,400	-	42,400	318	
GT03JUNE2020	03-Jun-20		-	2,11,900	_	,	2,11,900	_	2,11,900	158	1.88 years
GT03JUNE2020A	03-Jun-20	-	-	1,905	-	-	1,905	-	1,905	158	0.18 years
Total	-	40,82,637	-	2,13,805	3,73,400	3,98,070	35,24,972	24,38,381	10,86,591		

Employee Stock Option Plan 2007

-		Options outstanding		During the Ye	ar 2019-20		Options outstanding	Options vested but not exercised	Options unvested		Weighted
Particulars	Date of Grant	As at 31-Mar-2019	Addition in number of options on account of share split*	Options Granted	Options Forfeited/ Expired	Options Exercised and allotted	As at 31-Mar-2020	As at 31-Mar-2020	As at 31-Mar-2020	Exercise Price	Average Remaining Contractual Life
Gt 25 Apr 2008	25-Apr-08	-	=	-	-	=	-	=	-	38	=
GT 27 JAN 2011A	27-Jan-11	9,163	36,652	-	-	22,695	23,120	23,120	-	38	-
GT 27 JAN 2011B	27-Jan-11	5,976	23,904	-	-	29,880	-	-	-	38	-
GT 30 APR 2011	30-Apr-11	7,948	31,792	-	-	14,500	25,240	25,240	-	33	-
GT 27 OCT 2011	27-Oct-11	7,936	31,744	-	_	9,920	29,760	29,760	-	31	-
Total	_	31,023	1,24,092	-	-	76,995	78,120	78,120	-		

Employee Stock Option Plan 2016

-		Options outstanding		During the Yea	ır 2019-20		Options outstanding	Options vested but not exercised	Options unvested		Weighted
Particulars	Date of Grant	As at 31-Mar-2019	Addition in number of options on account of share split*	Options Granted	Options Forfeited/ Expired	Options Exercised and allotted	As at 31-Mar-2020	As at 31-Mar-2020	As at 31-Mar-2020		Average
GT25JAN2017	25-Jan-17	4,72,842	18,91,368	-	17,920	2,27,690	21,18,600	13,76,010	7,42,590	202	0.82 years
GT30JAN2018	30-Jan-18	49,040	1,96,160	-	-	6,715	2,38,485	1,46,535	91,950	262	0.84 years
GT30JAN2018A	30-Jan-18	17,960	71,840	-	-	-	89,800	35,920	53,880	262	1.34 years
GT23APR2018	23-Apr-18	8,980	35,920	-	-	-	44,900	8,980	35,920	312	1.19 years
GT26JUL2018	26-Jul-18	54,972	2,19,888	-	-	-	2,74,860	68,715	2,06,145	299	0.82 years
GT300CT2018	30-Oct-18	73,460	2,93,840	-	-	-	3,67,300	73,460	2,93,840	254	1.71 years
GT19MAR2019	19-Mar-19	1,17,692	4,70,768	-	-	-	5,88,460	1,46,060	4,42,400	278	2.09 years
GT30JUL2019	30-Jul-19	_	=	31,632	-	-	31,632	-	31,632	248	0.83 years
GT05NOV2019	05-Nov-19	-	-	2,75,600	_	-	2,75,600	-	2,75,600	316	2.30 years
GT23JAN2020	23-Jan-20	-	-	53,000	-	-	53,000	-	53,000	317	2.52 years
Total	-	7,94,946	31,79,784	3,60,232	17,920	2,34,405	40,82,637	18,55,680	22,26,957		

^{*}Equity shares of face value of Rs 10/- have been split into face value of 2 per share on June 18, 2019, pursuant to resolution passed through postal ballot on June 3, 2019

The following tables list the inputs to the Black Scholes model used for the plans for the year ended March 31, 2022

ESOP 2007

			Varia	bles		
Date of Grant	Risk Free Interest Rate	Expected Life	Expected Volatility	Dividend Yield	Price of the underlying Share in the Market at the time of the Option Grant (₹)	Fair Value of the Option (₹)
30-Jul-07	7.10% - 7.56%	3-6 years	40.64% -43.16%	5.65%	193.40	61.42
24-Oct-07	7.87% -7.98%	3-6 years	41.24% -43.84%	5.65%	149.90	44.25
25-Jan-08	6.14% -7.10%	3-6 years	44.58% -47.63%	5.65%	262.20	78.15
25-Apr-08	7.79% - 8.00%	2.5-5.5 years	45.78% - 53.39%	3.97%	191.80	76.74
30-Jul-08	9.14% - 9.27%	2.5-5.5 years	46.52% - 53.14%	3.97%	105.00	39.22
24-Oct-08	7.54% - 7.68%	2.5-5.5 years	48.2% - 55.48%	3.97%	37.70	14.01
27-Jan-11 - Tranche I - Tranche II	8%	4 years 3.4 years	59.50% 61.63%	10% 10%		
30-Apr-11	8%	4 years	59.40%	25%	162.55	73.07
28-Jul-11	8%	4 years	58.64%	25%	175.35	79.17
27-Oct-11	8%	4 years	57.52%	25%	154.55	67.26

The shareholders of the Company, at the 34th Annual General Meeting held on July 30, 2012, authorised extension of exercise period from 3 years from the date of vesting to 6 years from the date of vesting. Accordingly, the Company has measured the fair value of the options using the Black Scholes model immediately before and after the date of modification to arrive at the incremental fair value arising due to the extension of the exercise period. The incremental fair value so calculated is recognised from the modification date over the vesting period in addition to the amount based on the grant date fair value of the stock options.

The incremental (benefit)/cost due to modification of the exercise period from 3 years to 6 years from the date of vesting for the year ended March 31, 2022 is ₹ Nil (March 31,2021- ₹ Nil)

The fair value of the options has been calculated using the Black Scholes model on the date of modification.

The assumptions considered for the calculation of the fair value (on the date of modification) are as follows:

CHOLAMANDALAM INVESTMENT AND FINANCE COMPANY LIMITED Notes to the Reformatted Consolidated Financial Information 42-FSOP Disclosure

42-ESOP Disclosure	
Variables	Post Modification
Risk Free Interest Rate	7.92%-8.12%
Expected Life	0.12 years- 6.25 years
Expected Volatility	28.28%-63.00%
Dividend Yield	1.18%
Price of the underlying share in market at the time of the option grant.(₹)	212.05

ESOP 2016

				Variables		
Date of Grant	Risk Free Interest Rate	Expected Life	Expected Volatility	Dividend Yield	Price of the underlying Share in the Market at the time of the Option Grant (\mathbf{F})	Fair Value of the Option (₹)
25-Jan-17	6.36% - 6.67%	3.5 -6.51 years	33.39% -34.47%	0.54%	1,010.00	401.29
30-Jan-18	7.11%-7.45%	3.5 - 5.50 years	30.16%-31.46%	0.42%	1,309.70	496.82
30-Jan-18	7.11%-7.45%	3.5 - 5.50 years	30.16%-31.46%	0.42%	1,309.70	531.84
23-Apr-18	7.45%-7.81%	3.51 -6.51 years	30.33%-32.38%	0.42%	1,562.35	646.08
26-Jul-18	7.71%-7.92%	3.51 -5.51 years	30.56%-31.83%	0.43%	1,497.30	586.32
30-Oct-18	7.61%-7.85%	3.51 -6.51 years	32.34%-32.70%	0.51%	1,268.50	531.36
19-Mar-19	6.91% - 7.25%	3.51 -6.51 years	32.19% -32.59%	0.47%	1,390.05	564.13
30-Jul-19	6.15% - 6.27%	3.51 -4.51 years	32.21% -32.93%	0.52%	248.20	83.66*
05-Nov-19	6.15% - 6.27%	3.51 -4.51 years	32.21% -32.93%	0.52%	316.00	112.09*
23-Jan-20	6.15% - 6.27%	3.51 -4.51 years	32.21% -32.93%	0.52%	317.00	109.51*
03-Jun-20	5%	3.50 years	47.50%	1.33%	157.90	58.27*
07-May-21	5.12% - 6.02%	3.5 -6.5 years	52.06% - 43.62%	0.34%	580.30	276.84
30-Jul-21	5.25% - 6.20%	3.50 -6.51 years	52.06% - 43.65%	0.41%	487.15	232.48
29-Oct-21	5.22% - 6.17%	3.50 -6.51 years	53.2% -43.93%	0.33%	609.00	293.95
01-Feb-22	5.49% - 6.50%	3.50 -6.51 years	53.81% -44.42%	0.32%	629.50	309.23

st Fair value option of equity shares issued under this grant is post share split with a face value of Rs 2/- each

CHOLAMANDALAM INVESTMENT AND FINANCE COMPANY LIMITED Notes to the Reformatted Consolidated Financial Information

Annexure V

Note 43 - Change in liabilities arising from financing activities

₹ in crores

Particulars	April 1, 2021	Cash flows	Exchange Difference	Other	March 31, 2022
Debt Securities	12,358	1,067	-	(104)	13,321
Borrowings other than debt securities	47,182	4,607	119	97	52,004
Subordinated liabilities	4,190	(328)	-	(14)	3,848
Total	63,730	5,346	119	(21)	69,173

₹ in crores

Particulars	April 1, 2020	Cash flows	Exchange Difference	Other	March 31, 2021
Debt Securities	7326	5,009	-	22	12,357
Borrowings other than debt securities	43273	4,047	(133)	(5)	47,182
Subordinated liabilities	4406	(202)	-	(14)	4,190
Total	55,005	8,854	(133)	3	63,729

Particulars	April 1, 2019	Cash flows	Exchange Difference	Other	March 31, 2020
Debt Securities	14,184	(6,689)	-	(169)	7,326
Borrowings other than debt securities	32,124	10,981	203	(35)	43,273
Subordinated liabilities	4,259	155	-	(8)	4,406
Total	50,567	4,447	203	(212)	55,005

⁽i) Others column represents the effect of interest accrued but not paid on borrowing, amortisation of processing fees etc

⁽ii) Liabilities represents of Debt securities, Borrowings (other than debt securities) and Subordinated Liabilities

Note 44 Maturity Analysis

The table below shows an analysis of assets and liabilities analysed according to when they are expected to be recovered or settled.

As on March 31, 2022 Amount Within 12 months Afer12 months Financial Assets 2,699 2,699 - Cash and Cash Equivalents 1,603 1,432 1,71 Cash Equivalents 18 7 7 1,71 Derivative financial instruments 18 7 7 1,71 Receivables 71 71 1 1 1) Trade Receivables 90 9 - 1) Other Receivables 99 9 - 10 Other Receivables 99 9 - 10 Other Receivables 99 9 - 10 Other Receivables 33 9 9 1,567 Lowest 1,557 9 1,567 10 Others 1,557 9 1,567 11) Other Receivables 33 9 4 11) Other Receivables 33 9 1,567 11) Other Receivables 31 2 2 11) Other Runard 4 <t< th=""><th></th><th></th><th></th><th>₹ in crores</th></t<>				₹ in crores
Section Sect				•
Financial Assets 2,699 2,699 2,699 1 Cash and Cash Equivalents 1,603 1,432 171 Cash Equivalents 187 76 111 Receivables 1 77 76 111 Receivables 90 90 - ii) Other Receivables 90 90 - Loans 74,145 21,123 53,022 Investments 33 - 33 I) Associate 33 - 33 ii) Other Secretia 446 - 446 Other Financial Assets 335 88 247 Total Financial Assets 81,185 25,588 55,597 Non- Financial Assets 81,185 25,588 55,597 Non- Financial Assets 81,185 25,28 55,597 Non- Financial Assets 81,185 25,28 55,598 Deferred tax assets (Net) 252 - 252 Deferred tax assets (Net) 675 -		Amount	Within 12 months	After12 months
Cash and Cash Equivalents 2,699 2,699 - Bank balances Other than Cash and Sank Balances Other than Cash Equivalents 171 - Derivative financial instruments 187 76 111 Receivables 19 90 90 - I) Other Seceivables 90 90 - Loans 74,145 21,123 53,022 Investments 1 - 33 - 33 I) Associate 33 - 33 - 33 I) Associate 33 - 33 - 446 Others 1,576 9 1,567 - 446 Other Uncertain 446 - - 446 Other Intentional Assets 81,185 25,588 55,597 Non- Financial Assets 252 - 252 Deferred tax assets (Net) 252 - 252 Deferred tax is property,	•			
Bank balances Other than Cash and Cash Equivalents 1,603 1,432 171 Cash Equivalents 187 76 111 Receivables 1 71 71 - ii) Other Receivables 90 90 - ii) Other Receivables 90 90 - Loans 74,145 21,123 53,022 Investments 1) Associate 33 - 33 ii) Others 1,576 9 1,567 iii) Joint Venture 446 - 446 Other Financial Assets 335 88 247 Total Financial Assets 331,85 25,588 55,597 Non- Financial Assets 252 - 252 Current tax assets (Net) 252 - 252 Deferred tax assets (Net) 252 - - - Current tax assets (Net) 252 - - - Current tax assets (Net) 267 - - - Curr				
Cash Equivalents 187 76 111 Receivables 1) Trade Receivables 71 71 - i) Other Receivables 90 90 - Loans 74,145 21,123 53,022 Investments 1 - 33 - 33 ii) Others 1,576 9 1,567 - 446 Other Financial Assets 335 88 247 - 446 Other Financial Assets 31,815 25,588 25,597 - - 466 - 446 - - 446 - - 446 - <td>•</td> <td>,</td> <td>·</td> <td>- </td>	•	,	·	-
Derivative financial instruments 187 76 111 Receivables 1 17 71 71 71 71 71 71		1,603	1,432	171
Receivables 71	· ·			
1) Trade Receivables		187	76	111
Loans 74,145 21,123 53,022 Investments 1) Associate 33 - 33 ii) Others 1,576 9 1,567 iii) Joint Venture 446 - 446 Other Financial Assets 335 88 247 Total Financial Assets 81,185 25,588 55,597 Non- Financial Assets 252 - 252 Current tax assets (Net) 675 - 675 Investment Property - - - Property, Plant and Equipment 242 - - Capital Work in Progress 23 - 223 Intangible assets under development 14 - 14 Other Intancial Assets 1,294 13 1,281 Total Non- Financial Assets 1,294 13 1,281 Perivative financial instruments 1,294 13 1,281 Perivative financial Liabilities 3 3 - 1) Trade Payables-Due to MSME <t< td=""><td>,</td><td></td><td></td><td>-</td></t<>	,			-
Nestments 1	,			-
Nasociate 33 - 33 1,500 1,50	Loans	74,145	21,123	53,022
1,576 9 1,567 1,576	Investments			
iii) Joint Venture 446 Other Financial Assets - 446 Other Financial Assets 446 Other Financial Assets - 25,588 55,597 Non- Financial Assets - 252 - 252 - 252 - 675 - 675 - 675 - 675 - 675 - 675 - 675 - 675 - 675 - 242 - 242 - 242 - 242 - 242 - 242 - 242 - 242 - 242 - 242 - 242 - 242 - 242 - 242 - 14 <	i) Associate	33	-	33
Other Financial Assets 335 88 247 Total Financial Assets 81,185 25,588 55,597 Non- Financial Assets Secondary of the property 252 - 252 Deferred tax assets (Net) 675 - 675 Investment Property - - - Property, Plant and Equipment 242 - - Capital Work in Progress 23 - 124 Capital Work in Progress 23 - 16 Capital Work in Progress 16 - 16 Other Intangible assets under development 14 - 16 Other Intangible assets 16 - 16 Other Non-Financial Assets 172 13 15 Total Non- Financial Assets 1729 13 1,281 Financial Liabilities 3 3 - Derivative financial Intancial Interments 170 22 14 Payables 3 3 - 1) Trade Payables-Due	ii) Others	1,576	9	1,567
Non- Financial Assets 81,185 25,588 55,597 Non- Financial Assets Current tax assets (Net) 252 - 252 Deferred tax assets (Net) 675 - 675 Investment Property - - - Property, Plant and Equipment 242 - 242 Capital Work in Progress 23 - 23 Intangible assets under development 14 - 16 Other Intangible assets 16 - 16 Other Non-Financial Assets 1,294 13 1,281 Total Non- Financial Assets 1,294 13 1,281 Perivative financial instruments 170 22 148 Payables 3 3 - i) Trade Payables-Due to MSME 3 3 - ii) Other Payables 720 720 - iii) Other Payables 720 720 - Borrowings(Other than Debt Securities) 52,004 18,516 33,488 Subo	iii) Joint Venture	446	-	446
Non- Financial Assets Current tax assets (Net) 252 - 252 Deferred tax assets (Net) 675 - 675 Investment Property - - - Property, Plant and Equipment 242 - 242 Capital Work in Progress 23 - 23 Intangible assets under development 14 - 14 Other Intangible assets 16 - 16 Other Non-Financial Assets 1,294 13 1,281 Financial Liabilities Derivative financial instruments 170 22 148 Payables 3 3 - j) Trade Payables-Due to MSME 3 3 - ii) Other Payables 720 720 - iii) Other Payables 720 720 - Debt Securities 13,321 5,982 7,339 Borrowings(Other than Debt Securities) 52,004 18,516 33,488 Subordinated Liabilities <td< td=""><td>Other Financial Assets</td><td>335</td><td>88</td><td>247</td></td<>	Other Financial Assets	335	88	247
Current tax assets (Net) 252 - 252 Deferred tax assets (Net) 675 - 675 Investment Property - - - Property, Plant and Equipment 242 - 242 Capital Work in Progress 23 - 23 Intangible assets under development 14 - 16 Other Intangible assets 16 - 16 Other Non-Financial Assets 72 13 59 Total Non- Financial Assets 1,294 13 1,281 Financial Liabilities Derivative financial instruments 170 22 148 Payables 1) Trade Payables-Due to MSME 3 3 - ii) Trade Payables-Other than MSME 125 125 - iii) Other Payables 720 720 - Det Securities 13,321 5,982 7,339 Borrowings (Other than Debt Securities) 52,004 18,516 33,488 Subo	Total Financial Assets	81,185	25,588	55,597
Current tax assets (Net) 252 - 252 Deferred tax assets (Net) 675 - 675 Investment Property - - - Property, Plant and Equipment 242 - 242 Capital Work in Progress 23 - 23 Intangible assets under development 14 - 16 Other Intangible assets 16 - 16 Other Non-Financial Assets 72 13 59 Total Non- Financial Assets 1,294 13 1,281 Financial Liabilities Derivative financial instruments 170 22 148 Payables 1) Trade Payables-Due to MSME 3 3 - ii) Trade Payables-Other than MSME 125 125 - iii) Other Payables 720 720 - Det Securities 13,321 5,982 7,339 Borrowings (Other than Debt Securities) 52,004 18,516 33,488 Subo	Non- Financial Assets			
Deferred tax assets (Net) 675 - 675 Investment Property - - - Property, Plant and Equipment 242 - 242 Capital Work in Progress 23 - 23 Intangible assets under development 14 - 14 Other Intangible assets 16 - 16 Other Non-Financial Assets 72 13 59 Total Non- Financial Assets 1,294 13 1,281 Financial Liabilities Derivative financial instruments 170 22 148 Payables 3 3 - i) Trade Payables-Due to MSME 3 3 - ii) Trade Payables-Other than MSME 125 125 - iii) Other Payables 720 720 - Debt Securities 13,321 5,982 7,339 Borrowings(Other than Debt Securities) 52,004 18,516 33,488 Subordinated Liabilities 339 209 <		252	_	252
Investment Property			_	
Property, Plant and Equipment 242 - 242 Capital Work in Progress 23 - 23 Intangible assets under development 14 - 14 Other Intangible assets 16 - 16 Other Non-Financial Assets 72 13 59 Total Non- Financial Assets 1,294 13 1,281 Financial Liabilities Derivative financial instruments 170 22 148 Payables 3 3 - ii) Trade Payables-Due to MSME 3 3 - ii) Trade Payables-Other than MSME 125 125 - iii) Other Payables 720 720 - Dett Securities 13,321 5,982 7,339 Borrowings(Other than Debt Securities) 52,004 18,516 33,488 Subordinated Liabilities 3,848 506 3,342 Other Financial Liabilities 70,530 26,083 44,447 Non-Financial Liabilities <	· · ·		_	
Capital Work in Progress 23 - 23 Intangible assets under development 14 - 14 Other Intangible assets 16 - 16 Other Non-Financial Assets 72 13 59 Total Non- Financial Assets 1,294 13 1,281 Financial Liabilities Derivative financial instruments 170 22 148 Payables 3 3 - ii) Trade Payables-Due to MSME 3 3 - iii) Other Payables - Due to MSME 125 125 - iii) Other Payables-Other than MSME 125 125 - iii) Other Payables 720 720 - Debt Securities 13,321 5,982 7,339 Borrowings(Other than Debt Securities) 3,848 506 3,342 Other Financial Liabilities 339 209 130 Total Financial Liabilities 70,530 26,083 44,447 Non-Financial Lia	• •	242	_	242
Intangible assets under development			_	
Other Intangible assets 16 - 16 Other Non-Financial Assets 72 13 59 Total Non- Financial Assets 1,294 13 1,281 Financial Liabilities Use of MSME Derivative financial instruments 170 22 148 Payables 3 3 - - i) Trade Payables-Due to MSME 3 3 - - ii) Trade Payables-Other than MSME 125 125 125 - - iii) Other Payables 720 720 - - - - Debt Securities 13,321 5,982 7,339 -	•		_	
Other Non-Financial Assets 72 13 59 Total Non- Financial Assets 1,294 13 1,281 Financial Liabilities Epinancial instruments 170 22 148 Payables 170 22 148 Payables 3 3 - ii) Trade Payables-Other than MSME 125 125 - iii) Other Payables 720 720 - Debt Securities 13,321 5,982 7,339 Borrowings(Other than Debt Securities) 52,004 18,516 33,488 Subordinated Liabilities 3,848 506 3,342 Other Financial Liabilities 339 209 130 Total Financial Liabilities 70,530 26,083 44,447 Non-Financial Liabilities - - - Current tax liabilities - - - Provisions 120 - 120 Other Non-Financial Liabilities 59 46 13	·		_	
Financial Liabilities Derivative financial instruments 170 22 148 Payables 3 3 - i) Trade Payables-Other than MSME 125 125 - ii) Other Payables 720 720 - Debt Securities 13,321 5,982 7,339 Borrowings(Other than Debt Securities) 52,004 18,516 33,488 Subordinated Liabilities 3,848 506 3,342 Other Financial Liabilities 339 209 130 Total Financial Liabilities 70,530 26,083 44,447 Non-Financial Liabilities - - - - Current tax liabilities - - - - Provisions 120 - 120 Other Non-Financial Liabilities 59 46 13	<u> </u>		13	
Financial Liabilities Derivative financial instruments 170 22 148 Payables 3 3 - i) Trade Payables-Other than MSME 125 125 - ii) Other Payables 720 720 - Debt Securities 13,321 5,982 7,339 Borrowings(Other than Debt Securities) 52,004 18,516 33,488 Subordinated Liabilities 3,848 506 3,342 Other Financial Liabilities 339 209 130 Total Financial Liabilities 70,530 26,083 44,447 Non-Financial Liabilities - - - - Current tax liabilities - - - - Provisions 120 - 120 Other Non-Financial Liabilities 59 46 13	Total Non- Financial Assets	1.294	13	1.281
Derivative financial instruments 170 22 148 Payables 1) Trade Payables-Due to MSME 3 3 - ii) Trade Payables-Other than MSME 125 125 - iii) Other Payables 720 720 - Debt Securities 13,321 5,982 7,339 Borrowings(Other than Debt Securities) 52,004 18,516 33,488 Subordinated Liabilities 3,848 506 3,342 Other Financial Liabilities 339 209 130 Total Financial Liabilities 70,530 26,083 44,447 Non-Financial Liabilities - - - - Current tax liabilities - - - - Provisions 1 - 65 Other Non-Financial Liabilities 59 46 13	Total Non-Timulcial Assets	1/234	13	1/201
Payables				
i) Trade Payables-Due to MSME 3 3 - ii) Trade Payables-Other than MSME 125 125 - iii) Other Payables 720 720 - Debt Securities 13,321 5,982 7,339 Borrowings(Other than Debt Securities) 52,004 18,516 33,488 Subordinated Liabilities 3,848 506 3,342 Other Financial Liabilities 339 209 130 Total Financial Liabilities 70,530 26,083 44,447 Non-Financial Liabilities - - - Current tax liabilities 1 - 65 Provisions 120 - 120 Other Non-Financial Liabilities 59 46 13		170	22	148
iii) Other Payables 720 720 - Debt Securities 13,321 5,982 7,339 Borrowings(Other than Debt Securities) 52,004 18,516 33,488 Subordinated Liabilities 3,848 506 3,342 Other Financial Liabilities 339 209 130 Total Financial Liabilities Current tax liabilities - - - Deferred tax Liabilities 1 - 65 Provisions 120 - 120 Other Non-Financial Liabilities 59 46 13	i) Trade Payables-Due to MSME	3	3	-
iii) Other Payables 720 720 - Debt Securities 13,321 5,982 7,339 Borrowings(Other than Debt Securities) 52,004 18,516 33,488 Subordinated Liabilities 3,848 506 3,342 Other Financial Liabilities 339 209 130 Total Financial Liabilities Current tax liabilities - - - Deferred tax Liabilities 1 - 65 Provisions 120 - 120 Other Non-Financial Liabilities 59 46 13	ii) Trade Payables-Other than MSME	125	125	-
Debt Securities 13,321 5,982 7,339 Borrowings(Other than Debt Securities) 52,004 18,516 33,488 Subordinated Liabilities 3,848 506 3,342 Other Financial Liabilities 339 209 130 Total Financial Liabilities 70,530 26,083 44,447 Non-Financial Liabilities - - - Current tax liabilities 1 - 65 Provisions 120 - 120 Other Non-Financial Liabilities 59 46 13		720	720	-
Borrowings(Other than Debt Securities) 52,004 18,516 33,488 Subordinated Liabilities 3,848 506 3,342 Other Financial Liabilities 339 209 130 Total Financial Liabilities Current tax liabilities - - - Current tax Liabilities 1 - 65 Provisions 120 - 120 Other Non-Financial Liabilities 59 46 13				7,339
Subordinated Liabilities 3,848 506 3,342 Other Financial Liabilities 339 209 130 Total Financial Liabilities 70,530 26,083 44,447 Non-Financial Liabilities - - - Current tax liabilities 1 - 65 Provisions 120 - 120 Other Non-Financial Liabilities 59 46 13		•	·	•
Other Financial Liabilities 339 209 130 Total Financial Liabilities 70,530 26,083 44,447 Non-Financial Liabilities - - - Current tax liabilities - - - Deferred tax Liabilities 1 - 65 Provisions 120 - 120 Other Non-Financial Liabilities 59 46 13		•	·	•
Total Financial Liabilities70,53026,08344,447Non-Financial LiabilitiesCurrent tax liabilitiesDeferred tax Liabilities1-65Provisions120-120Other Non-Financial Liabilities594613		•		· ·
Current tax liabilities - - - - - 65 65 1 - 65 120 - 120 0 120 - 120 0 120 0 13 13 0 13 0 13 0 0 13 0				
Current tax liabilities - - - - - 65 65 1 - 65 120 - 120 0 120 - 120 0 120 0 13 13 0 13 0 13 0 0 13 0	Non-Financial Liabilities			
Deferred tax Liabilities 1 - 65 Provisions 120 - 120 Other Non-Financial Liabilities 59 46 13		_	_	_
Provisions 120 - 120 Other Non-Financial Liabilities 59 46 13		- 1	- -	- 65
Other Non-Financial Liabilities 59 46 13			- -	
			- 1.6	
Total Non-Financial Liabilities 180 46 198	Other Mon-Financial Liabilities	59	46	13
	Total Non-Financial Liabilities	180	46	198

Note 44 Maturity Analysis

The table below shows an analysis of assets and liabilities analysed according to when they are expected to be recovered or settled.

		Mati	₹ in crores
	Amount	Within 12 months	After12 months
As on March 31, 2021			
Financial Assets			
Cash and Cash Equivalents	1,480	1,480	-
Bank balances Other than Cash and	3,799	3,443	356
Cash Equivalents			
Derivative financial instruments	46	-	46
Receivables			
i) Trade Receivables	57	57	-
ii) Other Receivables	42	42	-
Loans	65,839	19,719	46,120
Investments			
i) Associate	24	-	24
ii) Others	1,559	-	1,559
iii) Joint Venture	-	-	-
Other Financial Assets	568	154	414
Total Financial Assets	73,414	24,895	48,519
Non- Financial Assets			
Current tax assets (Net)	148	-	148
Deferred tax assets (Net)	769	-	769
Investment Property	0	-	-
Property, Plant and Equipment	208	-	208
Intangible assets under development	10	-	10
Other Intangible assets	19	-	19
Other Non-Financial Assets	75	19	56
Total Non- Financial Assets	1,229	19	1,210
Financial Liabilities			
Derivative financial instruments	127	_	127
Payables	127		127
i) Trade Payables-Due to MSME	99	99	_
ii) Trade Payables-Other than MSME	-	-	_
iii) Other Payables	543	543	_
Debt Securities	12,358	6,048	6,310
Borrowings(Other than Debt Securities)	47,182	16,918	30,264
Subordinated Liabilities	4,190	1,020	3,170
Other Financial Liabilities	346	300	46
other Financial Elabilities	310	300	
Total Financial Liabilities	64,845	24,928	39,917
Non-Financial Liabilities			
Current tax liabilities	42	42	-
Provisions	110	110	-
Other Non-Financial Liabilities	47	34	13
Total Non-Financial Liabilities	199	186	13
Total Iton I municial Elabinates	133	100	

CHOLAMANDALAM INVESTMENT AND FINANCE COMPANY LIMITED Notes to the Reformatted Consolidated Financial Information

Note 44 Maturity Analysis

The table below shows an analysis of assets and liabilities analysed according to when they are expected to be recovered or settled.

		M -4-	₹ in crores
	Amount	Within 12 months	urity After12 months
As on March 31, 2020	Amount	WILIIII 12 IIIOIILIIS	Aiter 12 months
Financial Assets			
Cash and Cash Equivalents	3,480	3,480	_
Bank balances Other than Cash and	3,520	3,156	364
Cash Equivalents	3,320	3,130	304
Derivative financial instruments	114	17	97
Receivables	114	17	3,
i) Trade Receivables	30	30	_
ii) Other Receivables	36	36	_
Loans	55,396	12,279	43,117
Investments	33,390	12,279	43,117
i) Associate	25		25
ii) Others	8	_	8
	0	-	0
iii) Joint Venture	412	155	- 259
Other Financial Assets Total Financial Assets	63,022	155	258
Total Financial Assets	63,022	19,153	43,869
Non- Financial Assets			
	162		162
Current tax assets (Net)	163	-	163
Deferred tax assets (Net)	527	-	527
Investment Property		-	-
Property, Plant and Equipment	262	-	262
Intangible assets under development	11	-	11
Other Intangible assets	21		21
Other Non-Financial Assets	52	1	51
Total Non- Financial Assets	1,036	1	1,035
Financial Liabilities			
Derivative financial instruments	-	-	-
Payables			-
i) Trade Payables-Due to MSME	1	1	-
ii) Trade Payables-Other than MSME	57	57	-
iii) Other Payables	348	348	-
Debt Securities	7,326	4,101	3,225
Borrowings(Other than Debt Securities)	43,273	11,897	31,376
Subordinated Liabilities	4,406	520	3,886
Other Financial Liabilities	309	294	15
Total Financial Liabilities	55,720	17,218	38,502
Non-Financial Liabilities			
Provisions	91	91	_
Other Non-Financial Liabilities	47	27	20
Total Non-Financial Liabilities	138	118	20
Total Non-i mancial Liabilities	136	116	20_

45.1 Capital Management

The Group maintains an actively managed capital base to cover risks inherent in the business, meeting the capital adequacy requirements of Reserve Bank of India (RBI), maintain strong credit rating and healthy capital ratios in order to support business and maximise shareholder value. The adequacy of the Group's capital is monitored by the Board using, among other measures, the regulations issued by RBI.

The Group manages its capital structure and makes adjustments to it according to changes in economic conditions and the risk characteristics of its activities. In order to maintain or adjust the capital structure, the Group may adjust the amount of dividend payment to shareholders, return capital to shareholders or issue capital securities.

The Group has complied in full with the capital requirements prescribed by RBI over the reported period. The Capital adequacy ratio as of March 31, 2022 is 19.62% (March 31, 2021- 19.10%, March 31, 2020-20.69%) as against the regulatory requirement of 15%.

45.2 FINANCIAL RISK MANAGEMENT

The key financial risks faced by the Group are credit and market risks comprising liquidity risk, interest rate risk and foreign currency risks.

45.2.1 Credit Risk

Credit risk arises when a borrower is unable to meet his financial obligations to the lender. This could be either because of wrong assessment of the borrower's payment capabilities or due to uncertainties in his future earning potential. The effective management of credit risk requires the establishment of appropriate credit risk policies and processes.

45.2.1.1 Assessment Methodology

The Group has comprehensive and well-defined credit policies across various businesses, products and segments, which encompass credit approval process for all businesses along with guidelines for mitigating the risks associated with them. The appraisal process includes detailed risk assessment of the borrowers, physical verifications and field visits. The Group has a robust post sanction monitoring process to identify credit portfolio trends and early warning signals. This enables it to implement necessary changes to the credit policy, whenever the need arises. Also, being in asset financing business, most of the Group's lending is covered by adequate collaterals from the borrowers. The Group has a robust online application underwriting model to assess the credit worthiness of the borrower for underwriting decisions for its vehicle finance, Loan Against Property and home loan business. The Group also has a well- developed model for the vehicle finance portfolio, to help business teams plan volume with adequate pricing of risk for different segments of the portfolio.

45.2.1.2 Risk Management and Portfolio Review

The Group has a robust portfolio review mechanism. Key metrics like early delinquency, default rates are tracked, monitored and reviewed daily. Business teams review key trends in these Key Risk Indicators and location level strategies are adopted.

45.2.1.3 ECL Methodology

The Group records allowance for expected credit losses for all financial assets including loan commitments, other than those measured at FVTPL. Equity instruments carried at cost are not subject to impairment under the ECL methodology.

45.2.1.4 Assumptions and Estimation techniques

The Group calculates ECLs to measure the expected cash shortfalls, discounted at an approximation to the EIR. A cash shortfall is the difference between the cash flows that are due to an entity in accordance with the contract and the cash flows that the entity expects to receive. ECL is computed on collective basis. The portfolio is segmented based on shared risk characteristics for the computation of ECL.

The key elements of the ECL are summarised below:

45.2.1.4(a) PD

The Probability of Default is an estimate of the likelihood of default over a given time horizon. A default may only happen at a certain time over the assessed period, if the facility has not been previously derecognised and is still in the portfolio. While computing probability of default, significant outlier events are suitably handled to ensure it does not skew the outcomes.

A 12M marginal PD is computed by creating cohorts of accounts starting in Stage 1 at the beginning of the year and subsequently moving to Stage 3 at any point in time during the year.

A conditional average probability of default is computed by taking cohort of which were in Stage 2 at the beginning the year and subsequently moved to Stage 3 anytime in each subsequent year

45.2.1.4(b) EAD

The Exposure at Default is an estimate of the exposure at a future default date (in case of Stage 1 and Stage 2), taking into account expected changes in the exposure after the reporting date, including repayments of principal and interest, whether scheduled by contract or otherwise, expected drawdowns on committed facilities, and accrued interest from missed payments. In case of Stage 3 loans EAD represents exposure when the default occurred.

45.2.1.4(c) LGD

The Loss Given Default is an estimate of the loss arising in the case where a default occurs at a given time. It is based on the difference between the contractual cash flows due and those that the lender would expect to receive, including from the realisation of any collateral. It is usually expressed as a percentage of the EAD. The recoveries are discounted back to the default date using customer IRR. This present value of recovery is used for LGD computation. A recovery rate (RR) computed as the ratio of present value of recovery to the EAD (1 - RR), gives the LGD.

45.2.1.5 Mechanics of the ECL method

Stage 1:

All loans (other than purchased credit impaired asset) are categorised as Stage 1 on initial recognition. The 12months ECL is calculated as the portion of LTECLs that represent the ECLs that result from default events on a financial instrument that are possible within the 12 months after the reporting date. The Group calculates the 12months ECL allowance based on the expectation of a default occurring in the 12 months following the reporting date. These

Notes to the Reformatted Consolidated Financial Information

Annexure V

expected 12-month default probabilities are applied to EAD and multiplied by the expected LGD and discounted by an approximation to the original EIR.

Stage 2:

Loans which are past due for more than 30 days are categorised as Stage 2. When a loan has shown a significant increase in credit risk since origination, the Group records an allowance for the LTECLs PDs and LGDs are estimated over the lifetime of the instrument. The expected cash shortfalls are discounted by an approximation to the original EIR.

Stage 3:

Loans which are past due for more than 90 days are categorised as Stage 3. For loans considered credit-impaired, the Group recognises the lifetime expected credit losses for these loans. The method is similar to that for Stage 2 assets, with the PD set at 100%

Restructured loans are categorised as Stage 3 on the date of restructuring and remain so for a period of one year. Post this, regular staging criteria applies.

Loans which have been renegotiated or modified in accordance with RBI Notifications for COVID-19 related stress has been classified as Stage 2 due to significant increase in credit risk.

The Post Implementation Staging of Loans restructured under Covid Resolution framework shall follow the Days Past Due of respective loan agreements.

In respect of new lending products introduced during the year, the Group follows simplified matrix approach for determining impairment allowance based on industry practise in the absence of historical information. These loans constitutes less than 1% of the total loan book.

Loan Movement across stages during the year is given in a note 11.1

Loan commitment:

When estimating LTECLs for undrawn loan commitments, the Group estimates the expected portion of the loan commitment that will be drawn down over its expected life. The ECL is then based on the present value of the expected shortfalls in cash flows if the loan is drawn down. The expected cash shortfalls are discounted at an approximation to the expected EIR on the loan. For an undrawn loan commitment, ECLs are calculated and presented under provisions.

Other Financial assets:

The Group follows 'simplified approach' for recognition of impairment loss allowance on other financial assets. The application of simplified approach does not require the Group to track changes in credit risk and calculated on case by case approach, taking into consideration different recovery scenarios.

Based on Management's assessment of ECL on trade receivables/ other financial assets, the provisions are not material to financial statements (Nil as at March 31, 2021, Nil as at March 31, 2020).

45.2.1.6 Incorporation of forward looking statements in ECL model

The Group considers a broad range of forward looking information with reference to external forecasts of economic parameters such as GDP growth, Inflation, Government Expenditure etc., as considered relevant so as to determine the impact of macro-economic factors on the Group's ECL estimates.

The inputs and models used for calculating ECLs are recalibrated periodically through the use of available incremental and recent information. Further, internal estimates of PD, LGD rates used in the ECL model may not always capture all the characteristics of the market / external environment as at the date of the financial statements. To reflect this, qualitative adjustments or overlays are made as temporary adjustments to reflect the emerging risks reasonably.

Annual data from 2010 to 2026 (including forecasts for 5 years) were obtained from World Economic Outlook, October 2021 published by International Monetary Fund (IMF). IMF provides historical and forecasted data for important economic indicators country-wise. The data provided for India is used for the analysis. Macro variables that were compared against default rates at segment level to determine the key variables having correlation with the default rates using appropriate statistical techniques. Vasicek model has been incorporated to find the Point in Time (PIT) PD. The Group has formulated the methodology for creation of macro-economic scenarios under the premise of economic baseline, upside and downside condition. A final PIT PD is arrived as the scenario weighted PIT PD under different macroeconomic scenarios.

45.2.1.7 Macro economic variables

Segment	Macro-Economic Variables	correlated for each segment
Heavy Commercial Vehicle	Gross domestic product, current prices USD	Inflation, end of period consumer prices
Light Commercial Vehicle	Gross domestic product, current prices USD	Inflation, end of period consumer prices
Car & MUV	Gross domestic product, current prices USD	Inflation, end of period consumer prices
Mini Light Commercial Vehicle	Gross domestic product per capita, constant prices USD	Inflation, end of period consumer prices
Used Vehicles	General government total expenditure	Gross domestic product per capita, constant prices USD
Shubh	General government total expenditure	Gross domestic product per capita, constant prices USD
Tractor	Inflation, average consumer prices	General government total expenditure
Construction Equipment	Gross domestic product per capita, constant prices USD	Gross domestic product, current prices USD
Loan Against Property	Gross domestic product, current prices USD	Inflation, end of period consumer prices
Home Loan	Inflation, average consumer prices	General government total expenditure

Since the company has used Gross Domestic Product (GDP) as a predominant macro economic variable the sensitivity around the same is given below

Notes to the Reformatted Consolidated Financial Information

Annexure V

(Rs in crores)

Year ended	Increase/(Decrease) of	Impact on Expected Credit
	GDP	Losses (ECL)-
		Increase/(Decrease)
March 31,2022	Decrease by 5%	5
March 31,2022	Increase by 5%	(5)

45.2.1.8 Concentration of credit risk and Collateral and Credit Enhancements

45.2.1.8(a) Concentration of credit risk

Concentration of credit risk arise when a number of counterparties or exposures have comparable economic characteristics, or such counterparties are engaged in similar activities or operate in same geographical area or industry sector so that collective ability to meet contractual obligations is uniformly affected by changes in economic, political or other conditions. The Group is in retail lending business on pan India basis targeting primarily customers who either do not get credit or sufficient credit from the traditional banking sector. Vehicle Finance (consisting of new and used Commercial Vehicles, Passenger Vehicles, Tractors, Construction Equipment and Trade advance to Automobile dealers) is lending against security (other than for trade advance) of Vehicle/ Tractor / Equipment and contributes to 69% of the loan book of the Group as of March 31, 2022 (72% as of March 31, 2021,73% as ta March 31,2020). Hypothecation endorsement is made in favour of the Group in the Registration Certificate in respect of all registerable collateral. Portfolio is reasonably well diversified across South, North, East and Western parts of the country. Similarly, sub segments within Vehicle Finance like Heavy Commercial Vehicles, Light Commercial Vehicles, Car and Multi Utility Vehicles, three wheeler and Small Commercial Vehicles, Refinance against existing vehicles, older vehicles (first time buyers), Tractors and Construction Equipment have portfolio share between 10% and 6% leading to well diversified sub product mix.

Loan Against Property is mortgage loan against security of existing immovable property (primarily self-occupied residential property) to self- employed non-professional category of borrowers and contributes to 22% of the lending book of the Group as of March 31, 2022 (22% as of March 31, 2021,21% as at March 31,2020). Portfolio is concentrated in North 35% with small presence in East 5%. South has 35% and West contributes 25% of the overall exposure of the Group.

The Concentration of risk is managed by Group for each product by its region and its subsegments. Group did not overly depend on few regions or sub-segments as of March 31, 2022.

45.2.1.8(b) Collateral and Credit enhancements

Although collateral can be an important mitigation of credit risk, it is the Group's practice to lend on the basis of the customer's ability to meet the obligations out of cash flow resources other than placing primary reliance on collateral and other credit risk enhancements.

The Group obtains first and exclusive charge on all collateral that it obtains for the loans given. Vehicle Finance and Loan Against Property are secured by collateral at the time of origination. In case of Vehicle loans, Group values the vehicle either through proforma invoice (for new vehicles) or using registered valuer for used vehicles. In case of Loan Against Property loans, the value of the property at the time of origination will be arrived by obtaining two valuation reports from Group's empanelled valuers.

CHOLAMANDALAM INVESTMENT AND FINANCE COMPANY LIMITED

Notes to the Reformatted Consolidated Financial Information

Annexure V

Hypothecation endorsement is obtained in favour of the Group in the Registration Certificate of the Vehicle/ Tractor / Equipment funded under the vehicle finance category. Immovable Property is the collateral for Loan Against Property. Security Interest in favour of the Group is created by Mortgage through deposit of title deed which is registered wherever required by law.

In respect of Other loans, Home loans follow the same process as Loan Against Property and pledge is created in favour for the Group for loan against securities. 99% of the Group's term loan are secured by way of tangible Collateral.

In respect of some unsecured lending, the Group obtains First Loss Default Guarantee or similar arrangement from external service providers as partial cover against potential credit default.

(Rs in crores)

Fair value of collateral held against credit impaired assets - March 31,2022

Maximum exposure to credit risk (a)	Vehicles (b)	Loan against property (c)	Other loans (d)	Net exposure (e)=(a-b-c-d)	Associated ECL
3,305	2,330	2,410	238	(1,673)	1,267

Fair value of collateral held against credit impaired assets - March 31,2021

Maximum exposure to credit risk (a)	Vehicles (b)	Loan against property (c)	Other loans (d)	Net exposure (e)=(a-b-c-d)	Associated ECL
2,640	1,900	2,159	203	(1,622)	1,140

Note: Column (b), (c), (d) of the above table, represents fair value of collateral

Valuation of Collateral:

- a)Vehicles including construction equipment and tractors are valued at original cost less 20%depreciation per year on WDV
- b)Immovable property is valued based on the amount as per the valuation report at the time of sanctioning of loan
- c)Other loans Book debts at Cost or Securities at market value

45.2.2 Market Risk

Market Risk is the possibility of loss arising from changes in the value of a financial instrument as a result of changes in market variables such as interest rates, exchange rates. The Group's exposure to market risk is a function of asset liability management and interest rate sensitivity assessment. The Group is exposed to interest rate risk and liquidity risk, if the same is not managed properly. The Group continuously monitors these risks and manages them through appropriate risk limits. The Asset Liability Management Committee (ALCO) reviews market-related trends and risks and adopts various strategies related to assets and liabilities, in line with the Group's risk management framework. ALCO activities are in turn monitored and reviewed by a board sub-committee. In addition, the Group has

Notes to the Reformatted Consolidated Financial Information

Annexure V

put in an Asset Liability Management (ALM) support group which meets frequently to review the liquidity position of the Group.

45.2.2.1 Liquidity Risk

Liquidity risk is defined as the risk that the Group will encounter difficulty in meeting obligations associated with financial liabilities that are settled by delivering cash or another financial asset. Liquidity risk arises because of the possibility that the Group might be unable to meet its payment obligations when they fall due as a result of mismatches in the timing of the cash flows under both normal and stress circumstances. Such scenarios could occur when funding needed for illiquid asset positions is not available to the Group on acceptable terms. To limit this risk, management has arranged for diversified funding sources and adopted a policy of availing funding in line with the tenor and repayment pattern of its receivables and monitors future cash flows and liquidity on a daily basis. The Group has developed internal control processes and contingency plans for managing liquidity risk. This incorporates an assessment of expected cash flows and the availability of unencumbered receivables which could be used to secure funding by way of assignment if required. The Group also has lines of credit that it can access to meet liquidity needs. These are reviewed by the Asset Liability Committee (ALCO) on a monthly basis. The ALCO provides strategic direction and guidance on liquidity risk management. A sub-committee of the ALCO, comprising members from the Treasury and Risk functions, monitor liquidity risks on a weekly basis and decisions are taken on the funding plan and levels of investible surplus, from the ALM perspective. This sets the boundaries for daily cash flow management.

Analysis of Financial assets and Financial liabilities by remaining contractual maturities given in note -48.

45.2.2.2 Interest Rate Risk

The Group being in the business of lending raises money from diversified sources like market borrowings, term Loan from banks and financial institutions, foreign currency borrowings etc. Financial assets and liabilities constitute significant portion, changes in market interest rates can adversely affect the financial condition. The fluctuations in interest rates can be due to internal and external factors. Internal factors include the composition of assets and liabilities across maturities, existing rates and re-pricing of various sources of borrowings. External factors include macro-economic developments, competitive pressures, regulatory developments and global factors. The movement in interest rates (upward / downward) will impact the Net Interest Income depending upon rate sensitivity of the asset or liability. The Group uses traditional gap analysis report to determine the vulnerability to movements in interest rates. The Gap is the difference between Rate Sensitive Assets (RSA) and Rate Sensitive Liabilities (RSL) for each time bucket. A positive gap indicates that the Group can benefit from rising interest rates while a negative gap indicates that the Group can benefit from declining interest rates. Based on market conditions, the Group enters into interest rate swap to mitigate interest rate risk.

(Rs in crores)

Year ended	Increase/(Decrease)	Impact on Profit before
		Tax
March 31,2022	Increase by 100 bps	(143)
March 31,2022	Decrease by 100 bps	143

Year ended	Increase/(Decrease)	Impact on Profit before
		Тах
March 31,2021	Increase by 100 bps	(104)
March 31,2021	Decrease by 100 bps	104

45.2.2.3 Foreign Currency Risk

Foreign currency risk for the Group arise majorly on account of foreign currency borrowings. The Group manages this foreign currency risk by entering in to cross currency swaps and forward contract. When a derivative is entered in to for the purpose of being as hedge, the Group negotiates the terms of those derivatives to match with the terms of the hedge exposure. The Group holds derivative financial instruments such as Cross currency interest rate swap to mitigate risk of changes in exchange rate in foreign currency and floating interest rate.

The Counterparty for these contracts is generally a bank. These derivative financial instruments are valued based on quoted prices for similar assets and liabilities in active markets or inputs that are directly or indirectly observable in market place.

45.2.2.4- Hedging Policy

The Group's policy is to fully hedge its foreign currency borrowings at the time of drawdown and remain so till repayment and hence the hedge ratio is 1:1.

Notes to the Reformatted Consolidated Financial Information

Annexure V

45.3 Disclosure of Effects of Hedge Accounting Cash flow Hedge

As at March 31, 2022

Foreign Exchange Risk on Cash Flow Hedge	of He Instru (No	al Value edging uments o. of racts)	Carrying \ Hedg Instrur (₹ in cr	ing nents	Maturity Date	Changes in Fair value of Hedging Instrument (₹ in crores)	Changes in the value of Hedged Item used as a basis for recognising hedge effectiveness (₹ in crores)	Line item in Balance sheet
	Asset	Liability	Asset	Liability				
Cross Currency Interest rate swap	6	0	108	-	June 27, 2022 to June 20, 2028	91	164	Borrowings
Overnight Index Swaps	0	2	-	3	October 23, 2022 to March 20,2024	(3)	-	Borrowings
Forward contracts	0	3	78	167	June 27, 2022 to June 20, 2028	10	14	Borrowings

Year ended March 31, 2022

Cash flow Hedge	Change in the value of Hedging Instrument recognised in Other Comprehensive Income (₹ in crores)	Hedge Effectiveness recognised in profit and loss (₹ in crores)	Amount reclassified from Cash Flow Hedge Reserve to Profit or Loss (₹ in crores)	Line item affected in Statement of Profit and Loss because of the Reclassification
Foreign exchange risk and Interest rate risk	162	_	_	NA

CHOLAMANDALAM INVESTMENT AND FINANCE COMPANY LIMITED

Notes to the Reformatted Consolidated Financial Information

Annexure V

As at March 31, 2021

Foreign Exchange Risk on Cash Flow Hedge	of He Instru (No	al Value edging uments o. of racts)	Carrying \ Hedg Instrun (₹ in cr	ing nents	Maturity Date	Changes in Fair value of Hedging Instrument (₹ in crores)	Changes in the value of Hedged Item used as a basis for recognising hedge effectiveness (₹ in crores)	Line item in Balance sheet
	Asset	Liability	Asset	Liability				
Cross Currency Interest rate swap	6	1	26	9	March 18, 2022 to June 03, 2024	79	(110)	Borrowings
Forward contracts	0	26	19	118	March 21, 2022 to June 03, 2024	99	50	Borrowings

Cash flow Hedge	Change in the value of Hedging Instrument recognised in Other Comprehensive Income	Hedge Effectiveness recognised in profit and loss	Amount reclassified from Cash Flow Hedge Reserve to Profit or Loss	Line item affected in Statement of Profit and Loss because of the Reclassification
Foreign exchange risk and Interest rate risk	(45)	-	-	NA

CHOLAMANDALAM INVESTMENT AND FINANCE COMPANY LIMITED

Notes to the Reformatted Consolidated Financial Information

Annexure V

As at March 31, 2020

Foreign Exchange Risk on Cash Flow Hedge	of He Instru (Ne	al Value edging uments o. of racts)	Carrying \ Hedg Instrun (`in cr	ing	Maturity Date	Changes in Fair value of Hedging Instrument	Changes in the value of Hedged Item used as a basis for recognising hedge effectiveness	Line item in Balance sheet
Cross	Asset	Liability	Asset	Liability	September	114	(210)	Borrowings
Currency Interest rate swap	9	0	2,229	-	25, 2020 to June 03, 2024			

Year ended March 31, 2020

Cash flow Hedge	Change in the value of Hedging Instrument recognised in Other Comprehensive Income	Hedge Effectiveness recognised in profit and loss	Amount reclassified from Cash Flow Hedge Reserve to Profit or Loss	Line item affected in Statement of Profit and Loss because of the Reclassification
Foreign exchange risk and Interest rate risk	(92)	-	-	NA

Notes to the Reformatted Consolidated Financial Information

Note 46: (i) Investment in Joint Venture

The Group has acquired equity shares of Payswiff Technologies Private Limited (Payswiff), from its founders and other existing shareholders towards strategic investment in the equity shares of Payswiff up to a sum not exceeding Rs 450 Crores in one or more tranches. This will result in the Group holding up to 73.84% of the equity capital of Payswiff Payswiff is engaged in the business of enabling online payment gateway services for e-commerce businesses and provides e-commerce solutions. Payswiff is an omni channel payment transaction solution that lets business owners accept payments from their customers in-store, at home deliveries, online, and on-the-go using mPOS and POS solution

		₹ in crores
	As at March 31, 2022	
Particulars		
Value of Investment in Joint Venture	450	
Less: Cumulative Share of Loss of from Joint venture	(4)	
Closing value of Investment	446	

Even though, the Group holds 73.82% of the paid up equity capital of payswiff, however, in view of founder reserved matters and dispute resolution mechanism envisaged in the shareholder agreement executed between the Group and founders of payswiff, the Group is considered to have joint control over the entity as per Ind AS 28 read with IND AS 110. Hence it is classified as investment in Joint venture

Particulars		₹ in crores	
	31-Mar-22		
Current assets	40		
Non-current assets	50		
Current liabilities	(52)		
Non-current liabilities	(2)		
Equity	37		
Proportion of the Group's ownership	73.84%		
Group's share in the Equity of the associate	27		

Notes to the Reformatted Consolidated Financial Information

Note 46: (ii) Investment in an associates

a) The Group had recognised the value of investment in associate - White Data Systems India Private Limited (WDSI) at fair value on the date of loss of control and the same is carried at cost as at reporting

	As at March 31, 2022	₹ in crores As at March 31, 2021	As at March 31, 2020
Particulars			
Value of Investment in Subsidiary on the date of loss of			
control	26	25	26
Less: Cumulative Share of Loss of from Associate	(2)	(1)	(1)
Closing value of Investment	24	24	25

The Group has a 30.87% interest in White Data Systems India Private Limited, which is in the business of providing freight data solutions encompassing technology, certification and finance offering in India. The WDSI has dedicated logistics platform "I-loads", seamlessly connects load providers, logistics agents, brokers and transporters through its disruptive technology. It is accounted for using the equity method in the consolidated financial statements. The following table illustrates the summarised financial information of the Group's investment in White Data Systems India Private Limited:

Particulars		₹ in crores	
	31-Mar-22	31-Mar-21	31-Mar-20
Current assets	20	25	65
Non-current assets	24	17	10
Current liabilities	(9)	(7)	(37)
Non-current liabilities	(1)	-	(1)
Equity	34	35	37
Proportion of the Group's ownership	30.87%	30.87%	30.87%
Group's share in the Equity of the associate	10	11	11
	∌ in crores		

	₹ in crores		
Particulars	Year ended March 31, 2022	Year ended March 31, 2021	Year ended March 31, 2020
Revenue from contracts with customers	5	4	47
Other Income	2	2	
Depreciation & amortization	2	1	1
Finance cost	-		-
Employee benefit	1	2	2
Other expense	3	5	45
Profit before tax	-	(2)	(1)
Deferred tax reversal	-	-	-
Profit for the year (continuing operations)	-	(2)	(1)
Other comprehensive loss that may be reclassified to profit or loss in subsequent periods, net of tax	-	-	-
Other comprehensive income that will not be reclassified to profit or loss in the subsequent periods, net of tax	-	-	-
Total comprehensive income for the year (continuing operations)	-	(2)	(1)
Group's share of profit for the year Adjustment relating to prior periods	-	(1)	-
Group's share of loss considered in the consolidated statement of Profit and loss for the	-	(1)	-

vear ended March 31, 2022 when associate has no contingent liabilities or capital commitments as at March 31, 2022 and March 31, 2021.

b) Vishwakarma Payments Private Limited (VPPL) is a consortium of 7 entities formed for the purpose of applying to the Reserve Bank of India (RBI) for an NUE (New Umbrella Entity) license within the framework of RBI circular. The licensed NUE is to focus on retail payment systems by developing interoperable infrastructure which will cater to banks and non-banks and enable innovative use-cases to solve the diversity, depth and width of consumers and small businesses in India. VPPL is incorporated with an equity capital of Rb 0.01 crores and its networth as March 31, 2022 is Rb 0.01 crores. It can commence operations only on receipt of license from RBI. The Group holds 21% stake in VPPL.

c) The Group had recognised the value of investment in associate - Paytail Commerce Private Limited (Paytail) at amortised Cost. The Group has acquired 16.29% of the Equity Share Capital of Paytail Commerce Private Limited in September 2021. By virtue of the voting and other rights as per the share purchase agreement, Paytail Commerce Private Limited has been assessed as an associate of the Group.

Particulars	As at March 31,	₹ in crores
Value of investment in Associate	10	
Less: Cumulative Share of Loss of from Associate	(1)	
Closing value of Investment	9	
Particulars		
	31-Mar-22	
Current assets	3	
Non-current assets	5	
Current liabilities		
Non-current liabilities	_	
Equity	8	
Proportion of the Group's ownership	16.29%	
Group's share in the Equity of the associate	1	
	Year ended	
Particulars	March 31, 2022	
Operating Income	3	
Expenses	8	
Profit before tax	(5)	
Income tax expense	-	
Profit for the year (continuing operations)	(5)	
Other comprehensive loss that may be reclassified to		
profit or loss in subsequent periods, net of tax		
Other comprehensive income that will not be reclassified		
to profit or loss in the subsequent periods, net of tax	_	
Total comprehensive income for the year (continuing operations)	(5)	
Group's share of loss for the year	(1)	
Adjustment relating to prior periods	- (1)	
Group's share of loss considered in the consolidated statement of Profit and loss for the	(1)	

Note 47

Note 47.1 Fair value of financial instruments

Set out below is a comparison, by class, of the carrying amounts and fair values of the Group's financial instruments that are not carried at fair value in the financial statements. This table does not include the fair values of non-financial assets and non-financial liabilities.

				₹ in crores		
	March 31,	2022	March 31	1, 2021	March 31,	2020
	Carrying Value	Fair Value	Carrying Value	Fair Value	Carrying Value	Fair Value
Financial Assets						
Cash and Cash Equivalents	2,699	2,699	1,480	1,487	3,480	3,480
Bank balances Other than Cash and						
Cash Equivalents	1,603	1,603	3,799	3,792	3,520	3,520
Receivables						
i) Trade Receivables	71	71	57	57	30	30
ii) Other Receivables	90	90	42	42	36	36
Loans	74,145	75,164	65,839	68,382	55,396	54,696
Investments other than associates and joint venture	1,576	1,387	1,560	1,482	8	8
Other Financial Assets	335	367	568	595	413	413
Total Financial Assets	80,519	81,381	73,345	75,837	62,883	62,183
Financial Liabilities						
Payables						
i) Trade Payables - Due to MSME	3	3	-	-	1	1
i) Trade Payables - Other than MSME	125	125	99	99	57	57
iii) Other Payables	720	722	543	543	348	348
Debt Securities	13,321	13,326	12,358	12,360	7,326	7,327
Borrowings(Other than Debt Securities)	52,004	52,484	47,182	47,156	43,273	43,234
Subordinated Liabilities	3,848	3,869	4,190	4,208	4,406	4,406
Other Financial Liabilities	339	339	346	346	309	309
Total Financial Liabilities	70,360	70,868	64,718	64,712	55,720	55,682

₹ in crores

The Management assessed that cash and cash equivalents, bank balance other than Cash and cash equivalents, receivable, other financial assets, payables and other financial liabilities approximates their carrying amount largely due to short term maturities of these instruments.

Note 47.2 - Fair value hierarchy

The fair value of the financial assets and liabilities is included at the amount at which the instrument could be exchanged in a current transaction between willing parties, other than in a forced or liquidation sale. The following methods and assumptions were used to estimate the fair values of financial assets or liabilities

- i) Derivatives are fair valued using market observable rates and publishing prices
- ii) The fair value of loans have estimated by discounting expected future cash flows using discount rate equal to the rate near to the reporting date of the comparable product.
- iii) The fair value of debt securities, borrowings other than debt securities and subordinated liabilities have estimated by discounting expected future cash flows discounting rate near to report date based on comparable rate / market observable data.
- iv) The fair values of quoted equity investments are derived from quoted market prices in active markets.
- v) The fair value of investment in Government securities are derived from rate near to the reporting date of the comparable product.

The following table provides the fair value measurement hierarchy of the Group's financial assets and financial liabilities

Quantitative disclosure fair value measurement hierarchy of assets as at March 31, 2022

		Fair value measurement using							
	Carrying value	Quoted price in active markets (Level 1)	Significant observable inputs (Level 2)	Significant unobservable inputs (Level 3)					
Assets measured at Fair value									
FVTOCI Equity Instruments	26	26	-	-					
FVTPL Equity Instruments	6	-	-	6					
Derivative financial instruments	187	-	187	-					
Assets for which fair values are disclosed									
Loans	74,145	-		75,164					
Investments in Government Securities	1,576	-	1,469	-					
Investment Properties *	-	-	-	3					

There have been no transfers between different levels during the period.

* Fair value of investment property is calculated based on valuation given by external independent valuer.

**Represents amount less than Rs 1,00,00,000

Quantitative disclosure fair value measurement hierarchy of liabilities as at Marc	h 31, 2022			₹ in crores			
	Fair value measurement using						
	Carrying value	Quoted price in active markets (Level 1)	Significant observable inputs (Level 2)	Significant unobservable inputs (Level 3)			
Liabilities measured at Fair value							
Derivative financial instruments	170	-	170	-			
Liabilities for which fair values are disclosed							
Debt Securities	13,321	-	13,326	-			
Borrowings(Other than Debt Securities)	52,004	-	52,484	-			
Subordinated Liabilities	3,848	-	3,869	-			

There have been no transfers between different levels during the period.

Quantitative disclosure fair value measurement hierarchy of asse	ets as at March 31, 2021			₹ in crores				
		Fair value measurement using						
	Carrying value	Quoted price in active markets (Level 1)	Significant observable inputs (Level 2)	Significant unobservable inputs (Level 3)				
Assets measured at Fair value								
FVTOCI Equity Instruments	11	11		-				
FVTPL Equity Instruments	3	-		3				
Derivative financial instruments	46	-	46	-				
Assets for which fair values are disclosed								
Loans	65,839	-		68,382				
Investment in Government Securities	1,559		1,469					
Investment Properties *	_	_	_	3				

There have been no transfers between different levels during the period.

* Fair value of investment property is calculated based on valuation given by external independent valuer.

Quantitative disclosure fair value measurement hierarchy of liabilities as at Ma	rch 31, 2021			₹ in crores			
	Fair value measurement using						
	Carrying value	Quoted price in active markets (Level 1)	Significant observable inputs (Level 2)	Significant unobservable inputs (Level 3)			
Liabilities measured at Fair value							
Derivative financial instruments	127	-	127	-			
Liabilities for which fair values are disclosed							
Debt Securities	12,358	-	12,364	-			
Borrowings(Other than Debt Securities)	47,182	-	47,156	-			
Subordinated Liabilities	4,190	-	4,208	-			

There have been no transfers between different levels during the period.

Quantitative disclosure fair value measurement hierarchy of asse	ts as at March 31, 2020			₹ in crores
		Fair value measu	rement using	
	Carrying value	Quoted price in active markets (Level 1)	Significant observable inputs (Level 2)	Significant unobservable inputs (Level 3)
Assets measured at Fair value				
FVTOCI Equity Instruments	12	8	4	-
Derivative financial instruments	-	-		
Derivative financial instruments	114	-	114	-
Assets for which fair values are disclosed				
Loans	55,396	-	54,696	-
Investment Properties *	_	_	_	

There have been no transfers between different levels during the period.

* Fair value of investment property is calculated based on valuation given by external independent valuer.

		Fair value measur	ement using	
	Carrying value	Quoted price in active markets (Level 1)	Significant observable inputs (Level 2)	Significant unobservable inputs (Level 3)
Liabilities measured at Fair value				
Derivative financial instruments	-	-	-	-
Liabilities for which fair values are disclosed				
Debt Securities	7,326	-	7,327	-
Borrowings(Other than Debt Securities)	43,273	-	43,234	-
Subordinated Liabilities	4,406	-	4,406	-

There have been no transfers between different levels during the period.

Note 47.3 Summary of Financial assets and liabilities which a	are recognis	ed at amortised cost		₹ in crores				
	As at							
Particulars		March 31, 2022	March 31, 2021	March 31, 2020				
Financial Assets								
Cash and Cash Equivalents		2,699	1,480	3,480				
Bank balances other than Cash and Cash Equivalents		1,603	3,799	3,520				
Loans		74,145	65,839	55,396				
Investments other than associates and joint venture		1,576	1,560	8				
Other Financial Assets		335	568	413				
Financial Liabilities								
Debt Securities		13,321	12,358	7,326				
Borrowings(Other than Debt Securities)		52,004	47,182	43,273				
Subordinated Liabilities		3,848	4,190	4,406				
Other Financial liabilities		339	346	309				

^{47.4} Refer Note 15 for sensitivity analysis for investment property, whose fair value is disclosed under the level 3 category.

Note 48 - Analysis of Financial Assets and Financial Liabilities by remaining contractual maturities

As at March 31, 2022 ₹ in crores

As at March 31, 2022 Particulars	Upto 1 month	1 to 3 months	3 to 6 months	6 to 12 months	1 to 3 years	3 to 5 years	More than 5 years	₹ in crores Total
Financial Assets								
Cash and Cash Equivalents	2,679	-	-	-	-	-	-	2,679
Bank balances other than Cash and Cash	1 105	9	18	66	205	112	69	1 674
Equivalents	1,195	9	18	00	205	112	69	1,674
Derivative financial instruments	-	75	-	-	33	-	77	185
Receivables	-	-	-	-	-	-	-	
i) Trade Receivables	71	-	-	-	-	-	-	71
ii) Other Receivables	96	-	-	-	-	-	-	96
Loans	5,055	6,058	7,518	14,113	38,934	15,272	22,978	1,09,928
Investments		-	-	-	-	-	-	
i) Associate and Joint Venture	-	-	-	-	-	-	479	479
ii) Others	-	11	37	49	200	194	1,139	1,630
Other Financial Assets	27	23	29	50	127	65	75	396
Total Undiscounted financial assets	9,123	6,176	7,602	14,278	39,499	15,643	24,817	1,17,138
Financial Liabilities								
Derivative financial instruments	-	5	6	11	55	59	34	170
Payables	-	-	-	_	-	-	-	
(I) Trade Payables	-	-	-	_	-	-	-	-
i) Total outstanding dues of micro and small enterprises	3	-	-	_	-	-	-	3
ii) Total outstanding dues of creditors other than micro and	120							120
small enterprises	130	=	-	-	-	-	-	130
(II) Other Payables	-	-	-	-	-	-	-	
i) Total outstanding dues of micro and small enterprises	-	-	-	-	-	-	-	-
ii) Total outstanding dues of creditors other than micro and	720					_	_	720
small enterprises	720	-	-	-	-	_	-	720
Debt Securities	833	1,356	1,485	2,745	6,851	1,188	-	14,458
Borrowings(Other than Debt Securities)	1,629	4,290	6,074	8,857	26,257	9,793	704	57,604
Subordinated Liabilities	3	68	241	446	1,375	676	14,370	17,179
Other Financial Liabilities	229	10	14	23	66	15	-	357
Total Undiscounted financial liabilities	3,547	5,729	7,820	12,082	34,604	11,731	15,108	90,621
Total undiscounted financial liabilities Total net Undiscounted financial assets/(liabilities)	5,576	5,729 447	(218)	2,196	4,895	3,912	9,709	26,517

Note 48 - Analysis of Financial Assets and Financial Liabilities by remaining contractual maturities

As at March 31, 2021 ₹ in crores

Particulars	Upto 1 month	1 to 3 months	3 to 6 months	6 to 12 months	1 to 3 years	3 to 5 years	More than 5 years	Total
Financial Assets								
Cash and Cash Equivalents	1,593	-	-	-	-	-	-	1,593
Bank balances other than Cash and Cash Equivalents	964	1,024	1,368	40	130	106	114	3,746
Derivative financial instruments	-	-	-	-	-	-	46	46
Receivables								
i) Trade Receivables	57	-	-	-	-	-	-	57
ii) Other Receivables	42	-	-	-	-	-	-	42
Loans	5,029	5,388	7,047	13,474	37,597	13,267	19,717	1,01,519
Investments		j	,	•				• •
i) Associate	-	-	-	-	-	-	24	24
ii) Others	-	11	37	49	197	194	1,071	1,559
Other Financial Assets	46	129	44	75	183	106	108	691
Total Undiscounted financial assets	7,731	6,552	8,496	13,638	38,107	13,673	21,080	1,09,277
	1,100	7,000	5/100			==,		
Financial Liabilities								
Derivative financial instruments	-	-	-	-	-	-	127	127
Payables								
(I) Trade Payables	-	-	-	-	-	-	-	-
i) Total outstanding dues of micro and small enterprises	-	-	-	-	-	-	-	-
ii) Total outstanding dues of creditors other than micro and	99	_	_	_	_	_	_	99
small enterprises	33							
(II) Other Payables	-	-	-	-	-	-	-	
i) Total outstanding dues of micro and small enterprises	-	-	-	-	-	-	-	-
ii) Total outstanding dues of creditors other than micro and	543	-	-	-	-	-	-	543
small enterprises Debt Securities	1 121	2 707	1.000	1 401	F F20	1.604	27	12 565
	1,131	2,707	1,086	1,481	5,529	1,604	27	13,565
Borrowings(Other than Debt Securities)	1,592	3,088	7,488	7,091	25,223	6,945	1,102	52,529
Subordinated Liabilities	3	380	128	783	1,663	763	15,334	19,054
Other Financial Liabilities	411	9	13	21	104	6	-	564
Total Undiscounted financial liabilities	3,779	6,184	8,715	9,376	32,519	9,318	16,590	86,481
Total net Undiscounted financial assets/(liabilities)	3,952	368	(219)	4,262	5,588	4,355	4,490	22,796

CHOLAMANDALAM INVESTMENT AND FINANCE COMPANY LIMITED Notes to the Reformatted Consolidated Financial Information

Note 48 - Analysis of Financial Assets and Financial Liabilities by remaining contractual maturities

As at March 31, 2020

Particulars	Upto 1 month	1 to 3 months	3 to 6 months	6 to 12 months	1 to 3 years	3 to 5 years	More than 5 years	Total
Financial Assets								
Cash and Cash Equivalents	3,058	413	_	_	_	_	-	3,471
Bank balances other than Cash and Cash Equivalents	21	131	3,030	66	224	48	163	3,683
Derivative financial instruments	-	-	17	-	78	19	=	114
Receivables	-	-	-	-	-	-	-	
i) Trade Receivables	30	-	-	-	-	-	-	30
ii) Other Receivables	36	-	-	-	-	-	-	36
Loans	1,910	1,159	2,964	11,970	34,841	13,326	15,835	82,005
Investments	-	-	-	-	-	-	-	•
i) Associate	-	-	-	_	-	-	25	25
ii) Others	-	-	-	_	3	-	5	8
Other Financial Assets	30	6	42	75	190	98	112	553
Total Undiscounted financial assets	5,085	1,709	6,053	12,111	35,336	13,491	16,140	89,925
Total Olidiscodifica Illiancial assets	3,083	1,709	0,033	12,111	33,330	15,791	10,140	69,923
Financial Liabilities								
Derivative financial instruments	-	-	-	-	-	-	-	-
Payables	-	-	-	-	-	-	-	
(I) Trade Payables	-	-	-	-	-	-	-	-
i) Total outstanding dues of micro and small enterprises	1	-	-	-	-	-	-	1
ii) Total outstanding dues of creditors other than micro and small enterprises	220	-	-	-	-	-	-	220
(II) Other Payables	_	_	_		_	_	_	
i) Total outstanding dues of micro and small enterprises	_	_	_	_	_	_	_	-
ii) Total outstanding dues of creditors other than micro and	99	_	-	-	_	_	-	99
small enterprises								
Debt Securities	308	1,901	93	2,053	3,076	548	29	8,008
Borrowings(Other than Debt Securities)	946	1,377	3,795	8,560	26,431	7,987	844	49,940
Subordinated Liabilities	114	92	146	443	1,960	1,134	2,708	6,597
Other Financial Liabilities	248	9	13	27	95	21	-	413
Total Undiscounted financial liabilities	1,936	3,379	4,047	11,083	31,562	9,690	3,581	65,278
Total net Undiscounted financial assets/(liabilities)	3,149	(1,670)	2,006	1,028	3,774	3,801	12,559	24,647

Note 49: Disclosures in connection with IND AS 116 - Leases

The Group has taken office premises on lease for its operations.

The Group's obligations under its leases are secured by the lessor's title to the leased assets. Generally, the Group is restricted from assigning and subleasing the leased assets and some contracts require the Group to maintain certain financial ratios. There are several lease contracts that include extension and termination options and variable lease payments, which are further discussed below. The Group also has certain leases of machinery with lease terms of 12 months or less. The Group applies the 'short-term lease' recognition exemptions for these leases.

Set out below are the carrying amounts of lease liabilities included under financial liabilities and right to use asset included in Property, Plant and Equipment and the movements during the period:

Other Disclosures

(i) Movement in the carrying value of the Right to Use Asset

Particulars - Buildings	As on March 31, 2022	As on March 31, 2021	As on March 31, 2020
Opening Balance	80	110	116
Depreciation charge for the Period	(45)	(46)	(43)
Additions during the Period	70	16	43
Adjustment/Deletion	(5)	-	(6)
Closing Balance	100	80	110

(ii) Classification of current and non current liabilities of the lease liabilities

	As on March	As on March 31,	As on March 31,
Particulars	31, 2022	2021	2020
Current liablities	47	45	52
Non Current Liabilities	63	48	73
Total Lease liabilities	110	93	124

(iii) Movement in the carrying value of the Lease Liability

Particulars	As on March 31, 2022	As on March 31, 2021	As on March 31, 2020
Opening Balance	93	124	124
Interest Expense	9	9	12
Lease Payments [Total Cash Outflow]	(55)	(50)	(49)
Short term rent concession	(1)	(6)	-
Additions during the year	70	16	43
Adjustment/Deletion	(6)	-	(6)
Closing Balance	110	93	124

(iv) Contractual Maturities of Lease liability outstanding

Particulars	As on March 31, 2022	As on March 31, 2021	As on March 31, 2020
Less than one year	50	46	54
One to five Years	77	58	89
Total	127	104	143

(v) The following are the amount recognised in the Profit or Loss statement

	For the year ended		
Particulars	31-Mar-22	31-Mar-21	March 31, 2020
Depreciation expense of right-of-use			
assets	45	46	43
Interest expense on lease liabilities	9	10	12
Expense relating to short-term leases			
(included in other expenses)	-1	-	-
Expense relating to leases of low-value			
assets (included in other expenses)	-	-	-
Variable lease payments (included in			
other expenses)	-	-	-
Total amount recognised in profit or			
loss	53	56	55

Lease expenses relating to short term leases aggregated to Rs 1.19 crores during the year ended March 31, 2022 Lease liabilities are recognised at weighted average incremental borrowing rate ranging from 8% to 12%.

The Group does not face a significant liquidity risk with regard to its lease liabilities as the current assets are sufficient to meet the obligations related to the lease liabilities as and when they fall due.

The Group has several lease contracts that includes extension and termination contracts. These options are negotiated by the Management to provide flexibility in managing the leased-asset portfolio and align with Group's business needs. Management exercises significant judgement in determining whether these extension and termination are reasonably certain to be exercised.

Note 50: Additional information as required by Paragraph 2 of the General Instructions for Preparation of Consolidated Financial Statements to Schedule III to the Companies Act, 2013 as at and for the year ended March 31, 2022 and March 31, 2021

	Net Assets (i.e. less total li		Share in Profit	and Loss	Other Comprehensive	e Income	ive Income	
Name of the entities	As % of Consolidated Net Assets	Amount	As % of Consolidated Profit and Loss	Amount	As % of Consolidated Other Comprehensive Income	Amount	As % of Consolidated Total Comprehensive Income	Amount
I. Parent Cholamandalam Investment and Finance Company Limited	95%	11,168	100%	2,145	89%	121	99%	2,266
II. Subsidiaries Cholamandalam Securities Limited Cholamandalam Home Finance Limited	0% 1%	58 62	0% 0%	6	10%	13	1% 0%	19 10
Minority Interests in all subsidiaries III. Joint Venture (Investment as per equity	0%	-	0%	-	0%	-	0%	-
method) Payswiff Technologies Private Limited	4%	445	0%	(4)	0%	-	0%	(4)
IV. Associates (Investment as per equity method) White Data Systems India Private Limited Vishvakarma Payments Private	0%	27	0%	-	0%	-	0%	-
Limited	0%	-	0%	-	0%	-	0%	0
Paytail Commerce Private :Limited	0%	9	0%	(1)	0%	-	0%	(1)
	100%	11,769	100%	2,154	100%	136	100%	2,290

	Net Assets (i.e. less total li		Share in Profit	and Loss	Other Comprehensive	e Income	Total Comprehens	ive Income
Name of the entities	As % of Consolidated Net Assets	Amount	As % of Consolidated Profit and Loss	Amount	As % of Consolidated Other Comprehensive Income	Amount	As % of Consolidated Total Comprehensive Income	Amount
I. Parent Cholamandalam Investment and Finance Company Limited	99%	9,487	100%	1,514	119%	(35)	99%	1,479
II. Subsidiaries Cholamandalam Securities Limited	0%	- 34	0%	-	504	-	0%	7
Cholamandalam Home Finance Limited	1%	54 54	0%	5 2	-6% -13%	2	0%	6
Minority Interests in all subsidiaries								
II. Associates (Investment as per equity method)	0%	-	0%	-	0%	-	0%	-
White Data Systems India Private Limited Vishvakarma Payments Private	0%	24	0%	(1)	0%	-	0%	(1)
Limited	0% 100%	9,600	0% 100%	1,521		(29)	0% 100%	1,491

As at March 31, 2020	Net Assets (i.e.	total assets						
	less total li		Share in Profit	Share in Profit and Loss Other Comprehensive		Income	Total Comprehens	ive Income
Name of the entities	As % of Consolidated Net Assets	Amount	As % of Consolidated Profit and Loss	Amount	As % of Consolidated Other Comprehensive Income	Amount	As % of Consolidated Total Comprehensive Income	Amount
I. Parent Cholamandalam Investment and Finance Company Limited	99%	8,092	100%	1,051	91%	(64)	100%	987
II. Subsidiaries Cholamandalam Securities Limited Cholamandalam Home Finance Limited	0% 1%	35 48	0% 0%	3	3% 6%	(2) (4)	0% 0%	1 (4)
Minority Interests in all subsidiaries	0%		0%		0%		0%	(1)
II. Associates (Investment as per equity method) White Data Systems India Private Limited	0%	- 25	0%	(0)	0%	-	0%	-
	100%	8,200	100%	E,033 9	100%	(70)	100%	984

Annexure V

₹ in crores

Part 1 -Ageing Analysis

A. Trade Receivables ageing schedule as on March 31,2022

Particulars	Outstanding fo	r following periods	from due	date of trans	action	
	Less than 6 Months	6 Months to 1 Year	1-2 years	2-3 years	More than 3 years	Total
(i)Undisputed Trade receivables - considered good						
	70	1	_	_	-	71
(ii) Undisputed Trade Receivables –which have significant increasein credit risk	_	_	_	_	_	_
(iii) Undisputed Trade Receivables –credit impaired	_	_	_	_	_	-
(iv) Disputed Trade Receivables–considered good			_	_	_	
(v) Disputed Trade Receivables – which have significant increase in credit risk	_	_	_	_	_	_
(vi) Disputed Trade Receivables – credit impaired	_	-	_	_	_	-
Total	70	1	-	-	-	71

B. Trade Receivables ageing schedule as on March 31,2021

Particulars	Outstanding fo	r following periods	from due	date of trans	action		
	Less than 6 Months	6 Months to 1 Year	1-2 years	2-3 years	More than 3 years	Total	
(i)Undisputed Trade receivables -							
considered good	54	3	-	-			57
(ii) Undisputed							
Trade Receivables -which have							
significant increase in credit risk	-	-	-	-	-		-
(iii) Undisputed							
Trade Receivables -credit impaired	-	-	-	-	-		-
(iv) Disputed Trade							
Receivables- considered good	-	-	-	-	-		-
(v) Disputed Trade							
Receivables - which have significant							
increase in credit risk	-	-	-	-	-		-
(vi) Disputed Trade							
Receivables – credit							
impaired	-	-	-	-	-		-
Total	54	3	-	-	-		57

C. Trade Receivables ageing schedule as on March 31,2020

Particulars	Outstanding for following periods from due date of transaction								
	Less than 6 Months	6 Months to 1 Year	1-2 years	2-3 years	More than 3 years	Total			
(i)Undisputed Trade receivables -									
considered good	30						30		
(ii) Undisputed Trade Receivables –which have									
significant increase in credit risk			-						
(iii) Undisputed Trade Receivables –credit impaired							-		
(iv) Disputed Trade Receivables- considered good	-			-	-		_		
(v) Disputed Trade									
Receivables – which have significant increase in credit risk	_			-	-		-		
(vi) Disputed Trade									
Receivables – credit									
impaired	-			-	-		-		
Total	30	-	-	-	-		30		

₹ in crores

Part 1 -Ageing Analysis

D.CWIP ageing schedule as on March 31,2022

D.CWIF ageing schedule as on March 51,2022								
Capital -work -in progress		Amount in CWIP for a period of						
	Less than 1			More than				
	year	1-2 years	2-3 years	3 years	Total			
Projects in Progress	23				23			
Projects Temporarily Suspended	-	-	-	-				

Note:

The above amount pertains to one project which is expected to be completed by Dec 2022

E. Intangible assets under development aging schedule as on March 31, 2022

E. Intangible assets under develop	E. Thrangible assers under development aging schedule as on March 31, 2022									
Intangible assets under	Amount in Ir	Amount in Intangible assets under development for a period of								
development	Less than 1			More than						
	year	1-2 years	2-3 years	3 years	Total					
Projects in Progress	10	3	1	-	14					
Projects Temporarily Suspended										

F.Intangible assets under development aging schedule as on March 31,2021

Timtangible assets ander acvelopment aging senedate as on March 51/2021									
Intangible assets under	Amount in Ir	Amount in Intangible assets under development for a period of							
development	Less than 1			More than					
	year	1-2 years	2-3 years	3 years	Total				
Projects in Progress	5	3	2	-	10				
Projects Temporarily Suspended									

G.Intangible assets under development aging schedule as on March 31,2020

G.Intaligible assets under develop	d.Thtangible assets under development aging schedule as on March 31,2020									
Intangible assets under	Amount in Ir	Amount in Intangible assets under development for a period of								
development	Less than 1			More than						
_	year	1-2 years	2-3 years	3 years	Total					
Projects in Progress	8	3	-	-	11					
Projects Temporarily Suspended										

H.Trade Payables ageing schedule as on March 31,2022

Particulars							
	Less than 1			More than			
	year	1-2 years	2-3 years	3 years	Total		
(i)MSME	3				3		
(ii)Others	124	-	-	1	125		
(iii) Disputed dues - MSME					-		
(iv) Disputed dues - Others					-		
Total	127	-	-	1	128		

I. Trade Payables ageing schedule as on March 31,2021

Particulars	Outstanding for following periods from due date of Transaction							
	Less than 1 vear	1-2 years		2-3 years	More than	Total		
(i)MSME	year	1-2 years		2-5 years	J years	-		
(ii)Others	97	-		-	1	98		
(iii) Disputed dues – MSME						-		
(iv) Disputed dues - Others			1			1		
Total	97		1	-	1	99		

J. Trade Payables ageing schedule as on March 31,2020

Particulars	Outstanding for	Outstanding for following periods from due date of Transaction						
	Less than 1			More than				
	year	1-2 years	2-3 years	3 years	Total			
(i)MSME	1				1			
(ii)Others	56	1			57			
(iii) Disputed dues - MSME					-			
(iv) Disputed dues - Others					-			
Total	57	1	-	-	58			

CHOLAMANDALAM INVESTMENT AND FINANCE COMPANY LIMITED Notes to the Reformatted Consolidated Financial Information Note 51 - Additional Disclosures Under Schedule III Division III

Annexure V

Part - II - Other Disclosures

No proceedings have been initiated on or are pending against the group for holding benami property under the Benami Transactions (Prohibition) Act, 1988 (45 of 1988) and Rules made thereunder.

Group has not been declared wilful defaulter by any bank or financial institution or government or any government authority.

As per the information available, the Group has no transactions with the companies struck off under section 248 of the Companies Act, 2013 or section 560 of Companies Act, 1956.

There has been no charges or satisfaction yet to be registered with ROC beyond the statutory period.

The Group being an non-banking finance company, as part of its normal business, grants loans and advances to its customers, other entities and persons ensuring adherence to all regulatory requirements. Further, the company has also borrowed funds from banks, financial institutions in compliance with regulatory requirements in the ordinary course of business

Other than the transactions described above, no funds have been advanced or loaned or invested (either from borrowed funds or share premium or any other sources or kind of funds) by the Group to or in any other persons or entities, including foreign entities ("Intermediaries") with the understanding, whether recorded in writing or otherwise, that the Intermediary shall lend or invest in party identified by or on behalf of the Group (Ultimate Beneficiaries). The Group has also not received any fund from any parties (Funding Party) with the understanding that the Group shall whether, directly or indirectly lend or invest in other persons or entities identified by or on behalf of the Funding Party ("Ultimate Beneficiaries") or provide any guarantee, security or the like on behalf of the Ultimate Beneficiaries.

Group has not traded or invested in Crypto currency or Virtual Currency

CHOLAMANDALAM INVESTMENT AND FINANCE COMPANY LIMITED

Notes to the Reformatted Consolidated Financial Information

Annexure V

52. Events after reporting date

There have been no events after the reporting date that require disclosure in the financial statements.

Price Waterhouse LLP Chartered Accountants 7th and 10th Floor, Menon Eternity, 165, St. Mary's Road, Alwarpet, Chennai - 600 018

Independent Auditor's Review Report on quarterly Unaudited Standalone Financial Results of the Company Pursuant to Regulation 33 and Regulation 52 of the SEBI (Listing Obligations and Disclosure Requirements) Regulations, 2015 (as amended)

To the Board of Directors of Cholamandalam Investment and Finance Company Limited, Chennai

- 1. We have reviewed the accompanying unaudited standalone financial results of Cholamandalam Investment and Finance Company Limited (the "Company") for the quarter ended December 31, 2022 and the year to date results for the period April 01, 2022 to December 31, 2022, which are included in the accompanying Statement of Standalone Un-audited Financial Results for the Quarter and Nine months ended December 31, 2022 (the "Statement") being submitted by the Company pursuant to the requirements of Regulation 33 and Regulation 52 of the SEBI (Listing Obligations and Disclosure Requirements) Regulations, 2015, as amended (the "Listing Regulations, 2015"), including relevant circulars issued by the SEBI from time to time. We have initialled the Statement for identification purposes only.
- 2. The Statement, which is the responsibility of the Company's Management and approved by the Company's Board of Directors, has been prepared in accordance with the recognition and measurement principles laid down in Indian Accounting Standard 34 "Interim Financial Reporting" ("Ind AS 34"), prescribed under Section 133 of the Companies Act, 2013, read with relevant Rules issued thereunder, other accounting principles generally accepted in India and is in compliance with the presentation and disclosure requirements of Regulation 33 and Regulation 52 of the Listing Regulations, 2015, including relevant circulars issued by SEBI from time to time. Our responsibility is to express a conclusion on the Statement based on our review.
- 3. We conducted our review of the Statement in accordance with the Standard on Review Engagements (SRE) 2410, Review of Interim Financial Information Performed by the Independent Auditor of the Entity, issued by the Institute of Chartered Accountants of India. This standard requires that we plan and perform the review to obtain moderate assurance as to whether the financial statements are free of material misstatement. A review is limited primarily to inquiries of company personnel and analytical procedures applied to financial data and thus provides less assurance than an audit. We have not performed an audit and accordingly, we do not express an audit opinion.

Price Waterhouse LLP Chartered Accountants 7th and 10th Floor, Menon Eternity, 165, St. Mary's Road, Alwarpet, Chennai - 600 018

4. Based on our review conducted as above, nothing has come to our attention that causes us to believe that the accompanying Statement has not been prepared in accordance with the recognition and measurement principles laid down in Ind AS 34, prescribed under Section 133 of the Companies Act, 2013, read with relevant Rules issued thereunder, other accounting principles generally accepted in India and is not in compliance with the presentation and disclosure requirements of Regulation 33 and Regulation 52 of the Listing Regulations, 2015, including relevant circulars issued by SEBI from time to time, or that it contains any material misstatement, or that it has not been prepared in accordance with the relevant prudential norms issued by the RBI in respect of Income recognition, asset classification, provisioning and other related matters, to the extent those are not inconsistent with the Indian Accounting Standards prescribed under Section 133 of the Companies Act, 2013.

For Sundaram and Srinivasan

Chartered Accountants Firm Registration Number – 004207S

For Price Waterhouse LLP

Chartered Accountants Firm Registration Number – 3001112E/E300264

S. Usha

Partner Membership Number: 211785 UDIN: 23211785BGWCSM3254

Place: Chennai

Date: January 31, 2023

A. J. Shaikh

Partner

Membership Number: 203637 UDIN: 23203637BGXOVX7822

Place: Chennai

Date: January 31, 2023

Price Waterhouse LLP Chartered Accountants 7th and 10th Floor, Menon Eternity, 165, St. Mary's Road, Alwarpet, Chennai - 600 018

Independent Auditor's Review Report on quarterly Unaudited Consolidated Financial Results of the Company Pursuant to Regulation 33 of the SEBI (Listing Obligations and Disclosure Requirements) Regulations, 2015 (as amended)

To the Board of Directors of Cholamandalam Investment and Finance Company Limited, Chennai

- 1. We have reviewed the accompanying unaudited consolidated financial results of Cholamandalam Investment and Finance Company Limited (the "Holding Company") and its subsidiaries (the Holding Company and its subsidiaries together referred to as "the Group"), and its share of the net profit/(loss) after tax of its associates and joint venture for the quarter ended December 31, 2022 and the year to date results for the period April 01, 2022 to December 31, 2022, which are included in the accompanying 'Statement of Consolidated Un-audited Financial Results for the Quarter and Nine months ended December 31, 2022' (the "Statement") being submitted by the Holding Company pursuant to the requirements of Regulation 33 of the SEBI (Listing Obligations and Disclosure Requirements) Regulations, 2015, as amended (the "Listing Regulations, 2015"), including relevant circulars issued by the SEBI from time to time. We have initialled the Statement for identification purposes only.
- 2. This Statement, which is the responsibility of the Holding Company's Management and approved by the Holding Company's Board of Directors, has been prepared in accordance with the recognition and measurement principles laid down in Indian Accounting Standard 34 "Interim Financial Reporting" ("Ind AS 34"), prescribed under Section 133 of the Companies Act, 2013, read with relevant Rules thereunder and other accounting principles generally accepted in India and in compliance with the presentation and disclosure requirements of Regulation 33 of the Listing Regulations, 2015, including relevant circulars issued by SEBI from time to time. Our responsibility is to express a conclusion on the Statement based on our review.
- 3. We conducted our review of the Statement in accordance with the Standard on Review Engagements (SRE) 2410, Review of Interim Financial Information Performed by the Independent Auditor of the Entity, issued by the Institute of Chartered Accountants of India. A review of interim financial information consists of making inquiries, primarily of persons responsible for financial and accounting matters, and applying analytical and other review procedures. A review is substantially less in scope than an audit conducted in accordance with Standards on Auditing and consequently does not enable us to obtain assurance that we would become aware of all significant matters that might be identified in an audit. We have not performed an audit and accordingly, we do not express an audit opinion.

We also performed procedures in accordance with the circular issued by the SEBI under Regulation 33 (8) of the SEBI (Listing Obligations and Disclosure Requirements) Regulations, 2015, as amended, to the extent applicable.

Price Waterhouse LLP Chartered Accountants 7th and 10th Floor, Menon Eternity, 165, St. Mary's Road, Alwarpet, Chennai - 600 018

4. The Statement includes the results of the following entities:

Subsidiaries

- i. Cholamandalam Securities Limited
- ii. Cholamandalam Home Finance Limited

Associates

- i. White Data Systems India Private Limited
- ii. Vishvakarma Payments Private Limited
- iii. Paytail Commerce Private Limited

Joint Venture

- i. Payswiff Technologies Private Limited
- 5. Based on our review conducted and procedures performed as stated in paragraph 3 above and based on the consideration of the review reports of other auditors referred to in paragraph 6 below, nothing has come to our attention that causes us to believe that the accompanying Statement has not been prepared in accordance with recognition and measurement principles laid down under Ind AS 34, prescribed under Section 133 of the Companies Act, 2013, read with relevant Rules thereunder, other accounting principles generally accepted in India, and has not disclosed the information required to be disclosed in terms of Regulation 33 of the Listing Regulations, 2015, as amended, including relevant circulars issued by the SEBI from time to time, and including the manner in which it is to be disclosed.
- 6. We did not review the interim financial results of 1 subsidiary included in the Statement, whose results reflect total revenues of Rs. 2,068.92 lakhs and Rs. 5,484.44 Lakhs and total net profit after tax of Rs. 229.47 lakhs and Rs. 496.69 lakhs and total comprehensive income of Rs. 269.47 lakhs and Rs. 590.44 lakhs for the quarter ended December 31, 2022, and for the nine months ended December 31, 2022, respectively, as considered in the Statement. The interim financial results of this subsidiary has been reviewed by the other auditor whose reports has been furnished to us by the Management, and our conclusion on the Statement in so far as it relates to the amounts and disclosures included in respect of this subsidiary, is based solely on the report of such other auditor and the procedures performed by us as stated in paragraph 3 above.

One of the subsidiary company whose financial results reflects total revenues of Rs. 1,346.72 lakhs and Rs. 3,580.87 lakhs and total net profit after tax of Rs. 159.91 lakhs and Rs. 378.95 lakhs and total comprehensive income/(loss) of Rs. 55.74 lakhs and Rs. (320.24) lakhs for the quarter ended December 31, 2022, and for the nine months ended December 31, 2022, respectively, as considered in the Statement, has been reviewed by Sundaram & Srinivasan, one of the joint auditors of the Holding Company. Accordingly, conclusion of Price Waterhouse LLP, the other joint auditor of the Holding Company, in so far as it relates to the amounts and disclosures included in respect of this subsidiary, is based solely on the review reports issued by Sundaram & Srinivasan for the subsidiary company and the procedures performed in paragraph 3 above.

Our conclusion on the Statement is not modified in respect of the above matters.

Price Waterhouse LLP Chartered Accountants 7th and 10th Floor, Menon Eternity, 165, St. Mary's Road, Alwarpet, Chennai - 600 018

7. The consolidated unaudited financial results also include the Group's share of net loss after tax of Rs. 91.19 lakhs and Rs. 183.29 lakhs, in respect of 3 associates and Group's share of net loss after tax of Rs. 219.40 lakhs and Rs. 1,000.09 lakhs in respect of one joint venture for the quarter ended December 31, 2022, and for nine months ended December 31, 2022, respectively, as considered in the Statement, based on their interim financial information which have not been reviewed by their auditors. According to the information and explanations given to us by the Management, these interim financial results are not material to the Group.

Our conclusion on the Statement is not modified in respect of the above matters.

For Sundaram and Srinivasan

Chartered Accountants Firm Registration Number – 004207S

S. Usha

Partner Membership Number: 211785 UDIN: 23211785BGWCSN8837

Place: Chennai

Date: January 31, 2023

For Price Waterhouse LLP

Chartered Accountants Firm Registration Number – 3001112E/E300264

A. J. Shaikh

Partner Membership Number: 203637 UDIN: 23203637BGXOVY9091

Place: Chennai

Date: January 31, 2023

CHOLAMANDALAM INVESTMENT AND FINANCE COMPANY LIMITED

CIN - L65993TN1978PLC007576

Registered Office: DARE HOUSE, 2, NSC Bose Road, Chennai - 600 001.
Statement of Standalone Un-audited Financial Results for the Quarter and Nine months ended December 31, 2022

							₹ lakhs
			Quarter ended		Nine Mon	ths ended	Year ended
		31.12.2022	30.09.2022	31.12.2021	31.12.2022	31.12.2021	31.03.2022
		Un-audited	Un-audited	Un-audited	Un-audited	Un-audited	Audited
		(Refer Note-7)		(Refer Note-7)			
		1	2	3	4	5	6
1.	Revenue from operations						
	-Interest Income	3,14,158	2,82,926	2,40,945	8,58,312	7,12,780	9,56,681
	-Fee Income	14,289	12,303	9,819	36,946	26,528	38,374
	-Net gain on fair value change on financial instruments	1,810	1,500	129	4,157	1,106	1,299
	-Sale of Services	2,053	2,072	2,117	6,206	6,381	8,475
	Total Revenue from Operations	3,32,310	2,98,801	2,53,010	9,05,621	7,46,795	10,04,829
2.	Other income	5,191	4,977	1,717	12,751	3,907	9,048
3.	Total Income (1+2)	3,37,501	3,03,778	2,54,727	9,18,372	7,50,702	10,13,877
4.	Expenses						
	a) Finance costs	1,54,329	1,34,042	1,04,604	4,01,458	3,22,767	4,29,882
	b) Impairment of financial instruments	15,889	27,819	26,531	73,570	89,770	88,030
	c) Employee benefits expense	34,937	29,095	21,896	88,641	59,957	89,453
	d) Depreciation and amortisation expense	2,949	2,747	2,337	8,393	6,994	9,735
	e) Other expenses	37,317	34,269	28,933	1,02,251	75,062	1,07,683
	Total expenses	2,45,421	2,27,972	1,84,301	6,74,313	5,54,550	7,24,783
5.	Profit before tax (3-4)	92,080	75,806	70,426	2,44,059	1,96,152	2,89,094
6.	Tax expense						
	a) Current tax	24,112	16,176	16,936	64,724	48,674	69,264
	b) Deferred tax (net)	(461)	3,289	1,111	(2,001)	1,765	5,159
	Total Tax expense	23,651	19,465	18,047	62,723	50,439	74,423
7.	Profit for the period/year (5-6)	68,429	56,341	52,379	1,81,336	1,45,713	2,14,671
8.	Other Comprehensive Income						
	a. (i) Items that will not be reclassified to Profit or	(158)	(197)	86	36	(77)	5
	Loss	` ,	, ,			, ,	
	(ii) Income tax impact	40	49	(22)	(9)	19	(1)
	b. (i) Items that will be reclassified to Profit or Loss	(1,657)	2,598	15,533	3,977	10,758	16,197
	(ii) Income tax impact	417	(654)	(3,887)	(1,001)	(2,708)	(4,077)
9.	Total Comprehensive Income for the period /year (7+8)	67,071	58,137	64,089	1,84,339	1,53,705	2,26,795
10.	Paid-up equity share capital (₹ 2/- per share)	16,443	16,439	16,426	16,443	16,426	16,428
11.	Capital redemption reserve	3,300	3,300	3,300	3,300	3,300	3,300
12.	· · · · · · · · · · · · · · · · · · ·	13,53,006	12,84,868	11,07,371	13,53,006	11,07,371	11,70,768
13.	Earnings per Share (EPS) - not annualised (₹)						
	a) Basic	8.32	6.86	6.38	22.07	17.76	26.16
	b) Diluted	8.31	6.85	6.37	22.04	17.73	26.11

CHOLAMANDALAM INVESTMENT AND FINANCE COMPANY LIMITED

CIN - L65993TN1978PLC007576

Registered Office : DARE HOUSE, 2, NSC Bose Road, Chennai - 600 001.
Statement of Consolidated Un-audited Financial Results for the Quarter and Nine months ended December 31, 2022

							₹ lakhs
			Quarter ended		Nine Mon	ths Ended	Year ended
		31.12.2022	30.09.2022	31.12.2021	31.12.2022	31.12.2021	31.03.2022
		Un-audited	Un-audited	Un-audited	Un-audited	Un-audited	Audited
		(Refer Note-7)		(Refer Note-7)			
		1	2	3	4	5	6
1.	Revenue from operations						
	-Interest Income	3,14,211	2,82,930	2,40,958	8,58,391	7,12,815	9,56,735
	-Fee & Commission Income	17,528	15,182	12,314	45,514	32,951	47,254
	-Net gain on fair value change on financial instruments	1,820	1,501	339	4,188	1,421	1,611
	-Sale of Services	2,054	2,071	2,117	6,206	6,381	8,475
	Total Revenue from Operations	3,35,613	3,01,684	2,55,728	9,14,299	7,53,568	10,14,075
2.	Other income	5,196	5,018	1,723	12,803	3,950	9,106
3.	Total Income (1+2)	3,40,809	3,06,702	2,57,451	9,27,102	7,57,518	10,23,181
4.	Expenses						
	a) Finance costs	1,54,334	1,34,006	1,04,570	4,01,383	3,22,686	4,29,766
	b) Impairment of financial instruments	15,888	27,823	26,531	73,576	89,773	88,034
	c) Employee benefits expense	37,271	31,205	23,645	95,030	64,310	95,720
	d) Depreciation and amortisation expense	3,003	2,803	2,411	8,559	7,255	10,063
	e) Other expenses	37,719	34,659	29,291	1,03,351	75,962	1,08,838
	Total expenses	2,48,215	2,30,496	1,86,448	6,81,899	5,59,986	7,32,421
5.	Profit before share of profit/(loss) from associate/Joint Venture (3-4)	92,594	76,206	71,003	2,45,203	1,97,532	2,90,760
6.	Share of profit/(loss) from Associate/Joint Venture (net of tax)	(310)	(346)	(33)	(1,183)	(55)	(538)
7.	Profit before Tax (5+6)	92,284	75,860	70,970	2,44,020	1,97,477	2,90,222
8.	Tax expense	-		-			
	a) Current tax	24,260	16,254	17,005	64,974	48,882	69,520
	b) Deferred tax (net)	(458)	3,324	1,194	(1,919)	1,918	5,351
	Total Tax expense	23,802	19,578	18,199	63,055	50,800	74,871
9.	Profit after tax (7-8)	68,482	56,282	52,771	1,80,965	1,46,677	2,15,351
	Profit for the period/ year attributable to:						
	- Owners of the Company	68,482	56,282	52,771	1,80,965	1,46,677	2,15,351
10.	Other Comprehensive Income						
	a. (i) Items that will not be reclassified to Profit or Loss	(229)	(4)	687	(624)	1,061	1,650
	(ii) Income tax impact	47	44	(72)	46	(56)	(142)
	b. (i) Items that will be reclassified to Profit or Loss	(1,657)	2,598	15,533	3,977	10,758	16,196
	(ii) Income tax impact	417	(654)	(3,887)	(1,001)	(2,708)	(4,077)
11.	Other Comprehensive Income for the period/ year Other Comprehensive Income attributable to:	(1,422)	1,984	12,261	2,398	9,055	13,627
	- Owners of the Company	(1,422)	1,984	12,261	2,398	9,055	13,627
	- Non controlling interest	-	-	-	-	-	-
12.	Total Comprehensive Income for the period /year (9+11)	67,060	58,266	65,032	1,83,363	1,55,732	2,28,978
	Total Comprehensive Income attributable to:						
	- Owners of the Company	67,060	58,266	65,032	1,83,363	1,55,732	2,28,978
	- Non controlling interest	-		_	· · ·	_	· · ·
13.	Paid-up equity share capital (₹. 2/- per share)	16,443	16,439	16,426	16,443	16,426	16,428
	Earnings per Share (EPS) - not annualised (₹)	-			-		•
	a) Basic	8.34	6.85	6.43	22.03	17.88	26.24
	b) Diluted	8.32	6.84	6.42	21.99	17.85	26.19

Notes

- 1. The financial results for the quarter and nine months ended December 31, 2022 has been reviewed by the audit committee and approved by the Board of Directors at its meeting held on January 31, 2023. The financial results for the quarter and nine months ended December 31, 2022 have been subjected to limited review by Joint Statutory Auditors in compliance with regulation 33 and regulation 52 of Securities and Exchange Board of India (SEBI) (Listing Obligations and Disclosure Requirements), Regulations 2015 as amended.
- 2. The consolidated financial results of the Holding Company and its subsidiaries (collectively referred as "Group") and its Associates and Joint Venture, include the result of the Company and following entities:
 - i) Cholamandalam Securities Limited Subsidiary
 - ii) Cholamandalam Home Finance Limited Subsidiary
 - iii) White Data Systems India Private Limited Associate
 - iv) Vishvakarma Payments Private Limited Associate
 - v) Paytail Commerce Private Limited Associate (from September 2021)
 - vi) Payswiff Technologies Private Limited Joint Venture(From February 2022)
- The Company holds a management overlay of Rs. 500 crore as at December 31, 2022 (Rs 500 crore March 31,2022) as part of its ECL provision.
- 4. 1,96,645 options were exercised during the three months ended December 31, 2022 (1,12,620 for three months ended September 30, 2022). The total outstanding employee stock options as at December 31, 2022 is 40,70,995 (45,22,020 as at March 31,2022).
- 5. Details of Stressed loans transferred during the quarter -Non performing Assets

Particulars	To ARCs	To permitted transferees	To other transferees (please specify)
No of accounts	156	NIL	NIL
Aggregate principal outstanding of loans transferred (Rs in Lakhs)	1421	NIL	NIL
Weighted average residual tenor of the loans transferred (in months)	179 Months	NIL	NIL
Net book value of loans transferred (at the time of transfer) (Rs in Lakhs)	1376	NIL	NIL
Aggregate consideration (Rs in Lakhs)	562	NIL	NIL
Additional consideration realized in respect of accounts transferred in earlier years (Rs in Lakhs)	NIL	NIL	NIL

- 6. The listed Non Convertible Debentures of the Company aggregating to Rs. 15,325 crores as on December 31, 2022 are secured by way of an exclusive charge on identified standard assets of the Company and also by a subservient charge over immovable property. The total asset cover is above hundred percent of the principal amount of the said debentures.
- 7. In respect of Standalone and Consolidated financial results, the figures for the quarter ended December 31,2022 and December 31, 2021 are the balancing figures between the Nine months ended December 31,2022 and December 31, 2021 and Six months ended September 30,2022 and September 30,2021 respectively.
- 8. The Segment Reporting is given in Appendix 1 for Standalone Financial Results and in Appendix 2 for Consolidated Financial Results.
- 9. The Board of Directors of the Company have approved an Interim dividend of 65% being ₹ 1.30 per share, on the equity shares of the Company, for the year ended March 31,2023.
- 10. Prior period figures have been regrouped, wherever necessary, to conform to the current period presentation.

On behalf of the Board of Directors

Place : Chennai Vellayan Subbiah
Date : January 31, 2023 Chairman

visit us at www.cholamandalam.com

CHOLAMANDALAM INVESTMENT AND FINANCE COMPANY LIMITED CIN - L65993TN1978PLC007576

Registered Office: DARE HOUSE, 2, NSC Bose Road, Chennai - 600 001.

Appendix 1

Segment wise Revenue, Results and Capital Employed for standalone financial results under Listing Regulations, 2015

₹' lakhs

		Standalone				V Idkiis	
			Quarter ended		Nine mont	hs ended	Year ended
	Particulars	31.12.2022 Un-audited (Refer Note-7)	30.09.2022 Un-audited	31.12.2021 Un-audited (Refer Note-7)	31.12.2022 Un-audited	31.12.2021 Un-audited	31.03.2022 Audited
		1	2	3	4	5	6
1.	Segment Revenue						
	Vehicle Finance	2,24,223	2,11,588	1,90,459	6,35,015	5,64,549	7,57,837
	Loan against property	57,442	49,670	40,879	1,52,417	1,17,127	1,59,299
	Home Loans	23,940	20,530	16,405	62,951	44,721	62,093
	Others	22,795	14,313	1,929	44,963	4,791	8,415
	Unallocated	9,101	7,677	5,055	23,026	19,514	26,233
	Total	3,37,501	3,03,778	2,54,727	9,18,372	7,50,702	10,13,877
2.	Segment Results (Profit / Loss before tax)						
	Vehicle Finance	58,289	46,040	50,691	1,51,548	1,32,931	1,99,928
	Loan against property	19,015	16,248	8,200	53,310	24,658	40,170
	Home Loans	5,903	6,681	5,160	20,091	13,092	19,643
	Others	1,437	472	(1,079)	(52)	(1,061)	(4,080
	Unallocated	7,436	6,365	7,454	19,162	26,532	33,43
	Total	92,080	75,806	70,426	2,44,059	1,96,152	2,89,09
3.	Segment Assets						
	Vehicle Finance	60,98,049	57,18,899	49,78,455	60,98,049	49,78,455	52,18,720
	Loan against property	18,79,178	17,52,518	14,32,175	18,79,178	14,32,175	15,25,029
	Home Loans	6,82,235	5,97,570	4,70,163	6,82,235	4,70,163	5,06,26
	Others	6,90,725	4,76,506	79,194	6,90,725	79,194	1,64,16
	Unallocated	10,98,816	8,09,415	8,66,899	10,98,816	8,66,899	8,22,16
	Total	1,04,49,003	93,54,908	78,26,886	1,04,49,003	78,26,886	82,36,33
	Segment Liabilities						
	Vehicle Finance	53,08,434	49,33,426	42,74,089	53,08,434	42,74,089	44,76,89
	Loan against property	16,35,849	15,11,815	12,29,546	16,35,849	12,29,546	13,08,25
	Home Loans	5,93,894	5,15,495	4,03,643	5,93,894	4,03,643	4,34,30
	Others	6,01,286	4,11,059	67,990	6,01,286	67,990	1,40,82
	Unallocated	9,56,534	6,98,245	7,44,247	9,56,534	7,44,247	7,05,29
	Total	90,95,997	80,70,040	67,19,515	90,95,997	67,19,515	70,65,56
i.	Capital Employed (Segment Assets - Segment Liabilities)						
•	Vehicle Finance	7,89,615	7,85,473	7,04,366	7,89,615	7,04,366	7,41,82
	Loan against property	2,43,329	2,40,703	2,02,628	2,43,329	2,02,628	2,16,77
	Home Loans	88,341	82,075	66,520	88,341	66,520	71,96
	Others	89,439	65,447	11,204	89,439	11,204	23,33
	Unallocated	1,42,282	1,11,170	1,22,653	1,42,282	1,22,653	1,16,86
	Total	13,53,006	12,84,868	11,07,371	13,53,006	11,07,371	11,70,768

Note:

The Company's operating segments are established on the basis of those components of the Company that are evaluated regularly by the 'Chief Operating Decision Maker' as defined in Ind AS 108 -'Operating Segments'. In computing the segment information, certain estimates and assumptions have been made by the management.

On behalf of the **Board of Directors**

Vellayan Subbiah

Chairman

Place: Chennai Date: January 31, 2023

visit us at www.cholamandalam.com

CHOLAMANDALAM INVESTMENT AND FINANCE COMPANY LIMITED CIN - L65993TN1978PLC007576

Registered Office: DARE HOUSE, 2, NSC Bose Road, Chennai - 600 001.

Appendix 2

Segment wise Revenue, Results and Capital Employed for consolidated financial results under Listing Regulations, 2015

₹ lakhs

				Co	nsolidated		
			Quarter ended		Nine month	ns ended	Year ended
		31.12.2022	30.09.2022	31.12.2021	31.12.2022	31.12.2021	31.03.2022
	Particulars	Un-audited	Un-audited	Un-audited	Un-audited	Un-audited	Audited
		(Refer Note-7)		(Refer Note-7)			
		1	2	3	4	5	6
Ι.	Segment Revenue	-		3	7	,	
	Vehicle Finance	2,24,223	2,11,588	1,90,459	6,35,015	5,64,549	7,57,837
	Loan against property	57,442	49,670	40,879	1,52,417	1,17,127	1,59,29
	Home Loans	23,940	20,530	16,405	62,951	44,721	62,09
	Others	26,103	17,237	4,653	53,693	11,607	17,71
	Unallocated	9,101	7,677	5,055	23,026	19,514	26,23
	Total	3,40,809	3,06,702	2,57,451	9,27,102	7,57,518	10,23,18
	Segment Results (Profit / Loss before tax)						
•	Vehicle Finance	58,289	46,040	50,691	1,51,548	1,32,931	1,99,92
	Loan against property	19,015	16,248	8,200	53,310	24,658	40,17
	Home Loans	5,903	6,681	5,160	20,091	13,092	19,64
	Others	1,641	526	(535)	(91)	264	(2,95
	Unallocated	7,436	6,365	7,454	19,162	26,532	33,43
	Total	92,284	75,860	70,970	2,44,020	1,97,477	2,90,22
	Total	32,204	73,800	70,570	2,44,020	1,37,477	2,30,22
3.	Segment Assets						
	Vehicle Finance	60,98,049	57,18,899	49,78,455	60,98,049	49,78,455	52,18,72
	Loan against property	18,79,178	17,52,518	14,32,175	18,79,178	14,32,175	15,25,02
	Home Loans	6,82,235	5,97,570	4,70,163	6,82,235	4,70,163	5,06,26
	Others	7,01,995	4,86,898	86,449	7,01,995	86,449	1,75,69
	Unallocated	10,98,816	8,09,415	8,66,899	10,98,816	8,66,899	8,22,16
	Total	1,04,60,273	93,65,300	78,34,141	1,04,60,273	78,34,141	82,47,86
	Segment Liabilities						
	Vehicle Finance	53,08,434	49,33,426	42,74,089	53,08,434	42,74,089	44,76,89
	Loan against property	16,35,849	15,11,815	12,29,546	16,35,849	12,29,546	13,08,25
	Home Loans	5,93,894	5,15,495	4,03,643	5,93,894	4,03,643	4,34,30
	Others	6,07,400	4,16,283	69,268	6,07,400	69,268	1,46,22
	Unallocated	9,56,534	6,98,245	7,44,247	9,56,534	7,44,247	7,05,29
	Total	91,02,111	80,75,264	67,20,793	91,02,111	67,20,793	70,70,96
	Capital Employed (Segment Assets - Segment Liabilities)						
	Vehicle Finance	7,89,615	7,85,473	7,04,366	7,89,615	7,04,366	7,41,82
	Loan against property	2,43,329	2,40,703	2,02,628	2,43,329	2,02,628	2,16,77
	Home Loans	88,341	82,075	66,520	88,341	66,520	71,96
	Others	94,595	70,615	17,181	94,595	17,181	29,46
	Unallocated	1,42,282	1,11,170	1,22,653	1,42,282	1,22,653	1,16,86
	Total	13,58,162	12,90,036	11,13,348	13,58,162	11,13,348	11,76,90
	Iotai	13,30,102	12,30,030	11,13,340	13,30,102	11,13,346	11,70,900

Note:

The Group's operating segments are established on the basis of those components of the Group that are evaluated regularly by the 'Chief Operating Decision Maker' as defined in Ind AS 108 -'Operating Segments'. In computing the segment information, certain estimates and assumptions have been made by the management.

On behalf of the Board of Directors

Vellayan Subbiah Chairman

Place: Chennai Date: January 31, 2023

visit us at www.cholamandalam.com

ANNEXURE B: CREDIT RATINGS AND RATING RATIONALES

[This page has been intentionally left blank]



Login

India Ratings Assigns Cholamandalam Investment and Finance Company's Additional NCDs 'IND AA+'/Stable; Affirms Other Ratings

Feb 15, 2023 | Non Banking Financial Company (NBFC)

India Ratings and Research (Ind-Ra) has taken the following rating actions on Cholamandalam Investment and Finance Company Limited (CIFCL):

Instrument Type	Date of Issuance	Coupon Rate (%)	Maturity Date	Size of Issue (billion)	Rating/Outlook	Rating Action
Long-Term Issuer Rating					IND AA+/Stable	Affirmed
NCDs*				INR 104.63 (reduced from INR 105.98)	IND AA+/Stable	Affirmed
NCDs (Public issue) @	-	-	-	INR 50	IND AA+/Stable	Assigned
Lower Tier 2 subordinated debt*	-	-	-	INR 33.17	IND AA+/Stable	Affirmed
Perpetual debt (Tier 1 instrument) *,#	-	-	-	INR 14.4(reduced from INR 14.7)	IND AA/Stable	Affirmed

^{*}Details in Annexure

Perpetual debt instruments are subject to coupon deferring if capital levels fall below the regulatory minimum, or if servicing of coupon leads to capital levels falling below the regulatory minimum, or if servicing of coupon leads to a loss after tax or an increase in loss after tax, and requires prior approval from the regulator, even if the capital levels then are above the regulatory minimum.

@ Yet to utilise

Key Rating Drivers

Large and Diversified Franchise: CIFCL is among India's largest asset finance non-bank financing companies, with a geographically well-diversified vehicle finance portfolio (3QFY23: 64.3% of assets under management (AUM), FY22: 68.8%; FY21: 72%). The company has been able to maintain a strong position in both new and used vehicle segments across multiple product lines such as light commercial vehicles, heavy commercial vehicles, cars, and multi-utility vehicles

and tractors. CIFCL has a large network of 1,166 branches spread across 29 states. The company is also a significant player in the loan against property (LAP) segment (3QFY23: 20.9% of AUM) and has increased its focus on small ticket LAP loans. Its home loan segment, which largely caters to self-construction and resale properties in the affordable segment, has also attained a meaningful size, with a contribution of 7.6% to the overall AUM. The company has entered into three new verticals - consumer and small enterprise loans, secured business and personal loans, and small and medium enterprises loans - which form around 7.3% of the AUM. It has also made a substantial investment in Payswiff Technologies Pvt Ltd, which is a point-of-sale provider that enables a digital payment gateway for the e-commerce business, thereby helping CIFCL in building its customer base and providing customer solutions.

Experienced Management: CIFCL has an experienced top management and a reasonably seasoned second line of management with decades of experience in the industry through multiple cycles. The company has established risk management and analytics teams to drive operating efficiency and risk-based product pricing. The company also benefits from its linkages with the Murugappa group, which, through its group entities, holds a 51.49% stake in CIFCL. The company is an important part of the group and contributes significantly to the its profitability.

Liquidity Indicator - Adequate: In terms of asset-liability management (ALM), CIFCL's structural liquidity statement at end-December 2022 was matched up to the one-year bucket with minor gaps. As per Ind-Ra's stress test on the ALM, the peak cumulative gap in the less-than-one-year time buckets could be substantially covered by its unutilised bank lines at end-December 2022. CIFCL maintains a healthy on-balance sheet liquidity, with cash and liquid investments of INR74.07 billion as of December 2022, along with unutilised bank lines of INR27.07 billion; however, there has been some moderation in the liquidity with the increase in disbursements. CIFCL has a demonstrated history of securitising its assets. Moreover, it has a diversified funding profile, with a fairly strong access to banks and capital markets, and it can raise funds at competitive rates. The funding cost for CIFCL inched up to 6.4% in 3QFY23 (FY22: 5.8%; FY21: 6.7%).

Adequate Capitalisation: CIFCL's tier I stood at 15.1% in 3QFY23 (FY22: 16.5%; FY21: 15.1%) with common equity tier 1 of 13.8%. The leverage (debt/equity) stood at 6.6x in 3QFY23 (FY22: 5.9x; FY21: 6.7x). Also, the internal accruals have improved due to a moderation in credit cost post the pandemic, supporting higher loan growth. However, the growth in loans has been higher than that in internal accruals, leading to absorption in capital buffers. Ind-Ra expects the company to maintain adequate capital buffers over the medium term, above the regulatory minimum, comparable to similarly rated peers and in line with its asset profile.

Profitability Buffers Stable: CIFCL's profitability buffers (pre-provision operating profit buffers to credit costs) improved to 4.3x in 9MFY23 (FY22: 4.4x; FY21: 2.5x). Furthermore, the net interest margins were stable at 7.7% in 9MFY23 (9MFY22: 7.8%), largely driven by the high yielding book across new businesses and the loan against property book being repriced with higher interest rates during 9MFY23. The operating expenses to average total assets ratio stood at 3% for 9MFY23 (9MFY22: 2.6%); Ind-Ra expects it to remain around 3% in the medium term.

Asset Quality on Improving Trend, Supported by Strong Loan Growth: CIFCL's asset quality was impacted by COVID-19 in FY22; however, it has been on a recovering trend in FY23. The gross stage-3 non-performing assets (NPA) stood at 3.51% in 3QFY23 (3QFY22: 5.85%; FY22: 4.37%) due to the strong loan growth of 32.2% yoy in the gross stage assets. In 3QFY23, the absolute stage-3 assets moderated by 20.7% yoy, while disbursements rose 68.4% yoy (up 20.1% qoq). The provision coverage ratio on Ind-AS gross stage-3 assets stood at 41% in 3QFY23 (FY22: 39.7%; FY21: 44.3%). The restructured book has also been improving and stood at 2.36% in 3QFY23 (3QFY22:6.35%).

Also, as per the Income Recognition and Asset Classification (IRAC) norms, the gross NPA stood at 5.4% in 9MFY23 (FY22: 6.8%, 9MFY22:8.5%). The gap between IRAC and IND-AS reporting has been narrowing; however, it is to be noted that the provisions under IND-AS exceed the provisions under IRAC by INR5 billion.

Improving Legacy Assets in Home Equity Segment: A large part of the stressed book in home equity is quite seasoned, with legacy assets contributing the most to delinquencies. The average ticket size of CIFCL's LAP portfolio was INR 4.64 million in 9MFY23. The company has a decade-long experience in this segment. This, along with its cautious approach in scaling up the business over the past couple of years, should help it contain ultimate losses. Also, CIFCL has

been diversifying across geographies by expanding its branch network and reducing the ticket size from the existing levels. Its home equity book is mostly concentrated in the National Capital Region and Tamil Nadu, which jointly formed 29% of the book at 3QFYE23.

The vehicle finance NPA ratio (90+ DPD) improved to 3.63% in 3QFY23 (2QFY23: 3.85%; FY22: 3.90%; FY21: 3.08%) and the home equity NPA ratio (90+ DPD) to 4.76% (5.11%; 6.47%; 7.34%).

CIFCL's home loan book, which largely caters to the affordable housing segment, had witnessed a rise in delinquencies during the pandemic; however, the delinquencies have been moderating in the subsequent period (90+ dpd - 3QFY23: 1.97%; FY22: 3.18%; FY21: 3.25%). The collection efficiency in this segment has largely improved, supported by increased focus on collections, a lower loan-to-value ratio in self-constructed properties, which form a large part of the home loan book, and in-house sourcing, which has helped control credit costs.

Rating Sensitivities

Positive: A substantial proportion of granular stable funding in the borrowing mix, stronger capital buffers with stable through-the-cycle credit costs across segments, while sustaining superior business competitiveness and establishing leadership in the core product segments will be positive for the ratings.

Negative: Developments that could, individually or collectively, lead to a negative rating action include:

- a material weakening of the business franchise or deterioration of the business competitiveness, which could lead to a sustained decline in the operating profit buffers such that pre-provision operating profit buffers/credit costs falls below 2.5x, without adequate capital buffers, on a sustained basis,
- inadequate profitability buffers to absorb a rise in the credit costs in case of a perpetual debt instrument,
- a weakened funding or liquidity profile in the form of significant gaps in the ALM profile,
- an increase in the leverage ratio, on a sustained basis, and
- an inability to raise capital such that the Tier 1 capital ratio falls below Ind-Ra's expectations.

ESG Issues

ESG Factors Minimally Relevant to Rating: Unless otherwise disclosed in this section, the ESG issues are credit neutral or have only a minimal credit impact on CIFCL, due to either their nature or the way in which they are being managed by the entity. For more information on Ind-Ra's ESG Relevance Disclosures, click here. For answers to frequently asked questions regarding ESG Relevance Disclosures and their impact on ratings, please click here.

Company Profile

Incorporated in 1978, CIFCL is the financial services arm of Chennai-based Murugappa group. The company operates primarily in the commercial vehicle financing and LAP segments. In FY15, CIFCL ventured into the small and medium enterprise loan and housing finance business. The Murugappa group holds a 51.5% stake in CIFCL, of which 45.4% and 4.1% stakes were held through the group entities - Cholamandalam Finance Holdings Limited and Ambadi Investments Ltd, respectively, as of 3QFY23.

FINANCIAL SUMMARY

Particulars (INR billion)	9MFY23	FY22	FY21					
Total assets	1,044.9	823.6	745.5					
Total equity	135.3	117.1	95.6					
Net profit	18.1	21.5	15.1					
Return on average assets (%)	2.5	2.7	2.2					
Tier 1 capital (%)	15.1	16.5	15.1					
Source: CIFCL, Ind Ra	Source: CIFCL, Ind Ra							

Solicitation Disclosures

Additional information is available at www.indiaratings.co.in. The ratings above were solicited by, or on behalf of, the issuer, and therefore, India Ratings has been compensated for the provision of the ratings.

Ratings are not a recommendation or suggestion, directly or indirectly, to you or any other person, to buy, sell, make or hold any investment, loan or security or to undertake any investment strategy with respect to any investment, loan or security or any issuer.

Rating History

Instrument Type	Cu	Current Rating/Outlook					Historical Rating/Ou		
	Rating Type	Rated Limits (billion)	Rating	5 January 2023	28 November 2022	22 April 2022	8 February 2022	10 Decei 202	
Issuer rating	Long-term	-	IND AA+/Stable	IND AA+/Stable	IND AA+/Stable	IND AA+/Stable	IND AA+/Stable	IN AA+/\$	
NCDs	Long-term	INR 104.63	IND AA+/Stable	IND AA+/Stable	IND AA+/Stable	IND AA+/Stable	IND AA+/Stable	IN AA+/\$	
NCDs (Public Issue)	Long-term	INR 50	IND AA+/Stable	-	-	-	-	-	
Lower Tier 2 sub-debt	Long-term	INR 33.17	IND AA+/Stable	IND AA+/Stable	IND AA+/Stable	IND AA+/Stable	IND AA+/Stable	IN AA+/S	
Perpetual debt (Tier 1 instrument)	Long-term	INR 14.7	IND AA/Stable	IND AA/Stable	IND AA/Stable	IND AA/Stable	IND AA/Stable	IN AA/S	

Annexure

NCDs

ISIN	Date of Issuance	Coupon Rate (%)	Maturity Date	Size of Issue (billion)	Rating/Outlook
INE121A07OI7	17 April 2018	8.62	11 April 2024	INR1.5	IND AA+/Stable
INE121A07PF0	12 February 2020	7.41	10 February 2023	INR 1.1	WD(Paid in Full)
INE121A07PF0	28 February 2020	7.41	10 February 2023	INR 0.25	WD(Paid in Full)
INE121A07PM6	8 July 2020	7.92	8 July 2025	INR5	IND AA+/Stable
INE121A07PL8	8 July 2020	7.88	8 July 2025	INR1.25	IND AA+/Stable
INE121A07PN4	31 July 2020	7.38	31 July 2024	INR3	IND AA+/Stable
INE121A07PP9	26 October 2020	6.8	25 October 2024	INR1.5	IND AA+/Stable
INE121A07PQ7	26 October 2020	6.8	25 October 2024	INR0.35	IND AA+/Stable
INE121A07PY1	18 February 2021	6.26	18 April 2023	INR3.25	IND AA+/Stable

INE121A08OP0	5 July 2021 3M T-bill linked		5 July 2023	INR0.25	IND AA+/Stable	
INE121A07QJ0	11 February 2022	7.08	11 March 2025	INR4	IND AA+/Stable	
INE121A07QJ0	29 March 2022	7.08	11 March 2025	INR0.97	IND AA+/Stable	
INE121A07QM4	29 March 2022	7.3	29 March 2027	INR2.7	IND AA+/Stable	
INE121A07QN2	28 April 2022	7.5	28 April 2027	INR2.75	IND AA+/Stable	
INE121A07QO0	28 April 2022	7.32	28 April 2026	INR7	IND AA+/Stable	
INE121A07QP7	18 May 2022	7.95	18 May 2027	INR3.5	IND AA+/Stable	
INE121A07QP7	16 June 2022	7.95	18 May 2027	INR1.05	IND AA+/Stable	
INE121A07QQ5	29 June 2022	ZCB - Yield - 7.90	30 June 2025	INR5	IND AA+/Stable	
INE121A07QR3	14 July 2022	7.9217	14 January 2026	INR8	IND AA+/Stable	
INE121A07PN4	18 August 2022	7.38	31 July 2034	INR10	IND AA+/Stable	
INE121A07PP9	19 September 2022	6.8	25 October 2024	INR2	IND AA+/Stable	
INE121A07OI7	15 November 2022	8.6179(8.29 – yield)	11 April 2024	INR10	IND AA+/Stable	
INE121A07QT9	21 November 2022	8.45	21 November 2025	INR5	IND AA+/Stable	
	Total ı	INR78.07				
	Total unutilised					
	Total	INR104.63				

Subordinated debt

ISIN	Date of Issuance	Coupon Rate (%)	Maturity Date	Size of Issue (billion)	Rating/Outlook
INE121A08NW8	27 October 2016	9.08	27 October 2023	INR0.5	IND AA+/Stable
INE121A08NX6	9 November 2016	9.2	9 November 2023	INR0.5	IND AA+/Stable
INE121A08NY4	10 November 2016	9.2	10 November 2026	INR0.1	IND AA+/Stable
INE121A08NZ1	16 November 2016	9.1	16 November 2023	INR0.15	IND AA+/Stable
INE121A08OA2	23 November 2016	9.08	23 November 2023	INR0.5	IND AA+/Stable
INE121A08OB0	24 November 2016	9.15	24 November 2023	INR1	IND AA+/Stable
INE121A08OC8	15 June 2017	8.8	15 June 2027	INR1.25	IND AA+/Stable
INE121A08OD6	20 June 2017	8.78	18 June 2027	INR0.5	IND AA+/Stable
INE121A08OG9	5 April 2018	9.05	24 March 2028	INR5.3	IND AA+/Stable
INE121A08OF1	30 August 2017	8.53	30 August 2027	INR1.5	IND AA+/Stable
INE121A08OE4	28 June 2017	8.8	28 June 2027	INR0.75	IND AA+/Stable
INE121A08OH7	23 August 2018	9.75	23 August 2028	INR3	IND AA+/Stable
INE121A08MY6	30 September 2013	11	29 September 2023	INR0.15	IND AA+/Stable
INE121A08NG1	30 January 2014	11	30 January 2024	INR0.25	IND AA+/Stable
INE121A08NH9	24 February 2014	11	23 February 2024	INR0.2	IND AA+/Stable
INE121A08NL1	26 March 2014	11	26 March 2024	INR0.25	IND AA+/Stable
INE121A08NN7	25 April 2014	11	25 April 2024	INR0.25	IND AA+/Stable
INE121A08NO5	17 May 2014	11	20 May 2024	INR0.05	IND AA+/Stable
INE121A08NQ0	11 June 2014	11	11 June 2024	INR0.15	IND AA+/Stable
INE121A08OR6	4 October 2021	7.9	6 October 2031	INR2	IND AA+/Stable
INE121A08OZ9	6 December 2022	8.7	6 December 2032	INR 2.9	IND AA+/Stable
INE121A08OS4	28 February 2022	8.1	27 February 2032	INR1.5	IND AA+/Stable
	Total	l utilised		INR22.75	
	Total	unutilised		INR10.42	IND AA+/Stable
	Tot	al limit		INR33.17	

Perpetual debt instrument

ISIN	Date of Issuance	Coupon Rate (%)	Maturity Date	Size of Issue (billion)	Rating/Outlook
INE121A08OI5	12 February 2019	10.88	12 February 2029	INR2.5	IND AA/Stable

		Total limit		INR14.4	
	Т	otal unutilised	d	INR3.29	IND AA/Stable
		Total utilised		INR11.11	
INE121A08PA9	12 January 2023	9.15	13 January 2033	INR0.2	IND AA/Stable
INE121A08OY2	30 November 2022	9.15	12 January 2032 (Call option)	INR0.2	IND AA/Stable
INE121A08OX4	28 October 2022	9.15	29 October 2032 (Call option)	INR0.21	IND AA/Stable
INE121A08OW6	22 September 2022	9.15	28 September 2032 (Call Option Date)	INR0.24	IND AA/Stable
INE121A08OV8	23 August 2022	9.15	24 August 2032 (Call Option Date)	INR0.6	IND AA/Stable
INE121A08OU0	30 May 2022	9.2	31 May 2032	INR0.45	IND AA/Stable
INE121A08OT2	7 March 2022	9.1	8 March 2032	INR0.25	IND AA/Stable
INE121A08OQ8	6 September 2021	8.98	8 September 2031	INR0.3	IND AA/Stable
INE121A08OO3	30 June 2021	9.05	1 July 2031	INR0.4	IND AA/Stable
INE121A08ON5	25 May 2021	9.2	26 May 2031	INR1	IND AA/Stable
INE121A08OM7	8 March 2021	9.25	10 March 2031	INR1	IND AA/Stable
INE121A08NU2	27 August 2014	12.8	27 August 2024	INR0.25	IND AA/Stable
INE121A08NT4	9 July 2014	12.9	27 June 2024	INR0.17	IND AA/Stable
INE121A08ND8	27 December 2013	12.5	27 December 2023	INR0.05	IND AA/Stable
INE121A08ND8	27 December 2013	12.5	27 December 2023	INR0.6	IND AA/Stable
INE121A08NS6	27 June 2014	12.9	27 June 2024	INR0.25	IND AA/Stable
INE121A08NB2	30 October 2013	12.9	30 October 2023	INR0.5	IND AA/Stable
INE121A08NJ5	23 February 2014	12.9	23 February 2024	INR0.25	IND AA/Stable
INE121A08NF3	23 January 2014	12.6	23 January 2024	INR0.05	IND AA/Stable
INE121A08NE6	27 December 2013	12.5	27 December 2023	INR0.26	IND AA/Stable
INE121A08NC0	27 December 2013	12.6	26 December 2023	INR0.12	IND AA/Stable
INE121A08MZ3	23 October 2013	12.6	23 October 2023	INR0.25	IND AA/Stable
INE121A08MW0	7 February 2013	12.8 7 February 2023		INR0.3	WD(Paid in Full)
INE121A08OL9	3 November 2020	7 2020 9.3 4 November 2030			IND AA/Stable
INE121A08OJ3	29 March 2019	10.83	29 March 2029	INR0.56	IND AA/Stable

Complexity Level of Instruments

Instrument Type	Complexity Indicator
NCDs	Low
Lower tier 2 sub-debt	Low
Perpetual debt (tier 1 instrument)	High

For details on the complexity level of the instruments, please visit https://www.indiaratings.co.in/complexity-indicators.

Contact

Primary Analyst

Jinay Gala

Associate Director

India Ratings and Research Pvt Ltd

Wockhardt Towers, 4th Floor, West Wing, Bandra Kurla Complex, Bandra East, Mumbai - 400051

+91 22 40356138

For queries, please contact: infogrp@indiaratings.co.in

Secondary Analyst

Amit Rane

Senior Analyst

+91 22 40001700

Chairperson

Pankaj Naik

Director

+91 22 40001723

Media Relation

Ankur Dahiya Senior Manager – Corporate Communication +91 22 40356121

APPLICABLE CRITERIA

Financial Institutions Rating Criteria

Rating of Financial Institutions Legacy Hybrids and Sub-Debt

Non-Bank Finance Companies Criteria

The Rating Process

Evaluating Corporate Governance

DISCLAIMER

All credit ratings assigned by india ratings are subject to certain limitations and disclaimers. Please read these limitations and disclaimers by following this link: https://www.indiaratings.co.in/rating-definitions. In addition, rating definitions and the terms of use of such ratings are available on the agency's public website www.indiaratings.co.in. Published ratings, criteria, and methodologies are available from this site at all times. India ratings' code of conduct, confidentiality, conflicts of interest, affiliate firewall, compliance, and other relevant policies and procedures are also available from the code of conduct section of this site.



March 16, 2023

Cholamandalam Investment and Finance Company Limited: Rating reaffirmed; rated amount enhanced

Summary of rating action

Instrument*	Previous Rated Amount (Rs. crore)	Current Rated Amount (Rs. crore)	Rating Action
Non-convertible debenture (NCD) programme (private placement)	18,222.60	18,222.60	[ICRA]AA+ (Stable); outstanding
NCD programme (public placement)	5,000.00	5,000.00	[ICRA]AA+ (Stable); outstanding
Subordinated debentures	2,305.00	2,305.00	[ICRA]AA+ (Stable); outstanding
Perpetual debt instrument (PDI)	1,976.30	1,976.30	[ICRA]AA (Stable); outstanding
Market linked debentures (MLD)	200.00	200.00	PP-MLD[ICRA]AA+ (Stable); outstanding
Fund based – Term loans	52,340.91	58,730.04	[ICRA]AA+ (Stable); reaffirmed/assigned for enhanced portion
Fund-based facilities from banks#	4,000.00	4,000.00	[ICRA]AA+ (Stable)/[ICRA]A1+; reaffirmed
Sub-limit – Non-fund based limits from banks^	(100.00)	(100.00)	[ICRA]AA+ (Stable); reaffirmed
Commercial paper	12,000.00	12,000.00	[ICRA]A1+; outstanding
Total	96,044.81	1,02,433.94	

^{*}Instrument details are provided in Annexure I

Rationale

The rating action factors in Cholamandalam Investment and Finance Company Limited's (CIFCL) established track record in the vehicle finance segment, a fairly-diversified portfolio and demonstrated support from the Murugappa Group. ICRA notes CIFCL's comfortable profitability indicators, with the return on managed assets (RoMA) at 2.5% in 9M FY2023 and 2.6% in FY2022, and its strong liquidity profile. It also takes into account the improvement in the asset quality over the last six quarters, as seen in the decline in CIFCL's gross stage 3 to 3.5% in December 2022 from 4.4% in March 2022 and the peak of 6.8% in June 2021. The restructured book also declined to 2.9% (standard restructured book of 2.4%) of the assets under management (AUM) in December 2022 from 5.0% in March 2022. With the improvement in the asset quality profile, the company lowered its overall expected credit loss (ECL) provision cover to 2.5% of AUM as of December 2022 from the peak of 4.6% as of June 2021. Consequently, the management overlay on provisions also moderated to 0.5% of AUM in December 2022 from 1.0% in June 2021 (1.6% in March 2021).

ICRA also notes that the share of new businesses, namely consumer & small enterprise loan (CSEL), secured business & personal loan (SBPL), and SME loan (SME), in the overall portfolio is gradually increasing, and the asset quality metrics of these businesses would be a key monitorable. CIFCL's capitalisation profile is characterised by core Tier-I and managed gearing of 13.8% (Tier-I of 15.1%) and 6.7x, respectively, as of December 2022 (14.7% (Tier-I of 16.5%) and 6.1x, respectively, as of March 2022). The company's ability to maintain an adequate capital buffer as the portfolio expands would be crucial, going forward.

www.icra .in Page | 1

[#] Rs. 4,000-crore fund-based limits are interchangeable with cash credit and short-term working capital facilities (rated [ICRA]A1+), subject to total utilisation not exceeding Rs. 4,000 crore

[^] Sub-limit of Rs. 100-crore working capital facilities included as part of the rated Rs. 4,000-crore fund-based facilities from banks



Key rating drivers and their description

Credit strengths

Established franchise and position in vehicle finance business – CIFCL has an established position in the vehicle finance market backed by its strong franchisee base and fairly diverse product portfolio. As of December 2022, it had 1,166 branches in India (1,145 branches as of March 2022 and 1,137 branches as of March 2021), of which vehicle finance is offered at 1,109 branches, home equity (HE) at 571 branches (HE; 562 are co-located with vehicle finance), home loans at 426 branches (383 are co-located with vehicle finance), and CSEL, SBPL and SME at 328, 1881 and 49 branches, respectively (all co-located with vehicle finance). About 80% of CIFCL's branches are in rural areas. The company has a diversified network with no single region (North/South/East/West) accounting for more than 30% of the total branches as of December 2022.

Disbursements grew by 100% year-on-year (YoY) in 9M FY2023 on account of healthy demand across segments, contribution from new businesses, which have lower tenor, and the lower base in 9M FY2022 due to the second wave of the Covid-19 pandemic. Consequently, the AUM grew by 31% YoY in 9M FY2023 compared to 10% YoY in FY2022 and the compound annual growth rate (CAGR) was 20% between March 2017 and March 2021. The AUM stood at Rs. 95,468 crore in December 2022 with vehicle finance, HE, home finance and new businesses accounting for 64%, 21%, 8% and 7%, respectively. Within vehicle finance, CIFCL caters to various segments including light commercial vehicles (LCVs), heavy commercial vehicles (HCVs), cars and multi utility vehicles (MUVs), used vehicles and tractors, which accounted for 25%, 7%, 19%, 27% and 9%, respectively, of the vehicle finance portfolio in December 2022.

CIFCL has forayed into three new business divisions in the consumer and small enterprise/business loan ecosystem, namely CSEL, SBPL, and SME. These businesses accounted for 20% of the disbursements in 9M FY2023 (7% in FY2022) and 7% of the AUM as on December 31, 2022 (2% as on March 31, 2022). The share of these segments in the overall portfolio and their performance would increase to about 10-12% by the end of the next financial year and the share of the vehicle finance in the overall book, which has dropped to the current level from 72-75% during March 2018-March 2021, would moderate further.

Comfortable profitability indicators – CIFCL's RoMA stood at 2.5% in 9M FY2023 and 2.6% in FY2022 vis-à-vis 2.1% in FY2021 (1.6% in FY2020); profitability was supported by the improvement in margins and moderation in credit costs. The net interest margin (as a percentage of AMA¹) improved to 6.9% in 9M FY2023 (6.9% in FY2022) from 6.6% in FY2021 and 6.2% in FY2020, largely because of the reduction in the average cost of funds. The operating expense to total managed assets ratio increased to 2.8% in 9M FY2023 and 2.5% in FY2022 from 2.1% in FY2021 (2.5% in FY2020) on account of the improvement in branch activities and increase in employee expenses.

CIFCL's credit costs moderated to 1.0% in 9M FY2023 and 1.1% in FY2022 from 1.8% in FY2021 (1.4% in FY2020 and 0.6% in FY2019), following the improvement in the gross stage 3 position. The company continues to maintain a healthy provision cover with total provisions/AUM at 2.5% as of December 2022 (3.0% as of March 2022), similar to the level held in March 2022. Going forward, CIFCL's ability to maintain adequate margins as the cost of funds increases and keep its credit costs under control would be crucial for incremental profitability.

Improving asset quality trend – CIFCL faced asset quality pressures over the last two years because of the pandemic-induced disruptions faced by its borrowers. The delinquencies were especially affected with the overall 90+ days past due (dpd) peaking at 6.8% in June 2021 vis-à-vis 4.0% in March 2021 (3.8% in March 2020). However, with the recovery in economic activity and steep portfolio growth, the delinquencies improved steadily in subsequent quarters with the 90+dpd at 3.5% in December

www.icra .in Page 2

¹ AMA – Average managed assets



2022. The restructured book improved to 2.9% in December 2022 (standard restructured book of 2.4%) from 6.3% and 5.0% of the AUM in December 2021 and March 2022, respectively.

The 90+dpd in vehicle finance improved to 3.6% in December 2022 and 3.9% in March 2022 from 6.4% in June 2021 while the same improved to 4.8% (6.5% as of March 2022 and 8.9% as of June 2021) in the HE segment, which constituted 21% of the net AUM as of December 2022. ICRA takes comfort from the adequate collateral cover in the HE segment (about 81% of the HE portfolio is backed by self-occupied residential properties) with an average loan to-value on origination of around 50%. Although the asset quality profile has improved over the last six quarters, performance remains a monitorable in the near term, especially in the new business segments.

Committed financial, operational and management support from Murugappa Group — As a part of the Murugappa Group, CIFCL derives management, operational and financial support from the Group, which holds a sizeable stake in the company through Cholamandalam Financial Holdings Limited (CFHL) and Ambadi Investments Limited. CIFCL's board includes eight directors, of which three are from the Murugappa Group, while the rest are independent non-executive directors. Operationally, CIFCL derives synergies in its various business segments, including vehicle finance, micro, small and medium enterprise (MSME) finance and home finance, by tapping the captive customer and vendor bases of the Group companies. ICRA expects timely capital or other support from the Group, if required, as observed in the past.

Credit challenges

Moderation in capitalisation buffers on account of robust portfolio growth – CIFCL's core Tier-I moderated to 13.8% as of December 2022 from 14.7% as of March 2022 (13.2% as of March 2021) due to robust portfolio growth. Its total Tier-I capital stood at 15.1% as of December 2022 and 16.5% as of March 2022 (15.1% as of March 2021), supported by the perpetual debt instruments. The managed gearing increased to 6.7x as of December 2022 from 6.1x as of March 2022, due to the steep growth witnessed in 9M FY2023. While the current managed gearing is lower than the levels witnessed in March 2021 (7.1x) and March 2020 (7.4x), the same is expected to trend upwards in view of the robust growth expectations for Q4 FY2023 and FY2024. Going forward, CIFCL's ability to maintain adequate capital buffer, in view of its growth plans, and keep its solvency (net stage 3/net worth at 14.7% as of December 2022) under control would be critical.

Environmental and social risks

Given the service-oriented business of CIFCL, its direct exposure to environmental risks/ material physical climate risks is not significant. Lending institutions can be exposed to environmental risks indirectly through their portfolio of assets; about 64% of CIFCL's portfolio is towards vehicle financing. The residual value of the security in the vehicle finance business could reduce in case of policy changes such as an incremental ruling on the reduction in the operating life of vehicles, thereby impacting the profitability. Further, there is increasing interest from policymakers towards identifying the exposure of financing companies to carbon emissions through their financing activities. This process, however, is in an early stage, and ICRA expects any adverse implications to manifest only over a longer time horizon, giving financing companies adequate time to adapt and minimise the credit implications.

With regards to social risks, data security and customer privacy are among the key sources of vulnerabilities for lending institutions as any material lapses could be detrimental to the reputation and invite regulatory censure. CIFCL hasn't faced any significant lapses in this regard. It serves the financing needs of a relatively underserved category of borrowers, which supports social inclusion and economic development.

www.icra .in Page

_

² Gross non-performing advances (NPAs) and net NPAs stood at 5.4% and 3.8% respectively as on December 31, 2022 and 6.8% and 4.9%, respectively, as on March 31, 2022 adhering to the Reserve Bank of India's (RBI) circular dated November 12, 2021



Liquidity position: Strong

CIFCL had cash and liquid investments of Rs. 7,408 crore as on December 31, 2022 and undrawn bank lines of about Rs. 2,708 crore. It has debt payment obligations (including interest) of about Rs. 11,673 crore during January-March 2023. CIFCL's funding profile remains comfortable owing to its established relationships with various institutional lenders. Bank loans accounted for 63% of its borrowings, as of December 2022, while debentures, commercial papers and portfolio sell-downs accounted for 22%, 6%, and 9%, respectively.

Rating sensitivities

Positive factors – ICRA could revise the outlook to Positive or upgrade the ratings if the company improves its asset quality, maintains comfortable profitability, and has Tier-I capital adequacy above 15% on a sustained basis.

Negative factors – ICRA could revise the outlook to Negative or downgrade the ratings if the 90+dpd increases beyond 5%, impacting its earnings on a sustained basis. A weakening in the Tier-I capital adequacy below 13% on a sustained basis could also exert pressure on the ratings.

Analytical approach

Analytical Approach	Comments
Applicable rating methodologies	ICRA's Credit Rating Methodology for Non-banking Finance Companies
Parent/Group support	Not Applicable
Consolidation/Standalone	The ratings are based on the standalone financial statements of CIFCL

About the company

CIFCL, a non-banking financial company, is a part of the Chennai-based Murugappa Group of companies. Incorporated in 1978, CIFCL operates through 1,166 branches across 29 states and Union Territories (UTs) with a net AUM of Rs. 95,468 crore as of December 2022. The company's core business segments include vehicle finance (64%) and HE loans (21%). It has housing loan and small and medium enterprise (SME) loan segments, which largely constitute the rest of the portfolio. CIFCL has forayed into three new business divisions in the consumer and SME ecosystem, namely CSEL, SBPL and SME. The share and performance of these segments in the overall portfolio remain to be seen.

As of December 2022, CIFCL had two wholly-owned subsidiaries, Cholamandalam Home Finance Limited and Cholamandalam Securities Limited, a joint venture with Payswiff Technologies Private Limited, and the following associate entities – White Data Systems India Private Limited (31% stake), Vishvakarma Payments Private Limited (21% stake) and Paytail Commerce Private Limited. Cholamandalam Home Finance Limited is awaiting a licence from National Housing Bank.

In FY2022, CIFCL (standalone) reported a net profit of Rs. 2,147 crore on a managed asset base of Rs. 85,128 crore compared with a net profit of Rs. 1,515 crore on a managed asset base of Rs. 78,709 crore in FY2021. In 9M FY2023, it reported a net profit of Rs. 1,813 crore on a managed asset base of Rs. 1,06,412 crore.

www.icra .in Page



Key financial indicators (audited)

CIFCL – Standalone	FY2020	FY2021	FY2022	9M FY2023
Total income	8,653	9,520	10,139	9,184
Profit after tax	1,052	1,515	2,147	1,813
Net worth	8,172	9,560	11,708	13,530
Loan book	60,549	69,996	76,907	95,468
Total managed assets	69,150	78,709	85,128	1,06,412
Return on managed assets	1.6%	2.1%	2.6%	2.5%
Return on net worth	14.7%	17.1%	20.2%	19.2%
Managed gearing (times)	7.4	7.1	6.1	6.7
Gross stage 3	3.8%	4.0%	4.4%	3.5%
Net stage 3	2.2%	2.2%	2.6%	2.1%
Solvency (Net stage 3/Net worth)	15.5%	15.8%	17.2%	14.7%
CRAR	20.7%	19.1%	19.6%	17.8%

Source: Company, ICRA Research; Amount in Rs. crore

Status of non-cooperation with previous CRA: Not applicable

Any other information: None

www.icra .in Page | 5



Rating history for past three years

				Current	Rating (FY2023)				Chronology of Rating His for the Past 3 Years	· · · · ·
	Instrument				Date & Rating in FY2023			Date & Rating in FY2022	Date & Rating in FY2021	Date & Rating in FY2020
	Instrument	Туре	Amount Rated (Rs. crore)	Amount Outstanding (Rs. crore)	Mar 16, 2023	Mar 10, 2023	Aug 12, 2022 Jun 17, 2022 May 20, 2022 Nov 29, 2022	Mar 01, 2022/ Jun 29, 2021	Mar 09, 2021/ Feb 24, 2021/ Jan 20, 2021/ May 05, 2020/ Sep 14, 2020	Feb 10, 2020/ Nov 29, 2019/ Sep 10, 2019/ Jun 06, 2019
1	Fund based – Term loans	Long term	58,730.04	58,730.04	[ICRA]AA+ (Stable)	[ICRA]AA+ (Stable)	[ICRA]AA+ (Stable)	[ICRA]AA+ (Stable)	[ICRA]AA+ (Stable)	[ICRA]AA+ (Stable)
2	Fund-based facilities	Long term/ short term	4,000.00	4,000.00	[ICRA]AA+ (Stable)/ [ICRA]A1+	[ICRA]AA+ (Stable)/ [ICRA]A1+	[ICRA]AA+ (Stable)/ [ICRA]A1+	[ICRA]AA+ (Stable)/ [ICRA]A1+	[ICRA]AA+ (Stable)/ [ICRA]A1+	[ICRA]AA+ (Stable)/ [ICRA]A1+
3	Non-fund based limit (sub-limit)	Long term	(100.00)	(100.00)	[ICRA]AA+ (Stable)	[ICRA]AA+ (Stable)	[ICRA]AA+ (Stable)	[ICRA]AA+ (Stable)	[ICRA]AA+ (Stable)	[ICRA]AA+ (Stable)
4	NCD-private placement	Long term	18,222.60	18,222.60	[ICRA]AA+ (Stable)	[ICRA]AA+ (Stable)	[ICRA]AA+ (Stable)	[ICRA]AA+ (Stable)	[ICRA]AA+ (Stable)	[ICRA]AA+ (Stable)
5	NCD-public placement	Long term	5,000.00	5,000.00	[ICRA]AA+ (Stable)	[ICRA]AA+ (Stable)	-	-	-	-
6	Subordinated debt	Long term	2,305.00	2,305.00	[ICRA]AA+ (Stable)	[ICRA]AA+ (Stable)	[ICRA]AA+ (Stable)	[ICRA]AA+ (Stable)	[ICRA]AA+ (Stable)	[ICRA]AA+ (Stable)
7	Perpetual debt	Long term	1,976.30	1,976.30	[ICRA]AA (Stable)	[ICRA]AA (Stable)	[ICRA]AA (Stable)	[ICRA]AA (Stable)	[ICRA]AA (Stable)	[ICRA]AA (Stable)
8	Commercial paper	Short term	12,000.00	12,000.00	[ICRA]A1+	[ICRA]A1+	[ICRA]A1+	[ICRA]A1+	[ICRA]A1+	[ICRA]A1+
9	MLD	Long term	200.00	200.00	PP-MLD [ICRA]AA+ (Stable)	PP-MLD [ICRA]AA+ (Stable)	PP-MLD [ICRA]AA+ (Stable)	PP-MLD [ICRA]AA+ (Stable)	PP-MLD [ICRA]AA+ (Stable)	-

www.icra.in Page | 6



Complexity level of the rated instrument

Instrument	Complexity Indicator
Non-convertible debentures	Very Simple
Subordinated debentures	Very Simple
Perpetual debt instrument (PDI)	Moderately Complex
Fund based – Term loans	Simple
Fund-based facilities from banks	Simple
Sub-limit – Non-fund based limits from banks	Simple
Commercial paper	Very Simple
Market linked debentures	Moderately Complex

The Complexity Indicator refers to the ease with which the returns associated with the rated instrument could be estimated. It does not indicate the risk related to the timely payments on the instrument, which is rather indicated by the instrument's credit rating. It also does not indicate the complexity associated with analysing an entity's financial, business, industry risks or complexity related to the structural, transactional or legal aspects. Details on the complexity levels of the instruments are available on ICRA's website: Click Here

www.icra .in Page 7



Annexure I: Instrument details

ISIN	Instrument	Date of Issuance/	Coupon Rate	Maturity Date	Amount Rated	Current Rating and
		Sanction	coupon nate	Watarity Date	(Rs. crore)	Outlook
NA	Term loans	Jan 2019 to Feb 2023	NA	Mar 2023 to May 2028	58,730.04	[ICRA]AA+ (Stable)
NA	Fund-based bank facilities (cash credit/ST limits)	NA	NA	NA	4,000.00	[ICRA]AA+ (Stable)/ [ICRA]A1+
NA	Sub-limit – Non- fund based bank facilities	NA	NA	NA	(100.00)	[ICRA]AA+ (Stable)
INE121A14TV5	Commercial paper	13-Apr-22	5.50%	20-Mar-23	500.00	[ICRA]A1+
NE121A14UC3	Commercial paper	08-Jul-22	6.90%	06-Jul-23	150.00	[ICRA]A1+
NE121A14UD1	Commercial paper	05-Aug-22	6.84%	04-Aug-23	50.00	[ICRA]A1+
NE121A14UO8	Commercial Paper	06-Jan-23	6.75%	29-Mar-23	800.00	[ICRA]A1+
NE121A14UP5	Commercial Paper	06-Jan-23	6.75%	24-Mar-23	200.00	[ICRA]A1+
NE121A14UQ3	Commercial Paper	09-Jan-23	6.75%	21-Mar-23	750.00	[ICRA]A1+
NE121A14UR1	Commercial Paper	25-Jan-23	7.59%	24-Apr-23	1,000.00	[ICRA]A1+
INE121A14US9	Commercial Paper	06-Feb-23	7.60%	28-Apr-23	500.00	[ICRA]A1+
NE121A14UT7	Commercial Paper	07-Feb-23	7.59%	09-May-23	500.00	[ICRA]A1+
INE121A14UU5	Commercial Paper	08-Feb-23	7.59%	10-May-23	500.00	[ICRA]A1+
INE121A14UV3	Commercial Paper	14-Feb-23	7.65%	12-May-23	1,500.00	[ICRA]A1+
INE121A14UW1	Commercial Paper	16-Feb-23	7.65%	17-May-23	150.00	[ICRA]A1+
Unutilised	Commercial paper	NA	NA	NA	5,400.00	[ICRA]A1+
NE121A07MZ5	NCD	15-Nov-16	8.55%	13-Nov-26	25.00	[ICRA]AA+ (Stable)
NE121A07QC5	NCD	1-Aug-18	9.06%	1-Aug-23	1.00	[ICRA]AA+ (Stable)
NE121A07OT4	NCD	12-Sep-18	8.80%	12-Sep-23	352.30	[ICRA]AA+ (Stable)
INE121A07PH6	NCD	29-May-20	7.50%	29-May-23	150.00	[ICRA]AA+ (Stable)
NE121A07PL8	NCD	8-Jul-20	7.88%	8-Jul-25	125.00	[ICRA]AA+ (Stable)
NE121A07PM6	NCD	8-Jul-20	7.92%	8-Jul-25	500.00	[ICRA]AA+ (Stable)
INE121A07PN4	NCD	31-Jul-20	7.38%	31-Jul-24	300.00	[ICRA]AA+ (Stable)
INE121A07PO2	NCD	21-Oct-20	5.85%	21-Mar-23	500.00	[ICRA]AA+ (Stable)
INE121A07PP9	NCD	26-Oct-20	6.80%	25-Oct-24	150.00	[ICRA]AA+ (Stable)
INE121A07PQ7	NCD	26-Oct-20	6.80%	25-Oct-24	35.00	[ICRA]AA+ (Stable)
INE121A07PT1	NCD	2-Dec-20	6.65%	2-Dec-24	25.00	[ICRA]AA+ (Stable)
NE121A07PU9	NCD	14-Dec-20	5.68%	14-Mar-23	300.00	[ICRA]AA+ (Stable)
INE121A07PV7	NCD	18-Dec-20	6.10%	18-Dec-23	550.00	[ICRA]AA+ (Stable)
INE121A07PX3	NCD	19-Jan-21	Zero Coupon (YTD-6.9%)	31-Jul-25	85.00	[ICRA]AA+ (Stable)
NE121A07PZ8	NCD	23-Feb-21	6.45%	23-Feb-24	585.00	[ICRA]AA+ (Stable)
NE121A07QA9	NCD	11-May-21	5.70%	11-May-23	250.00	[ICRA]AA+ (Stable)
NE121A07QA9	NCD	19-May-21	5.70%	11-May-23	500.00	[ICRA]AA+ (Stable)
NE121A07QB7	NCD	30-Jul-21	5.46%	30-Jul-24	300.00	[ICRA]AA+ (Stable)
NE121A07QC5	NCD	30-Jul-21	9.06%	01-Aug-23	199.00	[ICRA]AA+ (Stable)
INE121A07QD3	NCD	04-Aug-21	5.53%	04-Aug-24	200.00	[ICRA]AA+ (Stable)
INE121A07QE1	NCD	17-Aug-21	5.58%	17-Aug-24	200.00	[ICRA]AA+ (Stable)



	NCD					
INE121A07QF8	NCD	20-Sep-21	5.58%	20-Sep-23	250.00	[ICRA]AA+ (Stable)
INE121A07QG6	NCD	07-Dec-21	5.39%	06-Dec-24	500.00	[ICRA]AA+ (Stable)
INE121A07QH4	NCD	29-Dec-21	6.30%	27-Dec-24	360.00	[ICRA]AA+ (Stable)
INE121A07QI2	NCD	11-Feb-22	5.85%	11-Feb-25	200.00	[ICRA]AA+ (Stable)
INE121A07QJ0	NCD	11-Feb-22	7.08%	11-Mar-25	497.40	[ICRA]AA+ (Stable)
INE121A07QK8	NCD	21-Feb-22	6.25%	21-Feb-24	100.00	[ICRA]AA+ (Stable)
INE121A07QL6	NCD	29-Mar-22	Zero Coupon (YTD-7.3%)	29-Mar-27	100.00	[ICRA]AA+ (Stable)
INE121A07QM4	NCD	29-Mar-22	7.3%	29-Mar-27	270.00	[ICRA]AA+ (Stable)
INE121A07QN2	NCD	28-Apr-22	7.50%	28-Apr-27	275.00	[ICRA]AA+ (Stable)
INE121A07QO0	NCD	28-Apr-22	7.32%	28-Apr-26	700.00	[ICRA]AA+ (Stable)
INE121A07QP7	NCD	18-May-22	7.95%	18-May-27	350.00	[ICRA]AA+ (Stable)
INE121A07QP7	NCD	16-Jun-22	7.95%	18-May-27	105.00	[ICRA]AA+ (Stable)
INE121A07QQ5	NCD	29-Jun-22	Zero Coupon (YTD – 7.9%)	30-Jun-25	500.00	[ICRA]AA+ (Stable)
INE121A07QR3	NCD	14-Jul-22	7.92%	14-Jan-26	800.00	[ICRA]AA+ (Stable)
INE121A07PN4	NCD	18-Aug-22	7.38%	31-Jul-24	1,000.00	[ICRA]AA+ (Stable)
INE121A07QS1	NCD	29-Aug-22	7.31%	27-Feb-24	320.00	[ICRA]AA+ (Stable)
INE121A07PP9	NCD	19-Sep-22	6.80%	25-Oct-24	200.00	[ICRA]AA+ (Stable)
INE121A07QT9	NCD	21-Nov-22	8.45%	21-Nov-25	500.00	[ICRA]AA+ (Stable)
INE121A07QH4	NCD	21-Nov-22	6.30%	27-Dec-24	500.00	[ICRA]AA+ (Stable)
INE121A07QU7	NCD	12-Dec-22	8.30%	12-Dec-25	605.00	[ICRA]AA+ (Stable)
INE121A07QV5	NCD	23-Feb-23	8.50%	27-Mar-26	602.00	[ICRA]AA+ (Stable)
Unutilised	NCD	NA	NA	NA	4,155.90	[ICRA]AA+ (Stable)
Unutilised	NCD (public placement)	NA	NA	NA	5,000.00	[ICRA]AA+ (Stable)
INE121A08MY6	Sub debt	27-Sep-13	11.00%	29-Sep-23	15.00	[ICRA]AA+ (Stable)
NE121A08NG1	Sub debt	27-Jan-14	11.00%	30-Jan-24	25.00	[ICRA]AA+ (Stable)
INE121A08NH9	Sub debt	14-Feb-14	11.00%	23-Feb-24	20.00	[ICRA]AA+ (Stable)
INE121A08NL1	Sub debt	10-Mar-14	11.00%	26-Mar-24	15.00	[ICRA]AA+ (Stable)
INE121A08NL1	Sub debt	14-Mar-14	11.00%	26-Mar-24	10.00	[ICRA]AA+ (Stable)
INE121A08NN7	Sub debt	25-Apr-14	11.00%	25-Apr-24	25.00	[ICRA]AA+ (Stable)
INE121A08NO5	Sub debt	17-May-14	11.00%	20-May-24	5.00	[ICRA]AA+ (Stable)
INE121A08NQ0	00.0 0.000	17 IVIU y 11		- · ·	3.00	- · · · · ·
	Sub debt	10-Jun-14	11.00%	11-Jun-24	15.00	[ICRA]AA+ (Stable)
INE121A08NW8		•		•		
INE121A08NW8 INE121A08NX6	Sub debt	10-Jun-14	11.00%	11-Jun-24	15.00	[ICRA]AA+ (Stable)
	Sub debt Sub debt	10-Jun-14 27-Oct-16	11.00% 9.08%	11-Jun-24 27-Oct-23	15.00 50.00	[ICRA]AA+ (Stable) [ICRA]AA+ (Stable)
INE121A08NX6 INE121A08NX6	Sub debt Sub debt Sub debt	10-Jun-14 27-Oct-16 9-Nov-16	11.00% 9.08% 9.20%	11-Jun-24 27-Oct-23 9-Nov-23	15.00 50.00 25.00	[ICRA]AA+ (Stable) [ICRA]AA+ (Stable) [ICRA]AA+ (Stable)
INE121A08NX6 INE121A08NX6 INE121A08NY4	Sub debt Sub debt Sub debt Sub debt	10-Jun-14 27-Oct-16 9-Nov-16 9-Nov-16	11.00% 9.08% 9.20% 9.20%	11-Jun-24 27-Oct-23 9-Nov-23 9-Nov-23	15.00 50.00 25.00 25.00	[ICRA]AA+ (Stable) [ICRA]AA+ (Stable) [ICRA]AA+ (Stable) [ICRA]AA+ (Stable)
INE121A08NX6 INE121A08NX6 INE121A08NY4 INE121A08NY4	Sub debt Sub debt Sub debt Sub debt Sub debt	10-Jun-14 27-Oct-16 9-Nov-16 9-Nov-16 10-Nov-16	11.00% 9.08% 9.20% 9.20% 9.20%	11-Jun-24 27-Oct-23 9-Nov-23 9-Nov-23 10-Nov-26	15.00 50.00 25.00 25.00 5.00	[ICRA]AA+ (Stable) [ICRA]AA+ (Stable) [ICRA]AA+ (Stable) [ICRA]AA+ (Stable) [ICRA]AA+ (Stable)
INE121A08NX6 INE121A08NX6 INE121A08NY4 INE121A08NY4 INE121A08NZ1	Sub debt	10-Jun-14 27-Oct-16 9-Nov-16 9-Nov-16 10-Nov-16 10-Nov-16	11.00% 9.08% 9.20% 9.20% 9.20%	11-Jun-24 27-Oct-23 9-Nov-23 9-Nov-23 10-Nov-26	15.00 50.00 25.00 25.00 5.00 5.00	[ICRA]AA+ (Stable) [ICRA]AA+ (Stable) [ICRA]AA+ (Stable) [ICRA]AA+ (Stable) [ICRA]AA+ (Stable) [ICRA]AA+ (Stable)
INE121A08NX6 INE121A08NX6 INE121A08NY4 INE121A08NY4 INE121A08NZ1 INE121A08OA2	Sub debt	10-Jun-14 27-Oct-16 9-Nov-16 9-Nov-16 10-Nov-16 10-Nov-16 16-Nov-16	11.00% 9.08% 9.20% 9.20% 9.20% 9.20% 9.10%	11-Jun-24 27-Oct-23 9-Nov-23 9-Nov-23 10-Nov-26 10-Nov-26 16-Nov-23	15.00 50.00 25.00 25.00 5.00 5.00 15.00	[ICRA]AA+ (Stable)
INE121A08NX6	Sub debt	10-Jun-14 27-Oct-16 9-Nov-16 9-Nov-16 10-Nov-16 10-Nov-16 16-Nov-16 23-Nov-16	11.00% 9.08% 9.20% 9.20% 9.20% 9.20% 9.10% 9.08%	11-Jun-24 27-Oct-23 9-Nov-23 9-Nov-23 10-Nov-26 10-Nov-26 16-Nov-23 23-Nov-23	15.00 50.00 25.00 25.00 5.00 5.00 15.00 40.00	[ICRA]AA+ (Stable)
INE121A08NX6 INE121A08NX6 INE121A08NY4 INE121A08NY4 INE121A08NZ1 INE121A08OA2	Sub debt	10-Jun-14 27-Oct-16 9-Nov-16 9-Nov-16 10-Nov-16 10-Nov-16 23-Nov-16 23-Nov-16	11.00% 9.08% 9.20% 9.20% 9.20% 9.20% 9.10% 9.08%	11-Jun-24 27-Oct-23 9-Nov-23 9-Nov-26 10-Nov-26 16-Nov-23 23-Nov-23	15.00 50.00 25.00 25.00 5.00 5.00 15.00 40.00	[ICRA]AA+ (Stable)



INE121A08OC8	Sub debt	15-Jun-17	8.80%	15-Jun-27	20.00	[ICRA]AA+ (Stable)
INE121A08OC8	Sub debt	15-Jun-17	8.80%	15-Jun-27	10.00	[ICRA]AA+ (Stable)
NE121A08OC8	Sub debt	15-Jun-17	8.80%	15-Jun-27	50.00	[ICRA]AA+ (Stable)
NE121A08OD6	Sub debt	20-Jun-17	8.78%	18-Jun-27	50.00	[ICRA]AA+ (Stable)
NE121A08OE4	Sub debt	28-Jun-17	8.80%	28-Jun-27	75.00	[ICRA]AA+ (Stable)
NE121A08OF1	Sub debt	30-Aug-17	8.53%	30-Aug-27	150.00	[ICRA]AA+ (Stable)
NE121A08OR6	Sub debt	04-Oct-21	7.90%	06-Oct-31	200.00	[ICRA]AA+ (Stable)
NE121A08OS4	Sub debt	28-Feb-22	8.10%	27-Feb-31	150.00	[ICRA]AA+ (Stable)
NE121A08OZ9	Sub debt	06-Dec-22	8.65%	06-Dec-32	290.00	[ICRA]AA+ (Stable)
Jnutilised	Sub debt	NA	NA	NA	860.00	[ICRA]AA+ (Stable)
NE121A08MZ3	PDI	18-Oct-13	12.60%	23-Oct-23	24.50	[ICRA]AA (Stable)
NE121A08NB2	PDI	25-Oct-13	12.90%	30-Oct-23	50.00	[ICRA]AA (Stable)
NE121A08NC0	PDI	4-Dec-13	12.60%	24-Dec-23	12.00	[ICRA]AA (Stable)
NE121A08ND8	PDI	26-Dec-13	12.50%	27-Dec-23	65.00	[ICRA]AA (Stable)
NE121A08NE6	PDI	27-Dec-13	12.50%	27-Dec-23	26.10	[ICRA]AA (Stable)
NE121A08NF3	PDI	20-Jan-14	12.60%	23-Jan-24	5.00	[ICRA]AA (Stable)
NE121A08NJ5	PDI	20-Feb-14	12.90%	25-Feb-24	25.00	[ICRA]AA (Stable)
NE121A08NT4	PDI	9-Jul-14	12.90%	9-Jul-24	17.40	[ICRA]AA (Stable)
NE121A08OJ3	PDI	29-Mar-19	10.83%	29-Mar-29	56.00	[ICRA]AA (Stable)
NE121A08OI5	PDI	12-Feb-19	10.88%	12-Feb-29	250.00	[ICRA]AA (Stable)
NE121A08OK1	PDI	13-Dec-19	10.75%	13-Dec-29	50.00	[ICRA]AA (Stable)
NE121A08OL9	PDI	3-Nov-20	9.30%	04-Nov-30	45.00	[ICRA]AA (Stable)
NE121A08OM7	PDI	08-Mar-21	9.25%	10-Mar-31	100.00	[ICRA]AA (Stable)
NE121A08ON5	PDI	25-May-21	9.20%	26-May-31	100.00	[ICRA]AA (Stable)
NE121A08OO3	PDI	30-Jun-21	9.05%	01-Jul-31	40.00	[ICRA]AA (Stable)
NE121A08OQ8	PDI	06-Sep-21	8.98%	08-Sep-31	30.00	[ICRA]AA (Stable)
NE121A08OT2	PDI	07-Mar-22	9.10%	08-Mar-32	25.00	[ICRA]AA (Stable)
NE121A08OU0	PDI	30-May-22	9.20%	31-May-32	45.00	[ICRA]AA (Stable)
NE121A08OV8	PDI	23-Aug-22	9.15%	24-Aug-32	60.00	[ICRA]AA (Stable)
NE121A08OW6	PDI	27-Sep-22	9.15%	28-Sep-32	24.00	[ICRA]AA (Stable)
NE121A08OX4	PDI	28-Oct-22	9.15%	29-Oct-32	21.00	[ICRA]AA (Stable)
NE121A08OY2	PDI	30-Nov-22	9.15%	01-Dec-32	20.00	[ICRA]AA (Stable)
NE121A08PA9	PDI	12-Jan-23	9.15%	13-Jan-33	20.00	[ICRA]AA (Stable)
NE121A08PB7	PDI	28-Feb-23	9.45%	01-Mar-33	300.00	[ICRA]AA (Stable)
Jnutilised	PDI	NA	NA	NA	565.30	[ICRA]AA (Stable)
Jnutilised	MLD	NA	NA	NA	200.00	PP-MLD[ICRA]AA+ (Stable)

Source: Company

<u>Please click here to view details of lender-wise facilities rated by ICRA</u>

Annexure II: List of entities considered for consolidated analysis: Not applicable

www.icra.in Page | 10



ANALYST CONTACTS

Karthik Srinivasan

+91 22 6114 3444

karthiks@icraindia.com

R Srinivasan

+91 44 4596 4315

r.srinivasan@icraindia.com

Richardson Xavier

+91 9094877278

richardson.xavier@icraindia.com

RELATIONSHIP CONTACT

L Shivakumar

+91 22 6114 3406

shivakumar@icraindia.com

A M Karthik

+91 44 4596 4308

a.karthik@icraindia.com

Shaik Abdul Saleem

+91 44 4596 4325

shaik.saleem@icraindia.com

MEDIA AND PUBLIC RELATIONS CONTACT

Ms. Naznin Prodhani

Tel: +91 124 4545 860

communications@icraindia.com

Helpline for business queries

+91-9354738909 (open Monday to Friday, from 9:30 am to 6 pm)

info@icraindia.com

About ICRA Limited:

ICRA Limited was set up in 1991 by leading financial/investment institutions, commercial banks and financial services companies as an independent and professional investment Information and Credit Rating Agency.

Today, ICRA and its subsidiaries together form the ICRA Group of Companies (Group ICRA). ICRA is a Public Limited Company, with its shares listed on the Bombay Stock Exchange and the National Stock Exchange. The international Credit Rating Agency Moody's Investors Service is ICRA's largest shareholder.

For more information, visit www.icra.in



ICRA Limited



Registered Office

B-710, Statesman House, 148, Barakhamba Road, New Delhi-110001 Tel: +91 11 23357940-45



Branches



© Copyright, 2023 ICRA Limited. All Rights Reserved.

Contents may be used freely with due acknowledgement to ICRA.

ICRA ratings should not be treated as recommendation to buy, sell or hold the rated debt instruments. ICRA ratings are subject to a process of surveillance, which may lead to revision in ratings. An ICRA rating is a symbolic indicator of ICRA's current opinion on the relative capability of the issuer concerned to timely service debts and obligations, with reference to the instrument rated. Please visit our website www.icra.in or contact any ICRA office for the latest information on ICRA ratings outstanding. All information contained herein has been obtained by ICRA from sources believed by it to be accurate and reliable, including the rated issuer. ICRA however has not conducted any audit of the rated issuer or of the information provided by it. While reasonable care has been taken to ensure that the information herein is true, such information is provided 'as is' without any warranty of any kind, and ICRA in particular, makes no representation or warranty, express or implied, as to the accuracy, timeliness or completeness of any such information. Also, ICRA or any of its group companies may have provided services other than rating to the issuer rated. All information contained herein must be construed solely as statements of opinion, and ICRA shall not be liable for any losses incurred by users from any use of this publication or its contents.

ANNEXURE C: CONSENT OF THE DEBENTURE TRUSTEE

[This page has been intentionally left blank]

IDBI Trusteeship Services Ltd.

CIN: U65991MH2001GOI131154



54245/ITSL/OPR/2022-23 Date: 27th March, 2023

Cholamandalam Investment & Finance Company Limited Dare House, 2, N.S.C. Bose Road, Parrys, Chennai - 600001

Dear Sir,

Sub:

PROPOSED PUBLIC ISSUE BY CHOLAMANDALAM INVESTMENT & FINANCE COMPANY LIMITED, ("COMPANY" OR "ISSUER") OF SECURED, REDEEMABLE, NON-CONVERTIBLE DEBENTURES OF FACE VALUE OF ₹1,000 EACH, ("NCDs"), FOR AN AMOUNT UPTO ₹5000 CRORES ("SHELF LIMIT"), HEREINAFTER REFERRED TO AS THE "ISSUE.

We, the undersigned, hereby consent to act as the Debenture Trustee to the Issue pursuant to Regulation 2.2.24 of the Securities and Exchange Board of India (Issue and Listing of Non-Convertible Securities) Regulations, 2021, as amended from time to time and to our name being inserted as the Debenture Trustee to the Issue in the Draft Shelf Prospectus / Shelf Prospectus / Tranche Prospectus(es) to be filed with the National Stock Exchange of India Limited, BSE Limited ("Stock Exchanges") and the Securities and Exchange Board of India ("SEBI") and the Shelf Prospectus / Tranche Prospectus(es) to be filed with the Registrar of Companies, National Capital Territory of Delhi and Haryana ("RoC"), which the Company intends to issue in respect of the Issue of NCDs and also in all related advertisements and communications sent pursuant to the Issue of NCDs.

The following details with respect to us may be disclosed:

Name:

Address:

Mumbai-400001

Tel:

Fax:

E-mail:

Investor Grievance id:

Website: Contact Person:

Contact Person: Compliance Officer: SEBI Registration Number:

Logo:

IDBI Trusteeship Services Limited

Asian Building, Ground Floor, 17, R. Kamani Marg, Ballard Estate,

+91 022 40807073

+91 022 66311776

itsl@idbitrustee.com / jinal@idbitrustee.com

response@idbitrustee.com www.idbitrustee.com

Ms. Jinal Shah

Ms Sneha Jadhav IND000000460



We confirm that we are registered with the SEBI and that such registration is valid as on date of this letter. We enclose a copy of our registration certificate and declaration regarding our registration with SEBI in the required format in Annexure A. We also certify that we have not been prohibited by SEBI to act as an intermediary in capital market issues. We also authorize you to deliver a copy of this letter of consent to the RoC, pursuant to the provisions of Section 26 of the Companies Act, 2013 and other applicable laws or any other regulatory authority as required by law.

We also agree to keep strictly confidential, until such time as the proposed transaction is publicly announced by the company in the form of a press release, (i) the nature and scope of this transaction; and (ii) our knowledge of the proposed transaction of the Company.

We undertake that we shall immediately intimate the Company and the Lead Managers to the Public Issue of any changes in the aforestated details until the listing and trading of the NCDs on the Stock Exchanges. In absence of any such communication from us, the above information should be taken as updated information until the listing and trading of NCD on the Stock Exchange.

The Company hereby agrees and undertakes to comply with the SEBI (Listing Obligations and Disclosure Requirement) Regulation, 2015, SEBI (Issue and Listing of Non-Convertible Securities) Regulation, 2021, SEBI Circular on Uniform Listing Agreement dated October 13th, 2015; SEBI (Debenture Trustees) Regulations, 1993, SEBI Circular bearing ref. no. SEBI/HO/MIRSD/CRADT/CIR/P/2020/230 dated 12th November, 2020 and



Regd. Office: Universal Insurance Building, Ground Floor, Sir P. M. Road, Fort, Mumbai - 400 001.

Tel.: 022-4080 7000 • Fax: 022-6631 1776 • Email: itsl@idbitrustee.com • response@idbitrustee.com

Website: www.idbitrustee.com

IDBI Trusteeship Services Ltd.

CIN: U65991MH2001GOI131154



Companies Act, 2013, as may be amended from time to time and such other applicable provisions as may be applicable from time to time and the Company agree to furnish to Debenture Trustee such information as may be required by Trustee on regular basis

This consent letter is subject to the Due Diligence required to be done by the Debenture Trustee pursuant to SEBI Circular dated 03.11.20 and the company agrees that the issue shall be opened only after the due diligence has been carried by the debenture trustee.

We also confirm that we are not disqualified to be appointed as Debenture Trustee within the meaning of Rule 18(2)(c) of the Companies (Share Capital and Debentures) Rules, 2014.

Sincerely,

For IDBI Trusteeship Services Limited

Authorised Signatory

IDBI Trusteeship Services Ltd.

CIN: U65991MH2001GOI131154



Annexure A

Date: 10th February, 2023

Cholamandalam Investment & Finance Company Limited Dare House, 2, N.S.C. Bose Road, Parrys, Chennai – 600001

Dear Sir/ Madam,

Sub: PROPOSED PUBLIC ISSUE BY CHOLAMANDALAM INVESTMENT & FINANCE COMPANY LIMITED, ("COMPANY" OR "ISSUER") OF SECURED, REDEEMABLE, NON-CONVERTIBLE DEBENTURES OF FACE VALUE OF ₹1,000 EACH, ("NCDs"), FOR AN AMOUNT UPTO ₹500 CRORES ("SHELF LIMIT"), HEREINAFTER REFERRED TO AS THE "ISSUE.

We hereby confirm that as on date the following details in relation to our registration with the Securities and Exchange Board of India as a Debenture Trustee is true and correct:

S. No.	Particulars	Details
1.	Permanent Registration Number	IND000000460
2.	Date of registration/ date of last renewal of registration/ date of application for renewal of registration	14-Feb-2017
3.	Date of expiry of registration	Permanent
4,	Details of any communication from SEBI prohibiting from acting as an intermediary	NA
5.	Details of any pending inquiry/ investigation being conducted by SEBI	NA
6.	Details of any penalty imposed by SEBI	NA

We shall immediately intimate the Company of any changes, additions or deletions in respect of the matters covered in this certificate till the date when the securities of the Issuer, offered, issued and allotted pursuant to the Issue, are traded on the Stock Exchanges. In the absence of any such communication from us, the above information should be taken as updated information until the listing and trading of the Nonconvertible Debentures on the Stock Exchanges.

Sincerely

For IDBI Trusteeship Services Limited

Authorised Signatory

Regd. Office: Universal Insurance Building, Ground Floor, Sir P. M. Road, Fort, Mumbai - 400 001.

Tel.: 022-4080 7000 • Fax: 022-6631 1776 • Email: itsl@idbitrustee.com • response@idbitrustee.com

Website: www.idbitrustee.com

accececececece *Jananananananananananana*

भारतीय प्रतिभूति और विनिमय बोर्ड

SECURITIES AND EXCHANGE BOARD OF INDIA

(डिबेंचर न्यासी) विनियम, 1993

(DEBENTURE TRUSTEE) REGULATIONS, 1993

E 25 000

(विनियम 8)

(Regulation 8)

रजिस्ट्रीकरण प्रमाणपत्र CERTIFICATE OF REGISTRATION

- 1) बोर्ड, भारतीय प्रतिभृति और विनिमय बोर्ड अधिनियम, 1992 के अधीन डिबेंचर न्यासी के लिए बनाए गए नियमों और विनियमों के साथ पठित उस अधिनियम की धारा-12 की उपधारा (1) द्वारा प्रदत्त शिक्तयों का प्रयोग करते हुए,
- 1) In exercise of the powers conferred by sub-section (1) of section 12 of the Securities and Exchange Board of India

 Act, 1992, read with the rules and regulations made thereunder for the debenture trustee the Board hereby grants a

 certificate of registration to

IDBI TRUSTEESHIP SERVICES LIMITED ASIAN BUILDING, GROUND FLOOR 17, R. KAMANI MARG BALLARD ESTATE MUMBAI-400 001

कों नियमों में, शर्तों के अधीन रहते हुए और विनियमों के अनुसार डिवेंचर न्यासी के रूप में रजिस्ट्रीकरण का प्रमाणपत्र इसके द्वारा प्रदान करता है। as a debenture trustee subject to the conditions in the rules and in accordance with the regulations.

- 2) डिवेंचर न्यासी के लिए रजिस्ट्रीकरण कूट
- 2) Registration Code for the debenture trustee is

IND000000460

- 3) जब तक नवीकृत न किया जाए, रजिस्ट्रीकरण का प्रमाणपत्र
- 3) Unless renewed, the certificate of registration is valid from

तक विधिमान्य है।

This certificate of registration shall be valid unless it is suspended or cancelled by the board

स्थान Place : MUMBAI

भारतीय प्रतिभूति और विनिमय बोर्ड के लिए और उसकी ओर से

के लिए और उसकी और से By order

For and on behalf of Securities and Exchange Board of India

MEDHASONPAROTE

प्राधिकृत हस्ताक्षरकर्ता Authorised Signatory

तारीख Date :

FEBRUARY14, 2017