



SAMHI HOTELS LIMITED

CORPORATE IDENTIFICATION NUMBER: U55101DL2010PLC211816

REGISTERE	D OFFICE	CORPORA	TE OFFICE	CONTACT PERSON		EPHONE E-MAIL	WEBSITE
Caspia Hotels Delhi, District Centre		14 th floor, E	Building 10C,	Sanjay Jain,	Tel:		www.samhi.co.in
Crossing, Opposite Galaxy Toyota,			Phase II,	Senior Director -	+91 124 49	10 100	
Outer Ring Road, Haider Pur,			002, Haryana,	Corporate Affairs,	E-mail:		
Shalimar Bagh, New Delhi 110 088,		India	•• - , 1101 J 0110,	Company Secretary and		a (a) samhi.co.in	
India		manu		Compliance Officer	compnunce		
DETAILS OF THE OFFER							
Tuno	Type Fresh Issue Offer for Total Offer size Eligibility and share reservation among QIBs, NIIs and RIIs						De Nile and Dile
туре	size	Sale size	Total Offer sh		are reservat	ion among Qi	DS, MIIS and KIIS
Fresh Issue and	[•] Equity	Up to	[●] Equi	ty The Offer is being n	ade pursuan	t to Regulation	6(2) of the Securities
Offer for Sale Shares		13,500,000	Shares				oital and Disclosure
aggregating up		Equity	aggregating to				ded ("SEBI ICDR
to ₹ 12,000		Shares	[•] million				requirements under
million		aggregating					f the SEBI ICDR
		to ₹ [•]					latory and Statutory
		million					e 500. For details in
							and RIIs, see 'Offer
				Structure' beginnin			
DETAILS OF THE OFFER FOR SALE							
Name of Selling	Shareholder	Ту		Number of Equity offered (up to) (in ₹			Average Cost of er Equity Share [*] (in
Blue Chandra Pte. Ltd.				Up to 8,428,510 Equ	ity Shares	N)	
Blue Chandra Ple. Ltd.		Selling Shareh	older	aggregating to ₹ [•] mil			127.01
Goldman Sachs Investments Holdings				Up to 4,931,490 Equ			
•		Selling Shareh	older	aggregating to ₹ [•] mil	•		208.81
(Asia) Limited GTI Capital Alpha Pvt Ltd				Up to 140,000 Equi			
1 1		Selling Shareh		aggregating to ₹ [•] mil	lion		127.94
* As certified by Nar	* As certified by Nangia & Co. LLP, Chartered Accountants, pursuant to their certificate dated September 5, 2023.						
	RISKS IN RELATION TO THE FIRST OFFER						
This hains the first a		Change of a	C	ra has haan na farmal m		Carrier Change	

This being the first public issue of Equity Shares of our Company, there has been no formal market for the Equity Shares. The face value of the Equity Shares is $\gtrless1$ and the Floor Price and Cap Price are $[\bullet]$ times and $[\bullet]$ times the face value of the Equity Shares, respectively. The Offer Price and the Price Band, each as determined by our Company, Blue Chandra Pte. Ltd. and Goldman Sachs Investments Holdings (Asia) Limited, in consultation with the BRLMs, in accordance with the SEBI ICDR Regulations, and as stated in "*Basis for Offer Price*" beginning on page 137, should not be considered to be indicative of the market price of the Equity Shares after the Equity Shares are listed. No assurance can be given regarding an active and/or sustained trading in the Equity Shares or regarding the price at which the Equity Shares will be traded after listing.

GENERAL RISK

Investments in equity and equity-related securities involve a degree of risk and investors should not invest any funds in the Offer unless they can afford to take the risk of losing their entire investment. Investors are advised to read the risk factors carefully before taking an investment decision in the Offer. For taking an investment decision, investors must rely on their own examination of our Company and the Offer including the risks involved. The Equity Shares offered in the Offer have not been recommended or approved by the Securities and Exchange Board of India ("SEBI"), nor does the SEBI guarantee the accuracy or adequacy of the contents of this Red Herring Prospectus. Specific attention of the investors is invited to "*Risk Factors*" beginning on page 32.

ISSUER'S AND SELLING SHAREHOLDERS' ABSOLUTE RESPONSIBILITY

Our Company, having made all reasonable inquiries, accepts responsibility for and confirms that this Red Herring Prospectus contains all information with regard to our Company and the Offer, which is material in the context of the Offer, that the information contained in this Red Herring Prospectus is true and correct in all material aspects and is not misleading in any material respect, that the opinions and intentions expressed herein are honestly held and that there are no other facts, the omission of which makes this Red Herring Prospectus as a whole or any of such information or the expression of any such opinions or intentions, misleading in any material respect. Each of the Selling Shareholders, severally and not jointly, accepts responsibility for and confirms that only such statements confirmed or undertaken by such Selling Shareholders in this Red Herring Prospectus to the extent such statements pertain to such Selling Shareholder and/or its respective portion of the Offered Shares and assumes responsibility that such statements are true and correct in all material respects and are not misleading in any material respect. No Selling Shareholder assumes any responsibility for any other statements, including without limitation, any and all of the statements made by or in relation to the Company, or our business or the other Selling Shareholders or any other person(s) in this Red Herring Prospectus.

LISTING

The Equity Shares offered through this Red Herring Prospectus are proposed to be listed on the Stock Exchanges, being BSE Limited ("**BSE**") and National Stock Exchange of India Limited ("**NSE**"). For the purposes of the Offer, BSE is the Designated Stock Exchange. **DETAILS OF BOOK RUNNING LEAD MANAGERS**

		JM Financial Limit	ed	Contact person - Prach Dhuree	nee Tel - + 91 22 6630 30 Email - samhi.hotels	
kotak*	Kotak Mah	indra Capital Comj	pany Limited	Contact person - Ganesh Ra	tine Tel - +91 22 4336 00 Email- samhi.ipo@k	00 otak.com
		DETAILS	OF REGIST	RAR TO THE OFFER		
KFin Technologies I (Formerly KFin Tech Private Limited	nologies	Contact person Krishi			+91 40 6716 2222; hihotels.ipo@kfintech.co	m
BID/OFFER PERIOD						
Anchor Investor Bid	ding Date	September 13, 2023	Bid/Offer opens on	September 14, 2023	Bid/Offer closes on [#]	September 18, 2023

[#] UPI mandate end time and date shall be at 5:00 pm on the Bid/Offer Closing Date.



SAMHI HOTELS LIMITED

Our Company was incorporated as "SAMHI Hotels Private Limited" on December 28, 2010, as a private limited company under the Companies Act, 1956, at New Delhi, with a certificate of incorporation granted by the Registrar of Companies, National Capital Territory of Delhi and Haryana. On the conversion of our Company to a public limited company pursuant to a resolution passed by our shareholders on August 2, 2019, our name was changed to "SAMHI Hotels Limited" and a fresh certificate of incorporation was issued by the Registrar of Companies, National Capital Territory of Delhi and Haryana on August 16, 2019. For details of the change in the registered office of our Company, see "History and Certain Corporate Matters" beginning on page 225

Corporate Identity Number: U55101DL2010PLC211816

Registered Office: Caspia Hotels Delhi, District Centre Crossing, Opposite Galaxy Toyota, Outer Ring Road, Haider Pur, Shalimar Bagh, New Delhi 110 088, India; Tel: +91 11 3981 3500

Corporate Office: 14th floor, Building 10C, Cyber City, Phase II, Gurugram 122 002, Haryana, India; Tel: +91 124 4910 100 Contact Person: Sanjay Jain, Senior Director - Corporate Affairs, Company Secretary and Compliance Officer; Tel: +91 (124) 4910 100

E-mail: compliance@samhi.co.in; Website: www.samhi.co.in OUR COMPANY DOES NOT HAVE AN IDENTIFIABLE PROMOTER

INITIAL PUBLIC OFFERING OF [•] EQUITY SHARES OF FACE VALUE OF ₹ 1 EACH ("EQUITY SHARES") OF SAMHI HOTELS LIMITED ("COMPANY" OR THE "ISSUER") FOR CASH AT A PRICE OF ₹ [•] PER EQUITY SHARE (INCLUDING A SHARE PREMIUM OF ₹ |•] PER EQUITY SHARE) (THE "OFFER PRICE") AGGREGATING TO ₹ |•] MILLION (THE "OFFER") COMPRISING A FRESH ISSUE OF [•] EQUITY SHARES AGGREGATING UP TO ₹ 12,000 MILLION ("FRESH ISSUE") AND AN OFFER FOR SALE OF UP TO 13,500,000 EQUITY SHARES (THE "OFFERED SHARES") AGGREGATING TO ₹ |•] MILLION (THE "OFFER FOR SALE"), COMPRISING AN OFFER FOR SALE OF UP TO 8,425,10 EQUITY SHARES AGGREGATING TO ₹ |•] MILLION BY BLUE CHANDRA PTE. LTD., UP TO 4,491,490 EQUITY SHARES AGGREGATING TO ₹ |•] MILLION BY GOLDMAN SACHS INVESTMENTS HOLDINGS (ASIA) LIMITED AND UP TO 140,000 EQUITY SHARES AGGREGATING TO ₹ |•] MILLION BY GTI APITAL ALPHA PVT LTD (COLLECTIVELY REFERRED TO AS THE "SELLING SHAREHOLDERS"). THE OFFER SHALL CONSTITUTE [•]% OF THE POST-OFFER PAID UP EQUITY SHARE CAPITAL OF OUR COMPANY.

THE PRICE BAND AND MINIMUM BID LOT WILL BE DECIDED BY OUR COMPANY, BLUE CHANDRA PTE. LTD. AND GOLDMAN SACHS INVESTMENTS HOLDINGS (ASIA) LIMITED, IN CONSULTATION WITH THE BOOK RUNNING LEAD MANAGERS, AND WILL BE ADVERTISED IN ALL EDITIONS OF FINANCIAL EXPRESS (A WIDELY CIRCULATED ENGLISH NATIONAL NEWSPAPER) AND ALL EDITIONS OF JANSATTA (A WIDELY CIRCULATED HINDI NATIONAL NEWSPAPER, HINDI ALSO BEING THE REGIONAL LANGUAGE OF NEW DELHI, WHERE OUR REGISTERED OFFICE IS SITUATED) AT LEAST TWO WORKING DAYS PRIOR TO THE BID/OFFER OPENING DATE AND SHALL BE MADE AVAILABLE TO THE BSE LIMITED ("SSE" AND TOGETHER WITH BSE, THE "STOCK EXCHANGES") FOR UPLOADING ON THEIR RESPECTIVE WEBSITES IN ACCORDANCE WITH THE SECURITIES AND EXCHANGE BOARD OF INDIA (ISSUE OF CAPITAL AND DISCLOSURE REQUIREMENTS) REGULATIONS, 2018, AS AMENDED (THE "SEBI ICDR REGULATIONS")

THE FACE VALUE OF THE EQUITY SHARES IS ₹ 1 EACH AND THE OFFER PRICE IS [●] TIMES THE FACE VALUE OF THE EQUITY SHARES

In case of a revision in the Price Band, the Bid/Offer Period will be extended for at least three additional Working Days after such revision of the Price Band subject to the Bid/Offer Period not exceeding 10 Working Days. In cases of force majeure, banking strike or similar circumstances, our Company, Blue Chandra Pte. Ltd. and Goldman Sachs Investments Holdings (Asia) Limited may, in consultation with the BRLMs, for reasons to be recorded in writing, extend the Bid/Offer Period for a minimum of three Working Days, subject to the Bid/Offer Period not exceeding 10 Working Days. Any revision in the Price Band and the revised Bid/Offer Period, if applicable, will be widely disseminated by notification to the Stock Exchanges, by issuing a press release, and also by indicating the change on the websites of the Book Running Lead Managers ("BRLMs") and at the terminals of the other members of the Syndicate.

The Offer is being made in terms of Rule 19(2)(b) of the Securities Contracts (Regulation) Rules, 1957, as amended, (the "SCRR") read with Regulation 31 of the SEBI ICDR Regulations, and the Offer constitutes [•]% of the post-Offer paid-up equity share capital of our Company. The Offer is being made through the Book Building Process, in compliance with Regulation 6(2) of the SEBI ICDR Regulations, where at least 75% of the Offer will be Allotted on a proportionate basis to Qualified Institutional Buyers ("QIBs") (the "QIB Portion"), provided that our Company, Blue Chandra Pte. Ltd. and Goldman Sachs Investments Holdings (Asia) Limited in consultation with the BRLMs, may allocate up to 60% of the QIB Portion to Anchor Investors, on a discretionary basis (the "Anchor Investor Portion"), of which one-third shall be reserved for domestic Mutual Funds, subject to valid Bids being received from domestic Mutual Funds at or above the price at which Equity Shares are allocated to Anchor Investors. Further, 5% of the QIB Portion (excluding the Anchor Investor Portion) shall be available for allocation on a proportionate basis to Mutual Funds Mutual Funds at or above the price at which Equity Shares are allocated to Anchor Investors. Further, 5% of the QIB Portion (excluding the Anchor Investor Portion) shall be available for allocation on a proportionate basis to Mutual Funds, solid to a proportion of the QIB Portion (excluding the Anchor Investors), including Mutual Funds, subject to valid Bids being received at or above the Offer Price. If at least 75% of the Offer cannot be Allotted to QIBs, then the entire application money will be refunded for thwith. Further, not more than 15% of the Offer shall be available for allocation to Non-Institutional Investors ("NIIs"), of which (a) one-third portion shall be reserved for applicants with application size of more than ₹200,000 and up to ₹1,000,000; and (b) two-thirds portion shall be reserved for applicants with application size of more than ₹200,000 and up to ₹1,000,000; and (b) two-thirds portion shall be reserved for applicants with application size of more than ₹200,000 and up to ₹1,000,000; and (b) two-thirds portion shall be reserved for applicants with application size of more than 10% of the Offer allocation to Retail Individual Investors ("NIIs"), in accordance with the SEBI ICDR Regulations, subject to valid Bids being received at or above the Offer Price, and not more than 10% of the mandatorily participate in this Offer through the Application Supported by Blocked Amount ("ASBA") process and shall provide details of their respective bank account (including UPI ID (defined hereinafter) in case of UPI Bidders (details or details) in the SCBS or under the UPI Mechanism, to participate in the Offer. Anchor Investors are not permitted to participate in the Anchor Investor Portion through the ASBA more details) in the SCBS or under the UPI Mechanism, to participate in the Offer. Anchor Investors are not permitted to participate in the Anchor Investor Portion through the ASBA more details) and the restrict at the other sub-categore and participate in the Offer. Anchor Investors are not permitted process. For details, specific attention is invited to "Offer Procedure" beginning on page 519.

RISKS IN RELATION TO THE FIRST OFFER

This being the first public issue of the Equity Shares, there has been no formal market for the Equity Shares. The face value of the Equity Shares is ₹1 and the Floor Price and Cap Price are [•] times and [•] times the face value of the Equity Shares, respectively. The Offer Price and the Price Band, each as decided by our Company, Blue Chandra Pte. Ltd. and Goldman Sachs Investments Holdings (Asia) Limited, in consultation with the BRLMs, in accordance with the SEBI ICDR Regulations, and as stated in "Basis for Offer Price" beginning on page 137, should not be considered to be indicative of the market price of the Equity Shares are listed. No assurance can be given regarding an active and/or sustained trading in the Equity Shares or regarding the price at which the Equity Shares will be traded after listing

GENERAL RISKS Investments in equity and equity-related securities involve a degree of risk and investors should not invest any funds in this Offer unless they can afford to take the risk of losing their investment. Investors are advised to read the Risk Factors carefully before taking an investment decision in this Offer. For taking an investment decision, investors must rely on their own examination of our Company and the Offer, including the risks involved. The Equity Shares have not been recommended or approved by the Securities and Exchange Board of India ("SEBI"), nor does SEBI guarantee the accuracy or adequacy of the contents of this Red Herring Prospectus. Specific attention of the investors is invited to "Risk Factors" beginning on page 32

ISSUER'S AND SELLING SHAREHOLDERS' ABSOLUTE RESPONSIBILITY

Our Company, having made all reasonable inquiries, accepts responsibility for and confirms that this Red Herring Prospectus contains all information with regard to our Company and the Offer, which is material in the context of the Offer. that the information contained in this Red Herring Prospectus is true and correct in all material aspects and is not misleading in any material respect, that the opinions and intentions expressed herein are honestly held and that there are no other facts, the omission of which makes this Red Herring Prospectus as a whole or any of such information or the expression of any such opinions or intentions, misleading in any material respect. Further, each of the Selling Shareholders. severally and not jointly, accepts responsibility for and confirms that only such statements confirmed or undertaken by such Selling Shareholders in this Red Herring Prospectus to the extent such statements pertain to such Selling Shareholder and/or its respective portion of the Offered Shares and assumes responsibility that such statements are true and correct in all material respects and are not misleading in any material respect. No Selling Shareholder assumes any responsibility for any other statements, including without limitation, any and all of the statements made by or in relation to the Company, or our business or the other Selling Shareholders or any other person(s) in this Red Herring Prospectus

LISTING

The Equity Shares offered through this Red Herring Prospectus are proposed to be listed on the Stock Exchanges. Our Company has received in-principle approvals from the BSE and the NSE for the listing of the Equity Shares pursuant to letters dated May 11, 2023 and May 12, 2023, respectively. For the purpose of this Offer, BSE is the Designated Stock Exchange. A signed copy of this Red Herring Prospectus and the Prospectus shall be filed with the RoC in accordance with Section 26(4) of the Companies Act, 2013. For details of the material contracts and documents available for inspection from the date of this Red Herring Prospectus up to the Bid/ Offer Closing Date, see "Material Contracts and Documents for Inspection" beginning on page 552

	REGISTRAR TO THE OFFER		
	Co kota	nt Banking	KEINTECH
JM Financial Limited 7 th Floor, Cnergy, Appasaheb Marathe Marg Prabhadevi, Mumbai 400 025 Maharashtra, India Telephone: + 91 22 6630 3030 E-mail: samhi.hotels@jmfl.com Investor Grievance E-mail: grievance.ibd@jmfl.com Website: www.jmfl.com Contact person: Prachee Dhurce SEBI Registration: INM000010361	Kotak Mahindra Capital Company Li 1 st Floor, 27 BKC, Plot No. C – 27 "G" Block, Bandra Kurla Complex Bandra (East), Mumbai 400 051 Maharashtra, India Telephone: +91 22 4336 0000 E-mail: samhi.ipo@kotak.com Investor Grievance E-mail: kmccredre: Website: https://investmentbank.kotak.cc Contact Person: Ganesh Rane SEBI Registration No.: INM00000870-	ssal@kotak.com om/	KFin Technologies Limited (formerly known as KFin Technologies Private Limited) Selenium, Tower-B Plot No. 31 & 32, Financial District Nanakramguda, Serilingampally Hyderabad, Rangareddi 500 032 Telangana, India Telephone: +91 40 6716 2222 E-mail: samhihotels.ipo@kfintech.com Website: www.kfintech.com Investor Grievance E-mail: cinward.ris@kfintech.com Contact Person: M. Murali Krishna
			SEBI Registration No.: INR000000221
		FER PERIOD	
BID/OFFER OPENS ON	THURSDAY, SEPTEMBER 14, 2023	BID/ OFFER CLOSES ON [#]	MONDAY, SEPTEMBER 18, 2023
# UPI mandate end time and date shall be at 5:00 pm on the	he Bid/Offer Closing Date, i.e. September 18, 2023.		

TABLE OF CONTENTS

SECTION I – GENERAL	1
DEFINITIONS AND ABBREVIATIONS	
CERTAIN CONVENTIONS, USE OF FINANCIAL INFORMATION AND	
MARKET DATA AND CURRENCY OF PRESENTATION	
FORWARD-LOOKING STATEMENTS	
SUMMARY OF THIS RED HERRING PROSPECTUS	
SECTION II – RISK FACTORS	
SECTION III – INTRODUCTION	79
THE OFFER	
SUMMARY FINANCIAL INFORMATION	
GENERAL INFORMATION	
CAPITAL STRUCTURE	
OBJECTS OF THE OFFER	
BASIS FOR OFFER PRICE	
STATEMENT OF POSSIBLE SPECIAL TAX BENEFITS	
SECTION IV- ABOUT OUR COMPANY	
INDUSTRY OVERVIEW	
OUR BUSINESS	
KEY REGULATIONS AND POLICIES IN INDIA	
HISTORY AND CERTAIN CORPORATE MATTERS	
OUR MANAGEMENT	
OUR PRINCIPAL SHAREHOLDERS	
DIVIDEND POLICY	
SECTION V - FINANCIAL INFORMATION	
FINANCIAL STATEMENTS	
PRO FORMA CONDENSED FINANCIAL INFORMATION	
OTHER FINANCIAL INFORMATION	
MANAGEMENT'S DISCUSSION AND ANALYSIS OF FINANCIAL	
CONDITION AND RESULTS OF OPERATIONS	
CAPITALISATION STATEMENT	
FINANCIAL INDEBTEDNESS	
SECTION VI – LEGAL AND OTHER INFORMATION	
OUTSTANDING LITIGATION AND MATERIAL DEVELOPMENTS	
GOVERNMENT AND OTHER APPROVALS	
OUR GROUP COMPANY	
OTHER REGULATORY AND STATUTORY DISCLOSURES	
SECTION VII – OFFER RELATED INFORMATION	510
TERMS OF THE OFFER	
OFFER STRUCTURE	
OFFER PROCEDURE	
RESTRICTIONS ON FOREIGN OWNERSHIP OF INDIAN SECURITIES	
SECTION VIII - MAIN PROVISIONS OF THE ARTICLES OF ASSOCIATION	539
SECTION IX – OTHER INFORMATION	
MATERIAL CONTRACTS AND DOCUMENTS FOR INSPECTION	
DECLARATION	

SECTION I – GENERAL

DEFINITIONS AND ABBREVIATIONS

Unless the context otherwise indicates or implies, the following terms and abbreviations have the following meanings in this Red Herring Prospectus, and references to any statutes, legislations, rules, guidelines, regulations, circulars, notifications, clarifications, directions, or policies shall include any amendments, clarifications, modifications, replacements or re-enactments thereto, from time to time. In case of any inconsistency between the definitions given below and the definitions contained in the General Information Document (as defined below), the definitions given below shall prevail.

Unless the context otherwise indicates, all references to "the Company", and "our Company", are references to SAMHI Hotels Limited, a public limited company incorporated in India under the Companies Act, 1956 with its registered office at Caspia Hotels Delhi, District Centre, Crossing Opposite Galaxy Toyota Outer Ring Road, Haider Pur, Shalimar Bagh, Delhi 110 088, India. Furthermore, unless the context otherwise indicates, all references to the terms "we", "us" and "our" are to our Company and our Subsidiaries (as defined below) on a consolidated basis.

The words and expressions used in this Red Herring Prospectus but not defined herein, shall have, to the extent applicable, the meanings ascribed to such terms under the Companies Act, the SEBI ICDR Regulations, the SCRA, the Depositories Act or the rules and regulations made thereunder, as applicable. Notwithstanding the foregoing, the terms used in "Industry Overview", "Key Regulations and Policies", "Statement of Possible Special Tax Benefits", "Financial Information", "Outstanding Litigation and Material Developments" and "Main Provisions of Articles of Association" beginning on pages 166, 220, 147, 267, 482 and 539, respectively, shall have the meaning ascribed to them in the relevant section.

Term	Description
Acknowledgment Slip	The slip or document issued by the respective Designated Intermediary(ies) to a Bidder as proof of registration of the Bid cum Application Form
Allotment Advice	The note or advice or intimation of Allotment, sent to each successful Bidder who has been or is to be Allotted the Equity Shares after approval of the Basis of Allotment by the Designated Stock Exchange
Allotted/Allotment/Allot	Unless the context otherwise requires, allotment of Equity Shares pursuant to the Fresh Issue and transfer of the Offered Shares by the Selling Shareholders pursuant to the Offer for Sale to successful Bidders
Allottee	A successful Bidder to whom the Equity Shares are Allotted
Anchor Investor	A QIB, who applies under the Anchor Investor Portion in accordance with the requirements specified in the SEBI ICDR Regulations and the Red Herring Prospectus and who has Bid for an amount of at least ₹100 million
Anchor Investor Allocation Price	The price at which Equity Shares will be allocated to Anchor Investors according to the terms of the Red Herring Prospectus and the Prospectus, which will be decided by our Company, Blue Chandra and GSA, in consultation with the BRLMs
Anchor Investor Bidding Date	The date one Working Day prior to the Bid/Offer Opening Date, on which Bids by Anchor Investors shall be submitted and allocation to the Anchor Investors shall be completed, being September 13, 2023
Anchor Investor Offer Price	The final price at which Equity Shares will be Allotted to Anchor Investors in terms of the Red Herring Prospectus and the Prospectus, which will be a price equal to or higher than the Offer Price but not higher than the Cap Price
Anchor Investor Portion	Up to 60% of the QIB Portion which may be allocated by our Company, Blue Chandra and GSA, in consultation with the BRLMs, to Anchor Investors, on a discretionary basis in accordance with the SEBI ICDR Regulations. One-third of the Anchor Investor Portion is reserved for domestic Mutual Funds, subject to valid Bids being received from domestic Mutual Funds at or above the Anchor Investor Allocation Price
Application Supported by Blocked Amount/ ASBA	The application (whether physical or electronic) by a Bidder (other than Anchor Investors) to make a Bid authorizing the relevant SCSB to block the Bid Amount

Offer Related Terms

in the relevant ASBA Account and will include amounts blocked by SG upon acceptance of UPI Mandate Request made by the UPI Bidders ASBA Account A bank account maintained with an SCSB by an ASBA Bidder and specifi the ASBA Form submitted by ASBA Bidders for blocking the Bid Am mentioned in the relevant ASBA Form and includes a bank account maintain by a UPI Bidder Bidding through the UPI Mechanism ASBA Form An application form, whether physical or electronic, used by ASBA Bidders for blocking the Bidding through the ASBA forms ASBA Form An application form, whether physical or electronic, used by ASBA Bit bidding through the ASBA process, which will be considered as the applic for Allotment in terms of the Red Herring Prospectus and the Prospectus Banker(s) to the Offer Collectively, the Escrow Bank(s), Refund Bank(s), Public Offer Acc Bank(s) and the Sponsor Bank(s) Basis of Allotment The basis on which the Equity Shares will be Allotted to successful Bidders to the Offer, described in "Offer Procedure" on page 519 Bid An indication to make an offer during the Bid/Offer Period by a Bidder (than an Anchor Investor), or on the Anchor Investor Bidding Date by an Ar Investor, pursuant to submission of a Bid cum Application Form, to subscrib or purchase our Equity Shares at a price within the Price Band, includin revisions and modifications thereto, to the extent permissible under SEBI Individual Investors Bidding at the Cut-off Price, the Price Multiplies of the Bid as indicated in the Bid cum Application Form payable by the Bidder or as blocked in the ASBA Account of the Bidder, a case may be, upon submission of the Bid in the Offer Bid Amount The	ied in nount tained a Bid dders cation count under (other nchor
ASBA AccountA bank account maintained with an SCSB by an ASBA Bidder and specifi the ASBA Form submitted by ASBA Bidders for blocking the Bid Am mentioned in the relevant ASBA Form and includes a bank account mainta by a UPI Bidder Bidding through the UPI MechanismASBA FormAn application form, whether physical or electronic, used by ASBA Bid bidding through the ASBA Process, which will be considered as the applic for Allotment in terms of the Red Herring Prospectus and the Prospectus Banker(s) to the OfferBanker(s) to the OfferCollectively, the Escrow Bank(s), Refund Bank(s), Public Offer Acc Bank(s) and the Sponsor Bank(s)Basis of AllotmentThe basis on which the Equity Shares will be Allotted to successful Bidders or the Offer, described in "Offer Procedure" on page 519BidAn indication to make an offer during the Bid/Offer Period by a Bidder (than an Anchor Investor), or on the Anchor Investor Bidding Date by an Ar Investor, pursuant to submission of a Bid cum Application Form, to subscrib or purchase our Equity Shares at a price within the Price Band, includin revisions and in terms of the Red Herring Prospectus and the Bid Application Form. The term 'Bidding' shall be construed accordinglyBid AmountThe highest value of the Bids as indicated in the Bid cum Application Form payable by the Bidder or as blocked in the ASBA Account of the Bidder, a case may be, upon submission of the Bid in the OfferBid cum Application FormThe ASBA Form or Anchor Investor Application Form, as the context requi Bid/Offer Closing DateBid cum Application FormThe basis on which he Bid cum Application Form the ASBA Form or Anchor Investor Application Form, as the context requi Bid/Offer Closing DateBid cum Application FormThe	nount tained a Bid idders cation count under (other nchor
the ASBA Form submitted by ASBA Bidders for blocking the Bid Ammentioned in the relevant ASBA Form and includes a bank account maint by a UPI Bidder linked to a UPI ID, which will be blocked in relation to a by a UPI Bidder Bidding through the UPI Mechanism ASBA Form An application form, whether physical or electronic, used by ASBA Bid bidding through the ASBA process, which will be considered as the applic. for Allotment in terms of the Red Herring Prospectus and the Prospectus Banker(s) to the Offer Collectively, the Escrow Bank(s), Refund Bank(s), Public Offer Acc Bank(s) and the Sponsor Bank(s) Basis of Allotment The basis on which the Equity Shares will be Allotted to successful Bidders to the Offer, described in "Offer Procedure" on page 519 Bid An indication to make an offer during the Bid/Offer Period by a Bidder (than an Anchor Investor), or on the Anchor Investor Bidding Date by an Ar Investor, pursuant to submission of a Bid cum Application Form, to subscrib or purchase our Equity Shares at a price within the Price Band, includin revisions and modifications thereto, to the extent permissible under SEBI I Regulations Form. The term 'Bidding' shall be construed accordingly Bid Amount The highest value of the Bids as indicated in the Bid cum Application Form payable by the Bidder or as blocked in the ASBA Account of the Bidder, a case may be, upon submission of the Bid in the Offer Bid/Offer Closing Date [•] Equity Shares and in multiples of [•] Equity Shares thereafter Bid/Offer Closing Date Bid Application to any Bids received from the Anchor Investors, the date which the Designated Intermediaries will not accept any Bids, being Septer (a) 2023, which shall be published in all editions of Jansat widely circulated English national daily newspaper, Hindi also being there glanguage of New Delhi, where our Registered Office is located). In case or revisions, the extende Bid/Offer Closing Date will be widely disseminate notification to the Stock Exchanges, by issuing a press release, and als	nount tained a Bid idders cation count under (other nchor
mentioned in the relevant ASBA Form and includes a bank account mainta by a UPI Bidder linked to a UPI ID, which will be blocked in relation to a by a UPI Bidder Bidding through the UPI MechanismASBA FormAn application form, whether physical or electronic, used by ASBA Bid bidding through the ASBA process, which will be considered as the applica for Allotment in terms of the Red Herring Prospectus and the ProspectusBanker(s) to the OfferCollectively, the Escrow Bank(s), Refund Bank(s), Public Offer Acc Bank(s) and the Sponsor Bank(s)Basis of AllotmentThe basis on which the Equity Shares will be Allotted to successful Bidders u the Offer, described in "Offer Procedure" on page 519BidAn indication to make an offer during the Bid/Offer Period by a Bidder (than an Anchor Investor), or on the Anchor Investor Bidding Date by an Ar Investor, pursuant to submission of a Bid cum Application Form, to subscrib or purchase our Equity Shares at a price within the Price Band, includin revisions and modifications thereto, to the extent permissible under SEBI I Regulations and in terms of the Red Herring Prospectus and the Bid Application Form. The term 'Bidding' shall be construed accordinglyBid AmountThe highest value of the Bid as indicated in the Bid cum Application Form payable by the Bidder or as blocked in the ASBA Account of the Bidder, a case may be, upon submission of the Bid in the OfferBid cum Application FormThe case of Retail Individual Investors Application Form payable by the Bidder or as blocked in the ASBA Account of the Bidder, a case may be, upon submission of the Bid in the OfferBid cum Application FormThe case of Retail Individual Investors Application Form the ASBA Form or Anchor Investor Application FormBid cum Appli	tained a Bid dders cation count under (other nchor
by a UPI Bidder linked to a UPI ID, which will be blocked in relation to a by a UPI Bidder Bidding through the UPI MechanismASBA FormAn application form, whether physical or electronic, used by ASBA Bid bidding through the ASBA process, which will be considered as the applic for Allotment in terms of the Red Herring Prospectus and the ProspectusBanker(s) to the OfferCollectively, the Escrow Bank(s), Refund Bank(s), Public Offer Acc Bank(s) and the Sponsor Bank(s)Basis of AllotmentThe basis on which the Equity Shares will be Allotted to successful Bidders t the Offer, described in "Offer Procedure" on page 519BidAn indication to make an offer during the Bid/Offer Period by a Bidder (than an Anchor Investor), or on the Anchor Investor Bidding Date by an Ar Investor, pursuant to submission of a Bid cum Application Form, to subscrite or purchase our Equity Shares at a price within the Price Band, includin revisions and modifications thereto, to the extent permissible under SEBI I Regulations and in terms of the Red Herring Prospectus and the Bid Application Form. The term 'Bidding' shall be construed accordinglyBid AmountThe highest value of the Bids as indicated in the Bid cum Application Form payable by the Bidder or as blocked in the ASBA Account of the Bidder, a case may be, upon submission of the Bid in the OfferBid cum Application FormThe kaSBA Form or Anchor Investors Bidding at the Cut-off Price, the Price multiplied by the number of Equity Shares the context requi Bid/Offer Closing DateBid cum Application FormThe ASBA Form or Anchor Investor Application Form. Stare and in multiples of [•] Equity Shares thereafterBid/Offer Closing DateExcept in relation to any Bids received ffrom the Anchor Investors, the date w	a Bid dders cation count under (other nchor
by a UPI Bidder Bidding through the UPI MechanismASBA FormAn application form, whether physical or electronic, used by ASBA Bic bidding through the ASBA process, which will be considered as the applic for Allotment in terms of the Red Herring Prospectus and the ProspectusBanker(s) to the OfferCollectively, the Escrow Bank(s), Refund Bank(s), Public Offer Acc Bank(s) and the Sponsor Bank(s)Basis of AllotmentThe basis on which the Equity Shares will be Allotted to successful Bidders u the Offer, described in "Offer Procedure" on page 519BidAn indication to make an offer during the Bid/Offer Period by a Bidder (than an Anchor Investor), or on the Anchor Investor Bidding Date by an Ar Investor, pursuant to submission of a Bid cum Application Form, to subscrib or purchase our Equity Shares at a price within the Price Band, includin revisions and modifications thereto, to the extent permissible under SEBI I Regulations and in terms of the Red Herring Prospectus and the Bid Application Form. The term 'Bidding' shall be construed accordinglyBid AmountThe highest value of the Bids as indicated in the Bid cum Application Form payable by the Bidder or as blocked in the ASBA Account of the Bidder, a case may be, upon submission of the Bid in the OfferBid cum Application FormThe ASBA Form or Anchor Investor Application Form, a case Case Retail Individual Investors Application Form, as the context requiBid Lot[•] Equity Shares and in multiples of [•] Equity Shares thereafter Except in relation to any Bids received from the Anchor Investors, the date which the Designated Intermediaries will not accept any Bids, being Septer 18, 2023, which shall be published in all editions of Jansat widely circulated English national daily newspaper, Hindi also being t	idders cation count under (other nchor
ASBA FormAn application form, whether physical or electronic, used by ASBA Bid bidding through the ASBA process, which will be considered as the applic for Allotment in terms of the Red Herring Prospectus and the Prospectus Banker(s) to the OfferBanker(s) to the OfferCollectively, the Escrow Bank(s), Refund Bank(s), Public Offer Acc Bank(s) and the Sponsor Bank(s)Basis of AllotmentThe basis on which the Equity Shares will be Allotted to successful Bidders u the Offer, described in "Offer Procedure" on page 519BidAn indication to make an offer during the Bid/Offer Period by a Bidder (than an Anchor Investor), or on the Anchor Investor Bidding Date by an Ar Investor, pursuant to submission of a Bid cum Application Form, to subscrib or purchase our Equity Shares at a price within the Price Band, includin revisions and modifications thereto, to the extent permissible under SEBI I Regulations and in terms of the Red Herring Prospectus and the Bid Application Form. The term 'Bidding' shall be construed accordinglyBid AmountThe highest value of the Bids as indicated in the Bid cum Application Form payable by the Bidder or as blocked in the ASBA Account of the Bidder, a case may be, upon submission of the Bid in the OfferBid cum Application FormThe ASBA Form or Anchor Investor Application Form Individual Investors and mentioned in the Bid cum Application FormBid Lot[•] Equity Shares and in multiples of [•] Equity Shares thereafter Except in relation to any Bids received from the Anchor Investors, the date 	count under (other nchor
bidding through the ASBA process, which will be considered as the applic for Allotment in terms of the Red Herring Prospectus and the ProspectusBanker(s) to the OfferCollectively, the Escrow Bank(s), Refund Bank(s), Public Offer Acc Bank(s) and the Sponsor Bank(s)Basis of AllotmentThe basis on which the Equity Shares will be Allotted to successful Bidders o the Offer, described in "Offer Procedure" on page 519BidAn indication to make an offer during the Bid/Offer Period by a Bidder (than an Anchor Investor), or on the Anchor Investor Bidding Date by an Ar Investor, pursuant to submission of a Bid cum Application Form, to subscrib or purchase our Equity Shares at a price within the Price Band, includin revisions and modifications thereto, to the extent permissible under SEBI I Regulations and in terms of the Red Herring Prospectus and the Bid Application Form. The term 'Bidding' shall be construed accordinglyBid AmountThe highest value of the Bids as indicated in the Bid cum Application Form 	count under (other nchor
for Allotment in terms of the Red Herring Prospectus and the ProspectusBanker(s) to the OfferCollectively, the Escrow Bank(s), Refund Bank(s), Public Offer Acc Bank(s) and the Sponsor Bank(s)Basis of AllotmentThe basis on which the Equity Shares will be Allotted to successful Bidders of the Offer, described in "Offer Procedure" on page 519BidAn indication to make an offer during the Bid/Offer Period by a Bidder (than an Anchor Investor), or on the Anchor Investor Bidding Date by an Ar Investor, pursuant to submission of a Bid cum Application Form, to subscrib or purchase our Equity Shares at a price within the Price Band, includin revisions and modifications thereto, to the extent permissible under SEBI I Regulations and in terms of the Red Herring Prospectus and the Bid Application Form. The term 'Bidding' shall be construed accordinglyBid AmountThe highest value of the Bids as indicated in the Bid cum Application Form payable by the Bidder or as blocked in the ASBA Account of the Bidder, a 	count under (other nchor
Banker(s) to the Offer Collectively, the Escrow Bank(s), Refund Bank(s), Public Offer Acc Bank(s) and the Sponsor Bank(s) Basis of Allotment The basis on which the Equity Shares will be Allotted to successful Bidders u the Offer, described in "Offer Procedure" on page 519 Bid An indication to make an offer during the Bid/Offer Period by a Bidder (than an Anchor Investor), or on the Anchor Investor Bidding Date by an Ar Investor, pursuant to submission of a Bid cum Application Form, to subscrib or purchase our Equity Shares at a price within the Price Band, includin revisions and modifications thereto, to the extent permissible under SEBI I Regulations and in terms of the Red Herring Prospectus and the Bid Application Form. The term 'Bidding' shall be construed accordingly Bid Amount The highest value of the Bids as indicated in the Bid cum Application Form payable by the Bidder or as blocked in the ASBA Account of the Bidder, a case may be, upon submission of the Bid in the Offer Bid cum Application Form The ASBA Form or Anchor Investor Application Form, as the context requi Bid Lot [•] Equity Shares and in multiples of [•] Equity Shares thereafter Bid/Offer Closing Date Except in relation to any Bids received from the Anchor Investors, the date which the Designated Intermediaries will not accept any Bids, being Septen 18, 2023, which shall be published in all editions of Jansat widely circulated English national daily newspaper, and all editions of Jansat widely circulated Hindi national daily newspaper, be are or revisions, the extended Bid/Offer Closing Date will be widely disseminate notification to the Stock Exchanges, by issuing a press release, and als <	under (other nchor
Bank(s) and the Sponsor Bank(s) Basis of Allotment The basis on which the Equity Shares will be Allotted to successful Bidders u the Offer, described in "Offer Procedure" on page 519 Bid An indication to make an offer during the Bid/Offer Period by a Bidder (than an Anchor Investor), or on the Anchor Investor Bidding Date by an Ar Investor, pursuant to submission of a Bid cum Application Form, to subscrib or purchase our Equity Shares at a price within the Price Band, includin revisions and modifications thereto, to the extent permissible under SEBI In Regulations and in terms of the Red Herring Prospectus and the Bid Application Form. The term 'Bidding' shall be construed accordingly Bid Amount The highest value of the Bids as indicated in the Bid cum Application Form payable by the Bidder or as blocked in the ASBA Account of the Bidder, a case may be, upon submission of the Bid in the Offer Bid cum Application Form The case of Retail Individual Investors Bidding at the Cut-off Price, the Price multiplied by the number of Equity Shares Bid for by such R Individual Investors and mentioned in the Bid cum Application Form Bid Cum Application Form The ASBA Form or Anchor Investor Application Form, as the context requities Bid/Offer Closing Date Bid/Offer Closing Date Except in relation to any Bids received from the Anchor Investors, the date which the Designated Intermediaries will not accept any Bids, being Septen 18, 2023, which shall be published in all editions of Financial Express (a w circulated English national daily newspaper), and all editions of Jansat widely circulated Hindi national daily newspaper, Hindi also being the reg language of New Delhi, where our Registered Office is locat	under (other nchor
Basis of AllotmentThe basis on which the Equity Shares will be Allotted to successful Bidders u the Offer, described in "Offer Procedure" on page 519BidAn indication to make an offer during the Bid/Offer Period by a Bidder (than an Anchor Investor), or on the Anchor Investor Bidding Date by an Ar Investor, pursuant to submission of a Bid cum Application Form, to subscrib or purchase our Equity Shares at a price within the Price Band, includin revisions and modifications thereto, to the extent permissible under SEBI In Regulations and in terms of the Red Herring Prospectus and the Bid Application Form. The term 'Bidding' shall be construed accordinglyBid AmountThe highest value of the Bids as indicated in the Bid cum Application Form payable by the Bidder or as blocked in the ASBA Account of the Bidder, a case may be, upon submission of the Bid in the OfferBid cum Application FormThe case of Retail Individual Investors Bidding at the Cut-off Price, the Price multiplied by the number of Equity Shares Bid for by such R Individual Investors and mentioned in the Bid cum Application FormBid cum Application FormThe ASBA Form or Anchor Investor Application Form, as the context requi [6] Equity Shares and in multiples of [6] Equity Shares thereafterBid/Offer Closing DateExcept in relation to any Bids received from the Anchor Investors, the date which the Designated Intermediaries will not accept any Bids, being Septen 18, 2023, which shall be published in all editions of Financial Express (a w circulated English national daily newspaper, Hindi also being the reg language of New Delhi, where our Registered Office is located). In case or revisions, the extended Bid/Offer Closing Date will be widely disseminate or five the Bid Bid Bid and all enditions of Jansat widely circulated Hindi nati	(other nchor
the Offer, described in "Offer Procedure" on page 519BidAn indication to make an offer during the Bid/Offer Period by a Bidder (than an Anchor Investor), or on the Anchor Investor Bidding Date by an Ar Investor, pursuant to submission of a Bid cum Application Form, to subscrib or purchase our Equity Shares at a price within the Price Band, includin revisions and modifications thereto, to the extent permissible under SEBI I Regulations and in terms of the Red Herring Prospectus and the Bid Application Form. The term 'Bidding' shall be construed accordinglyBid AmountThe highest value of the Bids as indicated in the Bid cum Application Form payable by the Bidder or as blocked in the ASBA Account of the Bidder, a case may be, upon submission of the Bid in the OfferBid cum Application FormIn the case of Retail Individual Investors Bidding at the Cut-off Price, the Price multiplied by the number of Equity Shares Bid for by such R Individual Investors and mentioned in the Bid cum Application FormBid cum Application FormThe ASBA Form or Anchor Investor Application Form, as the context requi Bid LotBid/Offer Closing Date[•] Equity Shares and in multiples of [•] Equity Shares thereafterBid/Offer Closing DateExcept in relation to any Bids received from the Anchor Investors, the date which the Designated Intermediaries will not accept any Bids, being Septer 18, 2023, which shall be published in all editions of Financial Express (a w circulated English national daily newspaper), and all editions of Jansat widely circulated Hindi national daily newspaper, Hindi also being the reg language of New Delhi, where our Registered Office is located). In case or revisions, the extended Bid/Offer Closing Date will be widely disseminate notification to the Stock Exchanges, by issuing a pre	(other nchor
BidAn indication to make an offer during the Bid/Offer Period by a Bidder (than an Anchor Investor), or on the Anchor Investor Bidding Date by an Ar Investor, pursuant to submission of a Bid cum Application Form, to subscrib or purchase our Equity Shares at a price within the Price Band, includin 	nchor
than an Anchor Investor), or on the Anchor Investor Bidding Date by an Ar Investor, pursuant to submission of a Bid cum Application Form, to subscrib or purchase our Equity Shares at a price within the Price Band, includin revisions and modifications thereto, to the extent permissible under SEBI I Regulations and in terms of the Red Herring Prospectus and the Bid Application Form. The term 'Bidding' shall be construed accordinglyBid AmountThe highest value of the Bids as indicated in the Bid cum Application Form payable by the Bidder or as blocked in the ASBA Account of the Bidder, a case may be, upon submission of the Bid in the OfferBid cum Application FormIn the case of Retail Individual Investors Bidding at the Cut-off Price, the Price multiplied by the number of Equity Shares Bid for by such R Individual Investors and mentioned in the Bid cum Application FormBid cum Application FormThe ASBA Form or Anchor Investor Application Form, as the context requi Bid LotBid/Offer Closing Date[•] Equity Shares and in multiples of [•] Equity Shares thereafter Except in relation to any Bids received from the Anchor Investors, the date which the Designated Intermediares will not accept any Bids, being Septer 18, 2023, which shall be published in all editions of Financial Express (a w circulated English national daily newspaper), and all editions of Jansat widely circulated Hindi national daily newspaper, Hindi also being the reg language of New Delhi, where our Registered Office is located). In case or revisions, the extended Bid/Offer Closing Date will be widely disseminate notification to the Stock Exchanges, by issuing a press release, and als	nchor
Investor, pursuant to submission of a Bid cum Application Form, to subscrib or purchase our Equity Shares at a price within the Price Band, includin revisions and modifications thereto, to the extent permissible under SEBI I Regulations and in terms of the Red Herring Prospectus and the Bid Application Form. The term 'Bidding' shall be construed accordinglyBid AmountThe highest value of the Bids as indicated in the Bid cum Application Form payable by the Bidder or as blocked in the ASBA Account of the Bidder, a case may be, upon submission of the Bid in the OfferIn the case of Retail Individual Investors Bidding at the Cut-off Price, the Price multiplied by the number of Equity Shares Bid for by such R Individual Investors and mentioned in the Bid cum Application FormBid cum Application FormThe ASBA Form or Anchor Investor Application Form, as the context requi [•] Equity Shares and in multiples of [•] Equity Shares thereafterBid/Offer Closing DateExcept in relation to any Bids received from the Anchor Investors, the date which the Designated Intermediaries will not accept any Bids, being Septer 18, 2023, which shall be published in all editions of Financial Express (a w circulated English national daily newspaper, Hindi also being the reg language of New Delhi, where our Registered Office is located). In case or revisions, the extended Bid/Offer Closing Date will be widely disseminate or fictuation to the Stock Exchanges, by issuing a press release, and als	
or purchase our Equity Shares at a price within the Price Band, includin revisions and modifications thereto, to the extent permissible under SEBI I Regulations and in terms of the Red Herring Prospectus and the Bid Application Form. The term 'Bidding' shall be construed accordinglyBid AmountThe highest value of the Bids as indicated in the Bid cum Application Form payable by the Bidder or as blocked in the ASBA Account of the Bidder, a case may be, upon submission of the Bid in the OfferBid cum Application FormIn the case of Retail Individual Investors Bidding at the Cut-off Price, the Price multiplied by the number of Equity Shares Bid for by such R Individual Investors and mentioned in the Bid cum Application FormBid cum Application FormThe ASBA Form or Anchor Investor Application Form, as the context requi [•] Equity Shares and in multiples of [•] Equity Shares thereafterBid/Offer Closing DateExcept in relation to any Bids received from the Anchor Investors, the date which the Designated Intermediaries will not accept any Bids, being Septer 18, 2023, which shall be published in all editions of Financial Express (a w circulated English national daily newspaper), and all editions of Jansat widely circulated Hindi national daily newspaper, Hindi also being the reg language of New Delhi, where our Registered Office is located). In case or revisions, the extended Bid/Offer Closing Date will be widely disseminate notification to the Stock Exchanges, by issuing a press release, and als	bo for
revisions and modifications thereto, to the extent permissible under SEBI II Regulations and in terms of the Red Herring Prospectus and the Bid Application Form. The term 'Bidding' shall be construed accordingly Bid Amount The highest value of the Bids as indicated in the Bid cum Application Form payable by the Bidder or as blocked in the ASBA Account of the Bidder, a case may be, upon submission of the Bid in the Offer In the case of Retail Individual Investors Bidding at the Cut-off Price, the Price multiplied by the number of Equity Shares Bid for by such R Individual Investors and mentioned in the Bid cum Application Form Bid cum Application Form The ASBA Form or Anchor Investor Application Form, as the context requi Bid Lot [•] Equity Shares and in multiples of [•] Equity Shares thereafter Except in relation to any Bids received from the Anchor Investors, the date which the Designated Intermediaries will not accept any Bids, being Septer 18, 2023, which shall be published in all editions of Financial Express (a w circulated English national daily newspaper), and all editions of Jansat widely circulated Hindi national daily newspaper, Hindi also being the reg language of New Delhi, where our Registered Office is located). In case of revisions, the extended Bid/Offer Closing Date will be widely disseminate notification to the Stock Exchanges, by issuing a press release, and als	
Regulations and in terms of the Red Herring Prospectus and the Bid Application Form. The term 'Bidding' shall be construed accordinglyBid AmountThe highest value of the Bids as indicated in the Bid cum Application Form payable by the Bidder or as blocked in the ASBA Account of the Bidder, a case may be, upon submission of the Bid in the OfferIn the case of Retail Individual Investors Bidding at the Cut-off Price, the Price multiplied by the number of Equity Shares Bid for by such R Individual Investors and mentioned in the Bid cum Application FormBid cum Application FormThe ASBA Form or Anchor Investor Application Form, as the context requi Isid LotBid/Offer Closing DateExcept in relation to any Bids received from the Anchor Investors, the date which the Designated Intermediaries will not accept any Bids, being Septer 18, 2023, which shall be published in all editions of Financial Express (a w circulated English national daily newspaper), and all editions of Jansat widely circulated Hindi national daily newspaper, Hindi also being the reg language of New Delhi, where our Registered Office is located). In case or revisions, the extended Bid/Offer Closing Date will be widely disseminate notification to the Stock Exchanges, by issuing a press release, and als	
Application Form. The term 'Bidding' shall be construed accordinglyBid AmountThe highest value of the Bids as indicated in the Bid cum Application Form payable by the Bidder or as blocked in the ASBA Account of the Bidder, a case may be, upon submission of the Bid in the OfferIn the case of Retail Individual Investors Bidding at the Cut-off Price, the Price multiplied by the number of Equity Shares Bid for by such R Individual Investors and mentioned in the Bid cum Application FormBid cum Application FormThe ASBA Form or Anchor Investor Application Form, as the context requi Ioil LotBid/Offer Closing Date[•] Equity Shares and in multiples of [•] Equity Shares thereafter Except in relation to any Bids received from the Anchor Investors, the date which the Designated Intermediaries will not accept any Bids, being Septer 18, 2023, which shall be published in all editions of Financial Express (a w circulated English national daily newspaper), and all editions of Jansat widely circulated Hindi national daily newspaper, Hindi also being the reg language of New Delhi, where our Registered Office is located). In case or revisions, the extended Bid/Offer Closing Date will be widely disseminate notification to the Stock Exchanges, by issuing a press release, and als	
Bid AmountThe highest value of the Bids as indicated in the Bid cum Application Form payable by the Bidder or as blocked in the ASBA Account of the Bidder, a case may be, upon submission of the Bid in the OfferIn the case of Retail Individual Investors Bidding at the Cut-off Price, the Price multiplied by the number of Equity Shares Bid for by such R Individual Investors and mentioned in the Bid cum Application FormBid cum Application FormThe ASBA Form or Anchor Investor Application Form, as the context requi [•] Equity Shares and in multiples of [•] Equity Shares thereafterBid/Offer Closing DateExcept in relation to any Bids received from the Anchor Investors, the date which the Designated Intermediaries will not accept any Bids, being Septer 18, 2023, which shall be published in all editions of Financial Express (a w circulated English national daily newspaper), and all editions of Jansat widely circulated Hindi national daily newspaper, Hindi also being the reg language of New Delhi, where our Registered Office is located). In case or revisions, the extended Bid/Offer Closing Date will be widely disseminate notification to the Stock Exchanges, by issuing a press release, and als	cum
payable by the Bidder or as blocked in the ASBA Account of the Bidder, a case may be, upon submission of the Bid in the OfferIn the case of Retail Individual Investors Bidding at the Cut-off Price, the Price multiplied by the number of Equity Shares Bid for by such R Individual Investors and mentioned in the Bid cum Application FormBid cum Application FormThe ASBA Form or Anchor Investor Application Form, as the context requi [•] Equity Shares and in multiples of [•] Equity Shares thereafterBid/Offer Closing DateExcept in relation to any Bids received from the Anchor Investors, the date which the Designated Intermediaries will not accept any Bids, being Septer 18, 2023, which shall be published in all editions of Financial Express (a w circulated English national daily newspaper), and all editions of Jansat widely circulated Hindi national daily newspaper, Hindi also being the reg language of New Delhi, where our Registered Office is located). In case or revisions, the extended Bid/Offer Closing Date will be widely disseminate notification to the Stock Exchanges, by issuing a press release, and als	
case may be, upon submission of the Bid in the OfferIn the case of Retail Individual Investors Bidding at the Cut-off Price, the Price multiplied by the number of Equity Shares Bid for by such R Individual Investors and mentioned in the Bid cum Application FormBid cum Application FormThe ASBA Form or Anchor Investor Application Form, as the context requi [•] Equity Shares and in multiples of [•] Equity Shares thereafterBid/Offer Closing DateExcept in relation to any Bids received from the Anchor Investors, the date which the Designated Intermediaries will not accept any Bids, being Septer 18, 2023, which shall be published in all editions of Financial Express (a w circulated English national daily newspaper), and all editions of Jansat widely circulated Hindi national daily newspaper, Hindi also being the reg language of New Delhi, where our Registered Office is located). In case or revisions, the extended Bid/Offer Closing Date will be widely disseminate notification to the Stock Exchanges, by issuing a press release, and als	
In the case of Retail Individual Investors Bidding at the Cut-off Price, the Price multiplied by the number of Equity Shares Bid for by such R Individual Investors and mentioned in the Bid cum Application FormBid cum Application FormThe ASBA Form or Anchor Investor Application Form, as the context requiBid Lot[•] Equity Shares and in multiples of [•] Equity Shares thereafterBid/Offer Closing DateExcept in relation to any Bids received from the Anchor Investors, the date which the Designated Intermediaries will not accept any Bids, being Septer 18, 2023, which shall be published in all editions of Financial Express (a w circulated English national daily newspaper), and all editions of Jansat widely circulated Hindi national daily newspaper, Hindi also being the reg language of New Delhi, where our Registered Office is located). In case or revisions, the extended Bid/Offer Closing Date will be widely disseminate notification to the Stock Exchanges, by issuing a press release, and als	as the
Price multiplied by the number of Equity Shares Bid for by such R Individual Investors and mentioned in the Bid cum Application FormBid cum Application FormThe ASBA Form or Anchor Investor Application Form, as the context requi [•] Equity Shares and in multiples of [•] Equity Shares thereafterBid/Offer Closing DateExcept in relation to any Bids received from the Anchor Investors, the date which the Designated Intermediaries will not accept any Bids, being Septer 18, 2023, which shall be published in all editions of Financial Express (a w circulated English national daily newspaper), and all editions of Jansat widely circulated Hindi national daily newspaper, Hindi also being the reg language of New Delhi, where our Registered Office is located). In case or revisions, the extended Bid/Offer Closing Date will be widely disseminate notification to the Stock Exchanges, by issuing a press release, and als	
Price multiplied by the number of Equity Shares Bid for by such R Individual Investors and mentioned in the Bid cum Application FormBid cum Application FormThe ASBA Form or Anchor Investor Application Form, as the context requi [•] Equity Shares and in multiples of [•] Equity Shares thereafterBid/Offer Closing DateExcept in relation to any Bids received from the Anchor Investors, the date which the Designated Intermediaries will not accept any Bids, being Septer 18, 2023, which shall be published in all editions of Financial Express (a w circulated English national daily newspaper), and all editions of Jansat widely circulated Hindi national daily newspaper, Hindi also being the reg language of New Delhi, where our Registered Office is located). In case or revisions, the extended Bid/Offer Closing Date will be widely disseminate notification to the Stock Exchanges, by issuing a press release, and als	a
Individual Investors and mentioned in the Bid cum Application FormBid cum Application FormThe ASBA Form or Anchor Investor Application Form, as the context requiBid Lot[•] Equity Shares and in multiples of [•] Equity Shares thereafterBid/Offer Closing DateExcept in relation to any Bids received from the Anchor Investors, the date which the Designated Intermediaries will not accept any Bids, being Septer 18, 2023, which shall be published in all editions of Financial Express (a w circulated English national daily newspaper), and all editions of Jansat widely circulated Hindi national daily newspaper, Hindi also being the reg language of New Delhi, where our Registered Office is located). In case of revisions, the extended Bid/Offer Closing Date will be widely disseminate notification to the Stock Exchanges, by issuing a press release, and als	
Bid cum Application FormThe ASBA Form or Anchor Investor Application Form, as the context requiBid Lot[•] Equity Shares and in multiples of [•] Equity Shares thereafterBid/Offer Closing DateExcept in relation to any Bids received from the Anchor Investors, the date which the Designated Intermediaries will not accept any Bids, being Septer 18, 2023, which shall be published in all editions of Financial Express (a w circulated English national daily newspaper), and all editions of Jansat widely circulated Hindi national daily newspaper, Hindi also being the reg language of New Delhi, where our Registered Office is located). In case of revisions, the extended Bid/Offer Closing Date will be widely disseminate notification to the Stock Exchanges, by issuing a press release, and als	Retail
Bid Lot[•] Equity Shares and in multiples of [•] Equity Shares thereafterBid/Offer Closing DateExcept in relation to any Bids received from the Anchor Investors, the date which the Designated Intermediaries will not accept any Bids, being Septer 18, 2023, which shall be published in all editions of Financial Express (a w circulated English national daily newspaper), and all editions of Jansat widely circulated Hindi national daily newspaper, Hindi also being the reg language of New Delhi, where our Registered Office is located). In case of revisions, the extended Bid/Offer Closing Date will be widely disseminate notification to the Stock Exchanges, by issuing a press release, and als	
Bid/Offer Closing DateExcept in relation to any Bids received from the Anchor Investors, the date which the Designated Intermediaries will not accept any Bids, being Septer 18, 2023, which shall be published in all editions of Financial Express (a w circulated English national daily newspaper), and all editions of Jansat widely circulated Hindi national daily newspaper, Hindi also being the reg language of New Delhi, where our Registered Office is located). In case of revisions, the extended Bid/Offer Closing Date will be widely disseminate notification to the Stock Exchanges, by issuing a press release, and als	ires
which the Designated Intermediaries will not accept any Bids, being Septer 18, 2023, which shall be published in all editions of Financial Express (a w circulated English national daily newspaper), and all editions of Jansat widely circulated Hindi national daily newspaper, Hindi also being the reg language of New Delhi, where our Registered Office is located). In case of revisions, the extended Bid/Offer Closing Date will be widely disseminate notification to the Stock Exchanges, by issuing a press release, and als	
18, 2023, which shall be published in all editions of Financial Express (a w circulated English national daily newspaper), and all editions of Jansat widely circulated Hindi national daily newspaper, Hindi also being the reg language of New Delhi, where our Registered Office is located). In case of revisions, the extended Bid/Offer Closing Date will be widely disseminate notification to the Stock Exchanges, by issuing a press release, and als	
circulated English national daily newspaper), and all editions of Jansat widely circulated Hindi national daily newspaper, Hindi also being the reg language of New Delhi, where our Registered Office is located). In case of revisions, the extended Bid/Offer Closing Date will be widely disseminate notification to the Stock Exchanges, by issuing a press release, and als	
widely circulated Hindi national daily newspaper, Hindi also being the reg language of New Delhi, where our Registered Office is located). In case of revisions, the extended Bid/Offer Closing Date will be widely disseminate notification to the Stock Exchanges, by issuing a press release, and als	
language of New Delhi, where our Registered Office is located). In case of revisions, the extended Bid/Offer Closing Date will be widely disseminate notification to the Stock Exchanges, by issuing a press release, and als	
revisions, the extended Bid/Offer Closing Date will be widely disseminate notification to the Stock Exchanges, by issuing a press release, and als	
notification to the Stock Exchanges, by issuing a press release, and als	•
indicating the change on the websites of the BRLMs and at the terminals of	
other members of the Syndicate. Our Company, Blue Chandra and GSA	
consultation with the BRLMs may consider closing the Bid/Offer Period for	
QIB Portion one Working Day prior to the Bid/Offer Closing Dat	te in
accordance with the SEBI ICDR Regulations	
Bid/Offer Opening Date Except in relation to any Bids received from the Anchor Investors, the dat	
which the Designated Intermediaries shall start accepting Bids, being Septer	
14, 2023, which shall be published in all editions of Financial Express (a w	
circulated English national daily newspaper), and all editions of Jansat	
widely circulated Hindi national daily newspaper, Hindi also being the reg	gional
language of New Delhi, where our Registered Office is located)	
Bid/Offer Period Except in relation to Bids received from the Anchor Investors, the pa	veriod
between the Bid/Offer Opening Date and the Bid/Offer Closing Date, inclu-	
of both days during which prospective Bidders (excluding Anchor Inves	lusive
can submit their Bids, including any revisions thereof, in accordance with	lusive stors)
SEBI ICDR Regulations and the terms of the Red Herring Prospectus.	lusive stors) th the
Company, Blue Chandra and GSA, in consultation with the BRLMs	lusive stors) th the . Our
consider closing the Bid/ Offer Period for the QIB Portion one Working	lusive stors) th the . Our may
prior to the Bid/ Offer Closing Date in accordance with the SEBI Id	th the a. Our b. may b. Day
Regulations	th the a. Our b. may b. Day

Term	Description
Bidder	Any prospective investor who makes a Bid pursuant to the terms of this Red Herring Prospectus and the Bid cum Application Form and unless otherwise stated or implied, includes an Anchor Investor
Bidding Centres	Centres at which the Designated Intermediaries shall accept the Bid cum Application Forms, being the Designated SCSB Branch for SCSBs, Specified Locations for the Syndicate, Broker Centres for Registered Brokers, Designated RTA Locations for RTAs and Designated CDP Locations for CDPs
Book Building Process	The book building process as described in Part A of Schedule XIII of the SEBI ICDR Regulations, in terms of which the Offer is being made
Book Running Lead Managers/ BRLMs	The book running lead managers to the Offer, in this case being JM Financial Limited and Kotak Mahindra Capital Company Limited
Broker Centres	Broker centres of the Registered Brokers where Bidders (other than Anchor Investors) can submit the ASBA Forms to a Registered Broker. The details of such broker centres, along with the names and contact details of the Registered Brokers, are available on the respective websites of the Stock Exchanges (www.bseindia.com and www.nseindia.com)
CAN/Confirmation of Allocation Note	Notice or intimation of allocation of the Equity Shares to be sent to Anchor Investors, who have been allocated the Equity Shares, after the Anchor Investor Bidding Date
Cap Price	The higher end of the Price Band above which the Offer Price and Anchor Investor Offer Price will not be finalized and above which no Bids will be accepted, including any revisions thereof. The Cap Price shall be at least 105% of the Floor Price.
Client ID	Client identification number maintained with one of the depositories in relation to demat account
Collecting Depository Participants/CDPs	A depository participant, as defined under the Depositories Act, 1996 and registered with SEBI Act and who is eligible to procure Bids at the Designated CDP Locations in terms of circular no. CIR/CFD/POLICYCELL/11/2015 dated November 10, 2015 issued by SEBI as per the list available on the websites of BSE and NSE, as updated from time to time
Collecting Registrar and Share Transfer Agents or RTAs	Registrar and share transfer agents registered with SEBI and eligible to procure Bids at the Designated RTA Locations in terms of circular no. CIR/CFD/POLICYCELL/11/2015 dated November 10, 2015 issued by SEBI
Cut-off Price	The Offer Price, finalized by our Company, Blue Chandra and GSA, in consultation with the BRLMs, which shall be any price within the Price Band. Only Retail Individual Investors are entitled to bid at the Cut-off Price. QIBs (including Anchor Investors) and Non-Institutional Investors are not entitled to Bid at the Cut-off Price
Demographic Details	The details of the Bidders including the Bidder's address, name of the Bidder's father/husband, investor status, occupation, and bank account details and UPI ID, as applicable
Designated CDP Locations	Such centres of the Collecting Depository Participants where Bidders (except Anchor Investors) can submit the ASBA Forms. The details of such Designated CDP Locations, along with the names and contact details of the CDPs are available on the respective websites of the Stock Exchanges and updated from time to time
Designated Date	The date on which the funds from the Escrow Account are transferred to the Public Offer Account or the Refund Account, as appropriate, and the relevant amounts blocked in the ASBA Accounts are transferred to the Public Offer Account(s) and /or are unblocked, as applicable, in terms of the Red Herring Prospectus and the Prospectus, after finalization of the Basis of Allotment in consultation with the Designated Stock Exchange, following which the Board of Directors may Allot Equity Shares to successful Bidders in the Offer
Designated Intermediaries	In relation to ASBA Forms submitted by RIIs by authorising an SCSB to block the Bid Amount in the ASBA Account, Designated Intermediaries shall mean SCSBs In relation to ASBA Forms submitted by UPI Bidders where the Bid Amount will be blocked upon acceptance of UPI Mandate Request by such UPI Bidder

Term	Description
	using the UPI Mechanism, Designated Intermediaries shall mean Syndicate,
	sub-Syndicate/agents, Registered Brokers, CDPs, SCSBs and RTAs
	In relation to ASBA Forms submitted by QIBs and Non-Institutional Investors
	(not using the UPI Mechanism), Designated Intermediaries shall mean
	Syndicate, sub-Syndicate/agents, SCSBs, Registered Brokers, the CDPs and
	RTAs
Designated RTA Locations	Such centres of the RTAs where Bidders (except Anchor Investors) can submit
	the Bid cum Application Forms. The details of such Designated RTA Locations,
	along with the names and contact details of the RTAs are available on the
	respective websites of the Stock Exchanges (www.nseindia.com and
	www.bseindia.com) and updated from time to time
Designated SCSB Branches	Such branches of the SCSBs which shall collect the ASBA Forms, a list of which
	is available on the website of SEBI at
	https://www.sebi.gov.in/sebiweb/other/OtherAction.do?doRecognised=yes or at
	such other website as may be prescribed by SEBI from time to time
Designated Stock Exchange	BSE
DP	Depository Participant
DP ID	Depository Participant's identity number
Draft Red Herring	The draft red herring prospectus dated March 31, 2023 filed with the SEBI and
Prospectus/DRHP	issued in accordance with the SEBI ICDR Regulations, which does not contain
	complete particulars of the price at which our Equity Shares are offered and the
	size of the Offer, read with the addendum dated August 11, 2023
Eligible FPI(s)	FPI(s) from such jurisdictions outside India where it is not unlawful to make an
	offer/ invitation under the Offer and in relation to whom the Bid cum Application
	Form and the Red Herring Prospectus constitutes an invitation to subscribe to the
	Equity Shares
Eligible NRI(s)	A non-resident Indian, resident in a jurisdiction outside India where it is not
-	unlawful to make an offer or invitation under the Offer and in relation to whom
	the Red Herring Prospectus and the Bid Cum Application Form constitutes an
	invitation to subscribe or purchase for the Equity Shares
Escrow Account(s)	The 'no-lien' and 'non-interest bearing' account(s) opened with the Escrow Bank
	for the Offer and in whose favour the Anchor Investors will transfer money
	through direct credit or NEFT or RTGS or NACH in respect of the Bid Amount
	when submitting a Bid
Escrow and Sponsor Bank	The agreement dated September 5, 2023 entered into amongst our Company, the
Agreement	Selling Shareholders, the Registrar to the Offer, the BRLMs, and Banker(s) to the
c	Offer for collection of the Bid Amounts from Anchor Investors and where
	applicable remitting refunds, if any, to such Anchor Investors, on the terms and
	conditions thereof
Escrow Bank	A bank, which is a clearing member and registered with SEBI as a banker to an
	issue under the SEBI BTI Regulations and with whom the Escrow Account will
	be opened, in this case being Kotak Mahindra Bank Limited
First Bidder	The Bidder whose name appears first in the Bid cum Application Form or the
	Revision Form and in case of joint Bids, whose name appears as the first holder
	of the beneficiary account held in joint names
Floor Price	The lower end of the Price Band, subject to any revisions thereof, at or above
	which the Offer Price and Anchor Investor Offer Price will be finalized and below
	which no Bids will be accepted and which shall not be less than the face value of
	the Equity Shares
Fresh Issue	Fresh issue of [●] Equity Shares by our Company aggregating up to ₹ 12,000
	million to be issued by our Company as part of the Offer, in terms of the Red
	Herring Prospectus and the Prospectus.
General Information	The General Information Document for investing in public issues prepared and
Document	issued in accordance with the SEBI circular no.
	SEBI/HO/CFD/DIL1/CIR/P/2020/37 dated March 17, 2020 and the UPI
	Circulars, as amended from time to time. The General Information Document
	shall be available on the websites of the Stock Exchanges and the BRLMs
Gross Proceeds	The gross proceeds of the Fresh Issue that will be available to our Company
	JM Financial Limited
JM	

Term	Description
Kotak	Kotak Mahindra Capital Company Limited
Maximum RII Allottees	The maximum number of Retail Individual Investors who can be allotted the minimum Bid Lot. This is computed by dividing the total number of Equity Shares available for Allotment to Retail Individual Investors by the minimum Bid Lot
Monitoring Agency	CARE Ratings Limited
Monitoring Agency	Agreement dated September 4, 2023 entered between our Company and the
Agreement Mutual Fund Portion	Monitoring Agency 5% of the QIB Portion (excluding the Anchor Investor Portion) or [•] Equity Shares which shall be available for allocation to Mutual Funds only, on a proportionate basis, subject to valid Bids being received at or above the Offer Price
NBFC-SI	Systemically important non-banking financial company, as covered under Regulation 2(1)(ss)(xiii) of the SEBI ICDR Regulations
Net Proceeds	Proceeds of the Offer that will be available to our Company, i.e., proceeds from the Fresh Issue, less Offer Expenses. For further details, see " <i>Objects of the Offer</i> " on page 117
Net QIB Portion	The QIB Portion less the number of Equity Shares allocated to the Anchor Investors
Non-Institutional Portion	The portion of the Offer, being not more than 15% of the Offer or [•] Equity Shares, available for allocation on a proportionate basis to Non-Institutional Investors, of which (a) one-third shall be available for allocation to Bidders with an application size of more than ₹ 200,000 and (b) up to ₹ 1,000,000 and two- thirds shall be available for allocation to Bidders with an application size of more than ₹ 1,000,000 provided that the unsubscribed portion in either of such sub-categories may be allocated to applicants in the other sub-category of Non- Institutional Investors, subject to valid Bids being received at or above the Offer Price
Non-Institutional Investors/NIIs	Bidders that are not QIBs, RIIs and who have Bid for Equity Shares, for an amount of more than ₹ 200,000 (but not including NRIs other than Eligible NRIs)
Offer	The initial public offering of [●] Equity Shares of face value of ₹ 1 each for cash at a price of ₹ [●] each, aggregating to ₹ [●] million comprising the Fresh Issue and the Offer for Sale.
Offer Agreement	The agreement dated March 31, 2023 entered into amongst our Company, the Selling Shareholders and the BRLMs, pursuant to which certain arrangements are agreed to amongst such parties in relation to the Offer read with the amendment dated September 2, 2023
Offer Price	The final price (within the Price Band) at which Equity Shares will be Allotted to the successful Bidders (except Anchor Investors), as determined in accordance with the Book Building Process and determined by our Company, Blue Chandra and GSA, in consultation with the BRLMs in terms of the Red Herring Prospectus on the Pricing Date.
Offered Shares	Up to 13,500,000 Equity Shares offered as part of the Offer for Sale, comprising up to 8,428,510 Equity Shares by Blue Chandra, up to 4,931,490 Equity Shares by GSA and up to 140,000 Equity Shares by GTI
Offer for Sale	The offer for sale of up to 13,500,000 Equity Shares aggregating to ₹ [•] million by the Selling Shareholders in the Offer
Price Band	Price band ranging from a Floor Price of $\mathfrak{F}[\bullet]$ per Equity Share to a Cap Price of $\mathfrak{F}[\bullet]$ per Equity Share, including revisions thereof, if any. The Price Band will be decided by our Company, Blue Chandra and GSA, in consultation with the BRLMs, and the minimum Bid Lot size will be decided by our Company, Blue Chandra and GSA, in consultation with the BRLMs, and advertised in all editions of Financial Express (a widely circulated English national newspaper) and all editions of Jansatta (a widely circulated Hindi national newspaper, Hindi also being the regional language of New Delhi, where our Registered Office is situated), at least two Working Days prior to the Bid/ Offer Opening Date, with the relevant financial ratios calculated at the Floor Price and at the Cap Price

Term	Description
	and shall be made available to the Stock Exchanges for the purpose of uploading on their websites
Pricing Date	The date on which our Company, Blue Chandra and GSA, in consultation with the BRLMs, shall finalize the Offer Price
Prospectus	The prospectus to be filed with the RoC for this Offer on or after the Pricing Date in accordance with the provisions of Sections 26 and 32 of the Companies Act 2013 and the SEBI ICDR Regulations, including any addenda or corrigenda thereto and containing the Offer Price, the size of the Offer and certain other information
Public Offer Account	The bank account opened with the Public Offer Account Bank under Section 40(3) of the Companies Act 2013 to receive monies from the Escrow Account(s) and the ASBA Accounts on the Designated Date
Public Offer Account Bank	The bank with whom the Public Offer Account is opened for collection of Bid Amounts from the Escrow Account(s) and ASBA Accounts on the Designated Date, in this case being HDFC Bank Limited
QIB Portion	The portion of the Offer, being at least 75% of the Offer, or $[\bullet]$ Equity Shares, which shall be Allotted to QIBs on a proportionate basis, including the Anchor Investor Portion (in which allocation shall be on a discretionary basis, as
Qualified Institutional Buyers	determined by our Company, Blue Chandra and GSA, in consultation with the BRLMs), subject to valid Bids being received at or above the Offer Price, or the Anchor Investor Offer Price (for Anchor Investors) A qualified institutional buyer as defined under Regulation 2(1)(ss) of the SEBI
or QIBs	ICDR Regulations
Red Herring Prospectus or RHP	This red herring prospectus dated September 5, 2023 issued in accordance with Section 32 of the Companies Act 2013, the SEBI ICDR Regulations which will not have complete particulars of the price at which the Equity Shares shall be allotted, filed with the RoC at least three Working Days before the Bid/ Offer Opening Date and which will become the Prospectus after filing with the RoC after the Pricing Date, including any addenda or corrigenda thereto
Refund Account	The 'no-lien' and 'non-interest bearing' account opened with the Refund Bank from which refunds, if any, of the whole or part of the Bid Amount shall be made to Anchor Investors
Refund Bank	The bank which is a clearing member registered with SEBI under the SEBI BTI Regulations, with whom the Refund Account will be opened, in this case being Kotak Mahindra Bank Limited
Registered Brokers	Stock brokers registered with the stock exchanges having nationwide terminals, other than the members of the Syndicate and eligible to procure Bids in terms of circular number CIR/CFD/14/2012 dated October 4, 2012, issued by SEBI
Registrar Agreement	The agreement dated March 29, 2023, entered into between our Company and the Registrar to the Offer in relation to the responsibilities and obligations of the Registrar to the Offer pertaining to the Offer
Registrar to the Offer	Kfin Technologies Limited (formerly known as Kfin Technologies Private Limited)
Retail Portion	The portion of the Offer, being not more than 10% of the Offer, or [•] Equity Shares, available for allocation to Retail Individual Investors in accordance with SEBI ICDR Regulations, which shall not be less than the minimum Bid lot, subject to availability in the Retail Portion
Retail Individual Investors/ RIIs	Bidders (including HUFs and Eligible NRIs), whose Bid Amount for Equity Shares in the Offer is not more than ₹ 200,000 in any of the bidding options in the Offer (including HUFs applying through their karta and Eligible NRIs and does not include NRIs other than Eligible NRIs)
Revision Form	The form used by the Bidders to modify the quantity of Equity Shares or the Bid Amount in any of their Bid cum Application Forms or any previous Revision Form(s), as applicable. QIBs bidding in the QIB Portion and Non-Institutional Investors bidding in the Non-Institutional Portion are not permitted to withdraw their Bid(s) or lower the size of their Bid(s) or lower the size of their Bid(s) (in terms of quantity of Equity Shares or the Bid Amount) at any stage. Retail Individual Investors can revise their Bids during Bid/ Offer period and withdraw their Bids until Bid/ Offer Closing Date

Term	Description
Self-Certified Syndicate Banks or SCSBs	(i) The banks registered with SEBI, offering services in relation to ASBA (other than through UPI Mechanism), a list of which is available on the website of SEBI
	at https://www.sebi.gov.in/sebiweb/other/OtherAction.do?doRecognisedFpi=yes& intmId=34 or
	https://www.sebi.gov.in/sebiweb/other/OtherAction.do?doRecognisedFpi=yes&i ntmId=35, as applicable, or such other website as updated from time to time, and
	 (ii) Applications through UPI in the Offer can be made only through the SCSBs mobile applications (apps) whose name appears on the SEBI website. A list of SCSBs and mobile applications, which, are live for applying in public issues using UPI mechanism is provided as Annexure A to the SEBI circular no. SEBI/HO/CFD/DIL2/CIR/P/2019/85 dated July 26, 2019. The list is available on the website of SEBI at www.sebi.gov.in/sebiweb/other/OtherAction.do?doRecognisedFpi=yes&intmId
	=43 and updated from time to time and at such other websites as may be prescribed by SEBI from time to time
Share Escrow Agent	KFin Technologies Limited (formerly known as KFin Technologies Private Limited)
Share Escrow Agreement	The agreement dated September 2, 2023 entered into by and among the Selling Shareholders, our Company and the Share Escrow Agent in connection with the transfer of the respective portion of the Offered Shares by each Selling Shareholder and credit of such Equity Shares to the demat account of the Allottees in accordance with the Basis of Allotment
Specified Locations	Bidding centres where the Syndicate shall accept Bid cum Application Forms, a
Sponsor Bank(s)	 list of which will be included in the Bid cum Application Form The Banker to the Offer registered with SEBI, which has been appointed by our Company to act as a conduit between the Stock Exchanges and NPCI in order to push the mandate collect requests and / or payment instructions of the UPI Bidders and carry out any other responsibilities, in terms of the SEBI circular
	bearing number SEBI/HO/CFD/DIL2/CIR/P/2018/138) dated November 1, 2018, in this case being HDFC Bank Limited and Kotak Mahindra Bank Limited
Stock Exchanges Syndicate Agreement	Together, the BSE and NSE The agreement dated September 5, 2023, entered into amongst the members of the Syndicate, our Company, the Selling Shareholders and the Registrar to the Offer in relation to the collection of Bids cum Application Forms by the Syndicate
Syndicate Members	Intermediaries registered with the SEBI and permitted to carry out activities as an underwriter, in this case being Kotak Securities Limited and JM Financial Services Limited
Syndicate or members of the Syndicate	Collectively, the BRLMs and the Syndicate Members
Underwriters	[●]
Underwriting Agreement	The agreement to be entered into among our Company, the Selling Shareholders, the Registrar to the Offer and the Underwriters, on or after the Pricing Date but before filing of the Prospectus with the RoC
UPI	Unified Payments Interface, which is an instant payment mechanism, developed by NPCI
UPI Bidders	Collectively, individual investors applying as (i) Retail Individual Investors in the Retail Portion and (ii) Non-Institutional Bidders with an application size of up to ₹ 500,000 in the Non-Institutional Portion, and Bidding under the UPI Mechanism through ASBA Form(s) submitted with Syndicate Members, Registered Brokers, Collecting Depository Participants and Registrar and Share Transfer Agents.
	Pursuant to Circular no. SEBI/HO/CFD/DIL2/P/CIR/P/2022/45 dated April 5, 2022 issued by SEBI, all individual investors applying in public issues where the application amount is up to ₹ 500,000 shall use UPI and shall provide their UPI ID in the bid-cum-application form submitted with: (i) a syndicate member, (ii) a stock broker registered with a recognized stock exchange (whose name is mentioned on the website of the stock exchange as eligible for such activity), (iii)

Term	Description
	a depository participant (whose name is mentioned on the website of the stock exchange as eligible for such activity), and (iv) a registrar to an issue and share transfer agent (whose name is mentioned on the website of the stock exchange as eligible for such activity)
UPI Circulars	 Circular number SEBI/HO/CFD/DIL2/CIR/P/2018/138 dated November 1, 2018 issued by SEBI as amended or modified by SEBI from time to time, including SEBI circular number SEBI/HO/CFD/DIL2/CIR/P/2019/50 dated April 3, 2019, SEBI circular number SEBI/HO/CFD/DIL2/CIR/P/2019/76 dated June 28, 2019, SEBI circular number SEBI/HO/CFD/DIL2/CIR/P/2019/76 dated July 26, 2019, SEBI circular number SEBI/HO/CFD/DIL2/CIR/P/2019/133 dated November 8, 2019, SEBI circular number SEBI/HO/CFD/DCR2/CIR/P/2019/133 dated November 8, 2019, SEBI circular number SEBI/HO/CFD/DIL2/CIR/P/2020/50 dated March 30, 2020, SEBI circular number SEBI/HO/CFD/DIL2/CIR/P/2021/2480/1/M dated March 16, 2021, SEBI circular no. SEBI/HO/CFD/DIL2/P/CIR/2021/570 dated April 5, 2022, SEBI circular no. SEBI/HO/CFD/DIL2/P/CIR/2022/45 dated April 5, 2022, SEBI circular no. SEBI/HO/CFD/DIL2/P/CIR/2022/51 dated April 20, 2022, SEBI circular no. SEBI/HO/CFD/DIL2/P/CIR/2022/75 dated May 30, 2022, SEBI master circular bearing number SEBI/HO/MIRSD/POD- 1/P/CIR/2023/70 dated May 17, 2023, SEBI master circular no. SEBI/HO/CFD/POD-2/P/CIR/2023/140 dated August 9, 2023, along with circular SEBI/HO/CFD/TPD1/CIR/P/2023/140 dated August 9, 2023, along with circular number 25/2022 issued by NSE and circular number 20220803-40 issued by BSE, each dated August 3, 2022 and any other circulars issued by SEBI, Stock Exchanges or any other governmental authority in relation thereto from time to time
UPI ID	ID created on the UPI for single-window mobile payment system developed by the NPCI
UPI Mandate Request	A request (intimating the UPI Bidder, by way of a notification on the UPI application and by way of a SMS directing the UPI Bidders to such UPI application) to the UPI Bidders initiated by the Sponsor Bank(s) to authorise blocking of funds equivalent to the Bid Amount in the relevant ASBA Account through the UPI, and the subsequent debit of funds in case of Allotment
UPI Mechanism	The Bidding mechanism that is used by UPI Bidders to make Bids in the Offer
UPI PIN	Password to authenticate UPI transaction
Working Day(s)	Any day, other than the second and fourth Saturdays of each calendar month, Sundays and public holidays, on which commercial banks in Mumbai, India are open for business, provided however, for the purpose of announcement of the Price Band and the Bid/ Offer Period, "Working Day" shall mean all days, excluding all Saturdays, Sundays and public holidays on which commercial banks in Mumbai, India are open for business and the time period between the Bid/Offer Closing Date and listing of the Equity Shares on the Stock Exchanges, "Working Days" shall mean all trading days excluding Sundays and bank holidays in India, in accordance with the relevant circulars issued by SEBI

Company Related Terms

Term	Description
AoA/ Articles of Association or Articles	The articles of association of our Company, as amended
ACIC Acquisition	Our Company's acquisition of 962 keys across six operating hotels and a parcel of land for the development of a hotel in Navi Mumbai, Maharashtra from Asiya Capital completed on August 10, 2023, pursuant to the share subscription and purchase agreement dated March 30, 2023 with Asiya Capital and the ACIC SPVs
Amendment Agreement	Amendment No. 2 dated March 31, 2023 to the Amended and Restated Shareholders' Agreement dated December 11, 2015 executed by and amongst Ashish Jakhanwala, Manav Thadani, Blue Chandra, GTI, Shree Naman Developers Private Limited, Thadani Hospitality LLP, Big Blue Ventures (formerly known as Inblue Holdings Limited), IFC, GSA, Cerberus, Amit Jain, Anju Awtaney, Arti Jakhanwala and our Company

Term	Description		
Argon	Argon Hotels Private Limited		
Ascent	Ascent Hotels Private Limited		
Asiya Capital	ACIC Mauritius 1 and ACIC Mauritius 2		
Audit Committee	The audit committee of our Board, as described in " <i>Our Management</i> " on page 247		
Auditors/ Statutory Auditors	The statutory auditors of our Company, being M/s. B S R & Co. LLP, Chartered Accountants		
Barque	Barque Hotels Private Limited		
Blue Chandra	Blue Chandra Pte. Ltd.		
Board/ Board of Directors	The board of directors of our Company, or a duly constituted committee thereof		
Caspia	Caspia Hotels Private Limited		
Cerberus	Sarvara Investment Fund I		
Chief Executive Officer/ CEO	Chief executive officer of our Company, being Ashish Jakhanwala		
Chief Financial Officer/ CFO	Chief financial officer of our Company, being Rajat Mehra		
Corporate Office	The corporate office of our Company, situated at 14 th floor, Building 10C, Cyber City, Phase II, Gurugram 122 002, Haryana, India		
CSR Committee	The corporate social responsibility committee of our Board, as described in "Our Management" on page 247		
Director(s)	The director(s) on our Board of Directors, as described in "Our Management" on page 247		
ACIC SPVs	Collectively, (i) DUET India Hotels (Pune) Private Limited, (ii) DUET India Hotels (Ahmedabad) Private Limited, (iii) DUET India Hotels (Chennai) Private Limited, (iv) DUET India Hotels (Chennai OMR) Private Limited, (v) DUET India Hotels (Hyderabad) Private Limited, (vi) DUET India Hotels (Jaipur) Private Limited, (vii) DUET India Hotels (Navi Mumbai) Private Limited, (viii) DUET India Hotels (Bangalore) Private Limited, and (ix) ACIC Advisory Private Limited		
Equity Shares	The equity shares of our Company of a face value of ₹ 1 each		
ESOP Scheme	Employees Stock Option Plan 2023- I		
FCCDs	10% interest bearing fully paid fully compulsorily convertible debentures of our Company of face value ₹ 1,000 each, issued to IFC. Pursuant to the terms of the SHA, the IFC CCDs have been converted into 1 Equity Share on August 31, 2023		
Group Company	In terms of SEBI ICDR Regulations, the term "group companies" includes companies (other than our Subsidiaries) with which there were related party transactions as disclosed in the Restated Consolidated Financial Information as covered under the applicable accounting standards, and any other companies as considered material by our Board, in accordance with the Materiality Policy, as described in " <i>Our Group Company</i> " on page 497		
GSA	Goldman Sachs Investments Holdings (Asia) Limited		
GTI	GTI Capital Alpha Pvt Ltd		
IFC	International Finance Corporation		
IPO Committee	The IPO committee of our Board constituted to facilitate the process of the Offer		
JLL	Jones-Lang LaSalle Property Consultants (India) Private Limited		
JLL Report	Report titled " <i>Indian Hospitality Industry Overview</i> " dated June 30, 2023, prepared by JLL, commissioned and paid for by our Company, exclusively in relation to the Offer		
KMP/ Key Managerial Personnel	Key managerial personnel of our Company in terms of Regulation 2(1)(bb) of the SEBI ICDR Regulations, and as described in " <i>Our Management</i> " on page 247		
Materiality Policy	The policy adopted by our Board on March 27, 2023 for identification of Group Company, material outstanding litigation and outstanding dues to material creditors, in accordance with the disclosure requirements under the SEBI ICDR Regulations		
MoA/ Memorandum of Association	The memorandum of association of our Company, as amended		

Term	Description
NCDs	Non-convertible debentures of our Company of a face value of ₹ 1,000,000 each, issued to Mercer Investments (Singapore) Pte. Ltd., GTI Capital Epsilon Pvt. Ltd. and IFC
Nomination and Remuneration	The nomination and remuneration committee of our Board, as described in "Our Management" on page 247
Committee	
Paulmech	Paulmech Hospitality Private Limited
Pro Forma Condensed Financial Information	The pro forma condensed balance sheet as of March 31, 2023, and the pro forma statement of profit and loss (including other comprehensive income) for the year ended March 31, 2023, read with the explanatory notes to the pro forma condensed financial information, as included in " <i>Pro Forma Condensed Financial Information</i> " on page 420. The Pro Forma Condensed Financial Information has been prepared to show retrospectively the impact of the ACIC Acquisition on our restated consolidated balance sheet as of March 31, 2023, as if such transaction was completed on March 31, 2023, and on our restated consolidated statement of profit and loss (including other comprehensive income) for the year ended March 31, 2023, as if such transaction was completed on April 1, 2022
Registered Office	The registered office of our Company, situated at Caspia Hotels Delhi, District Centre, Crossing Opposite Galaxy Toyota, Outer Ring Road, Haider Pur, Shalimar Bagh, Delhi 110 088, India
Restated Consolidated Financial Information	Subsidiaries, which comprises of the Restated Consolidated Balance Sheet as at March 31, 2023, March 31, 2022 and March 31, 2021; the Restated Consolidated Statement of Profit and Loss (including Other Comprehensive Income), the Restated Consolidated Statement of Changes in Equity and Restated Consolidated Statement of Cash Flows for the years ended March 31, 2023, March 31, 2022 and March 31, 2021; and the summary of significant accounting policies, the statement of adjustments to restated consolidated
	financial information and the notes to the restated consolidated financial information as included in " <i>Financial Statements</i> " on page 267
Risk Management Committee	The risk management committee of our Board, as described in "Our Management" on page 247
RoC/ Registrar of Companies	Registrar of Companies, Delhi and Haryana, at New Delhi
SAMHI Ahmedabad	SAMHI Hotels (Ahmedabad) Private Limited
SAMHI Gurgaon	SAMHI Hotels (Gurgaon) Private Limited
SAMHI JV	SAMHI JV Business Hotels Private Limited
Selling Shareholder(s)	Blue Chandra, GSA and GTI
Senior Management	Senior management of our Company in terms of Regulation 2(1) (bbbb) of the SEBI ICDR Regulations, and as described in " <i>Our Management</i> " on page 247
Shareholders	The holders of the Equity Shares from time to time
Shareholders' Agreement/ SHA	Amended and Restated Shareholders' Agreement dated December 11, 2015 executed by and amongst Ashish Jakhanwala, Manav Thadani, Blue Chandra, GTI, Shree Naman Developers Private Limited, Thadani Hospitality LLP, IFC, GSA, Cerberus and our Company ("SHA Parties") and Ray Ltd., as amended by, (i) the First Amendment to the Amended and Restated Shareholders' Agreement dated September 30, 2021 executed by the SHA Parties and Big Blue Ventures (formerly known as Inblue Holdings Limited), and (ii) the Amendment Agreement
Stakeholders Relationship	The stakeholders' relationship committee of our Board, as described in "Our
Committee	Management" on page 247
Subsidiaries	Subsidiaries of our Company, as described under "History and Certain Corporate Matters – Subsidiaries of our Company" on page 231
Waiver Letter	Waiver Letter dated March 31, 2023 executed by and amongst Ashish Jakhanwala, Manav Thadani, Blue Chandra, GTI, Shree Naman Developers Private Limited, Thadani Hospitality LLP, Big Blue Ventures (formerly known as Inblue Holdings Limited), IFC, GSA, Cerberus, Amit Jain, Anju Awtaney, Arti Jakhanwala and our Company

Industry Related Terms

Definitions for the Business section

Term	Description		
AAEC	An adverse effect on competition		
Adjusted EBITDA	Earnings before interest, tax, depreciation, amortisation and exceptional items loss/(gain). It is calculated by adding restated loss for the year, finance costs, tax expense/(benefit), depreciation and amortisation expense and exceptional items		
Adjusted EBITDA from Assets	Earnings before interest, tax, depreciation, amortisation, exceptional items loss/(gain) and corporate expenses. It is calculated by adding Adjusted EBITDA and corporate expenses.		
Adjusted EBITDA Margin	Adjusted EBITDA Margin is calculated as Adjusted EBITDA divided by Total Income		
Adjusted EBITDA Margin	Adjusted EBITDA Margin from Assets is calculated as Adjusted EBITDA from		
from Assets	Assets divided by Total Income from Assets.		
Adjusted Gross Block	Gross Block as per the Restated Consolidated Financial Information adjusted for intangible assets, right-to-use assets, investment property, capital work-in- progress, goodwill and revaluation reserve		
Average Cost per Key	The ratio of 'Gross Block and Other Intangible Assets' as per the Restated Consolidated Financial Information as at March 31, 2023 (considering the fair value designated as deemed cost of Gross Block on the date of transition to Ind AS) and further decreased for 'Right to Use of Land & Building', and 'capital work-in-progress and removing the impact of Revaluation Reserves for Revaluations undertaken post-transition to Ind AS upon 'total operating keys' as on March 31, 2023		
Average Room Rent	Average Room Rent is calculated total revenue from sale of rooms received for a relevant year divided by the total available room night		
Average Occupancy	Average Occupancy is calculated the total room nights sold in a relevant year divided by the total available room nights in the same relevant year.		
BESCOM	Bangalore Electricity Supply Company Limited		
CSR	Corporate social responsibility		
Domestic Customer Volume	The percentage of nights occupied by customers who are Indian citizens as compared to total nights occupied over the period presented		
EBITDA	Earnings Before Interest, Tax, Depreciation and Amortisation. It is calculated by adding the restated loss for the year, finance costs + tax expense/(benefit) and depreciation and amortisation expense		
F&B	Food and Beverage		
FSI	Floor space index		
Gross Block	The total of all assets valued at cost of acquisition		
Growth in Total Income (%)	Growth in Total Income (%) is calculated as a percentage of Total Income of the relevant year minus Total Income of the preceding year, divided by Total Income of the preceding year		
Hyatt	Hyatt India Consultancy Private Limited		
IHG	InterContinental Hotels Group (India) Private Limited		
Inventory	Inventory is the total number of operational Keys/ rooms in the company's portfolio of hotels for the relevant period		
Inventory Growth (%)	Inventory Growth (%) is calculated as a percentage of Inventory of the relevant year minus inventory of the preceding year, divided by Inventory of the preceding year		
Keys	The number of rooms available for sale in our hotels		
Marriott	Marriott Hotels India Private Limited		
Marriott operated hotels	All hotels and resorts in India whose operation is supervised, directed and controlled by Marriott or its affiliates using the brand names owned by or available to Marriott or its affiliates		
MWC	Mahindra World Centre		
Net borrowings	 (1) For Restated Consolidated Financials for SAMHI Hotels Ltd., Net borrowings = Non-current financial liabilities – Borrowings + Current financial liabilities – Borrowings + Interest accrued on borrowings – Cash 		

Term	Description		
	 and cash equivalents – Bank balances other than cash and cash equivalents Bank deposits (due to mature within 12 months from the reporting date) – Bank deposits (due to mature after 12 months from the reporting date)– (2) For Pro forma Financials for SAMHI Hotels Limited and ACIC SPVs, Net borrowings = Non-current financial liabilities – Borrowings + Current financial liabilities – Borrowings – Cash and cash equivalents – Bank balances other than cash and cash equivalents– 		
OMR	Old Mahabalipuram Road		
ORR	Outer Ring Road		
Restated loss for the year Margin	Restated loss for the year / Total income		
Total Income	Total income as per the Restated Consolidated Financial Information		
Total Income from Assets	Total Income from Assets represents revenue generated from our hotel operations (namely room revenue, food and beverage revenue, and revenue from recreation and other services, property management and space rentals) as well as other income which is directly attributable to our hotel operations		

Definitions for the Industry section

Term	Description	
ARR/Average Room Rate	Average Room Rate represents hotel room revenues divided by total number of	
	room nights sold in a given period (including rooms that were available for only	
	a certain portion of that period)	
Average Occupancy	Average Occupancy represents the total number of room nights sold expressed as a percentage of the total number of room nights available at our hotels	
Branded/ Chain Affiliated	Hotels affiliated to any domestic or international hotel brand. These hotels are	
Hotels	marketed under their brand/ affiliation	
CPI	Consumer price index	
CY	Calendar Year	
Economic Impact Report	World Travel and Tourism Council's Economic Impact 2019 Report	
Economy/ Budget	These are typically two-star hotels providing functional accommodations and limited services, while being focused on price consciousness	
FMCG	Fast-moving consumer goods	
IATA	International Air Transport Association	
Independent Hotels	An independent hotel is a hotel that is independently owned and operated. It	
	doesn't allow any other proprietors to use its name/ brand. Independent hotels are likely to operate in single or limited number of markets probably may be with limited services or product	
Luxury	Typically refers to the topmost tier of hotels. In India, these would generally be	
	classified as five-star deluxe hotels	
Mid-scale	These are usually three-to-four-star hotels with distinctly moderate room sizes and pricing. Hotels in this category may have select services and facilities	
Organised Hotels	Includes Branded/ Chain Affiliated Hotels and Independent Hotels	
PPP	Purchasing Power Parity	
PAR	Per Available Room	
Rebranding	An exercise when a hotel property gets affiliated to a different brand/ affiliation. This also includes changing from Independent Hotel to Chain Affiliated Hotel.	
RevPAR	Revenue per available room is calculated by multiplying ARR charged and the Average Occupancy achieved	
Staff-to-Room Ratio/ Staff-		
to-Key Ratio/ Staff Per Key	personnel engaged on a contractual basis) by number of available keys in our hotel	
Ratio	portfolio	
Upper Mid-scale	These hotels are full-service hotels, typically with lesser public areas and facilities, and relatively smaller room sizes, in comparison to Upper Upscale and Upscale hotels. In India, these would generally be classified as four-star hotels.	
Upper Upscale and Upscale	These are hotels which are more moderately positioned and priced than luxury hotels. Hotels in this category would have multiple dining and recreational	

Term	Description
	facilities with large public areas. In India, these would generally be classified as
	five-star hotels

Conventional and General Terms and Abbreviations

Term	Description		
AIF(s)	Alternative Investment Funds as defined in and registered with SEBI under the		
(-)	SEBI AIF Regulations		
Air Act	Air (Prevention and Control of Pollution) Act, 1981		
BSE	BSE Limited		
CAGR	Compounded Annual Growth Rate		
CARO	Companies (Auditor's Report) Order, 2016 and Companies (Auditor's Report)		
	Order, 2020		
CDSL	Central Depository Services (India) Limited		
CIN	Corporate Identity Number		
Companies Act 2013	The Companies Act, 2013, read with the rules, regulations, clarifications and modifications thereunder		
Consolidated FDI Policy	The consolidated FDI Policy, effective from October 15, 2020, issued by the DPIIT, and any modifications thereto or substitutions thereof, issued from time to time		
Copyright Act	Copyright Act, 1957		
Depositories Act	Depositories Act, 1996, read with the rules, regulations, clarifications and		
	modifications thereunder		
Depository	A depository registered with the SEBI under the Securities and Exchange Board of India (Depositories and Participants) Regulations, 1996		
Depository Participant	A depository participant as defined under the Depositories Act		
DIN	Director Identification Number		
DP ID	Depository Participant's identity number		
DPIIT	Department for Promotion of Industry and Internal Trade, Ministry of Commerce		
	and Industry, GoI		
EBLR	External Benchmark Lending Rate		
ECLGS	Emergency Credit Line Guarantee Scheme		
EIA Notification	Environment Impact Assessment Notification, 2006, issued by the Ministry of Environment, Forest and Climate Change		
Environment Protection Act	Environment Protection Act, 1986		
EPF Act	Employees' Provident Fund and Miscellaneous Provisions Act, 1952		
EPF	Employees' Provident Fund		
EPS	Earnings per share		
ESI Act	Employees' State Insurance Act, 1948		
ESI	Employees' State Insurance		
ESG	Environmental, social, and governance		
FCNR Account	Foreign Currency Non-Resident (Bank) Account established in accordance with provisions of FEMA		
FDI	Foreign direct investment		
FEMA	Foreign Exchange Management Act, 1999 read with rules and regulations thereunder		
Financial Year/fiscal/ Fiscal	The period of 12 months commencing on April 1 of the immediately preceding		
Year/ FY/ F.Y.	calendar year and ending on March 31 of that particular calendar year		
FPIs	A foreign portfolio investor who has been registered pursuant to the SEBI FPI Regulations		
FSI	Floor space index		
FVCI	Foreign Venture Capital Investors (as defined under the Securities and Exchange		
1 101	Board of India (Foreign Venture Capital Investors) Regulations) registered with		
GDP	the SEBI Gross Domestic Product		
GDP Gol/Central Covernment	Gross Domestic Product The Covernment of India		
Gol/ Central Government	The Government of India Goods and services tax		
GST	Goods and services tax		

Term	Description		
HUF(s)	Hindu undivided family(ies)		
ICAI	The Institute of Chartered Accountants of India		
ICRA	Investment Information and Credit Rating Agency		
IFRS	International Financial Reporting Standards		
IFSC	Indian Financial System Code		
Income Tax Act	Income Tax Act, 1961		
Ind AS	The Indian Accounting Standards notified under Section 133 of the Companies Act 2013 and referred to in the Ind AS Rules		
Ind AS 24	Indian Accounting Standard 24 on Related Party Disclosure issued by the MCA		
Ind AS Rules	Companies (Indian Accounting Standards) Rules, 2015 and the Companies (Indian Accounting Standards) Amendment Rules, 2016, as amended		
Indian GAAP	Generally Accepted Accounting Principles in India notified under Section 133 of the Companies Act 2013 and read together with paragraph 7 of the Companies (Accounts) Rules, 2014 and Companies (Accounting Standards) Amendment Rules, 2016		
INR or Rupee or ₹ or Rs.	Indian Rupee, the official currency of the Republic of India		
MCA	The Ministry of Corporate Affairs, Government of India		
Mutual Funds	Mutual funds registered with the SEBI under the SEBI (Mutual Funds) Regulations, 1996		
NACH	National Automated Clearing House		
NAV	Net asset value		
NCR	National Capital Region		
Net asset value per Equity	Net Worth divided by the weighted average number of Equity Shares outstanding		
Share	during the year		
Net Worth	Net worth is calculated as equity share capital plus other equity less capital reserve		
NEFT	National Electronic Fund Transfer		
NPCI	National Payments Corporation of India		
NR/ Non-resident	A person resident outside India, as defined under the FEMA and includes a Non-Resident Indian		
NRE Account	Non-Resident External Account		
NRI	Non-Resident Indian		
NSDL	National Securities Depository Limited		
NSE	The National Stock Exchange of India Limited		
OCB/ Overseas Corporate Body	A company, partnership, society or other corporate body owned directly or indirectly to the extent of at least 60% by NRIs including overseas trusts, in which not less than 60% of beneficial interest is irrevocably held by NRIs directly or		
	indirectly and which was in existence on October 3, 2003 and immediately before		
	such date had taken benefits under the general permission granted to OCBs under FEMA. OCBs are not allowed to invest in the Offer		
OCDs			
OCRDs	Optionally Convertible Debentures Optionally Convertible Redeemable Debentures		
	Per annum		
p.a. P/E Ratio	Price/Earnings Ratio		
PAN	Permanent account number		
PAT	Profit after tax		
RBI	The Reserve Bank of India		
Regulation S	Regulation S under the U.S. Securities Act		
REIT	Real Estate Investment Trusts		
RoNW /Return on Net Worth	Restated loss for the year / Net Worth		
RTGS	Real Time Gross Settlement		
SCRA	Securities Contracts (Regulation) Act, 1956		
SCRR	Securities Contracts (Regulation) Rules, 1957		
SEBI	Securities and Exchange Board of India constituted under the SEBI Act		
SEBI Act	Securities and Exchange Board of India Act, 1992		
SEBI AIF Regulations	Securities and Exchange Board of India (Alternative Investment Funds) Regulations, 2012		
SEBI BTI Regulations	Securities and Exchange Board of India (Bankers to an Offer) Regulations, 1994		

Term	Description	
SEBI FPI Regulations	Securities and Exchange Board of India (Foreign Portfolio Investors) Regulations,	
	2019	
SEBI ICDR Regulations	Securities and Exchange Board of India (Issue of Capital and Disclosure	
	Requirements) Regulations, 2018	
SEBI Listing Regulations	Securities and Exchange Board of India (Listing Obligations and Disclosure	
	Requirements) Regulations, 2015	
SEBI Merchant Bankers	Securities and Exchange Board of India (Merchant Bankers) Regulations, 1992	
Regulations		
SEBI SBEB Regulations	Securities and Exchange Board of India (Share Based Employee Benefits and	
	Sweat Equity) Regulations, 2021	
STT	Securities Transaction Tax	
Takeover Regulations	Securities and Exchange Board of India (Substantial Acquisition of Shares and	
	Takeovers) Regulations, 2011	
Trademarks Act	Trademarks Act, 1999	
U.S. GAAP	United States Generally Accepted Accounting Principles in the United States of	
	America	
U.S. Investment Company Act	U.S. Investment Company Act of 1940, as amended	
U. S. Securities Act	United States Securities Act, 1933, as amended	
US\$ or USD or US Dollar	United States Dollar, the official currency of the United States of America	
USA or U.S. or US	United States of America	
VAT	Value Added Tax	
Water Act	Water (Prevention and Control of Pollution) Act, 1974	
Wilful Defaulter	Wilful Defaulter as defined under Regulation 2(1)(III) of the SEBI ICDR	
	Regulations	

CERTAIN CONVENTIONS, USE OF FINANCIAL INFORMATION AND MARKET DATA AND CURRENCY OF PRESENTATION

Certain Conventions

All references in this Red Herring Prospectus to "India" are to the Republic of India and its territories possessions and all references herein to the "Government", "Indian Government", "GoI", "Central Government" or the "State Government" are to the Government of India, central or state, as applicable. All references in this Red Herring Prospectus to the "U.S.", "USA" or "United States" are to the United States of America.

Unless otherwise specified, any time mentioned in this Red Herring Prospectus is in Indian Standard Time ("IST"). Unless indicated otherwise, all references to a year in this Red Herring Prospectus are to a calendar year.

Unless indicated otherwise, all references to page numbers in this Red Herring Prospectus are to page numbers of this Red Herring Prospectus.

Financial Data

Unless stated or the context requires otherwise, the financial data in this Red Herring Prospectus is derived from our Restated Consolidated Financial Information. The Restated Consolidated Financial Information included in this Red Herring Prospectus is as of and for Financial Years ended March 31, 2021, March 31, 2022 and March 31, 2023 and have been prepared in accordance with the requirements of Section 26 of Part I of Chapter III the Companies Act 2013, Securities and Exchange Board of India (Issue of Capital and Disclosure Requirements) Regulations, 2018, as amended and the Guidance Note on Reports in Company Prospectuses (Revised 2019) issued by the Institute of Chartered Accountants of India ("ICAI") as amended from time to time (the "Guidance Note") as amended. For further information, see "*Financial Statements*" on page 267.

The Pro Forma Condensed Financial Information included in this Red Herring Prospectus has been prepared to show retroactively the impact of the ACIC Acquisition on our restated consolidated balance sheet as of March 31, 2023, as if such transaction was completed on March 31, 2023, and on our restated consolidated statement of profit and loss (including other comprehensive income) for the Financial Year 2023, as if such transaction was completed on April 1, 2022. For further information, see "*Pro Forma Condensed Financial Information*" on page 420.

Our Company's financial year commences on April 1 of the immediately preceding calendar year and ends on March 31 of that particular calendar year. Accordingly, all references to a particular fiscal or financial year are to the 12 month period commencing on April 1 of the immediately preceding calendar year and ending on March 31 of that particular calendar year.

There are differences between the Ind AS, the International Financial Reporting Standards (the "**IFRS**") and the Generally Accepted Accounting Principles in the United States of America (the "**U.S. GAAP**"). Accordingly, the degree to which the financial information included in this Red Herring Prospectus will provide meaningful information is entirely dependent on the reader's level of familiarity with Indian accounting policies and practices, the Companies Act, Ind AS and the SEBI ICDR Regulations. Any reliance by persons not familiar with Indian accounting policies and practices, the Companies Act 2013 and the SEBI ICDR Regulations, on the financial disclosures presented in this Red Herring Prospectus should accordingly be limited. We have not attempted to quantify or explain the differences between the financial data (prepared under Ind AS) and IFRS/USGAAP, nor have we provided a reconciliation thereof. We urge you to consult your own advisors regarding such differences and their impact on our financial data.

Unless the context otherwise indicates, any percentage amounts, as set forth in "*Risk Factors*", "*Our Business*" and "*Management's Discussion and Analysis of Financial Condition and Results of Operations*" on pages 32, 186 and 434, respectively, and elsewhere in this Red Herring Prospectus have been calculated on the basis of our Restated Consolidated Financial Information.

Certain figures contained in this Red Herring Prospectus, including our financial statements, have been subject to rounding-off adjustments. All decimals have been rounded off to two decimal points. In this Red Herring Prospectus, any discrepancies in any table between the sums of the amounts listed in the table and totals are due to rounding off. However, where any figures that may have been sourced from third-party industry sources are rounded off to other than two decimal points in their respective sources, such figures appear in this Red Herring Prospectus as rounded-off to such number of decimal points as provided in such respective sources.

Information included in the section "*Our Business*" in relation to certain operating data not otherwise included in the Restated Consolidated Financial Information and certain business information and data such as segment-wise and operator wise number of keys, Occupancy, Average Room Rate, RevPAR, Total Income by City, Average Cost per Key and Staff-to-Key ratio, among others have been reviewed and verified by Nangia & Co. LLP, Chartered Accountants, and confirmed by way of their certificate dated September 5, 2023.

Non-Generally Accepted Accounting Principles Financial Measures

Certain Non-GAAP financial measures relating to our financial performance such as Net Worth, Return on Net Worth, Net Asset Value per Equity Share, EBITDA, Adjusted EBITDA, Adjusted EBITDA Margin, Adjusted EBITDA from Assets, Total income from Assets and Adjusted EBITDA margin from Assets, have been included in this Red Herring Prospectus. We compute and disclose such Non-GAAP financial measures relating to our financial performance as we consider such information to be supplemental and useful measures of our business and financial performance. These Non-GAAP financial measures are supplemental measures of our performance and liquidity that are not required by, or presented in accordance with, Ind AS, Indian GAAP, IFRS or US GAAP. Further, these Non-GAAP financial measures should not be considered in isolation or construed as an alternative to cash flows, profit/ (loss) for the years/ period or any other measure of financial performance or as an indicator of our operating performance, liquidity, profitability or cash flows generated by operating, investing or financing activities derived in accordance with Ind AS, Indian GAAP, IFRS or US GAAP. In addition, these Non-GAAP financial measures are not standardised terms, hence a direct comparison of these Non-GAAP financial measures between companies may not be possible. These Non-GAAP financial measures and other information relating to financial performance may not be computed on the basis of any standard methodology that is applicable across the industry and therefore may not be comparable to financial measures of similar nomenclature that may be computed and presented by other companies and are not measures of operating performance or liquidity defined by Ind AS and may not be comparable to similarly titled measures presented by other companies and hence have limited usefulness as a comparative measure. For further details, please see "Risk Factors - External Risk Factors - Significant differences exist between Ind AS used to prepare our financial information and other accounting principles, such as US GAAP and IFRS, which may affect investors' assessments of our Company's financial condition" on page 74 and "Other Financial Information - Reconciliation of Non-GAAP Measures" on page 431.

Industry and Market Data

For the purpose of confirming our understanding of the industry in connection with the Offer, we have commissioned a report titled "*Indian Hospitality Industry Overview*" dated June 30, 2023 prepared by JLL ("**JLL Report**"). JLL has required us to include the following disclaimer in connection with the JLL Report:

"SAMHI Hotels Limited has commissioned Jones Lang LaSalle Property Consultants (India) Private Limited (hereinafter referred to as 'JLL') to prepare an independent Indian Hospitality Industry Overview Report (the "JLL Report") covering the Indian hotels and hospitality market. SAMHI Hotels Limited has obtained the JLL Report in connection with the Offer of its equity shares through a listing on recognised stock exchanges in India.

The JLL Report has been prepared for the sole use of SAMHI Hotels Limited for the purposes of the Offer. Given the nature of JLL Report same is prepared with the intent that the same shall restricted to be used by SAMHI Hotels Limited for the above-mentioned purpose only.

The JLL Report relies on information from market and public sources, which may not be completely accurate. Thus, such information has been crosschecked independently from other market and public sources to ascertain the broad credibility of information being provided by the market and public sources. Accordingly, such data and/or information provided and/or utilized in the report for the purposes of analysis have been done on best effort and knowledge basis.

The information in the JLL Report reflects prevailing conditions and JLL's view as of the date of the JLL Report, all of which are, accordingly, subject to change. In preparing this document, JLL has relied upon and assumed, without independent verification, the accuracy and completeness of all information available from public sources. Should any information or projection change in the future or not prevail, JLL shall not be responsible in relation to the same.

JLL is providing the JLL Report for information purposes only. JLL would like to highlight that the JLL Report does not take into account the individual circumstances, financial situation, investment objectives or requirements of a potential investor or any other person. It is intended to be used as a reference only and does not constitute advice, including without limitation, investment, legal, tax and financial or any other type of expert advice. Any recipient of the JLL Report, must, however, make its independent assessment of the various investment options with regard to the relevance and the adequacy of the information contained herein, and should make the investigations it deems necessary."

Aside from the above, unless otherwise stated, industry and market data used throughout this Red Herring Prospectus has been obtained or derived from publicly available information as well as sources of industry data/ industry publications. Industry publications generally state that the information contained in such publications has been obtained from publicly available documents from various sources believed to be reliable but their accuracy and completeness are not guaranteed and their reliability cannot be assured. The data used in these sources may have been reclassified or re-ordered by us for the purposes of presentation. Data from these sources may also not be comparable. The extent to which the industry and market data presented in this Red Herring Prospectus is meaningful depends upon the reader's familiarity with and understanding of the methodologies used in compiling such data. There are no standard data gathering methodologies in the industry in which we conduct our business and methodologies and assumptions may vary widely among different market and industry sources.

Such data involves risks, uncertainties and numerous assumptions and is subject to change based on various factors, including those discussed in "Risk Factors – Internal Risk Factors – This Red Herring Prospectus contains information from third party industry sources, including the JLL Report, which has been exclusively commissioned and paid for by our Company solely for the purposes of the Offer" on page 68. Accordingly, investment decisions should not be based solely on such information.

Currency and Units of Presentation

All references to "**Rupees**" or "**TNR**" or "**Rs**." are to Indian Rupees, the official currency of the Republic of India. All references to "**U.S. Dollar**" or "**USD**" or "**USS**" are to United States Dollar, the official currency of the United States of America.

In this Red Herring Prospectus, our Company has presented certain numerical information. All figures have been expressed in millions, except where specifically indicated. One million represents 10 lakhs or 1,000,000 and ten million represents 1 crore or 10,000,000. However, where any figures that have been sourced from third party industry sources may be expressed in denominations other than millions or may be rounded-off to other than two decimal points in their respective sources, such figures appear in this Red Herring Prospectus expressed in such denominations or rounded-off to such number of decimal points as provided in such respective sources.

Exchange Rates

This Red Herring Prospectus contains conversion of U.S. Dollar into Indian Rupees and this has been so presented to comply with the SEBI ICDR Regulations. This conversion should not be construed as a representation that those U.S. Dollars could have been, or can be converted into Indian Rupees, at any particular rate or at all.

The following table sets forth as of the dates/ period indicated, information with respect to the exchange rate between the Indian Rupee and the U.S. Dollar:

			(în ₹)
Currency	Exchange Rate as on March 31, 2023	Exchange Rate as on March 31, 2022	Exchange Rate as on March 31, 2021
1 US\$	82.22	75.81	73.50

Source: www.fbil.org.in

Note: In case March 31 of any of the respective years / period is a public holiday, the previous Working Day not being a public holiday has been considered.

Disclaimer of Marriott, one of the hotel operators

"The Marriott group (which includes Marriott and its affiliates) is not a promoter or sponsor of the Company. The Marriott group does not, and will not, vouch for the accuracy and completeness of any statements or information included in this Red Herring Prospectus and shall not be held responsible for the same. Further, our Company has no rights or interests over the intellectual property owned by the Marriott group."

Disclaimer of Hyatt, one of the hotel operators

"Neither Hyatt India Consultancy Private Limited nor any of its affiliates are associated with this Red Herring Prospectus or with the proposed initial public offering of shares of the Company, in any manner whatsoever. Hyatt RegencyTM and Hyatt PlaceTM and related marks are trademarks of Hyatt Corporation or its affiliates."

Disclaimer of IHG, one of the hotel operators

"Neither InterContinental Hotels Group (India) Private Limited nor any of its affiliates (together, the IHG Group) are associated with this Red Herring Prospectus or with the proposed initial public offering of shares of the Company, in any manner whatsoever. The IHG Group does not, or will not, vouch for the accuracy and completeness of any statements or information included in this Red Herring Prospectus and shall not be held responsible or liable to any party for the same."

Notice to Prospective Investors in the United States

The Equity Shares have not been recommended by any U.S. federal or state securities commission or regulatory authority. Furthermore, the foregoing authorities have not confirmed the accuracy or determined the adequacy of this Red Herring Prospectus or approved or disapproved the Equity Shares. Any representation to the contrary is a criminal offence in the United States. In making an investment decision, investors must rely on their own examination of our Company and the terms of the Offer, including the merits and risks involved. The Equity Shares offered in the Offer have not been and will not be registered under the United States Securities Act of 1933, as amended (the "U.S. Securities Act") or any other applicable law of the United States and, unless so registered, may not be offered or sold within the United States except pursuant to an exemption from, or in a transaction not subject to, the registration requirements of the U.S. Securities Act and applicable state securities laws. Accordingly, the Equity Shares are being offered and sold only outside the United States in offshore transactions as defined in and in compliance with Regulation S and the applicable laws of the jurisdiction where those offers and sales occur. See "*Other Regulatory and Statutory Disclosures – Eligibility and Transfer Restrictions*" on page 503.

The Equity Shares have not been and will not be registered, listed or otherwise qualified in any other jurisdiction outside India and may not be offered or sold, and Bids may not be made, by persons in any such jurisdiction except in compliance with the applicable laws of such jurisdiction.

FORWARD-LOOKING STATEMENTS

This Red Herring Prospectus contains certain "forward-looking statements". All statements regarding our expected financial condition and results of operations, business, plans and prospects are forward looking statements, which include statements with respect to our business strategy, our revenue and profitability, our goals and other matters discussed in this Red Herring Prospectus regarding matters that are not historical facts. These forward looking statements include statements with respect to our business strategy, our expected revenue and profitability, our goals and other matters discussed in this Red Herring Prospectus regarding matters that are not historical facts. These forward looking statements discussed in this Red Herring Prospectus regarding matters that are not historical facts. These forward looking statements can generally be identified by words or phrases such as "aim", "anticipate", "believe", "expect", "estimate", "intend", "likely to", "objective", "plan", "propose", "project", "will continue", "seek to", "strive to", "will pursue" or other words or phrases of similar import. Similarly, statements which describe our strategies, objectives, plans or goals are also forward-looking statements.

These forward-looking statements are based on our current plans, estimates and expectations and actual results may differ materially from those suggested by such forward-looking statements. All forward looking statements are subject to risks, uncertainties and assumptions about us that could cause actual results to differ materially from those contemplated by the relevant forward-looking statement. This could be due to risks or uncertainties associated with our expectations with respect to, but not limited to, regulatory changes in the industry we operate in and our ability to respond to them, our ability to successfully implement our strategy, our growth and expansion, technological changes, our exposure to market risks, general economic and political conditions in India that may have an impact on our business or investments, monetary and fiscal policies of India, inflation, deflation, unanticipated turbulence in interest rates, foreign exchange rates, equity prices or other rates and prices, the general performance of Indian and global financial markets, changes in the competitive landscape and incidence of any natural calamities and/or violence. Significant factors that could cause our actual results to differ materially include, but are not limited to:

- Inability to realize anticipated growth opportunities and synergies from acquired assets;
- Inability to obtain waivers for non-compliances in relation to covenants under financial agreements;
- Inadequate cash flows to meet the demands of the capital-intensive industry we operate in;
- Termination or non-renewal of material hotel operator services and/or agreements;
- Adverse developments affecting hotels or geographies from where significant portions of our business are concentrated;
- Non-compliance with the terms of lease agreements in relation to buildings where certain of our hotels are located, or our inability renew the same or enter into new agreements;
- Inability to attract and retain qualified personnel, including our senior management;
- Adverse outcomes in certain litigations in which our Company and our Subsidiaries are involved;
- Seasonal and cyclical variations in the hospitality industry in India; and
- Inclusion of qualifications and emphasis of matter paragraphs in the audit reports of our Company.

For a further discussion of factors that could cause our actual results to differ, see "*Risk Factors*", "*Our Business*" and "*Management's Discussion and Analysis of Financial Condition and Results of Operations*" on pages 32, 186 and 434, respectively. By their nature, certain market risk disclosures are only estimates and could be materially different from what actually occurs in the future. As a result, actual future gains or losses could materially differ from those that have been estimated. Forward-looking statements reflect our current views as of the date of this Red Herring Prospectus and are not a guarantee of future performance. Although we believe that the assumptions on which such statements are based are reasonable, any such assumptions as well as the statements based on them could prove to be inaccurate.

We cannot assure investors that the expectations reflected in these forward-looking statements will prove to be correct. Given these uncertainties, investors are cautioned not to place undue reliance on such forward-looking statements and not to regard such statements as a guarantee of future performance.

Neither our Company, the Selling Shareholders, our Directors, nor the Syndicate, or any of their respective affiliates have any obligation to update or otherwise revise any statements reflecting circumstances arising after the date hereof or to reflect the occurrence of underlying events, even if the underlying assumptions do not come to fruition. In accordance with the requirements of SEBI, our Company and the BRLMs will ensure that investors in India are informed of material developments from the date of the filing of the Red Herring Prospectus until the receipt of final listing and trading approvals by the Stock Exchanges for the Equity Shares pursuant to the Offer. Each Selling Shareholder (severally and not jointly) will ensure that the Company is informed of material developments relating to and undertakings confirmed or undertaken by such Selling

Shareholder and its portion of the Offered Shares in this Red Herring Prospectus, from the date hereof, until the receipt of final listing and trading approvals from the Stock Exchanges. Further, only statements and undertakings which are confirmed or undertaken by each Selling Shareholder, as the case may be, in this Red Herring Prospectus shall be deemed to be statements and undertakings made by such Selling Shareholder as of the date of this Red Herring Prospectus.

SUMMARY OF THIS RED HERRING PROSPECTUS

The following is a general summary of the terms of the Offer and is neither exhaustive, nor does it purport to contain a summary of all the disclosures in this Red Herring Prospectus or all details relevant to prospective investors. This summary should be read in conjunction with, and is qualified in its entirety by, the more detailed information appearing elsewhere in this Red Herring Prospectus, including the sections entitled "*Risk Factors*", "*Capital Structure*", "*Objects of the Offer*", "*Industry Overview*", "*Our Business*", "*Offer Procedure*" and "*Main Provisions of the Articles of Association*" beginning on pages 32, 101, 117, 166, 186, 519 and 539, respectively.

Summary of Business

We are a prominent branded hotel ownership and asset management platform in India, with the third largest inventory of operational keys (owned and leased) in India as of March 31, 2023 (*Source: JLL Report*). Within 12 years of starting our business operations, we have built a portfolio of 3,839 keys across 25 operating hotels in 12 of India's key urban consumption centers, including Bengaluru (Karnataka), Hyderabad (Telangana), National Capital Region, Pune (Maharashtra), Chennai (Tamil Nadu) and Ahmedabad (Gujarat), as of March 31, 2023^{*}. All of our hotels are in the Upper Upscale and Upscale, Upper Mid-scale and Mid-scale hotel segments. Our hotels typically operate under long-term management contracts with established and well recognized global hotel operators such as Marriott, Hyatt and IHG.

*Does not include the 962 keys across six hotels and a parcel of land for the development of a hotel in Navi Mumbai that we acquired pursuant to the ACIC Acquisition, which we completed on August 10, 2023.

Summary of Industry in which our Company operates

The Indian travel and tourism industry is expected to demonstrate strong demand growth between 2019 and 2028 with a CAGR of 10.35%. The Indian hospitality industry directly benefits from economic growth in India. Rapid urbanization, expansion of office market, increasing domestic travel, low set-up costs as compared to other developed and developing economies, initiatives from the Government of India and the availability of an established talent pool provide strong demand for the hospitality industry in the foreseeable future. On the back of this surge in domestic consumption and underlying GDP growth, the Indian hospitality industry is seeing strong capacity utilization in recent quarters of the Financial Year 2023. *(Source: JLL Report)*

Promoters

Our Company does not have an identifiable promoter in terms of SEBI ICDR Regulations and the Companies Act 2013.

Offer Size

Offer	[●] Equity Shares, aggregating to ₹ [●] million
of which	
Fresh Issue ⁽¹⁾	[●] Equity Shares, aggregating up to ₹ 12,000 million
Offer for Sale ⁽²⁾	Up to 13,500,000 Equity Shares, aggregating to ₹ [•] million by the Selling Shareholders (comprising up to 8,428,510 Equity Shares aggregating to ₹ [•] million by Blue Chandra, up to 4,931,490 Equity Shares aggregating to ₹ [•] million by GSA and up to 140,000 Equity Shares aggregating to ₹ [•] million by GTI)

⁽¹⁾ The Offer has been authorized by our Board pursuant to its resolution dated March 9, 2023 and the Fresh Issue has been approved by the Shareholders pursuant to their resolution dated March 11, 2023. Further, our IPO Committee has taken on record the consent of each of the Selling Shareholders to participate in the Offer for Sale pursuant to its resolution dated September 3, 2023.

(2) Each of the Selling Shareholders, severally and not jointly, has authorized its participation in relation to its respective portion of the Offered Shares in the Offer for Sale and the Offered Shares are within the thresholds prescribed under Regulation 8A of the SEBI ICDR Regulations, to the extent applicable. For details see "Other Regulatory and Statutory Disclosures" on page 499.

The Offer and Net Offer shall constitute $[\bullet]$ % and $[\bullet]$ % respectively, of the post-Offer paid up equity share capital of our Company.

Objects of the Offer

The Net Proceeds are proposed to be used in accordance with the details provided in the following table:

Particulars	Amount (₹ in million)
Repayment/ prepayment/ redemption, in full or in part, of certain borrowings availed of by our	9,000.00
Company and our Subsidiaries including payment of the interest accrued thereon	
General corporate purposes*	[•]
*To be finalised upon determination of the Offer Price and updated in the Prospectus prior to filing with the	e RoC. The amount utilised for
general corporate purposes shall not exceed 25.00% of the Net Proceeds of the Fresh Issue.	

For further details, see "Objects of the Offer" on page 117.

Aggregate pre-Offer shareholding of the Selling Shareholders

The aggregate pre-Offer equity shareholding of each of our Selling Shareholders as on the date of this Red Herring Prospectus and pre-Offer is set forth below:

S. No.	Selling Shareholder	Pre-Offer Equity Shares of face value of ₹ 1 each*	Percentage of pre-Offer equity share capital (%)
1.	Blue Chandra Pte. Ltd.	37,641,140	30.65%
2.	Goldman Sachs Investments Holdings (Asia) Limited	22,023,692	17.94%
3.	GTI Capital Alpha Pvt Ltd	13,747,395	11.20%

* As on the date of this Red Herring Prospectus, there are no outstanding vested options pursuant to Employee Stock Option Plan 2023-- I.

Summary of Restated Consolidated Financial Information

The summary of the financial information of the Company as per the Restated Consolidated Financial Information is set forth below. For further information, see "*Financial Statements*" on page 267.

(₹ in million, unless otherwis								
As at and for the year ended March	As at and for the year ended March	As at and for the year ended March						
31, 2023	31, 2022	31, 2021						
85.33	76.27	76.27						
(8,714.33)	(7,026.27)	(2,592.76)						
7,614.20	3,331.04	1,792.50						
7,385.70	3,227.43	1,695.80						
228.50	103.61	96.70						
(3,385.86)	(4,432.53)	(4,777.27)						
(43.93)	(58.12)	(62.64)						
(43.93)	(58.12)	(62.64)						
(113.07)	(92.12)	(33.99)						
27,875.40	25,976.89	24,244.01						
6,346.95	2,191.03	5,164.02						
20,552.81	23,742.21	18,706.29						
975.64	43.65	373.70						
	year ended March 31, 2023 85.33 (8,714.33) 7,614.20 7,385.70 228.50 (3,385.86) (43.93) (43.93) (113.07) 27,875.40 6,346.95 20,552.81	As at and for the year ended March 31, 2023 As at and for the year ended March 31, 2023 85.33 76.27 (8,714.33) (7,026.27) 7,614.20 3,331.04 7,385.70 3,227.43 228.50 103.61 (3,385.86) (4,432.53) (43.93) (58.12) (113.07) (92.12) 27,875.40 25,976.89 6,346.95 2,191.03 20,552.81 23,742.21						

Notes:

(1) Net worth means equity share capital + Other equity - Capital reserve.

⁽²⁾ Total income as per the Restated Consolidated Financial Information.

⁽³⁾ Revenue from operations as per the Restated Consolidated Financial Information.

(4) Other income as per the Restated Consolidated Financial Information.

⁽⁵⁾ Net asset value per Equity Share = Net worth / Weighted average numbers of Equity Shares outstanding during the year.

⁽⁶⁾ Inclusive of FCCDs that have converted prior to filing of the Red Herring Prospectus with the RoC.

⁽⁷⁾ The above ratios have been computed on the basis of the Restated Consolidated Financial Information.

(8) Pursuant to the annual general meeting of the shareholders held on December 22, 2022, the shareholders approved the increase of the existing authorized share capital of the Company from ₹ 130.00 million to ₹ 250.00 million.

For details, see "Financial Statements" beginning on page 267.

Qualifications of the Auditors which have not been given effect to in the Restated Consolidated Financial Information

Our Statutory Auditors have not made any qualifications in the examination report that have not been given effect to in the Restated Consolidated Financial Information.

Summary of Outstanding Litigation

A summary of outstanding litigation proceedings involving our Company, our Directors and our Subsidiaries as on the date of this Red Herring Prospectus as per the Materiality Policy, is provided below:

Name of Entity*	Criminal proceedings	Tax proceedings	Statutory or regulatory proceedings	Material civil litigation	Aggregate amount involved (₹ in million)*
Company					
By the Company	-	-	-		1 10.35
Against the Company	-	4	1		- 5.56
Directors					
By the Directors	-	-	-		
Against the Directors	-	-	-		
Subsidiaries					
By the Subsidiaries	1	-	-		1 29.84
Against the Subsidiaries	2	43	6	8	3 911.48
Total	3	47	7	10	957.23

*To the extent quantifiable.

Further, as on the date of this Red Herring Prospectus, there are no pending litigation involving our Group Company which will have a material impact on our Company.

For further details of the outstanding litigation proceedings, see "Outstanding Litigation and Material Developments" on page 482.

Risk factors

Investors are advised to read the risk factors carefully before taking an investment decision in the Offer.

Please see "*Risk Factors*" on page 32.

Further, please see below the top 10 risk factors:

S. No.	Risk Category	Description of Risk
1.	Financial and operational risk	We were not in compliance with certain covenants under certain of our financing agreements in the past, and in case of any breach of covenants in the future, such non-compliance, if not waived, could adversely affect our business, results of operations and financial condition.
2.	Financial and operational risk	We have experienced restated losses and negative net worth in recent years.
3.	Financial and operational risk	Our indebtedness and the conditions and restrictions imposed by our financing arrangements may limit our ability to grow our business. Any failure on our part to satisfactorily comply with any condition or covenant under our financing agreements, or any new financing agreements we may enter into, in the future may lead to an event of default.
4.	Financial and operational risk	The audit reports for our audited consolidated financial statements as of and for the Financial Years 2023 and 2022 include references to certain emphasis of matter paragraphs and qualifications, and the audit report for our audited consolidated financial statements as of and for the Financial Year 2021 includes references to a material uncertainty relating to going concern. Further, the assurance report for the Pro Forma Condensed Financial Information includes reference to an emphasis of matter paragraph.
5.	Seasonality risk	Our business is subject to seasonal and cyclical variations that could result in fluctuations in our results of operations. The hospitality industry is cyclical, and demand for hotel rooms, occupancy levels and room rates realized by owners of hotels experience increases and decreases through macroeconomic cycles. As a result, our room rates, sales and results of operations may fluctuate significantly from period to period.
6.	Operational and contractual risk	We derive a substantial majority of our revenues from hotels managed by third-party operators, namely Marriott, Hyatt and IHG. If our hotel operator services agreements or other related agreements are terminated or not renewed, our business, results of

S. No.	Risk Category	Description of Risk
		operations and financial condition may be adversely affected.
7.	Operational and concentration risk	A significant portion of our revenues are derived from a few hotels and from hotels concentrated in a few geographical regions. Any adverse developments affecting such hotels or regions, including due to social, political, economic or other factors, could have an adverse effect on our business, results of operation and financial condition.
8.	Operational risk	The success of the ACIC Acquisition or other acquisitions that we undertake depend, in part, on our ability to realize the anticipated growth opportunities and synergies from integrating these businesses, which requires substantial management attention and efforts as well as additional expenditures. If we are unable to realize the anticipated growth opportunities and synergies from the assets we acquire, our business, financial condition, cash flows and results of operations may be adversely affected.
9.	Pricing risk	Our market capitalization to Total Income multiple, market capitalization to tangible assets multiple and enterprise value to EBITDA multiple based on the Offer Price may not be indicative of our market price on listing or thereafter.
10.	Financial and operational risk	A substantial portion of the Net Proceeds will be utilized for the repayment, prepayment and/or redemption of indebtedness availed of by our Company and our Subsidiaries. Accordingly, the Net Proceeds will not be available for any capital expenditure or creation of tangible assets by our Company.

Summary of contingent liabilities of our Company and Subsidiaries (except ACIC SPVs)

The following is a summary table of our contingent liabilities (except ACIC SPVs) as at March 31, 2023:

	(₹ in million)
Particulars	As at March 31, 2023
Income Tax Act, 1961 (A)	113.52
Finance Act, 1994 (Service Tax) (B)	90.72
Goods and Service Tax Act, 2017 (C)	26.50
Other Matters (D)	45.00
Total Demand (A+B+C+D)	275.74

For details, see "Financial Statements – Annexure VII – Notes to Restated Consolidated Financial Information - Note 41 – Contingent liabilities and commitments" on page 390.

Summary of Related Party Transactions

The following is the summary of transactions with related parties as at and during Fiscals 2023, 2022 and 2021, entered into by our Company with related parties and as per the requirements under Ind AS read with the SEBI ICDR Regulations:

	Particu	ulars	For	For the year ended			Related party transactions as a % of revenue from operations			
							For the year e	nded		
Nature of transaction	Related parties with whom transactions have taken place	Name of the KMP	March 31, 2023	March 31, 2022	March 31, 2021	March 31, 2023	March 31, 2022	March 31, 2021		
Interest income on unsecured loan	Key Managerial Personnel (KMP), Relatives of KMP and Enterprises in which KMP have control or exercise significant influence	Ashish Jakhanwala (Chairman, Managing Director and Chief Executive Officer)	3.03	3.03	3.03	0.04%	0.09%	0.18%		
Interest expense on Optionally convertible debentures (unsecured)	Key Managerial Personnel (KMP), Relatives of KMP and Enterprises in which KMP have control or exercise significant influence	Ashish Jakhanwala (Chairman, Managing Director and Chief Executive Officer)	32.91	8.23	-	0.45%	0.26%	-		
Reimbursement of expenses	Entities having significant influence	-	-	5.64	-	-	0.17%	-		
Issue of Optionally Convertible Debentures (unsecured)		Ashish Jakhanwala (Chairman, Managing Director and Chief Executive Officer)	-	38.50	-	-	1.19%	-		

	Partic	ulars	For	For the year ended			Related party transactions as a % of revenue from operations			
						For the year ended			ended	
Nature of transaction	Related parties with whom transactions have taken place	Name of the KMP	March 31, 2023	March 31, 2022	March 31, 2021		March 31, 2023	March 31, 2022	March 31, 2021	
	significant influence									
Issue of equity share capital (including share premium)	Key Managerial Personnel (KMP), Relatives of KMP and Enterprises in which KMP have control or exercise significant influence	Ashish Jakhanwala (Chairman, Managing Director and Chief Executive Officer)	77.70	-	-		1.05%	-		
Director's sitting fees	Key Managerial Personnel (KMP), Relatives of KMP and Enterprises in which KMP have control or exercise significant influence	Archana Capoor (Independent Director)	0.10	-	-		0.00%	-		
Director's sitting fees	Key Managerial Personnel (KMP), Relatives of KMP and Enterprises in which KMP have control or exercise	Manav Thadani (Director)	0.10	-	-		0.00%	-		

	Partic	ulars	For the year ended			Related party transactions as a % of revenue from operations			
						For the year ended			ended
Nature of transaction	Related parties with whom transactions have taken place	Name of the KMP	March 31, 2023	March 31, 2022	March 31, 2021		March 31, 2023	March 31, 2022	March 31, 2021
	significant influence								
Director's sitting fees	Key Managerial Personnel (KMP), Relatives of KMP and Enterprises in which KMP have control or exercise significant influence	Krishan Dhawan (Independent Director)	0.20	-	-		0.00%	-	-
Director's sitting fees	Key Managerial Personnel (KMP), Relatives of KMP and Enterprises in which KMP have control or exercise significant influence	Aditya Jain (Independent Director)	0.10	-	-		0.00%	-	
Director's sitting fees	Key Managerial Personnel (KMP), Relatives of KMP and Enterprises in which KMP have control or exercise	Michael David Holland (Independent Director)	0.10	-	-		0.00%	-	-

	Particu	For t	For the year ended		Related party transactions as a % of revenue from operations				
								For the year e	nded
Nature of transaction	Related parties with whom transactions have taken place	Name of the KMP	March 31, 2023	March 31, 2022	March 31, 2021		March 31, 2023	March 31, 2022	March 31, 2021
	significant influence								
Key management personnel compensation	Key Managerial Personnel (KMP), Relatives of KMP and Enterprises in which KMP have control or exercise significant influence	Ashish Jakhanwala (Chairman, Managing Director and Chief Executive Officer) and Rajat Mehra (Chief Financial Officer)	76.84	70.45	55.93		1.04%	2.18%	3.30%

Particulars		Percentage	
Total Employee Cost Expenses	Fiscal 2023	Fiscal 2022	Fiscal 2021
% of Total Employee Cost Expenses being made towards related party (based on Restated Consolidated Financial	6.25%	7.78%	6.46%
Information)			

For details of the related party transactions and as reported in the Restated Consolidated Financial Information, see "*Financial Information – Note 40 – Related party disclosures*" on page 379.

Financing arrangements

There have been no financing arrangements whereby our Directors and their relatives have financed the purchase by any other person of securities of our Company other than in the normal course of business of the financing entity during a period of six months immediately preceding the date of the Draft Red Herring Prospectus and this Red Herring Prospectus.

Weighted average cost of acquisition of all shares transacted in the last one year, eighteen months and three years preceding the date of this Red Herring Prospectus

The details of weighted average cost of acquisition of all shares transacted in the last one year, eighteen months, and three years preceding the date of this Red Herring Prospectus is as follows:

Period	Weighted Average Cost of Acquisition (in ₹)*	Cap Price is 'X' times the Weighted Average Cost of Acquisition **	Range of acquisition price: Lowest Price – Highest Price (in ₹)*
Last one year	226.76	[•]	130.22 - 238.15
Last eighteen months	226.76	[•]	130.22 - 238.15
Last three years	226.76	[•]	130.22 - 238.15

* As certified by Nangia & Co. LLP, Chartered Accountants, by way of their certificate dated September 5, 2023.

** To be updated upon finalization of price band

Details of price at which Equity Shares were acquired by our Selling Shareholders and Shareholders with right to nominate directors or other rights in the last three years preceding the date of this Red Herring Prospectus

Except as stated below, there were no Equity Shares acquired by our Selling Shareholders and Shareholders with right to nominate directors or other rights in the last three years preceding the date of this Red Herring Prospectus

S.No	Name of Selling Shareholders and other Shareholders	Date Acquisition	of Number Shares	of Cost acquisition per share	of Mode of price Acquisition
Selling Shareholders	NIL	NIL	NIL	NIL	NIL
Other Shareholders entitled with right to nominate directors and any other rights*	Asiya Capital	10.08.23	3,74,62,680	238.15	Other than cash

* A nominee director was appointed on the Board, pursuant to the share subscription and purchase agreement dated March 30, 2023 between the Company, Asiya Capital and the ACIC SPVs.

Weighted average price at which the Equity Shares were acquired by each of the Selling Shareholders in the last one year preceding the date of this Red Herring Prospectus

There were no Equity Shares acquired by our Selling Shareholders in the last one year preceding the date of this Red Herring Prospectus.

Average cost of acquisition of equity shares of the Selling Shareholders

The average cost of acquisition per Equity Share to the Selling Shareholders as at the date of this Red Herring Prospectus is:

Selling Shareholder	Number of Equity Shares acquired	Average cost of acquisition per Equity Share (in ₹)*
Blue Chandra Pte. Ltd.	37,641,140	127.01
Goldman Sachs Investments Holdings (Asia) Limited	22,023,692	208.81
GTI Capital Alpha Pvt. Ltd.	13,747,395	127.94

Pursuant to shareholders resolution dated August 2, 2019 each Equity Share of our Company of face value of Rs 10 each was split into 10 equity shares of 1 each.

* As certified by Nangia & Co. LLP Chartered Accountants by way of their certificate dated September 5, 2023.

Details of pre-IPO placement

Our Company has not and is not undertaking any Pre-IPO Placement.

As on the date of the Draft Red Herring Prospectus, our Company, Blue Chandra and GSA, in consultation with the BRLMs, had retained the flexibility to consider a further issue of Equity Shares, by way of a pre-IPO placement of Equity Shares, aggregating up to ₹2,000 million, prior to filing of the Red Herring Prospectus with the RoC. If the Pre-IPO Placement was undertaken, the Fresh Issue size was to be reduced to the extent of such pre-IPO placement, subject to the Offer complying with Rule 19(2)(b) of the SCRR.

Issue of Equity Shares for consideration other than cash or bonus issue in the last one year

For details of the issue of Equity Shares for consideration other than cash in the last one year, see "Capital Structure – Share Capital History of our Company - History of equity share capital of our Company" on page 101.

Split/ Consolidation of equity shares in the last one year

Our Company has not undertaken a split or consolidation of Equity Shares in the one year preceding the date of this Red Herring Prospectus.

Exemption from complying with any provisions of securities laws, if any, granted by SEBI

Our Company has not sought any exemption from complying with any provisions of securities laws, as on the date of this Red Herring Prospectus.

SECTION II – RISK FACTORS

An investment in our Equity Shares involves a high degree of risk. Prospective investors should carefully consider all the information in this Red Herring Prospectus, including the risks and uncertainties described below, before making an investment in our Equity Shares. The financial and other related implications of the risks described in this section, to the extent quantifiable, have been disclosed in the risk factors below. The risks described below are not the only ones relevant to us or our Equity Shares, the industry and segments in which we currently operate or propose to operate. Additional risks and uncertainties, not presently known to us or that we currently believe to be immaterial may also impair our businesses, results of operations, financial condition and cash flows. If any of the following risks, or other risks that are not currently known or are currently deemed immaterial, actually occur, our businesses, results of operations, financial condition and cash flows could suffer, the trading price of our Equity Shares could decline, and prospective investors may lose all or part of their investment.

To obtain a complete understanding of our Company, prospective investors should read this section in conjunction with "Our Business", "Industry Overview" and "Management's Discussions and Analysis of Financial Condition and Results of Operations" beginning on pages 186, 166 and 434, respectively, as well as the financial, statistical and other information contained in this Red Herring Prospectus. In making an investment decision, prospective investors must rely on their own examination of us and the terms of the Offer including the merits and risks involved. Prospective investors should consult their tax, financial and legal advisors about the particular consequences to them of an investment in our Equity Shares.

Prospective investors should pay particular attention to the fact that our Company and Subsidiaries are incorporated under the laws of India and are subject to a legal and regulatory environment, which may differ in certain respects from that of other countries. Our Financial Year commences on April 1 and ends on March 31 of the subsequent year, and references to a particular Financial Year are to the 12 months ended March 31 of that year.

This Red Herring Prospectus also contains forward-looking statements that involve risks, assumptions, estimates and uncertainties. Our actual results could differ materially from those anticipated in these forward-looking statements as a result of certain factors, including the considerations described below and elsewhere in this Red Herring Prospectus. For details, see "Forward-looking Statements" beginning on page 20.

The industry-related information contained in this section is derived from a report titled "India Hospitality Industry Overview" dated June 30, 2023, prepared by Jones-Lang LaSalle Property Consultants (India) Private Limited ("JLL"), which has been exclusively commissioned and paid for by our Company in connection with the Offer (the "JLL Report"), pursuant to a letter agreement dated December 19, 2022. JLL is an independent agency and has no relationship with our Company, our Directors or our KMPs. A copy of the JLL Report will be made available on the website of our Company at http://www.samhi.co.in/pdf/industryreport.pdf from the date of filing of this Red Herring Prospectus until the Bid/Offer Closing Date.

Internal Risk Factors

1. We were not in compliance with certain covenants under certain of our financing agreements in the past, and in case of any breach of covenants in the future, such non-compliance, if not waived, could adversely affect our business, results of operations and financial condition.

Our borrowings require us to comply with certain covenants and conditions, such as maintaining a specified RevPAR or certain financial ratios, which are tested periodically. See also "– Our indebtedness and the conditions and restrictions imposed by our financing arrangements may limit our ability to grow our business." on page 34.

In the past three Financial Years, and as of the date of this Red Herring Prospectus, due to the impact of the COVID-19 pandemic on our revenues and indebtedness levels, our Company and certain of our Subsidiaries were not in compliance with certain financial covenants under several financing agreements. The total outstanding principal amount under such financing agreements was ₹10,429.27 million as of June 30, 2023. Details of all instances of non-compliances during the last three Financial Years under our outstanding financing agreements as of June 30, 2023 are set forth below:

		Period of non-	
Legal entity	Lender	compliance	Nature of covenants
Our Company	IndusInd Bank Ltd	Financial Year 2023	Minimum debt service
		Financial Year 2022	coverage ratio
		Financial Year 2021	
SAMHI Gurgaon	IndusInd Bank Ltd	Financial Year 2023	 Minimum debt service
		Financial Year 2022	coverage ratio
		Financial Year 2021	
		Financial Year 2023	 Maximum debt to EBITDA
		Financial Year 2022	ratio
		Financial Year 2021	
		Financial Year 2023	Maximum bank borrowing
		Financial Year 2022	to tangible net worth ratio
		Financial Year 2021	
SAMHI	Standard Chartered	Financial Year 2022	 Minimum debt service
Ahmedabad	Bank Ltd	Financial Year 2021	coverage ratio
		Financial Year 2022	Minimum RevPAR
		Financial Year 2021	
	Piramal Enterprises	Financial Year 2023	Maximum debt to EBITDA
	Ltd	Financial Year 2022	ratio
Caspia	Standard Chartered	Financial Year 2023	Minimum debt service
1	Bank Ltd	Financial Year 2022	coverage ratio
		Financial Year 2021	6
		Financial Year 2023	Minimum RevPAR
		Financial Year 2022	
		Financial Year 2021	
	HDFC Bank Ltd	Financial Year 2023	Maximum total outstanding
		Financial Year 2022	liabilities to tangible net
			worth ratio
		Financial Year 2023	Minimum debt service
		Financial Year 2022	coverage ratio
		Financial Year 2021	
	State Bank of India	Financial Year 2022	Minimum gross debt
			service coverage ratio
		Financial Year 2023	Minimum interest coverage
		Financial Year 2022	ratio
		Financial Year 2023	Maximum long-term debt
		Financial Year 2023	to EBITDA ratio
		Financial Year 2021	to EDITDA Tatto
Ascent	HDFC Ltd	Financial Year 2023	Minimum debt service
1 1500111		Financial Year 2023	• Winnihum debt service coverage ratio
		Financial Year 2022	coverage fatto
	Piramal Enterprises	Financial Year 2023	Maximum debt to EBITDA
	Ltd	Financial Year 2023	
	Liu	i manetal i cal 2022	ratio

We have obtained waivers from the relevant lenders with respect to all the above-mentioned instances of non-compliances, and none of our lenders have required us to repay any part of our borrowings, undertaken any other enforcement actions or otherwise exercised their rights under the financing agreements as a result of any of our non-compliances.

However, such waivers only apply to past defaults and we cannot assure you that we will continue to be able to comply with the relevant covenants under our financing agreements in the future. In the past three Financial Years, we have not had any non-compliance with financial or other covenants for our FCCDs (all of our outstanding FCCDs were converted into one Equity Share on August 31, 2023). However, any breach of financial or other covenants under our financing agreements in the future, if not waived, could lead to an event of default. Such events of default may result in lenders taking actions such as the termination of our credit facilities, the acceleration of the repayment of the debt, the imposition of penalty interest, the enforcement of security interests or the conversion of part or whole of the outstanding amount of the facility into equity shares, among others. An event of default under certain financing agreements may also trigger cross defaults under certain of our other financing agreements. We cannot assure you that our lenders will not exercise their rights or remedies under loan documents in the future.

2. We have experienced restated losses and negative net worth in recent years.

We experienced restated loss for the last three Financial Years and negative net worth as at March 31, 2023, 2022 and 2021, as set forth in the following table:

	As at and	As at and for the Financial Year				
	2023	2023 2022 2021				
Particulars		(₹ in million)				
Restated loss for the year	(3,385.86)	(4,432.53)	(4,777.27)			
Net worth	(8,714.33)	(7,026.27)	(2,592.76)			

For a reconciliation of net worth, see "Other Financial Information - Reconciliation of Non-GAAP Measures" on page 431.

We cannot assure you that we will not incur losses or experience negative net worth in the future. For further details, see "*Financial Statements*" and "*Management's Discussion and Analysis of Financial Condition and Results of Operations*" beginning on pages 267 and 434, respectively.

3. Our indebtedness and the conditions and restrictions imposed by our financing arrangements may limit our ability to grow our business.

We operate in a capital-intensive industry and, as of June 30, 2023, we had outstanding borrowings (comprising current and non-current borrowings, current portion of non-current borrowings as well as interest accrued on borrowings) of ₹28,124.86 million on a consolidated basis (excluding the indebtedness of the ACIC SPVs). Our outstanding borrowings as of June 30, 2023 included accrued interest of ₹1,428.98 million on 1,260,000 FCCDs. All the outstanding FCCDs were converted into one Equity Share on August 31, 2023 and we propose to utilize a portion of the Net Proceeds to repay the interest accrued on the FCCDs. Our outstanding borrowings also include NCDs (unsecured) that we have issued to Mercer Investments (Singapore) Pte. Ltd., GTI Capital Epsilon Pvt Ltd and IFC. As of June 30, 2023, our outstanding NCDs (unsecured) amounted to ₹1,965.71 million. We generally raise debt for the purpose of funding capital expenditure, including for renovation and rebranding of hotels, and refinancing existing loans. For further details related to our outstanding borrowings and financing arrangements, including the outstanding amount of our NCDs (unsecured) and a description of the range of interest typically payable under our financing agreements, see "*Financial Indebtedness*" beginning on page 267.

The table below sets forth details of our debt service coverage ratio and interest coverage ratio for the years indicated:

	For t	For the Financial Year			
	2023	2022	2021		
Debt service coverage ratio ⁽¹⁾ (in times)	0.12	(0.07)	(0.49)		
Interest coverage ratio ⁽²⁾ (in times)	0.49	(0.23)	(1.25)		

Notes:

(1) Debt service coverage ratio = (Restated earnings/(loss) before finance cost, depreciation and amortisation, exceptional items and tax - Depreciation and amortisation expense) / (Repayment of long term borrowings + Finance costs paid).

(2) Interest coverage ratio = (Restated earnings/(loss) before finance cost, depreciation and amortisation, exceptional items and tax - Depreciation and amortisation expense) / Finance costs paid.

For further details, see "Other Financial Information - Reconciliation of Non-GAAP Measures" on page 431.

During the Financial Years 2022 and 2021, we employed multiple sources of financing to meet our obligations towards interest and debt servicing, including our revenue from operations, funds borrowed from shareholders and affiliates of shareholders (₹303.00 million during the Financial Year 2022 and ₹870.00 million during the Financial Year 2021), funds borrowed from banks including ECLGS loan (ECLGS loan of ₹2,960.80 million during the Financial Year 2022 and ₹1,852.32 million during the Financial Year 2021), and funds generated from working capital, along with refinancing of certain loans that were due for payment (₹6,950.00 million during the Financial Year 2022 and ₹1,120.00 million during the Financial Year 2021). Further, during the Financial Year 2023, we raised funds from bank borrowings amounting to ₹10,177.99 million in order to refinance certain of our high-cost loans, reduce

our finance costs and manage liquidity across our asset portfolio.

As mentioned above, many of our financing arrangements have also been re-financed in the recent past. In addition, we intend to utilize a substantial portion of the Net Proceeds towards the repayment, prepayment and/or redemption of all or a portion of certain borrowings availed by us, see "– A substantial portion of the Net Proceeds will be utilized for the repayment, prepayment and/or redemption of indebtedness availed of by our Company and our Subsidiaries." on page 43. However, our ability to continue to meet our debt service obligations and repay our outstanding borrowings will depend, in part, on the cash flows generated from our operations. We cannot assure you that our business will generate cash flows sufficient for servicing our debt or funding other liquidity needs. Our current and future levels of leverage could have significant consequences for our future financial results and business prospects, including but not limited to:

- increasing our vulnerability to economic downturns in India, including as a result of the COVID-19 pandemic;
- reducing our flexibility to respond to changing business, regulatory and economic conditions;
- limiting our ability to acquire new hotels and pursue growth plans;
- subjecting us to fluctuating market interest rates, which may adversely affect the cost of our borrowings; and
- reducing the availability of cash flows from our operations to fund capital expenditure, working capital requirements and growth initiatives or to make dividend payouts.

In addition, our financing agreements contain certain restrictive covenants that limit our ability to undertake certain types of actions, which could adversely affect our business and financial condition. For example, some of our financing agreements require us to obtain prior written consent from, or intimate our lenders for, among other things:

- change in shareholding pattern and control or management control, as applicable;
- change in the composition of the board of directors (for our Subsidiaries);
- cessation of Ashish Jakhanwala from the position of Managing Director and Chief Executive Officer of the Company (for the avoidance of doubt, no consent is required for change in the shareholding of our Company by Ashish Jakhanwala);
- reduction or change in our Company's shareholding in the Subsidiary, as applicable;
- formulating or entering into any scheme of amalgamation, reconstruction, demerger, merger, consolidation or compromise;
- changing or altering the capital structure;
- declaration or payment of dividend;
- raising of new loans; and
- making any amendments to the memorandum and articles of our Company or Subsidiary, as applicable.

Further, certain terms of our borrowings require us to maintain financial ratios, which are tested periodically. Any failure on our part to satisfactorily comply with any condition or covenant under our financing agreements, or any new financing agreements we may enter into, in the future may lead to an event of default which in turn may lead to the acceleration of the repayment of the debt. During the past three Financial Years, we were not in compliance with certain financial covenants under several financing agreements that our Company or our Subsidiaries are party to. For further details, see "– *We*

were not in compliance with certain covenants under certain of our financing agreements in the past, and in case of any breach of covenants in the future, such non-compliance, if not waived, could adversely affect our business, results of operations and financial condition." on page 32.

4. The audit reports for our audited consolidated financial statements as of and for the Financial Years 2023 and 2022 include references to certain emphasis of matter paragraphs and qualifications, and the audit report for our audited consolidated financial statements as of and for the Financial Year 2021 includes references to a material uncertainty relating to going concern. Further, the assurance report for the Pro Forma Condensed Financial Information includes reference to an emphasis of matter paragraph.

The audit report issued by our Company's Statutory Auditor for our audited consolidated financial statements as of and for the Financial Year ended March 31, 2023 includes references to an emphasis of matter paragraph related to the presentation of comparative information as of April 1, 2021 and as at and for the year ended March 31, 2022 being restated to correct the prior period error pertaining to measurement of OCRDs. The report also included an audit qualification relating to the maintenance of proper books of account, which explains that the back-up of certain software/applications forming part of the "books of account and other relevant books and papers in electronic mode" has not been kept on the servers physically located in India, as well as audit qualifications (with respect to internal financial controls with reference to our consolidated financial statements) on material weaknesses identified in our internal financial controls, including (i) our general information technology controls and automated information technology application controls over certain of our application software not operating effectively as of March 31, 2023, (ii) our Company's internal financial controls, in respect of reconciliation of amounts paid by our Company's customers through credit cards with receipts recorded in the books of account, not operating effectively as of March 31, 2023, and (iii) one of our Subsidiaries, Ascent, not having an appropriate internal control system with regard to measurement of a financial instrument in accordance with Ind AS, which resulted in the restatement of the corresponding figures relating to the year ended March 31, 2022 and as at April 1, 2021, in our consolidated financial statements for the year ended March 31 2023.

The audit report issued by our Company's Statutory Auditor for our audited consolidated financial statements as of and for the Financial Year ended March 31, 2022 includes references to emphasis of matter paragraphs related to our management's assessment of going concern assumptions and indicating that the comparative information presented as at April 1, 2020 and as at and for the year ended March 31, 2021 has been restated to correct the accounting pertaining to subsequent measurement of FCCDs. The emphasis of matter paragraph related to our management's assessment of going concern assumptions was subsequently removed by our Statutory Auditor as the recovery in our Company's revenue from operations, along with our improved borrowing capacity and continued ability to refinancing existing debt, demonstrated our Company's ability to meet its contractual obligations and liabilities as and when they fall due. The report also included an audit qualification (with respect to our internal financial controls with reference to our consolidated financial statements) on material weakness identified in relation to the appropriateness of our internal control system with regard to the subsequent measurement of FCCDs in accordance with Ind AS 109. This qualification pertains to a financial instrument issued by our Company in the Financial Year 2014, which had since been recorded on an amortized cost basis. During the Financial Year 2022, the accounting treatment of this instrument was changed due to a technical literature requiring the instrument to instead be reported in the financial statements on a fair value basis. This change had to be made retrospectively, resulting in this qualification.

The audit report issued by our Company's Statutory Auditor for our audited consolidated financial statements as of and for the Financial Year ended March 31, 2021 includes references to a material uncertainty related to going concern ("**MUGC**") paragraph that explains the events or conditions which indicate that a material uncertainty exists that may cast a significant doubt on our ability to continue as a going concern.

The table below sets forth certain financial ratios in relation to our debt and liquidity position as at and for the Financial Years 2023, 2022 and 2021:

	As at and for the Financial Year				
Particulars	2023	2022	2021		
Current ratio ^{(1)*} (in times)	0.26	0.55	0.30		
Quick ratio ^{(2)*} (in times)	0.20	0.46	0.24		
Cash ratio ^{(3)*} (in times)	0.14	0.40	0.21		
Average collection period ⁽⁴⁾ (in days)	19	24	56		
Average payment period ⁽⁵⁾ (in days)	99	135	129		
Debt equity ratio ^{(6) *} (in times)	(3.45)	(4.07)	(12.40)		
Debt service coverage ratio ^{(7)*} (in times)	0.12	(0.07)	(0.49)		
Interest coverage ratio ^{(8)*} (in times)	0.49	(0.23)	(1.25)		

Notes:

(1) Current ratio = (Total current assets - Assets held for sale) / Total current liabilities.

(2) Quick ratio = (Trade receivables + Cash and cash equivalents + Bank balances other than cash and cash equivalents above) / Total current liabilities.

(3) Cash ratio = (Cash and cash equivalents + Bank balances other than cash and cash equivalents above) / Total current liabilities

(4) Average collection period represents average net receivables multiplied by 365 days, divided by revenue from operations. Average net receivables represents average of receivables at the beginning and the end of the period.

(5) Average payment period represents average net payables multiplied by 365 days, divided by annual operating expenditure. Average net payables represents average of payables at the beginning and the end of the period.

(6) Debt equity ratio = (Non-current financial liabilities – borrowings + Current financial liabilities – borrowings + Interest accrued on borrowings) / Total equity.

(7) Debt service coverage ratio = (Restated earnings/(loss) before finance cost, depreciation and amortisation, exceptional items and tax - Depreciation and amortisation expense) / (Repayment of long term borrowings + Finance costs paid).

(8) Interest coverage ratio = (Restated earnings/(loss) before finance cost, depreciation and amortisation, exceptional items and tax - Depreciation and amortisation expense) / Finance costs paid.

*For reconciliations of current ratio, quick ratio, cash ratio, debt equity ratio, debt service coverage ratio and interest coverage ratio, see "Other Financial Information – Reconciliation of Non-GAAP Measures" on page 431.

In addition, the assurance report issued by our Company's Statutory Auditor for the Pro Forma Condensed Financial Information includes reference to an emphasis of matter paragraph related to the use of provisional purchase price and provisional purchase price allocation made by our Company based on the fair value of the net assets acquired in the ACIC Portfolio.

For further information, see "Financial Statements – Annexure VI – Statement of adjustments to restated consolidated financial information – Part C – Adjusting and non adjusting events (reproduced as per the signed financial statements for respective years)" and "Pro Forma Condensed Financial Information" beginning on pages 304 and 420, respectively. We cannot assure you that our audit or assurance reports for any future periods will not contain qualifications, emphasis of matters or other observations.

5. Our business is subject to seasonal and cyclical variations that could result in fluctuations in our results of operations.

The hospitality industry in India is subject to seasonal variations. The periods during which our hotels experience higher revenues vary from property to property, depending principally on their location and the guests they serve. All but one of our hotels cater primarily to business travel. Our revenues are generally higher during the second half of each Financial Year. According to the JLL Report, on average the Indian hotel market experiences better performance in the second half of the Financial Year relative to the first half of the Financial Year. According to the JLL Report, such seasonality affects the leisure hotel segment relative to the business hotel segment. Such seasonality can be expected to cause quarterly fluctuations in our revenue, profit margins and earnings. For example, during the Financial Year 2020, despite lower than expected demand for hotels during the last quarter of the year as a result of the onset of the COVID-19 pandemic, we still experienced overall higher demand during the second half of the Financial Year 2023, as compared to ₹3,995 for the second half of the Financial Year 2023.

The timing of opening of new hotels and the timing of any hotel acquisitions or dispositions may cause a variation of revenue and earnings from quarter to quarter. Further, the hospitality industry is subject to weekly variations, and business travel is higher during the weekdays.

Further, the hospitality industry is cyclical, and demand generally follows, on a lagged basis, key

macroeconomic indicators. Demand for hotel rooms, occupancy levels and room rates realized by owners of hotels experiences increases and decreases through macroeconomic cycles. The combination of changes in economic conditions and in the supply of hotel rooms can result in significant volatility in results of hotel properties. The costs of running a hotel, such as costs relating to power, fuel and water, employees and rental, tend to be more fixed than variable. For further details, see "– *Several expenses incurred in our operations are relatively fixed in nature, and our inability to effectively manage such expenses may have an adverse effect on our business, results of operations and financial condition.*" on page 64. As a result, our room rates, sales and results of operations may fluctuate significantly from period to period, and comparisons of different periods or the same periods during different years may not be meaningful. Our results for a given financial year are not necessarily indicative of results to be expected for any other period. For further details, see "*Management's Discussion and Analysis of Financial Condition and Results of Operations – Significant Factors Affecting Our Results of Operations – Changes in Consumer Demand due to Seasonality and Macroeconomic Conditions*" on page 437.

6. We have entered into hotel operator services agreements and other related agreements with Marriott, Hyatt and IHG (and their affiliates) to receive operating and marketing services for our hotels. For the Financial Year 2023, our hotels managed by Marriot, Hyatt and IHG contributed ₹4,491.23 million or 60.81%, ₹1,354.77 million or 18.34% and ₹1,358.49 million or 18.39%, respectively, to our total revenue from operations. The ACIC SPVs have entered into franchise agreements and brand license agreements with Marriott for the license of Marriott's brand name. If these agreements are terminated or not renewed, our business, results of operations and financial condition may be adversely affected.

We derive a substantial majority of our revenues from hotels managed by third-party operators, namely Marriott, Hyatt and IHG. As of March 31, 2023, we had a portfolio of 25 operating hotels, two of which we managed ourselves, 11 of which were managed by Marriott, two of which were managed by Hyatt and 10 of which were managed by IHG. The hotels managed by Marriott, Hyatt and IHG comprised a total of 3,560 keys or 92.73% of our total keys. For further details on the breakdown of our hotels by operator, including our operator contract expiration date for each hotel, see the table under "*Our Business – Description of Our Business – Our Hotel Portfolio*" on page 205. Our hotel operator services agreements are for terms generally ranging from 20 to 30 years, under which we are generally obliged to pay fees for various services rendered by third-party operators. During the past three Financial Years, the amounts payable to the hotel operators ranged from ₹46.77 million to ₹356.09 million, or 2.68% to 4.75% of Total Income from Assets, for our hotels managed by third parties.

The following table sets forth details of our relationship with each of Marriott, Hyatt and IHG, along with a breakdown of our revenue from operations (in absolute terms and as percentage of total revenue from operations) attributable to our hotels managed by each of them for the years indicated:

	Average period of		Revenue contribution for the Financial Year ended March 31,						
	relations hip/ tenure ⁽¹⁾		2023	2022		2021			
	(years)	(₹ in million)	(% of revenue from operations)	(₹ in million)	(% of revenue from operations)	(₹ in million)	(% of revenue from operations)		
Marriott ⁽²⁾	27.84	4,491.23	60.81%	2,056.81	63.73%	1,073.29	63.29%		
Hyatt	23.55	1,354.77	18.34%	552.31	17.11%	273.50	16.13%		
IHG	20.01	1,358.49	18.39%	524.29	16.24%	288.16	16.99%		

Notes:

(1) Based on average tenure of management contracts, as of March 31, 2023.

(2) Excludes hotels in the ACIC Portfolio under Marriott's brand name, as the ACIC Acquisition was completed on August 10, 2023.

Pursuant to the terms of our hotel operator services agreements, we are obligated to, among other things, maintain good and marketable title in the freehold property and hotel building, maintain adequate insurance, ensure compliance with certain operational standards, pay for management, license and other fees, and indemnify the hotel operators from liability for third-party claims subject to customary exclusions. For further details on the terms of our hotel operator services agreements, see "*Our Business*"

- Description of Our Business - Management and Operation of Hotels" and "Our Business - Description of Our Business - Hotel Operator and Related Agreements" on pages 208 and 209, respectively.

While we have not experienced any material instances of terminations, fines or penalties in the past three Financial Years, we cannot assure you that we will be able to fully comply with all the terms of our agreements entered into with the hotel operators. In the event that any of such agreements are terminated, due to our non-compliance or on other grounds, we may be required to pay damages to the hotel operators or we may be unable to benefit from any marketing expenditure and other operating expenditure incurred in relation to the relevant operator's brand. In addition, we may be unable to find another hotel operator for that property in a timely manner, or at all, and may have to operate that property ourselves. Further, although we have been able to renew our hotel operator services agreements or enter into new agreements with hotel operators of similar repute for our properties on commercially acceptable terms in the past, we cannot assure you that we will be able to continue to do so in the future. If our hotel operator services agreements are terminated or not renewed, we may not be able to use the brands and loyalty programs of the hotel operators to market our hotels. Such occurrences may adversely affect our business, results of operations and financial condition.

Any change in the ownership of our hotel operators on account of sale or merger may affect our ability to continue to use the brand and services of the respective hotel operator. Although we have not seen any such change in the past three Financial Years, we cannot assure you that such changes will not occur in the future. Further, we may seek to rebrand our hotels or reposition our properties by using alternate brands, subject to the terms of our existing hotel operator services agreements with Marriott, Hyatt and IHG.

We completed the ACIC Acquisition on August 10, 2023. The ACIC SPVs have entered into franchise agreements and brand license agreements to acquire a limited and non-exclusive license to use the brand name licensed by Marriott for operating the respective hotels for a monthly fee based on a fixed percentage of gross room sales and gross food and beverage sales. Accordingly, the six hotels we have acquired pursuant to the ACIC Acquisition are under Marriott-owned brands, namely Fairfield by Marriott and Four Points by Sheraton. For further details on the terms of the franchise agreements and brand license agreements entered into by the ACIC SPVs, see "*Our Business – Description of Our Business – Hotel Operator and Related Agreements – ACIC Portfolio – Franchise agreements or brand license agreements*" on page 211. In the past, there have been certain defaults by the ACIC SPVs in the agreements executed with Marriott. These defaults related to, among others, rate parity and a shortfall in the requisite insurance coverage required to be maintained, and have been waived by Marriott. In the event that any of the agreements executed by the ACIC SPVs are terminated, we will not be able to use the brands and loyalty programs of Marriott to market the hotels in the ACIC Portfolio, which may adversely affect our revenue contribution from the hotels in the ACIC Portfolio.

7. A significant portion of our revenues are derived from a few hotels and from hotels concentrated in a few geographical regions and any adverse developments affecting such hotels or regions could have an adverse effect on our business, results of operation and financial condition.

Our three largest hotels are Hyatt Regency Pune, Sheraton Hyderabad and Courtyard by Marriott Bengaluru ORR, and any decrease in our revenues from these hotels, including due to increased competition and supply or reduction in demand in the markets in which these hotels operate, may have an adverse effect on our business, results of operation and financial condition. The following table sets forth the aggregate contribution of these three hotels to our Total Income for the years indicated:

	For the Financial Year202320222021					21
Particulars	(₹ in million)	(% of Total Income)	(₹ in million)	(% of Total Income)	(₹ in million)	(% of Total Income)
Total Income from three largest hotels	2,875.46	37.76%	1,086.79	32.63%	508.73	28.38%

In addition, a large portion of our revenues are derived from hotels concentrated in a few geographical regions, namely Bengaluru (Karnataka), Pune (Maharashtra), Hyderabad (Telangana), Gurugram

(Haryana), Ahmedabad (Gujarat) and Chennai (Tamil Nadu). The table below sets forth our city-wise contribution to Total Income (in absolute terms and as a percentage of our Total Income), along with the number of our hotels located in each of the below-mentioned cities, for the years indicated:

				For th	e Financial Y	Year			
		2023			2022			2021	
City, State	Numbe r of hotels	Contributi on to Total Income (₹ in million)	As a percenta ge of Total Income (%)	Numb er of hotels	Contribu tion to Total Income (₹ in million)	As a percenta ge of Total Income (%)	Num ber of hotel s	Contribu tion to Total Income (₹ in million)	As a percenta ge of Total Income (%)
Bengaluru, Karnataka	6	1,989.35	26.13%	6	604.60	18.15%	6	254.62	14.20%
Pune, Maharashtra	4	1,331.51	17.49%	4	531.74	15.96%	4	273.45	15.26%
Hyderabad, Telangana	3	1,461.66	19.20%	3	627.03	18.82%	3	324.24	18.09%
Gurugram, Haryana	2	620.40	8.15%	2	276.11	8.29%	2	148.05	8.26%
Ahmedabad, Gujarat ⁽¹⁾	3	601.87	7.90%	3	339.05	10.18%	3	150.19	8.38%
Chennai, Tamil Nadu ⁽¹⁾	3	518.71	6.81%	3	308.28	9.25%	3	237.33	13.24%
Total	21	6,523.50	85.68%	21	2,686.81	80.66%	21	1,387.87	77.43%

Note:

Includes Four Points by Sheraton Ahmedabad and Fairfield by Marriott OMR Chennai, which we sold on February 2, 2023 and February 8, 2023, respectively.

In the past three Financial Years, we have not experienced any significant disruptions, including due to social, political or economic factors or natural calamities or civil disruptions, impacting these regions, including in Bengaluru (Karnataka), Pune (Maharashtra) and Hyderabad (Telangana). However, such occurrences in the future may adversely affect our business. Changes in the policies of the state or local governments of these regions, including any increase in property tax or imposition of COVID-19 related restrictions may require us to incur significant capital expenditure and change our business strategy. We cannot assure you that we will be able to reduce our reliance on these few hotels and hotels located in these regions, in the future.

8. If we are unable to realize the anticipated growth opportunities and synergies from the assets we acquire, including from the ACIC Acquisition (as defined below) or any other acquisition that we may undertake in the future, our business, financial condition, cash flows and results of operations may be adversely affected.

As part of our growth strategy, we seek to acquire dislocated hotels and re-rate hotel performance through renovation and/or rebranding. While we have grown from acquisitions in the past, we cannot assure you that we will be able to find suitable companies/assets to acquire or continue to experience the same level of success and growth through acquisitions in the future. As of March 31, 2023, 21 or 84.00% of the hotels in our portfolio were acquired. The following table sets forth the aggregate contribution of these hotels to our Total Income for the years indicated:

	For the Financial Year202320222021					
Particulars	(₹ in million)	(% of Total Income)	(₹ in million)	(% of Total Income)	(₹ in million)	(% of Total Income)
Total Income from acquired hotels	5,559.97	73.02%	2,550.25	76.56%	1,345.49	75.06%

On March 30, 2023, our Company entered into a binding share subscription and purchase agreement with Asiya Capital and the ACIC SPVs (the "ACIC SSPA") to acquire 962 keys across six operating hotels and a parcel of land for the development of a hotel in Navi Mumbai, Maharashtra (collectively, the "ACIC Portfolio" and such acquisition, the "ACIC Acquisition"). We completed the ACIC Acquisition on August 10, 2023. Pursuant to the ACIC Acquisition, we issued 37,462,680 Equity Shares

to Asiya Capital, constituting 30.51% of our pre-Offer fully diluted share capital. The successful integration of the ACIC Portfolio is subject to business and macroeconomic risks. For further details on the ACIC Acquisition, see "Our Business – Description of our Business – ACIC Portfolio", "Pro Forma Condensed Financial Information" and "History and Certain Corporate Matters – Details regarding material acquisitions or divestments of business/undertakings, mergers, amalgamation, any revaluation of assets, etc. – Acquisition of the ACIC SPVs" on pages 208, 420 and 230, respectively.

The success of the acquisitions that we undertake depend, in part, on our ability to realize the anticipated growth opportunities and synergies from integrating these businesses, which requires substantial management attention and efforts as well as additional expenditures. In acquiring and integrating new businesses, we may encounter a variety of challenges in connection with the renovation, rebranding or development of hotel assets, including difficulties arising from:

- developing and preserving uniform culture, values and work environment across our operations;
- recruiting, training and retaining competent management and employees;
- delays or failure to obtain requisite consents or authorizations from relevant statutory authorities;
- risks and costs associated with the litigation of the acquired businesses;
- developing and improving our internal administrative infrastructure, including our financial, operational, technology and communications and other internal systems; and
- delays in project execution and significant time and cost overruns.

For instance, the development permissions obtained by DUET India Hotels (Navi Mumbai) Private Limited ("DUET Navi Mumbai") for development on the parcel of land in Navi Mumbai, Maharashtra have expired. Our Company is required to ensure that relevant approvals and permits have been obtained from the Maharashtra Industrial Development Corporation (the "MIDC") before commencing any development work on this parcel of land. We cannot assure you that such approvals and permits will be granted in a timely manner, or at all. The MIDC issued a show cause notice dated June 22, 2023 to DUET Navi Mumbai regarding its failure to complete the construction and obtain a building completion certificate for the development on the parcel of land in Navi Mumbai, Maharashtra within the prescribed time granted by the MIDC and accordingly required DUET Navi Mumbai to show cause as to why further action should not be undertaken. DUET Navi Mumbai submitted its response dated July 4, 2023, wherein it has specified the extensions of the prescribed time for completing the said development granted by the MIDC as per the understanding of DUET Navi Mumbai, the reasons for the delay in undertaking the development including the COVID-19 pandemic and requesting the MIDC to grant an extension for completing the development on the said land parcel. As on the date of this Red Herring Prospectus, DUET Navi Mumbai has not received any further correspondence from MIDC in this regard and we cannot assure you that the time extensions requested by DUET Navi Mumbai will be granted or that the MIDC will not undertake any actions including cancellation of lease that may adversely affect our proposed development of the said parcel of land in Navi Mumbai, Maharashtra. For details, see "Outstanding Litigation and Material Developments- Litigation involving our Subsidiaries" on page 483. Further, additional FSI is required to be procured from the Government of Maharashtra by payment of prescribed charges and an inability to procure such additional FSI will adversely impact the number of keys that can be developed on such leased land that was transferred as part of the ACIC Acquisition. In addition, we have not obtained any no-objection certificate or consent from the MIDC as the relevant parcel of land in Navi Mumbai, Maharashtra will continue to be leased by the relevant ACIC SPV. However, we cannot assure you that a no-objection certificate or consent from the MIDC is not required in this regard.

Such challenges could affect our ability to maximize the value of our acquisitions or prevent us from consummating proposed acquisitions. In addition, we may fail to realize the projected operational and financial benefits, including the synergies and other benefits, that we anticipated at the time of the acquisition, or realize such benefits within the time frame expected. Further, we may be adversely affected by liabilities assumed from acquired businesses, including those arising from non-compliance

with applicable laws by the acquired businesses prior to our acquisition, and we may not be able to identify or adequately assess the magnitude of such liabilities. For instance, certain ACIC SPVs have, in the past, provided inter corporate loans to its related entities including other ACIC SPVs in violation of Sections 179 and 185 of the Companies Act. While, as of the date of this Red Herring Prospectus, the ACIC SPVs have not received any correspondence in this regard from the concerned authorities, we cannot assure you that such non-compliances will not result in any adverse action, penalties or unanticipated liabilities.

Acquired businesses or assets may not generate the financial results we expect and may be loss making over time. Further, acquisitions may result in dilutive issuances of equity securities or the incurrence of debt. Although we have not experienced significant difficulties associated with acquiring and integrating new business in the past three Financial Years, if our management's attention is diverted or we experience any such difficulties in the future, our ability to realize the potential benefits of the business and, in turn, our business, financial condition, cash flows and results of operations could be adversely affected.

9. Our market capitalization to Total Income multiple, market capitalization to tangible assets multiple and enterprise value to EBITDA multiple based on the Offer Price may not be indicative of our market price on listing or thereafter.

Our market capitalization to Total Income multiple, market capitalization to tangible assets multiple and enterprise value to EBITDA multiple based on the Offer Price may not be indicative of our market price on listing or thereafter. The following table sets forth the market capitalization to total income (for the Financial Year 2023) multiple, market capitalization to tangible assets (for the Financial Year 2023) multiple and enterprise value to EBITDA (for the Financial Year 2023) multiple for our Company and our industry listed peers:

Particulars	Market Capitalization/ Total Income*	Market Cap to Tangible Assets*	EV/ EBITDA (FY 23)*
Our Company	[•]	[•]	[•]
Pro Forma Condensed Financial Information (SAMHI Hotels Limited	[•]	[•]	[•]
and ACIC SPVs (Pro Forma))			
Listed Peers			
Chalet Hotels	9.59	5.15	27.81
Lemon Tree	9.83	2.96	22.96
Indian Hotels	10.05	9.87	30.65
EIH	7.44	7.52	22.84

*For Company to be updated in the Prospectus once the Offer Price is finalised.

Source: All the financial information for the industry peers mentioned above is on a consolidated basis and is sourced from the annual reports as available of the respective company for the relevant year submitted to Stock Exchanges.

- 1. Market Cap has been computed based on the closing market price of equity shares on BSE on August 31, 2023.
- 2. Tangible Assets = Property, Plant & Equipment + Capital Work in Progress
- 3. Enterprise Value (EV) = Market cap + Net Debt as of FY 23
- 4. EBITDA (FY 23) = Restated loss for the year + Finance Costs + Tax expense/(benefits) + Depreciation and Amortization expense + Exceptional items.

For further details, see "Basis of Offer Price" on page 137.

Prior to the Offer, there has been no public market for our Equity Shares. Pursuant to the Offer and upon listing of our Equity Shares, it is possible that an active trading market on the Stock Exchanges may not develop or be liquid. Listing and quotation does not guarantee that a market for the Equity Shares will develop, or if developed, the liquidity of such market for the Equity Shares.

Any valuation exercise undertaken for the purposes of the Offer by our Company and the Selling Shareholders, in consultation with the BRLMs, is not based on a benchmark against our industry peers. The relevant financial parameters based on which the Price Band will be determined will be disclosed in the advertisement that will be issued for the publication of the Price Band.

The market price of the Equity Shares may be subject to significant fluctuations in response to, among other factors, variations in our operating results, market conditions specific to the industry we operate in, announcements by us or our competitors of significant acquisitions, strategic alliances, COVID-19 related or similar situations that affect the global economy, announcements by third parties or governmental entities of significant claims or proceedings against us, volatility in the securities markets in India and other jurisdictions, variations in the growth rate of financial indicators, variations in revenue or earnings estimates by research publications, and changes in economic, legal and other regulatory factors in India or abroad.

10. A substantial portion of the Net Proceeds will be utilized for the repayment, prepayment and/or redemption of indebtedness availed of by our Company and our Subsidiaries.

We intend to utilize ₹9,000.00 million of the Net Proceeds towards the repayment, prepayment and/or redemption of all or a portion of certain borrowings availed by us and the payment of the accrued interest thereon, including repayment of the interest accrued on the FCCDs. For further details, see "*Objects of the Offer – Repayment/ prepayment/ redemption, in full or in part, of certain borrowings availed of by our Company and our Subsidiaries including payment of the interest accrued thereon.*" on page 118.

The borrowings to be prepaid, repaid and/or redeemed, including those of our Subsidiaries, will be selected based on a range of various factors, including (i) cost of the borrowing, including applicable interest rates, (ii) any conditions attached to the borrowings restricting our ability to repay, prepay and/or redeem the borrowings and time taken to fulfil, or obtain waivers for the fulfilment of, such conditions, (iii) levy of any prepayment penalties and the quantum thereof, (iv) provisions of any laws, rules and regulations governing such borrowings, and (v) other commercial considerations including, among others, the amount of the loan outstanding and the remaining tenor of the loan.

Accordingly, the Net Proceeds apportioned for repayment/ prepayment/ redemption, in full or in part, of certain borrowings availed of by our Company and our Subsidiaries including payment of the interest accrued thereon will not be available for any capital expenditure or creation of tangible assets by our Company. For the details of revenue generated by our Subsidiaries in the Financial Years 2023, 2022 and 2021, please see "*History and Certain Corporate Matters – Subsidiaries of our Company*" on page 231.

The deployment of Net Proceeds in the Subsidiaries for the purpose of prepayment or repayment of all or a portion of the borrowings as disclosed in the section "*Objects of the Offer*" on page 117, in the form of inter-corporate loans or in any other manner as decided by the Board, is subject to compliance with applicable laws. While such utilization of the Net Proceeds will help reduce our outstanding indebtedness on a consolidated basis and debt servicing costs, we cannot assure you that it will enable utilization of the internal accruals for further investment towards business growth and expansion in an efficient manner. If we are unable to deploy the Net Proceeds in a timely or an efficient manner, it may affect our business and the results of operations.

11. We may be affected by competition law in India and any adverse application or interpretation of the Competition Act could in turn adversely affect our business.

The Competition Act, 2002, as amended (the "**Competition Act**") was enacted for the purpose of preventing practices that have or are likely to have an adverse effect on competition ("**AAEC**"). Further, any agreement among competitors which directly or indirectly involves determination of purchase or sale prices, limits or controls production, or shares the market by way of geographical area or number of customers in the relevant market is presumed to have an appreciable adverse effect on competition in the relevant market in India and shall be void. Furthermore, the Competition Act prohibits abuse of dominant position by any enterprise. If it is proved that the contravention committed by a company took place with the consent or connivance or is attributable to any neglect on the part of, any director, manager, secretary or other officer of such company, that person shall be guilty of the contravention and liable to be punished.

The Competition Act aims to, among others, prohibit all agreements and transactions which may have an AAEC in India. Consequently, certain agreements entered into by us could be within the purview of the Competition Act. Further, the CCI has extra-territorial powers and can investigate any agreements, abusive conduct or combination occurring outside India if such agreement, conduct or combination has an AAEC in India. The impact of the provisions of the Competition Act on the agreements entered into by us cannot be predicted with certainty at this stage. However, since we pursue an acquisition driven growth strategy, we may be affected, directly or indirectly, by the application or interpretation of any provision of the Competition Act, any enforcement proceedings initiated by the CCI, any adverse publicity that may be generated due to scrutiny or prosecution by the CCI, or any prohibition or substantial penalties levied under the Competition Act, which would adversely affect our business, results of operations, cash flows and prospects.

The Government of India has also introduced the Competition (Amendment) Bill, 2022 in the Lok Sabha in August 2022, which has proposed several amendments to the Competition Act, such as introduction of deal value thresholds for assessing whether a merger or acquisition qualifies as a "combination", expedited merger review timelines, codification of the lowest standard of "control" and enhanced penalties for providing false information or a failure to provide material information. Further, in February 2023, the Government of India introduced the Competition (Amendment) Bill, 2023 in the Lok Sabha and proposed additional amendments to the Competition (Amendment) Bill, 2022. As these are all draft amendments, we cannot ascertain at this stage as to whether the proposed amendments will come into force in the form suggested or at all, their applicability in respect of our operations, partially or at all once they come into force, or the extent to which the amendments, if and when they come into force, will result in additional costs for compliance, which in turn may adversely affect our business.

12. Our operations are dependent on our ability to attract and retain qualified personnel, including our senior management and any inability on our part to do so, could adversely affect our business, results of operations and financial condition.

Our performance depends largely on the efforts and abilities of our Key Managerial Personnel and Senior Management. See "*Our Management*" beginning on page 247. We believe that the inputs and experience of our Key Managerial Personnel and Senior Management are valuable for the development of our business and operations and the strategic directions taken by our Company. Our managerial and other employees are critical to maintaining the quality and consistency of our services and reputation and the loss of the services of our personnel may adversely affect our business and operations. While we believe that we currently have adequate qualified personnel for our operations, we may not be able to continuously attract or retain such personnel, or retain them on acceptable terms, given the demand for such personnel. The table below sets forth details on the attrition for our Key Managerial Personnel for the years indicated:

Doutionloss	For the Financial Year				
Particulars	2023	2022	2021		
Attrition (number of Key Managerial Personnel)	1	1	-		
Attrition rate (%)	16.67%	14.29% -			

According to the JLL Report, the annual average attrition for executive employees in the hospitality industry was approximately 20% for the calendar year 2022. We may experience changes in our key management in the future for reasons beyond our control. Any inability on our part to attract and retain qualified personnel and senior management could adversely affect our business, results of operations and financial condition. Competition for such personnel is intense, and they may be limited in number in the cities in which we operate or intend to expand. Moreover, it may require a long period of time to hire and train replacement personnel when our employees terminate their employment with us. Further, the levels of employee compensation may also increase more rapidly, rendering it difficult to retain our employees and attract new ones.

In addition, under agreements entered into with some of our lenders, Ashish Jakhanwala is required to continue to remain our Managing Director and Chief Executive Officer during the tenure of such loans. In the event that we are unable to retain him in this capacity for any reason, this will amount to an event of default under the relevant loan agreements and may consequently trigger cross default provisions under other loan agreements as well. Further, under the agreement dated January 28, 2016, as amended and restated on September 11, 2019 and March 27, 2023 (the "**Employment Contract**"), Ashish Jakhanwala is entitled to a severance payment equaling 40 months of his monthly salary (at the time of termination of his employment with our Company), payable in 12 equal monthly instalments following the termination, subject to such termination being for the reasons provided under the Employment Contract and our Company is required to arrange for the purchase of his Equity Shares, in the event that

his employment with our Company is terminated under certain circumstances. For further details, see "-Certain of our Directors, Key Managerial Personnel and Senior Management have interests in us other than reimbursement of expenses incurred and normal remuneration or benefits." and "Our Management – Service contracts with Directors" on pages 56 and 252, respectively.

13. There are certain defaults/ delay in payment of statutory dues by us and any further default/ delay in payment of statutory dues may attract financial penalties from the respective government authorities.

We are subject to ongoing reporting and compliance requirements and are required to make payments of periodic statutory dues, which we may not be able to undertake at all times. Our statutory dues payable amounted to \gtrless 262.02 on a consolidated basis as on March 31, 2023.

There have been delays in the past in payment of certain of our statutory dues, including in respect of property tax, provident fund, tax deducted at source, interest liability on goods and services tax, etc, some of which are yet to be paid. There can be no assurance that such defaults/ delays will not arise in the future. This may subject our Company and Subsidiaries to financial penalties and regulatory actions from respective government authorities which may adversely affect our business, financial condition and results of operations.

14. The COVID-19 pandemic, or any future pandemic or widespread public health emergency, could affect our business, financial condition, cash flows and results of operations.

The hospitality industry in India has been severely affected by the global outbreak of the COVID-19 pandemic since early 2020 due to reduced traveler traffic and government-mandated restrictions on movement. The global impact of the COVID-19 pandemic rapidly evolved and public health officials and government authorities responded by taking measures, including in India where our hotels are based, such as prohibiting people from assembling in large numbers, instituting quarantines, restricting domestic and overseas travel, issuing "stay-at-home" orders and restricting the types of businesses that may continue to operate, among many others. There remains significant uncertainty regarding the full extent of the magnitude and duration of the COVID-19 pandemic, including potential new waves and variants in the future, as well as possible future actions by the Government of India, which makes it impossible for us to predict with certainty the impact that the COVID-19 pandemic will have on our business, financial condition, cash flows and results of operations in the future.

The COVID-19 pandemic has adversely affected our financial and operational performance. The table below sets forth certain financial and operational metrics indicating the impact of the COVID-19 pandemic on our financial position and operational performance:

Einen siel/se suction al module	For	the Financial Yea	r
Financial/operational metric	2023	2022	2021
Occupancy (%)	71.67%	45.90%	27.96%
Occupancy year-on-year change (basis points)	2,577	1,794	N.A ⁽²⁾
ARR (₹)	5,069	3,149	2,624
ARR year-on-year change (%)	60.96%	20.02%	N.A ⁽²⁾
Total Income (₹ in million)	7,614.20	3,331.04	1,792.50
Total Income year-on-year change (%)	128.58%	85.83%	N.A. ⁽²⁾
Adjusted EBITDA (₹ in million) ⁽¹⁾	2,605.95	217.93	(597.14)
Adjusted EBITDA Margin (%) ⁽¹⁾	34.22%	6.54%	(33.31%)
Current financial liabilities – Trade payables			
- total outstanding dues of micro enterprises and	73.74	30.30	10.10
small enterprises			
- total outstanding dues of creditors other than micro	1,326.09	1,194.75	992.53
enterprises and small enterprises			
Non-current financial liabilities – Trade payables			
- total outstanding dues of creditors other than micro	13.64	79.97	_
enterprises and small enterprises			
Trade receivables (₹ in million)	512.68	247.83	179.42
Trade receivables year-on-year change (%)	106.87%	38.13%	N.A. ⁽²⁾
Notes:			

(1) Adjusted EBITDA and Adjusted EBITDA Margin are non-GAAP measures. For reconciliations of Adjusted EBITDA from Assets and Adjusted EBITDA Margin from Assets, see "Other Financial Information - Reconciliation of Non-GAAP Measures" on page 431. (2) Year-on-year change is not applicable, as comparable figures are not available.

The COVID-19 pandemic may continue to affect our financial and operating performance and certain aspects of our business operations in the following ways, among others:

- domestic and overseas travel restrictions, including airport closures, may result in lower demand for rooms at our hotels and adversely affect our Average Occupancy and Average Room Rates. For details on how the COVID-19 pandemic has affected our Average Occupancy and Average Room Rates, see "Management's Discussion and Analysis of Financial Condition and Results of Operations – Significant Factors Affecting our Results of Operations – Changes in Consumer Demand due to Seasonality and Macroeconomic Conditions" on page 436;
- increased cost of operations of our hotels to ensure higher standards of disinfection and cleanliness as well as disinfection costs;
- reduced revenue from our food and beverage operations due to changing consumer behavior towards dining out and greater usage of food delivery services;
- limitation of size of gatherings and events may result in lower demand for facilities for meetings, incentives, conferences and exhibitions at our hotels;
- employees that are suspected of being infected with the COVID-19 pandemic as well as other employees that have been in contact with those employees may be required to be quarantined, and our employees may be restricted by travel and other lockdown measures imposed in India and overseas; this could result in a temporary reduction in the numbers of personnel or delays and suspension of operations as a health measure, which could have an adverse effect on our business and operations;
- our ability to meet our ongoing disclosure obligations or comply with covenants in our financing and other agreements, which could lead to breaches, violations, defaults, accelerations or cross accelerations;
- the use of our premises for COVID-19 measures, such as the temporary attachment of Caspia Delhi to a hospital for quarantining and housing doctors during the COVID-19 pandemic; and
- increased risks emanating from process changes being implemented, such as technology, oversight and productivity challenges due to an increase in number of individuals working from home.

Further, we had availed moratorium on instalments of certain term loans and interest on certain working capital facilities availed by us in accordance with the guidelines issued by the RBI on March 27, 2020, April 17, 2020 and May 23, 2020 during the COVID-19 pandemic. As of June 30, 2023, we had drawn down an aggregate amount of ₹6,279.03 million at interest rates ranging from 8.50% to 13.00% (with a weighted average interest rate of 10.40%), under credit lines from our lenders pursuant to the Emergency Credit Line Guarantee Scheme ("ECLGS") offered by the Government of India. We had also incurred indebtedness aggregating to ₹6,950.00 million from Sarvara Investment Fund I for repayment of our existing debt during the COVID-19 pandemic, which was fully repaid as of March 31, 2023_by refinancing through another loan.

Any intensification of the COVID-19 pandemic or any future outbreak of another highly infectious or contagious disease may result in the re-occurrence of the abovementioned risks, which may adversely affect our business, financial condition, cash flows and results of operations.

15. The hospitality industry is intensely competitive and our inability to compete effectively may adversely affect our business, results of operations and financial condition.

The hospitality industry in India is intensely competitive and our hotels compete with large multinational and Indian hotel companies, in each of the regions in which we operate. Some of our competitors who

are hotel owners may be larger than us, or develop alliances to compete against us, or have greater financial and other resources. We cannot assure you that hotels owned or managed by new or existing competitors will not lower rates or offer better services or amenities or significantly expand or improve facilities in a market in which we operate, or that we will be able to compete effectively in such conditions. The opening of a new hotel in the vicinity of any one of our hotels may also increase competition which would impact our occupancy and consequently our revenues. We may also face increased competition from budget hotels, internet-based homestays and hostel aggregators and alternative accommodation options such as luxury homestays and bed and breakfasts. See "Our Business – Description of Our Business – Competition" and "Basis for Offer Price – Quantitative Factors – Comparison with Listed Industry Peers" on pages 215 and 138, respectively.

Our success is largely dependent upon our ability to compete in areas such as room rates, location of the property, quality of accommodation, service levels and the quality and scope of other amenities, including food and beverage facilities. In addition, our competitors may significantly increase their advertising budget by offering more discounts or incentives to promote their hotels, which may require us to increase advertising and marketing expenses and change pricing strategies. While we have not experienced any material instances of such increased advertising and marketing expenses and changes in pricing strategies in the past three Financial Years, such occurrences in the future may have an adverse effect on our results of operations. As a result, we cannot assure you that we will be able to compete successfully in the future against our existing or potential competitors, or that our business and results of operations will not be adversely affected by increased competition.

16. Our Company and our Subsidiaries are involved in certain legal proceedings. An adverse outcome in any of these proceedings may adversely affect the profitability, reputation, business, results of operations and financial condition of our Company and our Subsidiaries.

In the ordinary course of our business, our Company and our Subsidiaries are involved in certain legal proceedings, which are pending at varying levels of adjudication before different forums. The summary of the outstanding matters set out below includes details of criminal proceedings, tax proceedings, statutory and regulatory actions and other material pending litigation involving our Company and our Subsidiaries. Based on the Materiality Policy, all pending litigation involving our Company, our Directors and our Subsidiaries, other than criminal proceedings, statutory or regulatory actions and taxation matters, would be considered 'material' if the monetary amount involved in any such pending litigation is in excess of ₹10 million, or any such litigation, an adverse outcome of which would materially and adversely affect our business, prospects, operations, financial position or reputation, irrespective of the amount involved in such litigation.

The following table sets forth a summary of the proceedings involving our Company, our Directors and our Subsidiaries:

Name of Entity*	Criminal proceedings	Tax proceedings	Statutory or regulatory proceedings	Material civil litigation	Aggregate amount involved (₹ in million)**
Company					
By the Company	-	-	-	1	10.35
Against the	-	4	1	-	5.56
Company					
Directors					
By the Directors	-	-	-	-	-
Against the Directors	-	-	-	-	-
Subsidiaries					
By the Subsidiaries	1	-	-	1	29.84
Against the	2	43		8	911.48
Subsidiaries			6		
Total	3	47	7	10	957.23

*There is no pending litigation involving our Group Companies which will have a material impact on our Company.

**To the extent quantifiable.

Involvement in such proceedings could consume financial resources and divert time and attention from the management of our Company and our Subsidiaries. For further details on the proceedings involving our Company and our Subsidiaries, see "*Outstanding Litigation and Material Developments*" beginning

on page 482. For details of such outstanding legal proceedings as are disclosed as part of our contingent liabilities, see "*Financial Statements – Annexure VII – Notes to Restated Consolidated Financial Information – Note 41 – Contingent liabilities and commitments*" on page 390. For details of tax proceedings in respect of which a provision has been made, see "*Financial Statements – Annexure VII – Notes to Restated Consolidated Financial Information – Note 50 – Current provisions*" on page 357.

We cannot assure you that any of the outstanding litigation matters will be settled in favor of our Company and our Subsidiaries, as applicable, or that no additional liability will arise out of these proceedings. Additionally, in certain cases where legal proceedings were already outstanding at the time that we acquired the relevant Subsidiary or hotels, while we may have the right to be indemnified by the previous owners in terms of the acquisition agreements we have entered into, we cannot assure you that we will be able to successfully claim indemnity for any liability that arises on us on account of such legal proceedings.

17. We have pledged equity shares of certain of our Subsidiaries in favor of certain lenders and if events of default arise under the relevant share pledge agreements, such lenders could exercise their rights under the agreements, adversely affecting our business, results of operations, cash flows and prospects.

We have pledged equity shares of certain Subsidiaries in favor of lenders to secure loan facilities availed by such Subsidiaries. Such pledges have been created in respect of:

- 28.00% of the paid-up equity share capital of our Subsidiary, Ascent, in favor of Vistra ITCL (India Limited) on behalf of HDFC Limited, and 99.99% on behalf of DBS Bank Limited (now DBS Bank India Limited) and Piramal Enterprises Limited;
- 30.00% of the paid-up equity share capital of our Subsidiary, Caspia, in favor of State Bank of India;
- 99.99% of the equity share capital of our Subsidiary, Argon, on a fully diluted basis, in favor of Axis Trustee Services Limited on behalf of Citicorp Finance (India) Limited, Citibank, N.A., Aditya Birla Finance Limited and the Federal Bank Limited;
- 99.99% of the equity share capital of our Subsidiary, Barque, on a fully diluted basis, in favor of Axis Trustee Services Limited on behalf of Citicorp Finance (India) Limited, Citibank, N.A., Aditya Birla Finance Limited and the Federal Bank Limited;
- 99.99% of the equity share capital of our Subsidiary, SAMHI JV, on a fully diluted basis, in favor of Axis Trustee Services Limited on behalf of Citicorp Finance (India) Limited, Citibank, N.A and Aditya Birla Finance Limited; and
- 100% of the equity share capital of our Subsidiary, SAMHI Ahmedabad, on a fully diluted basis, in favor of Vistra ITCL (India) Limited on behalf of ICICI Prudential Corporate Credit Opportunities Fund (and other investors identified by ICICI Prudential Corporate Credit Opportunities Fund) and Piramal Enterprises Limited.

Further, the equity shares of the following Subsidiaries are also required to be pledged in favor of their lenders in due course, as required under the terms of the borrowings availed by them:

• the ACIC SPVs (excluding Duet India Hotels (Navi Mumbai) Private Limited, Duet India Hotels (Bangalore) Private Limited and ACIC Advisory Private Limited) are also required to create a pledge in respect of 30.00% of the paid-up equity share capital of each such ACIC SPV in due course, as required under the terms of the borrowings availed by them, in favor of their lender, to secure the loan facilities.

For further details related to the outstanding borrowings of our Subsidiaries, see "Financial Indebtedness" beginning on page 267.

Any default or breach under the relevant financing agreement pursuant to which such equity shares have

been pledged will entitle the lenders to enforce the pledge over the equity shares. Such lenders could take ownership of the pledged equity shares and sell them to third parties. If these pledges are enforced, our shareholding and control in such Subsidiaries may be reduced or divested completely. Such occurrences could adversely affect our economic interest in such Subsidiaries and our ability to manage the affairs of these Subsidiaries.

18. 10 of our 25 operating hotels are located in buildings which have been leased to us by third parties. If we are unable to comply with the terms of the lease agreements, renew our agreements or enter into new agreements, our business, results of operations and financial condition may be adversely affected.

As of March 31, 2023, 10 of our hotels, representing 40.00% of our 25 operating hotels, are located in buildings which have been leased to us by third parties, and certain floors that form part of one of our hotels in Hyderabad, Telangana are held on lease, for a term typically ranging from 20 years to 60 years, with the exception of one of our leases which is valid for 99 years. See "*Our Business – Description of Our Business – Immovable Properties*" beginning on page 216. As of March 31, 2023, our leased assets contributed to ₹2,482.52 million or 10.55% of our Adjusted Gross Block. The following table sets forth our expenses for rent, in absolute terms and as a percentage of Total Income, for the years indicated:

	For the Financial Year					
	2023		2022		2021	
Particulars	(₹ in million)	(% of Total Income)	(₹ in million)	(% of Total Income)	(₹ in million)	(% of Total Income)
Rent	113.65	1.49	45.08	1.35	27.93	1.56

In the past three Financial Years, we have not experienced any material instance of non-compliance under our lease agreements resulting in termination or non-renewal of a lease agreement. However, in September 2021, our Subsidiary, Barque, terminated its lease arrangements in respect of a property for an under-development hotel because requisite technical standards and specifications were not being met by the lessors. While we were unable to complete the development of this hotel, we did not incur any losses following the termination of the lease agreement. We cannot assure you that we will be able to fully comply with all the terms of the lease agreements, which we have entered into in relation to such hotels, renew such agreements or enter into new agreements in the future, on terms favorable to us, or at all. We may also be required to expend time and financial resources to locate suitable land or hotels as a replacement. We may be unable to relocate a hotel to an alternate location in a timely manner, or at all, and we cannot assure you that a relocated hotel will not require significant expenditure, or be as commercially viable. In the event a lease agreement is terminated prior to its tenure, or if it is not renewed, or if we are required to cease business operations at a hotel, our business, results of operations and financial condition may be adversely affected. Further, if the vacated hotel is leased or sold to a competitor, we may also face increased competition in that geographic location, which could adversely affect our market share.

19. We may require additional equity or debt financing in the future in order to continue to grow our business, which may not be available on favorable terms, or at all.

The hospitality industry is a capital-intensive industry and our growth strategy may require us to raise additional funds or refinance our existing debt. During the Financial Year 2022, we raised $\gtrless6,950.00$ million from Sarvara Investment Fund I through the issuance of NCDs, for repayment of a portion of our existing debt during the COVID-19 pandemic. We cannot assure you that such funds will be available to us on favorable terms, or at all. The amount and timing of such additional financing needs will vary depending on the timing of our new hotel launches, potential acquisitions of new hotels, renovation and refurbishment costs for new and existing hotels and the amount of cash flow from our operations. Further, any incurrence of additional debt may increase our financing costs. Our ability to obtain additional capital on acceptable terms is subject to several uncertainties, including:

- investors' or lenders' perception of, and demand for our services;
- conditions of the Indian and other capital markets in which we seek to raise funds;
- our future results of operations, financial condition and cash flows;

- governmental regulation of foreign investment in the hospitality industry and the construction development of hotel projects;
- economic, political and other conditions in India; and
- governmental policies concerning external commercial borrowings.

Further, our financing agreements may contain terms and conditions that may restrict our ability to operate and manage our business, such as terms and conditions that require us to maintain certain preset debt service coverage ratios and leverage ratios and require us to use our assets, including our cash balances, as collateral for our indebtedness. If we are unable to raise additional funds on favorable terms, or at all, our business, results of operations and financial condition may be adversely affected.

Any downgrade in our credit ratings could also increase borrowing costs and adversely affect our access to capital and debt markets. For example, on April 15, 2021, a ₹3,000.00 million long term loan of Barque Hotels Private Limited was downgraded by ICRA Limited from BBB- (Negative) to BB+ (Negative), which was subsequently withdrawn pursuant to the refinancing of the facility. In addition, on March 16, 2020, a ₹305.50 million long term loan of Duet India (Jaipur) Private Limited was downgraded by CARE Ratings Limited from BBB- (Stable) to BBB- (Negative), and was subsequently revised back to BBB- (Stable) on September 15, 2022. There have not been any further downgrades of such loans. Any future downgrade could increase the probability that our lenders may impose additional terms and conditions to any financing or refinancing arrangements that we enter into in the future and adversely affect our business, results of operations, financial condition and cash flows.

20. We have availed certain credit facilities that are repayable on demand.

We have availed certain credit facilities which are repayable on demand. As of June 30, 2023, we had \gtrless 902.15 million outstanding under such credit facilities, representing 3.21% of our total outstanding borrowings on a consolidated basis (excluding the indebtedness of the ACIC SPVs). In the event such lenders seek repayment of any of these loans, we would need to find alternative sources of financing, which may not be available on commercially reasonable terms, or at all. Any demand by the lenders may adversely affect our cash flows and financial condition. For details, see "*Financial Statements – Annexure VII – Notes to Restated Consolidated Financial Information – Note 23 – Current financial liabilities – Borrowings*" on page 352, and for further details on our indebtedness, see "*Financial Indebtedness*" on page 267.

21. The Pro Forma Condensed Financial Information included in this Red Herring Prospectus is presented for illustrative purposes only and is may not accurately reflect our future financial condition and results of operations.

This Red Herring Prospectus contains our Pro Forma Condensed Financial Information as of and for the Financial Year ended March 31, 2023. The Pro Forma Condensed Financial Information has been prepared to show retrospectively the impact of the ACIC Acquisition on our restated consolidated balance sheet as of March 31, 2023, as if such transaction was completed on March 31, 2023, and on our restated consolidated statement of profit and loss (including other comprehensive income) for the Financial Year 2023 as if such transaction was completed on April 1, 2022.

As the Pro Forma Condensed Financial Information has been prepared for illustrative purposes only, by its nature, it may not give an accurate picture of the actual financial condition and results of operations that would have occurred had such transactions by us been effected on the dates they are assumed to have been effected in the Pro Forma Condensed Financial Information. Although the Pro Forma Condensed Financial Information have been prepared using the principles as prescribed under Ind AS 103 "Business Combinations", such information has been compiled by our management and has not been prepared in accordance with accounting standards and practices generally accepted in jurisdictions other than India (for instance Regulation S-X under the U.S. Securities Act of 1933, as amended) and accordingly should not be relied upon as if it had been prepared in accordance with such principles and standards. If the various assumptions underlying the preparation of the Pro Forma Condensed Financial Information do not come to pass, our actual results could be materially different from those indicated in the Pro Forma Condensed Financial Information. Further, in connection with the ACIC Acquisition, in compliance with regulations applicable to us, we may incur certain costs, which could also cause such Pro Forma

Condensed Financial Information to not be reflective of our future performance. For further details, see "*Pro Forma Condensed Financial Information*" beginning on page 420.

22. We have granted security interests over certain of our assets, and any failure to satisfy our obligations under such borrowings could lead to a forced sale or seizure of such assets.

We have granted security interests over certain of our assets in order to secure our borrowings, including security interests over all of our hotels and charges over the operating cash flows, receivables and bank accounts of our hotels. Any failure to satisfy our obligations under such borrowings could lead to the forced sale and seizure of such assets. Although our lenders have not invoked any security interests or guarantee granted to secure our borrowings in the past three Financial Years, we cannot assure you that there will be no defaults in the future, which could trigger invocation of such guarantee, and as a result, our business, results of operations and financial condition may be adversely affected. See also "– We were not in compliance with certain covenants under certain of our financing agreements in the past, and in case of any breach of covenants in the future, such non-compliance, if not waived, could adversely affect our business, results of operations and financial condition." and "Our indebtedness and the conditions and restrictions imposed by our financing arrangements may limit our ability to grow our business." on pages 32 and 34, respectively.

23. In the event we fail to obtain, maintain or renew our statutory and regulatory licenses, permits and approvals required to operate our business, our business and results of operations may be adversely affected.

Our operations are subject to extensive government regulations and we are required to obtain and maintain a number of statutory and regulatory permits and approvals under central, state and local government rules in India, generally for carrying out our business and for each of our hotels including, without limitation, sanction of building plans, occupancy certificates, trade licenses, licenses issued by the Food Safety and Standards Authority of India, shops and establishments registrations, licenses to sell liquor and environmental approvals and clearances. We may need to apply for more approvals, including the renewal of approvals which may expire from time to time, and approvals in the ordinary course of business. We also appoint third parties for obtaining certain licenses and approvals for our operations and any deficiency in providing such services or any breach of law by any such third party in this regard may affect our reputation, operations, certain key approvals for which we have submitted applications for renewal are currently pending. For details of approvals relating to our business and operations and our pending approvals, see "*Government and Other Approvals*" beginning on page 491.

We cannot assure you that such approvals will be issued or granted to us in a timely manner, or at all, and any delay in the issuance of such licenses or approvals may adversely impact the revenue and operations of the affected hotel. For instance, there have been delays in the issuance of the consent to operate for Fairfield by Marriott Chennai Sriperumbudur, which is still yet to be granted, as inspections by the relevant authorities had not been conducted due to the COVID-19 pandemic. In addition, for our hotels which are located in buildings which have been leased to us by third parties, certain licenses and approvals are obtained and maintained by the owners of the leased hotels. Any failure on the part of the owners of such leased hotels to obtain and renew such approvals, may adversely impact the operations at such leased hotels.

Further, the approvals required by us are subject to numerous eligibility conditions or ongoing compliance. While we have not experienced any material instances of such approvals being rejected, not received, suspended or revoked in the past three Financial Years, we cannot assure you that such occurrences will not occur in the future, such as due to non-compliance or alleged non-compliance with any terms or conditions thereof, or pursuant to any regulatory action. In the past, there have been delays and lapses by certain ACIC SPVs in maintaining/updating their records or registers and filing periodic returns or forms, as prescribed under certain laws and regulations governing relationships with employees. We cannot assure you that the relevant statutory authorities will not initiate any action or impose any fines or penalties in this regard. Further, if the regulations governing our business are amended, we may incur increased costs, be subject to penalties, have our approvals and permits revoked or suffer a disruption in our operations, which could adversely affect our business.

24. We may face challenges in transitioning the operation of our two hotels that are under our owned brands to hotel operators in the future.

As of March 31, 2023, we operate two hotels comprising a total of 279 keys under our owned brands, Caspia and Caspia Pro. We are operating these hotels on a temporary basis. For these hotels, we exercise day-to-day operational control, including selection, recruitment, training and management of personnel for the hotels together with determining their remuneration, determining the price and rate schedules for rooms and commercial spaces and other services, including applying for licenses and consents, negotiating and executing agreements with third parties such as vendors, licensees and concessionaires, among others. We have entered into a binding hotel operator services agreements with Marriott dated November 24, 2017 and IHG dated November 23, 2017, respectively, to renovate and re-launch these hotels at New Delhi and Greater Noida, Uttar Pradesh as Fairfield by Marriott and Holiday Inn Express hotels, respectively. The renovation and re-branding of these hotels is expected to be completed by September 30, 2024. We cannot assure you that we will be able to successfully transition the operation of these hotels to hotel operators as planned. Our inability to effectively implement our plans in connection with these two hotels may require us to incur additional expenditure and may adversely affect our business plans and growth.

25. We rely on third parties for the quality of services at our hotels and our hotels are managed under the brands of third-party operators. Any adverse impact on the reputation of our hotels, or the brands under which they operate, or a failure of quality control systems at our hotels could adversely affect our business, results of operations and financial condition.

The performance and quality of services at our hotels are critical to the success of our business. Any incident where our hotels lack, or are perceived to lack, high standards of service quality may adversely affect our reputation. Quality standards depend significantly on the effectiveness of quality control systems and standard operating procedures, which in turn, depend on the skills and experience of our hotels operators. Apart from two hotels operated under our owned brands Caspia and Caspia Pro, all our hotels operate under a third-party brand, i.e. Marriott, Hyatt or IHG. At certain of our hotels, we are also dependent on third party service providers for providing certain ancillary guest services such as laundry, health club, maintenance, security and chauffeur services. In the past three Financial Years, we have not experienced any material instances of negative branding of the brands under which our hotels are operated, nor have we experienced any material instances of deficient service quality or failures of quality control systems leading to terminations of material third party service provider agreements or adverse effects on our reputation. However, any real or perceived failure, deficiency or decrease in the quality of services rendered at our hotels in the future, whether on account of the hotel operators or any third-party service provider, could adversely affect our reputation, dilute the impact of our branding and marketing initiatives and result in negative reviews and feedback from our guests on online travel portals or social media and may cause guests to choose the services of our competitors.

26. As there is no central title registry for land property in India and property records are generally updated manually through physical records, we are subject to the risk of inaccuracies, errors or contradictions in such property records. Accordingly, we may not be able to identify or correct defects or irregularities in title to the land which we own, lease or intend to acquire in connection with the development or acquisition of new hotels.

There is no central title registry for land property in India and the documentation of land records in India has not been fully computerized. Property records in India are generally maintained at the state and district level and in local languages, and are updated manually through physical records. Such manual update processes may take a significant amount of time and could result in inaccuracies, errors or contradictions between the records maintained by different relevant authorities or the approvals obtained in relation to the properties located on these lands, which could affect the reliability of such records. For instance, the lands on which two of our assets in Pune, Maharashtra are located, namely *Fairfield by Marriott (Kharadi)* and *Hyatt Regency Pune*, have been inaccurately categorized as agricultural land in the revenue records maintained by the relevant authorities, but have been categorized correctly in approvals received from the Pune Municipal Corporation. Additionally, the title deed for one of our properties does not mention a survey number that was allotted to us subsequently pursuant to the sub-division of a larger parcel of land, but such survey number has been mentioned in its building plan approval. Property records may not be available online for inspection or updated in a timely manner, may be illegible, untraceable, incomplete or inaccurate in certain respects, or may have been kept in poor condition, which may impede title investigations or our ability to rely on such property records. In

addition, there may be a discrepancy between the duration of the principal lease under different orders issued by state governments in respect of a particular parcel of revenue land.

The difficulty of obtaining title guarantees in India means that title records provide only for presumptive rather than guaranteed title. The original title to lands may often be fragmented and the land may have multiple owners. In respect of certain survey numbers and transfers of land, the underlying title documents and revenue records may have been misplaced or otherwise be unavailable for verification of the chain of title. In relation to land owned by our Subsidiaries on which our hotels are located, certain parts of the premises of our Subsidiaries, Ascent and Barque (excluding land on which the hotel building is located), are currently the subject of disputes on title between the seller and third parties, which may have an impact on their title to the land. In addition, there are certain disputes pertaining to the premises of DUET India Hotels (Pune) Private Limited ("DUET Pune") involving its sellers and certain third parties who were earlier granted development rights to the premises. While DUET Pune is not a party to these disputes, we cannot assure you that these disputes will be resolved favorably. Further, certain assets operated by us and the ACIC SPVs are located on lands acquired on a leasehold basis where the underlying land is owned by third-party landowners and/or developers, and such persons may not have clear title to such land. In addition, title insurance is not commercially available in India to guarantee title or development rights in respect of land. The absence of title insurance, coupled with the difficulties in verifying title to land, may increase our exposure to third party claims to the property. DUET India Hotels (Jaipur) Private Limited ("DUET Jaipur") acquired a hotel premises from its prior owners, however the sale deed executed in this regard does not provide for the transfer of proportionate leasehold rights in the underlying land, which continues to be leased to the prior owners. Title may also suffer from irregularities, such as non-execution or non-registration of conveyance deeds and inadequate stamping, and may be subjected to encumbrances that we are unaware of. While, in the past three Financial Years, we have not experienced any material instances of being unable to identify or correct defects in, or irregularities of, the title or leasehold rights that we enjoy, such defects or irregularities may prejudice our ability to continue to operate our hotels on such land and require us to write off substantial expenditures in respect of establishing such hotels.

Further, improperly executed, unregistered or insufficiently stamped conveyance instruments in a property's chain of title, unregistered encumbrances in favor of third parties, rights of adverse possessors, ownership claims of family members of prior owners or third parties, or other defects that a purchaser may not be aware of can affect title to a property. As a result, potential disputes or claims over title to the land on which our hotels are or will be situated may arise. Also, such disputes, whether resolved in our favor or not, may divert management's attention, harm our reputation or otherwise disrupt our business. If any of the conveyance instruments, lease agreements or other agreements entered into by us or the ACIC SPVs are not duly registered and adequately stamped, we may face challenges in enforcing them as such documents may be inadmissible as evidence in a court in India, which may cause disruptions in our operations or result in our inability to continue to operate from the relevant locations.

While we have obtained title opinions from local counsel and relevant experts on the properties over which our hotels and those comprising the ACIC Portfolio are located, we may not be able to assess, identify or address all the risks and liabilities associated with the land, such as faulty or disputed title, unregistered encumbrances, inadequate stamp duty payment or adverse possession rights.

27. We have in the past, due to the COVID-19 pandemic, availed moratorium on certain loans and drawn down credit lines under emergency schemes offered by the Government of India.

The onset of the COVID-19 pandemic adversely affected our financial and operational performance, and had led to significant declines in our Average Occupancy and our Average Room Rate across our total portfolio of hotels during the Financial Year 2021 as compared to prior periods. For further details, see "*The COVID-19 pandemic, or any future pandemic or widespread public health emergency, could affect our business, financial condition, cash flows and results of operations.*" on page 45. As a result, we had availed moratorium on instalments of certain term loans and interest on certain working capital facilities availed by us in accordance with the guidelines issued by the RBI on March 27, 2020, April 17, 2020 and May 23, 2020 during the COVID-19 pandemic. As of June 30, 2023, we had drawn down an aggregate amount of ₹6,279.03 million at interest rates ranging from 8.50% to 13.00% (with a weighted average interest rate of 10.40%), under credit lines from our lenders pursuant to the Emergency Credit Line Guarantee Scheme ("ECLGS") offered by the Government of India. We had also incurred indebtedness aggregating to ₹6,950.00 million from Sarvara Investment Fund I for repayment of our

existing debt during the COVID-19 pandemic, which was fully repaid as of March 31, 2023 by refinancing the loan on February 27, 2023 with a total outstanding amount of \gtrless 9,477.40 million through a combination of cash re-financing of \gtrless 7,961.14 million and equity convertible amount of \gtrless 1,516.26 million against 8,202,419 Equity Shares. In the event of a similar macroeconomic crisis in the future, we may have to rely on such relief measures again in order to maintain sufficient liquidity.

28. We are exposed to risks associated with the ownership and development of our hotels. Delays in the construction of new buildings or in the renovation of our existing properties may have an adverse effect on our business, results of operations and financial condition.

We are in the process of renovating our existing Hyatt Regency Pune (301 keys) with an intent to rebrand and we are also in the process of developing a Holiday Inn Express in Rajarhat, Kolkata, West Bengal (111 keys). Further, we are expanding our existing portfolio of hotels by renovating and/or rebranding 402 keys, adding 156 keys and adding two additional F&B outlets across several locations, including Hyatt Regency Pune, Four Points by Sheraton Vizag, Holiday Inn Express Bengaluru Whitefield, Fairfield by Marriott Chennai Sriperumbudur, Caspia Pro Greater Noida and Caspia Delhi. In addition, we intend to pursue several growth opportunities within the ACIC Portfolio, such as the renovation and rebranding of the 217 keys Four Points by Sheraton Pune into an Upper Upscale and Upscale hotel and the development of a 350 keys hotel under the Upper Mid-scale segment in MIDC, Navi Mumbai, Maharashtra. For further details, see "Our Business" and "Management's Discussion of Financial Condition and Results of Operations – Significant Factors Affecting Our Results of Operations – Acquisition, Renovation and Rebranding of Hotel Assets" on pages 186 and 435, respectively.

The development and maintenance of hotels may subject us to several risks, including:

- changes in laws and regulations, or in the interpretation and enforcement of laws and regulations, applicable to real estate development or construction projects;
- availability, terms and conditions associated with and timely receipt of regulatory approvals, the denial of which could delay or prevent a hotel from becoming operational and if granted, may be subject to onerous conditions requiring us to alter the design or operational parameters of the hotel;
- increased costs of and delays in construction, including unanticipated risks beyond our control such as weather conditions or labor suspension, shortages of materials or labor and construction cost overruns;
- our dependency on the third parties whom we contract to construct and renovate our hotels, including their ability to meet our anticipated timelines, quality and budget expectations;
- design or construction defects that could result in additional costs associated with repair, delay or the closing of part, or all of a hotel during such repair period;
- environmental, health and safety issues, including potential personal injuries to workers, site accidents and spread of viruses;
- availability of adequate electricity and water to effectively operate;
- natural disasters such as fires, dust storms and earthquakes; and
- generating insufficient cash from operations, or an inability to obtain the necessary debt or equity financing on satisfactory terms, to consummate a construction or renovation project.

While we have not experienced any material instances of the abovementioned risks in the past three Financial Years, we could face unanticipated delays in the development or renovation of our properties as well as an increase in our budgeted expenditure for such activities should any of these risks materialize. We could also risk losing all or a part of the capital we have already invested in a property, including on account of having to write off investments made, or we may have to make further unforeseen investments, which may have an adverse effect on our business, results of operations and financial condition.

29. Our Company did not comply with certain provisions of the Companies Act, 2013 in the past, and one of the compounding applications filed in this regard is currently pending. Additionally, DUET Pune had also filed a compounding application for procedural delays in complying with certain reporting requirements prescribed under FEMA and has received the orders levying compounding fees.

During the past three Financial Years, our Company was not in compliance with certain requirements of the Companies Act, and we cannot assure you that our Company will not be subject to any penalties imposed by regulatory authorities in connection with such matters in the future. Our Company was unable to appoint an independent director pursuant to Section 149 of the Companies Act due to the COVID-19 pandemic and certain other administrative delays, and consequently could not comply with certain requirements under the Companies Act. Our Company has filed a compounding application on March 13, 2023 with the Regional Director, North Region, New Delhi, seeking compounding of such offences punishable under Sections 149, 177 and 178 of the Companies Act. This compounding application is currently pending. No disputes or regulatory actions or material unaccounted financial liabilities have arisen in connection with this application. We cannot assure you that this matter will be resolved in favor of our Company, in a timely manner or at all, or that our Company will not be subject to any penalties in the future as a result of these matters.

DUET Pune filed a compounding application on February 2, 2023 with the Compounding Authority, Cell for Effective Implementation of FEMA, RBI, seeking compounding of procedural delay in reporting: (i) the receipt of inward remittances from a non-resident person in 2008 through the Advance Remittance Form; and (ii) allotments of its securities in favour of a non-resident person in 2014 and 2017 through Form FC-GPR, within the prescribed period, in contravention of the reporting requirements prescribed under the Foreign Exchange Management (Transfer or Issue of Security by a Person Resident Outside India) Regulations, 2000. Subsequently, the Regional Director, RBI, Foreign Exchange Department, New Delhi issued an order dated July 6, 2023, wherein the contraventions of the reporting requirements were compounded and DUET Pune was found liable to pay a penalty of ₹3.44 million, which has been deposited within the prescribed time.

30. Any failure of the information technology systems used in our operations could adversely affect our business and operations.

We utilize information technology systems to support our business processes, including SAMHIIntel, a proprietary analytics tool, and SAMConnect, a building management tool. For further details, see "*Our Business – Description of Our Business – Analytics Technology*" on page 211. The operations of our hotels also rely on the information technology systems of hotel operators. These systems may be susceptible and vulnerable to damage or interruption from:

- events beyond our control, such as war, terrorist attacks, and force majeure events, including earthquakes, tornados, hurricanes, fires or floods or break-ins;
- power losses, computer systems failures, internet and telecommunications or data network failures, service provider negligence, improper operation by or supervision of employees and physical and electronic losses of data, amongst others; and
- computer viruses, cyber-attacks, computer hacking seeking to disrupt operations or misappropriate information and other breaches of security. For instance, in September 2022, IHG's technology systems were subject to unauthorized activity, resulting in guests not being able to make bookings for our IHG-operated hotels online.

Effective response to such disruptions will require effort and diligence on our part, on part of our thirdparty vendors and our employees to avoid any adverse effect to our information technology systems. In order to prevent data loss caused by the aforementioned vulnerabilities, our Company and each of our hotel operators, Marriott, Hyatt and IHG, have individually adopted information back-up plans. The information back-up plans include steps such as (i) backing-up all systems through dedicated applications on a daily basis; (ii) formalizing the particulars in relation to back-up of information such as the nature of information and frequency of the process; (iii) periodic testing of backed-up data; (iv) storing of multiple copies of data on separate media to prevent loss of data; (v) encrypting confidential and restricted information; (vi) labelling of back-up media for identification; (vii) maintaining back-up logs for up to 90 days; and (viii) retaining back-ups at offsite locations. Further, we have adopted a business continuity and disaster recovery plan (the "**Disaster Recovery Plan**") that covers our Company, our Subsidiaries, and our affiliates whose information technology and facility infrastructure are managed by us. The Disaster Recovery Plan establishes procedures and processes to maintain continuity during disruptions, including, unavailability of the facility (for instance, due to fire, storm or flooding), unavailability of or reduction in workforce, unavailability or loss of services due to equipment or system failure, and unavailability due to loss of critical data. The response and recovery procedures in relation to cyber-attacks, including ransomware attacks, entail shutting down of primary services for investigation, restoration from primary servers to be undertaken only after completion of the investigation, and restoration of data on alternate systems from local and off-site backups, among others.

While we believe that our information technology security systems are in line with industry standards, our systems and data stored electronically, including our guests' sensitive personal and financial information, may be vulnerable to computer viruses, cybercrime, computer hacking and similar disruptions from unauthorized tampering. Such technology systems may also be vulnerable to ransomware attacks, which may block or restrict access to these systems and impair their functionality. If such unauthorized use of our systems were to occur, data related to our guests and other information could be compromised. As a result, we are also susceptible to risks that may arise from such disruptions and from the unauthorized use or access of the technology systems of our hotel operators. The occurrence of any such events could adversely affect our business, interrupt our operations, subject us to increased operating costs and expose us to litigation. We are also dependent on third party vendors for providing some of the services to our guests, such as internet and television, among others, and any failure or deficiency on the part of such vendors may adversely affect our reputation.

31. Statements in this Red Herring Prospectus such as 'the number of months in which our hotels under development are expected to be commissioned' and 'the number of keys expected in such hotels' are based on management estimates and have not been independently appraised.

Further to the completion of the ACIC Acquisition, we intend to pursue several growth opportunities within the ACIC Portfolio, including the following:

- renovation and rebranding of the 217 keys Four Points by Sheraton Pune into an Upper Upscale and Upscale hotel, which is expected to be completed by September 30, 2025; and
- development of a 350 keys hotel under the Upper Mid-scale segment in MIDC, Navi Mumbai, Maharashtra (on the parcel of land being acquired as part of the ACIC Portfolio), which is expected to be completed by June 30, 2027.

In addition to the ACIC Acquisition, we have a pipeline of growth opportunities as set out below:

- intended renovation and rebranding of our existing 301 keys Hyatt Regency Pune hotel into a Luxury hotel under Hyatt's management, which is expected to be completed by September 30, 2025;
- development of a 111 keys Holiday Inn Express in Rajarhat, Kolkata, West Bengal, which is currently under development and is expected to be completed by September 30, 2024; and
- expansion and renovation within our existing portfolio of hotels by renovating and/or rebranding 402 keys, adding 156 keys and adding two additional F&B outlets across several locations, including Hyatt Regency Pune, Four Points by Sheraton Vizag, Holiday Inn Express Bengaluru Whitefield, Fairfield by Marriott Chennai Sriperumbudur, Caspia Pro Greater Noida and Caspia Delhi, which are expected to be completed between September 30, 2024 and September 30, 2026.

For further details on the above plans, see "Our Business – Our Strategies – Integrate ACIC Portfolio to Improve Financial Performance" beginning on page 202 and "Our Business – Our Strategies – Complete Development of Identified Opportunities that are Currently Under Development" beginning on page 201.

The expected month of commissioning for our hotels under development and the expected months of completion of the planned expansion of our existing operating hotels presented in this Red Herring

Prospectus is based on management estimates and has not been independently appraised. The actual date of opening, number of keys and sizes of lands, properties, hotels or rooms may differ based on various factors, such as market conditions, modifications of engineering or design specifications, stipulations in the consents and approvals we receive and any delay or inability in obtaining them. Investors are cautioned to not place undue reliance on these estimates in their evaluation of our business, prospects and results of operation. See "Our Business – Our Strategies" on beginning on page 200 and "Forward-Looking Statements" beginning on page 20.

32. Certain of our Directors, Key Managerial Personnel and Senior Management have interests in us other than reimbursement of expenses incurred and normal remuneration or benefits.

Certain of our Directors, Key Managerial Personnel and Senior Management may be regarded as having an interest in us other than reimbursement of expenses incurred and normal remuneration or benefits. Certain Directors, Key Managerial Personnel and Senior Management may be deemed to be interested to the extent of equity shares held by them, directly or indirectly, in our Company and Subsidiaries. Certain of our Directors, Key Managerial Personnel and Senior Management may also be regarded as interested to the extent of loans and employee stock options granted by our Company from time to time pursuant to employee stock option schemes, as applicable. For further details in relation to the employee stock options and loans granted to our Directors, Key Managerial Personnel and Senior Management, see "Capital Structure – Notes to Capital Structure – Employee Stock Option Scheme" and "Our Management – Interest of Key Managerial Personnel and Senior Management" on pages 113 and 263, respectively.

Further, our Company has extended a loan for a principal amount of ₹20.55 million at a competitive interest rate of 14.75% per annum to Ashish Jakhanwala, our Managing Director and Chief Executive Officer, by way of a loan agreement dated March 20, 2014, as amended, in order for Ashish Jakhanwala to subscribe to certain equity shares of SAMHI Hotels (Ahmedabad) Private Limited. As of June 30, 2023, the outstanding principal amount of the loan extended by our Company to Ashish Jakhanwala was ₹48.61 million. The accrued interest on the loan and the principal amount are due to be paid by March 31, 2024. Pursuant to an agreement dated January 28, 2016, as amended and restated on September 11, 2019 and March 27, 2023 (the "Employment Contract"), Ashish Jakhanwala is entitled to a severance payment equivalent to 40 months of his monthly salary (at the time of termination of his employment with our Company), payable in 12 equal monthly instalments following the termination, subject to certain reasons of termination under the Employment Contract. Additionally, in the event that Ashish Jakhanwala's employment is terminated by our Company without 'cause', voluntary resignation for 'good reason' or upon his death or permanent disability, Ashish Jakhanwala (or his estate) may, in his (or its) sole discretion, require our Company to promptly arrange for the purchase of up to 50% (or 100% in the event of his death or disability) of his shares at their current fair market value determined in accordance with the Employment Contract, subject to any conditions specified in the Employment Contract. In addition, our Company has extended an interest-free loan for a principal amount of ₹2.50 million to Rajat Mehra, our Chief Financial Officer, by way of a bonus advance agreement dated November 11, 2019, extended by a loan extension agreement dated April 5, 2021. Further, Gyana Das, our Executive Vice President and Head of Investments, has obtained a loan for a principal amount of ₹11.00 million at an interest rate of 6.90% per annum (subject to revisions in the interest rate by our Company at its sole discretion, at any point) pursuant to an incentive advance agreement dated March 8, 2022 and an interest-free loan for a principal amount of ₹4.00 million pursuant to an incentive advance agreement dated March 8, 2022, extended by a loan extension agreement dated February 17, 2023. For further details in relation to the interests of our Directors, Key Managerial Personnel and Senior Management, see "Our Management – Interest of Directors" and "Our Management – Interest of Key Managerial Personnel and Senior Management" on pages 253 and 263, respectively.

33. We have a large workforce deployed across our hotels and may be exposed to service-related claims and losses or employee disruptions that could have an adverse effect on our business and reputation.

We have a large workforce deployed across our hotels and as of March 31, 2023, we had 1,981 permanent employees and employed 421 personnel on a contractual basis (excluding employees of the ACIC SPVs). The table below sets forth details on the attrition for our permanent employees for the years indicated, which was mainly due to the impact of the COVID-19 pandemic, reorganization of mid-level and senior roles and international mobility programs:

Particulars	For	the Financial Year		
raruculars	2023	2022	2021	
Attrition (number of employees)	1,424	1,360	1,026	
Attrition rate (%)	90.70%	86.62%	47.30%	

According to the JLL Report, the average annual employee attrition in India across the branded hotel segment was 36.00% for the calendar year 2022. The employee attrition for executive employees and non-executive employees in the hospitality industry was approximately 20% and 42%, respectively, for the calendar year 2022, according to the JLL Report. The risks associated with the utilization of a large workforce include possible claims relating to:

- actions, inactions, errors or malicious acts by our personnel or third-party service providers, including matters for which we may have to indemnify our guests;
- failure of our personnel or third-party service providers to adequately perform their duties, including for rendering deficient services;
- violation by our personnel of security, privacy, health and safety regulations and procedures;
- any failure by us to adequately verify personnel backgrounds and qualifications;
- use of third-party vehicles resulting in accidents;
- injury or damages to any guest's person or property due to negligence of our personnel or thirdparty service providers; and
- criminal acts, torts or other negligent acts by our personnel or third-party service providers.

These claims may give rise to litigation and claims for damages, which could be costly and time consuming. For example, a former employee of our Subsidiary, Argon has filed a civil suit seeking damages on account of alleged wrongful termination. This matter is currently pending before the High Court of Delhi (Division Bench). Such labor claims may result in negative publicity and adversely impact our reputation. In addition, we may also be affected by the acts of third parties, including subcontractors and service providers. Any losses that we incur in this regard may have an adverse effect on our business and reputation.

34. Any failure on our part to manage operational risks inherent in our business could adversely affect our business, results of operations and financial condition.

Certain operational risks are inherent in our businesses due to the nature of the hospitality industry. Our hotel operators provide services including food and beverage services, cleaning and housekeeping, and security services, at our hotels. In rendering such services, our personnel are required to adhere to regulatory requirements as well as internal standard operating procedures with regard to health, safety and hygiene and in their interaction with our guests and other members of the public. Food and beverage services require proper packaging and labelling and the careful and hygienic handling of food products, which if improperly packaged or handled may have an adverse impact on the health of our guests and may result in liability for us. Similarly, cleaning and housekeeping services involve the handling of chemical-based cleaning solutions, which if handled improperly may have an adverse impact on the health of our employees, guests and on the environment. We may also be subject to regulatory action if we are unable to comply with regulations applicable to us in respect of any packaged goods made available for sale at our hotels. While we have not experienced any material instances of such regulatory action in the past three Financial Years, any failure on our part to implement policies and protocols required to effectively mitigate and respond to such risks in a timely manner may have an adverse effect on our hotel's reputation, guest loyalty and consequently our business, results of operations and financial condition.

35. Our inability to effectively manage our expansion and execute our growth strategy could have an

adverse effect on our business, results of operations and financial condition.

We have experienced significant growth over the past three years, and we have expanded our operations to become India's third largest hotel owner, by number of keys, as of March 31, 2023, and India's fastest growing hotel owner by number of keys added per year in the last decade, as of March 31, 2023, according to the JLL Report. As of March 31, 2023, we have added approximately 369 keys to our portfolio per year since our inception in 2010 (including keys added pursuant to the ACIC Acquisition). Within 12 years of starting our business operations, we have grown our total operating keys to 3,839 as of March 31, 2023, which we have further increased to 4,801 keys following the completion of the ACIC Acquisition on August 10, 2023. In addition, we have several renovation, rebranding and expansion projects in our pipeline, which are described in further detail in "Business - Our Strategies - Complete Development of Identified Opportunities that are Currently Under Development" and "Business – Our Strategies – Integrate ACIC Portfolio to Improve Financial Performance" on pages 201 and 202. respectively. The expansion of our business operations has placed, and will continue to place. substantial demands on our managerial, operational, technological, financial and other resources. We cannot assure you that our growth strategy will continue to be successful or that we will be able to continue to expand further, or sustain the same rate of growth. Further, despite our significant growth, we have recorded losses in the last three Financial Years, see "- We have experienced restated losses and negative net worth in recent years." on page 34.

In order to manage and support our growth, we must implement, upgrade and improve our operational, administrative and technological systems, procedures and internal financial and management controls with a view to effectively manage our hotel portfolio. If we fail to implement these systems, procedures and controls on a timely basis, or if there are weaknesses in our internal controls that could result in inconsistent internal standard operating procedures, we may not be able to efficiently manage our business and growth and our reputation may suffer. We cannot assure you that our management, operational and financial systems, procedures and controls will be adequate to support future operations. Any failure on our part to manage growth effectively, could have an adverse effect on our business and results of operations. See also "– *If we are unable to realize the anticipated growth opportunities and synergies from the assets we acquire, including from the ACIC Acquisition (as defined below) or any other acquisition that we may undertake in the future, our business, financial condition, cash flows and results of operations may be adversely affected."* on page 40.

36. We are subject to extensive government regulation with respect to safety, health, environmental, real estate, excise and labor laws and certain reporting requirements prescribed by the Reserve Bank of India ("RBI"). Any non-compliance with, or changes in, regulations and reporting requirements applicable to us may adversely affect our business, results of operations and financial condition.

We are subject to a broad range of safety, health, environmental and related laws and regulations, which impose controls on our operations. While the day-to-day operations at our hotels are managed by the respective hotel operators, in terms of the hotel operator services agreements we have entered into with them, we are responsible for obtaining and maintaining all government and regulatory approvals required in relation to the operations and services provided at each of our hotels. For details of the key regulations we are subject to and the key approvals and licenses we are required to maintain, see "*Key Regulations and Policies*" and "*Government and Other Approvals*" beginning on pages 220 and 491, respectively.

In connection with our ownership of hotels and development of properties, we are also subject to various national, state and local laws and regulations relating to environmental laws. Under some of these laws, a current or former owner or operator of real estate property may be held liable for the costs of investigating or remediating hazardous or toxic substances or wastes on, under or in such real property, as well as third-party sites where the owner or operator sent wastes for disposal. Further, a person who arranges for the disposal or treatment of a hazardous or toxic substance at a property owned by another, or who transports such substance to or from such property, may be liable for the costs of removal or remediation of such substance released into the environment at the disposal or treatment facility. The costs of investigating or remediating contamination, at our properties or at properties where we sent substances or wastes for disposal, may be substantial. In the past, upon submission of an application for the renewal of its consent to operate, our Subsidiary, Barque, received a show cause notice from the Maharashtra Pollution Control Board, highlighting certain non-compliances noted from the application with respect to providing details about quantity of wet garbage generated and organic waste convertor the renewal of the application for consent to operate was not processed and, in order to obtain the consent,

Barque had to file a fresh application for the renewal of the consent to operate.

Further, government regulations and policies of India, can impact costs incurred as well as the demand for, expenses related to and availability of our hotel services and rooms. For example, the Maharashtra Electricity Regulatory Commission has proposed amendments to the Maharashtra Electricity Regulatory Commission (Distribution Open Access) Regulations, 2016 and the Maharashtra Electricity Regulatory Commission (Transmission Open Access) Regulations, 2016 which, if enacted, may impact the cost of energy procurement for the operations of our Subsidiary, Ascent at the Hyatt Regency Pune. We are also subject to regulations, which are amended periodically, including relating to the sale and service of food, alcoholic and non-alcoholic beverages and hosting of events and weddings at our hotels. We cannot assure you that we will not be involved in litigation or other proceedings, or be held liable in any litigation or proceedings in relation to safety, health and environmental matters, the costs of which may be significant.

The adoption of stricter health and safety laws and regulations, stricter interpretations of existing laws, increased governmental enforcement of laws or other developments in the future may require us to incur additional capital expenditure, additional expenses or take other actions in order to remain compliant and maintain our current operations. For example, the Supreme Court of India, in December 2016, issued a judgment requiring that no alcoholic beverages be sold within a distance of 500 meters from state and national highways. This judgment temporarily affected our operations and the service of wine and liquor at our Hyatt Regency Pune. However, the Supreme Court of India clarified in July 2017 that licensed establishments within municipal limits are exempted from this restriction. In another instance, the Supreme Court of India, in February 2019, issued a judgement including special allowances paid by an establishment to its employees within the expression of "basic wages", for the computation of deduction towards the provident fund. The Employees' Provident Fund Organisation has not issued any circular/ notification mentioning the effective date for implementing this decision of the Supreme Court of India; however, if the Supreme Court judgment were implemented retrospectively, it may place an obligation on our Company and our Subsidiaries to deposit additional contributions in relation to their provident fund obligations. In the ordinary course of business, the lessors of our hotel properties also receive and comply with directions from various authorities in respect of our hotels. Complying with, and changes in, laws and regulations or terms of approval may increase our compliance costs and adversely affect our business and results of operations.

We are also subject to the laws and regulations governing relationships with employees in areas such as minimum wages and maximum working hours, overtime, working conditions, hiring and termination of employees, contract labor and work permits and maintenance of regulatory/ statutory records. For instance, the Government of India has introduced the (a) Code on Wages, 2019; (b) Code on Social Security, 2020; (c) Occupational Safety, Health and Working Conditions Code, 2020; and (d) Industrial Relations Code, 2020 (collectively, the "Codes"). The Codes are aimed to consolidate, subsume and replace various existing central labor legislation. While certain provisions of the Code on Wages, 2019 pertaining to central advisory board were notified on December 18, 2020, the effective dates for the implementation of the Codes have not been notified and we are unable to assess the impact of all or some such laws on our business and operations. Such laws may restrict our ability to grow our business in the future and increase our expenses. Increase in minimum wage rates could increase our costs and affect our margins and profitability. There is a risk that we may inadvertently fail to comply with such regulations, which could lead to enforced shutdowns and other sanctions imposed by the relevant authorities. In the past, we and certain of our shareholders have received letters from an organization named Hotel Mazdoor Panchavat, which represents workers in branded hotels, alleging certain shortcomings in labor related standards at certain of our hotels. Such letters may translate into legal proceedings, which may have an adverse effect on our reputation, operations and business.

Further, as a company "owned and controlled" by non-resident Indians in terms of the applicable FEMA regulations, we are required to comply with certain reporting requirements involving filings to be made with the RBI under FEMA in connection with downstream investments made by us, including acquisition of and investments in our Subsidiaries. In the past, there has been an inadvertent delay of approximately three months in making one such filing in respect of our downstream investment in our Subsidiary, SAMHI JV Business Hotels Private Limited in the Financial Year 2019. While we have subsequently made the requisite filing along with late submission fee of ₹293,250 as specified by the RBI, in the future, if we are unable to make such filings within the prescribed time periods, we may be liable to actions from the RBI. We may also be required to compound offences along with payment of

penalties as may be imposed by the RBI. Consequently, if we are unable to comply with such reporting requirements and applicable rules and regulations, our business, results of operations and financial condition may be adversely affected.

We are also required to comply with certain reporting requirements under the provisions of the Foreigner's Act, 1946 (read with the applicable rules and regulations) with respect to the arrival of foreign guests at our hotels. Any delay in complying with such reporting requirements within the prescribed timelines could expose us to potential litigation and penal action. For instance, due to delay in filing of an arrival report for a foreign national within 24 hours of his arrival at one of our hotels, the assistant manager of the hotel was arrested and is currently under prosecution. See also "Outstanding Litigation and Material Developments – Criminal proceedings against SAMHI Gurgaon (and employees thereof)" on page 485.

37. We are exposed to a variety of risks associated with safety, security and crisis management.

There are inherent risks of accidents or injuries at our hotels caused by events such as extreme weather, civil or political unrest, violence and terrorism, serious and organized crime, fraud, employee dishonesty, cybercrime, pandemics, fire and day-to-day accidents, health crises of guests, sexual harassment at the workplace and petty crimes which could affect guest or employee experience, cause loss of life, sickness or injury and result in compensation claims, fines from regulatory bodies, litigation and impact our reputation. For instance, in September 2022, due to extreme rain in Bangalore, the operations of Fairfield by Marriott ORR and Courtyard by Marriott ORR were hampered for a few days. In the past, IHG's technology systems have been subject to unauthorized activity, resulting in guests not being able to make bookings for our IHG-operated hotels online. Further, terror attacks at hotels in India in the past and concerns around women safety had led to a decline in foreign tourist arrival in India. Serious incidents or a combination of events could escalate into a crisis which, if managed poorly, could further expose us to significant reputational damage.

Any accidents or any criminal activity at our hotels may result in personal injury or loss of life, substantial damage to or destruction of property and equipment resulting in the suspension of operations. Any of the foregoing could also subject us to litigation, which may increase our expenses in the event we are found liable and adversely impact our results of operation and financial condition. Such events could also affect our reputation and cause a loss of consumer confidence in our business.

38. We have sold certain of our assets in the recent past and may dispose of other assets in the future.

We have sold certain of our assets in the recent past, including the sales of Four Points by Sheraton Ahmedabad and Fairfield by Marriott OMR Chennai for ₹640.00 million and ₹335.00 million, respectively, on February 2, 2023 and February 8, 2023, respectively. We may in the future dispose of other assets, which may lead to a decline in the total key count of our portfolio and our revenues.

39. We are subject to a variety of risks relating to owning real estate assets.

Our principal assets are our hotels and accordingly, we are subject to risks that generally relate to real estate assets. Regulations and interest rates can make it more expensive and time-consuming to develop real property or expand, modify or renovate hotels. Changes in local markets or neighborhoods may diminish the value of the real estate assets we hold. Real estate assets may not be as liquid as certain other types of assets, and this lack of liquidity may limit our ability to react promptly to changes in economic, market or other conditions. Our ability to dispose of real estate assets, if required, on beneficial terms depends on factors beyond our control, including competition from other sellers, demand from potential buyers and the availability of attractive financing for potential buyers.

We are also subject to the risk that government agencies in India may exercise rights of compulsory acquisition of certain land parcels. For instance, Argon, our Subsidiary, has received a land acquisition notice from the relevant authorities in Chennai, Tamil Nadu in relation to the acquisition of certain land parcels forming part of the site where one of our hotels is situated, which have subsequently been sold. Further, Duet Chennai OMR has also received a land acquisition notice from the relevant authorities in Chennai in relation to the acquisition of a portion of land on which Fairfield Chennai OMR is situated. No further communication has been received from the relevant authorities. If such rights are exercised against land parcels pertaining to one or more of our hotels or against land parcels that we otherwise

own in the ordinary course of our business, it could require us to relinquish such land and may have an adverse impact on our operations. Additionally, the compensation paid pursuant to such acquisition may not be adequate to compensate for the loss of land and revenue being generated from the hotel built on such land. The likelihood of such actions may increase as the central and state governments seek to acquire land for the development of roads, highways, airports and rail metro projects. Any potential acquisition pursuant to such land acquisition notice may require us to relocate the entry and exit points of our concerned hotel in Chennai, Tamil Nadu. Further, a parcel of land owned by Barque, our Subsidiary, on Hosur road, Bangalore, Karnataka is under acquisition proceedings by the relevant authorities in the state of Karnataka. Since there is an ongoing dispute with a third party in relation to this parcel of land, the compensation amount in lieu of the acquisition is yet to be received by Barque. There is no hotel property currently on this parcel of land. For further details, see "*Outstanding Litigation and Material Developments – Litigation Involving Our Subsidiaries – Material civil litigation by Barque*" on page 484.

We cannot predict the various market conditions affecting real estate assets that may exist at any particular time in the future. Due to the uncertainty of market conditions that may affect the future disposition of our real estate assets, we cannot assure you that we will be able to sell our real estate assets at a profit in the future, if required. Further, the changes in law and regulation and fiscal policies require us to incur substantial compliance costs.

40. A portion of our hotel bookings originate from travel agents and intermediaries. In the event such companies continue to gain market share compared to our direct booking channels, or if our competitors negotiate more favorable terms with such agents and intermediaries, our business and results of operations may be adversely affected.

Our hotel operators enter into agreements with travel agents, online travel aggregators and other distribution channels to facilitate the process for customers to make hotel reservations and bookings. The following table sets forth a breakdown of our room nights sold by type of distribution channel, for the years indicated:

	For the Financial Year					
	2023		2022		2021	
Particulars	(room nights sold)	(% of total room nights sold)	(room nights sold)	(% of total room nights sold)	(room nights sold)	(% of total room nights sold)
Online Travel Agents	257,013	24.44%	204,887	30.20%	110,899	26.84%
Booking Through Operator ⁽¹⁾	695,526	66.14%	397,638	58.60%	272,065	65.84%
Walk Ins	34,719	3.30%	43,125	6.36%	16,652	4.03%
Permanent Allocations to Crew	39,326	3.74%	21,626	3.19%	5,587	1.35%
Miscellaneous ⁽²⁾	24,969	2.37%	11,240	1.66%	8,038	1.95%
Total	1,051,553	100.00%	678,516	100.00%	413,241	100.00%
Notes:						

⁽¹⁾ Includes booking through brand website, contracts through operator's sales network and call centre.

⁽²⁾ Includes booking done through incentive plans and agents.

Such agents and intermediaries offer a wide breadth of services, often across multiple brands, have growing booking and review capabilities, and may create the perception that they offer the lowest prices when compared to our direct booking channels. Some of them also have strong marketing budgets and aim to create brand awareness and brand loyalty among customers and may seek to commoditize hotel brands through price and attribute comparison. While we have not experienced any material instances of negative reviews and feedback on travel agents' and intermediaries' platforms in the past three Financial Years, such occurrences in the future may cause customers to choose the services of our competitors.

Further, while we have not experienced any material instances of incorrect information uploaded about our hotels by travel agents and intermediaries in the past three Financial Years, such occurrences, and any failure or delay on our part in scrutinizing and rectifying such incorrect information, may cause negative publicity and adversely affect the reputation of our hotels. This may adversely affect our business, results of operations, cash flows and financial condition. In the event that such agents and intermediaries continue to gain market share, they may impact our profitability, undermine our direct booking channels and online web presence and may be able to increase commission rates and negotiate other favorable contract terms. Further, our competitors may be able to negotiate better or more favorable terms with such agents and intermediaries, which may result in these agents and intermediaries offering higher discounts and incentives for their hotels leading to more customers choosing to make bookings at our competitors' hotels, which in turn impacts our hotel bookings from these channels and may adversely affect our business and results of operations.

41. Many of our financing agreements entail interest at variable rates and any increases in interest rates may adversely affect our results of operations.

The interest rates applicable to the borrowings availed by us are based on the base rate or marginal cost of funds-based lending rate of the relevant lender and the interest spread per annum, which is variable. As of June 30, 2023, we had outstanding borrowings (comprising current and non-current borrowings, current portion of non-current borrowings as well as interest accrued on borrowings) of ₹28,124.86 million on a consolidated basis (excluding the indebtedness of the ACIC SPVs). Our outstanding borrowings as of June 30, 2023 included accrued interest of ₹1,428.98 million on 1,260,000 FCCDs. All the outstanding FCCDs were converted into one Equity Share on August 31, 2023. Further, some of our financing agreements include provisions providing for interest rates to be periodically reset, or changed based on the lender's internal policies. We are susceptible to fluctuations in interest rates and associated risks. For further details, see "- External Risk Factors - Risks Related to the Offer - Fluctuations in interest rates could adversely affect our results of operations." on page 76. We have experienced increases in the interest rates applicable to the borrowings availed by us. For instance, on April 20, 2022, HDFC Limited increased the interest rate for the ₹1,400.00 million corporate loan of Ascent from 10.45% per annum to 13.15% per annum due to an increase in their benchmark rate. Similarly, on May 23, 2022, Standard Chartered Bank increased the interest rate for the ₹5.00 million term loan of Caspia from 11.20% per annum to 11.25% per annum, also due to an increase in their benchmark rate. Such occurrences may have an adverse effect on our business, results of operations, cash flows and financial condition. See "Financial Indebtedness" beginning on page 267 for a description of the range of interest typically payable under our financing agreements.

42. We rely on independent contractors for construction and renovation of our hotels and any failure on their part to perform their obligations could adversely affect our business, results of operations, and cash flows.

We utilize independent contractors for construction and renovation projects at our hotels. If a contractor fails to perform its obligations satisfactorily or within the prescribed time periods with regard to a project, or terminates its arrangement with us, we may be unable to complete the project within the intended timeframe and at the intended cost. In the past three Financial Years, we have not incurred any significant penalties or losses as a result of our independent contractor's failure to perform their obligations. However, if this occurs in the future, we may be required to incur additional cost or time to meet appropriate quality standards in a manner consistent with our project objective, which could result in reduced profits or, in some cases, significant penalties and losses which we may not be able to recover from the relevant independent contractor. We cannot assure you that the services rendered by any of our independent contractors will always be satisfactory or match our requirements for quality. In addition, we may be subject to claims in relation to defaults and late payments to our contractors, which may adversely affect our business, results of operations, and cash flow. For instance, certain arbitration claims have been brought against certain ACIC SPVs in relation to non-payment of fees to contractors. For further details, see "Outstanding Litigation and Other Material Developments – Litigation Involving Our Subsidiaries" on page 483.

43. We may be unable to successfully grow our business in new markets in India, which may adversely affect our business prospects and results of operations.

We intend to strengthen and expand our portfolio to newer geographies in India. However, expanding to new geographies, including Kolkata and Mumbai, involve numerous risks and we cannot assure you that we will be able to grow our business in such markets. We are likely to face a number of risks including:

• lack of availability and right cost of hotels at suitable locations;

- the availability and cost of capital to fund construction or renovation;
- cost-effective and timely construction of hotels (which construction can be delayed due to, among other reasons, labor and materials availability, labor disputes and weather conditions);
- our ability to secure required governmental permits;
- the ability to access infrastructure and logistical challenges in the new regions; and
- our ability to implement our development plans effectively and efficiently.

We may also be unable to compete effectively with our competitors who are already established in the regions in which we expand. Our expansion plans may also result in advertising and marketing expenditure and challenges caused by distance, language and cultural differences. The demand for our services may not grow as anticipated in certain newer markets and if we are unable to grow our business in such markets effectively, our business prospects and results of operations may be adversely affected.

44. Several expenses incurred in our operations are relatively fixed in nature, and our inability to effectively manage such expenses may have an adverse effect on our business, results of operations and financial condition.

A significant portion of certain types of expenses incurred in our operations, such as power, fuel and water expenses, employee related costs, maintenance costs for our key equipment and rental expenses, are relatively fixed in nature. Further, under our hotel operator services agreements, we are generally obliged to pay fees for various services rendered by third-party operators. In addition, the lease deeds we have entered into in relation to our leased hotels generally include periodic payments based on an agreed percentage of earnings from the respective hotel subject to a minimum guaranteed amount, in certain cases during the initial term of the lease deeds. We may also have to incur costs towards periodic renovation, re-designing, re-structuring, refurbishing or repair of defects at our hotels. Further, our hotels may be subject to increases in property charges, tax or regulatory charges, utility costs, insurance costs, repairs and maintenance costs and administrative expenses. While we have not experienced any material instances of such increases in the past three Financial Years, such occurrences in the future may adversely affect our business, results of operations and financial condition.

The hospitality industry experiences periodic changes in demand and supply, which we may not be able to predict accurately. Consequently, we may be unable to reduce fixed and recurring costs in a timely manner, or at all, in response to a reduction in the demand for our services. As a result, during periods when the demand for our hotels decreases, the resulting decline in our revenues could have an adverse effect on our net cash flow, margins and profits. This effect can be more pronounced during periods of economic contraction, or slow economic growth. Similarly, when the demand for hotel rooms increases, our profitability increases disproportionately to the increase in revenues due to economies of scale and operating leverage. Further, during periods when we shut down our hotels for refurbishment and rebranding, we continue to incur certain fixed costs, while not deriving any revenue from such property. Such occurrences could adversely affect our business, results of operations and financial condition.

45. Our operations could be adversely affected by strikes, work stoppages or increased wage demands by our employees or any other kind of disputes with our employees.

Our hotels are staffed round the clock by our employees. Although we have not experienced any material instances of labor unrest in the past three Financial Years, we cannot assure you that we will not experience disruptions in work due to disputes or other problems with our work force, which may adversely affect our ability to continue our operations. The employees of one of our Subsidiaries at the *Four Points by Sheraton* in Pune are unionized with Bhartiya Kamgar Sena. While our Company's employees are not currently unionized, except for certain employees at the *Hyatt Regency Pune* and *Four Points by Sheraton* in Pune, we cannot assure you that our employees will not form unions in the future. For example, the Hyatt Regency Pune executed a settlement agreement under the Industrial Disputes Act, 1947 dated July 27, 2022 with the Bhartiya Kamgar Sena, a recognized union under the Maharashtra Recognition of Trade Unions and Prevention of Unfair Labour Practices Act, 1971, pursuant to which certain benefits were instituted, including a wage revision for employees), for a three year period

commencing from April 1, 2022. Further, DUET Pune received a letter from the Office of Deputy Commissioner of Labour for scheduling a meeting in relation to retrenchment of six employees of DUET Pune and DUET Pune clarified the reasons for the retrenchment of these employees in subsequent meetings held in this regard. Subsequently, the retrenched employees filed a statement of claims under the Industrial Disputes Act, 1947 claiming illegal termination of their employment and seeking their reinstatement along with certain payment on lieu of their salary and benefits. In the event our employee relationships deteriorate, or we experience significant labor unrest, strikes and other labor action, work stoppages could occur and there could be an adverse impact on our operations. These actions are impossible for us to predict or control and any such event could adversely affect our business, results of operations and financial condition.

46. We rely on contract labor for carrying out certain of our operations and we may be held responsible for paying the wages of such workers, if the independent contractors through whom such workers are hired default on their obligations, and such obligations could have an adverse effect on our results of operations and financial condition.

In order to retain flexibility and control costs, we appoint independent contractors who in turn engage on-site contract labor for performance of certain of our operations. As of March 31, 2023, we utilized 421 contract laborers across our hotel operations. Although we do not engage these laborers directly, we may be held responsible for (i) any wage payments to be made to such laborers in the event of default by such independent contractor; or (ii) any compensation owed to such laborers on account of a loss or injury at the workplace. Any requirement to fund their wage requirements may have an adverse impact on our results of operations and financial condition. In addition, under the Contract Labour (Regulation and Abolition) Act, 1970, as notified and enforced by the central government and adopted with such modifications as may be deemed necessary by the respective state governments, we may be required to hire a number of such contract laborers as permanent employees. In the event of any non-compliance by contractors with statutory requirements, legal proceedings may be initiated against us. Thus, any such order from a regulatory body or court may have an adverse effect on our business, results of operations and financial condition.

47. While our Company will receive proceeds from the Fresh Issue, it will not receive any proceeds from the Offer for Sale portion.

The Offer consists of a Fresh Issue and an Offer for Sale of up to 13,500,000 Equity Shares by the Selling Shareholders. The entire proceeds from the Offer for Sale will be paid to the Selling Shareholders in proportion to the Equity Shares sold by each Selling Shareholder, and our Company will not receive any proceeds from such Offer for Sale (after deducting applicable Offer expenses). For further details, see "*Objects of the Offer*" and "*Capital Structure*" beginning on pages 117 and 101, respectively.

48. Our insurance coverage may not be sufficient or may not adequately protect us against all material hazards, which may adversely affect our business, results of operations and financial condition.

We could be held liable for accidents that occur at our hotels or otherwise arise out of our operations. In the event of personal injuries, fires or other accidents suffered by our employees or other people, we could face claims alleging that we were negligent, provided inadequate supervision or be otherwise liable for the injuries. Our insurance policies are in respect of buildings and equipment (including plate glass insurance) covering losses due to fire and special perils (and incidental losses), burglary, electrical or mechanical breakdown, fidelity guarantee, public liability and money insurance. We also maintain directors' and officers' liability insurance, workmen compensation policies and health insurance for our employees.

The following table sets forth details on our Company and Subsidiaries' insurance coverage and total insurance claims made for the years indicated:

Particulars	For the Financial Year			
raruculars	2023 2022 24,270.46 23,361.52		2021	
Total insurance coverage (₹ in million)	24,270.46	23,361.52	24,276.68	
Total insurance claims made (₹ in million)	2.20	6.99	2.57	
Total insurance claims made as a percentage of total insurance coverage $(%)$	0.01%	0.03%	0.01%	

As of March 31, 2023, we had total insurable assets amounting to ₹11,512.72 million, and our insurance coverage represented 210.81% of our total insurable assets. As of March 31, 2023, a portion of our assets aggregating to ₹7,845.66 million, comprising land, right to use of land, goodwill and other intangible assets, representing 68.15% of our total insurable assets, were not insurable.

We believe that our insurance coverage is reasonably adequate to cover the normal risks associated with the operation of our business, and we have not experienced any material instances of delays or rejections in the honoring of our insurance claims in the past three Financial Years. Further, our insurance claims have not exceeded our insurance coverage in the past three Financial Years. However, we cannot assure vou that any claim under our insurance policies will be honored fully, on time or at all, or that we have taken out sufficient insurance to cover all our losses. In addition, our insurance coverage expires from time to time. We apply for the renewal of our insurance coverage in the normal course of our business, but we cannot assure you that such renewals will be granted in a timely manner, at acceptable cost, or at all. In the past three Financial Years, we have not experienced any material instances in the past where our claims exceeded our insurance coverage or suffered losses not covered by our insurance policies. However, in the future, we may suffer loss or damage that is not covered by insurance or exceeds our insurance coverage, and our insurance claims may be rejected. In such circumstances, we would have to bear such loss or damage. Further, the costs of coverage may increase in the future. For instance, on January 1, 2020, there was a 10.00% increase in the costs of coverage for one of Argon Hotels Private Limited's insurance policies due to the IRDAI's revision of the rates applicable to property damage insurance. Such costs may become so high that insurance policies we deem necessary for the operation of our projects may not be obtainable on commercially practicable terms, or at all, or policy limits may need to be reduced or exclusions from our coverage expanded. Any of the foregoing may adversely affect our business, results of operations and financial condition.

49. Disruptions or lack of basic infrastructure such as electricity and water supply could adversely affect our operations.

We require a significant amount and continuous supply of electricity and water and any disruption in the supply thereof could affect the operations of our hotels and the services to our guests. We currently source our water requirements from governmental water supply undertakings and water tankers and depend on state electricity boards and private suppliers for our energy requirements. Further, we rely on large-scale air-conditioning plants to maintain standards, operations and services to our guests and any interruption in the functioning of such air conditioning plants could cause serious reputation and operational risks at our hotels. Although we have diesel generators and back-up generators to meet exigencies at all of our hotels, we cannot assure you that our hotels will have sufficient power during power failures. For example, our Subsidiary, SAMHI JV received letters from the Bangalore Electricity Supply Company Limited ("BESCOM") dated July 5, 2018 and March 13, 2019, whereby BESCOM has directed that SAMHI JV arrange a feeder line for its primary source of electricity (since SAMHI JV had only made arrangements for an alternate source), in order to avoid power supply problems and disconnection of SAMHI JV's installations. In the past three Financial Years, we have not had experienced any material disruptions or lack of basic infrastructure such as electricity and water supply. However, any failure on our part to obtain alternate sources of electricity or water, or address mechanical, electrical and plumbing failure, in a timely fashion, and at an acceptable cost, may have an adverse effect on our business, results of operations and financial condition.

50. We have, in the last 12 months, issued Equity Shares at a price that could be lower than the Offer Price.

We have, in the last 12 months prior to filing this Red Herring Prospectus, issued Equity Shares at a price that could be lower than the Offer Price. For further details, see "*Capital Structure – Notes to Capital Structure – Issue of Equity Shares below the Offer Price in the last one year*" on page 107.

51. We have contingent liabilities and our financial condition could be adversely affected if any of these contingent liabilities materialize.

As of March 31, 2023, we had disclosed the following contingent liabilities (as per Ind AS 37) in the Restated Consolidated Financial Information:

Nature of Contingent Lighilities	As at March 31, 2023			
Nature of Contingent Liabilities	Total demand	Amount paid under protest		
	(₹ in million)			
Income Tax Act, 1961	113.52	22.42		
Finance Act, 1994 (Service Tax)	90.72	-		
Goods and Service Tax Act, 2017	26.50	_		
Other Matters	45.00	-		

As of March 31, 2023, we did not have contracts remaining to be executed on capital account and others, and not provided for. Our export obligations outstanding under the Export Promotion Capital Goods Scheme of the Government of India on import of capital equipment for use in our hotel projects were nil, as of March 31, 2023. For further details relating to our contingent liabilities and commitments, see *"Financial Statements – Annexure VII – Notes to the Restated Consolidated Financial Information – Note 41 – Contingent liabilities and commitments"* on page 390.

We cannot assure you that we will not incur similar or increased levels of contingent liabilities in the future. If any of these contingent liabilities materialize or if at any time we are compelled to pay all or a material proportion of these contingent liabilities, our financial condition and results of operation may be adversely affected.

52. We have in the past entered into related-party transactions and may continue to do so in the future. We cannot assure you that we could not have achieved more favorable terms had such transactions not been entered into with related parties.

We have entered into certain transactions with related parties and are likely to continue to do so in the future. The total amount of our related-party transactions (post-intercompany elimination) with entities having significant influence was ₹5.64 million pertaining to reimbursement of expenses for the Financial Year 2022. We did not enter into any related-party transactions (post-intercompany elimination) with entities having significant influence for the Financial Years 2023 and 2021. The following table sets forth our related party transactions (post elimination of intra-group transactions) with our Key Managerial Personnel (KMP), relatives of KMP and enterprises in which KMP have control or exercise significant influence, which includes interest income on unsecured loan, interest expense on optionally convertible debentures (unsecured), issue of optionally convertible debentures (unsecured), issue of equity share capital (including share premium), directors' sitting fees and key management personnel compensation, for the years indicated:

For the Financial Year			
023	2022	2021	
(*	₹ in million)		
191.07	120.21	58.96	
	023	023 2022 (₹ in million)	

Although all related-party transactions that we may enter into are subject to approval by our Board of Directors, as required under the Companies Act and the SEBI Listing Regulations, we cannot assure you that such transactions in the future, individually or in aggregate, will not have an adverse effect on our financial condition and results of operations or that we could not have achieved more favorable terms if such transactions had not been entered into with related parties. Such related-party transactions in the future may potentially involve conflicts of interest which may be detrimental to the interest of our Company and we cannot assure you that such transactions, individually or in the aggregate, will always be in the best interests of our minority shareholders and will not have an adverse effect on our business, financial condition, cash flows and results of operations. While all such related-party transactions for the Financial Years 2023, 2022 and 2021 have been conducted on an arm's length basis and are in compliance with applicable law, including the Companies Act, 2013, and are not prejudicial to the interest of our Company, we cannot assure you that we could not have obtained more favorable terms had such transactions been entered into with unrelated parties. We cannot assure you that any dispute that may arise between us and related parties will be resolved in our favor. For details on our related-party transactions, see "*Financial Statements – Annexure VII – Note 40 – Related Party Disclosures*"

beginning on page 379.

53. This Red Herring Prospectus contains information from third-party industry sources, including the JLL Report, which has been exclusively commissioned and paid for by our Company solely for the purposes of the Offer.

This Red Herring Prospectus includes information derived from third-party industry sources and from the JLL Report, exclusively commissioned and paid for by our Company, pursuant to an engagement with our Company. All such information in this Red Herring Prospectus indicates third-party industry sources or the JLL Report as its source. We commissioned the JLL Report for the purpose of confirming our understanding on the Indian hospitality business and the future outlook of the industry in India.

Moreover, the industry sources including the JLL Report contains certain industry and market data, based on certain assumptions. Such assumptions may change based on various factors. Further, the JLL Report uses certain methodologies for market sizing and forecasting. There are no standard data gathering methodologies in the hospitality sector, and methodologies and assumptions vary widely among different industry sources. Industry sources and publications are prepared based on information as of specific dates and may no longer be current or reflect current trends. Industry sources and publications may also base their information on estimates, projections, forecasts and assumptions that may prove to be incorrect. Further, the JLL Report or any other industry data or sources are not recommendations to invest in any company covered in the JLL Report.

Accordingly, investors should read the industry-related disclosure in this Red Herring Prospectus in this context and should not base their investment decision solely on the information in the JLL Report. For the disclaimer associated with the JLL Report, see "*Certain Conventions, Use of Financial Information and Market Data and Currency of Presentation*" on page 16.

54. Our ability to pay dividends in the future will depend on our earnings, financial condition, working capital requirements, capital expenditures and restrictive covenants of our financing arrangements.

Our Company has not declared dividends in the past. Our ability to pay dividends in the future will depend on our earnings, financial condition, cash flow, working capital requirements, capital expenditure and restrictive covenants of our financing arrangements. Any future determination as to the declaration and payment of dividends will be at the discretion of our Board and will depend on factors that our Board deems relevant, including among others, our future earnings, financial condition, cash requirements, business prospects and any other financing arrangements. We may decide to retain all of our earnings to finance the development and expansion of our business and, therefore, may not declare dividends on our Equity Shares. We cannot assure you that we will be able to pay dividends in the future. For details on the dividend policy adopted by our Board, see "*Dividend Policy*" beginning on page 266.

55. Our inability to protect or use our intellectual property rights may adversely affect our business.

We have registered trademarks under various classes, including under classes 43 and 35 with the

Registrar of Trademarks under the Trade Marks Act, including SAMHI, SAMHI, and CASPIA HOTELS. Further, the ACIC SPVs have also made applications seeking registration of trademarks under various

classes, including **KOMATONE**, which has been refused, and **KOMATONE**, which has been objected under section 11(1) of the Trade Marks Act, 1999 as each of the marks is identical with or similar to earlier marks in respect of identical or similar description of goods or services and because of such identity or similarity, there exists a likelihood of confusion on the part of the public. We believe that trademarks and service marks are important assets to our business. The use of our, or those of our brand partners', trademarks or logos by third parties could adversely affect our hotels' reputation, which could in turn adversely affect our business and results of operations. Therefore, we take measures to protect our and our brand partners' intellectual property by relying on Indian laws and initiating legal proceedings. However, such measures may not be adequate to prevent unauthorized use of our, or our brand partners' intellectual property by third parties and thus, we may not be able to prevent infringement of our or our brand partners' intellectual property. Further, the application of laws governing intellectual property rights in India is uncertain and evolving, and could involve substantial risks to us. Notwithstanding the precautions we take to protect our intellectual property rights, it is possible that third parties may copy or otherwise infringe on our rights, which may have an adverse effect on our business, results of operations, financial condition and cash flows. In addition, our current and future trademarks are subject to expiration and we cannot guarantee that we will be able to renew all of them prior to expiration. Our inability to renew registration of certain trademarks and loss of such trademarks could have an adverse effect on our business, results of operations, financial condition and cash flows.

While we take care to ensure that we comply with the intellectual property rights of others, we cannot determine with certainty whether we are infringing any existing third-party intellectual property rights which may force us to alter our offerings. We may also be susceptible to claims from third parties asserting infringement and other related claims. For example, in June 2020, we entered into a settlement agreement pursuant to which we agreed to discontinue use of, and not apply or register worldwide, certain specific marks that could cause likelihood of confusion or dilution of a certain mark belonging to the other party to such settlement agreement. If similar claims are raised in the future, these claims could result in costly litigation, divert management's attention and resources, subject us to significant liabilities and require us to enter into potentially expensive royalty or licensing agreements or to cease certain offerings. Further, necessary licenses may not be available to us on satisfactory terms, if at all. Any of the foregoing could have an adverse effect on our business, results of operations, financial condition and cash flows.

56. We track certain operating metrics with our internal systems and tools, which may result in inaccurate data or may be subject to changes in the future.

We track certain operating metrics with our internal systems and tools. Our methodologies for tracking these metrics may change over time, which could result in changes to our metrics in the future, including to metrics that we publicly disclose. In addition, while we report data based on what we believe, at the time of reporting, to be reasonable estimates of our metrics for the applicable period of measurement, there are inherent challenges and limitations with respect to such data or our methodologies. If our internal systems and tools track our metrics inaccurately, the corresponding data may be inaccurate. This may impair our understanding and evaluation of certain aspects of our business, which could affect our operations and long-term strategies.

Our Company's Statutory Auditor has included certain emphasis of matter paragraphs in its audit report for our audited consolidated financial statements as of and for the Financial Year ended March 31, 2023, as well as an audit qualification (with respect to internal financial controls with reference to our consolidated financial statements) on material weaknesses identified in our internal financial controls, including (i) our general information technology controls and automated information technology application controls over certain of our application software not operating effectively as of March 31, 2023, (ii) our Company's internal financial controls, in respect of reconciliation of amounts paid by our Company's customers through credit cards with receipts recorded in the books of account, not operating effectively as of March 31, 2023, and (iii) one of our Subsidiaries, Ascent, not having an appropriate internal control system with regard to measurement of a financial instrument in accordance with Ind AS, which resulted in the restatement of the corresponding figures relating to the year ended March 31, 2022 and as at April 1, 2021, in our consolidated financial statements for the year ended March 31 2023. In addition, our Company's Statutory Auditor has included certain emphasis of matter paragraphs in its audit report for our audited consolidated financial statements as of and for the Financial Year ended March 31, 2022, as well as an audit qualification (with respect to our internal financial controls with reference to our consolidated financial statements) on material weakness identified in relation to the appropriateness of our internal control system with regard to the subsequent measurement of FCCDs in accordance with Ind AS 109. For further details, see also "- The audit reports for our audited consolidated financial statements as of and for the Financial Years 2023 and 2022 include references to certain emphasis of matter paragraphs and qualifications, and the audit report for our audited consolidated financial statements as of and for the Financial Year 2021 includes references to a material uncertainty relating to going concern. Further, the assurance report for the Pro Forma Condensed Financial Information includes reference to an emphasis of matter paragraph." on page 36.

If investors make investment decisions based on such metrics that are inaccurate, the market price of the Equity Shares could be adversely affected, and we may also face potential lawsuits or disputes with investors or regulators. We cannot assure you that such instances will not occur in the future, which may adversely affect our business, financial condition and results of operations.

57. We do not own the land on which our corporate office and registered office are situated.

We do not own the land on which our corporate office and registered office are situated. Our corporate office is leased from DLF Cyber City Developers Limited, pursuant to a lease deed valid for a period of three years from October 1, 2020. Our Company has leased the premises where our registered office is situated from Argon, our Subsidiary, pursuant to an agreement dated December 9, 2022, which is currently valid until December 8, 2032. We cannot assure you that we will be able to continue with the uninterrupted use of this premise. If we are unable to comply with the terms of our lease deed, it may impair our operations and adversely affect our business, results of operations and financial condition. For further details, see "Our Business – Description of Our Business – Immovable Properties" on page 216.

58. Any variation in the utilization of the Net Proceeds would be subject to certain compliance requirements, including prior Shareholders' approval.

We propose to utilize the Net Proceeds for the repayment, prepayment and/or redemption of certain of our indebtedness (including accrued interest) and general corporate purposes. For details, see "*Objects of the Offer*" beginning on page 117. At this stage, we cannot determine with any certainty if we would require the Net Proceeds to meet any other expenditure or fund any exigencies arising out of competitive environment, business conditions, economic conditions or other factors beyond our control. In accordance with the Companies Act and the SEBI ICDR Regulations, any variation in the utilization of the Net Proceeds cannot be undertaken without obtaining our Shareholders' approval through a special resolution. We cannot assure you that, if such variation is sought, we will be able to obtain our Shareholders' approval in a timely manner, or at all. Any delay or inability in obtaining such Shareholders' approval may adversely affect our business or operations.

59. Our funding requirements and the proposed deployment of Net Proceeds are not appraised by any independent agency, which may affect our business and results of operations.

We intend to use the Net Proceeds for the purposes described in "*Objects of the Offer*" on page 117. Our funding requirements are based on management estimates and our current business plans and has not been appraised by any bank or financial institution. The deployment of the Net Proceeds will be at the discretion of our Board. We may have to reconsider our estimates or business plans due to changes in underlying factors, some of which are beyond our control, such as interest rate fluctuations, changes in input cost, and other financial and operational factors. Accordingly, prospective investors in the Offer will need to rely upon our management's judgment with respect to the use of proceeds. If we are unable to deploy the Net Proceeds in a timely or an efficient manner, it may affect our business and results of operations.

60. Grants of stock options under our employee stock option plans may result in a charge to our profit and loss statement and, to that extent, reduce our profitability.

Under the ESOP Scheme, which was approved pursuant to a Board resolution dated March 9, 2023 and a shareholders' resolution dated March 11, 2023, we have granted 5,477,860 stock options to eligible employees. Under Ind AS, the grant of employee stock options results in a charge to our profit and loss statement over the period of vesting, based on the difference between the fair value of our Equity Shares determined at the date of grant and the exercise price. Future expenses in relation to our ESOP grants under the ESOP Scheme will result in an adverse effect on our results of operations for this period. For details of the ESOP Scheme implemented by our Company, see "*Capital Structure – Notes to Capital Structure – Employee Stock Option Scheme*" on page 112.

External Risk Factors

Risks Related to India

61. A slowdown in economic growth in India could have an adverse effect on our business, results of operations and financial condition.

Demand at our hotels may be adversely affected by an economic downturn in domestic, regional and global economies. Our performance, growth and market price of our Equity Shares are and will be dependent to a large extent on the health of the economy of India, which in turn is dependent upon the

global economy. According to the JLL Report, the demand for hotel rooms is closely linked to several factors such as macroeconomic policy, economic development and the growth of commercial real estate and tourism industries.

Further, while changes in the government or economic and deregulation policies have not materially affected our business in the past three Financial Years, such changes in the future could adversely affect economic conditions prevalent in the cities in which we operate in general and our business in particular, and high rates of inflation in India could increase our costs without proportionately increasing our revenues, and as such decrease our operating margins.

A slowdown in economic growth, particularly in India, could affect business and personal discretionary spending levels and lead to a decrease in demand for our hotels for prolonged periods. For example, for details on the impact of the slowdown in economic growth as a result of the COVID-19 pandemic on our business, see "– *Internal Risk Factors – The COVID-19 pandemic, or any future pandemic or widespread public health emergency, could affect our business, financial condition, cash flows and results of operations.*" on page 45. We cannot assure you that such macroeconomic and other factors, which are beyond our control would not significantly affect demand for our hotels and lead to a reduction in our revenues. Consequently, the occurrence of such events could have an adverse effect on our business, results of operations and financial condition.

62. The occurrence of natural or man-made disasters could adversely affect our results of operations, financial condition and cash flows. Hostilities, terrorist attacks, civil unrest and other acts of violence could adversely affect the financial markets and our business.

The occurrence of natural disasters, including cyclones, storms, floods, earthquakes, tsunamis, tornadoes, fires, explosions, pandemic disease and man-made disasters, including acts of terrorism and military actions, could adversely affect our results of operations, financial condition or cash flows. Terrorist attacks and other acts of violence or war may adversely affect the Indian securities markets. In addition, any deterioration in international relations, especially between India and its neighboring countries, may result in investor concern regarding regional stability which could adversely affect the price of the Equity Shares. In addition, India has witnessed local civil disturbances in recent years, and it is possible that future civil unrest as well as other adverse social, economic or political events in India could have an adverse effect on our business. Such incidents could also create a greater perception that investment in Indian companies involves a higher degree of risk and could have an adverse effect on our business and the market price of the Equity Shares.

63. Changing laws, rules and regulations and legal uncertainties, including adverse application of tax laws, may adversely affect our business, prospects and results of operations.

The regulatory and policy environment in which we operate is evolving and subject to change. Such changes may adversely affect our business, results of operations and prospects, to the extent that we are unable to suitably respond to and comply with any such changes in applicable law and policy.

Due to the COVID-19 pandemic, the Government of India passed the Taxation and Other Laws (Relaxation of Certain Provisions) Act, 2020, implementing relaxations from certain requirements under, among others, the Central Goods and Service Tax Act, 2017 and Customs Tariff Act, 1975, each as amended. Further, the Government of India has announced the Union Budget for the Financial Year 2023 pursuant to which the Finance Act of 2022 (the "Finance Act") has introduced various amendments.

Further, the Digital Personal Data Protection Act, 2023 (the "**DPA**") sets out the framework for processing of digital personal data within India where such data is either (i) collected online, or (ii) collected offline and digitized. The DPA will also apply to the processing of personal data outside India if such data is for offering goods or services in India. The DPA provides, *inter alia*, grounds for processing of personal data, requirements for obtaining consent from the relevant data principal, provisions for protection of personal data in the possession or control of data fiduciaries, and obligations of data fiduciaries in relation to dealing with personal data. However, as of the date of this Red Herring Prospectus, the DPA has yet to be notified. Such changes in laws or regulations relating to privacy, data protection and information security may increase our compliance costs and result in further regulatory restrictions in the future.

We cannot predict whether any amendments made pursuant to the Finance Act or the PDP Bill would have an adverse effect on our business, financial condition and results of operations. Unfavorable changes in or interpretations of existing, or the promulgation of new laws, rules and regulations including foreign investment and stamp duty laws governing our business and operations could result in us being deemed to be in contravention of such laws and may require us to apply for additional approvals. Uncertainty in the applicability, interpretation or implementation of any amendment to, or change in, governing law, regulation or policy, including by reason of an absence, or a limited body, of administrative or judicial precedent may be time consuming as well as costly for us to resolve and may impact the viability of our current businesses or restrict our ability to grow our businesses in the future.

Unfavorable changes in or interpretations of existing, or the promulgation of new, laws, rules and regulations including foreign investment laws governing our business, operations and group structure could result in us being deemed to be in contravention of such laws and may require us to apply for additional approvals. We may incur increased costs and other burdens relating to compliance with such new requirements, which may also require significant management time and other resources, and any failure to comply may adversely affect our business, results of operations and prospects. Uncertainty in the applicability, interpretation or implementation of any amendment to, or change in, governing law, regulation or policy, including by reason of an absence, or a limited body, of administrative or judicial precedent may be time consuming as well as costly for us to resolve and may impact the viability of our current businesses or restrict our ability to grow our businesses in the future.

64. Investors may not be able to enforce a judgment of a foreign court against our Company, our Directors, our Key Managerial Personnel and International Finance Corporation (IFC).

Our Company is a limited liability company incorporated under the laws of India. Our Company's assets are located in India and a majority of our Company's Directors and Key Managerial Personnel are residents of India. As a result, it may be difficult for investors to effect service of process upon us or such persons in India or to enforce judgments obtained against our Company or such parties outside India.

In order to be enforceable, a judgment obtained in a jurisdiction which India recognizes as a reciprocating territory must meet certain requirements of the Code of Civil Procedure, 1908, as amended ("Civil Procedure Code"). India exercises reciprocal recognition and enforcement of judgments in civil and commercial matters with a limited number of jurisdictions, which includes the United Kingdom, Singapore, United Arab Emirates and Hong Kong. Section 13 of the Civil Procedure Code provides that foreign judgments shall be conclusive regarding any matter directly adjudicated on except (i) where the judgment has not been pronounced by a court of competent jurisdiction, (ii) where the judgment has not been given on the merits of the case, (iii) where it appears on the face of the proceedings that the judgment is founded on an incorrect view of international law or refusal to recognize the law of India in cases to which such law is applicable, (iv) where the proceedings in which the judgment was obtained were opposed to natural justice, (v) where the judgment has been obtained by fraud or (vi) where the judgment sustains a claim founded on a breach of any law then in force in India. Under the Civil Procedure Code, a court in India shall, on the production of any document purporting to be a certified copy of a foreign judgment, presume that the judgment was pronounced by a court of competent jurisdiction, unless the contrary appears on record; such presumption may be displaced by proving want of jurisdiction. The Civil Procedure Code only permits the enforcement of monetary decrees, not being in the nature of any amounts payable in respect of taxes, or other charges of a like nature or in respect of a fine or other penalty and does not provide for the enforcement of arbitration awards even if such awards are enforceable as a decree or judgment. A foreign judgment rendered by a superior court (as defined under the Civil Procedure Code) in any jurisdiction outside India which the Government of India has by notification declared to be a reciprocating territory, may be enforced in India by proceedings in execution as if the judgment had been rendered by a district court in India. Judgments or decrees from jurisdictions which do not have reciprocal recognition with India cannot be enforced by proceedings in execution in India. Therefore, a final judgment for the payment of money rendered by any court in a non-reciprocating territory for civil liability, whether or not predicated solely upon the general laws of the nonreciprocating territory, would not be enforceable in India. Even if an investor obtained a judgment in such a jurisdiction against us, our officers or directors, it may be required to institute a new proceeding in India and obtain a decree from an Indian court. Additionally, we cannot assure you that a suit brought in an Indian court in relation to a foreign judgment will be disposed of in a timely manner, or at all.

Moreover, Indian court would only award damages to the extent awarded in a final judgment rendered outside India if it believes that the amount of damages awarded were not excessive or inconsistent with public policy in Indian. In addition, any person seeking to enforce a foreign judgment in India is required to obtain the prior approval of the RBI to repatriate any amount recovered, and we cannot assure that such approval will be forthcoming within a reasonable period of time, or at all, or that conditions of such approvals would be acceptable. Such amount may also be subject to income tax in accordance with applicable law.

Under the provisions of the International Finance Corporation (Status, Immunities and Privileges) Act, 1958 and the United Nations (Privileges and Immunities) Act, 1947, IFC, has certain immunities, including from legal process, search, requisition, confiscation, expropriation or any other seizure or attachment in respect of its properties and assets, in India. Additionally, all officers and employees of IFC are immune from legal process with respect to acts performed by them in their official capacity. There can be no assurance that you will be able to institute or enforce any action against IFC in India. Similar limitations may exist in other jurisdictions including the United States of America.

65. Under Indian law, foreign investors are subject to investment restrictions that limit our ability to attract foreign investors, which may adversely affect the trading price of the Equity Shares.

Under foreign exchange regulations currently in force in India, transfer of shares between non-residents and residents are freely permitted (subject to certain exceptions), if they comply with the valuation and reporting requirements specified by the RBI. If the transfer of shares, which are sought to be transferred, is not in compliance with such pricing guidelines or reporting requirements or falls under any of the exceptions referred to above, then a prior regulatory approval will be required. Further, unless specifically restricted, foreign investment is freely permitted in all sectors of the Indian economy up to any extent and without any prior approvals, but the foreign investor is required to follow certain prescribed procedures for making such investment. The RBI and the concerned ministries and/or departments are responsible for granting approval for foreign investment. Additionally, shareholders who seek to convert Rupee proceeds from a sale of shares in India into foreign currency and repatriate that foreign currency from India require a no-objection or a tax clearance certificate from the Indian income tax authorities. Furthermore, this conversion is subject to the shares having been held on a repatriation basis and, either the security having been sold in compliance with the pricing guidelines or, the relevant regulatory approval having been obtained for the sale of shares and corresponding remittance of the sale proceeds.

In addition, pursuant to the Press Note No. 3 (2020 Series), dated April 17, 2020, issued by the DPIIT, investments where the beneficial owner of the equity shares is situated in or is a citizen of a country which shares a land border with India, can only be made through the Government approval route. Further, in the event of transfer of ownership of any existing or future foreign direct investment in an entity in India, directly or indirectly, resulting in the beneficial ownership falling within the aforesaid restriction and/or purview, such subsequent change in the beneficial ownership will also require approval of the Government of India. Furthermore, on April 22, 2020, the Ministry of Finance, Government of India has also made similar amendment to the Foreign Exchange Management (Non-debt Instruments) Rules, 2019. We cannot assure investors that any required approval from the RBI or any other government agency can be obtained on any particular terms or conditions or at all. For further information, see "*Restrictions on Foreign Ownership of Indian Securities*" beginning on page 537.

66. Our ability to raise foreign capital may be constrained by Indian law.

As an Indian company, we are subject to exchange controls that regulate borrowing in foreign currencies. Such regulatory restrictions limit our financing sources and could constrain our ability to obtain financings on competitive terms and refinance existing indebtedness. In addition, we cannot assure you that any required regulatory approvals for borrowing in foreign currencies will be granted to us without onerous conditions, or at all. Limitations on foreign debt may have an adverse effect on our business growth, financial condition and results of operations.

67. Investors may be subject to Indian taxes arising out of capital gains on the sale of the Equity Shares.

Under the current Indian tax laws and regulations, capital gains arising from the sale of equity shares in an Indian company are generally taxable in India. A securities transaction tax ("STT") is levied both at

the time of transfer and acquisition of the equity shares (unless exempted under a prescribed notification), and the STT is collected by an Indian stock exchange on which equity shares are sold. Any gains realized on the sale of equity shares held for more than 12 months are subject to long term capital gains tax in India. Such long-term capital gains exceeding ₹100,000 arising from the sale of listed equity shares on the stock exchange are subject to tax at the rate of 10% (plus applicable surcharge and cess). Unrealized capital gains earned on listed equity shares up to January 31, 2018 continue to be tax-exempted in such cases.

Further, any capital gains realized on the sale of listed equity shares held for a period of 12 months or less immediately preceding the date of transfer will be subject to short term capital gains tax in India. Capital gains arising from the sale of the Equity Shares will not be chargeable to tax in India in cases where relief from such taxation in India is provided under a treaty between India and the country of which the seller is resident and the seller is entitled to avail benefits thereunder, subject to certain conditions. Generally, Indian tax treaties do not limit India's ability to impose tax on capital gains. As a result, residents of other countries may be liable for tax in India as well as in their own jurisdiction on a gain upon the sale of the Equity Shares. Further, the Finance Act, 2020, has, amongst others things, notified changes and provided a number of amendments to the direct and indirect tax regime, including, without limitation, a simplified alternate direct tax regime and that dividend distribution tax will not be payable in respect of dividends declared, distributed or paid by a domestic company after March 31, 2020 and accordingly, such dividends would not be exempt in the hands of the shareholders, both resident as well as non-resident, and are subject to tax deduction at source.

Further, the Government of India recently proposed additional tax measures in Finance Bill, 2022 and Union Budget for the Fiscal 2023 which, among others, require the taxpayers to explain sources of cash credits, introduce a separate 30% tax on income from virtual digital assets, extend the anti-tax avoidance provision to bonus stripping of securities and repeal the 15% concessional rate on foreign dividends. The Finance Bill has received assent from the President of India on March 30, 2022 and has been enacted as the Finance Act. We cannot predict whether any amendments made pursuant to the Finance Act would have an adverse effect on our business, financial condition and results of operations.

68. Rights of shareholders under Indian laws may be more limited than under the laws of other jurisdictions.

Indian legal principles related to corporate procedures, directors' fiduciary duties and liabilities, and shareholders' rights may differ from those that would apply to a company in another jurisdiction. Shareholders' rights including in relation to class actions, under Indian law may not be as extensive as shareholders' rights under the laws of other countries or jurisdictions. Investors may have more difficulty in asserting their rights as shareholder in an Indian company than as shareholder of a corporation in another jurisdiction.

69. Any downgrading of India's debt rating by an independent agency may harm our ability to raise financing.

India's sovereign debt rating could be downgraded due to several factors, including changes in tax or fiscal policy or a decline in India's foreign exchange reserves, all which are outside the control of our Company. Our borrowing costs and our access to the debt capital markets depend significantly on the sovereign credit ratings of India. Any adverse revisions to India's credit ratings international debt by international rating agencies may adversely affect our ability to raise additional overseas financing and the interest rates and other commercial terms at which such additional financing is available. This could have an adverse effect our ability to fund our growth on favorable terms or at all, and consequently adversely affect our business and financial performance and the price of our Equity Shares.

70. Significant differences exist between Ind AS used to prepare our financial information and other accounting principles, such as US GAAP and IFRS, which may affect investors' assessments of our Company's financial condition.

Our Restated Consolidated Financial Information as of and for the Financial Years 2023, 2022 and 2021 included in this Red Herring Prospectus are derived from our audited consolidated financial statements as of and for the Financial Years 2023, 2022 and 2021 prepared in accordance with Ind AS and restated by our Company in accordance with the requirements of Section 26 of Part I of Chapter III of the

Companies Act, relevant provisions of the SEBI ICDR Regulations, and the Guidance Note on Reports on Company Prospectuses (Revised 2019) issued by the ICAI. Ind AS differs from accounting principles with which prospective investors may be familiar, such as Indian GAAP, IFRS and US GAAP.

We have not attempted to explain in a qualitative manner the impact of the IFRS or US GAAP on the financial information included in this Red Herring Prospectus, nor do we provide a reconciliation of our financial information to those of US GAAP or IFRS. US GAAP and IFRS differ in significant respects from Ind AS and Indian GAAP, which may differ from accounting principles with which prospective investors may be familiar in other countries. Accordingly, the degree to which the financial information included in this Red Herring Prospectus, which is restated as per the SEBI ICDR Regulations, will provide meaningful information is entirely dependent on the reader's level of familiarity with Indian accounting practices, Ind AS, the Companies Act and the SEBI ICDR Regulations. Any reliance by persons not familiar with Indian accounting practices, Ind AS, the Companies Act and the SEBI ICDR Regulations, on the financial disclosures presented in this Red Herring Prospectus should accordingly be limited. Prospective investors should review the accounting policies applied in the preparation of the Restated Consolidated Financial Information and consult their own professional advisers for an understanding of the differences between these accounting principles and those with which they may be more familiar.

Risks Related to the Offer

71. We do not have an identifiable promoter in terms of the SEBI ICDR Regulations and the Companies Act, 2013.

Our Company does not have an identifiable promoter in terms of the SEBI ICDR Regulations and the Companies Act 2013. Accordingly, in terms of Regulation 14(1) of the SEBI ICDR Regulations, there is no requirement of minimum promoter's contribution in this Offer and accordingly, none of the Equity Shares will be locked in for a period of 18 months pursuant to the Offer.

In terms of Regulation 17 of the SEBI ICDR Regulations, the entire pre-Offer equity share capital will be locked-in for a period of six months from the date of Allotment, other than (a) Equity Shares which are successfully transferred as part of the Offer for Sale, if any; (b) any Equity Shares allotted to employees, whether currently an employee or not, pursuant to the ESOP Schemes prior to the Offer; and (c) any Equity Shares held by a venture capital fund or an alternative investment fund of Category I or Category II or a foreign venture capital investor, subject to the terms of the SEBI ICDR Regulations.

Post the lock-in period of six months, subject to expiry of the voluntary lock-in period of eighteen months from the date of Allotment of Equity Shares in the Offer, as specified under "*Capital Structure – Details of lock-in – Details of Equity Shares locked in for eighteen months*" on page 108, the pre-Offer shareholders, may sell their shareholding in our Company, based on market conditions and their investment horizon. Further, any perception by investors that such sales might occur could also affect the trading price of the Equity Shares.

72. The determination of the Price Band is based on various factors and assumptions and the Offer Price of our Equity Shares may not be indicative of the market price of our Equity Shares after the Offer.

The Price Band will be based on numerous factors, as described under "*Basis for Offer Price*" beginning on page 137, and may not be indicative of the market price for our Equity Shares after the Offer. The market price of our Equity Shares could be subject to significant fluctuations after the Offer, and may decline below the Offer Price. In addition, the stock market often experiences price and volume fluctuations that are unrelated or disproportionate to the operating performance of a particular company. These broad market fluctuations and industry factors may materially reduce the market price of the Equity Shares, regardless of our Company's performance. As a result of these factors, we cannot assure you that investors will be able to resell their Equity Shares at or above the Offer Price.

73. The Equity Shares have never been publicly traded, and, after the Offer, the Equity Shares may experience price and volume fluctuations, and an active trading market for the Equity Shares may not develop. Further, the price of the Equity Shares may be volatile, and you may be unable to resell the Equity Shares at or above the Offer Price, or at all.

Prior to the Offer, there has been no public market for our Equity Shares, and an active trading market for our Equity Shares may not develop. Listing and quotation do not guarantee that a market for our Equity Shares will develop, or if developed, the liquidity of such market for our Equity Shares. Investors might not be able to rapidly sell the Equity Shares at the quoted price if there is no active trading in the Equity Shares. The Offer Price of our Equity Shares has been determined through a book-building process and may not be indicative of the market price of our Equity Shares at the time of commencement of trading of our Equity Shares or at any time thereafter.

The market price of our Equity Shares may be subject to significant fluctuations in response to, among other factors:

- quarterly variations in our results of operations;
- results of operations that vary from the expectations of research analysts and investors;
- results of operations that vary from those of our competitors;
- changes in expectations as to our future financial performance, including financial estimates by research analysts and investors;
- conditions in financial markets, including those outside India;
- a change in research analysts' recommendations;
- announcements by us or our competitors of significant acquisitions, strategic alliances, joint operations or capital commitments;
- announcements by third parties or government entities of significant claims or proceedings against us;
- new laws and government regulations or changes in laws and government regulations applicable to our industry;
- developments relating to our peer companies in the hospitality industry;
- additions or departures of Key Management Personnel; and
- general economic and stock market conditions.

Changes in relation to any of the factors listed above could adversely affect the price of our Equity Shares. Consequently, the price of our Equity Shares may be volatile, and you may be unable to resell your Equity Shares at or above the Offer Price, or at all, and may as a result lose all or a part of your investment.

74. Fluctuation in the exchange rate between the Indian Rupee and foreign currencies may have an adverse effect on the value of our Equity Shares, independent of our operating results.

On listing, our Equity Shares will be quoted in Indian Rupees on the Stock Exchanges. Any dividends in respect of our Equity Shares will also be paid in Indian Rupees and subsequently converted into the relevant foreign currency for repatriation, if required. Any adverse movement in currency exchange rates during the time that it takes to undertake such conversion may reduce the net dividend to foreign investors. In addition, any adverse movement in currency exchange rates during a delay in repatriating outside India the proceeds from a sale of Equity Shares, for example, because of a delay in regulatory approvals that may be required for the sale of Equity Shares may reduce the proceeds received by Equity Shareholders. For example, the exchange rate between the Rupee and the U.S. dollar has fluctuated substantially in recent years and may continue to fluctuate substantially in the future, which may have an adverse effect on the trading price of our Equity Shares and returns on our Equity Shares, independent of our operating results.

75. Fluctuations in interest rates could adversely affect our results of operations.

We are exposed to interest rate risk resulting from fluctuations in interest rates in our borrowings with fixed and floating interest rates, including borrowings denominated in Indian Rupees. As of June 30, 2023, we had outstanding borrowings (comprising current and non-current borrowings, current portion of non-current borrowings as well as interest accrued on borrowings) of ₹28,124.86 million on a consolidated basis (excluding the indebtedness of the ACIC SPVs). In the past three Financial Years, we have not entered into interest hedging arrangements to hedge against interest rate risk. Upward fluctuations in interest rates may increase our borrowing costs, which could impair our ability to compete effectively in our business relative to competitors with lower levels of indebtedness. As a result, our business, financial condition, cash flows and results of operations may be adversely affected. In addition, we cannot assure you that difficult conditions in the global credit markets will not negatively impact the cost or other terms of our existing financing as well as our ability to obtain new credit facilities or access the capital markets on favorable terms.

76. You may not be able to sell, any of the Equity Shares you purchase in the Offer immediately on an Indian stock exchange.

The Equity Shares will be listed on the Stock Exchanges. Pursuant to the applicable Indian laws, certain actions must be completed before the Equity Shares can be listed and trading in the Equity Shares may commence. The Allotment of Equity Shares in this Offer and the credit of such Equity Shares to the applicant's demat account with depository participant and listing is expected to commence within the period as may be prescribed under applicable law. There could be a failure or delay in listing of the Equity Shares on the Stock Exchanges. Any failure or delay in obtaining the approval or otherwise commence trading in the Equity Shares would restrict investors' ability to dispose of their Equity Shares. We cannot assure you that the Equity Shares will be credited to investors' demat accounts, or that trading in the Equity Shares will commence, within the prescribed time periods. We could also be required to pay interest at the applicable rates if allotment is not made, refund orders are not dispatched or demat credits are not made to investors within the prescribed time periods.

77. Subsequent to the listing of the Equity Shares, we may be subject to surveillance measures, such as the Additional Surveillance Measures and the Graded Surveillance Measures by the Stock Exchanges in order to enhance the integrity of the market and safeguard the interest of investors.

Subsequent to the listing of the Equity Shares, we may be subject to Additional Surveillance Measures ("ASM") and Graded Surveillance Measures ("GSM") by the Stock Exchanges. These measures are in place to enhance the integrity of the market and safeguard the interest of investors. The criteria for shortlisting any security trading on the Stock Exchanges for ASM is based on objective criteria, which includes market based parameters such as high low price variation, concentration of client accounts, close to close price variation, market capitalization, average daily trading volume and its change, and average delivery percentage, among others. A scrip is subject to GSM when the share price is not commensurate with the financial health and fundamentals of the company. Specific parameters for GSM include net worth, net fixed assets, price to earnings ratio, market capitalization and price to book value, among others. Factors within and beyond our control may lead to our securities being subject to GSM or ASM. In the event our Equity Shares are subject to such surveillance measures implemented by any of the Stock Exchanges, we may be subject to certain additional restrictions in connection with trading of our Equity Shares such as limiting trading frequency (for example, trading either allowed once in a week or a month) or freezing of price on upper side of trading which may have an adverse effect on the market price of our Equity Shares or may in general cause disruptions in the development of an active trading market for our Equity Shares.

78. Any future issuance of Equity Shares, or convertible securities or other equity linked securities by us and any sale of a substantial number of shares in the public market by our existing shareholders may dilute your shareholding and/or may adversely affect the trading price of the Equity Shares.

We may be required to finance our growth through future equity offerings. Any future issuance of Equity Shares, convertible securities or securities linked to Equity Shares by us, including through exercise of employee stock options. Any sale of our Equity Shares by major shareholders or future equity issuances, including to comply with minimum public shareholding requirements under the Securities Contracts (Regulation) Rules, 1957, by us may dilute your shareholding in our Company, adversely affect the

trading price of the Equity Shares and our ability to raise capital through an issue of our securities. In addition, any perception by investors that such issuances or sales might occur may also affect the market price of our Equity Shares. We cannot assure you that we will not issue additional Equity Shares, convertible securities or securities linked to Equity Shares or that our Shareholders will not dispose of, pledge or encumber their Equity Shares in the future.

79. Holders of Equity Shares may be restricted in their ability to exercise pre-emptive rights under Indian law and thereby suffer future dilution of their ownership position.

Under the Companies Act, a company having share capital and incorporated in India must offer its equity shareholders pre-emptive rights to subscribe and pay for a proportionate number of equity shares to maintain their existing ownership percentages prior to issuance of any new equity shares, unless the pre-emptive rights have been waived by the adoption of a special resolution by holders of three-fourths of the equity shares voting rights on such resolution.

However, if the law of the jurisdiction that you are in does not permit the exercise of such pre-emptive rights without our filing an offering document or registration statement with the applicable authority in such jurisdiction, you will be unable to exercise such pre-emptive rights, unless we make such a filing. The value such custodian receives on the sale of any such securities and the related transaction costs cannot be predicted. To the extent that you are unable to exercise pre-emptive rights granted in respect of our Equity Shares, your proportional interests in our Company would be reduced.

80. QIBs and Non-Institutional Investors are not permitted to withdraw or lower their Bids (in terms of quantity of Equity Shares or the Bid Amount) at any stage after submitting a Bid, and Retail Individual Bidders are not permitted to withdraw their Bids after the Bid/Offer Closing Date.

Pursuant to the SEBI ICDR Regulations, QIBs and Non-Institutional Investors are not permitted to withdraw or lower their Bids (in terms of quantity of Equity Shares or the Bid Amount) at any stage after submitting a Bid. RIIs can revise or withdraw their Bids during the Bid/Offer Period. While our Company is required to complete Allotment pursuant to the Offer within such period as may be prescribed under applicable law, events affecting the Bidders' decision to invest in our Equity Shares, including adverse changes in international or national monetary policy, financial, political or economic conditions, our business, financial condition and results of operations may arise between the date of submission of the Bid and Allotment. Our Company may complete the Allotment of our Equity Shares even if such events occur, and such events limit the Bidders' ability to sell our Equity Shares Allotted pursuant to the Offer or cause the trading price of our Equity Shares to decline on listing. QIBs and Non-Institutional Bidders will not be able to withdraw or lower their bids following adverse developments in international or national, political or economic conditions, our business, results of operations decline on listing. Allotted pursuant to the offer or national monetary policy, financial, political or economic s, results of operations adverse developments in international or national monetary policy, for adverse developments in international or national monetary policy, financial, political or economic conditions, our business, results of operations, cash flows or otherwise, between the dates of submission of their Bids and Allotment.

SECTION III – INTRODUCTION

THE OFFER

The following table summarizes details of the Offer.

Offer ⁽¹⁾	[●] Equity Shares of ₹1 each aggregating to ₹ [●] million
The Offer consists of:	
Fresh Issue ⁽¹⁾	[●] Equity Shares aggregating up to ₹ 12,000 million
Offer for Sale ⁽¹⁾	Up to 13,500,000 Equity Shares aggregating to ₹ [•] million
Of which	
A. QIB Portion ⁽²⁾	Not less than [●] Equity Shares aggregating to ₹[●] million
Of which:	
Anchor Investor Portion ⁽³⁾	[•] Equity Shares
Net QIB Portion (assuming the Anchor Investor Portion is fully subscribed)	[•] Equity Shares
Of which:	
Available for allocation to Mutual Funds only (5% of the Net QIB Portion)	[•] Equity Shares
Balance for all QIBs, including Mutual Funds	[•] Equity Shares
B. Non-Institutional Portion ⁽⁴⁾	Not more than [●] Equity Shares aggregating to ₹[●] million
Of which:	
One-third available for allocation to Bidders with a application size of more than ₹200,000 and up to ₹1,000,00	
Two-third available for allocation to Bidders with a application size of more than ₹1,000,000	an [•] Equity Shares
C. Retail Portion	Not more than [●] Equity Shares aggregating to ₹[●] million
Pre and post-Offer Equity Shares	
Equity Shares outstanding prior to the Offer	122,797,231 Equity Shares
Equity Shares outstanding after the Offer	[•] Equity Shares
Utilisation of Net Proceeds	See " <i>Objects of the Offer</i> " beginning on page 117 for information about the use of the Net Proceeds. Our Company

information about the use of the Net Proceeds. Our Company will not receive any proceeds from the Offer for Sale.

⁽¹⁾ The Offer has been authorized by our Board pursuant to its resolution dated March 9, 2023 and the Fresh Issue has been approved by the Shareholders pursuant to their resolution dated March 11, 2023. Each of the Selling Shareholders has, severally and not jointly, authorized and confirmed its participation in relation to inclusion of its respective portion of the Offered Shares as part of the Offer for Sale as stated under "**-Notes**" below. Further, our IPO Committee has taken on record the consent of each of the Selling Shareholders to participate in the Offer for Sale pursuant to its resolution dated September 3, 2023.

⁽²⁾If at least 75% of the Offer cannot be Allotted to QIBs, the entire application money will be refunded forthwith. In the event aggregate demand in the QIB Portion has been met, under-subscription, if any, in any category, except the QIB Portion, would be met with spill-over from any other category or categories, as applicable, at the discretion of our Company, Blue Chandra and GSA, in consultation with the BRLMs and the Designated Stock Exchange.

⁽³⁾ Our Company, Blue Chandra and GSA may, in consultation with the BRLMs, allocate up to 60% of the QIB Portion to Anchor Investors on a discretionary basis, in accordance with the SEBI ICDR Regulations. One-third of the Anchor Investor Portion shall be reserved for domestic Mutual Funds, subject to valid Bids being received from domestic Mutual Funds at or above the Anchor Investor Allocation Price in accordance with the SEBI ICDR Regulations. In the event of under-subscription or non-allocation in the Anchor Investor Portion, the balance Equity Shares in the Anchor Investor Portion shall be added back to the QIB Portion. Further, 5% of the Net QIB Portion shall be available for allocation on a proportionate basis to Mutual Funds only and the remainder of the Net QIB Portion shall be available for allocation on a proportionate basis to all QIBs (other than Anchor Investors) including Mutual Funds, subject to valid Bids being received at or above the Offer Price. For further details, see "Offer Procedure" on page 519.

⁽⁴⁾ One-third of the Non-Institutional Portion shall be reserved for applicants with application size of more than ₹200,000 and up to ₹1,000,000, two-thirds of the Non-Institutional Portion shall be reserved for Bidders with an application size of more than ₹1,000,000 and the unsubscribed portion in either of such sub-categories may be allocated to Bidders in the other sub-category of Non-Institutional Investors. The allocation of Equity Shares to each Non-Institutional Investor shall not be less than the minimum application size, subject to the availability of Equity Shares in the Non-Institutional Portion, and the remaining Equity Shares, if any, shall be allocated on a proportionate basis.

Notes:

The Offered Shares have been held by the respective Selling Shareholders for a period of at least one year prior to the filing of the Draft Red Herring Prospectus and are accordingly eligible for being offered for sale in the Offer in terms of Regulation 8 of the SEBI ICDR Regulations. The Offered Shares are within the thresholds prescribed under Regulation 8A of the SEBI ICDR Regulations, to the extent applicable. Further, each of the Selling Shareholders has, severally and not jointly, authorized its participation in relation to its respective portion of the Offered Shares as part of the Offer for Sale, as set out below:

S. No.	Name of the Selling Shareholder	Date of resolution by board or committee of directors/authorization letter	Consent Letter	Maximum number of Equity Shares offered for sale
1.	Blue Chandra Pte. Ltd.	August 25, 2023	August 30, 2023	8,428,510
2.	Goldman Sachs Investments Holdings (Asia) Limited	August 29, 2023	August 31, 2023	4,931,490
3.	GTI Capital Alpha Pvt Ltd	February 21, 2023	September 1, 2023	140,000

Pursuant to Rule 19(2)(b) of the SCRR, the Offer is being made for at least $[\bullet]$ % of the post-Offer paid-up equity share capital of our Company.

Allocation to all categories, other than Anchor Investors, Non-Institutional Investors and Retail Individual Investors, shall be made on a proportionate basis, subject to valid Bids received at or above the Offer Price, as applicable. Allocation to Retail Individual Bidders shall not be less than the minimum Bid Lot, subject to availability of Equity Shares in the Retail Portion, and the remaining available Equity Shares, if any, shall be allocated on a proportionate basis. For more information, see "*Offer Procedure*" on page 519.

For details, including in relation to grounds for rejection of Bids, refer to "Offer Procedure" on page 519.

For details of the terms of the Offer, see "Offer Structure" and "Terms of the Offer" on pages 516 and 510, respectively.

SUMMARY FINANCIAL INFORMATION

The summary financial information presented below should be read in conjunction with "*Financial Information*" and "*Management's Discussion and Analysis of Financial Condition and Results of Operations*" on pages 267 and 434, respectively.

[The remainder of this page has intentionally been left blank]

SAMHI Hotels Limited CIN U55101DL2010PLC211816 Summary of Restated Consolidated Balance Sheet (All amounts in Rupees millions, unless otherwise stated)

	As at 31 March 2023	As at 31 March 2022	As at 31 March 2021
ASSETS			
Non-current assets			
Property, plant and equipment	17,974.16	19,236.15	20,659.89
Capital work-in-progress	202.13	197.37	177.34
Right-of-use assets	937.56	918.65	978.39
Investment property	146.09	149.17	152.25
Goodwill	66.96	66.96	66.96
Other intangible assets	31.48	50.95	67.88
Financial assets			
Loans	66.01	58.78	44.29
Other financial assets	500.13	354.06	312.50
Income tax assets (net)	145.81	131.69	95.59 93.23
Other non-current assets Total non-current assets	87.40 20,157.73	<u>95.27</u> 21,259.05	22,648.32
i otar non-current assets	20,137.75	21,259.05	22,048.52
Current assets			
Inventories	32.79	25.15	28.71
Financial assets			
Trade receivables	512.68	247.83	179.42
Cash and cash equivalents	1,185.49	1,513.98	1,450.68
Bank balances other than cash and cash equivalents above	128.78	92.85	99.94
Loans	0.26	4.26	-
Other financial assets	109.96	46.77	62.95
Other current assets	432.34	305.87	339.99
	2,402.30	2,236.71	2,161.69
Assets held for sale	70.00	370.00	70.00
Total current assets	2,472.30	2,606.71	2,231.69
TOTAL ASSETS	22,630.03	23,865.76	24,880.01
EQUITY AND LIABILITIES			
Equity			
Equity share capital	85.33	76.27	76.27
Other equity	(8,161.79)	(6,464.67)	(2,031.16)
Total equity	(8,076.46)	(6,388.40)	(1,954.89)
Liabilities			
Non-current liabilities			
Financial liabilities			
Borrowings	20,552.81	23,742.21	18,706.29
Lease liabilities	448.10	430.98	497.29
Trade payables			
- total outstanding dues of micro enterprises and small enterprises; and	-	-	-
- total outstanding dues of creditors other than micro enterprises and small enterprises	13.64	79.97	-
Other financial liabilities	40.99	1,620.22	52.92
Provisions	52.54	44.35	48.27
Other non-current liabilities	261.52	283.21	305.62
Total non-current liabilities	21,369.60	26,200.94	19,610.39
Current liabilities			
Financial liabilities			
Borrowings	6,346.95	2,191.03	5,164.02
Lease liabilities	92.47	97.12	76.63
Trade payables			
- total outstanding dues of micro enterprises and small enterprises; and	73.74	30.30	10.10
- total outstanding dues of creditors other than micro enterprises and small enterprises	1,326.09	1,194.75	992.53
Other financial liabilities	1,107.26	146.34	530.91
Other current liabilities	359.55	372.34	428.15
Provisions	30.83	21.34	22.17
Total current liabilities	9,336.89	4,053.22	7,224.51
Total liabilities	30,706.49	30,254.16	26,834.90
TOTAL EQUITY AND LIABILITIES	22,630.03	23,865.76	24,880.01

SAMHI Hotels Limited CIN U55101DL2010PLC211816 Summary of Restated Consolidated Statement of Profit and Loss (All amounts in Rupees millions, unless otherwise stated)

	For the year ended 31 March 2023	For the year ended 31 March 2022	For the year ended 31 March 2021
Income Revenue from operations Other income	7,385.70 228.50	3,227.43 103.61	1,695.80 96.70
Total income	7,614.20	3,331.04	1,792.50
Expenses			
Cost of materials consumed	579.65	327.68	185.52
Employee benefits expense Other expenses	1,229.79 3,198.81	905.45 1,879.98	865.40 1,338.72
Outer expenses	5,008.25	3,113.11	2,389.64
Restated earnings/(loss) before finance cost, depreciation and amortisation, exceptional items and tax	2,605.95	217.93	(597.14)
Finance costs	5,220.60	3,460.09	3,087.29
Depreciation and amortisation expense	962.77	1,006.03	1,117.95
	6,183.37	4,466.12	4,205.24
Restated loss before exceptional items and tax	(3,577.42)	(4,248.19)	(4,802.38)
Exceptional items (gain) / loss	(191.84)	184.06	12.62
Restated loss before tax	(3,385.58)	(4,432.25)	(4,815.00)
Tax expense/ (benefit)			
Current tax Deferred tax credit	0.28	0.28	(21.55)
Deterred tax credit	0.28	0.28	(16.18) (37.73)
Restated loss for the year	(3,385.86)	(4,432.53)	(4,777.27)
Restated other comprehensive income/(loss)			
Items that will not be reclassified to profit or loss			
- Re-measurement loss on defined benefit obligations	(3.71)	(0.98)	(0.66)
- Income tax relating to items mentioned above	-	-	-
Restated other comprehensive loss, net of tax	(3.71)	(0.98)	(0.66)
Restated total comprehensive loss for the year	(3,389.57)	(4,433.51)	(4,777.93)
Restated loss attributable to:			
Owners of the Group Non-controlling interest	(3,385.86)	(4,432.53)	(4,777.27)
Restated loss for the year	(3,385.86)	(4,432.53)	(4,777.27)
Restated other comprehensive income/ (loss) attributable to:			
Owners of the Group	(3.71)	(0.98)	(0.66)
Non-controlling interest	- (2.71)	-	-
Restated other comprehensive loss for the year	(3.71)	(0.98)	(0.66)
Restated total comprehensive income/ (loss) attributable to:	(2,290,57)	(4.422.51)	(4,777,02)
Owners of the Group Non-controlling interest	(3,389.57)	(4,433.51)	(4,777.93)
Restated total comprehensive loss for the year	(3,389.57)	(4,433.51)	(4,777.93)
Earnings/(loss) per equity share (Face value of INR 1 each):			
Basic (INR)	(43.93)	(58.12)	(62.64)
Diluted (INR)	(43.93)	(58.12)	(62.64)

SAMHI Hotels Limited CIN U55101DL2010PLC211816

Summary of Restated Consolidated Statement of Cash Flows (All amounts in Rupees millions, unless otherwise stated)

	For the year ended 31 March 2023	For the year ended 31 March 2022	For the year ended 31 March 2021
A. Cash flows from operating activities			
Restated loss before tax	(3,385.58)	(4,432.25)	(4,815.00)
Adjustments for:	0.00 77	1 000 00	1 117 05
Depreciation and amortisation expense	962.77	1,006.03	1,117.95
Unrealised loss on foreign exchange fluctuation (net)	26.24	16.93	-
Finance costs	5,220.60	3,460.09	3,087.29
Interest income	(64.17)	(25.00)	(42.07)
Gain on lease assets	-	(2.34)	(3.17)
Loss allowance for trade receivables	32.20	1.67	3.22
Capital work-in-progress written off	-	-	12.62
COVID 19 related rent concessions	(1.98)	(11.95)	(11.66)
Equity settled share based payment	26.06	-	-
(Gain)/loss on disposal of property, plant and equipment (net)	(126.77)	0.60	-
Loss on fair valuation of derivative component of FCCDs	-	3.30	(2.69)
Net gain on fair valuation of equity component of convertible PIK obligation	(68.44)	(28.80)	-
Gain on modification of financial liabilities	(37.15)	(9.37)	-
Government grant written off	-	3.15	24.91
Loss on reclassification of assets held for sale	-	186.40	-
Unwinding of discount on security deposits	(7.56)	(7.62)	(7.24)
Amortisation of income received in advance	(8.44)	(8.44)	(8.44)
Reversal of provision for impairment in value of property, plant and equipment and	(87.47)	-	-
other intangible assets			
Provisions/liabilities no longer required written back	(30.72)	(1.60)	(10.45)
Operating cash flows before movement in assets and liabilities	2,449.59	150.80	(654.73)
(Increase)/ decrease in trade receivables	(295.54)	(70.08)	154.13
(Increase)/ decrease in inventories	(7.64)	3.64	17.49
Decrease/(increase) in loans	0.98	(18.76)	(3.03)
(Increase)/ decrease in other financial assets	(1.72)	36.50	(3.03) 72.51
(Increase)/ decrease in other manetal assets (Increase)/ decrease in other assets	(112.98)	(23.41)	28.64
Increase/ (decrease) in provisions	13.67	(6.05)	(2.27)
Increase/ (decrease) in provisions	34.46	(12.42)	(2.27) 24.74
(Decrease) / increase in other liabilities	(15.13)	(12.42) (58.85)	115.57
	. ,	296.81	329.98
Increase in trade payables	<u>116.64</u> 2,182.33	<u> </u>	83.03
Cash generated from operations Income taxes (paid) / refunded (net)	,		
Net cash generated from operating activities (A)	<u>(7.87)</u> 2,174.46	(35.08) 263.10	133.50 216.53
	· · · · ·		
B. Cash flows from investing activities			
Purchase of property, plant and equipment, capital work in progress and other	(74.59)	(3.88)	(6.68)
intangible assets			
Proceeds from sale of property, plant and equipment	942.59	3.90	-
Bank deposits matured	9,130.20	3,019.23	1,887.98
Bank deposits made	(9,366.54)	(3,082.78)	(1,520.71)
Interest received	52.27	38.17	62.30
Net cash generated from/ (used in) investing activities (B)	683.93	(25.36)	422.89
C. Cash flows from financing activities			
Lease payments	(45.14)	(33.87)	(23.93)
Interest on lease liabilities	(52.32)	(55.47)	(57.95)
Proceeds from long term borrowings	10,177.99	11,510.99	3,815.49
Repayment of long term borrowings	(10,539.41)	(8,284.25)	(2,137.94)
Proceeds/(repayment) from current borrowings - net	619.90	155.53	(156.42)
Finance costs paid	(3,347.90)	(3,467.37)	(1,374.60)
Net cash (used in)/ generated from financing activities (C)	(3,186.88)	(174.44)	64.65
· · · · · · · · · · · · · · · · · · ·		, <u> </u>	
Net (decrease)/increase in cash and cash equivalents (A + B + C)	(328.49)	63.30	704.07
Cash and cash equivalents at the beginning of the year	1,513.98	1,450.68	746.61
Cash and cash equivalents at the end of the year	1,185.49	1,513.98	1,450.68
. Components of cash and cash equivalents:	5.16	4.24	3.22
Cash on hand	5.16	4.24	3.22
Balances with banks	1 002 01	1 272 01	1 202 50
- in current accounts	1,093.01	1,372.91	1,323.59
- in deposit accounts (with original maturity of 3 months or less)	87.32	136.83	123.87
_	1,185.49	1,513.98	1,450.68

SAMHI Hotels Limited CIN U55101DL2010PLC211816 Summary of Restated Consolidated Statement of Cash Flows (Continued) (All amounts in Rupees millions, unless otherwise stated)

ii. Movement in financial liabilities - Borrowings including accrued interest

	For the year ended 31 March 2023	For the year ended 31 March 2022	For the year ended 31 March 2021
Opening Balance	25,976.89	24,244.01	21,061.94
Changes from financing cash flows			
Proceeds from non-current borrowings	10,177.99	11,510.99	3,815.49
Repayment of non-current borrowings	(10,539.41)	(8,284.25)	(2,137.94)
Proceeds/(repayment) from current borrowings - net	619.90	155.53	(156.42)
Finance cost paid	(3,347.90)	(3,467.37)	(1,374.60)
Other non cash changes			
Finance cost expense	5,147.16	3,431.48	3,035.54
Equity component of convertible -PIK obligation	-	(1,613.50)	-
Conversion of Optionally Convertible Debentures (unsecured) to equity shares (including securities premium)	(159.23)	-	-
Closing Balance	27,875.40	25,976.89	24,244.01

Segment-wise bifurcation of room booking channels

Room Booking Channels (% to Room Night Sold) by segment	Upper Upscal	e & Upsc	ale (in %)	Upper Midscale (in %)			Mid	scale (ii	1 %)	Total Portfolio (in %)		
	FY23	FY22	FY21	FY23	FY22	FY21	FY23	FY22	FY21	FY23	FY22	FY21
Online Travel Agents	10.45	19.02	18.97	17.22	24.80	19.09	41.18	45.93	41.85	24.44	30.20	26.84
Booking Through Operator ⁽¹⁾	81.70	72.71	75.18	68.02	61.53	76.30	53.37	43.38	46.40	66.14	58.60	65.84
Walk Ins	3.10	7.13	0.01	1.67	2.32	0.19	5.00	10.53	11.56	3.30	6.36	4.03
Permanent Allocations to Crew	3.45	0.75	0.48	7.83	7.56	2.87	0.06	0.00	0.00	3.74	3.19	1.35
Miscellaneous ⁽²⁾	1.30	0.39	5.35	5.26	3.79	1.56	0.39	0.16	0.19	2.37	1.66	1.95
Total	100.00	100.00	100.00	100.00	100.00	100.00	100.00	100.00	100.00	100.00	100.00	100.00

 Notes:

 (1)
 Includes booking trough brand website, contracts through operator's sales network, call centre.

 (2)
 Includes booking done through incentive plans, agents etc.

Segment-wise bifurcation of guest profile bookings

Guest Profile (% to Room Night	<u>Upper</u> U	pscale &	Upscale	Unnar	Upper Midscale (in %)				0()	Total Portfolio (in %)		
<u>Sold) by segment</u>		<u>(in %)</u>		<u>Opper</u> I	<u>Opper muscule (In 70)</u>			scale (in	/0]			
	<u>FY23</u>	<u>FY22</u>	<u>FY21</u>	<u>FY23</u>	<u>FY22</u>	<u>FY21</u>	<u>FY23</u>	<u>FY22</u>	<u>FY21</u>	<u>FY23</u>	<u>FY22</u>	<u>FY21</u>
Corporate Individual Travelers	40.04	27.19	19.69	35.99	24.51	21.38	31.26	24.25	18.81	35.29	25.16	20.12
Other Individual Travelers	34.99	46.02	44.71	41.47	51.39	42.45	61.51	72.07	67.99	47.29	56.75	51.68
Social Events & Conferences	15.36	20.51	24.88	14.42	15.62	28.48	7.00	3.67	6.24	11.88	13.01	20.07
Airline Crews	4.04	0.87	2.01	7.83	8.08	7.57	0.00	0.00	0.00	3.87	3.43	3.73
Long-stay Apartment Guests	5.57	5.40	8.70	0.00	0.00	0.00	0.00	0.00	0.00	1.48	1.48	1.96
Miscellaneous ¹	0.00	0.00	0.00	0.29	0.40	0.12	0.23	0.02	6.95	0.19	0.16	2.43
Total	100.00	100.00	100.00	100.00	100.00	100.00	100.00	100.00	100.00	100.00	100.00	100.00

Note: (1)Includes guests through rewards and loyalty programmes by operators.

SUPPLEMENTARY FINANCIAL INFORMATION

The supplementary financial information does not include the ACIC SPVs since the acquisition has been completed post financial year ended March 31, 2023.

Reconciliation of Adjusted EBITDA

In evaluating our business, we consider and use non-GAAP financial measures such as Adjusted EBITDA and Adjusted EBITDA Margin to review and assess our operating performance. These non-GAAP financial measures are not defined under Ind AS and are not presented in accordance with Ind AS. Our non-GAAP financial measures may not be comparable to similarly titled measures reported by other companies due to potential inconsistencies in the method of calculation. We have included our non-GAAP financial measures because we believe they are one of the indicative measures of our operating performance and are used by investors and analysts to evaluate companies in the same industry. Our non-GAAP financial measures should be considered in addition to, and not as a substitute for, other measures of financial performance and liquidity reported in accordance with IndAS. These measures should not be considered in isolation or construed as an alternative to IndAS measures of performance or as an indicator of our operating performance, liquidity, profitability or results of operation. The presentation of these non-GAAP financial measures is not intended to be considered in isolation or as a substitute for the Restated Consolidated Financial Information. For further details, see "*Other Financial Information - Reconciliation of Non-GAAP Measures*" on page 431.

The basis and methodology used to bifurcate various incomes and expenses between various hotel properties to calculate Adjusted EBITDA are stated below:

<u>Total Income at Asset Level</u> represents revenue generated from our hotel operations (namely room revenue, food & beverage revenue, recreation and other services, property management and space rentals) as well as other income which is directly attributable to our hotel operations.

Expenditure at Asset Level represents costs incurred in relation to and attributable to day to day operations of our hotels.

<u>Corporate income</u> represents the income generated from treasury activity as well as other income which cannot be allocated at any hotel.

<u>Corporate expense</u> represents the cost of employee benefits which are related to employees working at Group level and other general and administrative expense incurred for Group level activity.

Finance costs represents at

- Asset level interest and other finance costs incurred in relation to debt borrowed for the purpose of the hotel.
- Corporate level general corporate debt borrowed which is not directly attributed/ allocable to any hotel.

Depreciation and amortisation expense represents at

- Asset level depreciation and amortisation on property, plant and equipment, right to use as well as other intangible assets at the hotel level.
- Corporate level depreciation and amortisation on property, plant and equipment, right to use as well as other intangible assets at the corporate level which is not directly attributed/ allocable to any hotel.

Exceptional items loss/(gain) represents items of income or expense which are material and required to be presented separately, when such presentation is relevant to an understanding of the entity's financial performance.

- Asset level (Profit)/loss on reclassification of asset held for sale, provision/ reversal of impairment on property, plant and equipment, right of use and other intangible assets, gain on lease assets, CWIP written off and compensation against claims.
 - Corporate level Impairment of Goodwill, Initial Public Offering (IPO) related costs and gain on termination of lease.

<u>Tax expense/(income)</u> represents total tax payable by the Group. Since hotel properties are included in different legal entities within the Group and every entity does not have only one property as well as undertakes corporate function within the entity, tax is unallowable at a property level.

S. No.	Hotel Brand	City	Location	Segment
1.	Holiday Inn Express	Ahmedabad, Gujarat	SG Road	Mid-scale
2.	Holiday Inn Express	Bangalore, Karnataka	Whitefield	Mid-scale
3.	Holiday Inn Express	Pune, Maharashtra	Hinjewadi	Mid-scale
4.	Holiday Inn Express	Gurgaon, Haryana	Sohna Road	Mid-scale
5.	Holiday Inn Express	Pune, Maharashtra	Pimpri	Mid-scale
6.	Holiday Inn Express	Hyderabad, Telangana	Hi-tech City	Mid-scale
7.	Holiday Inn Express	Nashik, Maharashtra	Ambad	Mid-scale
8.	Holiday Inn Express	Chennai, Tamil Nadu	OMR	Mid-scale
9.	Holiday Inn Express	Hyderabad, Telangana	Banjara Hills	Mid-scale
10.	Holiday Inn Express	Bangalore, Karnataka	Tumkur Road	Mid-scale

In the tables below, the hotels under Holiday Inn Express Portfolio refers to the following hotel assets:

The Holiday Inn Express hotels under Barque have been clubbed since the management monitors the same as a combined portfolio.

RECONCILIATION OF RESTATED LOSS AFTER TAX TO ADJUSTED EBITDA

(₹ in million)

					Adju	sted EBITDA fo	r year ended M	arch 31, 2023					· · · · · · · · · · · · · · · · · · ·	
S. No	Asset Name	Restated loss for the year	Tax Expense	Restated (loss)/profit before tax	Finance Costs	Depreciation and Amortisation Expense	Exceptional Items loss/(gain)	Adjusted EBITDA	Total Income	Room Revenue	Food and Beverage Revenue	Recreation and Other Services	Property Management and Space Rental	Other Income
				Α	В	С	D	$\mathbf{E} = \mathbf{A} + \mathbf{B} + \mathbf{C} + \mathbf{D}$	K = F+G+H+I+J	F	G	Н	I	J
1	Hyatt Regency Pune			(491.58)	615.82	177.56	-	301.80	949.02	527.10	391.07	23.08	-	7.77
2	Sheraton & Commercial Block (Gachibowli)			(184.26)	508.08	150.89	-	474.71	1,080.26	613.62	326.61	35.06	82.02	22.95
3	Courtyard by Marriott (ORR)			(603.67)	953.06	75.11	-	424.50	846.18	573.63	244.45	22.17	-	5.93
4	Hyatt Place (Gurgaon, Udyog Vihar)			(22.84)	148.43	48.62	-	174.21	423.15	301.30	104.85	7.37	-	9.63
5	Renaissance (SG Highway)			(90.19)	122.55	45.84	-	78.20	306.48	195.67	95.55	10.33	-	4.93
6	Four Points by Sheraton (Ahmedabad)			171.55	67.33	14.64	(209.48)	44.04	161.35	121.69	33.62	2.42	-	3.62
7	Four Points by Sheraton (Vizag)			(42.83)	77.65	25.30	-	60.12	247.12	147.19	89.15	4.39	-	6.39
8	Fairfield by Marriott (City Centre)			(37.49)	106.70	30.01	-	99.22	312.11	230.81	77.44	3.56	-	0.30
9	Fairfield by Marriott (ORR)			(266.20)	408.45	32.19	-	174.44	365.26	327.76	26.80	7.58	-	3.12
10	Fairfield by Marriott (Sriperembudur)			(18.21)	102.23	33.74	-	117.76	304.25	212.15	81.60	10.42	-	0.08
11	Fairfield by Marriott (Coimbatore)			(53.19)	85.32	31.17	-	63.30	210.02	151.16	52.18	4.02	-	2.66
12	Fairfield by Marriott (Chennai OMR)			(12.26)	51.84	-	(22.65)	16.93	83.98	62.56	16.82	0.42	-	4.18
13	Fairfield by Marriott (Goa)			9.75	65.01	35.02	-	109.78	267.80	211.09	46.42	2.21	-	8.08
14	Fairfield by Marriott (Kharadi)			(11.58)	52.34	19.72	-	60.48	187.93	148.67	33.92	1.47	-	3.87
15	Fairfield by Marriott (Whitefield)			(12.91)	51.65	35.25	-	73.99	191.15	150.93	31.07	2.60	-	6.55
16	Caspia (Shalimar Bagh)			(0.89)	0.07	11.09	-	10.27	119.30	82.19	35.24	1.77	-	0.10
17	Holiday Inn Express Portfolio			(856.45)	1,186.50	168.96	-	499.01	1,379.87	1,216.18	126.94	12.12	3.25	21.38
18	Caspia Pro (Greater Noida)			16.49	0.20	6.00	-	22.69	63.58	54.62	6.65	0.74	-	1.57
	Total Asset			(2,506.76)	4,603.23	941.11	(232.13)	2,805.45	7,498.81	5,328.32	1,820.38	151.73	85.27	113.11
	Corporate			(878.82)	617.37	21.66	40.29	(199.50)	115.39	-	-	-	-	115.39
	Consolidated	(3,385.86)	0.28	(3,385.58)	5,220.60	962.77	(191.84)	2,605.95	7,614.20	5,328.32	1,820.38	151.73	85.27	228.50

RECONCILIATION OF RESTATED LOSS AFTER TAX TO ADJUSTED EBITDA

													(₹	in million)
					Adjuste	ed EBITDA for t	he year ended N	/larch 31, 202	22					
S. No	Asset Name	Restated loss for the year	Tax Expense	Restated loss before tax	Finance Costs	Depreciation and Amortisation Expense	Exceptional Items loss/ (gain)	Adjusted EBITDA	Total Income	Room Revenue	Food and Beverage Revenue	Recreation and Other Services	Property Manageme nt and Space Rental	Other Income
				А	В	С	D	$\mathbf{E} = \mathbf{A} + \mathbf{B} + \mathbf{C} + \mathbf{D}$	K = F+G+H+I+J	F	G	н	I	J
1	Hyatt Regency Pune			(730.12)	537.68	177.49	-	(14.95)	349.74	182.19	159.10	8.08	-	0.37
2	Sheraton & Commercial Block (Gachibowli)			(471.55)	463.33	156.15	-	147.93	492.05	216.95	173.65	17.32	73.88	10.25
3	Courtyard by Marriott (ORR)			(330.71)	288.52	69.06	-	26.87	245.00	158.64	76.50	3.53	-	6.33
4	Hyatt Place Gurgaon Udyog Vihar			(149.67)	146.68	31.75	-	28.76	203.67	137.09	62.29	3.56	-	0.73
5	Renaissance (SG Highway)			(141.01)	114.52	51.06	-	24.57	170.88	99.95	64.52	6.41	-	-
6	Four Points by Sheraton (Ahmedabad)			(72.02)	69.31	16.65	-	13.94	103.32	72.38	28.08	2.86	-	-
7	Four Points by Sheraton (Vizag)			(51.96)	66.37	26.16	-	40.57	184.26	115.61	65.32	2.22	-	1.11
8	Fairfield by Marriott (City Centre)			(141.13)	99.18	35.06	-	(6.89)	149.83	102.31	46.50	1.02	-	-
9	Fairfield by Marriott (ORR)			(187.71)	155.36	37.19	-	4.84	48.59	41.55	3.46	0.30	-	3.28
10	Fairfield by Marriott (Sriperembudur)			(48.83)	95.41	33.34	-	79.92	229.78	154.21	68.40	7.17	-	-
11	Fairfield by Marriott (Coimbatore)			(120.87)	102.48	28.16	-	9.77	104.29	69.93	31.70	2.66	-	-
12	Fairfield by Marriott (Chennai OMR)			(278.44)	49.41	24.76	186.40	(17.87)	28.66	20.60	7.47	0.52	-	0.07
13	Fairfield by Marriott (Goa)			(57.69)	63.84	37.50	-	43.65	163.94	134.09	28.50	1.33	-	0.02
14	Fairfield by Marriott (Kharadi)			(68.22)	50.82	23.18	-	5.78	93.28	65.14	26.95	1.01	-	0.18
15	Fairfield by Marriott (Whitefield)			(82.08)	49.28	36.81	-	4.01	76.61	47.99	15.68	0.50	-	12.44
16	Caspia (Shalimar Bagh)			(15.90)	-	11.17	-	(4.73)	71.36	48.72	21.55	1.04	-	0.05
17	Holiday Inn Express Portfolio			(582.87)	469.39	182.93	-	69.45	537.92	449.66	67.22	4.49	2.92	13.63
18	Caspia Pro (Greater Noida)			(19.07)	-	6.07	-	(13.00)	24.11	19.61	2.78	0.32	-	1.40
	Total Asset			(3,549.85)	2,821.58	984.49	186.40	442.62	3,277.29	2,136.62	949.67	64.34	76.80	49.86
	Corporate			(882.40)	638.51	21.54	(2.34)	(224.69)	53.75	-	-	-	-	53.75
	Consolidated	(4,432.53)	0.28	(4,432.25)	3,460.09	1,006.03	184.06	217.93	3,331.04	2,136.62	949.67	64.34	76.80	103.61

90

RECONCILIATION OF RESTATED LOSS AFTER TAX TO ADJUSTED EBITDA

(₹ in million)

				Adjust	ted EBITDA fo	r the year e	ended March 3	31, 2021					
S.N Asset Name o	Restated loss for the year	Tax Income	Restated loss before tax		Amortisation Expense	l Items loss			Room Revenue	Food and Beverage Revenue	Recreation and Other Services	Property Management and Space Rental	Other Income
			Α	В	С	D	-	$\mathbf{K} = \mathbf{F} + \mathbf{G} + \mathbf{H} + \mathbf{I} + \mathbf{J}$	F	G	Н	I	J
1 Hyatt Regency Pune			(779.51)	469.79	212.93	-	(2012)	164.02		61.06			4.06
2 Sheraton & Commercial Block (Gachibowli)			(565.00)	406.19	167.81	-	9.00	257.84	84.00	87.69	6.97	64.76	14.42
3 Courtyard by Marriott (ORR)			(358.33)	201.40	76.51	-	(80.42)	86.87	45.97	36.42	1.63	-	2.85
4 Hyatt Place Gurgaon Udyog Vihar			(186.04)	134.74	51.85	-	0.55	113.75	80.80	30.47	2.27	-	0.21
5 Renaissance (SG Highway)			(190.46)	97.36	53.35	-	(39.75)	62.52	30.46	29.67	1.15	-	1.24
6 Four Points by Sheraton (Ahmedabad)			(95.40)	64.24	17.65	-	(13.51)	54.42	35.58	17.68	1.05	-	0.11
7 Four Points by Sheraton (Vizag)			(86.67)	60.81	28.22	-	2.36	112.04	70.58	39.70	1.49	-	0.27
8 Fairfield by Marriott (City Centre)			(151.93)	84.08	40.03	-	(27.82)	71.38	47.47	23.02	0.88	-	0.01
9 Fairfield by Marriott (ORR)			(176.87)	108.45	41.20	-	(27.22)	1.24	1.04	0.20	-	-	-
10 Fairfield by Marriott (Sriperembudur)			(48.89)	81.06	40.94	-	73.11	198.51	131.96	62.14	4.38	-	0.03
11 Fairfield by Marriott (Coimbatore)			(112.99)	74.07	29.26	-	(9.66)	59.21	37.09	20.08	2.04	-	-
12 Fairfield by Marriott (Chennai OMR)			(151.62)	91.10	31.59	-	(28.93)	15.47	9.95	4.82	0.70	-	-
13 Fairfield by Marriott (Goa)			(141.10)	117.70	40.01	-	16.61	96.17		16.82		-	0.09
14 Fairfield by Marriott (Kharadi)			(140.28)	93.69	28.64	-	(17.95)	45.80	29.83	15.30	0.13	-	0.54
15 Fairfield by Marriott (Whitefield)			(113.18)	67.56	39.62	-	(6.00)	43.27	21.04	9.91	0.43	-	11.89
16 Caspia (Shalimar Bagh)			(31.77)	-	11.48	-	(20.29)	50.73	35.08	15.02	0.56	-	0.07
17 Holiday Inn Express Portfolio			(573.46)	301.91	180.29	12.62	(78.64)	301.19	242.74	38.14	5.03	2.25	13.03
18 Caspia Pro (Greater Noida)			(14.66)	-	6.07	-	(8.59)	11.43	8.15	1.79	0.25	-	1.24
Total Asset			(3,918.16)	2,454.15	1,097.45	12.62	(353.94)	1,745.86	1,084.27	509.93	34.59	67.01	50.06
Corporate			(896.84)			-	(243.20)	46.64		-	-		46.64
Consolidated	(4,777.27)	(37.73)	(4,815.00)	3,087.29	1,117.95	12.62	(597.14)	1,792.50	1,084.27	509.93	34.59	67.01	96.70

GENERAL INFORMATION

Our Company was incorporated as "SAMHI Hotels Private Limited" on December 28, 2010, as a private limited company under the Companies Act 1956, at New Delhi, with a certificate of incorporation granted by the Registrar of Companies, National Capital Territory of Delhi and Haryana. On the conversion of our Company to a public limited company, pursuant to a resolution passed by our shareholders on August 2, 2019, our name was changed to "SAMHI Hotels Limited" and a fresh certificate of incorporation dated August 16, 2019 was issued by the Registrar of Companies, National Capital Territory of Delhi and Haryana. For details of change in name and registered office of our Company, see "*History and Certain Corporate Matters*" on page 225.

Registration Number: 211816

Corporate Identity Number: U55101DL2010PLC211816

Registered Office

Caspia Hotels Delhi, District Centre Crossing Opposite Galaxy Toyota, Outer Ring Road Haider Pur, Shalimar Bagh Delhi 110 088, India

Corporate Office

14th Floor, Building 10C Cyber City, Phase II Gurugram 122 002 Haryana, India **Telephone**: +91 124 491 0100 Website: www.samhi.co.in

Address of the Registrar of Companies

Our Company is registered with the RoC, located at the following address:

Registrar of Companies, Delhi and Haryana 4t^h Floor, IFCI Tower 61, Nehru Place New Delhi 110 019, India **Telephone**: +91 11 2623 5703

Board of Directors

The following table sets out details regarding our Board as on the date of this Red Herring Prospectus:

Name and Designation	DIN	Address
Ashish Jakhanwala	03304345	C-4/4038, Vasant Kunj, New Delhi 110 070, India
<i>Designation:</i> Chairman, Managing Director and Chief Executive Officer		
Manav Thadani	00534993	411, The Aralias, DLF Golf Links, DLF Golf Course Phase 5,
Designation: Non-executive Director		Gurgaon, Haryana 122 009, India
Ajish Abraham Jacob	08525069	Flat No. 46, 12th Floor, Block 12, Building 246112, Nasser Al
Designation: Non-executive Director		Bader Avenue 10, Salmiya, Kuwait
Michael Peter Schulhof	01884261	136 Egypt Lane, East Hampton, New York, United States of
Designation: Non-executive Director		America, 11937
Aditya Jain	00835144	63, Radhey Mohan Drive, Gadalpur Bund Road, Fatehpur Beri,
Designation: Independent Director		South Delhi, Delhi 110 074, India
Archana Capoor	01204170	Ratan Capoor, S-86, 3rd Floor, Panchsheel Park, South Delhi,
Designation: Independent Director		Delhi 110 017, India
Krishan Dhawan	00082729	A1/1601, The World Spa East, Sector - 30/41, Gurugram,
Designation: Independent Director		Haryana 122 001, India
Michael Holland	02835141	1 Pine Close, Maids Moreton, Buckingham, Bucks, MK18 1HQ

Name and Designation	DIN	Address
Designation: Independent Director		

For brief profiles and further details in respect of our Directors, see "Our Management" on page 247.

Company Secretary and Compliance Officer

Sanjay Jain is our Company Secretary and Compliance Officer. His contact details are as follows:

Sanjay Jain 14th floor, Building 10C Cyber City, Phase II Gurugram 122 002 Haryana, India Telephone: +91 124 491 0100 E-mail: compliance@samhi.co.in

Investors can contact the Company Secretary and Compliance Officer, the BRLMs or the Registrar to the Offer in case of any pre-Offer or post-Offer related problems such as non-receipt of letters of Allotment, non-credit of Allotted Equity Shares in the respective beneficiary account, non-receipt of refund orders or non-receipt of funds by electronic mode, etc.

All grievances, other than of Anchor Investors may be addressed to the Registrar to the Offer with a copy to the relevant Designated Intermediary with whom the Bid-cum Application Form was submitted, giving full details such as name of the sole or First Bidder, Bid cum Application Form number, Bidder's DP ID, Client ID, PAN, address of Bidder, number of Equity Shares applied for, ASBA Account number in which the amount equivalent to the Bid Amount was blocked or the UPI ID (for UPI Bidders who make the payment of Bid Amount through the UPI Mechanism), date of Bid cum Application Form and the name and address of the relevant Designated Intermediary where the Bid was submitted. Further, the Bidder shall enclose the Acknowledgment Slip or the application number from the Designated Intermediary in addition to the documents or information mentioned hereinabove. All grievances relating to Bids submitted through Registered Brokers may be addressed to the Stock Exchanges with a copy to the Registrar to the Offer.

All grievances of the Anchor Investors may be addressed to the Registrar to the Offer, giving full details such as the name of the sole or First Bidder, Bid cum Application Form number, Bidders' DP ID, Client ID, PAN, date of the Bid cum Application Form, address of the Bidder, number of the Equity Shares applied for, Bid Amount paid on submission of the Bid cum Application Form and the name and address of the BRLMs where the Bid cum Application Form was submitted by the Anchor Investor.

Book Running Lead Managers

JM Financial Limited

7th Floor, Cnergy, Appasaheb Marathe Marg Prabhadevi, Mumbai 400 025 Maharashtra, India Telephone: + 91 22 6630 3030 **E-mail**: samhi.hotels@jmfl.com **Investor Grievance E-mail**: grievance.ibd@jmfl.com **Website**: www.jmfl.com **Contact person**: Prachee Dhuree **SEBI Registration**: INM000010361

Kotak Mahindra Capital Company Limited

1st Floor, 27 BKC, Plot No. C-27 "G" Block, Bandra Kurla Complex Bandra (East), Mumbai 400 051 Maharashtra, India **Telephone**: +91 22 4336 0000 **E-mail**: samhi.ipo@kotak.com **Investor Grievance E-mail**: kmccredressal@kotak.com

Statement of inter se allocation of responsibilities among the Book Running Lead Managers

The responsibilities and co-ordination by the BRLMs for various activities in this Offer are as follows:

Sr. No.	Activity	Responsibility	Co-ordination
1.	Capital structuring with the relative components and formalities such	JM, Kotak	JM
	as composition of debt and equity, type of instruments, positioning		
	strategy and due diligence of the Company including its		
	operations/management/ business plans/legal etc. Drafting, design and		
	finalizing of the draft red herring prospectus, red herring prospectus		
	and prospectus and of statutory / newspaper advertisements including		
	a memorandum containing salient features of the prospectus. The		
	BRLMs shall ensure compliance with SEBI ICDR Regulations and		
	stipulated requirements and completion of prescribed formalities with		
	the stock exchanges, RoC and SEBI and RoC filings and follow up and		
	coordination till final approval from all regulatory authorities.		
2.	Drafting and approval of statutory advertisements	JM, Kotak	JM
3.	Drafting and approval of all publicity material other than statutory	JM, Kotak	Kotak
	advertisement as mentioned above including corporate advertising,		
	brochure, application form, abridged prospectus, etc. and filing of		
	media compliance report.		
4.	Appointment of intermediaries – Bankers to the Offer, Registrar to the	JM, Kotak	Kotak
	Offer, advertising agency, printers to the Offer including co-ordination	oni, notan	Hotan
	for		
	agreements.	IM 17 - 4-1-	V - 4 - 1-
5.	Preparation of road show marketing presentation and frequently asked	JM, Kotak	Kotak
	questions		
6.	International Institutional marketing of the Offer, which will cover,	JM, Kotak	JM
	inter alia:		
	Institutional marketing strategy;		
	Finalizing the list and division of international investors for one-to-one		
	meetings; and		
	Finalizing international road show and investor meeting schedule		
7.	Domestic Institutional marketing of the Offer, which will cover, inter	JM, Kotak	Kotak
,.	alia:	,	
	Institutional marketing strategy;		
	Finalizing the list and division of domestic investors for one-to-one		
	meetings; and		
	Finalizing domestic road show and investor meeting schedule		
8.	Retail marketing of the Offer, which will cover, inter alia:	JM, Kotak	JM
	Finalising media, marketing, public relations strategy and publicity		
	budget including list of frequently asked questions at retail road shows		
	Finalising collection centres		
	Finalising application form		
	Finalising centres for holding conferences for brokers etc.		
	Follow - up on distribution of publicity; and		
	Issue material including form, RHP / Prospectus and deciding on the		
	quantum of the Issue material		
0		IM <i>V</i> - 4 1	IZ - 4 1
9.	Non-Institutional marketing of the Offer, which will cover, inter alia:	JM, Kotak	Kotak
	Finalising media, marketing and public relations strategy; and		
	Formulating strategies for marketing to Non - Institutional Investors.		
10.	Managing the book and finalization of pricing in consultation with the	JM, Kotak	JM
	Company.		
11.	Coordination with Stock Exchanges for anchor intimation, book	JM, Kotak	Kotak
11.	building software, bidding terminals and mock trading, payment of 1%	5101, IXUIAK	INUTAK
10	security deposit to the designated stock exchange.	D(F' '1	17 . 1
12.	Post bidding activities including management of escrow accounts,	JM Financial,	Kotak
	coordinate non-institutional allocation, coordination with registrar,	Kotak	
	SCSBs and Bank to the Offer, intimation of allocation and dispatch of		
	refund to bidders, etc.		

Sr. No.	Activity	Responsibility	Co-ordination
	Post-Offer activities, which shall involve essential follow-up steps		
	including allocation to Anchor Investors, follow-up with Bankers to		
	the Offer and SCSBs to get quick estimates of collection and advising		
	the issuer about the closure of the Offer, based on correct figures,		
	finalisation of the basis of allotment or weeding out of multiple		
	applications, , listing of instruments, dispatch of certificates or demat		
	credit and refunds and coordination with various agencies connected		
	with the post-issue activity such as registrar to the Offer, Bankers to		
	the Offer, SCSBs including responsibility for underwriting		
	arrangements, as applicable.		
	Payment of the applicable securities transaction tax ("STT") on sale		
	of unlisted equity shares by the Selling Shareholder under the Offer for		
	Sale to the Government		
	Co-ordination with SEBI and Stock Exchanges for Refund of 1%		
	Security Deposit and Submission of all post Offer reports including		
	the Initial and final Post Offer report to SEBI.		

Syndicate Members

Kotak Securities Limited

4th Floor, 12BKC, G Block, Bandra Kurla Complex, Bandra (East), Mumbai 400 051 Maharashtra, India **Telephone**: +91 22 62185410 **E-mail:** umesh.gupta@kotak.com **Website**: www.kotak.com **Website**: www.kotak.com **Contact Person**: Umesh Gupta **SEBI Registration Number**: INRZ000200137

JM Financial Services Limited

Ground Floor, 2,3&4, Kamanwala Chambers, Sir P.M. Road, Fort, Mumbai 400 001 Maharashtra, India **Telephone**: +91 22 6136 3400 **E-mail:** tn.kumar@jmfl.com / sona.verghese@jmfl.com **Website**: www.jmfinancialservices.in **Contact Person**: T N Kumar / Sona Verghese **SEBI Registration Number**: INZ000195834

Legal Counsel to the Company as to Indian Law

Shardul Amarchand Mangaldas & Co

Amarchand Towers 216, Okhla Industrial Estate Phase III New Delhi 110 020 India **Telephone**: +91 11 4159 0700

Registrar to the Offer

KFin Technologies Limited

(formerly known as KFin Technologies Private Limited) Selenium, Tower-B Plot No - 31 & 32, Financial District Nanakramguda, Serilingampally Hyderabad, Rangareddi 500 032 Telangana, India **Telephone**: +91 40 6716 2222 **E-mail:** samhihotels.ipo@kfintech.com **Website**: www.kfintech.com Investor Grievance E-mail: einward.ris@kfintech.com Contact Person: M Murali Krishna SEBI Registration No.: INR000000221

Bankers to the Offer

Escrow Bank and Refund Bank

Kotak Mahindra Bank Limited

Kotak Infiniti, 6th Floor, Building No. 21 Infinity Park, Off Western Express Highway General AK Vaidya Marg, Malad (East.) Mumbai – 400 097, Maharashtra, India **Telephone**: 022-6605 6588 **E-mail:** cmsipo@kotak.com **Website**: www.kotak.com **Website**: www.kotak.com

Public Offer Account Bank

HDFC Bank Limited

FIG- OPS Department- Lodha
I Think Techno Campus O-3 Level
Next to Kanjurmarg Railway Station
Kanjurmarg (East) Mumbai – 400 042 Maharashtra, India
Telephone: +91 22 3075 2927/28/2914
E-mail: siddharth.jadhav@hdfcbank.com/ eric.bacha@hdfcbank.com/ tushar.gavankar@hdfc.com/ sachin.gawade@hdfcbank.com
Website: www.hdfcbank.com
Website: www.hdfcbank.com
Contact Person: Siddharth Jadhav/ Eric Bacha/ Tushar Gavankar/ Sachin Gawade

Sponsor Bank(s)

Kotak Mahindra Bank Limited

Kotak Infiniti, 6th Floor, Building No. 21 Infinity Park, Off Western Express Highway General AK Vaidya Marg, Malad (East.) Mumbai – 400 097, Maharashtra, India **Telephone**: 022-6605 6588 **E-mail:** cmsipo@kotak.com **Website**: www.kotak.com **Website**: www.kotak.com

HDFC Bank Limited

FIG- OPS Department- Lodha
I Think Techno Campus O-3 Level
Next to Kanjurmarg Railway Station
Kanjurmarg (East) Mumbai – 400 042 Maharashtra, India
Telephone: +91 22 3075 2927/28/2914
E-mail: siddharth.jadhav@hdfcbank.com/ eric.bacha@hdfcbank.com/ tushar.gavankar@hdfc.com/ sachin.gawade@hdfcbank.com
Website: www.hdfcbank.com
Website: www.hdfcbank.com
Contact Person: Siddharth Jadhav/ Eric Bacha/ Tushar Gavankar/ Sachin Gawade

Self Certified Syndicate Banks

ThelistofSCSBsisavailableathttps://www.sebi.gov.in/sebiweb/other/OtherAction.do?doRecognisedFpi=yes&intmId=34onthewebsiteofSEBI, or at such other website as may be prescribed by SEBI from time to time. A list of the Designated SCSBBranches with which a Bidder (other than an Anchor Investor), not bidding through Syndicate/Sub Syndicate or

through a Registered Broker, RTA or CDP may submit the Bid cum Application Forms is available at https://www.sebi.gov.in/sebiweb/other/OtherAction.do?doRecognisedFpi=yes&intmId=34 on the SEBI website, and at such other websites as may be prescribed by SEBI from time to time.

Self Certified Syndicate Banks ("SCSBs") enabled for Unified Payments Interface ("UPI") Mechanism

In accordance with SEBI Circular No. SEBI/HO/CFD/DIL2/CIR/P/2019/76 dated June 28, 2019, SEBI Circular No. SEBI/HO/CFD/DIL2/CIR/P/2019/85 dated July 26, 2019 and SEBI Circular No. SEBI/HO/CFD/DIL2/CIR/P/2022/45 dated April 5, 2022, UPI Bidders Bidding using the UPI Mechanism may apply through the SCSBs and mobile applications whose names appear on the website of the SEBI (https://www.sebi.gov.in/sebiweb/other/OtherAction.do?doRecognisedFpi=yes&intmId=40) and https://www.sebi.gov.in/sebiweb/other/OtherAction.do?doRecognisedFpi=yes&intmId=43) respectively, and updated from time to time. A list of SCSBs and mobile applications, which are live for applying in public issues using UPI mechanism is provided as 'Annexure A' for the SEBI circular number SEBI/HO/CFD/DIL2/CIR/P/2019/85 dated July 26, 2019.

Syndicate Self Certified Syndicate Banks ("SCSBs") Branches

In relation to Bids (other than Bids by Anchor Investors) submitted to a member of the Syndicate, the list of branches of the SCSBs at the Specified Locations named by the respective SCSBs to receive deposits of Bid cum Application Forms from the members of the Syndicate is available on the website of the SEBI www.sebi.gov.in/sebiweb/other/OtherAction.do?doRecognisedFpi=yes&intmId=35 and updated from time to time or any such other website as may be prescribed by SEBI from time to time. For more information on such branches collecting Bid cum Application Forms from the Syndicate at Specified Locations, see the website of the SEBI www.sebi.gov.in/sebiweb/other/OtherAction.do?doRecognisedFpi=yes&intmId=35 as updated from time to time or any such other website as may be prescribed by SEBI from time to time.

Registered Brokers

Bidders can submit ASBA Forms in the Offer using the stock broker network of the Stock Exchanges, i.e., through the Registered Brokers at the Broker Centres. The list of the Registered Brokers eligible to accept ASBA Forms, including details such as postal address, telephone number and e-mail address, is provided on the websites of the Stock Exchanges at www.bseindia.com and www.nseindia.com, as updated from time to time.

Registrar and Share Transfer Agents

The list of the RTAs eligible to accept ASBA Forms at the Designated RTA Locations, including details such as address, telephone number and e-mail address, is provided on the websites of the Stock Exchanges at www.bseindia.com/Static/Markets/PublicIssues/Rtadp.aspx? and www.nseindia.com/products/content/equities/ipos/asba_procedures.htm respectively, as updated from time to time.

Collecting Depository Participants

The list of the CDPs eligible to accept ASBA Forms at the Designated CDP Locations, including details such as their name and contact details, is provided on the websites of the Stock Exchanges at www.bseindia.com/Static/Markets/PublicIssues/Rtadp.aspx? and www.nseindia.com/products/content/equities/ipos/asba_procedures.htm, respectively, as updated from time to time.

Statutory Auditors of our Company

B S R & Co. LLP, Chartered Accountants

Building No.10, 12th Floor, Tower – C DLF Cyber City, Phase – II Gurugram 122 002, Haryana, India **Telephone**: +91 124 719 1000 **E-mail**: rnayar@bsraffiliates.com **Peer Review No.:** 014196 **Firm Registration No.:** 101248W/W-100022

Changes in auditors

There has been no change in the statutory auditors of the Company during the last three years.

Bankers to our Company

IndusInd Bank Limited

New Tower, Hyatt Regency Complex 7th Floor, Block A, District Centre Bhikaji Cama Place R.K. Puram New Delhi 110 066, India **Telephone**: +91 98730 99875 **Website**: www.indusind.com **Contact person**: Unny Narayanan **E-mail**: unny.narayanan@indusind.com

Grading of the Offer

No credit rating agency registered with SEBI has been appointed for grading of the Offer.

Appraising Entity

None of the objects for which the Net Proceeds will be utilised have been appraised by any agency.

Monitoring Agency

Our Company has appointed CARE Ratings Limited as the monitoring agency to monitor utilization of the Net Proceeds, in accordance with Regulation 41 of the SEBI ICDR Regulations.

Expert to the Offer

Except as stated below, our Company has not obtained any expert opinions:

Our Company has received consent letter dated September 5, 2023 from our Statutory Auditors namely, B S R & Co. LLP, Chartered Accountants to include their name as required under Section 26(5) of the Companies Act 2013 read with SEBI ICDR Regulations in this Red Herring Prospectus as an "expert" as defined under Section 2(38) of the Companies Act 2013 to the extent and in their capacity as a Statutory Auditor and in respect of (i) the examination report dated September 1, 2023 on our Restated Consolidated Financial Information; and (ii) their report dated September 5, 2023 on the statement of possible special tax benefits in this Red Herring Prospectus and such consent has not been withdrawn as on the date of this Red Herring Prospectus. However, the term "expert" shall not be construed to mean an "expert" as defined under the U.S. Securities Act."; and (iii) their report dated September 1, 2023 on the Pro Forma Condensed Financial Information.

Additionally, our Company has also received, (i) a consent dated September 5, 2023 from Nangia & Co LLP, Chartered Accountants; and (ii) a consent dated March 31, 2023 from Lodha & Co, Chartered Accountants to include their respective names in this Red Herring Prospectus as required under the Companies Act 2013 and as an "expert" as defined under Section 2(38) read with Section 26(5) of the Companies Act 2013.

Credit Rating

As the Offer is of Equity Shares, credit rating is not required.

Debenture Trustees

As the Offer is of Equity Shares, the appointment of debenture trustees is not required.

Green Shoe Option

No green shoe option is contemplated under the Offer.

Filing of the Offer Documents

A copy of the Draft Red Herring Prospectus was uploaded on the SEBI intermediary portal at https://siportal.sebi.gov.in as specified in Regulation 25(8) of the SEBI ICDR Regulations and the SEBI circular no. SEBI/HO/CFD/DIL1/CIR/P/2018/011 dated January 19, 2018. It was also filed with the Securities and Exchange Board of India at:

Securities and Exchange Board of India

Corporation Finance Department Division of Issues and Listing SEBI Bhavan, Plot No. C4 A, 'G' Block Bandra Kurla Complex, Bandra (E) Mumbai 400 051, Maharashtra, India

A copy of this Red Herring Prospectus, along with the material contracts and documents required to be filed under Section 32 of the Companies Act, 2013 has been filed with the RoC at its office and a copy of the Prospectus to be filed under Section 26 of the Companies Act, 2013 would be filed with the RoC at its office and through the electronic portal at http://www.mca.gov.in/mcafoportal/loginvalidateuser.do. For details of the address, see "-*Address of the RoC*" on page 92.

Book Building Process

Book building, in the context of the Offer, refers to the process of collection of Bids from investors on the basis of the Red Herring Prospectus and the Bid cum Application Forms within the Price Band. The Price Band will be decided by our Company, Blue Chandra and GSA, in consultation with the BRLMs, and advertised in all editions of Financial Express (a widely circulated English national daily newspaper) and all editions of Jansatta (a widely circulated Hindi national daily newspaper, Hindi also being the regional language of New Delhi where our Registered Office is located), at least two Working Days prior to the Bid/ Offer Opening Date and shall be made available to the Stock Exchanges for the purposes of uploading on their respective websites. Pursuant to the Book Building Process, the Offer Price shall be determined by our Company, Blue Chandra and GSA, in consultation with the BRLMs after the Bid/Offer Closing Date.

All Bidders (other than Anchor Investors) can participate in this Offer only through the ASBA process. Anchor Investors are not permitted to participate in the Offer through the ASBA process. In addition to this, the UPI Bidders may participate through the ASBA process by either (a) providing the details of their respective ASBA Account in which the corresponding Bid Amount will be blocked by the SCSBs; or (b) through the UPI Mechanism.

In terms of the SEBI ICDR Regulations, QIBs and Non-Institutional Investors are not permitted to withdraw their Bid(s) or lower the size of their Bid(s) (in terms of quantity of Equity Shares or the Bid Amount) at any stage. Retail Individual Investors can revise their Bid(s) during the Bid/ Offer Period and withdraw their Bid(s) until the Bid/ Offer Closing Date. Anchor Investors are not allowed to revise or withdraw their Bids after the Anchor Investor Bidding Date. Allocation to all categories, other than Anchor Investors, Non-Institutional Investors and Retail Individual Investors, shall be made on a proportionate basis, subject to valid Bids received at or above the Offer Price. One-third of the Non-Institutional Portion shall be reserved for Bidders with an application size of more than ₹1,000,000 and up to ₹1,000,000, two-thirds of the Non-Institutional Portion in either of such sub-categories may be allocated to Bidders in the other sub-category of Non-Institutional Investors. The allocation of Equity Shares to each Non-Institutional Investors hall not be less than the minimum application size, subject to the availability of Equity Shares in the Non-Institutional Portion, and the remaining Equity Shares, if any, shall be allocated on a proportionate basis. For further details on method and process of Bidding, see "Offer Structure" and "Offer Procedure" on pages 516 and 519, respectively.

The Book Building Process and Bidding Process is subject to change, from time to time. Bidders are advised to make their own judgment about an investment through this process prior to submitting a Bid.

Each Bidder by submitting a Bid in the Offer, will be deemed to have acknowledged the above restrictions and the terms of the Offer.

Bidders should note the Offer is also subject to obtaining (i) final listing and trading approvals of the Stock Exchanges, which our Company shall apply for after Allotment; and (ii) the final approval of the RoC after the Prospectus is filed with the RoC.

Underwriting Agreement

After the determination of the Offer Price and allocation of Equity Shares but prior to the filing of the Prospectus with the RoC, our Company and the Selling Shareholders intend to enter into an Underwriting Agreement with the Underwriters for the Equity Shares proposed to be offered through the Offer. The extent of underwriting obligations and the Bids to be underwritten by each BRLM shall be as per the Underwriting Agreement. Pursuant to the terms of the Underwriting Agreement, the obligations of the Underwriters will be several and will be subject to certain conditions to closing, as specified therein.

The Underwriting Agreement is dated $[\bullet]$. The Underwriters have indicated their intention to underwrite the following number of Equity Shares:

(This portion has been intentionally left blank and will be filled in before filing of the Prospectus with the RoC.)

Name, address, telephone number and e-mail address of the Underwriters	Indicative Number of Equity Shares to be Underwritten	Amount Underwritten (₹ in million)
[•]	[•]	[•]
[•]	[•]	[•]

The abovementioned amounts are provided for indicative purposes only and will be finalised after the pricing and actual allocation and subject to the provisions of Regulation 40(2) of the SEBI ICDR Regulations.

In the opinion of our Board of Directors (based on representations made to our Company by the Underwriters), the resources of the Underwriters are sufficient to enable them to discharge their respective underwriting obligations in full. The Underwriters are registered with the SEBI under Section 12(1) of the SEBI Act or registered as brokers with the Stock Exchange(s).

Allocation among the Underwriters may not necessarily be in proportion to their underwriting commitments set forth in the table above. Notwithstanding the above table, the Underwriters shall be severally responsible for ensuring payment with respect to Equity Shares allocated to investors procured by them in accordance with the Underwriting Agreement.

The Underwriting Agreement has not been executed as on the date of this Red Herring Prospectus and will be executed after determination of the Offer Price and allocation of Equity Shares, but prior to the filing of the Prospectus with the RoC.

CAPITAL STRUCTURE

The share capital of our Company, as of the date of this Red Herring Prospectus, is set forth below.

	Particulars	Aggregate nominal value (in ₹)	Aggregate value at Offer Price [*] (in ₹)
A)	AUTHORIZED SHARE CAPITAL ⁽¹⁾		
	250,000,000 Equity Shares of face value of ₹ 1 each	250,000,000	-
B)	ISSUED, SUBSCRIBED AND PAID-UP SHARE CAPITAL BEFORE TH	E OFFER	
	122,797,231 Equity Shares of face value of ₹ 1 each	122,797,231	[•]
C)	PRESENT OFFER		
	Offer of [●] Equity Shares of face value of ₹ 1 each aggregating		
	to ₹ [•] million		
	Comprising:		
	Fresh Issue of [●] Equity Shares aggregating up to ₹ 12,000 million	[•]	[•]
	Offer for Sale of up to 13,500,000 Equity Shares aggregating to ₹ [•] million ⁽³⁾	[•]	[•]
D)	ISSUED, SUBSCRIBED AND PAID-UP SHARE CAPITAL AFTER THE	OFFER	
	[•] Equity Shares	[•]	[•]
E)	SECURITIES PREMIUM ACCOUNT		
	Prior to the Offer (as on date of this Red Herring Prospectus)		21,557,611,738.42
	After the Offer		[•]
* To	be included upon finalisation of the Offer Price.		

 (1) For details in relation to changes in the authorized share capital of our Company, see "History and Certain Corporate Matters – Amendments to our Memorandum of Association" on page 225.
 (2) The Offer has been authorized by our Board pursuant to its resolution dated March 9, 2023 and by a resolution of our Shareholders

(2) The Offer has been authorized by our Board pursuant to its resolution dated March 9, 2023 and by a resolution of our Shareholders adopted at the meeting held on March 11, 2023. Further, our IPO Committee has taken on record the approval for the Offer for Sale by each of the Selling Shareholders pursuant to its resolution dated September 3, 2023.

each of the Selling Shareholders pursuant to its resolution dated September 3, 2023.
 (3) Each of the Selling Shareholders have severally and not jointly confirmed its participation in the Offer for Sale and have authorized the sale of its respective portion of the Offered Shares in the Offer for Sale. For details see "The Offer" and "Other Regulatory and Statutory Disclosures" on pages 79 and 499, respectively.

Notes to Capital Structure

1. Share Capital History of our Company

(a) History of equity share capital of our Company

The following table sets forth the history of the equity share capital of our Company.

Date of allotment	Names of allottee	Reason / nature of allotment	No. of equity shares allotted	Face value per equit y share (₹)	Offer price per equity share (₹)	Nature of considerati on
December 28, 2010	100,000 equity shares each to Ashish Jakhanwala and Manav Thadani	Initial subscription to the Memorandu m of Association	200,000	10	10.00	Cash
October 10, 2011	GTI Samhi Pte. Limited	Further issue	18,184	10	970.00	Cash
October 20, 2011	957,747 equity shares to Blue Chandra Pte. Ltd., 597,873 equity shares to GTI Samhi Pte. Limited	Further issue	1,565,859	10	970.00	Cash

Date of allotment	Names of allottee	Reason / nature of allotment	No. of equity shares allotted	Face value per equit y share (₹)	Offer price per equity share (₹)	Nature of considerati on
	and 10,239 equity shares to Shree Naman Developers Private Limited					
March 2, 2012	618,553 equity shares to Blue Chandra Pte. Ltd. and 4,024 equity shares to Shree Naman Developers Private Limited	Further issue	622,577	10	970.00	Cash
June 1, 2012	480,053 equity shares to Blue Chandra Pte. Ltd., 69,394 equity shares to GTI Samhi Pte. Limited and 3,574 equity shares to Shree Naman Developers Private Limited	Further issue	553,021	10	970.00	Cash
October 30, 2012	629,798 equity shares to Blue Chandra Pte. Ltd., 209,933 equity shares to GTI Samhi Pte. Limited and 5,463 equity shares to Shree Naman Developers Private Limited	Further issue	845,194	10	1,370.00	Cash
June 27, 2013	38,172 equity shares to Ray Ltd. and 19,086 equity shares to Thadani Hospitality LLP	Further issue	57,258	10	1,100.00	Cash
	212,907 equity shares to Blue Chandra Pte.	Further issue	285,723	10	1,370.00	Cash

Date of allotment	Names of allottee	Reason / nature of allotment	No. of equity shares allotted	Face value per equit y share (₹)	Offer price per equity share (₹)	Nature of considerati on
	Ltd., 70,969 equity shares to GTI Capital Alpha Pvt Ltd and 1,847 equity shares to Shree Naman Developers Private Limited					
September 12, 2013	100,941 equity shares to Blue Chandra Pte. Ltd., 33,647 equity shares to GTI Capital Alpha Pvt Ltd and 876 equity shares to Shree Naman Developers Private Limited	Further issue	135,464	10	7,426.00	Cash
	1,828 equity shares to Ray Ltd. and 914 equity shares to Thadani Hospitality LLP	Further issue	2,742	10	5,467.00	Cash
December 11, 2015	1 equity share to GTI Capital Alpha Pvt Ltd on conversion of 390,000 of 0.001% unsecured cumulative series 1 fully, compulsorily and mandatorily convertible debentures of ₹ 10 each	Conversion of 0.001% unsecured cumulative series 1 fully, compulsoril y and mandatorily convertible debentures into an equity share	1	10	3,900,00 0 ⁽¹⁾	Cash ⁽²⁾
December 18, 2015	764,115 equity shares to Blue Chandra Pte. Ltd., 269,987 equity shares to GTI Capital Alpha Pvt Ltd, 17,829 equity shares to Ashish Jakhanwala,	Rights issue	1,091,670	10	1,154.19 2	Cash

Date of allotment	Names of allottee	Reason / nature of allotment	No. of equity shares allotted	Face value per equit y share (₹)	Offer price per equity share (₹)	Nature of considerati on
	17,829 equity shares to Manav Thadani, 10,188 equity shares to Ray Ltd., 6,628 equity shares to Shree Naman Developers Private Limited and 5,094 equity shares to Thadani Hospitality LLP					
December 23, 2015	Goldman Sachs Investments Holdings (Asia) Limited	Private placement	2,111,976	10	2,088.09	Cash
Pursuant to shareholders' resolution date was split in 10 equity shares of ₹1 each,	d August 2, 2019 therefore an aggre 74,896,690 equity	egate of 7,489,60	59 equity share	any of fa es of ₹10	each were	₹10 each split into
September 21, 2019	447,515 Equity Shares to GTI Capital Alpha Pvt Ltd, 903,932 Equity Shares to Goldman Sachs Investments Holdings (Asia) Limited, 5,990 Equity Shares to Shree Naman Developers Private Limited, 4,604 Equity Shares to Thadani Hospitality LLP and 11,973* Equity Shares to Amit Jain	Rights issue	1,374,014	1	208.81	Cash
February 27, 2023	8,202,419 Equity Shares to Sarvara Investment	Private placement ⁽³⁾	8,202,419	1	184.85	Other than cash
March 7, 2023	Fund I 102,014	Conversion	861,427	1	130.22	Cash

Date of allotment	Names of allottee	Reason / nature of allotment	No. of equity shares allotted	Face value per equit y share (₹)	Offer price per equity share (₹)	Nature of considerati on
	to Arti Jakhanwala, 412,059 Equity Shares to Anju Awtaney, 28,201 Equity Shares to Amit Jain and 319,153 Equity Shares to Thadani Ventures LLP	optionally convertible debentures issued to Anju Awtaney, 100 optionally convertible debentures issued to Arti Jakhanwala, 25 optionally convertible debentures issued to Amit Jain and 285 optionally convertible debentures issued to Amit Jain and 285 optionally convertible debentures issued to Thadani Ventures LLP into Equity Shares				
August 10, 2023	33,143,887 Equity Shares to ACIC Mauritius 1 and 4,318,793 Equity Shares to ACIC Mauritius 2	Pursuant to the ACIC Acquisition, 33,143,887 Equity Shares were issued to ACIC Mauritius 1 and 4,318,793 Equity Shares were issued to ACIC Mauritius 2, by our Company by way of a private placement, as consideratio n for the securities of the ACIC SPVs sold to our Company by Asiya Capital	37,462,680	1	238.15	Other than cash

Date of allotment		nes of ottee	Reason / nature of allotment	No. of equity shares allotted	Face value per equit y share (₹)	Offer price per equity share (₹)	Nature of considerati on
August 31, 2023	1 Share	Equity to IFC	Conversion of FCCDs	1	1	238.15	Other than cash

⁽¹⁾In the return of allotment filed with the RoC in Form PAS-3 in respect of this issuance, the premium amount was inadvertently and erroneously stated as Nil.

⁽²⁾Paid at the time of subscription to the 0.001% unsecured cumulative series 1 fully compulsorily and mandatorily convertible debentures

of \gtrless 10 each. ⁽³⁾Pursuant to the Debenture Trust Deed dated October 22, 2022 ("**DTD 1**") entered into between our Company, Barque, Paulmech Hospitality Private Limited and Vistra ITCL Limited and the the Debenture Trust Deed dated January 19, 2022 ("DTD 2") entered into between our Company, SAMHI JV and Vistra ITCL Limited, Barque and SAMHI JV had issued 2,850 and 4,100 unlisted, secured, redeemable, non-convertible debentures of a face value of \gtrless 1,000,000 each, respectively to Sarvara Investment Fund I and under the terms of DTD 1 and DTD 2, Sarvara Investment Fund I was entitled to convert a portion of the accrued interest on the said debentures into equity shares of the Company ("Convertible PIK") in accordance with the share allotment agreement dated October 22, 2021 and January 19, 2022 ("Allotment Agreements") entered into between our Company, Barque and Vistra ITCL Limited and our Company, SAMHI JV and Vistra ITCL Limited, respectively. Subsequently, this allotment was made pursuant to the exercise of the Convertible PIK in accordance with Allotment Agreements.

* 11,973 Equity Shares were allotted to Amit Jain pursuant to renunciation of a part of its rights entitlement by GTI Capital Alpha Pvt Ltd. Notes:

- Blue Chandra is an affiliate company of Equity International, LLC ("EI"), a private equity firm that invests in real estate companies (i) outside the United States, with a particular focus on emerging markets. Blue Chandra was incorporated on August 5, 2011 in Singapore and was set out as Et's Pan-Asian investment company to capitalize on long-term real estate related investment opportunities for EI's fifth investment fund (EI Fund V). Our Company is the sole investment made by Blue Chandra.
- GTI was incorporated on June 20, 2012 and is currently engaged in the business of Investment Holding. The corporate (ii) identification number of GTI is 110573 C1/GBL. GTI's registered office is situated at Apex House, Bank Street, TwentyEight, Cybercity, Ebene 72201, Republic of Mauritius. While the initial investment in the equity shares of our Company was by GTI Samhi Pte. Limited in October 2011, GTI Samhi Pte. Limited subsequently transferred its shareholding in our Company to GTI Capital Alpha Pvt Ltd, our current shareholder.

Conversion of outstanding FCCDs

In accordance with the terms of the subscription agreement to the FCCDs dated August 12, 2014 and the SHA, the FCCDs are compulsorily convertible into Equity Shares based on the conversion formula agreed under the terms and conditions of the FCCDs, which is based on certain factors, including among others, the estimated price band for the Offer, at the time of conversion of the FCCDs. As agreed between the Company and IFC under the subscription agreement dated August 12, 2014 and the SHA, an aggregate of 1,260,000 FCCDs held by IFC have been converted, subject to certain conditions, into one Equity Share in aggregate, on August 31, 2023, in accordance with Regulation 5(2) of the SEBI ICDR Regulations. Further, all of the accrued interest (together with any default interest) on the FCCDs amounting to ₹ 1,474.56 million shall be paid by the Company to IFC out of the proceeds of the Fresh Issue. See "Objects of the Offer - Details of the Objects" on page 118.

ACIC Acquisition

Our Company, the ACIC SPVs and Asiya Capital executed a share subscription and purchase agreement dated March 30, 2023, pursuant to which our Company has, as consideration for securities of the ACIC SPVs held by Asiya Capital transferred to our Company on August 10, 2023, issued 37,462,680 Equity Shares to Asiya Capital, on August 10, 2023. For details, see "History and Certain Corporate Matters - Details regarding material acquisitions or divestments of business/undertakings, mergers, amalgamation, any revaluation of assets, etc. - Acquisition of the ACIC SPVs" on page 230.

(b) Equity shares issued for consideration other than cash

Except as disclosed below, our Company has not issued any equity shares for consideration other than cash since its incorporation.

Date o allotme		Names of allottee	Reason/nature of allotment	No. of equity shares allotted	Face value per equity share (₹)	Offer price per equity share (₹)	Nature of consideration
February 2023	27,	8,202,419 Equity Shares to Sarvara Investment Fund I	Private placement ⁽¹⁾	8,202,419	1	184.85	Other than cash
August 2023	10,	33,143,887 Equity Shares to ACIC Mauritius 1 and 4,318,793 equity shares to ACIC Mauritius 2	Pursuant to the ACIC Acquisition, 33,143,887 Equity Shares were issued to ACIC Mauritius 1 and 4,318,793 Equity Shares were issued to ACIC Mauritius 2, by our Company by way of a private placement, as consideration for the securities of the ACIC SPVs sold to our Company by Asiya Capital	37,462,680	1	238.15	Other than cash
August 2023	31,	1 Equity Share to IFC	Conversion of FCCDs	1	1	238.15	Other than cash

(1) Allotment pursuant to the share allotment agreement dated October 22, 2021 entered into between our Company, Barque and Vistra ITCL Limited and share allotment agreement dated January 19, 2022 entered into between our Company, SAMHI JV and Vistra ITCL Limited.

2. Issue of Equity Shares below the Offer Price in the last one year

Except as disclosed below, our Company has not issued any Equity Shares which may be below the Offer Price in the last one year immediately preceding the date of this Red Herring Prospectus:

Date of allotment	Names of allottee	Reason/nature of allotment	No. of equity shares allotted	Face value per equity share (₹)	Offer price per equity share (₹)	Nature of consideration
February 27, 2023	8,202,419 Equity Shares to Sarvara Investment Fund I	Private placement ⁽¹⁾	8,202,419	1	184.85	Other than cash
March 7, 2023	102,014 Equity Shares to Arti Jakhanwala, 412,059 Equity Shares to Anju Awtaney, 28,201 Equity Shares to Amit Jain and 319,153 Equity Shares to Thadani Ventures LLP	optionally convertible debentures issued	861,427	1	130.22	Cash

Date of allotment		Names of allottee	Reason/nature of allotment	No. of equity shares allotted	Face value per equity share (₹)	Offer price per equity share (₹)	Nature of consideratior
			LLP into Equity Shares				
August 2023	10,	33,143,887 Equity Shares to ACIC Mauritius 1 and 4,318,793 equity shares to ACIC Mauritius 2	Pursuant to the ACIC Acquisition, 33,143,887 Equity Shares were issued to ACIC Mauritius 1 and 4,318,793 Equity Shares were issued to ACIC Mauritius 2, by our Company by way of a private placement, as consideration for the securities of the ACIC SPVs sold to our Company by Asiya Capital	37,462,680	1	238.15	Other than cash
August 2023	31,	1 Equity Share to IFC	Conversion of FCCDs	1	1	238.15	Other than cash

⁽¹⁾ Allotment pursuant to the share allotment agreement dated October 22, 2021 entered into between our Company, Barque and Vistra ITCL Limited and share allotment agreement dated January 19, 2022 entered into between our Company, SAMHI JV and Vistra ITCL Limited.

3. Equity shares issued out of revaluation reserves

Our Company has not issued any equity shares out of revaluation reserves since its incorporation.

4. Details of lock-in

(a) Details of Equity Shares locked-in for eighteen months

Our Company does not have an identifiable promoter in terms of the SEBI ICDR Regulations and the Companies Act 2013. Accordingly, in terms of Regulation 14(1) of the SEBI ICDR Regulations, there is no requirement of minimum promoter's contribution in this Offer.

Pursuant to a voluntary lock-in by certain shareholders of our Company as set forth below, 15.8% of the post-Offer Equity Share capital of our Company will be locked-in for a period of eighteen months from the date of Allotment of Equity Shares in the Offer:

S. No.	Name of the Shareholder	Post-Offer lock-in (%)
1.	Asiya Capital (i.e. ACIC Mauritius 1 and ACIC Mauritius 2)	8.6%
2.	Blue Chandra Pte. Ltd.	4.0%
3.	GTI Capital Alpha Pvt Ltd and affiliate	1.5%
4.	Others ⁽¹⁾	1.3%
5.	Ashish Jakhanwala	0.4%
	Total	15.8%

(1) Comprises shareholding of Manav Thadani, Anju Awtaney, Arti Jakhanwala, Thadani Ventures LLP, Shree Naman Developers Limited, Thadani Hospitality LLP and Big Blue Ventures (formally known as Inblue Holdings Limited)

Set forth below are the details of the $[\bullet]$ Equity Shares that will be voluntarily locked-in for a period of 18 months from the date of Allotment of Equity Shares in the Offer:

Name of the Shareholder	Date of allotment/a cquisition of Equity Shares	Nature of the allotment/ transaction of Equity Shares	Number of Equity Shares	Face value Per Equity Share (₹)	Issue price/ acquisition price per Equity Share ⁽¹⁾ (₹)	No. of Equity Shares locked- in	Percentag e of the post- Offer paid-up capital on a fully diluted basis (%)	Date up to which the Equity Shares are subject to lock - in
[•]	[•]	[•]	[•]	[•]	[•]	[•]	[•]	[•]
Total						[•]	[•]	[•]

Note: To be updated at the Prospectus stage and subject to finalization of basis of allotment.

(1) All the equity shares were fully paid-up on the respective dates of allotment of such equity shares

(b) Details of Equity Shares locked-in for six months

In terms of Regulation 17 of the SEBI ICDR Regulations, the entire pre-Offer equity share capital will be lockedin for a period of six months from the date of Allotment, other than (a) Equity Shares which are successfully transferred as part of the Offer for Sale; (b) any Equity Shares allotted to employees, whether currently an employee or not, pursuant to the ESOP Scheme prior to the Offer; and (c) any Equity Shares held by a VCF or Category I AIF or Category II AIF or FVCI, as applicable, provided that such Equity Shares shall be locked in for a period of at least six months from the date of purchase by such Shareholders, subject to the provisions of Regulation 8A of the SEBI ICDR Regulations. In accordance with Regulation 8A of the SEBI ICDR Regulations, for Shareholders holding (individually or with persons acting in concert) more than 20% of pre-Offer shareholding of our Company on a fully diluted basis, the provisions of lock-in as specified under Regulation 17 of the SEBI ICDR Regulations shall be applicable, and relaxation from lock-in as provided under Regulation 17(c) of the SEBI ICDR Regulations shall not be applicable.

(c) Lock-in of Equity Shares Allotted to Anchor Investors

50% of the Equity Shares Allotted to Anchor Investors in the Anchor Investor Portion shall be locked in for a period of 90 days from the date of Allotment and the remaining 50% of the Equity Shares Allotted to Anchor Investors in the Anchor Investor Portion shall be locked in for a period of 30 days from the date of Allotment.

(d) Other Requirements in respect of Lock-in

As required under Regulation 20 of the SEBI ICDR Regulations, our Company shall ensure that the details of the Equity Shares locked-in are recorded by the relevant Depository. Any unsubscribed portion of the Offered Shares would also be locked-in in accordance with the SEBI ICDR Regulations.

In terms of Regulation 22 of the SEBI ICDR Regulations, Equity Shares held by our Shareholders prior to the Offer and locked-in for a period of six months may be transferred to any other person holding Equity Shares which are locked in along with the Equity Shares proposed to be transferred, subject to the continuation of the applicable lock-in and the transferee being ineligible to transfer such Equity Shares until expiry of the lock-in period, and compliance with the provisions of the Takeover Regulations.

Our shareholding pattern 5.

Set forth below is the shareholding pattern of our Company as on the date of this Red Herring Prospectus.

Category (I)	Category of the Shareholder (II)	No. of Shareholders (III)	No. of fully paid up equity shares held (IV)	No. of partly paid- up equity shares	No. of shares underlying Depository Receipts (VI)	Total no. Shares held (VII) = (IV)+(V)+ (VI)	Shareholding as a % of total no. of shares (calculated as per	No. of Voting Rights held in each class of securities (IX)		securities (IX)		securities (IX)		No. of shares Underlying Outstanding convertible securities	Shareholding as a % assuming full conversion of convertible securities (as	Loc	iber of ked in es (XII)	sh pled oth encu	aber of aares ged or erwise mbered XIII)	Number of equity shares held in dematerialized form (XIV)
				held (V)			SCRR, 1957) As a % of (A+B+C2) (VIII)	No. of	Voting I	Rights	Total as a % of total voting rights	(including Warrants) (X)	a % of diluted share capital (XI)=(VII)+ (X) as a % of (A+B+C2)	No. (a)	As a % of total shares held (b)	No. (a)	As a % of total shares held (b)			
								Class eg: X	Class eg: Y	Total										
(A)	Promoter & Promoter Group	N.A.	N.A.	N.A.	N.A.	N.A.	N.A.	N.A.	N.A.	N.A.	N.A.	N.A.	N.A.	N.A.	N.A.	N.A.	N.A.	N.A.		
(B)	Public	16	122,797,231	Nil	Nil	122,797,231	100.00	122,797,231	N.A	122,797,231	100.00	1	100.00	N.A.	N.A.	N.A.	N.A.	122,797,231		
(C)	Non-Promoter-Non Public	N.A.	N.A.	N.A.	N.A.	N.A.	N.A.	N.A.	N.A.	N.A.	N.A.	N.A.	N.A.	N.A.	N.A.	N.A.	N.A.	N.A.		
(1)	Shares underlying Custodian/Depository Receipts	-	-	-	-	-	-	-	-	-	-	-	-	-	-	-	-	-		
(2)	Shares held by Employee Trust	-	-	-	-	-	-	-	-	-	-	-	-	-	-	-	-	-		
	Total (A)+(B)+(C)	16	122,797,231	Nil	Nil	122,797,231	100.00	122,797,231	N.A	122,797,231	100.00	1*	100.00	N.A.	N.A.	N.A.	N.A.	122,797,231		

<u>Note</u>: 1. As of the date of this Red Herring Prospectus, our Company does not have any vested options.

6. The BRLMs and their respective associates (as defined under the SEBI Merchant Bankers Regulations) do not hold any Equity Shares as on the date of this Red Herring Prospectus. The BRLMs and their respective affiliates may engage in transactions with and perform services for our Company in the ordinary course of business or may in the future engage in commercial banking and investment banking transactions with our Company for which they may in the future receive customary compensation.

7. Shareholding of our Directors, Key Managerial Personnel and Senior Management in our Company

Except for Ashish Jakhanwala and Manav Thadani who each hold 878,290 Equity Shares, none of our Directors, Key Managerial Personnel or Senior Management hold any Equity Shares in our Company. For stock options held by our Key Managerial Personnel and Senior Management, see "- *Notes to Capital Structure – Employee Stock Option Scheme*" on page 112.

8. Details of shareholding of the major Shareholders of our Company

- (a) As on the date of this Red Herring Prospectus, our Company has 16 Shareholders.
- (b) Set forth below are details of Shareholders holding 1% or more of the paid-up share capital of our Company as on the date of this Red Herring Prospectus.

S. No.	Shareholder	Pr	re-Offer*
		Number of Equity Shares	Percentage of Equity Share capital (%)
1.	Blue Chandra Pte. Ltd.	37,641,140	30.65%
2.	ACIC Mauritius I	33,143,887	26.99%
3.	ACIC Mauritius II	4,318,793	3.52%
4.	Goldman Sachs Investments Holdings (Asia) Limited	22,023,692	17.94%
5.	GTI Capital Alpha Pvt Ltd	13,747,395	11.20%
6.	Sarvara Investment Fund I	8,202,419	6.68%
	Total	119,077,326	96.97%

*As on the date of this Red Herring Prospectus, there are no outstanding vested options pursuant to Employee Stock Option Plan 2023 - I.

(c) Set forth below are details of Shareholders holding 1% or more of the paid-up share capital of our Company as of 10 days prior to the date of this Red Herring Prospectus:

S. No	Shareholder		I	Pre-Offer*	
		Number of Equity Shares	Percentage of Equity Share capital (%)	Number of Equity Shares, including upon conversion of the FCCDs	Percentage of Equity Share capital, including upon conversion of the FCCDs (%)
1.	Blue Chandra Pte. Ltd.	37,641,140	30.65%	37,641,140	30.65%
2.	ACIC Mauritius I	33,143,887	26.99%	33,143,887	26.99%
3.	ACIC Mauritius II	4,318,793	3.52%	4,318,793	3.52%
4.	Goldman Sachs Investments Holdings (Asia) Limited	22,023,692	17.94%	22,023,692	17.94%
5.	GTI Capital Alpha Pvt Ltd	13,747,395	11.20%	13,747,395	11.20%
6.	Sarvara Investment Fund I	8,202,419	6.68%	8,202,419	6.68%
	Total	119,077,326	96.97%	119,077,326	96.97%

*As of 10 days prior to the filing of this Red Herring Prospectus, there were no outstanding vested options pursuant to Employee Stock Option Plan 2023 - I.

(d) Set forth below are details of Shareholders holding 1% or more of the paid-up share capital of our Company as of one year prior to the date of this Red Herring Prospectus:

S.	Shareholder		l	Pre-Offer*	
No.		Number of Equity Shares	Percentage of Equity Share capital (%)	Number of Equity Shares, including upon conversion of the FCCDs	Percentage of Equity Share capital, including upon conversion of the FCCDs (%) ⁽¹⁾
1.	Blue Chandra Pte. Ltd.	37,641,140	49.35%	37,641,140	45.44%
2.	GoldmanSachsInvestmentsHoldings(Asia) Limited	22,023,692	28.88%	22,023,692	26.59%
3.	GTI Capital Alpha Pvt Ltd	13,747,395	18.02%	13,747,395	16.60%
4.	International Finance Corporation	-	-	Up to 6,565,230	7.93%
5.	Ashish Jakhanwala	878,290	1.15%	878,290	1.06%
6.	Manav Thadani	878,290	1.15%	878,290	1.06%
	Total	75,168,807	98.55%	81,734,037	98.67%

* ESOP – 2023 had not been implemented as of one year prior to the date of this Red Herring Prospectus. Accordingly, there were no outstanding vested options pursuant to ESOP – 2023 as of such date. The employee stock options vested under a prior employee stock option plan that was subsequently cancelled pursuant to a Board resolution dated March 9, 2023 and have not been factored in for purposes of the table above.

¹⁾ Assuming conversion of an aggregate of 1,260,000 FCCDs into a maximum of 6,565,230 Equity Shares in aggregate in accordance with Regulation 5(2) of the SEBI ICDR Regulations. As on the date of this RHP, all the outstanding FCCDs have been converted into one Equity Share.

(e) Set forth below are details of Shareholders holding 1% or more of the paid-up share capital of our Company as of two years prior to the date of this Red Herring Prospectus:

S.	Shareholder		Pre	e-Offer*	
No.		Number of Equity Shares	Percentage of Equity Share capital (%)	Number of Equity Shares, including upon conversion of the FCCDs	Percentage of Equity Share capital, including upon conversion of the FCCDs (%) ⁽¹⁾
1.	Blue Chandra Pte. Ltd.	37,641,140	49.35%	37,641,140	45.44%
2.	Goldman Sachs Investments Holdings (Asia) Limited	22,023,692	28.88%	22,023,692	26.59%
3.	GTI Capital Alpha Pvt Ltd	13,747,395	18.02%	13,747,395	16.60%
4.	International Finance Corporation	-	-	Up to 6,565,230	7.93%
5.	Ashish Jakhanwala	878,290	1.15%	878,290	1.06%
6.	Manav Thadani	878,290	1.15%	878,290	1.06%
	Total	75,168,807	98.55%	81,734,037	98.67%

* ESOP - 2023 had not been implemented as of two years prior to the date of this Red Herring Prospectus. Accordingly, there were no outstanding vested options pursuant to ESOP - 2023 as of such date. The employee stock options vested under a prior employee stock option plan that was subsequently cancelled pursuant to a Board resolution dated March 9, 2023 and have not been factored in for purposes of the table above.

¹⁾ Assuming conversion of an aggregate of 1,260,000 FCCDs into a maximum of 6,565,230 Equity Shares in aggregate in accordance with Regulation 5(2) of the SEBI ICDR Regulations. As on the date of this RHP, all the outstanding FCCDs have been converted into one Equity Share.

9. Employee Stock Option Scheme

Our Company has formulated an ESOP scheme, namely, Employee Stock Option Plan 2023 – I (the "ESOP Scheme").

ESOP Scheme

The ESOP Scheme was approved pursuant to a Board resolution dated March 9, 2023 and Shareholders' resolution dated March 11, 2023. The ESOP Scheme is in compliance with the Securities and Exchange Board of India (Share Based Employee Benefits and Sweat Equity) Regulations, 2021. Under the ESOP Scheme, an aggregate of 5,477,860 stock options may be granted to eligible employees, with each option being exercisable to receive one Equity Share.

Under the ESOP Scheme, an aggregate of 5,477,860 stock options have been granted, and no options have vested as on the date of this Red Herring Prospectus. The following table sets forth the particulars of the ESOP Scheme as on the date of this Red Herring Prospectus, as certified by Nangia & Co. LLP, Chartered Accountants, through a certificate dated September 5, 2023:

Particulars		Details	
	- 		April 1, 2023 –
Total options outstanding	From Mar	ch 11, 2023 to March 31, 2023 5,477,860	Date of the RHP 5,477,860
as of the date of the DRHP			
Total options granted		5,477,860	5,477,860
No. of employees to whom options were granted		loyees of the Company: 8 yees of the Subsidiaries: Nil	Employees of the Company: 8 Employees of the Subsidiaries: Nil
Pricing formula		Fixed Price at the time of grant	
Exercise price of options in ₹ (as on the date of grant options)		₹ 1.00	
Vesting Period (from date of grant)*	25% of the options shal the options shall vest u	Period of vesting is four years all vest upon completion of one year fro l vest upon expiry of two year from the pon expiry of three year from the date of shall vest upon expiry of four year from	date of grant, further, 25% of of grant and the balance 25%
Options forfeited/lapsed/cancelle d		Nil	Nil
Variation of terms of options		N.A	N.A
Money realized by exercise of options		N.A.	N.A.
Total number of options outstanding in force		5,477,860	5,477,860
Total options vested in each Fiscal (excluding the options that have been exercised)		Nil	Nil
Options exercised (since implementation of the ESOP scheme)		Nil	Nil
The total number of Equity Shares arising as a result of exercise of granted options (including options that have been exercised) (net of forfeited/lapsed/cancelle d options) Employee wise details of		5,477,860	5,477,860
options granted to:			
Key Managerial Personnel and Senior	Employee	Options Granted	
Management	Ashish Jakhanwala	2,302,454	
	Gyana Das Rajat Mehra	1,080,155	
	Tanya Chakravarty	<u>1,080,155</u> 276,844	
	Sanjay Jain	184,563	

Particulars	Details	
	From March 11, 2023 to March 31, 2023	April 1, 2023 – Date of the RHP
Any other employee who	Nil	Date of the KIIF
receives a grant in		
any one year of		
options amounting to		
5% or more of the		
options granted		
during the year		
(iii) Identified employees		-
who were granted options during any	Employee Options Granted	_
one year equal to or	Ashish Jakhanwala 2,302,454	
exceeding 1% of the	Gyana Das 1,080,155	
issued capital	Rajat Mehra 1,080,155	-
(excluding		-
outstanding warrants		
and conversions) of		
the Company at the		
time of grant Diluted earnings per	N.A.	
share pursuant to the	13.7 %.	
issue of equity shares on		
exercise of options in		
accordance with IND AS		
33 'Earnings Per Share'		
Where the Company has	N.A.	
calculated the employee		
compensation cost using the intrinsic value of the		
stock options, the		
difference, if any,		
between employee		
compensation cost so		
computed and the		
employee compensation calculated on the basis of		
fair value of the stock		
options and the impact of		
this difference, on the		
profits of the Company		
and on the earnings per		
share of the Company		
Description of pricing	N.A.	
formula and method and significant assumptions		
used during the year to		
estimate the fair value of		
options granted during		
the year including,		
weighted average		
information, namely,		
risk-free interest rate,		
expected life, expected volatility, expected		
dividends, and the price		
of the underlying share in		
the market at the time of		
grant of option		
Impact on the profits and	Nil	
on the Earnings Per Share		
of the last three years if the accounting policies		
specified in the Securities		
and Exchange Board of		

Particulars	Details	
	From March 11, 2023 to March 31, 2023	April 1, 2023 – Date of the RHP
India (Share Based Employee Benefits and Sweat Equity) Regulations, 2021 had been followed, in respect of options granted in the last three years		
Intention of key managerial personnel, senior management and whole-time directors who are holders of Equity Shares allotted on exercise of options to sell their shares within three months after the listing of Equity Shares pursuant to the Offer	Not applicable as no Equity Shares are allotted to the Key Manageri Management or whole-time directors pursuant to the ESOP Scheme.	al Personnel, Senior
Intention to sell Equity Shares arising out of the ESOP scheme or allotted under an ESOP scheme within three months after the listing of Equity Shares by directors, key managerial personnel, senior management and employees having Equity Shares arising out of the ESOP Scheme, amounting to more than 1% of the issued capital (excluding outstanding warrants and conversions)	Not applicable as no Equity Shares are allotted to the Key Manageri Management, Directors and employees pursuant to the ESOP Scheme.	al Personnel, Senior

*575,614, 270,039 and 270,039 options will vest with Ashish Jakhanwala, Gyana Das and Rajat Mehra, respectively out of the total options granted to them, as disclosed above, on completion of one year from the date of grant, i.e., March 11, 2023.

- 10. None of our Directors or their relatives have sold or purchased any Equity Shares of our Company during the six months immediately preceding the date of this Red Herring Prospectus.
- 11. There have been no financing arrangements whereby our Directors or any of their relatives have financed the purchase by any other person of securities of our Company during the six months immediately preceding the date of filing of the Draft Red Herring Prospectus and this Red Herring Prospectus.
- 12. Our Company has not allotted any equity shares pursuant to any scheme of arrangement approved under Section 230 to 234 of the Companies Act 2013 or Sections 391 to 394 of the Companies Act, 1956.
- 13. Our Company, our Directors and the BRLMs have not entered into any buy-back or any other arrangements for purchase of Equity Shares being offered through this Offer from any person.
- 14. No person connected with the Offer, including, but not limited to, our Company, the members of the Syndicate, or our Directors, shall offer any incentive, whether direct or indirect, in any manner, whether in cash or kind or services or otherwise to any Bidder for making a Bid, except for fees or commission for services rendered in relation to the Offer.
- 15. The Equity Shares are fully paid-up and there are no partly paid-up Equity Shares as on the date of this Red Herring Prospectus. The Equity Shares to be issued pursuant to the Offer shall be fully paid-up at the time of Allotment.

- 16. Except for options granted under the ESOP Scheme, our Company has no outstanding warrants, options to be issued Equity Shares or rights to convert debentures, loans or other convertible instruments into Equity Shares as on the date of this Red Herring Prospectus.
- 17. Except for any issuance of Equity Shares pursuant to exercise of options granted under the ESOP Scheme, there will be no further issue of Equity Shares whether by way of issue of bonus shares, preferential allotment, rights issue or in any other manner during the period commencing from the date of filing of the Red Herring Prospectus with SEBI until the Equity Shares have been listed on the Stock Exchanges or all application monies have been refunded, as the case may be.
- 18. Except for the issue of any Equity Shares pursuant to exercise of options granted under the ESOP Scheme and Equity Shares issued pursuant to this Offer, our Company presently does not intend or propose to alter the capital structure for a period of six months from the Bid/Issue Opening Date, by way of split or consolidation of the denomination of Equity Shares, or further issue of Equity Shares (including issue of securities convertible into or exchangeable for, directly or indirectly into Equity Shares), whether on a preferential basis or by issue of bonus or rights or further public issue of Equity Shares.
- 19. There shall be only one denomination of the Equity Shares, unless otherwise permitted by law. Our Company will comply with such disclosure and accounting norms as may be specified by SEBI from time to time.

A Bidder cannot make a Bid exceeding the number of Equity Shares offered through this Offer and subject to the investment limits or maximum number of Equity Shares that can be held by them under applicable law. For more information, see "*Offer Procedure*" on page 519.

OBJECTS OF THE OFFER

The Offer comprises the Fresh Issue of $[\bullet]$ Equity Shares aggregating up to \gtrless 12,000 million by our Company and the Offer for Sale of up to 13,500,000 Equity Shares aggregating to \gtrless $[\bullet]$ million by the Selling Shareholders. For details, see "*The Offer*" beginning on page 79.

The Offer for Sale

The object of the Offer for Sale is to allow the Selling Shareholders to sell an aggregate of up to 13,500,000 Equity Shares aggregating to $\mathfrak{P}[\bullet]$ million held by them. Our Company will not receive any proceeds from the Offer for Sale. Each Selling Shareholder will be entitled to its respective portion of proceeds of the Offer for Sale, after deducting its respective proportion of the Offer related expenses and the relevant taxes thereon.

Fresh Issue

The net proceeds of the Fresh Issue, i.e. gross proceeds of the Fresh Issue less the Offer Expenses apportioned to our Company ("**Net Proceeds**") are proposed to be utilised in the following manner:

- 1. repayment/ prepayment/ redemption, in full or in part, of certain borrowings availed of by our Company and our Subsidiaries including payment of the interest accrued thereon; and
- 2. general corporate purposes.

(collectively, the "Objects").

The Net Proceeds apportioned for repayment/ prepayment/ redemption, in full or in part, of certain borrowings availed of by our Company and our Subsidiaries including payment of the interest accrued thereon, will not be available for any capital expenditure or creation of tangible assets by our Company.

In addition, we expect to achieve the benefit of listing of our Equity Shares on the Stock Exchanges.

The main objects clause of our MoA enables our Company (i) to undertake our existing business activities; and (ii) to undertake activities for which loans have been raised or shall be raised, which are proposed to be pre-paid/ repaid from the Net Proceeds. The main objects and objects incidental and ancillary to the main objects set out in the respective memorandum of association of our Subsidiaries, enables our Subsidiaries to undertake the activities towards which the loans proposed to be repaid from the Net Proceeds were utilised and to undertake activities for which funds are earmarked for general corporate purposes. Please note that the requirement and deployment of funds as indicated herein are based on our internal management estimates, prevailing market conditions and other commercial factors, including interest rates and other charges, and the financing and other agreements entered into by our Company, and have not been appraised by any bank or financial institution.

Net Proceeds

The details of the proceeds of the Fresh Issue are summarized in the table below:

(₹ in million)			
	Amount	Particulars	S. No
Up to ₹ 12,000		Gross proceeds of the Fresh Issue	(a)
[•]		Less: Offer expenses ⁽¹⁾	(b)
[•]		Net Proceeds ⁽¹⁾	(c)
		Net Proceeds ⁽¹⁾	

.⁽¹⁾ To be finalized upon determination of the Offer Price and updated in the Prospectus prior to filing with the RoC. For details on Offer related expenses, see "- Offer Related Expenses" below.

Proposed schedule of Implementation and Utilization of Net Proceeds

We propose to deploy the Net Proceeds for the aforesaid purposes in accordance with the estimated schedule of implementation and deployment of funds set forth in the table below. As on the date of this Red Herring Prospectus, our Company has not deployed any funds towards the objects of the Offer identified below.

S. No	Particulars	Total estimated amount / expenditure to be funded from the Net Proceeds	(₹ in million) Amount to be deployed from the Net Proceeds in Fiscal 2024
	1. Repayment/ prepayment/ redemption, in full or in part, of certain borrowings availed of by our Company and our Subsidiaries including payment of the interest accrued thereon	9,000.00	9,000.00
	2. General corporate purposes ⁽¹⁾	[•]	[•]
	Total Net Proceeds ⁽¹⁾	[•]	[•]

⁽¹⁾To be finalised upon determination of the Offer Price and updated in the Prospectus prior to filing with the RoC. The amount utilised for general corporate purposes shall not exceed 25.00% of the Net Proceeds.

The requirement and deployment of funds as indicated above are based on our current business plan, internal management estimates, prevailing market conditions and other commercial and technical factors, including interest rates and other charges, and the financing and other agreements entered into by our Company, and have not been appraised by any bank or financial institution. We may have to revise our funding requirements and deployment from time to time on account of various factors, such as the timing of completion of the Offer, change in costs, financial and market conditions, our management's analysis of economic trends and our business requirements, fund requirements in the operations of our Subsidiaries, competitive landscape as well as general factors affecting our results of operations, financial condition, access to capital, business and strategy and interest rate fluctuations or other external factors, which may not be within the control of our management. This may entail rescheduling and revising the funding requirement for a particular object or increasing or decreasing the amounts earmarked towards any of the aforementioned objects at the discretion of our management, subject to compliance with applicable law. For risk in this regard, see "*Risk Factors - Internal Risk Factors - Risks Related to the Offer - Any variation in the utilization of the Net Proceeds would be subject to certain compliance requirements, including prior Shareholders' approval.* "on page 70.

If the Net Proceeds are not utilized (in full or in part) for the objects of the Offer during the period stated above due to such factors, the remaining Net Proceeds shall be utilized in subsequent periods as may be determined by our Company, in accordance with applicable laws.

Details of the Objects

1. Repayment/ prepayment/ redemption, in full or in part, of certain borrowings availed of by our Company and our Subsidiaries including payment of the interest accrued thereon.

Our Company and our Subsidiaries have entered into various borrowing arrangements, including borrowings in the form of terms loans, fund based and non-fund based working capital facilities and the NCDs. For details of these financing arrangements including indicative terms and conditions, see "*Financial Indebtedness*" on page 463. As on June 30, 2023, we had outstanding borrowings (including current and non-current borrowings, current portion of non-current borrowings as well as interest accrued and due on borrowings) of ₹ 28,124.86 million on a consolidated basis (excluding the indebtedness of the ACIC SPVs) which includes ₹ 1,428.98 million of FCCDs (including accrued interest). The FCCDs have since been converted into 1 Equity Share on August 31, 2023. Post conversion, ₹ 1,474.56 million remains as an outstanding borrowing which is to be paid utilizing our Net Proceeds.

Our Company intends to utilize ₹ 9,000.00 million of the Net Proceeds towards repayment/ prepayment/ redemption of all or a portion of certain borrowings availed by our Company and our Subsidiaries, and/ or payment of the accrued interest thereon. Pursuant to the terms of the borrowing arrangements, prepayment of certain indebtedness may attract prepayment charges as prescribed by the respective lender. Such prepayment charges, as applicable, will also be funded out of the Net Proceeds. Given the nature of the borrowings and the terms of repayment/ prepayment/ redemption, the aggregate outstanding amounts under the borrowings may vary from time to time and our Company and our Subsidiaries may, in accordance with the relevant repayment schedule, repay or refinance some of their existing borrowings prior to Allotment. Accordingly, our Company may utilise the Net Proceeds for repayment/prepayment of any such refinanced facilities (including any prepayment fees or penalties thereon) or any additional facilities obtained by our Company and our Subsidiaries. We believe that such repayment or prepayment or redemption will help reduce our outstanding indebtedness on a consolidated basis and debt servicing costs and enable utilization of the internal accruals for further investment towards business growth and expansion. In addition, we believe that this would improve our ability to raise further resources in the future to fund potential business development opportunities.

The selection of borrowings proposed to be prepaid or repaid or redeemed amongst our borrowing arrangements will be based on various factors, including (i) cost of the borrowing, including applicable interest rates, (ii) any conditions attached to the borrowings, restricting our ability to prepay/ repay/ redeem the borrowings and time taken to fulfil, or obtain waivers for fulfilment of such conditions, or relating to the terms of repayment, (iii) levy of any prepayment penalties and the quantum thereof, (iv) provisions of any laws, rules and regulations governing such borrowings, and (v) other commercial considerations including, among others, the amount of the loan outstanding and the remaining tenor of the loan.

The abovementioned factors will also determine the form of investment undertaken by our Company for prepayment/ repayment of the borrowing arrangements availed by our Subsidiaries, i.e., whether they will be in form of subscription or purchase of equity shares, preference shares, convertible or non-convertible securities, debt or any other instrument or combinations. At this stage, our Company cannot determine whether the form of investment in its Subsidiaries will be cash, equity shares, preference shares, convertible or non-convertible securities, debt or any other instrument or combinations thereof.

The following table provides the details of outstanding amount of borrowings including interest thereon availed by our Company and Subsidiaries as on June 30, 2023 which we propose to prepay or repay or redeem, in full or in part, from the Net Proceeds for an aggregate amount of up to \gtrless 9,000.00 million.

S. No	Name of the borrowe r	Name of the lender	Nature of borrowings	Amount outstanding as on June 30, 2023 (₹ in million), including accrued interest*	Interest rate/ Coupon rate as on June 30, 2023	Repayment schedule/ Date of redemption	Prepayment penalty conditions	Purpose of borrowing/ issuance
1.	Compan y	IndusInd Bank Limited	Working Capital Term Loan Emergency Credit Line Guarantee Scheme ("ECLGS")	ECLGS 2.0: 315.43 ECLGS 3.0: 488.40 ECLGS 3.0 Extension: 401.72	9.25%	ECLGS2.0:Principalamount to berepaid after amoratoriumperiod of oneyear by wayof 48 equalinstalmentswithin fouryears, thatcommencedon February28, 2022.ECLGS3.0:Principalamount to berepaid after amoratoriumperiod of twoyears, by wayof 48 equalinstalmentswithin fouryears,commencingon October31, 2023.ECLGS3.0Extension:Principalamount to berepaid after amoratorium	No prepayment premium	The facility is to be utilised towards procurement of stocks, payment of creditors, payment of arrears of salaries, taxes and other dues, for restarting business post Covid-19 lockdown, and other activities as per ECLGS

S. No	Name of the borrowe r	Name of the lender	Nature of borrowings	Amount outstanding as on June 30, 2023 (₹ in million), including accrued interest*	Interest rate/ Coupon rate as on June 30, 2023	Repayment schedule/ Date of redemption	Prepayment penalty conditions	Purpose of borrowing/ issuance
						period of two years by way of 48 equal instalments within four years, commencing on September 30, 2024.		
		Piramal Capital and Housing Finance Limited	Term Loan	764.71	15.75%	To be repaid by way of 7 quarterly equal instalments starting from the end of first quarter of FY 2023 i.e., July 5, 2022 and the balance as a bullet amount at the end of two years, each from the date of first disbursement, i.e., March 31, 2022.	No prepayment premium	Working capital of the business group (Company and Subsidiaries)
		STCI Finance Limited	Term Loan	600	12.75%	To be repaid by way 16 quarterly installments starting from FY 2025 i.e., June 29, 2024.	2% of amount prepaid however no prepayment if paid from proceeds of IPO, private placement, internal accrual, sale of assets	IPO related expenses, creation of debt service reserve account. To meet liquidity requirement of the group and cash flow mismatch of the group
		IndusInd Bank Limited	Term loan	Term Ioan 1: 619.49 Term Loan 2: 586.25 Term Loan3: 267.83 Term Loan 4: 72.16	7.9%	To be repaid by way 56 quarterly installments starting from September ,2020	No prepayment premium	Term Loan 1: Takeover of outstanding term loan of Yes Bank Ltd Term Loan2: takeover of outstanding term loan of J&K Bank Itd and balance for capital expenditure and related cost Takeover of existing dropline overdraft from Yes Bank Ltd

S. No	Name of the borrowe r	Name of the lender	Nature of borrowings	Amount outstanding as on June 30, 2023 (₹ in million), including accrued interest*	Interest rate/ Coupon rate as on June 30, 2023	Repayment schedule/ Date of redemption	Prepayment penalty conditions	Purpose of borrowing/ issuance
								Towards reimbursement and funding of capex, repairs, renovations and transactions costs already incurred in FY18, FY19 and those to be done in FY20
		IFC	FCCDs	1,428.98**	10.00%	The FCCDs were converted into 1 Equity Share on August 31, 2023. Balance outstanding of \gtrless 1,474.56 million to be repaid utilizing a portion of the Net Proceeds.	-	N.A.
		Mercer Investments (Singapore) Pte. Ltd.	NCDs	1,333.53	35.72%	March 16, 2024	-	(i) Repayment of certain existing facilities, including the repayment of rupee loans and (ii) payment by our Company of the expenses related to the debenture documents.
		GTI Capital Epsilon Pvt Ltd	NCDs	248.21	26.26%	March 15, 2025	-	Repayment of certain existing facilities, including the repayment of rupee loans, and (ii) payment by our Company of the expenses related to the debenture documents.
		IFC	NCDs	383.97	35.72%	October 11, 2024	-	The facility is to be utilised towards (i) General corporate purposes, including the payment of interest and principal amounts on certain existing facilities and (ii)

S. No	Name of the borrowe r	Name of the lender	Nature of borrowings	Amount outstanding as on June 30, 2023 (₹ in million), including accrued interest*	Interest rate/ Coupon rate as on June 30, 2023	Repayment schedule/ Date of redemption	Prepayment penalty conditions	Purpose of borrowing/ issuance
								payment by our Company of the expenses related to the debenture documents.
2.	Ascent	DBS Bank India Limited	Working Capital Term Loan- ECLGS 2.0	74.38	9.25%	Principal amount to be repaid after a moratorium period of one year by way of 48 equal instalments within four years, that commenced on June 30, 2022	No prepayment premium	For working capital, expense to restart operations after Covid-19 lockdown, meeting operating expenses, and liquidity mismatch incurred in usual course of business.
		Housing Development Finance Corporation Limited	Term Loan	1,104.21	15.75%	To be repaid after a moratorium period of two years from the date of first disbursement, by way of 56 unequal quarterly instalments that commenced from May 4, 2018	Prior notice of 15 days for voluntary prepayment of the whole or part of the outstanding facility without any prepayment premium if the loan is prepaid from, among others, operational cash flows or fresh capital from our Company.	The facility is to be utilised towards (i) refinancing/ repayment of a prior loan availed by Ascent; (ii) part finance, acquisition and renovation of the <i>Hyatt Regency</i> <i>Pune</i> hotel; (iii) reimbursement of excess contribution brought in by the Company (i.e., over and above the Company's contribution as specified under the loan agreement); and (iv) repayment or retirement of any other liability in the books of Ascent.
		Housing Development Finance Corporation Limited	Working Capital Term Loan- ECLGS	ECLGS 2.0: 246.67 ECLGS 3.0: 362.29 ECLGS 3.0 Extension: 226.00	ECLGS 2.0: 11.80% ECLGS 3.0: 11.80% ECLGS 3.0 Extension: 10.60	<i>ECLGS</i> 2.0: Principal amount to be repaid after a moratorium period of one year by way of 48 equal instalments within four years, that commenced on February 25, 2022.	Prior notice of 15 days for voluntary prepayment of the whole or part of the outstanding facility without any prepayment premium, provided that such prepayment is	Ascent. The facility is to be utilised towards working capital purposes/expense to restart operations due to lockdown/liquidit y mismatch/Debt Service Reserve Account replenishment

S. No Name of the borrowe r	Name of the lender	Nature of borrowings	Amount outstanding as on June 30, 2023 (₹ in million), including accrued interest*	Interest rate/ Coupon rate as on June 30, 2023	Repayment schedule/ Date of redemption	Prepayment penalty conditions	Purpose of borrowing/ issuance
					<i>ECLGS 3.0</i> : Principal amount to be repaid after a moratorium period of two years by way of 48 equal instalments within four years, commencing on February 02, 2024. <i>ECLGS 3.0</i> <i>Extension</i> :	subject to lender's discretion.	
					Principal amount to be repaid after a moratorium period of two years by way of 48 equal instalments within four years, commencing on August 29, 2024.		
	Piramal Enterprises Limited	Term Loan	Facility 1: 1,103.47 Facility 2: 391.26	14.55%	<i>Facility 1</i> : To be repaid after three years from the date of first disbursement, by way of 48 unequal quarterly instalments that commenced from October 5, 2021. <i>Facility 2</i> : To be repaid after 10 years from the date of first disbursement, by way of 20 unequal quarterly instalments commencing on October 5, 2028.	Prepayment of outstanding amounts at any time after one year from the date of first disbursement i.e. July 23, 2018 from, among others, contributions from the Company does not attract any prepayment charges. Subject to the above, if any prepayment after 4 th year of first disbursement , 1%	The facilities are to be utilised towards i) payment of the amounts due towards certain existing charges/loan s, (ii) undrawn amount after the payment of the amounts due towards certain existing charges/loan s shall be disbursed towards general corporate purposes.

S. No	Name of the borrowe r	Name of the lender	Nature of borrowings	Amount outstanding as on June 30, 2023 (₹ in million), including accrued interest*	Interest rate/ Coupon rate as on June 30, 2023	Repayment schedule/ Date of redemption	Prepayment penalty conditions	Purpose of borrowing/ issuance
							charges will be applicable.	
		Piramal Enterprises Limited	Working Capital Term Loan- ECLGS	ECLGS 2.0: 163.53 ECLGS 3.0: 199.65	13.00%	<i>ECLGS 2.0</i> : To be repaid after 12 months from the date of first disbursement up to the 60 th month, by way of 48 equal instalments that commenced on April 5, 2022.	No prepayment premium	Working capital requirements of <i>Hyatt Regency</i> <i>Pune</i> .
						<i>ECLGS 3.0:</i> Principal amount to be repaid after a moratorium period of two years by way of 48 equal instalments within four years, commencing on June 5, 2024		
3.	Caspia	HDFC Bank Limited	Term Loan and Overdraft Facility	Term Loan: 584.65 Overdraft Facility: 15.07	Term Loan: 9.90- 10.20% Overdraft Facility: 10.20%	To be repaid after a moratorium period of one year, by way of 56 unequal quarterly instalments within 14 years, that commenced from the first quarter of Fiscal 2019. Overdraft Facility is repayable on demand.	The facilities may be prepaid with a 30 day notice, at any time.	Term loan for refinancing/repay ment of whole or part of a prior loan availed by Caspia and Term loan: Reimbursement of capital expenditure and fresh capital expenditure Overdraft to be utilised for meeting Operational expenses of Four Points by Sheraton Vishakhapatnam

S. No	Name of the borrowe r	Name of the lender	Nature of borrowings	Amount outstanding as on June 30, 2023 (₹ in million), including accrued interest*	Interest rate/ Coupon rate as on June 30, 2023	Repayment schedule/ Date of redemption	Prepayment penalty conditions	Purpose of borrowing/ issuance
		HDFC Bank Limited	Working Capital Term Loan- ECLGS	ECLGS 2.0: 82.49 ECLGS 3.0: 123.66 ECLGS 3.0 Extension: 70.13	ECLGS 2.0: 9.25% ECLGS 3.0: 8.50% ECLGS 3.0 Extension: 9.25%	ECLGS2.0:Principalamount to berepaid after amoratoriumperiod of oneyear by wayof 48 equalinstalmentswithin fouryears, thatcommencedon March 1,2022.ECLGS 3.0:Principalamount to berepaid after amoratoriumperiod of twoyears, thatcommencedon March 1,2022.ECLGS 3.0:Principalamount to berepaid after amoratoriumperiod of twoyears, thatcommencedon October01, 2023.ECLGS 3.0Extension:Principalamount to berepaid after amoratoriumperiod of twoyears by wayof 48 equalinstalmentswithin fouryears, commencingon February, 2025.	No prepayment premium	The facility is to be utilised to augment working capital requirement to enable business unit to meet operating liabilities and restart/increase operations.
		Standard Chartered Bank	Term Loan	734.78	11.70%	To be repaid in 45 amortising quarterly instalments that started from May 31, 2018, i.e., one year from the date of disbursement	Prior written consent of the lender will be required for prepayment and such prepayment will be subject to the conditions stipulated by the lender (including, among others,	The facility is to be utilised towards (i) development and renovation expenses to up- tier the <i>Renaissance</i> <i>Ahmedabad Hotel</i> or other similar brand as acceptable to the lender; and (ii) part-refinancing of loans availed from the

S. No	Name of the borrowe r	Name of the lender	Nature of borrowings	Amount outstanding as on June 30, 2023 (₹ in million), including accrued interest*	Interest rate/ Coupon rate as on June 30, 2023	Repayment schedule/ Date of redemption	Prepayment penalty conditions	Purpose of borrowing/ issuance
							prepayment charges).	Company which were utilised for acquisition of <i>Renaissance</i> <i>Ahmedabad</i> (excluding land).
		Standard Chartered Bank	Working Capital Term Loan- ECLGS	ECLGS 2.0: 116.90 ECLGS 3.0: 170.04 ECLGS 3.0 Extension: 99.38	9.25%	ECLGS 2.0: Principal amount to be repaid after a moratorium period of one year by way of 48 equal instalments within four years, that commenced on April 30, 2022. ECLGS 3.0: Principal amount to be repaid after a moratorium period of two years by way of 48 equal instalments within four years, commencing on April 08, 2024.	No prepayment premium	Working capital term loan under the Emergency Credit Line Guarantee Scheme.
						ECLGS 3.0 Extension: Principal amount to be repaid after a moratorium period of two years by way of 48 equal instalments within four years, commencing on April, 2025.		
		State Bank of India	Term Loan	525.86	12.85%	To be repaid after a moratorium period of three years, by way of 48 unequal	Prior written notice of 30 days for prepayment of whole or part of the outstanding	Term loan to part finance construction of 128 keys midscale hotel property (<i>Fairfield by</i> <i>Marriott</i>

ame of the rrowe r	Name of the lender	Nature of borrowings	Amount outstanding as on June 30, 2023 (₹ in million), including accrued interest*	Interest rate/ Coupon rate as on June 30, 2023	Repayment schedule/ Date of redemption	Prepayment penalty conditions	Purpose of borrowing/ issuance
					quarterly instalments to be paid at the end of each quarter that commenced from September, 2020.	facility subject to a prepayment charge of 2%. No prepayment charges if prepayment is made from a fresh infusion in Caspia in the form of equity or instruments of similar nature or loan from its shareholders	Coimbatore), including reimbursement.
	State Bank of India	Working Capital Term Loan- ECLGS	ECLGS 2.0: 69.62 ECLGS 3.0: 111.39 ECLGS 3.0 Extension: 68.48	ECLGS 3.0: 9.25% ECLGS 3.0: 9.25% ECLGS 3.0 Extension: 9.25%	ECLGS2.0:Principalamount to berepaid after amoratoriumperiod of oneyear by wayof 48 equalinstalmentswithin fouryears, thatcommencedon January31, 2022.ECLGS3.0:Principalamount to berepaid after amoratoriumperiod of twoyears, by wayof 48 equalinstalmentswithin fouryears,commencingon October31, 2023.ECLGS3.0Extension:Principalamount to berepaid after amoratoriumperiod of twoyears by wayof 48 equalinstalmentswithin fouryears by wayof 48 equalinstalmentswithin fouryears by wayof 48 equalinstalmentswithin fouryears,commencing	Prior irrevocable notice of 30 days for voluntary prepayment of the whole or part of the outstanding facility without any prepayment premium.	The facility is to be utilised to augment networking capital and meet operating liabilities consequent to the impact of the Covid-19 outbreak, to meet operating liabilities and for infusion of funds into business.

S. No	Name of the borrowe r	Name of the lender	Nature of borrowings	Amount outstanding as on June 30, 2023 (₹ in million), including accrued interest*	Interest rate/ Coupon rate as on June 30, 2023	Repayment schedule/ Date of redemption	Prepayment penalty conditions	Purpose of borrowing/ issuance
4.	SAMHI Ahmeda bad	Piramal Enterprises Limited	Term Loan	Facility 1: 2,354.21 Facility 2: 322.04	14.55%	on January 31, 2025 Facility 1: To be repaid after three years from the date of first disbursement, by way of 48 unequal quarterly instalments that commenced on October 5, 2021. Facility 2: To be repaid after ten years from the date of first disbursement, by way of 20 unequal quarterly instalments commencing on October 5, 2028	Prepayment of outstanding amounts at any time after one year from the date of first disbursement i.e. July 23, 2018 from, among others, contributions from the Company does not attract any prepayment charges. Subject to the above, if any prepayment after 4 th year of first disbursement , 1%	The facility is to be utilised as follows: (i) payment of amounts due towards certain existing charges/loans, and (ii) the undrawn amount after the payment of the above existing charges was to be used for general corporate purposes.
5.	SAMHI Gurgaon	IndusInd Bank Limited	Term Loan	902.34	7.9%	To be repaid in 44 unequal quarterly installments that commenced in August 2018	No prepayment premium.	Term loan for (i) takeover of prior term loan availed by SAMHI Gurgaon and (ii) reimbursement and funding of transactions costs incurred in financial years 2018 and 2019.
		IndusInd Bank Limited	Working Capital Term Loan- ECLGS	ECLGS 2.0: 147.39 ECLGS 3.0: 235.80 ECLGS 3.0 Extension: 126.80	ECLGS 2.0: 9.25% ECLGS 3.0: 9.25% ECLGS 3.0 Extension: 9.25%	ECLGS 2.0: Principal amount to be repaid after a moratorium period of one year by way of 48 equal instalments within four years, that commenced on January 31, 2022.	No prepayment premium.	The facility is to be utilised towards procurement of stocks, payment of creditors, payment of arrears and salaries, taxes and other dues, for restarting business post Covid-19 lockdown, and other activities as per the ECLGS.

S. No	Name of the borrowe r	Name of the lender	Nature of borrowings	Amount outstanding as on June 30, 2023 (₹ in million), including accrued interest*	Interest rate/ Coupon rate as on June 30, 2023	Repayment schedule/ Date of redemption	Prepayment penalty conditions	Purpose of borrowing/ issuance
						ECLGS 3.0: Principal amount to Principal amount to be repaid after a moratorium period of two years by way of 48 equal instalments within four years, commencing on August 31, 2023.		
						ECLGS 3.0 Extension: Principal amount to be repaid after a moratorium period of two years by way of 48 equal instalments within four years, commencing on November 30, 2024		
6.	Argon	Citibank N.A.	Term Loan and Overdraft Facility	Term Loan: 1,092.37 Overdraft Facility: 179.46	Term Loan: 10.53% Overdraft Facility: 10.63%	To be repaid in 12 years from the date of first disbursement, by way of 44 quarterly instalments commencing from March, 2024. Overdraft Facility is repayable on demand.	If prepayment is done prior to one year from the date of first disbursement , 2% prepayment charges will be applicable, provided that such prepayment charges will not be applicable if prepayment is made out of : (i) internal accruals; (ii) shareholders loan/ equity/ quasi-equity instruments; (iii) any cash received from sale of assets; or (iv) surplus cash flow	The facility is to be utilised as follows: (i) up to ₹ 50 million out of the facility availed by Argon shall be utilized towards corporate expenses and transaction related expenses; and (ii) the balance amount shall be utilized towards the repayment of the existing facilities

S. No	Name of the borrowe r	Name of the lender	Nature of borrowings	Amount outstanding as on June 30, 2023 (₹ in million), including accrued interest*	Interest rate/ Coupon rate as on June 30, 2023	Repayment schedule/ Date of redemption	Prepayment penalty conditions	Purpose of borrowing/ issuance
		Citicorp Finance (India) Limited	Term Loan	24.20	10.38%	To be repaid in 12 years from the date of first disbursement, by way of 44	from the assets other than any additional financial indebtedness, subject to the prescribed conditions. If prepayment is done after one year from the date of first disbursement on the interest reset date or any other date agreed upon by the lender, no prepayment charges are applicable with a 30 day notice. <i>Same as</i>	The facility is to be utilised towards the repayment of principal amount as well as some
						by way of 44 quarterly instalments commencing from March, 2024.		as well as some part of accrued interest but not due interest of certain existing debt in accordance with law and partly towards repayment of the loans borrowed from the Company.
		Aditya Birla Finance Limited	Term Loan	31.00	10.38%	To be repaid in 44 quarterly instalments commencing from March, 2024.	Same as above	The facility is to be utilised towards the repayment of the existing facilities.
7.	Barque	Citibank N.A.	Term Loan and Overdraft Facility	Term Loan: 2,251.32 Overdraft Facility: 372.58	Term Loan: 10.53% Overdraft Facility: 10.63%	To be repaid in 12 years from the date of first disbursement, by way of 44 quarterly instalments commencing	Same as above	The facility is to be utilised towards the repayment of the existing facilities

S. No	Name of the borrowe r	Name of the lender	Nature of borrowings	Amount outstanding as on June 30, 2023 (₹ in million), including accrued interest*	Interest rate/ Coupon rate as on June 30, 2023	Repayment schedule/ Date of redemption	Prepayment penalty conditions	Purpose of borrowing/ issuance
						from March, 2024. Overdraft Facility is repayable on demand.		
		Citicorp Finance (India) Limited	Term Loan	231.00	10.38%	To be repaid in 12 years from the date of first disbursement, by way of 44 quarterly instalments commencing from March, 2024.	Same as above	The facility is to be utilized towards the repayment of principal amounts as well as some part of accrued but not due interest of certain debentures, in accordance with law and partly towards on- lending/ repayment of the loans borrowed from the Company.
		Aditya Birla Finance Limited	Term Loan	289.00	10.38%	To be repaid in 44 quarterly instalments commencing from March, 2024.	Same as above	The facility is to be utilised towards the repayment of the existing facilities.
8.	SAMHI JV	Citibank N.A.	Term Loan and Overdraft Facility	Term Loan: 2,758.67 Overdraft Facility: 332.50	Term Loan: 10.53% Overdraft Facility: 10.63%	To be repaid in 12 years from the date of first disbursement, by way of 44 quarterly instalments commencing from March, 2024. = Overdraft Facility is repayable on demand.	Same as above	The facility is to be utilised towards the repayment of the existing facilities
		Citicorp Finance (India) Limited	Term Loan	545.00	10.38%	To be repaid in 12 years from the date of first disbursement, by way of 44 quarterly instalments commencing from March, 2024.	Same as above	The facility is to be utilized towards the repayment of principal amounts as well as some part of accrued but not due interest of certain debentures, in accordance with law and partly towards on- lending/

S. No	Name of the borrowe r	Name of the lender	Nature of borrowings	Amount outstanding as on June 30, 2023 (₹ in million), including accrued interest*	Interest rate/ Coupon rate as on June 30, 2023	Repayment schedule/ Date of redemption	Prepayment penalty conditions	Purpose of borrowing/ issuance
								repayment of the loans borrowed from the Company.
		Aditya Birla Finance Limited	Term Loan	680.00	10.38%	To be repaid in 44 quarterly instalments commencing from March, 2024.	Same as above	The facility is to be utilised towards the repayment of the existing facilities.

*Amount due as per confirmations/agreements (excluding IND AS adjustments) and inclusive of interest accrued.

** \notin 1,428.98 million is the interest amount outstanding on the FCCDs as of June 30, 2023. IFC has elected to receive the interest amount entirely in cash and subsequently further to the conversion of the FCCDs into 1 Equity Share of the Company on August 31, 2023, the aggregate interest on the FCCDs was \notin 1,474.56 million which is the amount that will be repaid by utilizing a portion of the Net Proceeds and no further accrual of interest is due and principal amount stands converted to 1 Equity Share.

In compliance with Clause 9(A)(2)(b) of Part A of Schedule VI of the SEBI ICDR Regulations, the Statutory Auditors pursuant to their certificate dated September 5, 2023 have certified the utilization of the above-mentioned borrowings for the purposes such borrowings were availed for, as of June 30, 2023.

2. General corporate purposes

The Net Proceeds will first be utilized for the object as set out above. Subject to this, our Company intends to deploy any balance left out of the Net Proceeds towards our general corporate purposes, as approved by our management, from time to time, subject to such utilization for general corporate purposes not exceeding 25% of the Net Proceeds, in compliance with the SEBI ICDR Regulations.

Such general corporate purposes may include, but are not restricted to, the following:

- (i) capital expenditure towards enhancement and upkeep of our hotel assets, including by development, refurbishment and/ or renovation of assets of our Company and Subsidiaries;
- (ii) funding growth opportunities, including acquisitions;
- (iii) funding working capital requirements of our Company and our Subsidiaries;
- (iv) investment in our Subsidiaries;
- (v) meeting ongoing general corporate purposes or contingencies; and/or
- (vi) any other purpose as may be approved by the Board or a duly appointed committee from time to time, subject to compliance with the Companies Act.

The allocation or quantum of utilization of funds towards the specific purposes described above will be determined by our Board, based on our business requirements and other relevant considerations, from time to time.

Means of Finance

The fund requirements set out above are proposed to be funded from the Net Proceeds. Accordingly, we confirm that there are no requirements to make firm arrangements of finance under Regulation 7(1)(e) of the SEBI ICDR Regulations through verifiable means towards at least 75% of the stated means of finance, excluding the amount to be raised from the Fresh Issue and existing internal accruals. In case of a shortfall in the Net Proceeds or any increase in the actual utilisation of funds earmarked for the Objects, our Company may explore a range of options including utilizing our internal accruals.

Offer Related Expenses

The total expenses of the Offer are estimated to be approximately $\mathfrak{F}[\bullet]$ million. The expenses of this Offer include, among others, listing fees, underwriting commission, selling commission and brokerage, fees payable to the

BRLMs, fees payable to legal counsel, fees payable to the Registrar to the Offer, Escrow Bank and Sponsor Bank(s) to the Offer, processing fee to the SCSBs for processing application forms, brokerage and selling commission payable to members of the Syndicate, Registered Brokers, RTAs and CDPs, printing and stationery expenses, advertising and marketing expenses and all other incidental and miscellaneous expenses for listing the Equity Shares on the Stock Exchanges.

Each of our Company and the Selling Shareholders agree to share the costs and expenses (including all applicable taxes, except STT which shall be borne by the respective Selling Shareholders) directly attributable to the Offer (excluding listing fees, audit fees of the Statutory Auditors that will be borne by the Company) based on the proportion of the Equity Shares allotted by the Company in the Fresh Issue and sold by the respective Selling Shareholders in the Offer for Sale, subject to applicable law. Upon successful completion of the Offer and the receipt of listing and trading approvals from the Stock Exchanges, a list and bifurcation of all fees and expenses (along with relevant documents and backups) in accordance with applicable law and the terms of the Offer Agreement shall be shared by the Company with the Selling Shareholders. Based on the list, the payment of all fees and expenses shall be made directly from the Public Offer Account. Any expenses paid by the Company on behalf of Selling Shareholders in the first instance will be reimbursed to the Offer shall be shared by our Company and the Selling Shareholders, based on the proportion of the Selling Shareholders, based on the proportion of the Selling Shareholders in the Selling Shareholders in the Selling Shareholders in the Offer is withdrawn or not successfully completed for any reason, subject to applicable laws, all costs and expenses (including all applicable taxes) with respect to the Offer shall be shared by our Company and the Selling Shareholders, based on the proportion of the Equity Shares that was proposed to be offered by our Company in the Fresh Issue and proposed to be sold by the respective Selling Shareholders in the Offer for Sale.

(**T** .

.....

				(₹ in million)
S. No	Activity	Estimated expenses*	As a % of the total estimated Offer expenses	As a % of the total Offer size
1.	Fees payable to the BRLMs including underwriting commission, brokerage and selling commission, as applicable	[•]	[•]	[•]
2.	Selling commission and processing fees for SCSBs ⁽¹⁾⁽²⁾ and Bidding Charges for Members of the Syndicate, Registered Brokers, RTAs and CDPs ⁽³⁾⁽⁴⁾	[•]	[•]	[•]
3.	Fees payable to the Registrar to the Offer	[•]	[•]	[•]
4.	Other expenses:			
	(i) Listing fees, SEBI filing fees, book building software fees and other regulatory expenses	[•]	[•]	[•]
	(ii) Printing and stationery expenses	[•]	[•]	[•]
	(iii)Advertising and marketing expenses			
	(iv)Fees payable to the legal counsels to the Offer			
	(v) Fees payable to the statutory auditors, independent μ	[•]	[•]	[•]
	chartered accountants and industry expert [#]			
	(vi)Miscellaneous	[•]	[•]	[•]
	Total Estimated Offer Expenses	[•]	[•]	[•]

The estimated Offer expenses are as follows:

*To be incorporated in the Prospectus after finalisation of the Offer Price. Offer expenses are estimates and are subject to change. Offer expenses include goods and services tax, where applicable.

[#]_*The names, roles and responsibilities of the other advisors to the Offer are as follows:*

(i) Auditors: B S R & Co. LLP, Chartered Accountants, the Statutory Auditors, has been engaged for purposes of audit and for providing certain deliverables in connection with the Offer;

(ii) **Independent Chartered Accountants**: Nangia & Co. LLP, Chartered Accountants and Lodha & Co, Chartered Accountants, has been engaged to certify certain information included in the Offer Documents;

(iii) Industry expert: Jones-Lang LaSalle Property Consultants (India) Private Limited has been engaged to provide an industry report exclusively in connection with the Offer.

⁽¹⁾ Selling commission payable to the SCSBs on the portion for Retail Individual Bidders and portion for Non-Institutional Bidders, which are directly procured by them would be as follows:

Portion for Retail Individual Bidders*	0.35% of the Amount Allotted (plus applicable taxes)
Portion for Non-Institutional Bidders*	0.15% of the Amount Allotted (plus applicable taxes)

* Amount Allotted is the product of the number of Equity Shares Allotted and the Offer Price

Selling Commission payable to the SCSBs will be determined on the basis of the bidding terminal id as captured in the Bid book of BSE or NSE.

No processing fees shall be payable by our Company or the Selling Shareholders to the SCSBs on the applications directly procured by them.

⁽²⁾ Processing fees payable to the SCSBs on the portion for Retail Individual Bidders, portion for Non-Institutional Bidders (excluding UPI Bids), which are procured by the members of the Syndicate/sub-Syndicate/Registered Brokers/RTAs/CDPs and submitted to SCSBs for blocking would be as follows:

Portion for Retail Individual Bidders	\mathbf{z} 10 per valid Bid cum Application Forms* (plus applicable taxes)
Portion for Non-Institutional Bidders	\mathbf{z} 10 per valid Bid cum Application Forms* (plus applicable taxes)

*Based on valid Bid cum Application Forms

Processing fees payable to the SCSBs for capturing Syndicate Member/Sub-syndicate(Broker)/Sub-broker code on the ASBA Form for Non-Institutional Bidders and Qualified Institutional Bidders with Bids above $\gtrless 0.5$ million would be $\gtrless 10$ plus applicable taxes, per valid Bid cum Application Form.

Notwithstanding anything contained above, the total processing fee payable under note (2) will not exceed $\notin 0.5$ million (plus applicable taxes) and in case the total processing fees exceeds $\notin 0.5$ million (plus applicable taxes) then processing fees will be paid on a pro-rata basis.

⁽³⁾ Selling commission on the portion for Retail Individual Bidders, the portion for Non-Institutional Bidders which are procured by Syndicate Members (including their sub-Syndicate Members) RTAs and CDPs or for using 3-in-1 type accounts-linked online trading, demat and bank account provided by some of the Registered Brokers which are Members of the Syndicate (including their Sub-Syndicate Members) would be as follows:

Portion for Retail Individual Bidders *	0.35% of the Amount Allotted (plus applicable taxes)
Portion for Non-Institutional Bidders *	0.15% of the Amount Allotted (plus applicable taxes)

* Amount allotted is the product of the number of Equity Shares Allotted and the Offer Price.

Bidding Charges payable to members of the Syndicate (including their Sub-Syndicate Members) on the applications made using 3-in-1 accounts would be \gtrless 10 plus applicable taxes, per valid application bid by the Syndicate (including their sub-Syndicate Members). Bidding charges payable to SCSBs on the QIB Portion and Non-Institutional Bidders (excluding UPI Bids) which are procured by the Syndicate/sub-Syndicate/Registered Broker/RTAs/ CDPs and submitted to SCSBs for blocking and uploading would be \gtrless 10 per valid application (plus applicable taxes).

Note: The selling commission payable to the Syndicate / Sub-Syndicate Members will be determined (i) for RIIs and Non-Institutional Bidders (up to $\gtrless 0.5$ million) on the basis of the application form number / series, provided that the application is also bid by the respective Syndicate / Sub-Syndicate Member. For clarification, if a Syndicate ASBA application on the application form number / series of a Syndicate / Sub-Syndicate Member, is bid by an SCSB, the selling commission will be payable to the SCSB and not the Syndicate / Sub-Syndicate Member; and (ii) for NIIs (above $\gtrless 0.5$ million), Syndicate ASBA Form bearing SM Code & Sub-Syndicate Code of the application form submitted to SCSBs for blocking of the fund and uploading on the exchanges platform by SCSBs. For clarification, if a Syndicate ASBA application on the application, if a Syndicate ASBA application on the SCSB, the selling commission will be payable to the SCSB. The selling commission will be payable to the SCSBs. For clarification, if a Syndicate ASBA application on the application form number / series of a Syndicate / Sub-Syndicate Member; is bid by an SCSB of the fund and uploading on the exchanges platform by SCSBs. For clarification, if a Syndicate ASBA application on the application form number / series of a Syndicate / Sub-Syndicate Member; is bid by an SCSB, the selling commission will be payable to the Syndicate / Sub-Syndicate members and not the SCSB.

Notwithstanding anything contained above, the total processing fee payable under note (3) will not exceed \notin 2.5 million (plus applicable taxes) and in case if the total processing fees exceeds \notin 2.5 million (plus applicable taxes) then processing fees will be paid on pro-rata basis.

The selling commission and bidding charges payable to Registered Brokers, the RTAs and CDPs will be determined on the basis of the bidding terminal ID as captured in the bid book of BSE or NSE.

⁽⁴⁾ Selling commission/ bidding charges payable to the Registered Brokers on the portion for Retail Individual Bidders procured through UPI Mechanism, and portion for Non-Institutional Bidder which are directly procured by the Registered Broker and submitted to SCSB for processing, would be as follows:

Portion for Retail Individual Bidders	\mathbf{E} 10 per valid Bid cum Application Form* (plus applicable taxes)
Portion for Non-Institutional Bidders	₹ 10 per valid Bid cum Application Form* (plus applicable taxes)
and the second s	

* Based on valid Bid cum Application Forms

⁽⁴⁾ Uploading Charges

Bidding charges/ processing fees for applications made by UPI Bidders using the UPI Mechanism would be as under:

RTAs / CDPs/ Members of the Syndicate	₹30 per valid Bid cum Application Form (plus applicable taxes)				
	NIL per valid Bid cum Application Form				
Sponsor Banks	The Sponsor Banks shall be responsible for making payments to third parties such as the remitter bank, the NPCI and such other parties as required in connection with the performance of its duties under applicable SEBI circulars, the Syndicate Agreement and other Applicable Laws.				

* Based on valid applications

Notwithstanding anything contained above in this note (4), the total uploading charges/ processing fees for applications made by Retail Individual Bidders (up to $\gtrless 0.2$ million), Non-Institutional Bidders (for an amount more than (from $\gtrless 0.2$ million and upto $\gtrless 0.5$ million)) using the UPI Mechanism would not exceed $\gtrless 10.00$ million (plus applicable taxes) and in case if the total uploading charges/ processing fees exceeds $\end{Bmatrix} 10.00$ million (plus applicable taxes) then uploading charges/ processing fees using UPI Mechanism will be paid on pro-rata basis except the fee payable to Sponsor Banks (plus applicable taxes).

All such commissions and processing fees set out above shall be paid as per the timelines in terms of the Syndicate Agreement and the Escrow and Sponsor Bank Agreement.

The processing fees for applications made by UPI Bidders may be released to the remitter banks (SCSBs) only after such banks provide a written confirmation on compliance with SEBI Circular No: SEBI/HO/CFD/DIL2/P/CIR/2021/570 dated June 2, 2021 read with SEBI Circular No: SEBI/HO/CFD/DIL2/CIR/P/2021/2480/1/M dated March 16, 2021 read with SEBI Circular No: SEBI/HO/CFD/DIL2/CIR/P/2021/2480/1/M dated March 16, 2021 read with SEBI Circular No: SEBI/HO/CFD/DIL2/CIR/P/2021/2480/1/M dated March 16, 2021 read with SEBI Circular No: SEBI/HO/CFD/DIL2/CIR/P/2021/2480/1/M dated March 16, 2021 read with SEBI Circular No: SEBI/HO/CFD/DIL2/CIR/P/2021/2480/1/M dated March 16, 2021 read with SEBI Circular No: SEBI/HO/CFD/DIL2/CIR/P/2021/2480/1/M dated March 16, 2021 read with SEBI Circular No: SEBI/HO/CFD/DIL2/CIR/P/2021/2480/1/M dated March 16, 2021 read with SEBI Circular No: SEBI/HO/CFD/DIL2/CIR/P/2022/51 dated April 20, 2022.

Interim Use of Funds

Pending utilization for the purposes described above, we undertake to temporarily invest the funds from the Net Proceeds only with scheduled commercial banks. In accordance with Section 27 of the Companies Act 2013, our Company confirms that it shall not use the Net Proceeds for buying, trading or otherwise dealing in shares of any other listed company or for any investment in the equity markets.

Bridge Loan

Our Company has not raised any bridge loans which are required to be repaid from the Net Proceeds.

Monitoring of Utilization of Funds

In terms of Regulation 41 of the SEBI ICDR Regulations, our Company has appointed CARE Ratings Limited as the Monitoring Agency to monitor the utilization of the Net Proceeds as the proposed Fresh Issue exceeds ₹ 1,000 million. Our Audit Committee and the Monitoring Agency will monitor the utilisation of the Net Proceeds and the Monitoring Agency shall submit the report required under Regulation 41(2) of the SEBI ICDR Regulations, on a quarterly basis, until such time as the Net Proceeds have been utilised in full. Our Company undertakes to place the report(s) of the Monitoring Agency on receipt before the Audit Committee without any delay.

Our Company will disclose and continue to disclose, the utilisation of the Net Proceeds, including interim use under a separate head in our balance sheet for such fiscals as required under applicable law, clearly specifying the purposes for which the Net Proceeds have been utilised, till the time any part of the Net Proceeds remains unutilised. Our Company will also, in its balance sheet for the applicable fiscals, provide details, if any, in relation to all such Net Proceeds that have not been utilised, if any, of such currently unutilised Net Proceeds. Further, our Company, on a quarterly basis, shall include the deployment of Net Proceeds under various expense heads, as applicable, in the notes to our quarterly consolidated results. Our Company will indicate investments, if any, of unutilised Net Proceeds in the balance sheet of our Company for the relevant fiscals subsequent to receipt of listing and trading approvals from the Stock Exchanges. In the event that a portion of the Net Proceeds is utilized towards potential acquisitions or strategic initiatives, details in such regard, as and when the investment is undertaken, will be published on the website of our Company and will be disclosed to the Stock Exchanges in accordance with Regulation 30 and Schedule III of the SEBI Listing Regulations, as applicable.

Pursuant to Regulation 32(3) and Part C of Schedule II, of the SEBI Listing Regulations, our Company shall, on a quarterly basis, disclose to the Audit Committee the uses and applications of the Net Proceeds. The Audit Committee shall make recommendations to our Board for further action, if appropriate. On an annual basis, our Company shall prepare a statement of funds utilised for purposes other than those stated in this Red Herring Prospectus and place it before the Audit Committee and make other disclosures as may be required until such time as the Net Proceeds remain unutilised. Such disclosure shall be made only until such time that all the Net Proceeds have been utilised in full and such certification shall be provided to the Monitoring Agency. The statement shall be certified by the Statutory Auditor of our Company in accordance with Regulation 32(5) of SEBI Listing Regulations. Furthermore, in accordance with Regulation 32(1) of the SEBI Listing Regulations, our Company shall furnish to the Stock Exchanges on a quarterly basis, a statement indicating (i) deviations, if any, in the actual utilisation of the Net Proceeds from the objects as stated above; and (ii) details of category wise variations in the actual utilisation of the Net Proceeds from the objects as stated above. This information will also be published in newspapers simultaneously with the interim or annual financial results and explanation for such variation (if any) will be included in our Director's report, after placing the same before the Audit Committee.

Variation in Objects of the Offer

In accordance with Sections 13(8) and 27 of the Companies Act 2013, our Company shall not vary the objects of the Fresh Issue unless our Company is authorized to do so by way of a special resolution of its Shareholders. In addition, the notice issued to the Shareholders in relation to the passing of such special resolution ("**Notice**") shall

specify the prescribed details and be published in accordance with the Companies Act 2013. The Notice shall simultaneously be published in the newspapers, one in English and one in Hindi, the vernacular language of the jurisdiction where our Registered Office is situated.

Appraising Entity

None of the objects for which the Net Proceeds will be utilized have been appraised by any bank/financial institution.

Other Confirmations

No part of the Net Proceeds will be paid to our Directors, our Group Company, our Key Managerial Personnel or Senior Management. Our Company has neither entered into nor has planned to enter into any arrangement/ agreements with our Directors, our Key Managerial Personnel, Senior Management or our Group Company in relation to the utilization of the Net Proceeds of the Fresh Issue.

BASIS FOR OFFER PRICE

The face value of the Equity Shares is $\gtrless 1$ each and the Offer Price is $[\bullet]$ times the face value at the lower end of the Price Band and $[\bullet]$ times the face value at the higher end of the Price Band. Investors should refer to "*Risk Factors*", "*Our Business*", "*Financial Statements*" and "*Management's Discussion and Analysis of Financial Condition and Results of Operations*" on pages 31, 186, 267 and 434, respectively, to have an informed view before making an investment decision.

I. Qualitative Factors

Some of the qualitative factors which form the basis for computing the Offer Price are:

- our ability to acquire dislocated hotels and demonstrated track record to re-rate hotel performance through renovation and/or rebranding;
- our portfolio's scale and diversification further enhanced by sector tailwinds;
- our track record to manage hotels efficiently;
- our ability to create operating efficiencies and long-term performance using analytics tools; and
- our strong governance and seasoned management team.

For further details, see "Risk Factors" and "Our Business" on pages 32 and 186, respectively.

II. Quantitative Factors

Some of information presented below relating to our Company is based on the Restated Consolidated Financial Information. For details, see *"Financial Statements"* on page 267.

Some of the quantitative factors which may form the basis for calculating the Offer Price are as follows:

1. Basic and Diluted Earnings/(loss) per Equity Share at face value of ₹ 1 each:

Year/Period ended	Basic & Diluted earnings/(loss) per Equity Share (₹)	Weight
March 31, 2023	(43.93)	3
March 31, 2022	(58.12)	2
March 31, 2021	(62.64)	1
Weighted Average	(51.78)	

Notes:

The ratios have been computed as below:

3. Weighted average number of equity shares is the number of equity shares outstanding at the beginning of the year adjusted by the number of equity shares issued during the year multiplied by the time weighting factor. The time weighting factor is the number of days for which the specific shares are outstanding as a proportion of total number of days during the year. This has been adjusted for all periods presented by giving effect to subdivision of shares subsequent to the balance sheet date.

2. Price/Earning ("P/E") ratio in relation to price band of ₹ [•] to ₹ [•] per Equity Share^{*}:

Particulars	P/E at the Floor Price (no. of times)	P/E at the Cap Price (no. of times)
Based on basic EPS for Fiscal 2023 on Restated Financial Statements	[•]	[•]
Based on diluted EPS for Fiscal 2023 on Restated Financial Statements	[•]	[•]

* To be updated at the price band stage.

a. Basic earnings/(loss) per share $(\mathbf{F}) = \text{Restated net loss attributable to equity shareholders / Weighted average number of equity shares outstanding during the year.$

b. Diluted earnings/(loss) per share $(\bar{s}) = Restated net loss attributable to equity shareholders / Weighted average number of dilutive equity shares outstanding during the year.$

^{2.} The weighted average basic and diluted earnings/(loss) is a product of basic and diluted earnings/(loss) and respective assigned weight, dividing the resultant by total aggregate weight.

3. **Industry Peer Group P/E ratio**

Particulars	P/E Ratio^
Highest	75.26
Lowest	49.55
Average	61.52

<u>Notes:</u> 2. The highest and lowest industry P/E shown above is based on the peer set provided below under "**Comparison with listed industry** P/E of the peer set provided below. For further details peers". The industry average has been calculated as the arithmetic average P/E of the peer set provided below. For further details, see "- Comparison with listed industry peers" below.

3. All the financial information for the listed peers mentioned above is sourced from the audited financial statements of the relevant companies for Fiscal 2023, as available on the websites of the Stock Exchanges.

Return on Net Worth ("RoNW") 4.

Year ended	RONW^ (%)	Weight
March 31, 2023	N.A	N.A
March 31, 2022	N.A	N.A
March 31, 2021	N.A	N.A
Weighted Average	N.A	

^Since net worth is negative the RoNW cannot be computed.

Notes:

1. Return on Net Worth = Restated loss for the year / Net worth

- 2. Net Worth = Net worth means Equity share capital + Other equity - Capital reserve.
- 3. The weighted average return on net worth is a product of return on net worth and respective assigned weight, dividing the resultant by total aggregate weight.

For further details, see "Other Financial Information - Reconciliation of Non-GAAP Measures" on page 431.

5. Net Asset Value per Equity Share (Face Value of ₹ 1 each)

NAV	Consolidated (₹)
As on March 31, 2023	(113.07)
After the Offer	
- At the Floor Price	[•]
- At the Cap Price	[•]
At Offer Price	[•]
lotas	

Notes.

Net Asset Value per Equity Share ($\overline{\mathbf{x}}$) = Net Worth / Weighted average numbers of equity shares outstanding during the year. 1.

Net Worth = Net Worth means equity share capital + Other equity - Capital reserve. 2.

3. For the purposes of calculation of Net Asset Value per Share, the per share data, has been adjusted retrospectively to give the effect of share split and the conversion of outstanding FCCDs to IFC as on March 31, 2023.

For further details, see "Other Financial Information - Reconciliation of Non-GAAP Measures" on page 431.

6. Comparison with Listed Industry Peers

Following is the comparison with our peer group companies listed in India:

									(₹ in mill	ion, unless othe	erwise specified)
Particulars	Face Value	Revenue from Operatio ns	EPS (Basic)	EPS (Diluted)	P/E	Return on Net Worth	Net Worth	Net Asset Value per Equity Share	Market Capital ization/ Total Income ***	Market Cap to Tangible Assets***	EV/ EBITDA (FY 23)***
Our Company*	1	7,385.70	(43.93)	(43.93)	NA	NA	(8,714.33)	(113.07)	[•]	[•]	[•]
Pro Forma Condensed Financial Information (SAMHI Hotels Limited and ACIC SPVs (Pro Forma))**	1	9,328.09	(31.95)	(31.95)	NA	NA	(90.55)	N.A	[•]	[•]	[•]

Particulars	Face Value	Revenue from Operatio ns	EPS (Basic)	EPS (Diluted)	P/E	Return on Net Worth	Net Worth	Net Asset Value per Equity Share	Market Capital ization/ Total Income ***	Market Cap to Tangible Assets***	EV/ EBITDA (FY 23)***
					Lis	ted Peers					
Chalet Hotels	10	11,284.67	8.94	8.94	61.6 4	11.96%	15,330.34	74.77	9.59	5.15	27.81
Lemon Tree	10	8,749.90	1.45	1.45	75.2 6	12.48%	11,257.61	14.22	9.83	2.96	22.96
Indian Hotels	1	58,099.10	7.06	7.06	59.6 3	12.24%	85,981.40	60.53	10.05	9.87	30.65
EIH	2	20,188.07	5.03	5.03	49.5	9.49%	34,693.51	55.48	7.44	7.52	22.84

* Financial information of the Company has been derived from Restated Consolidated Financial Information as at or for the financial year ended March 31, 2023

** Financial information of the SAMHI Hotels Limited and ACIC SPVs has been derived from Pro Forma Condensed Financial Information as at or for the financial year ended March 31, 2023

*** For Company to be updated in the Prospectus.

Source: All the financial information for the industry peers mentioned above is on a consolidated basis and is sourced from the annual reports as available of the respective company for the relevant year submitted to Stock Exchanges.

Notes:

- 1. All the financial information for listed industry peers mentioned above is on a consolidated basis (unless otherwise available only on standalone basis) and is sourced from the annual reports / annual results as available of the respective company for the year ended March 31, 2023 submitted to Stock Exchanges.
- 2. P/E Ratio has been computed based on the closing market price of equity shares on BSE on August 31, 2023 divided by the Diluted EPS for the year ended March 31, 2023.
- 3. *P/E ratio is not computable as EPS is negative.*
- 4. Net Asset Value per Equity Share: Net Worth / Weighted average numbers of equity shares outstanding during the year.
- 5. Return on net worth = Restated loss for the year / Net Worth
- 6. Return on Net Worth is not computable owing to losses in FY 23 for the Company and ACIC SPVs
- Net worth=Equity Share Capital+ Other Equity+ non-controlling interests -Capital Reserve
 In case of Lemon Tree Hotels Limited, only annual results for the year ended March 31, 2023 are on the Stock Exchange and hence
- 8. In case of Lemon Tree Hotels Limited, only annual results for the year ended March 51, 2023 are on the Stock Exchange and hence detailed notes to account are not available. While computing net worth above, it has been assumed that there has been no change in the capital reserve from April 1, 2022.
 9. March 2017 Annual Control of Control
- 9. Market Cap has been computed based on the closing market price of equity shares on BSE on August 31, 2023.

10. Tangible Assets = Property, Plant & Equipment + Capital Work in Progress

- 11. Enterprise Value (EV) = Market cap + Net Debt as of FY 23
- 12. EBITDA (FY 23) = Restated loss for the year + Finance Costs + Tax expense/(benefit) + Depreciation and Amortization expense + Exceptional items (gain)/loss.

For further details, see "Other Financial Information - Reconciliation of Non-GAAP Measures" on page 431.

III. Key Performance and Financial Indicators ("KPIs")

The table below sets forth the details of our KPIs that our Company considers have a bearing for arriving at the basis for Offer Price. The KPIs disclosed below have been approved by a resolution of our Audit Committee dated September 5, 2023 and the Audit Committee has confirmed that other than the key financial and operational metrics set out below, our Company has not disclosed any other key performance indicators to investors at any point of time during the three years period prior to the date of this Red Herring Prospectus. The KPIs disclosed below have been used historically by our Company to understand and analyze the business performance, which helps in analyzing the growth of various verticals in comparison to our Company's listed peers, and other relevant and material KPIs of the business of our Company that have a bearing for arriving at the Basis for Offer Price. Additionally, the KPIs have been subjected to verification and certification by Nangia & Co. LLP, Chartered Accountants, pursuant to certificate dated September 5, 2023.

The Bidders can refer to the below-mentioned KPIs, being a combination of financial and operational KPIs, to make an assessment of our Company's performances and make an informed decision.

				(₹ ii	1 million, unless ot	herwise specified)	
INR Mn	SAN	4HI Hotels Lin	itad	SAMHI Hotels Limited and ACIC SPVs			
	SAN	IIII Hotels Lill	inteu		(Proforma)		
	As at and	As at and	As at and	As at and	As at and	As at and	
	for the year	for the year	for the year	for the year	for the year	for the year	
	ended 31	ended 31	ended 31	ended 31	ended 31	ended 31	
	March 2023	March 2022	March 2021	March 2023	March 2022	March 2021	
Total Income(1)	7,614.20	3,331.04	1,792.50	9,643.66	4,419.99	NA	

A list of our KPIs for the Fiscals 2023, 2022 and 2021 is set out below:

INR Mn	SAN	1HI Hotels Lim	ited	SAMHI Hotels Limited and ACIC SPV (Proforma)			
	As at and for the year ended 31 March 2023	As at and for the year ended 31 March 2022	As at and for the year ended 31 March 2021	As at and for the year ended 31 March 2023	As at and for the year ended 31 March 2022	As at and for the year ended 31 March 2021	
Total Income Growth (Y-o-Y) ₍₂₎	128.58%	85.83%	N.A	118.18%	NA	NA	
Adjusted EDITDA(3)	2,605.95	217.93	(597.14)	3,114.64	388.68	NA	
Adjusted EBITDA Margin ₍₄₎	34.22%	6.54%	(33.31%)	32.30%	8.79%	NA	
Restated loss for the year	(3,385.86)	(4,432.53)	(4,777.27)	(3,659.03)	(4,945.28)	NA	
Restated loss for the year Margin ₍₅₎	(44.47%)	(133.07%)	(266.51%)	(37.94%)	(111.88%)	NA	
Net Borrowings(6)	26,144.10	24,156.59	22,540.95	28,339.28	27,187.05		
Net Borrowings/ Total Equity	NA	NA	NA	51.78	12.29	NA	
Inventory (No. of operating keys)(7)	3,839	4,050	4,050	4,801	5,012	NA	
Inventory Growth (8)	-	-	-	-	-	NA	
No of Hotels(9)	25	27	27	31	33	NA	
Average Room Rent(10)	5,069	3,149	2,624	5,037	3,114	NA	
Average Occupancy(11)	71.67%	45.90%	27.96%	73.00%	48.25%	NA	

Notes:

 Total Income means the Total Income as appearing in the Restated Consolidated Financial Information.
 Growth in Total Income (%) is calculated as a percentage of Total Income of the relevant year minus Total Income of the preceding year, divided by Total Income of the preceding year.

3. Adjusted EBITDA = Restated loss for the year + Finance Costs + Tax expense/(income) + Depreciation and Amortisation expense + Exceptional items (gain)/loss.

4. Adjusted EBITDA Margin = Adjusted EBITDA / Total income.

5. Restated loss for the year Margin = Restated loss for the year / Total income.

6. Net borrowings:

For Restated Consolidated Financials for SAMHI Hotels Ltd., Net borrowings = Non-current financial liabilities а. Borrowings + Current financial liabilities - Borrowings + Interest accrued on borrowings - Cash and cash equivalents -Bank balances other than cash and cash equivalents - Bank deposits (due to mature within 12 months from the reporting date) - Bank deposits (due to mature after 12 months from the reporting date)

For Pro forma Financials for SAMHI Hotels Limited and ACIC SPVs, Net borrowings = Non-current financial liabilities *b*. Borrowings + Current financial liabilities - Borrowings - Cash and cash equivalents - Bank balances other than cash and cash equivalents.

7. Inventory is the total number of operational Keys/rooms in the company's portfolio of hotels for the relevant period.

8. Inventory Growth (%) is calculated as a percentage of Inventory of the relevant year minus inventory of the preceding year, divided by Inventory of the preceding year.

9. No of Hotels are the total number of operational hotels of the relevant year.

10. Average Room Rent is calculated total revenue from sale of rooms received for a relevant year divided by the total available room night.

11. Average Occupancy is calculated the total room nights sold in a relevant year divided by the total available room nights in the same relevant year.

For further details, see "Other Financial Information - Reconciliation of Non-GAAP Measures" on page 431.

Description on the historic use of the KPIs by our Company to analyze, track or monitor the operational and/or financial performance of our Company

KPI			Explanation
Total Inco	me		Total Income is used by our management to track the revenue profile of our business and in turn helps assess the overall financial performance of our Company and size of our business.
Total	Income	Growth	Total Income Growth provides information regarding the growth of our business for
(Y-o-Y)			the respective year.
Adjusted I	EBITDA		Adjusted EBITDA provides information regarding the operational efficiency of our business.
Adjusted I	EBITDA Marg	in	Adjusted EBITDA Margin is an indicator of the operational profitability and financial performance of our business.
Restated lo	oss for the year		Restated loss for the year provides information regarding the overall profitability of our business
Restated lo	oss for the year	' Margin	Restated loss for the year Margin is an indicator of the overall profitability and financial performance of our business.

KPI	Explanation
Net borrowings	Net borrowings provides information regarding our leverage and liquidity profile of the company
Net borrowings/Total Equity	Net borrowings to Total Equity is a measure of the company's leverage over equity invested and earnings retained over time
Inventory (No. of operating keys)	Inventory refers to the no of Keys/ rooms in our portfolio which generates the revenue from room nights booked
Inventory Growth	Inventory growth is a measure of our capability to grow our portfolio over a period of time
No of Hotels	No of hotels is the measure of our portfolio size
Average Room Rent	Average room rent is a key measure of the rate (INR/ room/ night) at which we offer our inventory and is a key parameter for our revenue generation
Average Occupancy	Average occupancy is the ratio of the total number of room nights sold in a year upon the available room lights and is a measure our revenue generation capabilities over a period of time

[The remainder of this page is intentionally left blank]

IV. Comparison of KPIs with listed industry peers

	SAMI	HI Hotels Lii	mited		Iotels Limit PVs (Profo		0	halet Hotel	8		Lemon Tre	e	I	ndian Hotel	,	llion, unles	<u>s otherwise</u> EIH	specified,
	As at and for the year ended 31 March 2023		As at and for the year ended 31 March 2021	As at and for the year ended 31 March 2023	As at and for the year ended 31 March 2022	the year	As at and for the year ended 31 March 2023	As at and for the year ended 31 March 2022	As at and for the year ended 31 March 2021	As at and for the year ended 31 March 2023	As at and for the year ended 31 March 2022	As at and for the year ended 31 March 2021	for the year ended	As at and for the year ended 31 March 2022	for the year ended		for the	As at and for the year ended 31 March 2021
Total Income ⁽¹⁾	7,614.20	3,331.04	1,792.50	9,643.66	4,419.99	NA	11,779.54	5,297.39	3,075.20	8,785.66	4,162.70	2,649.79	59,488.10	32,113.80	17,398.80	20,964.07	10,439.48	5,469.88
Total Income Growth (Y-o-Y) ⁽²⁾	128.58%	85.83%	N.A	118.18%	NA	NA	122.36%	72.26%	(69.52%)	111.06%	57.10%	(60.76%)	85.24%	84.57%	(62.14%)	100.82%	90.85%	(67.34%)
Adjusted EDITDA ⁽³⁾	2,605.95	217.93	(597.14)	3,114.64	388.68	NA	5,023.04	1,138.72	253.28	4,511.43	1,326.92	745.28	19,434.60	5,599.10	(1,970.40)	6,649.32	464.06	(2,419.56)
Adjusted EBITDA Margin ⁽⁴⁾	34.22%	6.54%	(33.31%)	32.30%	8.79%	NA	42.64%	21.50%	8.24%	51.35%	31.88%	31.42%	32.67%	17.44%	(11.32%)	31.72%	4.45%	(44.23%)
Restated loss for the year	(3,385.86)	(4,432.53)	(4,777.27)	(3,659.03)	(4,945.28)	NA	1,832.90	(814.69)	(1,391.28)	1,405.40	(1,373.62)	(1,865.42)	10,528.30	(2,649.70)	(7,956.3)	3,290.97	(950.58)	(3,754.46)
Restated loss for the year Margin ⁽⁵⁾	(44.47%)	(133.07%)	(266.51%)	(37.94%)	(111.88%)	NA	15.56%	(15.38%)	(45.24%)	16.00%	(33.00%)	(70.40%)	17.70%	(8.25%)	(45.73%)	15.70%	(9.11%)	(68.64%)
Net Borrowings ⁽⁶⁾	26,144.10	24,156.59	22,540.95	28,339.28	27,187.05		26,718.91	24,341.37	20,125.56	17,182.50	16,443.63	15,441.24	(2,351.7)	7,969.50	34,792.10	(4,018.54)	730.11	1,350.50
Net Borrowings/ Total Equity	NA	NA	NA	51.78	12.29	NA	1.74	1.83	1.43	1.53	1.48	1.24	(0.03)	0.10	0.82	(0.12)	0.02	0.04
Inventory (No. of operating keys) ⁽⁷⁾	3,839	4,050	4,050	4,801	5,012	NA	2634	2,554	2,554	8,382	8,489	8,309	21,993	20,581	19,425	4,269	4,499	4,567
Inventory Growth	-	-	-	-	-	NA	3.13%	0.00%	17.21%	(1.26%)	2.17%	3.78%	6.86%	5.95%	2.65%	(5.11%)	(1.49%)	N.A.
No of Hotels ⁽⁹⁾	25	27	27	31	33	NA	8	7	7	88	87	84	191	175	165	30	30	30
Average Room Rent ⁽¹⁰⁾	5,069	3,149	2,624	5,037	3,114	NA	9,169	4,576	4,040	N.A.	3,459	2,615	13,736	9,717	7351	N.A.	N.A.	N.A.
Average Occupancy ⁽¹¹⁾	71.67%	45.90%	27.96%	73.00%	48.25%	NA	72.00%	51.00%	30.00%	N.A.	46.00%	39.80%	72.00%	53.00%	39.00%	N.A.	N.A.	N.A.

Source: All the financial information for the industry peers mentioned above is on a consolidated basis and is sourced from the annual reports as available of the respective company for the relevant period/year submitted to Stock Exchanges.

Notes:

1. Total Income means the Total Income as appearing in the Restated Consolidated Financial Information.

2. Growth in Total Income (%) is calculated as a percentage of Total Income of the relevant year minus Total Income of the preceding year, divided by Total Income of the preceding year.

3. Adjusted EBITDA = Restated loss for the year + Finance Costs + Tax expense/(benefit) + Depreciation and Amortisation expense + Exceptional items (gain)/loss.

4. Adjusted EBITDA Margin = Adjusted EBITDA / Total income.

5. Restated loss for the year Margin = Restated loss for the year / Total income.

6. Net borrowings:

- a. For Restated Consolidated Financials for SAMHI Hotels Ltd., Net borrowings = Non-current financial liabilities Borrowings + Current financial liabilities Borrowings + Interest accrued on borrowings Cash and cash equivalents Bank balances other than cash and cash equivalents Bank deposits (due to mature within 12 months from the reporting date) Bank deposits (due to mature after 12 months from the reporting date)
- b. For Pro forma Financials for SAMHI Hotels Limited and ACIC SPVs, Net borrowings = Non-current financial liabilities Borrowings + Current financial liabilities Borrowings Cash and cash equivalents Bank balances other than cash and cash equivalents.
- 7. Inventory is the total number of operational Keys/ rooms in the company's portfolio of hotels for the relevant year.
- 8. Inventory Growth (%) is calculated as a percentage of Inventory of the relevant year minus inventory of the preceding year, divided by Inventory of the preceding year.
- 9. No of Hotels are the total number of operational hotels of the relevant year.
- 10. Average Room Rent is calculated total revenue from sale of rooms received for a relevant year divided by the total available room night. a. For certain hotels, ARRs are not calculable as annual data is not published
- 11. Average Occupancy is calculated the total room nights sold in a relevant year divided by the total available room nights in the same relevant year.
 - a. For certain hotels, Occupancies are not calculable as annual data is not published.

For further details, see "Other Financial Information – Reconciliation of Non-GAAP Measures" on page 431.

Comparison of liquidity ratios with listed industry peers:

		HI Hotels mited			otels Limit Vs (Pro fo			Chalet		L	emon Tre	e	In	dian Hote	els		EIH		Ind	ustry Ave	rage
		nd for th cial Year			or the Fin Year	ancial		ut and for nancial Ye			it and for nancial Yo			ut and for nancial Yo			t and for a ancial Ye			it and foi iancial Y	
	2023	2022	2021	2023	2022	2021	2023	2022	2021	2023	2022	2021	2023	2022	2021	2023	2022	2021	2023	2022	2021
Current ratio ⁽¹⁾ (in times)	0.26	0.55	0.30	0.30	0.56	N.A.	0.65	0.76	0.73	0.37	0.52	0.78	1.22	1.36	0.39	1.73	0.97	1.12	0.99	0.90	0.74
Quick ratio ⁽²⁾ (in times)	0.20	0.46	0.24	0.23	0.46	N.A.	0.17	0.17	0.10	0.23	0.35	0.58	1.07	1.19	0.25	1.48	0.69	0.84	0.73	0.60	0.45
Cash ratio ⁽³⁾ (in times)	0.14	0.40	0.21	0.16	0.39	N.A.	0.11	0.12	0.06	0.07	0.24	0.48	0.85	1.06	0.18	1.04	0.51	0.64	0.52	0.48	0.35

(1) Current ratio = (Total current assets - Assets held for sale) / Total current liabilities.

⁽²⁾ Quick ratio = (Trade receivables + Cash and cash equivalents + Bank balances other than cash and cash equivalents above) / Total current liabilities.

(3) Cash ratio = (Cash and cash equivalents + Bank balances other than cash and cash equivalents above) / Total current liabilities.

For further details, see "Other Financial Information - Reconciliation of Non-GAAP Measures" on page 431.

Apart from the ACIC Acquisition, our Company has not undertaken a material acquisition or disposition of assets / business for the periods that are covered by the KPIs and accordingly, no comparison of KPIs over time apart from as mentioned above in the table based on additions or dispositions to the business, have been provided.

The above KPIs of our Company have also been disclosed, along with other key financial and operating metrics, in "Our Business" and "Management's Discussion and Analysis of Financial Condition and Results of Operations" beginning on pages 186 and 434, respectively. All such KPIs have been defined consistently and precisely in "Definitions and Abbreviations – Conventional and General Terms and Abbreviations" beginning on page 13.

Our Company shall continue to disclose the KPIs disclosed hereinabove in this section on a periodic basis, at least once in a year (or for any lesser period as determined by the Board of our Company), for a duration of one year after the date of listing of the Equity Shares, or until the utilization of Offer Proceeds, whichever is later, on the Stock Exchanges pursuant to the Offer, or for such other period as may be required under the SEBI ICDR Regulations

V. Justification for Basis for Offer Price

1. The price per share of our Company based on the primary/ new issue of shares (equity/ convertible securities

The details of the Equity Shares or convertible securities, excluding shares issued under the ESOP Scheme and issuance of bonus shares, during the 18 months preceding the date of this Red Herring Prospectus, where such issuance is equal to or more that 5% of the fully diluted paid-up share capital of our Company (calculated based on the pre-Offer capital before such transaction(s) and excluding ESOPs granted but not vested), in a single transaction or multiple transactions combined together over a span of rolling 30 days are as follows:

Date		Name o	of Allotee:		No of Equity share allotted	% of paid-up capital (fully diluted prior to allotment)	Price per Equity Shares allotted (₹)	Total cost (₹ in million)
February 2 2023	27,	Sarvara Fund I	Investme	ent	8,202,419	6.68	184.85	1,516.22
August 2023	10,	ACIC Mauritius Mauritius		IC	37,462,680	30.51	238.15	8,921.79
Weighted Acquisition		verage	Cost	of			228.58	

Pursuant to a board resolution dated August 9, 2023 along with filing of Form PAS-3 with the Registrar of Companies ("ROC") on August 10, 2023, the Company allotted an aggregate of 37,462,680 Equity Shares in accordance with the Share subscription and purchase agreement dated March 30, 2023 executed among our Company, ACIC SPVs and Asiya Capital (i.e., ACIC Mauritius 1 and ACIC Mauritius 2, and such agreement, the "ACIC SPA").

2. The price per share of our Company based on secondary sale/ acquisitions of shares (equity / convertible securities)

There have been no secondary sale / acquisitions of Equity Shares or any convertible securities, where the Selling Shareholders, or Shareholder(s) having the right to nominate director(s) in the board of directors of our Company are a party to the transaction (excluding gifts), during the 18 months preceding the date of this Red Herring Prospectus, where either acquisition or sale is equal to or more than 5% of the fully diluted paid up share capital of our Company (calculated based on the pre-Offer capital before such transaction/s and excluding employee stock options granted but not vested), in a single transaction or multiple transactions combined together over a span of rolling 30 days.

3. The Floor Price is [•] times and the Cap Price is [•] times the weighted average cost of acquisition at which the Equity Shares were issued by our Company, or acquired or sold by the Selling Shareholders or other Shareholders with rights to nominate directors are disclosed below:

Past transactions	Weighted average cost of acquisition (₹)	Floor Price (₹)*	Cap Price (₹)*
Weighted average cost of acquisition for last 18 months for primary / new issue of shares (equity/ convertible securities), excluding shares issued under shares issued under an employee stock option plan/employee stock option scheme, and issuance of bonus shares, during the 18 months preceding the date of this Red Herring Prospectus, where such issuance is equal to or more than five per cent of the fully diluted paid-up share capital of our Company (calculated based on the pre-issue capital before such transaction/s and excluding employee stock options granted but not vested), in a single transaction or multiple transactions combined together over a span of rolling 30 days	228.58	[•] times	[●] times
Weighted average cost of acquisition for last 18 months for secondary sale/acquisition of shares equity/convertible securities), where promoter/ promoter group entities or Selling Shareholders or shareholder(s) having the right to nominate director(s) in the Board are a party to the transaction (excluding gifts), during the 18 months preceding the date of filing of this Red Herring Prospectus, where either acquisition or sale is equal to or more than five per cent of the fully diluted paid-up share capital of the Company (calculated based on the pre-issue capital before such transaction/s and excluding employee stock options granted but not vested), in a single transaction or multiple transactions combined together over a span of rolling 30 days	N.A^	[●] times	[●] times

^ There were no secondary sales / acquisition of shares (equity/ convertible securities) transactions in last 18 months prior to the date of this Red Herring Prospectus.

4. Detailed explanation for Offer Price/Cap Price being [●] times of weighted average cost of acquisition of primary issuance price/secondary transaction price of Equity Shares (set out in point 8 above) along with our Company's key financial and operational metrics and financial ratios for Fiscal 2023, 2022 and 2021.

[•]*

Note: This will be included on finalisation of Price Band.

5. Explanation for Offer Price/Cap Price being [•] price of weighted average cost of acquisition of primary issuance price/secondary transaction price of Equity Shares (set out in point 8 above) in view of the external factors which may have influenced the pricing of the Offer.

[•]*

Note: This will be included on finalisation of Price Band.

The Offer Price is $[\bullet]$ times of the Face Value of the Equity Shares. The Offer Price of $\mathbf{\xi}$ $[\bullet]$ has been determined by our Company, Blue Chandra and GSA in consultation with the BRLMs, on the basis of demand from investors for the Equity Shares through the Book Building Process and is justified in view of the above qualitative and quantitative parameters.

Investors should read the above-mentioned information along with "*Risk Factors*", "*Our Business*" and "*Financial Statements*" on pages 32, 186 and 267, respectively, to have a more informed view. The trading price of the Equity Shares of our Company could decline due to the factors mentioned in "*Risk Factors*" beginning on page 32 and you may lose all or part of your investments.

STATEMENT OF POSSIBLE SPECIAL TAX BENEFITS

The Board of Directors SAMHI Hotels Limited Caspia Hotels Delhi, District Centre Crossing, Opp. Galaxy Toyota Outer Ring Road, Haiderpur, Shalimar Bagh, Delhi -110088

Date: 5 September 2023

Subject: Statement of possible special tax benefits ("the Statement") available to SAMHI Hotels Limited ("the Company"), its shareholders and its material subsidiaries prepared in accordance with the requirement under Schedule VI – Part A - Clause (9) (L) of Securities and Exchange Board of India (Issue of Capital and Disclosure Requirements) Regulations, 2018 ("the ICDR Regulations")

This report is issued in accordance with the Engagement Letter dated 24 July 2023.

We hereby report that the enclosed Annexure I and Annexure II prepared by the Company, initialed by us for identification purpose, states the possible special tax benefits available to the Company, its shareholders and its material subsidiaries, which is defined in Annexure I (List of Material Subsidiaries considered as part of the Statement), under direct and indirect taxes (together "the Tax Laws"), presently in force in India as on the signing date, which are defined in Annexure I. These possible special tax benefits are dependent on the Company, its shareholders and its Material Subsidiaries fulfilling the conditions prescribed under the relevant provisions of the Tax laws. Hence, the ability of the Company, its shareholders and its Material Subsidiaries to derive these possible special tax benefits is dependent upon their fulfilling such conditions, which is based on business imperatives the Company and its Material Subsidiaries may face in the future and accordingly, the Company, its shareholders and its Material Subsidiaries may or may not choose to fulfill.

The benefits discussed in the enclosed Annexure II cover the possible special tax benefits available to the Company, its shareholders and its Material Subsidiaries and do not cover any general tax benefits available to the Company, its shareholders and its Material Subsidiaries. Further, the preparation of the enclosed Annexure II and its contents is the responsibility of the Management of the Company. We were informed that the Statement is only intended to provide general information to the investors and is neither designed nor intended to be a substitute for professional tax advice. In view of the individual nature of the tax consequences and the changing tax laws, each investor is advised to consult his or her own tax consultant with respect to the specific tax implications arising out of their participation in the proposed initial public offering of equity shares of the Company (the "Proposed Offer") particularly in view of the fact that certain recently enacted legislation may not have a direct legal precedent or may have a different interpretation on the possible special tax benefits, which an investor can avail. Neither we are suggesting nor advising the investors to invest money based on the Statement.

We conducted our examination in accordance with the "Guidance Note on Reports or Certificates for Special Purposes (Revised 2016)" (the "Guidance Note") issued by the Institute of Chartered Accountants of India. The Guidance Note requires that we comply with ethical requirements of the Code of Ethics issued by the Institute of Charted Accountants of India.

We have complied with the relevant applicable requirements of the Standard on Quality Control (SQC) 1, Quality Control for Firms that Perform Audits and Reviews of Historical Financial information, and Other Assurance and Related Services Engagements.

We do not express any opinion or provide any assurance as to whether:

- i) the Company, its shareholders and its Material Subsidiaries will continue to obtain these possible special tax benefits in future; or
- ii) the conditions prescribed for availing the possible special tax benefits where applicable, have been/would be met with.

The contents of the enclosed Annexures are based on the information, explanation and representations obtained from the Company and its Material Subsidiaries, and on the basis of our understanding of the business activities and operations of the Company and its Material Subsidiaries.

Our views expressed herein are based on the facts and assumptions indicated to us. No assurance is given that the revenue authorities/ courts will concur with the views expressed herein. Our views are based on the existing provisions of the Tax Laws and its interpretation, which are subject to change from time to time. We do not assume responsibility to update the views consequent to such changes. We shall not be liable to the Company for any claims, liabilities or expenses relating to this assignment except to the extent of fees relating to this assignment, as finally judicially determined to have resulted primarily from bad faith or intentional misconduct. We will not be liable to the Company and any other person in respect of this Statement, except as per applicable law.

We hereby give consent to include this Statement in the red herring prospectus and prospectus in connection with the Proposed Offer, and it is not to be used, referred to or distributed for any other purpose without our prior written consent.

For B S R & Co. LLP *Chartered Accountants* ICAI Firm's Registration No: 101248W/W-100022

Rahul Nayar Partner Membership number: 508605 ICAI UDIN: 23508605BGZYIL8719

Place: Gurugram Date: 5 September 2023

ANNEXURE I

LIST OF DIRECT AND INDIRECT TAX LAWS ('TAX LAWS')

S No.	Details of tax laws	
1.	Income-tax Act, 1961 and Income-tax Rules, 1962	
2.	Central Goods and Services Tax Act, 2017	
3.	Integrated Goods and Services Tax Act, 2017	
4.	State Goods and Services Tax Act, 2017	

LIST OF MATERIAL SUBSIDIARIES CONSIDERED AS PART OF THE STATEMENT (Note 1)

- 1. CASPIA Hotels Private Limited
- 2. Barque Hotels Private Limited
- 3. SAMHI JV Business Hotels Private Limited
- 4. SAMHI Hotels (Ahmedabad) Private Limited
- 5. Ascent Hotels Private Limited
- 6. Argon Hotels Private Limited

Note 1: Material subsidiaries identified in accordance with the Securities and Exchange Board of India (Listing Obligations and Disclosure Requirements) Regulations, 2015, includes a subsidiary whose income or net worth in the immediately preceding accounting year (i.e. 31 March 2023) exceeds 10% of the consolidated income or consolidated net worth respectively, of the holding company and its subsidiaries in the immediate preceding year.

ANNEXURE II

STATEMENT OF POSSIBLE SPECIAL TAX BENEFITS AVAILABLE TO SAMHI HOTELS LIMITED ("THE COMPANY") AND ITS SHAREHOLDERS AND ITS MATERIAL SUBSIDIARIES UNDER THE APPLICABLE DIRECT AND INDIRECT TAXES ("TAX LAWS")

Outlined below are the Possible Special Tax Benefits available to the Company, its shareholders and its Material Subsidiaries under the Tax Laws. These Possible Special Tax Benefits are dependent on the Company, its shareholders and its Material Subsidiaries fulfilling the conditions prescribed under the Tax Laws. Hence, the ability of the Company and its shareholders and its Material Subsidiaries to derive the Possible Special Tax Benefits is dependent upon fulfilling such conditions, which are based on business imperatives it faces in the future, it may or may not choose to fulfill.

UNDER THE DIRECT TAXES

A. Special tax benefits available to the Company and its Material Subsidiaries

Lower corporate tax rates on income of domestic companies - Section 115BAA of the Income-tax Act, 1961 ('the Act')

A new section 115BAA has been inserted in the Act by the Taxation Laws (Amendment) Act, 2019 ("the Amendment Act, 2019") w.e.f. from FY 2019-20 relevant to AY 2020-21. Section 115BAA grants an option to a domestic company to be governed by the section from a particular assessment year. If a company opts for section 115BAA of the Act, it can pay corporate tax at a reduced rate of 25.168% (22% plus surcharge of 10% and cess of 4%) and the option once exercised shall apply to subsequent assessment years. In such a case, the Company may not be allowed to claim any of the following deductions/exemptions:

- (i) Deduction under the provisions of section 10AA (deduction for units in Special Economic Zone)
- (ii) Deduction under clause (iia) of sub-section (1) of section 32 (Additional depreciation)
- (iii) Deduction under section 32AD or section 33AB or section 33ABA (Investment allowance in backward areas, Investment deposit account, site restoration fund)
- (iv) Deduction under sub-clause (ii) or sub-clause (iii) or sub-section (1) or sub-section (2AA) or sub-section (2AB) of section 35 (Expenditure on scientific research)
- (v) Deduction under section 35AD or section 35CCC (Deduction for specified business, agricultural extension project)
- (vi) Deduction under section 35CCD (Expenditure on skill development)
- (vii) Deduction under any provisions of Chapter VI-A other than the provisions of section 80JJAA or Section 80M
- (viii) No set off of any loss carried forward or depreciation from any earlier assessment year, if such loss or depreciation is attributable to any of the deductions referred from clause (i) to (vii) above
- (ix) No set off of any loss or allowance for unabsorbed depreciation deemed so under section 72A, if such loss or depreciation is attributable to any of the deductions referred from clause (i) to (vii) above

Further, it was clarified by CBDT vide Circular No. 29/ 2019 dated 2 October 2019 that if the Company opts for concessional income tax rate under section 115BAA, the provisions of section 115JB regarding Minimum Alternate Tax (MAT) are not applicable. Further, such Company will not be entitled to claim tax credit relating to MAT.

In this regard, the Company and its material subsidiaries have opted to be covered under the provisions of Section 115BAA of the Act and would be eligible for a reduced tax rate of 22% (25.168% along with surcharge and cess) from AY 2020-21.

Deduction in respect of inter-corporate dividends – Section 80M of the Act

As per the provisions of Section 80M of the Act, inserted with effect from 01 April 2021, a domestic company, shall be allowed to claim a deduction of dividend income earned from any other domestic company or a foreign company or a business trust. However, such deduction shall be restricted to the amount of dividend distributed by it to its shareholders on or before the due date i.e., one month prior to the date of furnishing the return of income under sub-section (1) of section 139 of the Act.

Deductions in respect of employment of new employees – Section 80JJAA of the Act

As per Section 80JJAA of the Act, where a company is subject to tax audit under Section 44AB of the Act and derives income from business, it shall be allowed to claim a deduction of an amount equal to 30% of additional employee cost (*relating to specified category of employees*) incurred in the course of such business in a previous year, for 3 consecutive assessment years including the assessment year relevant to the previous year in which such additional employment cost is incurred.

The eligibility to claim the deduction is subject to fulfilment of prescribed conditions specified in sub-section (2) of Section 80JJAA of the Act.

Note: The Company is presently not claiming deduction under Section 80JJAA of the Act. However, this deduction could be claimed in the future subject to fulfillment of the conditions discussed above.

B. Special tax benefits available to the Shareholders of the Company

- As per Section 112A of the Act, long-term capital gains arising from transfer of an equity share, or a unit of an equity-oriented fund or a unit of a business trust shall be taxed at 10% (*without indexation*) of such capital gains subject to fulfillment of prescribed conditions under the Act as well as per Notification No. 60/2018/F. No.370142/9/2017-TPL dated 1 October 2018. It is worthwhile to note that tax shall be levied where such capital gains exceed INR 100,000.
- Section 112 of the Act provides for taxation of long-term capital gains:

In case of a domestic company / resident, amount of income-tax on long-term capital gains arising from the transfer of a capital asset shall be computed at the rate of 20%.

In case of non-resident (not being a company) or a foreign company, the amount of income-tax on long-term capital gains arising from the transfer of a capital asset (*being unlisted securities or shares of a company not being a company in which the public are substantially interested*) shall be calculated at the rate of 10% without giving effect to the first and second proviso to section 48.

Further, where the tax payable is payable in respect of any income arising from the transfer of a long-term capital asset, being listed securities (other than a unit) or zero-coupon bond, then such income will be subject to tax at the rate of 10% of the amount of capital gains before giving effect to the provisions of the second proviso to section 48.

- As per section 111A of the Act, short term capital gains arising from transfer of an equity share, or a unit of an equity-oriented fund or a unit of a business trust shall be taxed at 15% subject to fulfillment of prescribed conditions under the Act.
- As per section 115E of the Act, long term capital gains arising to non-resident Indian from transfer of shares in an Indian company which the shareholder has acquired in convertible foreign exchange shall be taxed at the rate of 10% subject to fulfilment of prescribed conditions under the Act.
- Dividend income earned by the shareholders would be taxable in their hands and the Company would be required to deduct tax at source on the dividend paid to the shareholders, at applicable rates. However, in case of domestic corporate shareholders, deduction under Section 80M of the Act would be available on fulfilling the conditions (*as discussed above*). In case of shareholders who are individuals, Hindu Undivided Family, Association of Persons, Body of Individuals, and every artificial juridical person, surcharge would be restricted to 15%, irrespective of the amount of dividend.
- As per section 115A of the Act, dividend income earned by a non-resident (not being a company) or by a foreign company, shall be taxed at the rate of 20% subject to fulfilment of prescribed conditions under the Act.
- Further, any income by way of capital gains, dividends accruing to non-residents may be subject to withholding tax per the provisions of the Act or under the relevant Double Taxation Avoidance Agreement ('DTAA'),

whichever is more beneficial to such non-resident. However, where such non-resident has obtained a lower withholding tax certificate from the tax authorities, the withholding tax rate would be as per the said certificate. The non-resident shareholders can also avail credit of any taxes paid by them, subject to local laws of the country in which such shareholder is resident.

In respect of non-resident shareholders, the tax rates and the consequent taxation (in relation to capital gains, dividends etc.) shall be further subject to any benefits available under the applicable DTAA, if any, between India and the country in which the non-resident has fiscal domicile.

NOTES:

- 1. This Annexure is as per the Income-tax Act, 1961 as amended by the Finance Act, 2023 read with relevant rules, circulars and notifications applicable for the Financial Year 2022-23 relevant to the Assessment Year 2023-24, presently in force in India.
- 2. The ability of the Company or its shareholders to derive the tax benefits is dependent upon fulfilling such conditions, which based on the business imperatives, the Company or its shareholders may or may not choose to fulfil.
- 3. The Statement has been prepared on the basis that the shares of the Company will be listed on a recognized stock exchange in India.
- 4. The above Statement of possible special tax benefits sets out the provisions of Tax Laws in a summary manner only and is not a complete analysis or listing of all the existing and potential tax consequences of the purchase, ownership and disposal of equity shares of the Company.
- 5. This Statement does not discuss any tax consequences in any country outside India of an investment in the equity shares of the Company. The shareholders / investors in any country outside India are advised to consult their own professional advisors regarding possible income tax consequences that apply to them under the laws of such jurisdiction.
- 6. No assurance is provided that the revenue authorities/courts will concur with the views expressed herein. Our views are based on the existing provisions of law and its interpretation, which are subject to changes from time to time. We do not assume responsibility to update the views consequent to such changes.

UNDER THE INDIRECT TAXES

A. Special tax benefits available to the Company

There are no special tax benefits available to the Company under the Indirect Taxes.

B. Special tax benefits available to Shareholders

There are no special tax benefits available to the Shareholders under the Indirect Taxes.

C. Special tax benefits available to Material Subsidiaries

There are no special tax benefits available to the Material Subsidiaries under the Indirect Taxes.

NOTES:

- 1. The above is as per the current Tax Laws.
- 2. The above Statement of possible special tax benefits sets out the provisions of Tax Laws in a summary manner only and is not a complete analysis or listing of all the existing and potential tax consequences of the purchase, ownership and disposal of equity shares of the Company.

3. This Statement does not discuss any tax consequences in any country outside India of an investment in the equity shares of the Company. The shareholders / investors in any country outside India are advised to consult their own professional advisors regarding possible income tax consequences that apply to them under the laws of such jurisdiction.

For SAMHI Hotels Limited

Ashish Jakhanwala

Managing Director and CEO

Place: Gurugram Date: September 5, 2023 Date: September 3, 2023

To,

The Board of Directors Duet India Hotels (Pune) Private Limited ("Material Subsidiary") Plot 336, SF, Udyog Vihar-Phase IV Industrial Complex, Dhundahera Gurugram, Haryana-122016

Dear Sirs,

Subject: Statement of possible special tax benefits ("the Statement") available to Duet India Hotels (Pune) Private Limited ("Material Subsidiary") prepared in accordance with the requirement under Schedule VI — Part A - Clause (9) (L) of Securities and Exchange Board of India (Issue of Capital and Disclosure Requirements) Regulations, 2018 ("the ICDR Regulations").

This report is issued in accordance with the terms of Engagement Letter

We hereby report that the enclosed Annexure I and Annexure II prepared by the Material Subsidiary, initialed by us for identification purpose, states the possible special-tax benefits available to the Material Subsidiary, under direct and indirect taxes (together "the Tax Laws"), presently in force in India as on the signing date, which are defined in Annexure I. These possible special tax benefits are dependent on the Material Subsidiary fulfilling the conditions prescribed under the relevant provisions of the Tax laws. Hence, the ability of the Material Subsidiary to derive these possible special tax benefits is dependent upon their fulfilling such conditions, which is based on business imperatives the Material Subsidiary may face in the future and accordingly, the Material Subsidiary may or may not choose to fulfill.

The benefits discussed in the enclosed Annexure II cover the possible special tax benefits available to the Material Subsidiary and do not cover any general tax benefits available to the Material Subsidiary. Further, the preparation of the enclosed Annexure II and its contents is the responsibility of the Management of the Material Subsidiary. We were informed that the Statement is only intended to provide general information to the investors and is neither designed nor intended to be a substitute for professional tax advice. In view of the individual nature of the tax consequences and the changing tax laws, each investor is advised to consult his or her own tax consultant with respect to the specific tax implications arising out of their participation in the proposed initial public offering of equity shares of the Company (the "Proposed Offer") particularly in view of the fact that certain recently enacted legislation may not have a direct legal precedent or may have a different interpretation on the possible special tax benefits, which an investor can avail. Neither we are suggesting nor advising the investors to invest money based on the Statement.

We conducted our examination in accordance with the "Guidance Note on Reports or Certificates for Special Purposes (Revised 2016)" (the "Guidance Note") issued by the Institute of Chartered Accountants of India. The Guidance Note requires that we comply with ethical requirements of the Code of Ethics issued by the Institute of Charted Accountants of India.

We have complied with the relevant applicable requirements of the Standard on Quality Control (SQC) 1, Quality Control for Firms that Perform Audits and Reviews of Historical Financial information, and Other Assurance and Related Services Engagements.

We do not express any opinion or provide any assurance as to whether:

i) the Material Subsidiary will continue to obtain these possible special tax benefits in future; or

ii) the conditions prescribed for availing the possible special tax benefits where applicable, have been/would be met with.

The contents of the enclosed Annexures are based on the information, explanation and representations obtained from the Material Subsidiary and on the basis of our understanding of the business activities and operations of the Material Subsidiary.

Our views expressed herein are based on the facts and assumptions indicated to us. No assurance is given that the revenue authorities/ courts will concur with the views expressed herein. Our views are based on the existing provisions

of the Tax Laws and its interpretation, which are subject to change from time to time. We do not assume responsibility to update the views consequent to such changes. We shall not be liable to the Material Subsidiary for any claims, liabilities or expenses relating to this assignment except to the extent of fees relating to this assignment, as finally judicially determined to have resulted primarily from bad faith or intentional misconduct. We will not be liable to the Material Subsidiary and any other person in respect of this Statement, except as per applicable law.

We hereby give consent to include this Statement in the draft red herring prospectus, red herring prospectus and prospectus in connection with the Proposed Offer, and it is not to be used, referred to or distributed for any other purpose without our prior written consent.

Yours Sincerely, For and on behalf of Lodha & Co. Chartered Accountants ICAI Firm Registration No: 301051E

Name: GAURAV LODHA Designation: Partner Membership Number: 507462 UDIN: 23507462BGVDRX8081 Place: Delhi

ANNEXURE I

LIST OF TAX LAWS

Sr. No.	Details of tax laws
1.	Income-tax Act, 1961 and Income-tax Rules, 1962
2.	Central Goods and Service Tax Act, 2017
3.	State Goods and Service Tax Act, 2017
4.	Integrated Goods and Service Tax Act, 2017

ANNEXURE II

STATEMENT OF SPECIAL TAX BENEFITS AVAILABLE TO THE DUET INDIA HOTELS (PUNE) PRIVATE LIMITEDUNDER THE APPLICABLE TAX LAWS IN INDIA – INCOME TAX ACT, 1961

Outlined below are the special tax benefits available to Duet India Hotels (Pune) Private Limited (the "**Material Subsidiary**") under the Income-tax Act, 1961 (the "**Act**') as amended by the Finance Act 2023, i.e. applicable for the Financial Year 2023-24 relevant to the Assessment Year 2024-25, presently in force in India.

1. Special Tax Benefits available to the Company

A. Lower corporate tax rate under Section 115BAA of the Act and MAT credit under Section 115JAA of the Act A new Section 115BAA has been inserted by the Taxation Laws (Amendment) Act, 2019 (the "Amendment Act, 2019") w.e.f. FY 2019-20 granting an option to domestic companies to compute corporate tax at a reduced rate of 25.17% (22% plus surcharge of 10% and cess of 4%), provided such companies do not avail specified exemptions/ incentives.

Furthermore, the option under Section 115BAA of the Act once exercised cannot be subsequently withdrawn for the same or any future financial year.

The Amendment Act, 2019 further provides that domestic companies availing such option will not be required to pay Minimum Alternate Tax ("MAT") under Section 115JB. The CBDT has further issued Circular 29/2019 dated October 02, 2019 clarifying that since the MAT provisions under Section 115JB itself would not apply where a domestic company exercises option of lower tax rate under Section 115BAA, MAT credit would not be available. In case the Material Subsidiary opts for concessional tax rate under Section 115BAA of the Act, it shall not be eligible to claim and carry forward the MAT credit available.

B. Deduction under Section 35AD of the Act

As per the provisions of Section 35AD of the Act, a company engaged in specified business (building and operating, anywhere in India, a hotel of two star or above category as classified by the Central Government) is entitled to a deduction of 100% of the capital expenditure incurred for the purpose of said business carried on by it during the previous year in which such expenditure is incurred by him, subject to fulfilment of prescribed conditions.

In this regard, the benefit under section 35AD shall be available for specified business (i.e., in the present case building and operating a new hotel of two-star category or above provided it commences operations on or after the 1st day of April 2010.

The Material Subsidiary has not yet opted to pay concessional tax rate under Section 115BAA of the Act for AY 2024-25 and hence may be eligible to claim deduction under Section 35AD of the Act subject to satisfaction of the aforesaid conditions. In case the Material Subsidiary opts for concessional tax rate under Section 115BAA of the Act, it shall not be eligible to claim deduction under Section 35AD of the Act.

C. Section 80M - Deduction in respect of inter-corporate dividends

A new Section 80M has been inserted by the Finance Act, 2020 w.e.f. April 1, 2020 providing for deduction from gross total income of a domestic company, of an amount equal to dividends received by such company from another domestic company or a foreign company or a business trust as does not exceed the amount of dividend distributed by it on or before one month prior to the date of filing its tax return as prescribed under Section 139(1) of the Act.

Where the Material Subsidiary receives any such dividend during a Financial Year and also, distributes dividend to its shareholders before the aforesaid date, as may be relevant to the said Financial Year, it shall be entitled to the deduction under Section 80M of the Act. It may further be noted that deduction under section 80M of the Act shall be available to the company irrespective of whether it opts for concessional regime under section 115BAA of the Act or not.

UNDER THE INDIRECT TAXES

Special tax benefits available to the Material Subsidiary

There are no special tax benefits available to the Material Subsidiary under the Indirect Taxes.

Notes:

- a) This Annexure sets out only the special tax benefits available to the Material Subsidiary under the current Income-tax Act, 1961 (the "Act") and GST law, as amended by the Finance Act, 2023 applicable for the Financial Year 2023-24 relevant to the Assessment Year 2024-25, presently in force in India.
- b) The special tax benefits are dependent on the Material Subsidiary fulfilling the conditions prescribed under the relevant provisions of the Indian Income-tax regulations. Hence, the ability of the Material Subsidiary to derive the tax benefits is dependent upon fulfilling such conditions, which based on the business imperatives, the Material Subsidiary may or may not choose to fulfil.

As per Section 2 of chapter II of Finance Act, 2023 (Rates of Income-tax), Income-tax shall be charged at the rates specified in Part I of the First Schedule in assessment year 2024-25. Further, the Material Subsidiary also has an option as per the provisions of Section 115BAA of the Act to opt for reduced tax rate of 22% (plus applicable surcharge and health and education cess) subject to fulfilment of certain conditions specified in the said Section. Such option once exercised shall apply to all subsequent assessment years.

Where such an option is exercised, the Material Subsidiary will not be allowed to claim any of the following deductions/exemptions:

(i) Deduction under Section 10AA of the Act (deduction in respect of newly established units in Special Economic Zone);

(ii) Deduction under clause (iia) of sub-section (1) of Section 32 of the Act (Additional depreciation);

(iii) Deduction under Section 32AD, Section 33AB, or Section 33ABA of the Act (Investment in new plant or machinery in notified backward areas in certain states, Tea development account, coffee development account and rubber development account, site restoration fund);

(iv) Deduction under sub-clause (ii) or sub-clause (iia) or sub-clause (iii) of sub-section (1) or subsection (2AA) or sub-section (2AB) of Section 35 of the Act (Expenditure on scientific research);

(v) Deduction under Section 35AD or Section 35CCC of the Act (Deduction for specified business, agricultural extension project);

(vi) Deduction under Section 35CCD of the Act (Expenditure on skill development);

(vii) Deduction under any provisions of Chapter VI-A other than the provisions of Section 80JJAA or Section 80M of the Act;

(viii) No set off of any loss carried forward or depreciation from any earlier assessment year, if such loss or depreciation is attributable to any of the deductions referred from clause (i) to (vii) above; and

(ix) No set off of any loss or allowance for unabsorbed depreciation deemed so under Section 72A of the Act, if such loss or depreciation is attributable to any of the deductions referred from clause (i) to (vii) above.

Additionally, the provisions of Section 115JB of the Act i.e., MAT shall not apply to the Material Subsidiary on exercise of the option under Section 115BAA of the Act, as specified under sub-section (5A) of Section 115JB of the Act. The Material Subsidiary is also required to submit the prescribed form with the Income-tax authorities within the specified due date for filing Income-tax Return.

It is pertinent to note that in case where a Material Subsidiary does not opt for the lower tax rate, the Material Subsidiary would be liable to pay tax at the rate of 25% (plus applicable surcharge and health and education cess).

(d) This Annexure is only intended to provide general information to the investors and is neither designed nor intended to be a substitute for professional tax advice. In view of the individual nature of the tax consequences and the changing tax laws, each investor is advised to consult his or her own tax consultant with respect to the specific tax implications arising out of their participation in the Proposed IPO.

(e) In respect of non-residents, the tax rates and consequent taxation will be further subject to any benefits available under the relevant double tax avoidance agreement(s), if any, between India and the country in which the non-resident has fiscal domicile.

(f) No assurance is provided that the revenue authorities/courts will concur with the views expressed herein.

Our views are based on the existing provisions of law and its interpretation, which are subject to changes from time to time. We do not assume responsibility to update the views consequent to such changes.

For and on behalf of the Material Subsidiary

Chief Financial Officer (CFO) Place: New Delhi Date: September 3, 2023 Date: September 3, 2023

To,

The Board of Directors Duet India Hotels (Hyderabad) Private Limited ("Material Subsidiary") Plot 336, SF, Udyog Vihar-Phase IV Industrial Complex, Dhundahera Gurugram, Haryana-122016

Dear Sirs,

Subject: Statement of possible special tax benefits ("the Statement") available to Duet India Hotels (Hyderabad) Private Limited ("the Material Subsidiary"), prepared in accordance with the requirement under Schedule VI — Part A - Clause (9) (L) of Securities and Exchange Board of India (Issue of Capital and Disclosure Requirements) Regulations, 2018 ("the ICDR Regulations").

This report is issued in accordance with the terms of Engagement Letter.

We hereby report that the enclosed Annexure I and Annexure II prepared by the Material Subsidiary, initialed by us for identification purpose, states the possible special-tax benefits available to it, under direct and indirect taxes (together "the Tax Laws"), presently in force in India as on the signing date, which are defined in Annexure I. These possible special tax benefits are dependent on the Material Subsidiary fulfilling the conditions prescribed under the relevant provisions of the Tax laws. Hence, the ability of the Material Subsidiary to derive these possible special tax benefits is dependent upon their fulfilling such conditions, which is based on business imperatives the Material Subsidiary may face in the future and accordingly, the Material Subsidiary may or may not choose to fulfill.

The benefits discussed in the enclosed Annexure II cover the possible special tax benefits available to the Material Subsidiary and do not cover any general tax benefits available to the Material Subsidiary. Further, the preparation of the enclosed Annexure II and its contents is the responsibility of the Management of the Material Subsidiary. We were informed that the Statement is only intended to provide general information to the investors and is neither designed nor intended to be a substitute for professional tax advice. In view of the individual nature of the tax consequences and the changing tax laws, each investor is advised to consult his or her own tax consultant with respect to the specific tax implications arising out of their participation in the proposed initial public offering of equity shares of the Company (the "Proposed Offer") particularly in view of the fact that certain recently enacted legislation may not have a direct legal precedent or may have a different interpretation on the possible special tax benefits, which an investor can avail. Neither we are suggesting nor advising the investors to invest money based on the Statement.

We conducted our examination in accordance with the "Guidance Note on Reports or Certificates for Special Purposes (Revised 2016)" (the "Guidance Note") issued by the Institute of Chartered Accountants of India. The Guidance Note requires that we comply with ethical requirements of the Code of Ethics issued by the Institute of Charted Accountants of India.

We have complied with the relevant applicable requirements of the Standard on Quality Control (SQC) 1, Quality Control for Firms that Perform Audits and Reviews of Historical Financial information, and Other Assurance and Related Services Engagements.

We do not express any opinion or provide any assurance as to whether:

i) the Material Subsidiary will continue to obtain these possible special tax benefits in future; or

ii) the conditions prescribed for availing the possible special tax benefits where applicable, have been/would be met with.

The contents of the enclosed Annexures are based on the information, explanation and representations obtained from the Material Subsidiary and on the basis of our understanding of the business activities and operations of the Material Subsidiary.

Our views expressed herein are based on the facts and assumptions indicated to us. No assurance is given that the revenue authorities/ courts will concur with the views expressed herein. Our views are based on the existing provisions

of the Tax Laws and its interpretation, which are subject to change from time to time. We do not assume responsibility to update the views consequent to such changes. We shall not be liable to the Material Subsidiary for any claims, liabilities or expenses relating to this assignment except to the extent of fees relating to this assignment, as finally judicially determined to have resulted primarily from bad faith or intentional misconduct. We will not be liable to the Material Subsidiary and any other person in respect of this Statement, except as per applicable law.

We hereby give consent to include this Statement in the draft red herring prospectus, red herring prospectus and prospectus in connection with the Proposed Offer, and it is not to be used, referred to or distributed for any other purpose without our prior written consent

Yours Sincerely, For and on behalf of Lodha & Co. Chartered Accountants ICAI Firm Registration No: 301051E

Name: GAURAV LODHA Designation: Partner Membership Number: 507462 UDIN: 23507462BGVDRW2418 Place: Delhi

ANNEXURE I

LIST OF TAX LAWS

Sr. No.	Details of tax laws
1.	Income-tax Act, 1961 and Income-tax Rules, 1962
2.	Central Goods and Service Tax Act, 2017
3.	State Goods and Service Tax Act, 2017
4.	Integrated Goods and Service Tax Act, 2017

ANNEXURE II

STATEMENT OF SPECIAL TAX BENEFITS AVAILABLE TO THE DUET INDIA HOTELS (HYDERABAD) PRIVATE LIMITED ("MATERIAL SUBSIDIARY") UNDER THE APPLICABLE TAX LAWS IN INDIA – INCOME TAX ACT, 1961

Outlined below are the special tax benefits available to the Material Subsidiary under the Income-tax Act, 1961 (the "Act") as amended by the Finance Act 2023, i.e. applicable for the Financial Year 2023-24 relevant to the Assessment Year 2024-25, presently in force in India.

UNDER THE DIRECT TAXES

1. Special Tax Benefits available to the Material Subsidiary

A. Lower corporate tax rate under Section 115BAA of the Act and MAT credit under Section 115JAA of the Act A new Section 115BAA has been inserted by the Taxation Laws (Amendment) Act, 2019 (the "Amendment Act, 2019") w.e.f. FY 2019-20 granting an option to domestic companies to compute corporate tax at a reduced rate of 25.17% (22% plus surcharge of 10% and cess of 4%), provided such companies do not avail specified exemptions/ incentives.

Furthermore, the option under Section 115BAA of the Act once exercised cannot be subsequently withdrawn for the same or any future financial year.

The Amendment Act, 2019 further provides that domestic companies availing such option will not be required to pay Minimum Alternate Tax ("MAT") under Section 115JB. The CBDT has further issued Circular 29/2019 dated October 02, 2019 clarifying that since the MAT provisions under Section 115JB itself would not apply where a domestic company exercises option of lower tax rate under Section 115BAA, MAT credit would not be available. In case the Material Subsidiary opts for concessional tax rate under Section 115BAA of the Act, it shall not be eligible to claim and carry forward the MAT credit available.

B. Deduction under Section 35AD of the Act

As per the provisions of Section 35AD of the Act, a company engaged in specified business (building and operating, anywhere in India, a hotel of two star or above category as classified by the Central Government) is entitled to a deduction of 100% of the capital expenditure incurred for the purpose of said business carried on by it during the previous year in which such expenditure is incurred by him, subject to fulfilment of prescribed conditions.

In this regard, the benefit under section 35AD shall be available for specified business (i.e., in the present case building and operating a new hotel of two-star category or above provided it commences operations on or after the 1st day of April 2010.

The Material Subsidiary has not yet opted to pay concessional tax rate under Section 115BAA of the Act for AY 2024-25 and hence may be eligible to claim deduction under Section 35AD of the Act subject to satisfaction of the aforesaid conditions. In case the Material Subsidiary opts for concessional tax rate under Section 115BAA of the Act, it shall not be eligible to claim deduction under Section 35AD of the Act.

C. Section 80M - Deduction in respect of inter-corporate dividends

A new Section 80M has been inserted by the Finance Act, 2020 w.e.f. April 1, 2020 providing for deduction from gross total income of a domestic company, of an amount equal to dividends received by such company from another domestic company or a foreign company or a business trust as does not exceed the amount of dividend distributed by it on or before one month prior to the date of filing its tax return as prescribed under Section 139(1) of the Act.

Where the Material Subsidiary receives any such dividend during a Financial Year and also, distributes dividend to its shareholders before the aforesaid date, as may be relevant to the said Financial Year, it shall be entitled to the deduction under Section 80M of the Act. It may further be noted that deduction under section 80M of the Act shall be available to the company irrespective of whether it opts for concessional regime under section 115BAA of the Act or not.

UNDER THE INDIRECT TAXES

Special tax benefits available to the Material Subsidiary

There are no special tax benefits available to the Material Subsidiary under the Indirect Taxes.

Notes:

a) This Annexure sets out only the special tax benefits available to the Material Subsidiary under the current Income-tax Act, 1961 (the "Act") and GST laws, as amended by the Finance Act, 2023 applicable for the Financial Year 2023-24 relevant to the Assessment Year 2024-25, presently in force in India.

b) The special tax benefits are dependent on the Material Subsidiary fulfilling the conditions prescribed under the relevant provisions of the Indian Income-tax regulations. Hence, the ability of the Material Subsidiary to derive the tax benefits is dependent upon fulfilling such conditions, which based on the business imperatives, the Material Subsidiary may or may not choose to fulfil.

c) As per Section 2 of chapter II of Finance Act, 2023 (Rates of Income-tax), Income-tax shall be charged at the rates specified in Part I of the First Schedule in assessment year 2024-25.

Further, the Material Subsidiary also has an option as per the provisions of Section 115BAA of the Act to opt for reduced tax rate of 22% (plus applicable surcharge and health and education cess) subject to fulfilment of certain conditions specified in the said Section. Such option once exercised shall apply to all subsequent assessment years. Where such an option is exercised, the Material Subsidiary will not be allowed to claim any of the following deductions/exemptions:

(i) Deduction under Section 10AA of the Act (deduction in respect of newly established units in Special Economic Zone);

(ii) Deduction under clause (iia) of sub-section (1) of Section 32 of the Act (Additional depreciation);

(iii) Deduction under Section 32AD, Section 33AB, or Section 33ABA of the Act (Investment in new plant or machinery in notified backward areas in certain states, Tea development account, coffee development account and rubber development account, site restoration fund);

(iv) Deduction under sub-clause (ii) or sub-clause (iii) or sub-clause (iii) of sub-section (1) or subsection (2AA) or sub-section (2AB) of Section 35 of the Act (Expenditure on scientific research);

(v) Deduction under Section 35AD or Section 35CCC of the Act (Deduction for specified business, agricultural extension project);

(vi) Deduction under Section 35CCD of the Act (Expenditure on skill development);

(vii) Deduction under any provisions of Chapter VI-A other than the provisions of Section 80JJAA or Section 80M of the Act;

(viii) No set off of any loss carried forward or depreciation from any earlier assessment year, if such loss or depreciation is attributable to any of the deductions referred from clause (i) to (vii) above; and

(ix) No set off of any loss or allowance for unabsorbed depreciation deemed so under Section 72A of the Act, if such loss or depreciation is attributable to any of the deductions referred from clause (i) to (vii) above.

Additionally, the provisions of Section 115JB of the Act i.e., MAT shall not apply to the Material Subsidiary on exercise of the option under Section 115BAA of the Act, as specified under sub-section (5A) of Section 115JB of the Act. The Material Subsidiary is also required to submit the prescribed form with the Income-tax authorities within the specified due date for filing Income-tax Return.

It is pertinent to note that in case where a Material Subsidiary does not opt for the lower tax rate, the Material Subsidiary would be liable to pay tax at the rate of 25% (plus applicable surcharge and health and education cess). (d) This Annexure is only intended to provide general information to the investors and is neither designed nor intended to be a substitute for professional tax advice. In view of the individual nature of the tax consequences and the changing tax laws, each investor is advised to consult his or her own tax consultant with respect to the specific tax implications arising out of their participation in the Proposed IPO.

(e) In respect of non-residents, the tax rates and consequent taxation will be further subject to any benefits available under the relevant double tax avoidance agreement(s), if any, between India and the country in which the non-resident has fiscal domicile.

(f) No assurance is provided that the revenue authorities/courts will concur with the views expressed herein.

Our views are based on the existing provisions of law and its interpretation, which are subject to changes from time to time. We do not assume responsibility to update the views consequent to such changes.

For and on behalf of the Material Subsidiary

Chief Financial Officer (CFO)

Place: New Delhi Date: September 3, 2023

SECTION IV- ABOUT OUR COMPANY

INDUSTRY OVERVIEW

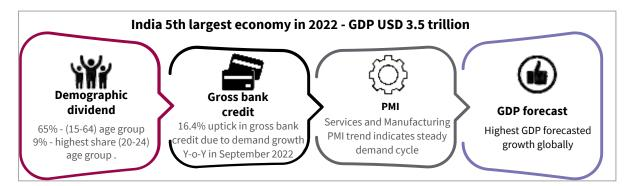
Unless otherwise specified, the information in this section is derived from a report titled "India Hospitality Industry Overview" dated June 30, 2023, prepared by Jones-Lang LaSalle Property Consultants (India) Private Limited ("JLL"), which has been exclusively commissioned and paid for by our Company in connection with the Offer (the "JLL Report"), pursuant to a letter agreement, dated December 19, 2022. JLL is an independent agency and has no relationship with our Company, our Directors or our KMPs. A copy of the JLL Report will be made available on the website of our Company at http://www.samhi.co.in/pdf/industryreport.pdf from the date of filing of this Red Herring Prospectus until the Bid/Offer Closing Date. The data included in this section includes excerpts from the JLL Report and may have been re-ordered by us for the purposes of presentation. There are no parts, data or information (which may be relevant for the Offer), that have been left out or changed in any manner.

Unless otherwise indicated, all financial, operational, industry and other related information derived from the JLL Report and included herein with respect to any particular year, refers to such information for the relevant financial year. For further details and risks in relation to commissioned reports, see "Risk Factors – Internal Risk Factors – This Red Herring Prospectus contains information from third-party industry sources, including the JLL Report, which has been exclusively commissioned and paid for by our Company solely for the purposes of the Offer." on page 68.

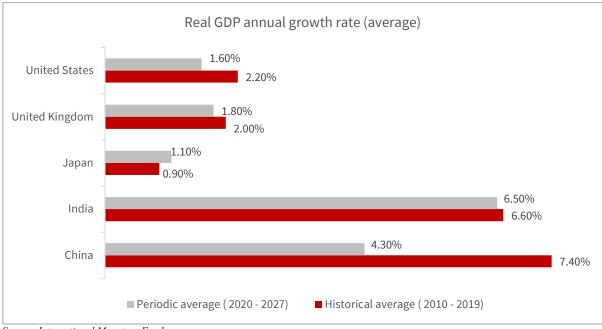
Indian Economy Overview

Robust recovery and strong growth fundamentals ahead

India's growth trajectory



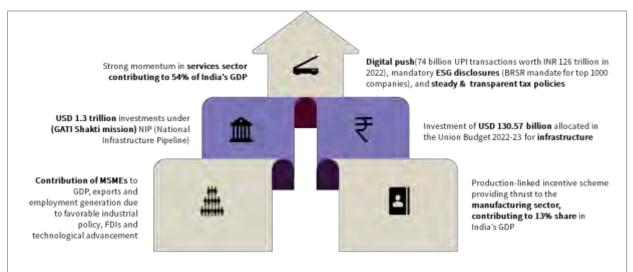
The Indian economy has made rapid strides to now become the fifth largest economy in the world with a GDP of US\$3.5 trillion. The economy has made a sharp recovery in the post-pandemic period with most of the leading indicators now clearly deep in the recovery upcycle. The country's demographic dividend continues to give it the requisite young working population relevant for enhancing economic output across growth industries and giving the country the edge in its technology and innovation journey. The strong domestic demand fundamentals from its large middle-class base and access to cheaper credit in recent times has also resulted in an uptick of gross bank credit which signifies increasing capital investments. Key leading indicators like the Purchasing Managers' Index for both services and manufacturing, are also in the expansion phase.



Real GDP annual growth rate (Average)

As the global economy has opened up post the COVID-19 pandemic, rising demand and supply chain disruptions have caused a rise in inflation. India has not been left untouched and saw its consumer price index levels rise and stay consistently above the RBI's target band of 4% +/- 2% through 2022, which ultimately saw a reversal in India's monetary policy towards a hike in interest rates. Some moderation toward the end of the year is likely to provide headroom for slower growth in interest rate hikes and thus support growth. The industrial production index which had picked up as well was also impacted by slowing global demand and rising costs, and declined during the same time period in 2022.

Drivers for economic growth



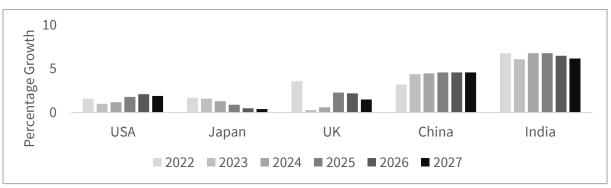
Source: RBI, India Union Budget, Economic Survey, National Payments Corporation of India (NPCI)

India has the highest GDP forecasted growth globally

Over the next decade, JLL expects India to follow the growth trajectory navigated by China in 2007, backed by improving export competitiveness along with existing robust services export. India's central bank has retained its GDP forecasts at 7.2 % despite the current global headwinds and inflationary pressures. While the higher oil prices and elevated inflation due to supply chain issues are likely to prolong recovery, fundamentals for the Indian

Source: International Monetary Fund

economy remain strong. Key policy measures with a sustained focus on making India a manufacturing and innovation hub have now put India firmly on the path of being the fastest growing economy globally for the next five-year period compared to other leading economies.



GDP Growth Forecasts for Key Countries

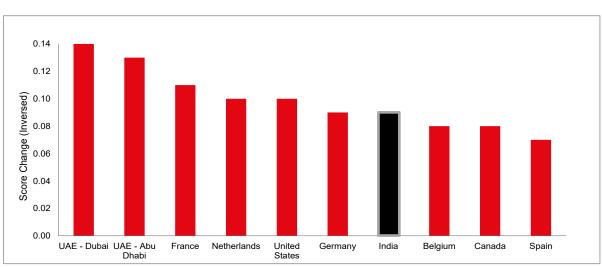
Source: International Monetary Fund

Creating multi-dimensional global trade and manufacturing – India's share in global foreign direct investment is rising

India's share in global FDI is rising due to international firms de-risking their manufacturing operations through the China-plus-one policy and changing global geo-political equations. FDI equity inflows in India during Financial Years 2021 to 2022 was US\$58.8 billion. The construction sector was the recipient of the third highest FDI after computer software and hardware, and services sector.

India stands at the cusp of becoming 'transparent'

India is amongst the top ten most improved countries in JLL's Global Real Estate Transparency Index (GRETI¹) 2022 and now stands at the cusp of entering the 'transparent' category. In fact, the country was among the top global improvers across regions and was the most improved amongst all Asia-Pacific countries for the second time in a row.



Top transparency improvers, 2020-2022

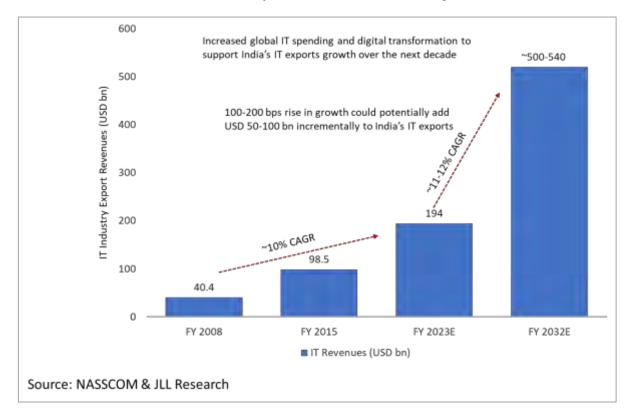
Source: JLL Global Real Estate Transparency Report, 2022

¹GRETI, produced jointly by JLL and LaSalle Investment Management, has been charting the evolution of real estate transparency across the globe since 1999. Updated every two years, this 12th edition of GRETI is based on a comprehensive survey of the availability and quality of performance benchmarks and market data, governance structures, regulatory and legal environments, transaction processes and sustainability instruments in 156 cities across 94 countries and territories.

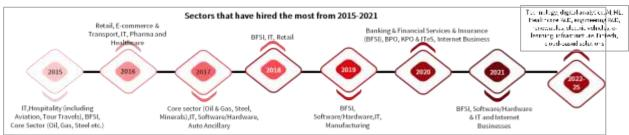
India's improvement in its composite transparency score between 2020 and 2022, was higher than some of the top ten transparent markets such as UK, Australia, Canada, Ireland, Sweden, New Zealand, Belgium and Japan. Digitisation leading to improvement in data availability for transactions as well as overall market fundamentals, a developing REIT market and new sustainability regulations have been key to India's push in transparency.

Robust growth in Indian IT exports by 2032 to be a big driver for job creation

Indian IT exports are expected to keep their growth momentum intact and record robust growth over the next decade as well, on the assumptions that domestic IT giants will continue to improve their market share in the global outsourcing story and offshoring and outsourcing trends globally will remain traction oriented. India's competitive advantages in terms of its tech and digital infrastructure, relatively affordable talent pool and IT costs and overall office infrastructure will be the major enablers of India's continued growth in IT services sector.



Rising prosperity key to change in economic status



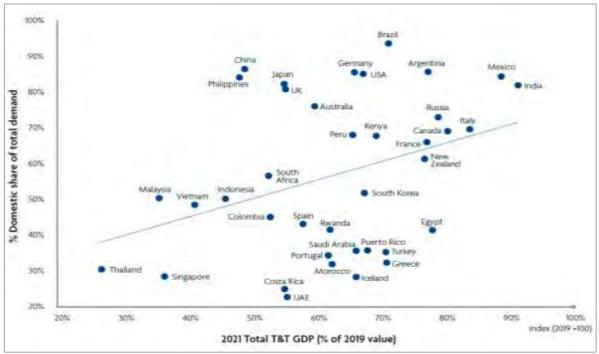
Source: India Skill report 2021, AICTE & UNDP

With higher job creation and opportunities in the services sector, income levels would improve over the next decade. Job creation in the manufacturing sector will also need skilled workforce, which would result in improving income levels. Considerable improvement in literacy and schooling, and attainment of higher education, skills and vocational education in the country would create a robust and skilled workforce. Increasing prosperity levels and an overall steady business sentiment will have a cascading effect on all the consumption related sectors including retail, hospitality, FMCG, travel and leisure, thereby giving a boost to all the economic parameters.

Travel and Tourism in India

Overview

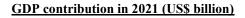
The Indian travel and tourism sector's contribution to the GDP in 2021 was valued at US\$178 billion, which accounted for 5.8% of the GDP. The total contribution was up by over 43% in comparison to the previous year and is almost 85% of the sector's contribution to the GDP during 2019. Of this, almost 95% of the total travel and tourism spend can be attributed to domestic demand which was up by over 50% in comparison to the previous year and the remaining 5% can be attributed to the international market. Travel and tourism are the third largest foreign exchange earners for India, and the Indian tourism industry is anticipated to grow at an annual rate of 10.35% between 2019 and 2028, reaching a total value of US\$512 billion by 2028.

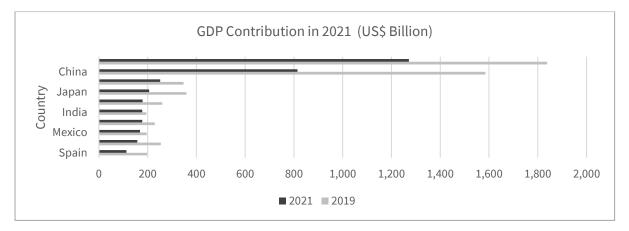


Total Travel & Tourism GDP (2021 relative to 2019) versus the domestic share of total demand

Source: WTTC's 'Economic Impact 2022: Global Trends' Reports

As per the World Travel and Tourism Council's (WTTC) Global Economic Impact Trends 2020 report, India ranked 10th in comparison to global markets in terms of travel and tourism GDP contribution with US\$194 billion, reflecting a 5% increase in comparison to the previous year. India also ranked 1st among all the countries in the world for the highest number of jobs created in the travel and tourism industry between 2014 and 2019 with a total of 6.36 million jobs.

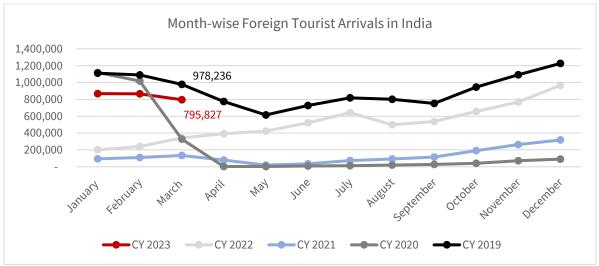




Source: WTTC's 'Global Economic Impact Trends 2020' and 'Economic Impact 2022: Global Trends' reports

In terms of domestic spend value, India occupied the 4th place with US\$151.11 billion in comparison to the top 20 global markets for 2021, as against US\$155.8 billion for 2019 occupying the 6th place for the same markets. Leisure and business travel spending in India is projected to increase by two folds by 2028 in comparison to 2019. Business travel spending for 2019 was recorded at US\$12.84 billion and is projected to reach US\$24.2 billion by 2028.

While domestic tourism was the first to recover since the third quarter of calendar year 2022 and continues to perform well, foreign tourist arrivals show significant recovery in comparison to the last two years and are moving closer to 2019 figures.



Month-wise foreign tourist arrivals in India

Source: India Tourism Statistics 2022 & Ministry of Tourism, India

Foreign exchange earnings from tourism in India are also on the path to recovery in comparison to previous years. Month-wise foreign earnings have shown an upwards trajectory and will be further supplemented by the increasing number of foreign tourist arrivals in India. Fully vaccinated foreign tourists have been allowed entry in India since November 2021. In calendar year 2022, India reported a total of 6.19 million foreign tourist arrivals with a four-fold increase over the previous year. With the removal of restrictions since December 2022, JLL anticipates faster recovery in the international passenger arrivals in India.

As per WTTC's forecast, by 2032, India will have the 3rd largest travel and tourism contribution to the GDP, worth US\$457 billion. In the same period, the sector is also likely to generate over 126 million more jobs globally, with almost 65% concentrated in the Asia-Pacific region, with 20% in India. In 2020, the Indian tourism sector accounted for 8% of the total employment in the country, which translates to almost 40 million jobs. This figure is expected to reach about 53 million by 2029.

Government initiatives

From 2020 to 2021, the Indian government introduced several programmes across various ministries to support and expedite the recovery of the domestic travel and tourism industry. The Ministry of Tourism (MoT) rolled out various proposals to strengthen ancillary tourism facilities by enabling new tourism businesses through policies, building infrastructure aimed at facilitating and encouraging tourism, and year-round and all-India vehicular permits, all of which have collectively had a significant impact on boosting tourism demand.

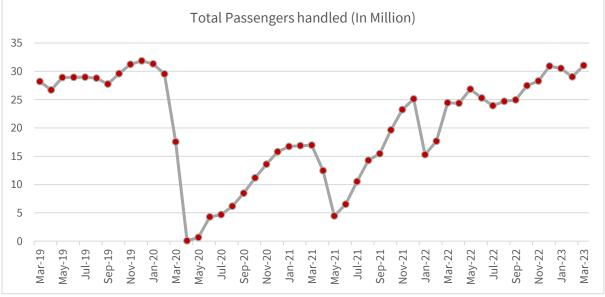
In June 2022, the MoT launched the National Strategy for Sustainable Tourism and Responsible Traveller Campaign with a view to establish India as a preferred global destination for sustainable tourism. The mission is to achieve this by increasing the economic, social and environmental benefits by building an inclusive, low-carbon and resilient tourism sector in India.

In July 2022, the MoT released the Draft National Tourism Policy of 2022 which focuses on the growth and development of the tourism sector in India to ensure a "world-class" experience for tourists in a sustainable manner. Through the consolidation of efforts by the local, State, and Central governments, the policy aims at attracting private sector investment while making India a year-round tourist destination. The policy will be applicable for the next 10 years and targets 25 million international tourist arrivals and 4 billion domestic tourist visits by 2030, increasing to 100 million and 15 billion respectively by 2047. The overall goal of the policy is to achieve US\$1,000 billion in tourism GDP by 2047.

Air passenger traffic overview

The Indian aviation market reached its record high in 2019 and after a three-year impact on account of the COVID-19 pandemic restrictions, is on the path to a full recovery after the last two years. As one of the largest aviation markets in the world as of December 2022, IATA's forecasts suggest that India will have the third largest volume of air passenger traffic by 2024. With a total of over 80 operational airports and over 100 more in the pipeline, the Airports Authority of India has set aside a budget of over ₹980,000 million for the upcoming airport development to further boost air travel as of March 2023. The Government has stated its objective to promote harmonised growth of various sub-sectors of aviation such as airlines, airports, cargo, maintenance repairs and overhaul services (MRO), general aviation, aerospace manufacturing, and skill development, among others. There is a strong focus on making air travel more affordable to allow significant expansion of the total addressable market for aviation.

Average monthly air passenger traffic in India during the Financial Year 2020 was recorded at approximately 28.5 million. This figure dropped to 9.6 million for the Financial Year 2021 due to the COVID-19 pandemic and started recovery with 15.8 million by the Financial Year 2022. Monthly traffic data for the fourth quarter of the Financial Year 2023 has only been increasing month on month and is 58% more than the air passenger traffic recorded for the fourth quarter of the Financial Year 2022 and 79% over the fourth quarter of the Financial Year 2020.



Total Passengers Monthly (In Million)

Source: AAI

From the Financial Year 2013 to the Financial Year 2020, the passenger load factor for the domestic aviation segment witnessed a CAGR of 2% while the available seat kilometres grew by a CAGR of 11% and the revenue passenger kilometres grew by 13%. Air passenger volume between the Financial Year 2014 and the Financial Year 2020 has more than doubled for most key cities, resulting in healthy growth rates. Key urban consumption centres in India where SAMHI Hotels has a presence in, i.e., Ahmedabad (Gujarat), Bengaluru (Karnataka), Chennai (Tamil Nadu), Coimbatore (Tamil Nadu), Delhi, Goa, Hyderabad (Telangana), Kolkata (West Bengal), Mumbai (Maharashtra), Nashik (Maharashtra), Pune (Maharashtra) and Vishakhapatnam (Andhra Pradesh), account for approximately 70% of the total air traffic for the country.

Air traffic data comparison

Source	Financial Year 2020 (in million)	Year-to-date September 2022 (Financial Year 2023) (in million)
India	341.1	327.3
Key Urban Consumption Centres	245.0	230.2
Source: AAI		

Upcoming airports as well as planned upgradations and expansions across the following cities, especially in Pune (Maharashtra), Bengaluru (Maharashtra), Delhi, Noida (Uttar Pradesh), Hyderabad (Telangana), Goa, Coimbatore (Tamil Nadu), Chennai (Tamil Nadu) and Mumbai (Maharashtra) will only further boost the volume of passengers. Key airport projects under the national infrastructure pipeline for the Financial Years 2019 to 2025 include:

India airport expansions

Airport Name	Stage
Pune Airport Development	Development
Navi Mumbai Airport Pre-Development	Development
Bengaluru Airport Expansion	Development
Delhi Airport Expansion	Implementation
Jewar Airport Development	Development
Hyderabad Airport Expansion	Implementation
Coimbatore Airport Expansion	Conceptualization
Mopa Airport Development	Development
Chennai Airport Upgradation	Implementation

Source: JLL Research

Office Stock and Commercial Market Overview

The top seven cities in India have a total office stock of 714.9 million square feet as of March 2023, which is likely to increase by 22.7% to a total of 877.3 million square feet by 2025. The growth of the office market (CAGR of 7.7% between April 2023-2025) is indicative of the growth in the broader economic activity, India's continued dominance as a services-driven economy and rapid urbanization.

Also, as per JLL's estimates, India holds an average 65% share of net absorption in the entire Asia-Pacific region from 2019 till March 2023 and was among the handful of countries globally where net absorption was positive even during the COVID-19 pandemic period, outlining the continued resilience and strength of its office markets.

Office market statistics for key Indian cities

Key Indian cities office stock supply

City	Current Completed Stock as of March 2023 (million sq ft)	% Share of Total Completed Stock	Upcoming Supply (Q2 2023-2025) (million sq ft)	% Share of Total upcoming supply	CAGR % Growth (Q2 2023-2025)
Bengaluru (Karnataka)	194.7	27.2%	37.3	22.9%	6.6%
Hyderabad (Telangana)	108.8	15.2%	46.6	28.7%	13.8%
Pune (Maharashtra)	76.0	10.6%	24.2	14.9%	10.6%
Gurugram (Haryana)	89.5	12.5%	10.1	6.2%	3.9%
Mumbai (Maharashtra)	147.7	20.7%	24.7	15.2%	5.8%
Chennai (Tamil Nadu)	70.1	9.8%	15.9	9.8%	7.7%
Kolkata (West Bengal)	28.0	3.9%	3.7	2.3%	4.6%
Total	714.9		162.4		7.7%

Source: JLL Research & REIS, March 2023

Hospitality Sector Overview

Hotel industry landscape in India

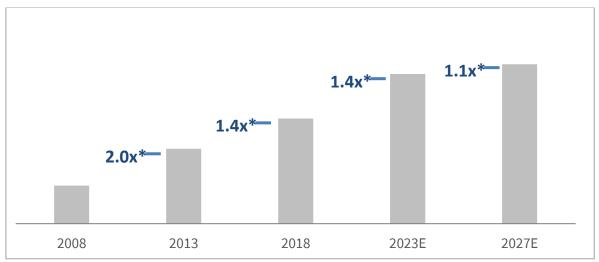
As of March 2023, India has over 360,000 keys including branded hotels, independently run hotels and aggregators. Of this, the current branded inventory market size as of March 2023 stands at approximately 180,000. The overall market size is still small especially relative to the size & growth of the office market. The table below indicates the branded inventory supply from 2010 onwards.



India hotels branded inventory overview as of March 2023

Over the last decade, the branded segment in India has recorded maximum growth in comparison to the other segments and accounts for 40% of the total inventory. Subsequent to a low base with a large supply pipeline in the market between the Financial Year 2008 to the Financial Year 2013, the hotel inventory supply in India has now transformed to a large base with a stable supply, resulting in better capacity utilisation, and facilitating higher occupancy levels. This also insulates core markets from any new supply shocks given the relative high base of existing supply. The table below indicates the growth in branded inventory from 2008.

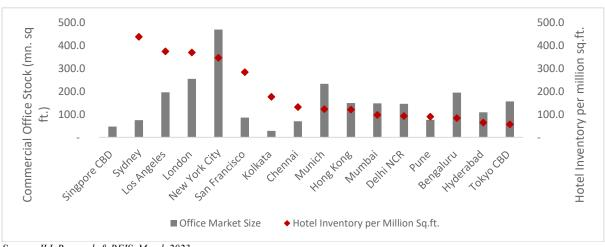
India branded hotel supply (number of keys)



*Refers to growth multiples of the previous Financial Year. Source: JLL Research

Source: JLL Research

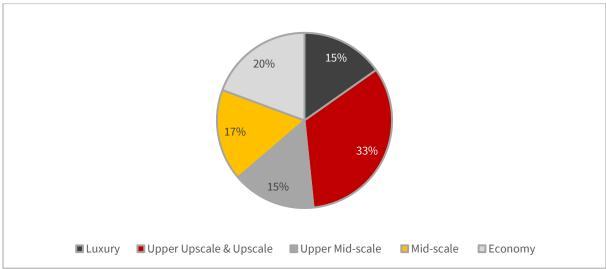
Despite an increase in inventory over the past decade, hotel supply across key Indian cities lags office demand and market size as compared to global peers. The demand for hotel rooms is closely linked to several factors such as macroeconomic policy, economic development and the growth of commercial real estate and tourism industries. The table below highlights hotel inventory per million square feet across key commercial markets globally. As seen below, Indian hospitality sector is yet to achieve the hotel inventory vis-a-vis commercial stock ratio as seen in business districts across global mature markets thus showing material headroom for further supply absorption without impacting capacity utilization (i.e., Bengaluru at 88 rooms per million square feet of office space materially lags mature markets such as Singapore, London and New York at 447, 393 and 348 rooms per million sq. ft. respectively).





Indian cities have emerged as one of the largest office markets globally as is visible in terms of office market size in the table above, benchmarking the key Indian office markets against their global counterparts. Bengaluru, Mumbai, Delhi NCR and Hyderabad are now amongst the top 10 markets in terms of size and performance compared to key global cities. Furthermore, in terms of new absorption between 2014 and 2020, Bengaluru, Delhi NCR, Mumbai and Hyderabad have highest net absorption amongst all key global cities as of March 31, 2023 as per JLL Research.

India branded inventory segmentation

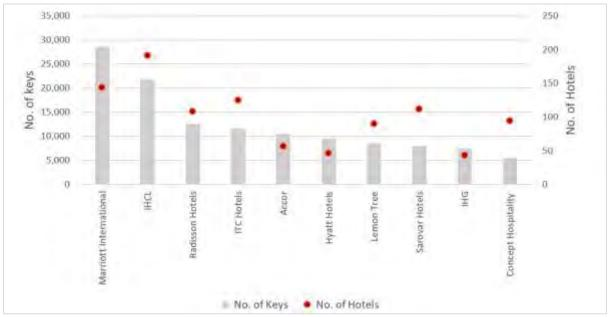


Source: JLL Research

Across India, the top 10 hotel brands by operating inventory size manage over 130,000 keys which account for approximately 76% of the total branded inventory in India, as of March 31, 2023. Of this, Marriott International operates the largest volume of branded inventory in the country with over 28,600 keys, accounting for

Source: JLL Research & REIS, March 2023

approximately 22% of the total branded inventory followed by IHCL with over 21,800 keys accounting for almost 16% of the total branded inventory, as of March 31, 2023.



Top brands by operating inventory

The top 12 hotel owning entities in India by inventory size own over 18,000 keys which account for approximately 10% of the total branded inventory in India, as of March 31, 2023. The top four companies with 22,799 keys are "owner operators" i.e., they only own hotels which are branded by their brand (and in addition manage hotels for other owners on management contract/ franchise). Amongst owners who own hotels operated under multiple brands, SAMHI Hotels operates the largest volume of diversified branded inventory at different price-points and with established brands catering to a broad set of demand. Their presence spreads across more than 12 high-density, key urban consumption centres in India, all of which collectively account for approximately 70% of the country's air passenger traffic and approximately 90% of the office space in India as of March 31, 2023. SAMHI Hotels is a prominent branded hotel ownership and asset management platform in India, with the third largest inventory of operational keys (owned and leased) in India as of March 31, 2023. Their hotels are strategically located in high-density micro-markets, which generally have high barriers-to-entry due to land acquisition complexities, long development time frames, and fragmented ownership structures.

As of March 31, 2023, the portfolio comprises 3,839 keys of which almost 43% is operated by Marriott International. SAMHI Hotels is also the largest owner of Fairfield by Marriott and Holiday Inn Express operating inventory in India, as of March 31, 2023.

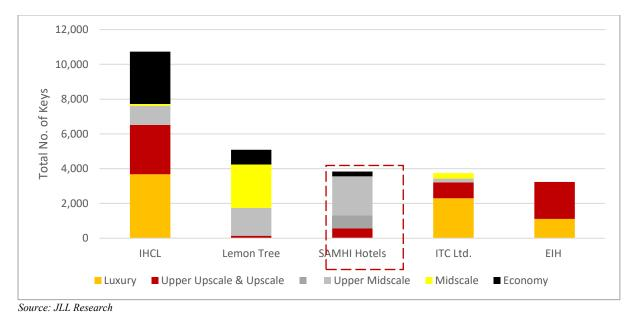
This inventory will be supplemented by 962 keys from the ACIC Portfolio under SAMHI Hotels' share purchase agreement with Asiya Capital and its affiliates (the "ACIC Portfolio"), making SAMHI Hotels the largest single owner of Marriott hotels in India with over 43% share of the Fairfield by the Marriott brand and over 30% share of the Four Points by the Sheraton brand, as of March 31, 2023.

Inventory	distribution	of Mid-scale	hotels under	[•] Marriott	International & IHG

Brand Name	As of March 31, 2023			
	SAMHI Hotels	ACIC Portfolio	Total Hotels in India	SAMHI Hotels' Share
Fairfield by Marriott	7	3	23	43.48%
Four Points by Sheraton	1	3	13	30.77%

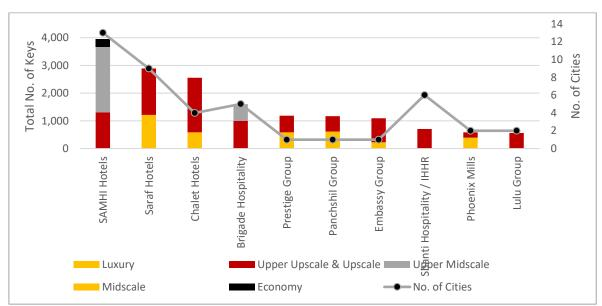
Source: JLL Research

	As of March 31, 2023				
Brand Name	SAMHI Hotels	Total Hotels in India	SAMHI Hotels' Share		
Holiday Inn Express	1	0 14	71.43%		
Source: JLL Research					



Inventory classification for owner-operators vis-à-vis SAMHI Hotels

The graph above indicates the operating inventory owned by entities such as the Indian Hotel Company (IHCL), Lemon Tree Hotels Limited, ITC Limited and East India Hotel Limited, as of March 31, 2023, which are owner operators and operate this inventory only under their brands. The graph below indicates the inventory owned by top hotel owners in India in terms of room count, who operate their inventory under various brands, as of March 31, 2023. When compared to both categories, SAMHI Hotels is the third largest hotel owning entity in India in terms of total number of owned / leased keys, as of March 31, 2023.



Inventory classification by ownership

While traditionally, hotel owning companies in India grew predominantly through greenfield developments, SAMHI Hotels acquired a large number of hotels to rapidly scale up their operations, becoming one of the fastest

Source: JLL Research

growing hotels owning entities in India by number of keys added per year to their portfolio in comparison to listed hospitality companies in India, as of March 31, 2023. They have strategically invested in hotels which are well connected to key transport facilities and have well established social and residential infrastructure.

Within 13 years of its inception, SAMHI Hotels became India's third largest hotel owner by number of keys and has added approximately 369 keys to its portfolio per year as of March 31, 2023 (inclusive of the ACIC Portfolio), making them India's fastest growing hotel owning entity by number of keys added per year in the last decade, as of March 31, 2023.

As of the Financial Year 2023, most listed Indian hotel companies derive their revenue primarily from leased and owned hotels vis-à-vis income from management contracts and franchises.

SAMHI Hotels' Upper Upscale and Upscale hotels, which contributed to 47.35% of their total income from assets for the Financial Year 2023, are supported by markets with high density demand in cities such as Bengaluru (Karnataka), Hyderabad (Telangana), Ahmedabad (Gujarat) and Pune (Maharashtra). These cities are expected to demonstrate strong growth in airline passenger traffic and premium office space absorption, which is expected to benefit the overall demand base for its hotels. Their dominant position among the Upper Mid-scale and Mid-scale brands in India also offers significant growth opportunities due to their relevant price positioning and limited dependence on international travellers.

Revenue distribution of listed Indian hotel owning companies for the first half of the Financial Year 2023

Company Name	Country of Incorporation	Total Income (₹ in Million)	Ownership Income Share (% of Total Revenue)
The Indian Hotels Company Limited	India	37,042	89.5%
Lemon Tree Hotels Limited	India	8,790	88.2%
Chalet Hotels Limited	India	11,284	100.0%
SAMHI Hotels Limited*	India	7,614	100.0%
The ACIC Portfolio^	India	2,029	100.0%
Sources III Desearch			

Source: JLL Research

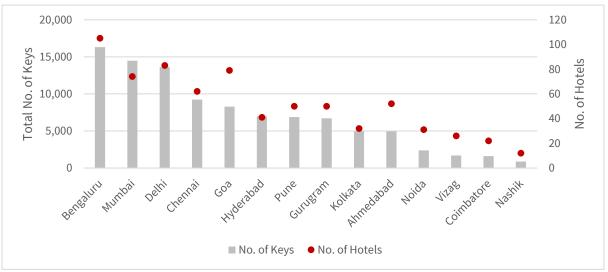
Notes:

*SAMHI Hotels Limited is not listed on any stock exchange as of the date of this report.

^The companies under the ACIC Portfolio are not listed on any stock exchange as of the date of this report.

Inventory distribution

Major metros and urban consumption centres account for over 160,000 keys as of March 2023. Of this, over 98,000 keys fall under the branded category. As of March 31, 2023, Bengaluru has the highest number of hotel and branded operating inventory (more than 16,000), followed by Mumbai (more than 14,400) and then Delhi (more than 13,500). It may be noted that the size of the hotel market has broadly followed the size of the commercial office market across key Indian cities. The table below shows the number of hotels and total inventory supply by city, as of March 31, 2023.

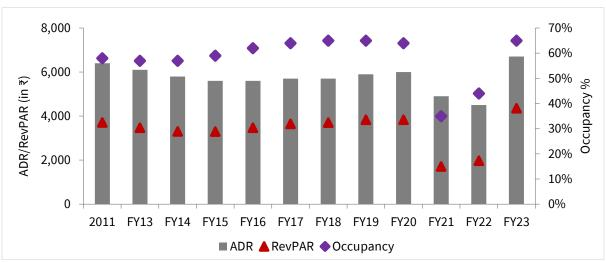


City-wise inventory and number of hotels

Source: JLL Primary Research

Industry Performance Overview

2011 witnessed the highest percentage growth in inventory influx over the last decade, resulting in stabilising occupancy levels for the next few years to come. From the Financial Year 2015 to the Financial Year 2019, occupancy and RevPAR levels continued to grow steadily as supply stabilised and demand continued to grow across major metropolitan cities and key leisure markets. The table below demonstrates the overall India performance from 2011 onwards.

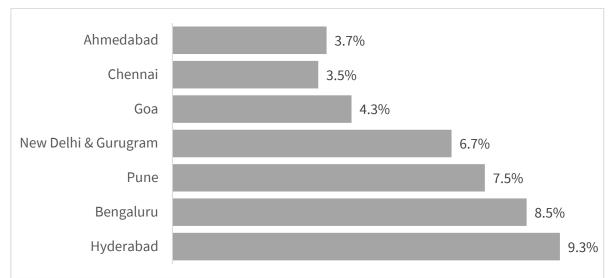


<u>India country-wide performance</u>

Source: JLL Primary Research

The hotel sector witnessed a strong demand in the second half of the Financial Year 2023 as compared to the first half of the Financial Year 2023. However, the seasonality was observed more in the leisure hotel segment as compared to the hotels located in business locations.

RevPAR growth between 2016 and 2020 in 2020 in key Indian cities



Source: JLL Primary Research

The industry was severely interrupted by the COVID-19 pandemic in the Financial Year 2021 and the Financial Year 2022. With the majority of the population fully vaccinated and the complete opening up of all travel by the first half of the Financial Year 2023, performance of hotels across India started to improve and recover. RevPAR across segments in India has shown a strong recovery as of Financial Year 2023 with most cities outperforming 2019 levels. Given a well-established supply base, low new supply across key markets and continued demand growth, further improvement in average room rates is expected in the hospitality industry in India.

Pre and Post the COVID-19 Pandemic - Business Overview

Occupancy levels for the overall branded hotel segment in India are gradually inching towards the pre-COVID-19 pandemic levels. While several key markets have surpassed all previous performance, the Indian average occupancy as of March 2023 is back to 2019 figures.

With the opening up of all travel, first half of the Financial Year 2023 saw the return of corporate travel, company off-sites and overall business travels as well. Large scale meetings, incentives, conferences and exhibition events made a comeback in 2022 with fourth quarter of the Financial Year 2022 witnessing the highest number of events in a month since the onset of the pandemic. Leisure travel continues to enjoy year-round domestic demand and witnessed a quick recovery in the third quarter of the Financial Year 2021.

The wide acceptance of digital connectivity and remote employment has resulted in an increased length of stay across select markets, diminishing the business impact of traditional market seasonality on hotels. Through the course of the pandemic, hotel companies have also streamlined expenses to achieve leaner staffing ratios and rationalised cost structures with a stronger focus on profitability.

On the whole, the pandemic has not only triggered a definite shift in guest preferences and consumer patterns but has also established consolidation as the key theme for the expansion of the branded industry. With a renewed focus on repositioning, rebranding, mergers and joint ventures, hotel companies, developers and other opportunistic investors are taking a more cautious approach, thus inching towards a more financially and environmentally sustainable industry.

Development cost

Hotels are capital heavy investments with a long gestation period as compared to other real estate asset classes. The hotel construction costs for greenfield assets are heavily dependent upon a hotel's positioning, inventory size, location, and complexity of services. The development costs can also vary by land cost, facilities mix, overall built-up area, and debt/ interest ratios.

While good demand conditions prevail, rising material costs and supply chain issues have become a cause of concern for realtors and stakeholders. Key building materials like steel, cement, and labor charges are facing inflationary pressures. As a result, hotel development costs have seen an increase as compared to pre-pandemic costs.

The average period of construction of a hotel varies from three to five years depending upon the positioning of the hotel. A budget hotel takes three years to construct whereas a luxury hotel on average takes four to five years to construct and become operational.

Cost per key summary as per hotel positioning

Positioning	Industry Development Cost / Key (₹)	SAMHI Hotels (₹)
Luxury	25.0 - 30.0 million	N.A.
Upper Upscale and Upscale	12.0 - 18.0 million	11.96 million
Upper Mid-scale	7.0 – 9.0 million	5.73 million
Mid-scale	5.0 - 7.0 million	2.36 million

Source: JLL Research

Given the recent trend of conversions and repositioning of existing assets, the key strategies typically encompass the acquisition and turning around of hotels by (a) post acquisition premium positioning by upgrading product and service configuration; (b) operating arbitrage using asset management tools and economies of scale; (c) financial discipline; and (d) partnering with the most appropriate hotel operator for the most accretive brand. This approach has allowed companies such as SAMHI Hotels to build a capital effective model for aggregating their portfolio which has a low cost per key relative to a sample of 20 hotels spread across the Mid-scale to Upper Upscale and Upscale segments which were completed between 2017 and 2022.

Indian Hotel Segmentation

Existing Segmentation

Branded and independent hotel supply is segmented across five key segments, namely, Luxury, Upper Upscale and Upscale, Upper Mid-scale, Mid-scale and economy. Certain terms, which are used for classifying and categorizing hotels, are listed below:

Hotel Segments	Description	Star Rating
Luxury	Typically refers to the topmost tier of hotels. In India, these would generally be classified as five-star deluxe hotels.	5 Star Rating
Upper Upscale and Upscale	These are hotels which are more moderately positioned and priced than Luxury hotels. This category would have multiple dining and recreational facilities with large public areas. In India, these would generally be classified as five-star hotels.	5 Star Rating
Upper Mid-Scale	These hotels are full-service hotels, typically with lesser public areas and facilities with relatively smaller room sizes in comparison to Upper Upscale and Upscale hotels. In India, these would generally be classified as four-star hotels.	4 Star Rating
Mid-scale	These are usually three-to-four-star hotels with distinctly moderate room sizes and pricing. Hotels in the category may have select services and facilities.	3-4 Star Rating

Hotel Segments	Description	Star Rating
Economy/budget	These are typically two-star hotels providing functional accommodations and limited services, while being focused on price consciousness.	1-3 Star Rating
Source: III Posegueh		

Source: JLL Research

Manpower

The hospitality industry is currently adapting to the new world order where the transformation of culture, people, technology, and organizational processes are amalgamating and progressing rapidly. The revamping of the workforce is real, and the leadership is changing forms. Well-defined new-age values and shared beliefs will ultimately augment profitability and shall replace archaic management structures.

Our research indicates that internal alignments and collaborations with key stakeholders will play a critical role in achieving greater heights in business. The COVID-19 pandemic has forced all the industries to innovate and re-imagine all the existing processes which are likely to last beyond the era of social distancing. From simpler check-in experiences to more efficient energy management systems, most of these changes will stay and break the chain of traditional service and operational standards.

The last two years have given industry leaders enough time to re-evaluate the long-established standards of human capital management and have helped them move towards leaner and more efficient staffing models. Broader and more-interesting jobs will lead to stronger employee engagement and possibly even higher wages and leaner staffing structures.

Staffing ratios comparison - Industry vis-a-vis SAMHI Hotels

	Upper Upscale and Upscale	Upper Mid-scale	Mid-scale
Industry Average	1.1 - 1.3	0.60 - 0.80	0.40 - 0.60
SAMHI Portfolio	1.00	0.65	0.33
	1.00		

Source: JLL Research

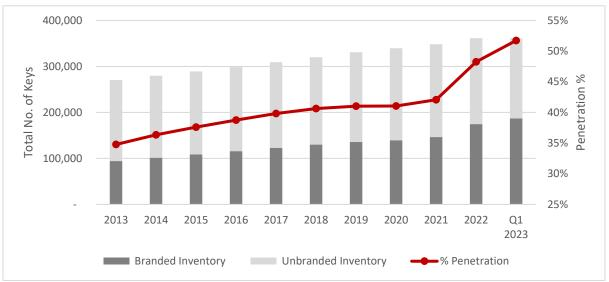
SAMHI Hotels' lean manpower ratios across segments has been achieved due to their investment in technology to manage hotels, space efficiencies and shared services centres which has enabled them to achieve higher profitability and one of the lowest staffing ratios amongst peers, as of March 31, 2023, by controlling staffing costs and overheads.

Hotels across all market positionings are evidently keeping busy and are intensively trying to improve their overall business margins. However, attrition continues to be a sore point, more so in the post COVID-19 pandemic era. While the industry witnessed massive job cuts during the pandemic, now with markets fully opened and new hotel projects revived, the gap between demand versus supply of talent, continues to widen.

As per research, the average annual employee attrition in India across the branded hotel segment is approximately 36% for the calendar year 2022. Although for the industry, employee attrition at the executive level is at approximately 20% for the calendar year 2022, however at the staff/rank and file level it is reported to be at approximately 42% for the calendar year 2022. (*Source – The People Network*)

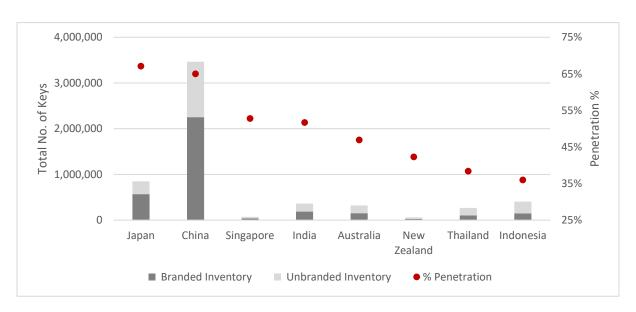
Brand penetration in India

The Indian hotel industry is largely unorganized and has one of the lowest brand penetration rates in comparison to other key markets in the Asia-Pacific region. However, brand penetration in India has been on an upward trajectory since the calendar year 2013 and has steadily increased year on year, despite the COVID-19 pandemic. As of March 2023, brand penetration in India stands at 52% which is the highest in the last decade and yet is lower than other comparable markets in the region.



Year-on-year growth for brand penetration in India

In the Asia-Pacific region, China accounts for 60% of the total inventory with over 2.2 million keys in the branded segment followed by Japan with approximately 15% of the total key count and over 570,000 keys in the branded segment, as of March 31, 2023. India ranks third in terms of the absolute number of keys in the branded segment across comparable markets listed in the graph below and comprises about 5% of the total inventory for the same section as of March 31, 2023.





Source: JLL Research

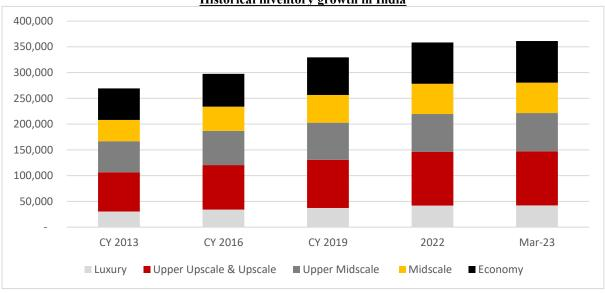
India's low share of organized keys and brand penetration makes a case for the need of institutional ownership in the hotel sector. The fragmented nature of the industry will continue to offer consolidation opportunities which the Indian hotel market is currently witnessing. The recent past has witnessed a large number of conversions of independent inventory into the branded segment either through change in ownership or rebranding through

Source: JLL Research

management contracts and/or franchises.

Investment outlook

The hotel inventory growth rate in India has been increasing at a diminishing rate in comparison to previous years. With the significant rationalising of new developments, mature as well as upcoming markets are witnessing a slower growth in the pipeline than before. By virtue of high barriers to entry and a long gestation period, key cities and metro markets will see limited development activity, most likely in emerging parts of the city.



Historical inventory growth in India

Source: JLL Research

The inventory growth graph across 3-year intervals demonstrates a wide pool of quality inventory which has been established over the last decade in India.

Approximately 48% of the total hotel inventory in India lies in the unbranded segment as of March 31, 2023. In terms of key count, this accounts for nearly 174,000 keys as of March 31, 2023 in the ecosystem, which are primarily owner operated with locally trained staff and are distributed via limited digital and offline sources. The ebb and flow of the COVID-19 pandemic over the last few years has caused a significant shift in consumer choices across segments and has also resulted in hotel companies recalibrating their business decisions with a renewed focus on flexibility and continuity.

Since the onset of the COVID-19 pandemic, for reasons of safety and consistency, guest sentiments have echoed stronger faith in well-established, branded hotel chains. Equipped with larger distribution systems, better-negotiating capabilities, and established operating networks, hotel chains have also succeeded in capturing a larger domestic audience during the same period. Several global and Indian hotel operators have also launched subbrands with the clear focus of acquiring quality, erstwhile independently operating inventory within key destinations towards swiftly building a robust pipeline.

This trend marks a shift in the nature of hotel investments and capital allocation in India, indicating a stronger preference in the acquisition of well performing, operational hotel assets across key destinations, rather than greenfield and brownfield developments. This trend in expansion strategy by hotel brands presents a mutually beneficial opportunity for owners and operators to establish a stronger foothold in the branded hotel market, while expanding the pool of quality inventory and formalising a quantum of the sector.

This change in approach towards expansion also results in the efficient use of capital and presents a more sustainable development of pipeline with the upgradation of existing facilities to cater to an already existing demand base. While newer markets require the exploration and sometimes the creation of a robust demand base, the pan-India development pipeline currently shows a clear correlation between upcoming hotel supply vis-à-vis the upcoming commercial facilities and tourism and infrastructure developments.

Hospitality Sector Outlook

The Indian hospitality industry is a direct beneficiary of economic growth in India. Rapid urbanization, expansion of office market, increasing domestic travel, low set-up costs as compared to other developed and developing economies, initiatives from the Government of India and the availability of an established talent pool provide strong demand for the sector in the foreseeable future. On the back of this surge in domestic consumption and underlying GDP growth, the Indian hotel industry is seeing strong capacity utilization in recent quarters (and in quarters preceding the COVID-19 pandemic impact in the Financial Year 2020) driven primarily by the buoyant domestic demand across all segments of hotels. With sharp increase in capacity utilization combined with negligible supply growth, hotels are seeing significant ability to yield the demand for branded hotels by re-pricing their hotels on a continuous basis to drive superior ARR growth from current levels. While material contribution from international travellers is yet to materialize, hotels in India are yet witnessing a sharp upward re-rating in performance levels driven by domestic demand and a more diversified set of customers from a diverse range of industries.

In today's context particularly, the growth and outlook for the office sector can provide some clues to the pace of performance that hotel markets can hope to see moving forward. Key office markets in India displayed resilience with higher leasing activity recorded for the first quarter of the Financial Year 2023 than in the corresponding periods during the last two years. India's gross leasing activity across the top seven cities was recorded at 12.8 million sq.ft, better than the quarterly run rate of 2022. It was higher by 23.3% year-on-year and was the highest in terms of leasing activity during the same periods in 2021 and 2022.

Moreover, India's G20 presidency comes as a mammoth boost to the hospitality sector as it presents an opportunity to establish India as a global meetings, incentives, conferences and exhibitions destination while generating significant room night demand and higher room rates, especially across key metro markets and urban consumption centres. JLL anticipates significant demand to come from the more than 200 meetings and conferences that are likely to happen in the Financial Year 2024. In light of the same, the government is also undertaking necessary initiatives to streamline visa and immigration processes to further boost inbound travel.

Given this environment, investors and operators are optimistic about the overall hospitality market potential for the near future on the back of a structural up-cycle that is projected in the years to come, driven by strong demand and stable supply, growth in discretionary spending, and rise in travel and tourism. Apart from this, the Indian hospitality market also offers low set-up costs as compared to other developed and developing economies, improving government support, and the availability of an established talent pool. With anticipated demand likely to outpace current supply and should the current travel momentum continue into the new financial year, the first half of the Financial Year 2024 is likely to witness growth in room rates while hotel occupancy levels stabilize at pre-COVID-19 levels.

OUR BUSINESS

Some of the information in this section, especially information with respect to our plans and strategies, contain certain forward-looking statements that involve risks and uncertainties. You should read "Forward-looking Statements" beginning on page 20 for a discussion of the risks and uncertainties related to those statements and "Risk Factors" beginning on page 32 for a discussion of certain risks that may affect our business, financial condition or results of operations. Our actual results may differ from those expressed in, or implied by, such forward-looking statements.

The industry-related information contained in this section is derived from a report titled "India Hospitality Industry Overview" dated June 30, 2023, prepared by Jones-Lang LaSalle Property Consultants (India) Private Limited ("JLL"), which has been exclusively commissioned and paid for by our Company in connection with the Offer (the "JLL Report"), pursuant to a letter agreement dated December 19, 2022. JLL is an independent agency and has no relationship with our Company, our Directors or our KMPs. A copy of the JLL Report will be made available on the website of our Company at http://www.samhi.co.in/pdf/industryreport.pdf from the date of the filing of this Red Herring Prospectus until the Bid/Offer Closing Date. Unless otherwise indicated, all financial, operational, industry and other related information derived from the JLL Report and included herein with respect to any particular year, refers to such information for the relevant Financial Year. The information included in this section includes excerpts from the JLL Report and may have been re-ordered by us for the purposes of presentation.

Our Financial Year commences on April 1 and ends on March 31 of the subsequent year, and references to a particular Financial Year are to the 12 months ended March 31 of that year.

Overview

We are a prominent branded hotel ownership and asset management platform in India, with the third largest inventory of operational keys (owned and leased) in India as of March 31, 2023 (*Source: JLL Report*). Within 12 years of starting our business operations, we have built a portfolio of 3,839 keys across 25 operating hotels in 12 of India's key urban consumption centers, including Bengaluru (Karnataka), Hyderabad (Telangana), National Capital Region ("NCR"), Pune (Maharashtra), Chennai (Tamil Nadu) and Ahmedabad (Gujarat), as of March 31, 2023. Pursuant to the completion of the ACIC Acquisition (as defined below) on August 10, 2023, our portfolio has further increased to 4,801 keys across 31 operating hotels.

We have adopted an acquisition-led strategy, which is underpinned by our track record of acquiring and successfully turning around hotels to grow our business. We acquire or build primarily business hotels, and we take steps to further upgrade properties and engage with established branded hotel operators to allow the hotels to be appropriately positioned within the market. Subsequent to this one-time upgrade of the property, we deploy our in-house and proprietary asset management tools and capabilities to further enhance the ongoing financial and operational performance of the property.

Our portfolio is diversified across key consumption centers in India, at different price-points and with established brands catering to a broad set of demand (*Source: JLL Report*). We currently categorize our hotel portfolio into three distinct hotel segments based on brand classification – Upper Upscale and Upscale, Upper Mid-scale and Mid-scale. Over 51.14% of our Total Income for the Financial Year 2023 was from Upper Mid-scale and Mid-scale hotels. The Upper Mid-scale and Mid-scale segments offer significant growth opportunities in India due to their relevant price positioning and limited dependence on international travelers (*Source: JLL Report*). Our Upper Upscale and Upscale hotels, which contributed to 47.35% of our Total Income for the Financial Year 2023, are supported by markets with high density demand in cities such as Bangalore (Karnataka), Hyderabad (Telangana), Ahmedabad (Gujarat) and Pune (Maharashtra) (*Source: JLL Report*). These cities are expected to demonstrate strong growth in airline passenger traffic and premium office space absorption, which is expected to benefit the overall demand base for our hotels (*Source: JLL Report*).

As a hotel owner and asset manager, we identify the focus markets and target properties for capital allocation and growth. Our average number of keys grew by 5.8 times from the Financial Year 2014 to the Financial Year 2017, by 2.8 times from the Financial Year 2017 to the Financial Year 2020 and further grew by 1.2 times from the Financial Year 2020 to the Financial Year 2023 (after taking into account the keys acquired pursuant to the ACIC Acquisition). Our dominant position among the Upper Mid-scale and Mid-scale brands in India (*Source: JLL Report*) enabled us to grow our Fairfield by Marriott and Holiday Inn Express portfolio to 936 and 1,427 keys, respectively, as of March 31, 2023, making us the largest owner of these brands in India. Further, pursuant to the

completion of the ACIC Acquisition on August 10, 2023, our Fairfield by Marriott portfolio has further increased to 1,429 keys. During our acquisition process, we assess multiple parameters including hotel location profile, demand / supply, competition, future business potential, product or brand profile, development cost and timelines and detailed financial analysis. We are actively involved in development of the hotel and identification of the appropriate hotel operator with established brands. The key to our successful turnaround strategy is the preparation and execution of an asset management plan. Our hotels typically operate under long-term management contracts with established and well recognized global hotel operators such as Marriott, Hyatt and IHG. These engagements benefit our hotels by giving them access to strong operating processes, sales and distribution experience, larger clientele and loyalty programs of such hotel operators.

Our portfolio of 3,839 keys as of March 31, 2023 is present in Upper Upscale and Upscale, Upper Mid-scale and Mid-scale segments. These hotel segments vary based on multiple parameters including brand, price-point, and room size, as demonstrated below:

Particulars	Upper Upscale and Upscale	Upper Mid- scale	Mid-scale	Total Portfolio
Number of Keys as of March 31, 2023	1,074	1,201	1,564	3,839
Average Occupancy for the Financial Year 2023 ⁽¹⁾	71.38%	74.51%	69.35%	71.67%
Average Room Rate for the Financial Year 2023 ⁽¹⁾	₹7,902	₹4,917	₹3,210	₹5,069
RevPAR for the Financial Year 2023 ⁽¹⁾	₹5,641	₹3,663	₹2,226	₹3,632
Total Income from Assets for the Financial Year 2023 ⁽¹⁾⁽²⁾	₹3,605.09 million	₹2,450.27 million	₹1,443.45 million	₹7,498.81 million
Adjusted EBITDA from Assets for the Financial Year 2023 ⁽¹⁾⁽³⁾	₹1,453.42 million	₹830.33 million	₹521.70 million	₹2,805.45 million
Percentage of Adjusted Gross Block as of March 31, 2023 ⁽¹⁾	54.57%	29.26%	15.65%	99.48%
Brands	Hyatt Regency [™] , Sheraton, Courtyard by Marriott, Hyatt Place [™] , Renaissance	Fairfield by Marriott, Four Points by Sheraton, Caspia	Holiday Inn Express, Caspia Pro	N.A.
Gross Floor Area per Key	70 – 144 sq. mt.	45 – 91 sq. mt.	23 – 32 sq. mt.	N.A.
Average F&B Outlets (per hotel)	2-3	1-2	1	N.A.
Average space for meetings, incentives, conferences and exhibitions (per hotel)	358 – 2,285 sq. mt.	127 – 497 sq. mt.	0-127 sq. mt.	N.A.

Notes:

(1) Includes Four Points by Sheraton Ahmedabad and Fairfield by Marriott OMR Chennai, which we sold on February 2, 2023 and February 8, 2023, respectively. For the Financial Year 2023 (from April 1, 2022 up to the date of sale), these two hotels contributed to ₹161.35 million and ₹83.98 million, respectively, of our Total Income from Assets, and ₹44.04 million and ₹16.93 million, respectively, of our Adjusted EBITDA from Assets.

(2) Total Income from Assets represents revenue generated from our hotel operations (namely room revenue, food and beverage revenue, revenue from recreation and other services, and revenue from property management and space rentals) as well as other income which is directly attributable to our hotel operations. Total Income from Assets is a non-GAAP measure. For a reconciliation of Total Income from Assets, see "Other Financial Information - Reconciliation of Non-GAAP Measures" on page 431.

(3) Adjusted EBITDA from Assets is calculated by adding Adjusted EBITDA and Corporate Expenses. Adjusted EBITDA from Assets is a non-GAAP measure. For a reconciliation of Adjusted EBITDA from Assets, see "Other Financial Information - Reconciliation of Non-GAAP Measures" on page 431.

Given our pace of expansion, scale and pan India footprint, we have developed proprietary tools that help us manage and improve the performance of our hotels. With these tools, we can leverage an extensive number of operating parameters and data that we have across our hotels and use data analytics to improve our operations and acquisition strategy. Further, our hotel portfolio is supported by our shared service centers which improve the process and quality of our operations and business units.

Upon utilizing the Net Proceeds to repay a portion of our indebtedness, we intend to continue to grow our business by investing our future internal accruals into continuous improvement of performance of our existing hotels, accretive organic growth opportunities, while also exploring additional inorganic growth opportunities. We maintain cash reserves to manage our debt obligations, and had an aggregate of cash and bank balances of ₹ 1,414.02 million (excluding restricted bank deposits) as of March 31, 2023.

On March 30, 2023, our Company entered into a binding share subscription and purchase agreement with Asiya Capital and the ACIC SPVs (the "ACIC SSPA") to acquire 962 keys across six operating hotels and a parcel of land for the development of a hotel in Navi Mumbai, Maharashtra (collectively, the "ACIC Portfolio" and such acquisition, the "ACIC Acquisition"). We completed the ACIC Acquisition on August 10, 2023 through the issuance of 37,462,680 Equity Shares to Asiya Capital. Pursuant to the ACIC Acquisition, we increased the number of keys in our total portfolio from 3,839 keys to 4,801 keys, and acquired the aforementioned parcel of land in Navi Mumbai, Maharashtra for development of an Upper Mid-scale hotel. We intend to pursue the following growth opportunities within the ACIC Portfolio:

- renovation and rebranding of the 217 keys Four Points by Sheraton Pune into an Upper Upscale and Upscale hotel, which is expected to be completed by September 30, 2025; and
- development of a 350 keys hotel under the Upper Mid-scale segment in MIDC, Navi Mumbai, Maharashtra (on the aforementioned parcel of land acquired pursuant to the ACIC Acquisition), which is expected to be completed by June 30, 2027.

The Pro Forma Condensed Financial Information included in "*Pro Forma Condensed Financial Information*" on page 420 of this Red Herring Prospectus has been prepared to, among other things, show retrospectively the impact of the ACIC Acquisition on our restated consolidated balance sheet as of March 31, 2023, as if such transaction was completed on March 31, 2023, and on our restated consolidated statement of profit and loss (including other comprehensive income) for the Financial Year 2023 as if such transaction was completed on April 1, 2022. Based on the Pro Forma Condensed Financial Information, our Pro Forma total income and Pro Forma Adjusted EBITDA for the Financial Year 2023 was ₹9,643.66 million and ₹3,114.64 million, respectively. For a reconciliation of our pro forma Adjusted EBITDA, see "*Other Financial Information – Reconciliation of Non-GAAP Measures*" on page 431. For further details relating to the ACIC Acquisition, see "*History and Certain Corporate Matters – Details regarding material acquisitions or divestments of business/undertakings, mergers, amalgamation, any revaluation of assets, etc. – Acquisition of the ACIC SPVs"* on page 230.

In addition to the ACIC Acquisition, we have a pipeline of growth opportunities as set out below:

- intended renovation and rebranding of our existing 301 keys Hyatt Regency Pune hotel into a Luxury brand hotel under Hyatt's management, which is expected to be completed by September 30, 2025;
- development of a 111 keys Holiday Inn Express in Rajarhat, Kolkata, West Bengal, which is currently under development and is expected to be completed by September 30, 2024; and
- expansion and renovation within our existing portfolio of hotels by renovating and/or rebranding 402 keys, adding 156 keys and adding two additional F&B outlets across several locations, including Hyatt Regency Pune, Four Points by Sheraton Vizag, Holiday Inn Express Bengaluru Whitefield, Fairfield by Marriott Chennai Sriperumbudur, Caspia Pro Greater Noida and Caspia Delhi, which are expected to be completed between September 30, 2024 and September 30, 2026.

The following table sets forth certain information on our operational hotels (excluding the ACIC Portfolio) for the years indicated.

		Financial Year			
	_	2023	2022	2021	
Upper Upscale and Upscale					
Number of Keys	(number)	1,074	1,074	1,074	
Average Occupancy ⁽¹⁾	(%)	71.38%	47.56%	23.76%	
Average Room Rate	(₹)	7,902	4,263	3,607	
RevPAR ⁽²⁾	(₹)	5,641	2,028	857	
Total Income from Assets ⁽³⁾	(₹ in million)	3,605.09	1,461.34	685.00	
Adjusted EBITDA from Assets ⁽⁴⁾	(₹ in million)	1,453.42	213.18	(207.41)	
Adjusted EBITDA Margin from Assets ⁽⁴⁾	(%)	40.32%	14.59%	N.A.	
Upper Mid-scale ⁽⁵⁾					
Number of Keys	(number)	1,201	1,412	1,412	
Average Occupancy ⁽¹⁾	(%)	74.51%	51.95%	34.73%	
Average Room Rate	(₹)	4,917	3,259	2,779	

		Financial Year		
		2023	2022	2021
RevPAR ⁽²⁾	(₹)	3,663	1,693	965
Total Income from Assets ⁽³⁾	(₹ in million)	2,450.27	1,253.91	748.24
Adjusted EBITDA from Assets (4)	(₹ in million)	830.33	172.99	(59.30)
Adjusted EBITDA Margin from Assets ⁽⁴⁾	(%)	33.89%	13.80%	N.A.
<i>Mid-scale</i>				
Number of Keys	(number)	1,564	1,564	1,564
Average Occupancy ⁽¹⁾	(%)	69.35%	39.30%	24.72%
Average Room Rate	(₹)	3,210	2,092	1,778
RevPAR ⁽²⁾	(₹)	2,226	822	439
Total Income from Assets ⁽³⁾	(₹ in million)	1,443.45	562.03	312.62
Adjusted EBITDA from Assets (4)	(₹ in million)	521.70	56.45	(87.23)
Adjusted EBITDA Margin from Assets ⁽⁴⁾	(%)	36.14%	10.04%	N.A.
Total Portfolio ⁽⁵⁾				
Number of Keys	(number)	3,839	4,050	4,050
Average Occupancy ⁽¹⁾	(%)	71.67%	45.90%	27.96%
Average Room Rate	(₹)	5,069	3,149	2,624
RevPAR ⁽²⁾	(₹)	3,632	1,445	733
Total Income from Assets ⁽³⁾	(₹ in million)	7,498.81	3,277.29	1,745.86
Adjusted EBITDA from Assets (4)	(₹ in million)	2,805.45	442.62	(353.94)
Adjusted EBITDA Margin from Assets ⁽⁴⁾	(%)	37.41%	13.51%	N.A
Corporate Expenses	(₹ in million)	(199.50)	(224.69)	(243.20)
Adjusted EBITDA	(₹ in million)	2,605.95	217.93	(597.14)

Notes:

(1) Average Occupancy represents the total number of room nights sold expressed as a percentage of the total number of room nights available at our hotels.

(2) RevPAR represents the revenue generated per available room calculated by multiplying Average Room Rate ("ARR") charged and the Average Occupancy achieved.

(3) Total Income from Assets represents revenue generated from our hotel operations (namely room revenue, food and beverage revenue, revenue from recreation and other services, and revenue from property management and space rentals) as well as other income which is directly attributable to our hotel operations. Total Income from Assets is a non-GAAP measure. For a reconciliation of Total Income from Assets, see "Other Financial Information - Reconciliation of Non-GAAP Measures" on page 431.

(4) Adjusted EBITDA from Assets is calculated by adding Adjusted EBITDA and Corporate Expenses. Adjusted EBITDA Margin from Assets is calculated as Adjusted EBITDA from Assets divided by Total Income from Assets. Adjusted EBITDA from Assets and Adjusted EBITDA Margin from Margin from Assets are non-GAAP measures. For reconciliations of Adjusted EBITDA from Assets and Adjusted EBITDA Margin from Assets, see "Other Financial Information - Reconciliation of Non-GAAP Measures" on page 431.

(5) Includes metrics for Four Points by Sheraton Ahmedabad and Fairfield by Marriott OMR Chennai, which we sold on February 2, 2023 and February 8, 2023, respectively.

Through leveraging market opportunities, the locations of our hotels and our hotel rebranding initiatives, we have witnessed strong recovery in the performance of our portfolio of hotels since the beginning of the Financial Year 2023. The following table sets forth certain information on our operational hotels for the quarters indicated.

				Quarter ender	1	
		March 31, 2023	December 31, 2022	September 30, 2022	June 30, 2022	March 31, 2022
Upper Upscale and Upscale						
Average Occupancy ⁽¹⁾	(%)	71.00%	68.40%	72.70%	73.45%	50.16%
Average Room Rate	(₹)	9,431	8,242	7,264	6,868	5,201
RevPAR ⁽²⁾	(₹)	6,696	5,638	5,281	5,045	2,609
Upper Mid-scale ⁽³⁾						
Average Occupancy ⁽¹⁾	(%)	74.29%	72.34%	74.57%	76.83%	56.23%
Average Room Rate	(₹)	5,721	5,030	4,599	4,416	3,740
RevPAR ⁽²⁾	(₹)	4,250	3,638	3,430	3,393	2,103
Mid-scale						
Average Occupancy ⁽¹⁾	(%)	75.57%	67.76%	66.42%	67.78%	44.99%
Average Room Rate	(₹)	3,654	3,507	3,163	3,053	2,484
RevPAR ⁽²⁾	(₹)	2,762	2,376	2,101	2,069	1,117

		_		Quarter ende	d	
		March 31, 2023	December 31, 2022	September 30, 2022	June 30, 2022	March 31, 2022
Total Portfolio ⁽³⁾						
Average Occupancy ⁽¹⁾	(%)	73.90%	69.53%	70.92%	72.44%	50.28%
Average Room Rate	(₹)	5,854	5,295	4,804	4,583	3,692
RevPAR ⁽²⁾	(₹)	4,326	3,681	3,407	3,320	1,856

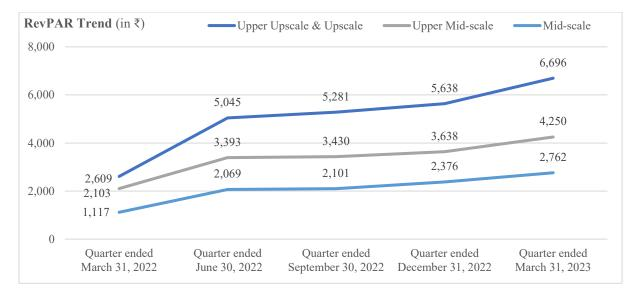
Notes:

(1) Average Occupancy represents the total number of room nights sold expressed as a percentage of the total number of room nights available at our hotels.

(2) RevPAR represents the revenue generated per available room calculated by multiplying ARR charged and the Average Occupancy achieved.

(3) Includes Four Points by Sheraton Ahmedabad and Fairfield by Marriott OMR Chennai, which we sold on February 2, 2023 and February 8, 2023, respectively.

For the Financial Year 2023, our Domestic Customer Volume (i.e., percentage of nights occupied by customers who are Indian citizens as compared to total nights occupied) for Upper Upscale and Upscale, Upper Mid-scale and Mid-scale segments was 69.71%, 75.08% and 95.79%, respectively, demonstrating a high domestic demand base. For the Financial Year 2023, our Domestic Customer Volume for our hotel portfolio was 81.45%. We expect continued recovery of both international and domestic business travel, which has led to strong quarter-on-quarter growth of RevPAR across segments as demonstrated in the chart below:



Our Competitive Strengths

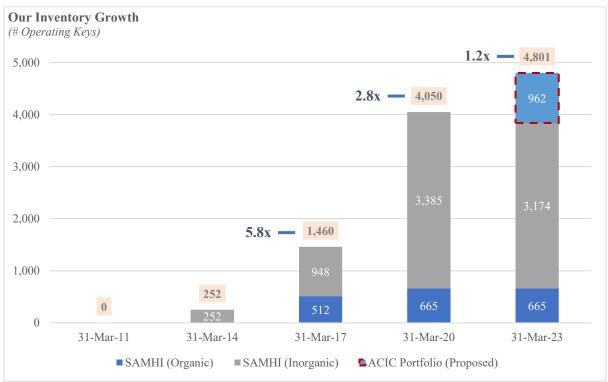
Our competitive strengths comprise:

- our ability to acquire dislocated hotels and demonstrated track record to re-rate hotel performance through renovation and/or rebranding;
- our portfolio's scale and diversification further enhanced by sector tailwinds;
- our track record to manage hotels efficiently;
- our ability to create operating efficiencies and long-term performance using analytics tools; and
- our strong governance and seasoned management team.

Ability to Acquire Dislocated Hotels and Demonstrated Track Record to Re-rate Hotel Performance through Renovation and/or Rebranding

Our business model is based on the ownership of hotels. This is a similar model to most listed Indian hotel companies, which typically derive their revenue primarily from leased and owned hotels as compared to

management contracts and franchises (*Source: JLL Report*). Using an acquisition and turnaround-led strategy, we have established an asset ownership business model that has enabled us to achieve scale and earnings growth by incurring lower capital expenditures. Within 13 years of our Company's inception, we have grown to become India's third largest hotel owner, by number of keys, as of March 31, 2023 (*Source: JLL Report*). Further, we are India's fastest growing hotel owner by number of keys added per year in the last decade, as of March 31, 2023 (*Source: JLL Report*). As of March 31, 2023, we have added approximately 369 keys to our portfolio per year since our inception in 2010 (including keys added pursuant to the ACIC Acquisition). We have demonstrated our ability to identify, acquire and turnaround hotels which offer significant opportunities for value accretion over the years and, consequently, have grown our total operating keys to 3,839 keys as of March 31, 2023. The chart below demonstrates the growth of our portfolio over the years:



Note: Figures as of March 31, 2023 in the above diagram include the ACIC Portfolio, and excludes Four Points by Sheraton Ahmedabad and Fairfield by Marriott OMR Chennai, which we sold on February 2, 2023 and February 8, 2023, respectively.

We have extensive experience in completing hotel acquisitions and regularly track hotel properties across India which, in our view, are dislocated from their optimal positioning and performance. We adopt stringent methodologies in the evaluation of acquisition targets. We follow a data analytics driven approach for evaluating acquisition opportunities and the final decision to act on such opportunities is primarily driven by our ability to create products at a discount on replacement cost, expected hotel profitability, integration with our existing portfolio and the long-term prospects of the market. We evaluate each acquisition opportunity on several parameters, such as location, micro-market life cycle and acquisition cost relative to replacement cost. We focus on improving performance indicators to allow our asset management team to plan turnaround strategies.

Complementing our acquisition strategy are our in-house development capabilities to build greenfield hotels within reasonable timelines at marquee locations in high density tier-1 markets where existing supply is not available to acquire. For these greenfield hotels, we typically follow predictable demand-supply trends with a goal to create a long-term asset with high barriers to entry. This ability to acquire and build hotels by adopting a capital effective model (*Source: JLL Report*) enables us to achieve significant returns on our invested capital, as demonstrated by a relatively low Average Cost per Key in comparison to the industry, for the Financial Year 2023:

			(₹ in million)
	Upper Upscale and Upscale	Upper Mid-scale	Mid-scale
Our Portfolio	11.96	5.73	2.36
India Industry Average	12.0 - 18.0	7.0 - 9.0	5.0 - 7.0
*C III D			

*Source: JLL Report

Subsequent to the acquisition of dislocated hotels, we usually carry out renovation and rebranding, which have historically shown accretive returns on incremental capital expenditure. This has primarily been driven by a material increase in Average Room Rates post renovation and rebranding, which leads to a significant growth in hotel revenues and profitability. The following case studies highlight some of our renovation and rebranding exercises on two of our completed acquisitions:

Case Study: Sheraton Hyderabad

We acquired this hotel in November 2014 when it was operating under another brand with 158 operating keys and an Average Room Rate profile of ₹3,349, during the quarter ended March 31, 2014. We subsequently made the following property interventions:

- refurbishment of existing room inventory;
- development of 114 additional keys (including suites and executive category rooms);
- renovation of public areas including the main lobby, the reception and F&B outlets;
- refurbishment of banqueting and pre-function areas;
- addition of other ancillary facilities, such as meeting rooms, a spa, a swimming pool and a specialty restaurant; and
- rebranding of the hotel to Sheraton Hyderabad.



Reception lobby after renovation

New guestrooms added

The operational impact of this renovation and rebranding exercise is demonstrated in the following table:

		Quarter ended					
		March 31, 2023	December 31, 2022	June 30, 2016	March 31, 2014		
		Afte	er Renovation a	and Rebrandin	ıg	Pre-Rei	novation
Number of Keys	(number)	272	272	272	272	216	158
Average Occupancy	(%)	76.74%	74.20%	75.24%	74.38%	28.32%	41.13%
Average Room Rate	(₹)	10,344	8,370	6,811	6,434	5,888	3,349
RevPAR	(₹)	7,938	6,210	5,124	4,786	1,668	1,377

Case Study: Holiday Inn Express Portfolio

We acquired a portfolio of 1,319 keys across nine hotels in August 2017 when it was operating under another brand with an Average Room Rate profile of \gtrless 1,768, during the quarter ended December 31, 2017. We made the following interventions at the hotels:

- complete redesign and upgrade of rooms, public areas and back-of-house areas;
- introduction of facilities such as in-room safes;
- addition of gym;
- introduction of laundromat machines;
- addition of meetings space;
- development of new kitchen by reorganizing areas; and
- rebranding of the each of the hotels to Holiday Inn Express.





Room design pre-renovation and rebranding

Room design after renovation and rebranding

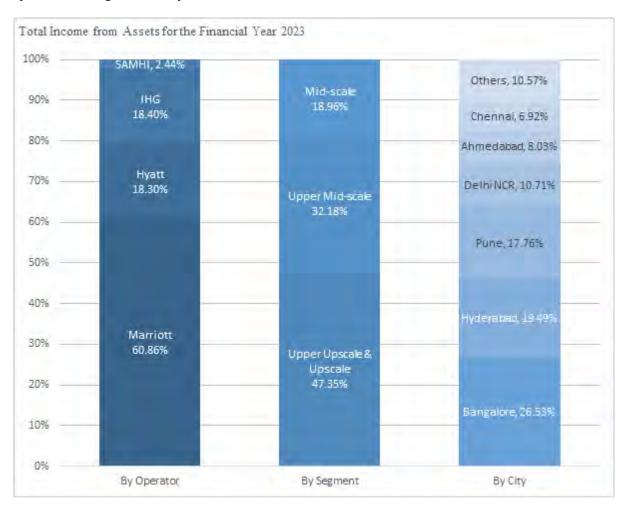
The operational impact of this renovation and rebranding exercise is demonstrated in the following table:

		Quarter ended				
		March 31,	December 31,	December 31,	December 31, 2017	
			2023 2022 2019 After Renovation and Rebranding			
Number of Keys	(number)	1.427	1.427	1,427	Pre-Renovation 1,319	
Average Occupancy	(%)	78.45%	70.02%	67.29%	61.94%	
Average Room Rate	(₹)	3,675	3,554	2,752	1,768	
RevPAR	(₹)	2,883	2,489	1,852	1,095	

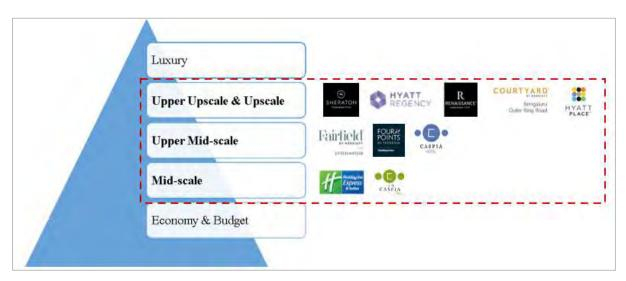
Our Portfolio's Scale and Diversification Further Enhanced by Sector Tailwinds

Our hotels are located in 12 cities in India that constitute key urban consumption centers across India, which collectively accounted for approximately 70% of air passenger traffic and approximately 90% of office space in India, as of March 31, 2023 (*Source: JLL Report*). We have selected our target cities based on macro themes such as proximity to airports and premium office space growth to ensure long term and sustainable growth within our selected cities. Our hotels are strategically located in high-density micro-markets, which generally have high barriers-to-entry due to land acquisition complexities, long development time frames, and fragmented ownership structures (*Source: JLL Report*). Our hotels are generally well connected to key transport infrastructure and located near social infrastructure and residential areas (*Source: JLL Report*). For details on our strategic geographic presence and air passenger traffic and office space growth in the key urban consumption centers where we have business hotels, see "*Industry Overview*" beginning on page 166.

We benefit from diversification across cities, price-points and hotel operators which reduces the impact of market volatility in any of our key markets. Our multi-brand and segments business model enables us to capitalize on expected growth in several hotel segments. The spread between geographies, segments and hotel operators diversifies our revenue base and functions in rationalizing the risks associated with dependence on any one city, segment or hotel operator. The chart below sets forth a breakdown of our Total Income from Assets by hotel operator, hotel segment and city, for the Financial Year 2023:



We focus on hotel segments with high growth potential from strong existing domestic demand and increasing demand from international travelers. Our hotels operate under leading global brands within each hotel segment, as demonstrated below:



Note: The logos provided in the above diagram are the exclusive intellectual property of the respective hotel operator and/or its affiliates.

The following table maps out our presence in each of our key target markets by segment, along with potential growth opportunities that we are targeting (marked in *italics*):

Market	Upper Upscale and Upscale Brands	Upper Mid-scale Brands	Mid-scale Brands
Bangalore, Karnataka	Courtyard by Marriott (ORR)	Fairfield by Marriott (ORR) Fairfield by Marriott (Rajajinagar) Fairfield by Marriott (Whitefield)	Holiday Inn Express (Whitefield) Holiday Inn Express (Tumkur Road)
Mumbai, Maharashtra	_	A 350 keys hotel under the Upper Mid-scale segment (Navi Mumbai) ⁽¹⁾⁽²⁾	-
Delhi NCR	Hyatt Place™ in Udyog Vihar, Gurugram	Caspia (Shalimar Bagh)	Holiday Inn Express (Gurugram) Caspia Pro (Greater Noida)
Hyderabad, Telangana	Sheraton	Fairfield by Marriott (Gachibowli) ⁽¹⁾	Holiday Inn Express (Hi- Tech) Holiday Inn Express (Banjara Hills)
Pune, Maharashtra	Hyatt Regency TM on Nagar Road	Fairfield by Marriott (Kharadi) Four Points by Sheraton (Viman Nagar) ⁽¹⁾⁽³⁾	Holiday Inn Express (Hinjewadi) Holiday Inn Express (Pimpri)
Chennai, Tamil Nadu	_	Fairfield by Marriott (Sriperumbudur) Four Points by Sheraton (OMR) (1) Fairfield by Marriott (MWC) ⁽¹⁾	Holiday Inn Express (OMR)
Ahmedabad, Gujarat	Renaissance (SG Highway)	Fairfield by Marriott (Ashram Road) ⁽¹⁾	Holiday Inn Express (SG Road)
Kolkata, West Bengal	_	_	Holiday Inn Express (Rajarhat)
Others	_	Four Points by Sheraton (Vizag) Fairfield by Marriott (Coimbatore) Fairfield by Marriott (Goa) Four Points by Sheraton (Jaipur) ⁽¹⁾	Holiday Inn Express (Nashik)

Notes:

(1) This hotel is part of the ACIC Portfolio. See "- Description of Our Business - ACIC Portfolio" on page 208.

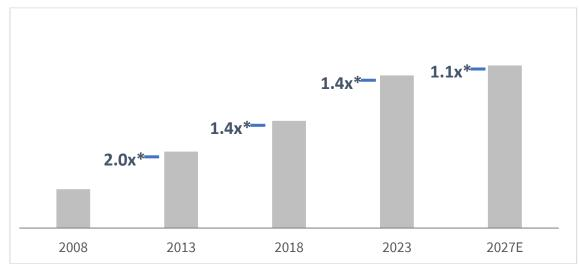
(2) This hotel is currently under development and is expected to be completed by June 30, 2027.

(3) This hotel is currently under renovation and rebranding into an Upper Upscale and Upscale hotel and is expected to be completed by September 30, 2025.

According to the JLL Report, the Indian travel and tourism industry is expected to demonstrate strong demand growth between the Financial Years 2019 and 2028 with a CAGR of 10.35%. The Indian hospitality industry directly benefits from economic growth in India. Rapid urbanization, expansion of office market, increasing domestic travel, low set-up costs as compared to other developed and developing economies, initiatives from the Government of India and the availability of an established talent pool provide strong demand for the hospitality industry in the foreseeable future. On the back of this surge in domestic consumption and underlying GDP growth, the Indian hospitality industry is seeing strong capacity utilization in recent quarters (and in the quarters preceding the impact of COVID-19 in the Financial Year 2020). With sharp increase in capacity utilization combined with negligible supply growth, hotels are seeing significant ability to yield the demand for branded hotels by re-pricing their hotels on a continuous basis to drive superior ARR growth from current levels. While material contribution from international travelers is yet to materialize as compared to prior to COVID-19, hotels in India are yet witnessing a sharp upward re-rating in performance levels driven by domestic demand and a more diversified set of customers from a diverse range of industries. (*Source: JLL Report*)

Another significant factor expected to drive stable and strong performance for the hospitality industry going forward is the transformation from a low base and high supply growth market in the Financial Years 2008 to 2013 to a large base with stable supply. This allows for better capacity utilizations and higher occupancy level (*Source: JLL Report*). This also insulates core markets from any new supply shocks given the relative high base of existing

supply (*Source: JLL Report*). The data for growth in the Indian branded hotel market is demonstrated below showcasing the supply stabilization:



India Branded Hotel Supply (number of keys)

*Refers to growth multiple of previous financial year period. "E" refers to "estimated". (Source: JLL Report)

As a large owner and asset manager of branded hotels in key consumption centers, we are well positioned to benefit from our scale, built-in operating efficiencies and ability to expand our inventory in key markets.

Our Track Record to Operate Hotels Efficiently

We augment our scale and quality of portfolio with our track record to operate hotels efficiently. Our operating efficiency enables us to maximize the impact of favorable revenue growth on our profitability and limit the impact of low revenue cycles. The parameters for measuring the operating efficiency of our hotels include gross floor area per room, staff per room and EBITDA margin.

• Efficient space utilization

Across our portfolio of hotels, we have an average gross floor area of 61 sq. mt. per room. This is fundamental for long term operating efficiency, as space utilization has a material impact on the utility expenses, repair and maintenance costs and manpower-related expenses required to operate and maintain a hotel. As these costs contribute to a significant portion of the operating expenses for a hotel, efficient space utilization enables us to maintain strong EBITDA margins across our portfolio.

• Shared services centers

Given our partnership with Marriott and IHG across multiple hotels, we have set up shared services centers to centralize the key functions across hotels. This enables us to reduce on-property staff for operational functions such as finance, engineering and procurement. Our shared service centers are able to serve multiple hotels in a cost-efficient manner and improve the operating quality and standards across our hotels and portfolios.

• Lowest staffing ratios amongst peers

Our use of technology to manage hotels, space efficiencies and shared services centers enables us to achieve one of the lowest staffing ratios amongst peers. The table below sets forth the staffing ratios across our portfolio of hotels as compared to the industry average, for the Financial Year 2023:

Upper Upscale and		
Upscale	Upper Mid-scale	Mid-scale
1.00	0.65	0.33
1.10 - 1.30	0.60 - 0.80	0.40 - 0.60
	Upscale 1.00	Upscale Upper Mid-scale 1.00 0.65

*Source: JLL Report

Our Ability to Create Operating Arbitrage using Analytical Tools

As a large owner and asset manager of hotels across segments, brands and operators, we benefit from a cross-section of operating data that we receive on a real-time basis from our hotels. The analysis of such data helps us to continuously improve performance, identify opportunities for future growth and monitor risks that we foresee. It also helps us improve our analysis for new investments that we evaluate on an ongoing basis.

To help us leverage this data and achieve the aforementioned objectives, we have developed SAMHIIntel, a proprietary analytics tool, and SAMConnect, a building management tool.

SAMHIIntel, Our Business Intelligence System

We have developed and implemented an active analytics system, SAMHIIntel, to manage, analyze and use operating data received from our hotels. This data analytics platform monitors and analyzes several financial and non-financial parameters of each of our hotels. Among other things, our analytics platform allows us to:

- centralize data from our trial balance and MIS to a cloud-based business intelligence platform that allows our management to track and filter various operating parameters on a daily, weekly and monthly basis;
- present filtered information on the operating parameters of our hotels, thereby enabling our management to analyze early trends and variations, and conduct detailed strategic reviews with our hotel operators on metrics such as day-by-day revenue movement, weekday versus weekend data and sales segmentation analysis;
- benchmark a variety of operating parameters tracked with dashboards and matrices across our hotels to highlight variations and anomalies as well as help create economies of scale across our portfolio;
- analyze space utilization across hotels and correlate with operating performance levels to identify gaps and opportunities to achieve better yields on real estate assets:
- track performance levels of our hotels against our forecasts to enable variance tracking at early stages and create relevant intervention plans for underperforming hotel assets; and
- conduct analysis of potential acquisitions benchmarked against our existing operating parameters, identify opportunities and risks and develop a broad hotel management plan subsequent to the completion of the acquisition.



SAMHIIntel, Business Intelligence System

The electricity consumption, equipment and related operating parameters at our hotels are monitored by an Internet of Things based building management and engineering solution platform to ensure that our hotels run efficiently and have minimal downtime and maintenance issues. The Internet of Things engineering platform monitors electricity consumption and the operating parameters of various equipment through smart sensors which relay real-time parameters to our central analytics platform. This helps develop objective insights on operational performance of our hotels and is particularly important since our power, fuel and water expenses accounted for 7.52% and 12.45% of our Total Income for the Financial Year 2023 and the Financial Year 2022, respectively.

These tools facilitate efficient hotel management across our portfolio and help us to:

• monitor on a real time basis certain aspects related to energy utilization of our hotels including power consumption, equipment health status and efficiency of equipment, usage patterns and temperature parameters;

- analyze data for benchmarking energy performance indicators across hotels, segments and geographies for optimizing energy consumption and also improve predictability of future consumption; and
- minimize delays in troubleshooting by way of a dashboard approach wherein material negative events are reported to our management command center for quick and timely redressal.

Hotel Overview	A Provinty Avenage				-
- 1					
	251_		213_		197_
	Last 1 Huan		Lauk 24 Hearts.	5	e Hour Los West
WEATHER	INCOCR TEMPERATORS			TEMPERATURE PR	SAILE
Chinnal	1 44 M	14.12	5655	-	
32°C	23.47-	21.15-	25.31		
0	and presser.	county in the second	Part of the local division of the local divi	~	~~~~~~~~~~~~~~~~~~~~~~~~~~~~~~~~~~~~~~~
namety 2010 preparent of March 2 (11ar)					
TOTAL EQUIPMENTS	SHUTO	own @	OUTSIDE	OPERATING RANGE	SWITCHED OFF (0)
49		00		01	21
		00		01	~ 1
		UU Count of Equipments		01	Count of Equip
				U	
X Hotel Analytics	30.32 -		0.55 -		0.993
X Hotel Analytics				U	
X Hotel Analytics	30.32 -		0.55 -	U	0.993
Hotel Analytics	30.32 -		0.55 -		0.993
Hotel Analytics	30.32 -	Count of Equipments	0.55		0.993
Hotel Analytics	30.32 -	Count of Equipments	0.55	57	0.993
Hotel Analytics	30.32 -	Count of Equipments	0.55		0.993
Hotel Analytics Hotel Analytics HICOWER REAKUP The rearrow Designs Langing Langing	30.32 -	Count of Equipments	0.55	57	0.993
Hotel Analytics Hotel Analytics HICOWER REAKUP The rearrow Designs Langing Langing	30.32	Count of Equipments	0.55	57	0.993
Hotel Analytics	30.32	Count of Equipments	0.55	57	0.993
Hotel Analytics	30.32	Count of Equipments	0.55	57	0.993
Hotel Analytics	30.32	Count of Equipments	0.55	57	0.993

SAMConnect, Internet of Things Engineering Platform

Our Superior Governance and Seasoned Management Team

We are led by a strong and stable management team supervised by an experienced Board of Directors. Our operations are led by a professional management team that has been with our Company since early days and has a proven track record of growing our business through different business cycles.

Ashish Jakhanwala, who is the Chairman, Managing Director and Chief Executive Officer of our Company, has experience across a variety of functions in the hospitality industry, including hotel operations, design, consulting and investment. Rajat Mehra, the Chief Financial Officer of our Company, holds a bachelor's degree in Commerce (honors) from Sri Guru Teg Bahadur Khalsa College, University of Delhi and has been associated with our

Company for over 10 years. Gyana Das, the Executive Vice President and Head of Investments of our Company, holds a master's degree in city planning from the Indian Institute of Technology, Kharagpur and has been associated with our Company for over 12 years. Sanjay Jain, the Senior Director of Corporate Affairs, Company Secretary and Compliance Officer of our Company, is a member of the Institute of Company Secretaries of India, a member of the Institute of Cost and Works Accountants of India and has been associated with our Company for over 11 years. Tanya Chakravarty, the General Counsel of our Company, is an alumnus of Army Institute of Law, Mohali, and holds a bachelor's degree in law and has been associated with our Company for over five years.

Our leadership team consists of experienced professionals from diverse backgrounds and has raised multiple rounds of institutional capital since our inception, with a weighted average tenure of 10.45 years as of March 31, 2023. In addition, we have endeavored to motivate our leadership team through prior employee schemes and the ESOP Scheme, thereby enabling a strong alignment of their interests with our performance. For details, see "*Our Management*" and "*Capital Structure – Notes to Capital Structure – Employee Stock Option Scheme*" beginning on pages 247 and 112, respectively.

We are majority owned by institutional investors and follow global best practices of separation of management from ownership which brings in high degree of managerial accountability. We believe that our relationships with Equity International (founded by Sam Zell), GTI and IFC has enabled us to streamline our business operations to best practices. Some of the corporate governance best practices that we adhere to include:

- established controls and audit mechanisms; and
- comprehensive management information systems with reporting protocols.

Our Strategies

Our key strategies are focused on enhancing the profitability of our portfolio, deploying capital towards accretive growth projects and leveraging additional growth opportunities within the hospitality industry, utilizing our depth of experience in the industry. Our core strategies for future growth include:

- position our hotels to benefit from favorable demand trends in the hospitality industry and enhance operating efficiencies;
- complete development of identified opportunities that are currently under development;
- integrate the ACIC Portfolio to drive enhanced performance;
- pursue growth opportunities via programmatic capital deployment and tactical mergers and acquisitions; and
- ensure disciplined capital allocation and reduction of debt.

Position our Hotels to Benefit from Favorable Demand Trends in the Sector and Enhance Operating Efficiencies

With occupancy levels reaching above 70.00% levels across our portfolio during the Financial Year 2023, we intend to focus on increasing Average Room Rates and improving operating margins, while driving occupancies further. We intend to focus on the following key initiatives to benefit from a favorable demand environment for the hospitality industry:

• monitor the performance of various demand generators, analyze trends in the modes and sources of bookings and identify high occupancy periods to improve Average Room Rates across our portfolio. Between the three months ended June 30, 2022 and the three months ended March 31, 2023, Average Room Rates for our Upper Upscale and Upscale, Upper Mid-scale and Mid-scale portfolios grew by 37.31%, 29.54% and 19.69%, respectively. Given a well-established supply base, low new supply across key markets and continued demand growth, further improvement in Average Room Rates is expected in the hospitality industry in India. *(Source: JLL Report)*

- work with our hotel operators to identify areas that could present incremental revenue opportunities. Certain areas that we have identified using SAMHIIntel include predictions of low occupancy weeks within a month, steps to improve weekend occupancy in business hotels and the impact of space utilization on operating margins;
- rationalize our operating cost base across all major expense heads while benchmarking each of our hotels to other hotels within our existing portfolio, using our analytics platforms;
- augment our product offerings by way of improved F&B services, room facilities, event facilities for meetings, incentives, conferences and exhibitions to maintain competitiveness and achieve improved growth in our market share; and
- enhance hotel utilization and revenue-generating areas within our portfolio. For example, in our Hyatt Regency Pune, we converted an exhibition area into a fully-developed conference venue named "EQ:IQ", the pictorial representation of which is set forth below:



Complete Development of Identified Opportunities that are Currently Under Development

We have a strong pipeline of projects that are under development, which we intend to complete in the near future; these are projects where material capital expenditure has already been incurred:

Renovation and rebranding of Hyatt Regency Pune

We intend to renovate and rebrand our existing 301 keys Hyatt Regency Pune into a Luxury brand hotel under Hyatt's management, which is expected to be completed by September 30, 2025. The estimated cost of this renovation and rebranding is between ₹298.00 million and ₹403.00 million, which we aim to fund utilizing our cash flows from operations. The intended renovation and rebranding of this hotel is targeted to improve our Average Room Rates and our facilities for meetings, incentives, conferences and exhibitions.

Completion of under-development Holiday Inn Express in Rajarhat, Kolkata, West Bengal

We own a 111 keys Holiday Inn Express in Rajarhat, Kolkata, West Bengal which is currently under-development and completion of this hotel is estimated by September 30, 2024. The estimated cost of developing this hotel is between ₹228.00 million and ₹252.00 million, which we aim to fund utilizing our cash flows from operations. Our capital work-in-progress for costs incurred for developing this hotel was ₹202.13 million as of March 31, 2023. The completion of this hotel will enable our entry into Kolkata where we currently do not have any presence, thus further diversifying our geographical footprint and also expanding our footprint of Holiday Inn Express hotels in India, as demonstrated in the table below.

Brand Name	As of March 31, 2023				
branu Ivame	Our Hotels	Total Hotels in India	Our Share		
Holiday Inn Express	10) 14	71.43%		
Counces III Demont					

Source: JLL Report

Expansion of existing facilities

We regularly evaluate measures to enhance utilization of real estate in our hotel portfolio to maximize revenues. We currently plan to expand several facilities in our hotels to capture future demand growth, including:

Hotel Name	Planned Expansion	Target Date
Hyatt Daganay Duna	Addition of 16 new keys	September 30,
Hyatt Regency Pune	Addition of a new F&B facility of approximately 422 sq. meters	2024
Four Points by Sheraton Vizag	Addition of a new F&B facility of approximately 255 sq. meters	September 30,
Four Folins by Sheraton Vizag	Renovation of 123 keys	2024
Holiday Inn Express Bengaluru	Addition of 54 news leave	September 30,
Whitefield ITPL	Addition of 54 new keys	2024
Fairfield by Marriott Chennai	Addition of 86 new keys	September 30,
Sriperumbudur	Addition of 80 new keys	2026
Caseria Dea Creatar Naida	Renovation of 137 keys	September 30,
Caspia Pro Greater Noida	Rebranding to Holiday Inn Express	2024
Caseria Dalhi	Renovation of 142 keys	September 30,
Caspia Delhi	Rebranding to Fairfield by Marriott	2024

The estimated total cost of the above expansion projects is between ₹984.00 million and ₹1,193.00 million, which we aim to fund utilizing our cash flows from operations. These projects are expected to offer economies of scale benefits through operating leverage and further improve our results of operations from the underlying hotels.

Integrate ACIC Portfolio to Improve Financial Performance

On March 30, 2023, our Company entered into a binding share subscription and purchase agreement with Asiya Capital to acquire nine SPVs incorporated in India comprising the ACIC Portfolio. We completed the ACIC Acquisition on August 10, 2023 through the issuance of 37,462,680 Equity Shares to Asiya Capital. The ACIC Portfolio comprises six operating hotels with a total of 962 keys in the Upper Mid-Scale segment. It also includes a parcel of land for the development of a hotel under the Upper Mid-scale segment in Navi Mumbai, Maharashtra.

We believe the ACIC Acquisition will benefit us in the following ways:

- (i) improve our inventory and market share in key cities such as Hyderabad (Telangana), Pune (Maharashtra), Chennai (Tamil Nadu) and Ahmedabad (Gujarat) and give us access to new cities such as Jaipur (Rajasthan) and Mumbai (Maharashtra) (future development);
- (ii) enable us to create synergies, streamline costs and enhance the overall margin profile of our portfolio, given that the ACIC Portfolio is complementary to our existing portfolio of hotels;
- (iii) materially expand our share of Marriott-branded Upper Mid-scale hotels in India:

	arch 31, 2023			
Brand Name	Our Hotels	ACIC Portfolio	Total Hotels in India*	Our Share*
Fairfield by Marriott	7	3	23	43.48%
Four Points by Sheraton	1	3	13	30.77%
*Source: III Penort				

*Source: JLL Report

- (iv) fill a gap in our portfolio through the addition of an Upper Mid-scale hotel in the high growth market of Hyderabad; and
- (v) provide us with a growth opportunity to renovate, rebrand and develop certain hotels in the ACIC Portfolio to enable strong returns on incremental capital investment based on our past track record.

Overall, we believe that the ACIC Acquisition will provide us material synergistic benefits with our existing portfolio of hotels that are run under the Marriott brand and that are in the Upper Mid-scale segment.

The following table sets forth certain operational performance indicators for the hotels in the ACIC Portfolio for the years indicated:

ACIC Portfolio		Financial Year 2023	Financial Year 2022
Number of Keys	(number)	962	962
Average Occupancy ⁽¹⁾	(%)	78.58%	58.12%
Average Room Rate	(₹)	4,918	2,998
RevPAR ⁽²⁾	(₹)	3,865	1,743

Notes:

(1) Average Occupancy represents the total number of room nights sold expressed as a percentage of the total number of room nights available at such hotels.

(2) RevPAR represents the revenue generated per available room calculated by multiplying ARR charged and the Average Occupancy achieved.

Furthermore, we believe that by taking the following initiatives, we would aim to further improve the revenue and profitability of the ACIC Portfolio:

- adding the six operating hotels into our existing Marriott portfolio cluster to enhance revenue management and cost efficiencies, thereby enhancing hotel management and profitability of the portfolio;
- renovation and rebranding of the 217 keys Four Points by Sheraton Pune into an Upper Upscale and Upscale hotel. We expect to complete this renovation and rebranding by September 30, 2025, subsequent to which we believe that the Average Room Rate potential of this hotel would improve from current levels based on our prior experience. The estimated cost of this renovation and rebranding is between ₹213.00 million and ₹288.00 million, which we aim to fund utilizing our cash flows from operations; and
- development of 350 keys hotel under the Upper Mid-scale segment in MIDC, Navi Mumbai, Maharashtra for which we have begun architecture and design planning. We expect to complete the construction of this hotel by June 30, 2027, subsequent to which our portfolio of hotels will be expanded. We believe that this hotel will diversify our geographical footprint by establishing our presence in the Mumbai Metropolitan Region. The estimated cost of developing this hotel is between ₹2,276.00 million and ₹2,474,00 million, which we aim to fund utilizing our cash flows from operations.

Pursue Growth Opportunities via Programmatic Capital Deployment and Tactical M&A

Utilize internal accruals for continued de-leveraging and growth

We intend to use a portion of the Net Proceeds towards repayment of debt and thereafter we intend to utilize the cash generated from operations towards further reduction in debt and partly to fund continued growth.

The Indian hospitality industry is largely unorganized with one of the lowest brand penetration rates as compared to other key markets in Asia Pacific such as China and Japan (*Source: JLL Report*). India's low share of organized keys and brand penetration makes a case for institutional ownership in the hotel sector. The fragmented nature of our industry will continue to offer consolidation opportunities (*Source: JLL Report*), and we intend to increase our market share and enter high-growth geographies through such opportunities.

Our growth strategy to expand our hotel portfolio is based on our track record in hotel acquisition and turnaround and is focused on acquiring properties with the intent of obtaining long term and sustainable risk-adjusted returns on capital employed. Our strategy is based on the following key factors:

- identification of hotels which we view as dislocated (i.e., hotels underperforming as compared to a fair competitive set) from their inherent potential due to combination of factors such as poor product, brand, capital structure or management or inadequate operating model;
- strategic timing of target selection (with adequate demand base but with significant potential for growth as the precinct matures in terms of social and commercial infrastructure);

- renovation and rebranding of acquired hotels by identifying core target market, product and brand;
- assessing potential operating opportunities using data analytics, asset management tools and economies of scale; and
- engaging with hotel operators such as Marriott, Hyatt and IHG allowing us access to industry best practices and their global network of loyalty programs, among other things.

Our brand flexible asset ownership model allows us to acquire properties operating in a range of hotel price points and gives us the flexibility to work with several leading operators to determine appropriate brands for each hotel. As our portfolio matures with time, we intend to add more operators, brands and locations to further diversify our portfolio.

From operations perspective, our platform and asset management tools allow us to integrate standalone hotels as well as, a portfolio of hotels. Our capability to integrate hotels is critical to achieving profitability and adequate risk-adjusted returns for such hotels. We believe that we should benefit from the structural up-cycle that is projected in the years to come, driven by strong demand and stable supply, growth in discretionary spending, and rise in travel and tourism *(Source: JLL Report)*.

Ensure Disciplined Capital Allocation and Reduction of Debt

As of June 30, 2023, our weighted average cost of debt for our secured borrowings from financial institutions was 11.46% and our weighted average cost of debt for our consolidated borrowings was 12.87%. The following table sets forth our outstanding indebtedness (excluding the indebtedness of the ACIC SPVs) as of June 30, 2023:

	As of June 30, 2023 (₹ in million)
Secured borrowings from financial institutions	24,426.17
FCCDs (including interest)*	1,428.98
Shareholder NCDs (unsecured)	1,965.71
OCRDs	304.00
Total borrowings (comprising current and non-current borrowings, current portion of	
non-current borrowings as well as interest accrued on borrowings)	28,124.86

Note: Amount due as per bank confirmation (excluding Ind AS adjustments) and inclusive of interest accrued.

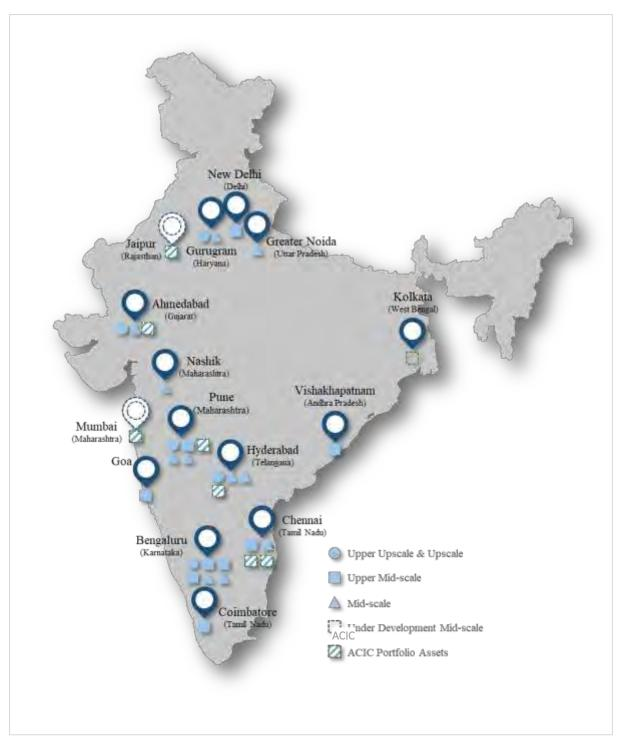
* Our outstanding borrowings as of June 30, 2023 included accrued interest of ₹1,428.98 million on 1,260,000 FCCDs. All the outstanding FCCDs were converted into one Equity Share on August 31, 2023, and we propose to utilize a portion of the Net Proceeds to repay the interest accrued on the FCCDs.

In addition, we maintain sufficient cash and cash equivalents as reserves to manage our debt and working capital obligations, and had an aggregate of cash and bank balances of ₹1,414.02 million (excluding restricted bank deposits) of March 31, 2023.

We intend to utilize $\gtrless9,000.00$ million of the Net Proceeds towards the repayment/ prepayment/ redemption of all or a portion of certain borrowings availed by us including the payment of the accrued interest thereon. For further details, see "*Objects of the Offer – Details of the Objects – Repayment/ prepayment/ redemption, in full or in part, of certain borrowings availed of by our Company and our Subsidiaries including payment of the interest accrued thereon.*" on page 118. Upon repayment of such indebtedness, we believe that we can further reduce our cost of debt and improve our amortisation schedule as a result of benefitting from improved leverage ratios across our portfolio. Over time, as our existing portfolio further stabilizes, coupled with our growth pipeline becoming operational, we may be in a position to further improve our gearing ratios.

Description of Our Business

Our portfolio comprises 3,839 keys across 25 operating hotels in 12 of India's key urban consumption centers, as of March 31, 2023. All of our hotels are in the Upper Upscale and Upscale, Upper Mid-scale and Mid-scale hotel segments. This does not include the 962 keys across six hotels and a parcel of land for the development of a hotel in Navi Mumbai, Maharashtra that we acquired pursuant to the ACIC Acquisition, which we completed on August 10, 2023. We also have a growth pipeline to add two additional hotels and 617 keys in existing cities as well as two new cities of Kolkata, West Bengal and Navi Mumbai, Maharashtra thereby increasing our presence to 14 key urban consumption centers. The following map illustrates the locations of our operating and under development hotels:



Note: This map is not to scale. It has been included only for the purpose of depicting presence of our hotels in India.

Our Hotel Portfolio

The following table sets forth certain details of our hotels in our portfolio, as of March 31, 2023:

Hotel Brand	City, State	Location	Operator	r Segment	Operating Keys	Operator Contract Expiration
Hyatt Regency TM	Pune, Maharashtra	Nagar Road	Hyatt	Upper Upscale	301	December 31, 2036
Renaissance	Ahmedabad, Gujarat	SG Highway	Marriott	Upper Upscale	155	December 31, 2037

Hotel Brand	City, State	Location	Operator	· Segment	Operating Keys	Operator Contract Expiration
Sheraton	Hyderabad, Telangana	Gachibowli	Marriott	Upscale	272	December 31, 2040
Courtyard by Marriott	Bangalore, Karnataka	Outer Ring Road	Marriott	Upscale	170	December 31, 2045
Hyatt Place [™]	Gurugram, Haryana	Udyog Vihar	Hyatt	Upscale	176	December 31, 2040
Four Points by Sheraton	Visakhapatnam, Andhra Pradesh	•	Marriott	Upper Mid- scale	123	December 31, 2041
Fairfield by Marriott	Bangalore, Karnataka	Whitefield	Marriott	Upper Mid- scale	104	December 31, 2041
Fairfield by Marriott		City Center	Marriott		148	December 31, 2043
Fairfield by Marriott		Outer Ring Road	Marriott		166	December 31, 2045
Fairfield by Marriott	Coimbatore, Tamil Nadu	Airport	Marriott	Upper Mid- scale	126	December 31, 2047
Fairfield by Marriott	Chennai, Tamil Nadu	Sriperumbudur	Marriott	Upper Mid- scale	153	December 31, 2048
Fairfield by Marriott		Kharadi	Marriott		109	December 31, 2048
Fairfield by Marriott		Anjuna	Marriott		130	December 31, 2048
Caspia	New Delhi, Delhi	Shalimar Bagh	SAMHI	Upper Mid- scale	142	N.A.*
Holiday Inn Express	Ahmedabad, Gujarat	SG Road	IHG	Mid-scale	130	December 30, 2038
Holiday Inn Express	Bangalore, Karnataka	Whitefield	IHG	Mid-scale	161	October 21, 2038
Holiday Inn Express	Pune, Maharashtra	Hinjewadi	IHG	Mid-scale	104	December 16, 2038
Holiday Inn Express	Gurugram, Haryana	Sohna Road	IHG	Mid-scale	205	September 14, 2038
Holiday Inn Express		Pimpri	IHG	Mid-scale	142	November 21, 2038
Holiday Inn Express	Hyderabad, Telangana	Hi-tech City	IHG	Mid-scale	150	December 5, 2038
Holiday Inn Express		Ambad	IHG	Mid-scale	101	December 29, 2038
Holiday Inn Express		Banjara Hills	IHG	Mid-scale	170	December 26, 2038
Holiday Inn Express	<u> </u>	Tumkur Road	IHG	Mid-scale	115	December 29, 2038
Holiday Inn Express		Thoraipakkam	IHG	Mid-scale	149	November 11, 2038
Caspia Pro		Knowledge Park	SAMHI	Mid-scale	137	N.A.*
Total					3,839	


Note:

* We have entered into a binding hotel operator services agreements with Marriott dated November 24, 2017 and IHG dated November 23, 2017, respectively, to renovate and re-launch these hotels at New Delhi and Greater Noida, Uttar Pradesh as Fairfield by Marriott and Holiday Inn Express hotels, respectively. ^ Four Points by Sheraton Ahmedabad and Fairfield by Marriott OMR Chennai were sold on February 2, 2023 and February 8, 2023,

respectively.

Pursuant to the ACIC Acquisition, we have also acquired a parcel of land in Navi Mumbai, Maharashtra on which we plan to develop a 350 keys hotel under the Upper Mid-scale segment with an expected completion date of June 30, 2027. This will enable our entry into the Mumbai Metropolitan Region where we currently do not have any presence, thus further diversifying our geographical footprint.

The following sets forth a pictorial representation of our portfolio:



Hotel Segmentation

Our hotels operate in the Upper Upscale and Upscale, Upper Mid-scale and Mid-scale hotel segments.

Upper Upscale and Upscale Hotel Segment

As of March 31, 2023, five of our operating hotels are in the Upper Upscale and Upscale segment, which comprise 1,074 keys, or 27.98% of our total key inventory. These hotels accounted for 47.35%, 43.87% and 38.21% of our Total Income for the Financial Years 2023, 2022 and 2021, respectively.

Upper Mid-scale Hotel Segment

As of March 31, 2023, 9 of our operating hotels are in the Upper Mid-scale segment, which comprise 1,201 keys, or 31.28% of our total key inventory. These hotels accounted for 32.18%, 37.64% and 41.74% of our Total Income for the Financial Years 2023, 2022 and 2021, respectively. This includes income from Four Points by Sheraton Ahmedabad and Fairfield by Marriott OMR Chennai, which were sold (in each case, at a loss compared to the asset's fair market value) on February 2, 2023 and February 8, 2023, respectively, and which contributed to ₹161.35 million and ₹83.98 million, respectively, of our Total Income from Assets for the Financial Year 2023 (from April 1, 2022 up to the date of sale). In addition, we have added 962 keys across six additional hotels in this segment pursuant to the ACIC Acquisition. See "*Our Strategies – Integrate ACIC Portfolio to Improve Financial Performance*" on page 202.

Mid-scale Hotel Segment

As of March 31, 2023, 11 of our operating hotels are in the Mid-scale segment, which comprise 1,564 keys, or 40.74% of our total key inventory. These hotels accounted for 18.96%, 16.87% and 17.44% of our Total Income for the Financial Years 2023, 2022 and 2021, respectively.

ACIC Portfolio

On March 30, 2023, our Company entered into a binding share subscription and purchase agreement with Asiya Capital to acquire nine SPVs incorporated in India comprising the ACIC Portfolio. We completed the ACIC Acquisition on August 10, 2023 through the issuance of 37,462,680 Equity Shares to Asiya Capital. The ACIC Portfolio comprises six operating hotels with a total of 962 keys in the Upper Mid-Scale segment. It also includes a parcel of land for the development of a hotel under the Upper Mid-scale segment in Navi Mumbai, Maharashtra. The following sets forth the hotels in the ACIC Portfolio:

Hotel Name	Location	Number of Keys
Fairfield by Marriott, Hyderabad	Gachibowli	232
Four Points by Sheraton, Pune	Viman Nagar	217
Fairfield by Marriott, Ahmedabad	Ashram Road	147
Four Points by Sheraton, Jaipur	City Square	114
Four Points by Sheraton, Chennai	OMR	116
Fairfield by Marriott, Chennai	Mahindra World Centre ("MWC")	136
Navi Mumbai Land	Navi Mumbai	N.A.*
Total for the ACIC Portfolio	962	

Note:

*This parcel of land will be developed to create a 350 keys hotel under the Upper Mid-scale segment for which our Company has begun architecture and design planning.

The following table provides ACIC Portfolio's operational performance indicators as of and for the years indicated:

		As of and for the Financial Year 2023	As of and for the Financial Year 2022
ACIC Portfolio			
Number of Keys		962	962
Average Occupancy ⁽¹⁾	(%)	78.58%	58.12%
Average Room Rate	(₹)	4,918	2,998
RevPAR ⁽²⁾	(₹)	3,865	1,743

Notes:

(1) Average Occupancy represents the total number of room nights sold expressed as a percentage of the total number of room nights available at such hotels.

(2) RevPAR represents the revenue generated per available room calculated by multiplying ARR charged and the Average Occupancy achieved.

Pictorial representation of the ACIC Portfolio is set out below:



Upper Midscale

Management and Operation of Hotels

Hotels managed by third-party hotel operators

As of March 31, 2023, 23 of our 25 operating hotels were managed by third-party operators, including 11 hotels managed by Marriott, two hotels managed by Hyatt and 10 hotels managed by IHG, pursuant to hotel operator services agreements and related agreements executed with them. See "-*Hotel Operator and Related Agreements*" on page 209.

We have long standing relationships with Marriott, Hyatt and IHG. We benefit from long-term hotel operator services agreements with Marriott, Hyatt and IHG, with terms generally ranging from 20 to 30 years. Upon expiry of such agreements, they are renewable subject to mutual agreement between the respective hotel operator and us.

Hotels under transition

As of March 31, 2023, we operate two hotels, comprising a total of 279 keys under our owned brands, Caspia and Caspia Pro. We are operating these hotels on a temporary basis. For these hotels, we exercise day-to-day operational control, including selection, recruitment, training and management of personnel for the hotels together with determining their remuneration, determining the price and rate schedules for rooms and commercial spaces and other services, including applying for licenses and consents, negotiating and executing agreements with third parties such as vendors, licensees and concessionaires, among others.

We have entered into a binding hotel operator services agreements with Marriott dated November 24, 2017 and IHG dated November 23, 2017, respectively, to renovate and re-launch these hotels at New Delhi and Greater Noida, Uttar Pradesh as Fairfield by Marriott and Holiday Inn Express hotels, respectively. The renovation and re-branding of these hotels is expected to be completed by September 30, 2024.

Hotel Operator and Related Agreements

We benefit from hotel operator services agreements and related agreements with (i) Marriott for global brands such as Renaissance, Four Points by Sheraton, Sheraton, Fairfield by Marriott and Courtyard by Marriott; (ii) IHG for the global brand Holiday Inn Express, and (iii) Hyatt for global brands Hyatt RegencyTM and Hyatt PlaceTM; with terms generally ranging from 20 to 30 years. With certain hotel operators (or their relevant affiliates), we also enter into ancillary agreements such as license and royalty agreements for the use of brands and trademarks, international marketing program participation agreements, technical services agreements and training and computer systems agreements, all of which generally have the same tenure as the corresponding hotel operator services agreements.

Operational and support services

Obligations of the hotel operators: Pursuant to the terms of the hotel operator services agreements, the hotel operators are required to render technical and professional services and supervise, control and direct the operation of our hotels. The hotel operators have discretion in matters relating to operation of the hotels, including, inter alia, charges for guestrooms and public spaces in the hotel, food and beverage services, receipt, holding, and disbursement of funds, book-keeping of banking transactions, procurement of inventories, supplies and services, promotion and publicity and such other activities as are specifically provided for under the hotel operator services agreements or are otherwise necessary and customary for the operation of the hotels, generally subject to adherence to the annual operating plan finalized between us and the hotel operator. The hotel operators also assist in establishing overall human resource policies consistent with their standards and formulate and establish training and motivational programs for employees at the hotels. The hotel operators may typically grant concessions for shops and businesses on the hotel premises in accordance with the terms of the respective hotel operator services agreements. Further, the hotel operators or their affiliates provide our hotels with access to programs for advertising, marketing, promotion, and sales. These typically include preparation and execution of sales and marketing plans, as well as management and administration of marketing and public relations campaigns, both online and offline, across multiple channels. We are also provided limited access to certain software and systems of the hotel operators.

The hotel operators are required to prepare and submit to us a draft of an annual operating plan for the forthcoming year, demonstrating an estimated amount of, among others, gross revenue, operating profit, capital expenditure, salaries and marketing expenditure for the hotel. We work closely with the respective operators to finalize annual operating plans for our hotels.

<u>Our obligations</u>: Pursuant to the hotel operator services agreements, we are required to maintain good and marketable title in the freehold property and hotel buildings, subject to any encumbrances that may be created for financing of the relevant hotel. Further, we are not permitted to enter into any agreement for the sale or transfer of the hotel (other than among certain specified affiliates) unless we issue a prior written notice to or obtain a prior written consent from the hotel operator, as is required under the respective hotel operator services agreement. We are responsible for procuring and renewing all licenses, permits and approvals necessary for operation of the hotel operator services agreements. Certain of our hotel operator services agreements require us to indemnify the hotel operators from any liability for third-party claims arising out of or in relation to the hotel operator services agreements, except where there is any gross negligence, willful misconduct, omission or fundamental breach on the part of the hotel operators.

Repairs and renovations

Pursuant to the terms of the hotel operator services agreements, we are generally responsible for providing the working capital and for inventories in amounts which are either determined by the hotel operators or mutually agreed before the opening of the hotels. The hotels subsequently require routine maintenance, repairs and minor alterations in relation to furnishing, fixtures and equipment, the costs of which are typically deducted from an interest-bearing reserve account opened by us and managed in accordance with the terms of the respective hotel operator services agreements. We are required to bear costs and expenses of major improvements including planning, design, construction, renovation and modernizing, as may be required on a periodic basis, separately. An estimate of the repairs and equipment expenditures is required to be submitted by the hotel operators as part of or along with the annual operating plan.

Hotel employees

In accordance with the terms of the hotel operator services agreements, as of March 31, 2023, all personnel employed at our hotels are our employees (other than certain personnel who are engaged on a contractual basis). The hotel operator assists in establishing overall human resource policies consistent with its standards, including formulation and establishment of training and motivational programs for employees at the hotels. The payroll and related costs for the hotel employees, such as salaries, bonuses and statutory benefits are paid by our Company or the relevant Subsidiary.

Payment terms

Pursuant to the terms of the hotel operator services agreements (including ancillary agreements thereto, if

applicable) we are generally obliged to pay to the hotel operators (or their relevant affiliates) fee for technical design services, periodic operating fees including, management fees and license fees for the use of certain trademarks, based on invoices raised, and commercial remittances against invoices for advertising, sales and marketing, promotion, information technology services and related expenses incurred by the hotel operator or their affiliates. These management fees and license fees compensate the hotel operators based on a fixed percentage of the gross revenue of the hotel and/or a specified portion of gross operational profits as incentive fees, subject to the terms of the hotel operator services agreements. During the last three Financial Years, the amounts payable to the hotel operators ranged from ₹46.77 million to ₹356.09 million, or 2.68% to 4.75% of Total Income from Assets, for our hotels managed by third parties. See also "Management's Discussion and Analysis of Financial Condition and Results of Operations – Significant Factors Affecting Our Results of Operations – Our Relationships with Hotel Operators and Leading Hospitality Brands" beginning on page 436.

ACIC Portfolio – Franchise agreements or brand license agreements

The ACIC SPVs have entered into either franchise agreements or brand license agreements with Marriot, with initial terms of between 10 and 20 years, and which are either automatically renewable or may be renewed by mutual agreement between the parties. Pursuant to such agreements, the ACIC SPVs have acquired a limited and non-exclusive license to use the brand name licensed by Marriott for operating the respective hotels for a monthly fee based on a fixed percentage of gross room sales and gross food and beverage sales. The pricing and rates for guestrooms and other products and services at each hotel may be fixed by the relevant ACIC SPV, subject to certain pricing requirements specified by Marriott. Each ACIC SPV is required to maintain its hotel, including repair, alteration and replacement works in accordance with the standards and requirements specified by Marriott. Further, each ACIC SPV is responsible for obtaining all permits, certificates and licenses necessary to operate the respective hotel.

Pursuant to the agreements with Marriott, the hotels are required to be managed by personnel who have completed the mandatory training programs specified by Marriott. While the staff at the hotels are employed by the ACIC SPVs, Marriott's prior consent is required for hiring the general manager of each hotel.

In addition to the franchise agreements and brand license agreements, the ACIC SPVs have also entered into certain ancillary agreements with Marriott, including (i) centralized services agreements for providing services such as a reservations system, sales and marketing programs and guest loyalty programs; and (ii) electronic systems license agreement granting a limited, non-exclusive agreement to use Marriott's electronic systems for operating the hotels.

Analytics Technology

We have developed tools, which allow us to differentiate our asset management capabilities by improving operating performance and enhance the overall value of our portfolio.

SAMHIIntel – Our business intelligence system

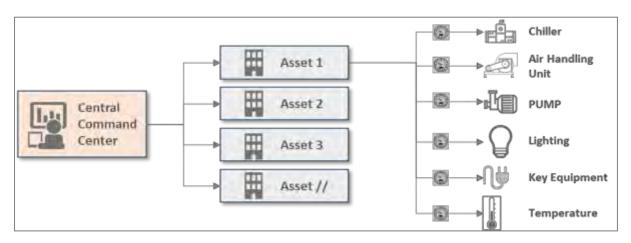
This data analytics platform monitors and analyses several financial and non-financial parameters of each of our hotels to ensure smooth running of our hotels. Among other things, it allows us to:

- gather information on key operating parameters of our hotels, thereby enabling our management to conduct detailed strategic reviews with our hotel operators on metrics;
- benchmark a variety of operating parameters across our hotels to highlight variations and anomalies as well as help create economies of scale across our portfolio; and
- conduct analysis of potential acquisitions against our existing operating parameters, identify opportunities and risks and develop a broad asset management plan subsequent to the completion of the acquisition.

SAMConnect – Internet of Things engineering platform

The Internet of Things engineering platform is responsible for the physical upkeep and maintenance of our hotels as it ensures that our hotels run efficiently, and have minimal downtime and maintenance issues. It monitors a

variety of operational aspects of our hotels via smart sensors which relay real-time parameters to our central analytics platform. The illustration below sets forth the summary workings of this asset management system:



The Internet of Things engineering platform provides objective insights on operational performance of our hotels and help us to:

- monitor on a real time basis certain aspects related to energy utilization of our hotels including power consumption, health status and efficiency of equipment, usage patterns and temperature parameters;
- analyze data for benchmarking energy parameters across hotels, segments and geographies for optimizing energy consumption and also improve predictability of future consumption; and
- minimize delays in troubleshooting by way of a dashboard approach wherein material negative events are reported to our asset management command center for quick and timely redressal.

Hotel Acquisition Process

Our core strategy is to acquire and own hotels with the intent of obtaining long term, sustainable and risk adjusted return on capital employed.

Our investment team is tasked with identifying potential acquisitions and undertakes preliminary diligence and negotiation with a potential target. These details of hotel location profile, demand/ supply, competition analysis, future business potential, product/ brand profile, development cost and timelines and detailed financial estimations are shared with the executive leadership team for their review and comments. Thereafter, the proposal is revised to reflect inputs received from the executive leadership team and sent to the investment committee which analyses and scrutinizes the transaction on various parameters to decide on the feasibility and viability of the proposed acquisition. The investment committee may reject or suggest modifications to any proposal. Once the investment committee gives its go-ahead, we undertake detailed diligence with the help of third-party advisors and commence documentation for the transaction. Upon completion of diligence, the key findings are reported to the investment committee and any significant variances from the initial proposal are highlighted. At the satisfactory conclusion of this process, we approach the Board of Directors for their approval to proceed with the execution of the proposed acquisition.

Our key evaluation criteria include:

Location

Our focus is on acquiring properties in precincts with high demand density and developed urban surroundings. In line with the above, our portfolio of hotels is generally located in high density key urban consumption centers which allow access to multiple sources of demand including burgeoning demand from corporate travel as well as the increasing domestic demand.

Product and positioning potential

We generally acquire hotels which allow for repositioning and improvement. As part of evaluation process, we carry out detailed analytics and bid for a hotel only once we have identified the areas which have resulted in the hotel being dislocated from fair and expected competitive set and which can offer us market agnostic growth opportunities. We also target hotels with reasonable inventory (at least 100 keys) or a part of a larger portfolio allowing optimal operating efficiencies.

Development risk

We generally target acquiring brownfield or operating hotels to eliminate development risks associated with greenfield projects. In situations which have compelling demand and no identifiable brownfield hotel we may acquire greenfield projects which have very limited development risks and these acquisitions are structured in a way to minimize capital risk.

Professional, independent and strong process

Our investment decisions are driven by a well-defined process which allows for adequate assessment of opportunities and risk associated with any potential acquisition. We follow a comprehensive assessment process focusing on establishing performance indicators to allow our asset management team to plan renovation strategies.

Implementation

The key to our successful turnaround strategy is to prepare an asset management plan as part of investment underwriting. Our typical asset management plan includes a detailed product improvement plan, immediate actions required subsequent to the completion of the acquisition and positioning strategy. In addition to the above, as part of the evaluation criteria, we focus on:

- identifying growth drivers such as location, airline passenger traffic growth and other factors;
- reviewing future supply prospects;
- conducting competition analysis including performance data sourced from third parties;
- running benchmarking analysis using our tools;
- undertaking detailed investigation of the product by the product team to ascertain upside opportunities and capex requirements;
- review of profit and loss statement and preparation of pro-forma profit and loss and cash flow statements; and
- completing sensitivity analysis for key variables.

Track record

Our core strategy of acquisition and turnaround is predicated on creating (a) post acquisition premium positioning by upgrading product and service configuration; (b) operating arbitrage using asset management tools and economies of scale; (c) financial discipline and (d) partnering with the most appropriate hotel operator for the most accretive brand. This has allowed us to build a capital-effective model for aggregating our portfolio, which has a low cost per key relative to a sample of 20 hotels spread across hotel segments which were completed between 2017 and 2022 (*Source: JLL Report*).

Our presence across key large operators and multiple hotel segments gives us the flexibility to offer the right product to the target customer base. Our relationship with multiple hotel operators also gives us the opportunity to associate with the optimal brand based on the target demographic.

Intellectual Property

We have registered trademarks under various classes, including under classes 43 and 35 with the Registrar of Trademarks under the Trade Marks Act, including **SAMHI**, **SAMHI** and **CASPIA HOTELS**. Further, the ACIC SPVs have also made applications seeking registration of trademarks under various classes, including **KOMATOSE** and See "*Risk Factors – Internal Risk Factors – Our inability to protect or use our intellectual property rights may adversely affect our business.*" on page 68.

Environmental Matters

In connection with our ownership and management of hotels and development of properties, we are subject to various national, state and local laws and regulations relating to environmental laws, and have adopted a Social, Environment, Health and Safety Policy.

We are focused on energy and resources conservation measures. We have implemented solar water heating systems and central building automation systems at certain properties. We have also set up energy-efficient variable refrigerant flow based air-conditioning units, heat pumps to transfer energy gained in air-conditioning to heat water for showers and kitchens, and motion detection sensors to reduce our energy consumption levels.

We are also subject to various requirements, including those contained in environmental permits required for our operations, governing air emissions, effluent discharges, the use, management and disposal of hazardous substances and wastes and health and safety. See "Risk Factors – Internal Risk Factors – We are subject to extensive government regulation with respect to safety, health, environmental, real estate, excise and labor laws and certain reporting requirements prescribed by the Reserve Bank of India ("RBI"). Any non-compliance with, or changes in, regulations and reporting requirements applicable to us may adversely affect our business, results of operations and financial condition." on page 59.

Awards and Accreditations

Over the years our hotels have received several awards and accreditations, including the following:

Hotel Name	Awards		
Hyatt Place Gurgaon Udyog Vihar	"Best Business Hotel of the year" as part of Travel and Lifestyle Leadership Awards presented by Lonely Planet in 2017		
Hyatt Regency Pune	"Best Sunday Brunch" by Travel+Leisure India as part of its Delicious Food Awards 2019 for The Café, Hyatt Regency Pune "Trip Advisor Certificate of Excellence" in 2019		
	"Times Food & Nightlife" Award for Best Italian in Premium Dining for La Terrazza (Pune) in 2018 and 2019		
	"Times Food & Nightlife" Awards for Best All-day Dining in Premium Dining for The Café (Pune) in 2018 and 2019		
	"Times Food Awards" for Best Café in Fine Dining for Gourmet Avenue (Pune) in 2017		
Fairfield by Marriott Bengaluru Rajajinagar	"Highest Management Positions Filled Internally" for the second quarter of 2019 in the APEC Region by Marriott International		
	" ^{3rd} Quarter Most Improved Internet GuestVoice Score" as part of the 2019 Asia Pacific IT Awards by Marriott International		
	"Forecast Accuracy" for first quarter of 2018 in the APEC Region by Marriott International		
	"Highest Reduction in Carbon" for the second quarter in the APEC region by Marriott International in 2017		
Four Points by Sheraton Ahmedabad	"Gold Level" Certification as part of Healthy Hotel Certification by Marriott International in 2018		
Renaissance Ahmedabad	"Best Debut Hotel in Gujarat" as part of Gujarat Tourism Awards in 2019		
Hotel	"Times Food Awards – Best Tea Lounge – Premium Dining" for Mill & Co (Ahmedabad) in 2019		
	"Times Food Awards – Best Pan Asian – Premium Dining" for Kuros (Ahmedabad) in 2019		
Fairfield by Marriott	"Most improved Maintenance and Upkeep GuestVoice Score" for the first quarter of 2019		
Sriperumbudur Hotel	in the APEC Region by Marriott International "Best New Hotel of the year" in the Mid-Markets Hotel Segment by HICSA in 2019		
Holiday Inn Express Chennai OMR Thoraipakkam	"Certificate for Operations Excellence" by IHG for outstanding contribution to half-yearly operation metrics in 2019		

Hotel Name	Awards
Holiday Inn Express	"Certificate of Operations Excellence" by IHG for outstanding contribution to half-yearly
Gurugram Sector 50	operation metrics
Hyatt Place Gurgaon Udyog	Certified with ISO 22000:2005 for food management system by Intertek Certification
Vihar	Limited

Corporate Social Responsibility

We have adopted a corporate social responsibility policy in compliance with the requirements of the Companies Act, 2013. We did not incur any corporate social responsibility expenses for the Financial Years 2023 and 2022. Our corporate social responsibility expenses amounted to ₹1.90 million for the Financial Year 2021.

Insurance

We maintain insurance policies that are customary for companies operating in our industry. Our insurance policies are in respect of buildings and equipment (including plate glass insurance) covering losses due to fire and special perils (and incidental losses), burglary, electrical or mechanical breakdown, money insurance and allied perils. We also maintain directors' and officers' liability insurance, workmen compensation policies and health insurance for our employees. For further details, see "*Risk Factors – Internal Risk Factors – Our insurance coverage may not be sufficient or may not adequately protect us against all material hazards, which may adversely affect our business, results of operations and financial condition.*" on page 65.

Employees

As of March 31, 2023, we had 1,981 permanent employees at our hotels. The following table sets forth the company wise split of our employees as of March 31, 2023:

Particulars	Number of Employees
Barque Hotels Private Limited	378
SAMHI Hotels (Ahmedabad) Private Limited	231
Caspia Hotels Private Limited	295
Argon Hotels Private Limited	252
Ascent Hotels Private Limited	275
SAMHI JV Business Hotels Private Limited	234
Our Company	191
SAMHI Hotels (Gurgaon) Private Limited	125
Total	1,981

We also engage contractual labor at our hotels primarily for rooms, food and beverage and hotel administration functions. As of March 31, 2023, we had 421 contract employees at our hotels.

In addition to compensation, that includes both salary and allowances (including performance linked bonuses), we provide our employees other benefits which include employee stock options, insurance coverage, medical reimbursements and annual leave.

Competition

The hospitality industry in India is intensely competitive. Our hotels are in the Upper Upscale and Upscale, Upper Mid-scale and Mid-scale hotel segments, and are spread across 12 key urban consumption centers across India. As a result, we compete with large multinational and Indian companies, as well as regional and local companies in each of the geographies in which we operate. We experience competition from chain affiliated and independent hotels in the segments in which we operate, as well as certain hotels in the Upper Upscale and Upscale and Mid-scale segments. More recently, the competition in the hospitality industry has increased with the emergence of other institutional players who are acquiring hotels. For details, see "Basis for Offer Price – Quantitative Factors – Comparison with Listed Industry Peers" and "Industry Overview – Hospitality Sector Overview – Hotel industry landscape in India" on pages 138 and 174, respectively.

Our success is largely dependent upon our ability to compete in areas such as room rates, quality of accommodation, brand recognition of our hotel operators, service level, location of the property and the quality and scope of amenities at our hotels, including food and beverage facilities. See "*Risk Factors – Internal Risk Factors – The hospitality industry is intensely competitive and our inability to compete effectively may adversely*

affect our business, results of operations and financial condition." on page 46.

Immovable Properties

Our registered office is located at Caspia Hotels Delhi, District Centre Crossing, Opposite Galaxy Toyota, Outer Ring Road, Haider Pur, Shalimar Bagh, Delhi 110 088 and is owned by our Subsidiary, Argon. Our Company has leased the premises where our registered office is situated from Argon, pursuant to an agreement dated December 9, 2022, which is currently valid until December 8, 2032.

Our corporate office is located at 14th Floor, Building 10 C, Cyber City, Phase II, Gurugram, Haryana 122 002. We have taken our corporate office on a lease basis from DLF Cyber City Developers Limited, pursuant to a lease deed valid for a period of three years from October 1, 2020.

At present, we own 19 hotels which are located on freehold land owned by us (excluding certain floors that form part of one of our hotels in Hyderabad are on a 60-year long term lease). Further, 12 of our hotels are located in buildings which have been leased to us by third parties with the terms of such leases varying from 20 to 35 years with the exception of three of our leases which are valid for 99 years. Please see details below in this regard:

S.No	Date of lease deed/ lease agreement	Address of leased property	Lease Tenure	Rent Amount
1.	September 5, 2008	Plot no. 3A1 and 3A1 (Additional Land) of Doddanakundi, 1 st Phase Industrial Area, situated at SY. No. 73 of Doddanakundi Village, KR Puram Hobli, Banglore South Taluk, Banglore District	35 years	₹15,00,000/- per month which is subject to escalation by 9% every 3 years.
2.	February 9, 2011	Plot admeasuring 6151.00 sq. mtrs. (courtyard area) situated at Shalimar Bagh District Centre, Delhi	99 years	 Lease premium of ₹704,500,000/- Annual rent of ₹100/- On March 28, 2023, this lease was further sub-leased in favour of SAMHI Hotels Ltd. for the remaining lease period i.e., 87 years. Lease premium of ₹600,000,000 has been paid by the lessee in relation to the sub-lease. Further, annual rent of ₹100 is payable under the sub-lease deed.
3.	June 22, 2012	Beside Venus Atlantis on 60 Ft. TP Road, Prahladnagar, Ahmedabad - 380015	21 years	 (a) ₹17/- per square foot per month of chargeable area + 8.5% of the net revenue of Holiday Inn Express, Ahmedabad, or (b) 17.75% of the net revenue of Holiday Inn Express Ahmedabad whichever is higher.
4.	May 6, 2013	No. 6-3-563, admeasuring 3,843.78 square yards at Erramanzil Colony, Somajiguda, Hyderabad	20 years	 ₹30/- per square foot of the minimum guarantee area (i.e., 54374, square feet) provided that during the1st till 10th year, at the end of every five years, there shall be an escalation of 15% From 1st till 10th year - ₹ 1,631,220 (escalate to ₹ 1,875,903) or 22% of the net revenue of Holiday Inn Express Banjara Hills, whichever is higher. 11th year onwards- 22% of the net revenue of Holiday Inn Express Banjara Hills
5.	October 4, 2012 (Hotel Building Lease Deed)	Survey No. 9, Hissa No. 2. Village Hinjewadi, Taluka Mulshi, District Pune	26 years	14% of the net turnover of Holiday Inn Express Hinjewadi monthly after the end of fifth commencement year.

S.No	Date of lease deed/ lease agreement	Address of leased property	Lease Tenur	e Rent Amount
6.	July 31, 2009 (Ground Sub-Lease Deed)	Survey No. 9, Hissa No. 2. Village Hinjewadi, Taluka Mulshi, District Pune	25 years	14% of the net turnover of Holiday Inn Express Hinjewadi
7.	October 8, 2014	Survey No. 35 (Part) of Gachibowli Village, Serilingampally Mandal, Ranga Reddy District, Telangana (earlier Andhra Pradesh)	21 years	For first 4 (four) years of hotel operations, ₹7,50,000/- per month or 12.99% (twelve and ninety nine percent only) of the net revenue from the operations of Holiday Inn Express Hi-Tech, Hyderabad, whichever is higher. From the 5 th year of hotel operation, the monthly rent shall be equivalent to the 12.99% (twelve and ninety nine percent only) of the net revenue from the operations of Holiday Inn Express Hi-Tech, Hyderabad
8.	December 30, 2014	Plot No. (21 To 25)/B, admeasuring 1971 square meters and situated near Lekha Nagar, Mumbai Agra Highway at Village Nashik, District Nashik	20 years	11% of the net revenue generated from the operation of the Holiday Inn Express Nashik
9.	March 19, 2012	Plot No. 3, Knowledge Park III Greater Noida, Uttar Pradesh	20 years	14% of the net revenue generated from the operation of the Caspia Pro, Greater Noida
10.	January 16, 2017	Raghavendra Extension, Yeshwanthpura, Tumkur Road, NH 4, Bangalore	20 years	12.9% of the net revenue generated from Holiday Inn Express Yashwantpur, Bengaluru
11.	April 16, 2012	Plot No. 4 in Survey No. 88 situated at EOIZ Industrial Area within the limits of village Sadaramangala, Whitefield, Krishnarajapuram Hobli, Bangalore East Taluk, Bangalore	21 years	13.59% of the net revenue generated from the operation of Holiday Inn Express Bengaluru Whitefield.
12.	April 15, 2014	Survey No. 115/1 measuring 2 Acres and 09 Cents (8,484 Sq. Mtrs.) and Survey No. 115/29 measuring 36 Cents (1,445 Sq. Mtrs.) together measuring 2 Acres and 45 Cents situated at Nanakramguda Village, Serilingampalli Mandal, Ranga Reddy District, Andhra Pradesh	 i) 60 yea from Ap 15, 2014 f Ground Floor a First Flo ("Demised Property I"); ii) 30 yea from Ap 15, 2014 f 2nd and 1 Floors ("Demised Property II"); iii) 60 yea from Ap 15, 2014 f 7th to 1 Floors an 	ril Advance rent of ₹253,981,418 was paid by the lessee in lieu of the outstanding loan amount of the lessor. In additional to the above, an additional rent of ₹50,000/- per month is payable for the Demised Property III Demised Property II - An amount determined based on the annual rent (after expenses) received by the lessee by grant of sublease, license or authorisation in any other manner to any third party to use the Demised Property II arril

S.No	Date of lease deed/ lease agreement	Address of leased property	Lease Tenure	Rent Amount
			parking and utility areas ("Demised property III")	
13.	December 23, 2010	Survey No. 69, 72/1, 73/1A1, 73/1A2 and 157/8, Plot No. P3 and Plot No. P4 area measuring 1.80 acres situated in Veerapuram Village, in Mahindra World City, Chengalpattu Taluk, within the Registration District of Kancheepuram and sub Registration District of Chengalpattu, Tamil Nadu	99 years	₹5,54,40,000/
14.	July 19, 2008 (Sale Deed with Sudha Raina)	Khasra No. 57, 57/163 and 57/165 admeasuring 10,356.32 sq. yds., situate at Village Manpur Devri, Tonk Road, Tehsil Sanganer, District Jaipur, Rajasthan	99 years	₹32,64,21,851
15.		(a) Plot No.D-236	(i) 95 years	(i) Premium of $₹3,17,400/-$ and $₹1/-$ to be paid annually as rent.
	5, 2000 (ii) October 22, 1084	adm. 2645 sq. mtrs. in Trans Thane Creek Industrial Area, within the limits of Shirvane and within the limits of Navi	(from October 1, 1984)	(ii) Premium of ₹5,56,800/ ₹1 to be paid annually as rent.
	22, 1984	 Mumbai Municipal Corporation, Taluka & Registration Sub-District Thane, District and Registration District Thane, Maharashtra. (b) Plot No.D-237 adm. 4640 sq. mtrs. in Trans Thane Creek Industrial Area, within the limits of Shirvane and within the limits of Navi Mumbai 	(ii) 95 years (from April 1, 1984)	

S.No	Date of lease deed/ lease agreement	Address of leased property	Lease Tenure	Rent Amount
		Municipal Corporation, Taluka & Registration Sub-District Thane, District and Registration District Thane, Maharashtra		

In respect of our under-development hotels, we own the land on which Holiday Inn Express Kolkata Rajarhat is being commissioned. Further, the land on which we aim to develop a 350 keys hotel in the Upper-Mid-scale segment in Navi Mumbai is on a leasehold basis for a period of 99 years.

KEY REGULATIONS AND POLICIES IN INDIA

The following is an overview of certain key sector specific relevant laws and regulations in India which are applicable to the operations of our Company and its Subsidiaries. The information available in this section has been obtained from publications available in public domain. The description of laws and regulations set out below may not be exhaustive and is only intended to provide general information to the investors and are neither designed nor intended to substitute for professional legal advice. The statements below are based on the current provisions of the Indian law and the judicial, regulatory and administrative interpretations thereof, which are subject to change or modification by subsequent legislative actions, regulatory, administrative, quasi-judicial, or judicial decisions.

For details of the material government approvals obtained by us in relation to these laws and regulations, see "Government and Other Approvals" beginning on page 491.

The Food Safety and Standards Act, 2006 ("FSS Act")

The FSS Act consolidates laws relating to food and establishes the Food Safety and Standards Authority of India ("FSSAI"), lays down science based standards for food articles and regulates their manufacture, storage, distribution, sale and import, to ensure availability of safe and wholesome food for human consumption. The standards prescribed by the FSSAI also includes specifications for food activities, flavourings, processing aids and material in contact with food, ingredients, contaminants, pesticide residue, biological hazards and labels. The FSS Act also sets out, among other things, the requirements for licensing and registration of food businesses, general principles of food safety and responsibilities of a food business operator and liability of manufacturers and sellers. The FSS Act also lays out procedure for adjudication by the Food Safety Appellate Tribunal.

Further, the Food Safety and Standards Rules, 2011 ("**FSS Rules**") lays down detailed standards for various food products, which include, among others, specifications for ingredients, limit of quantities of contaminants, tolerance limits of pesticide drugs residue, biological hazards and labels. For enforcement under the FSS Act, the 'commissioner of food safety', 'food safety officer', and 'food analyst' have been granted with detailed powers of seizure, sampling, taking extracts, and analysis under the FSS Rules. The FSSAI has also framed, among others, the following food safety and standards regulations in relation to various food products and additives:

- Food Safety and Standards (Licensing and Registration of Food Businesses) Regulations, 2011
- Food Safety and Standards (Packaging and Labelling) Regulations, 2011
- Food Safety and Standards (Food Products Standards and Food Additives) Regulations, 2011
- Food Safety and Standards (Prohibition and Restriction on Sales) Regulations, 2011
- Food Safety and Standards (Contaminants, Toxins and Residues) Regulations, 2011
- Food Safety and Standards (Approval for Non-Specified Food and Food Ingredients) Regulations, 2017
- Food Safety and Standards (Alcoholic Beverages) Regulations, 2018
- Food Safety and Standards (Packaging) Regulations, 2018
- Food Safety and Standards (Labelling and Display) Regulations, 2020

Environmental Legislations

The Air (Prevention and Control of Pollution) Act, 1981 ("**Air Act**"), the Water (Prevention and Control of Pollution) Act, 1974 ("**Water Act**"), and the Hazardous And Other Wastes (Management and Transboundary Movement) Rules, 2016 ("**Hazardous Waste Rules**") aim to prevent, control and abate pollution. The Air Act stipulates that no person shall, without prior written consent of the relevant state pollution control board, establish or operate any industrial plant in an air pollution control area, as notified by the state pollution control board. The Water Act aims to prevent and control water pollution and to maintain or restore water purity and any person intending to establish any industry, operation or process or any treatment and disposal system which is likely to discharge sewage or trade effluent into a stream or well or sewer or on land is required to obtain prior consent of the relevant state pollution control board. The Hazardous Waste Rules regulate the management, treatment, storage and disposal of hazardous waste by imposing an obligation on every occupier and operator of a facility generating hazardous waste to obtain an approval from the relevant state pollution control board and to dispose of such waste without harming the environment. The Environment (Protection) Act, 1986 read with Environment (Protection) Rules, 1986 aims to protect and improve the environment and provides rules for the prevention, control and abatement of environment pollution, and imposes obligations for the proper handling, storage, treatment, transportation and disposal of hazardous wastes.

Other Applicable Law

State Laws

We own and operate hotels in various states. Accordingly, legislations passed by the state governments are applicable to us in those states. These include legislations relating to, among others, classification of fire prevention and safety measures and legislations dealing with license for sale of alcohol. Further, we require several approvals from local authorities such as municipal bodies. The approvals required may vary depending on the state and the local area.

Municipality Laws

Pursuant to the Constitution (Seventy-Fourth Amendment) Act, 1992, the respective state legislatures in India have power to endow the municipalities with power to implement schemes and perform functions in relation to matters listed in the Twelfth Schedule to the Constitution of India. The respective states of India have enacted laws empowering the municipalities to issue trade license for operating eating outlets and implementation of regulations relating to such license along with prescribing penalties for non-compliance.

Shops and Establishments legislations in various states

Under the provisions of local shops and establishment legislations applicable in the states in which establishments are set up, establishments are required to be registered under the respective legislations. These legislations regulate the condition of work and employment in shops and commercial establishments and generally prescribe obligations in respect of, among others, registration, opening and closing hours, daily and weekly working hours, holidays, leave, health and safety measures and wages for overtime work.

Airports Authority of India Act, 1994, as amended ("AAI Act")

The AAI Act, among others, prohibits construction of any building or erection, placement or raising any moveable or immoveable structure or fixture on or in front of any airport premises (as defined in the AAI Act), except in accordance with an approval required to be obtained from the Airports Authority of India.

Excise Laws

Under the Seventh Schedule of the Constitution of India, state legislature is empowered to levy duty of excise on alcoholic liquor made for human consumption. Different state legislatures have enacted state legislations dealing with license for sale of alcohol. Any person selling alcoholic liquor is required to obtain appropriate license under the state legislation. Such license is issued and classified based upon the nature and type of alcoholic liquor. Recently, pursuant to an order by the Supreme Court of India dated December 15, 2016, the Supreme Court of India banned the issuance of new license, and renewal of existing license after April 1, 2017, for sale of liquor within 500 meters of national/state highways. However, the Supreme Court of India, pursuant to an order dated July 11, 2017 clarified that licensed establishments within municipal limits are exempted from this restriction.

Intellectual Property Laws

The Copyright Act, 1957 ("**Copyright Act**") protects literary and dramatic works, musical works, artistic works including photographs and audio visual works (cinematograph films and video). The Copyright Act specifies that for the purposes of public performance of Indian or international music, a public performance license must be obtained. All those who play pre-recorded music in the form of gramophone records, music cassettes or compact discs in public places have to obtain permission for sound recordings. The Trade Marks Act, 1999 ("**Trade Marks Act**") provides for application and registration of trademarks in India. It also provides for exclusive rights to marks such as brand, label, and heading and to obtain relief in case of infringement for commercial purposes as a trade description. The Trade Marks Act prohibits registration of deceptively similar trademarks and provides penalties for infringement, falsifying or falsely applying trademarks.

Foreign Investment Regulations

Foreign investment in India is governed by the provisions of FEMA Rules along with the rules, regulations and notifications made by the Reserve Bank of India thereunder, and the consolidated FDI Policy ("**FDI Policy**") issued by the Department for Promotion of Industry and Internal Trade, Ministry of Commerce and Industry, Government of India from time to time. Further, the RBI has enacted the Foreign Exchange Management (Mode of Payment and Reporting of Non-Debt Instruments) Regulations, 2019 which regulate the mode of payment and reporting requirements for investments in India by a person resident outside India. Under the current FDI Policy (effective October 15, 2020), 100% foreign direct investment in companies engaged in the hotels/hospitality sector

as well as those engaged in construction development of hotel projects, is permitted, under the automatic route, i.e., without requiring prior government approval, subject to compliance with certain prescribed conditions.

In terms of the SEBI FPI Regulations, the investment in Equity Shares by a single FPI or an investor group (which means multiple entities registered as FPIs and directly or indirectly having common ownership of more than 50% or common control) must be below 10% of our post- Offer Equity Share capital. Further, in terms of the FEMA Rules, the total holding by each FPI or an investor group shall be below 10% of the total paid-up Equity Share capital of our Company and the total holdings of all FPIs put together with effect from April 1, 2020, can be up to the sectoral cap applicable to the sector in which our Company operates (i.e., up to 100%).

Labour Law Legislations

The employment of workers, depending on the nature of activity, is regulated by a wide variety of generally applicable labour laws, including the Payment of Wages Act, 1936, the Minimum Wages Act, 1948, the Employee's State Insurance Act, 1948, the Employees' Provident Funds and Miscellaneous Provisions Act, 1952, Payment of Gratuity Act, 1972, the Payment of Bonus Act, 1965, Maternity Benefit Act, 1961, the Child Labour (Prohibition and Regulation) Act, 1986, the Right of Persons with Disabilities Act, 2016, Contract Labour (Regulation and Abolition) Act, Labour Welfare Fund Legislations and the Sexual Harassment of Women at Workplace (Prevention, Prohibition and Redressal) Act, 2013.

In order to rationalize and reform labour laws in India, the Government has enacted the following codes:

- (a) The Code on Wages, 2019, which regulates and amalgamates laws relating to wage and bonus payments and subsumes four existing laws namely – the Payment of Wages Act, 1936, the Minimum Wages Act, 1948, the Payment of Bonus Act, 1965 and the Equal Remuneration Act, 1976. It regulates, among other things, the minimum wages payable to employees, the manner of payment and calculation of wages and the payment of bonus to employees. Certain provisions of this code pertaining to central advisory board have been brought into force by the Ministry of Labour and Employment through a notification dated December 18, 2020 and other provisions of this code will be brought into force on a date to be notified by the GoI.
- (b) Industrial Relations Code, 2020, which consolidates and amends laws relating to trade unions, the conditions of employment in industrial establishments and undertakings, and the investigation and settlement of industrial disputes received the assent of the President of India on September 28, 2020. It subsumes the Trade Unions Act, 1926, the Industrial Employment (Standing Orders) Act, 1946 and the Industrial Disputes Act, 1947.
- (c) The Code on Social Security, 2020 ("Social Security Code"), which amends and consolidates laws relating to social security, and subsumes various social security related legislations, *among other things*, including the Employee's Compensation Act, 1923, Employee's State Insurance Act, 1948, the Employees' Provident Funds and Miscellaneous Provisions Act, 1952, the Maternity Benefit Act, 1961, the Payment of Gratuity Act, 1972, the Building and Other Construction Workers' Welfare Cess Act, 1966 and the Unorganized Workers' Social Security Act, 2008. The Social Security Code received the assent of the President of India on September 28, 2020. Section 142 of the Code on Social security, 2020 has been brought into force from May 3, 2021 by the Ministry of Labour and Employment through a notification dated April 30, 2021 and other provisions of this code will be brought into force on a date to be notified by the GoI. It governs the constitution and functioning of social security 164 organisations such as the Employee's Provident Fund and the Employee's State Insurance Corporation, regulates the payment of gratuity, the provision of maternity benefits and compensation in the event of accidents that employees may suffer, among others. The Social Security Code has introduced the concept of workers outside traditional employee-employee work-arrangements (including in online and digital platforms such as ours), such as 'gig workers' and 'platform workers' and provides for the mandatory registration of such workers in order to enable these workers to avail benefits of, among others, life and disability cover, health and maternity benefits, old age protection, under schemes framed under the Social Security Code from time to time. Further, the Social Security Code provides that such schemes may, among other things, be partly funded by contributions from platforms such as ours. The provisions of this code will be brought into force on a date to be notified by the GoI.
- (d) The Occupational Safety, Health and Working Conditions Code, 2020, consolidates and amends the laws regulating the occupational safety and health and working conditions of the persons employed in an establishment. It replaces certain old central labour laws including the Contract Labour (Regulation and Abolition) Act, 1970, the Factories Act, 1948, the Inter-State Migrant Workmen (Regulation of

Employment and Conditions of Service) Act, 1979 and the Building and Other Construction Workers (Regulation of Employment and Conditions of Service) Act, 1996.

Information Technology Act, 2000 (the "IT Act")

The IT Act seeks to provide legal recognition to transactions carried out by various means of electronic data interchange and other means of electronic communication and facilitate electronic filing of documents with the Government agencies. The IT Act also creates a mechanism for the authentication of electronic documentation through digital signatures. The IT Act prescribes punishment for publishing and transmitting obscene material in electronic form. The IT Act provides for extraterritorial jurisdiction over any offence or contravention under the IT Act committed outside India by any person, irrespective of their nationality, if the act or conduct constituting the offence or contravention involves a computer, computer system or computer network located in India. Additionally, the IT Act empowers the Government of India to direct any of its agencies to intercept, monitor or decrypt any information generated, transmitted, received or stored in any computer source in the interest of sovereignty, integrity, defence and security of India, among other things.

The Digital Personal Data Protection Act, 2023 (the "DPDP Act")

The DPDP Act seeks to balance the rights of individuals to protect their personal data with the need to process personal data for lawful and other incidental purposes. All data fiduciaries, determining the purpose and means of processing personal data, are mandated to provide an itemised notice to data principals in plain and clear language containing a description of the personal data sought to be collected along with the purpose of processing such data.

The DPDP Act further provides that personal data may be processed only for a lawful purpose after obtaining the consent of the individual. A notice must be given before seeking consent. The notice should contain details about the personal data to be collected and the purpose of processing. Consent may be withdrawn at any point in time. An individual whose data is being processed (data principal), will have the right to: (i) obtain information about processing, (ii) seek correction and erasure of personal data, (iii) nominate another person to exercise rights in the event of death or incapacity, and (iv) grievance redressal. Data principals will have certain duties. They must not: (i) register a false or frivolous complaint, and (ii) furnish any false particulars or impersonate another person in specified cases. Violation of duties will be punishable with a penalty of up to ₹ 10,000.

Consumer Protection Act, 2019 (the "CP Act")

The CP Act provides a mechanism for the consumer to file a complaint against a service provider in cases of unfair trade practices, restrictive trade practices, deficiency in services, price charged being unlawful and food served being hazardous to life. It provides for a three tier consumer grievance redressal mechanism at the national, state and district levels. Non-compliance of the orders of the redressal commissions attracts criminal penalties. The CP Act has, *inter alia*, introduced a Central Consumer Protection Council to promote, protect and enforce the rights of consumers and to provide relief to a class of consumers.

Consumer Protection (E-Commerce) Rules, 2020 ("E-Commerce Rules")

The Ministry of Consumer Affairs issued the E-Commerce Rules under the Consumer Protection Act, 2019 on July 23, 2020. The E-Commerce Rules provide a framework to regulate the marketing, sale and purchase of goods and services online. These rules apply to (a) good/services purchases or sold vide digital or electronic network, including digital products; (b) marketplace and inventory e-commerce entities; (c) all e-commerce retailing; and (d) forms of unfair trade practices across all e-commerce models. The E-Commerce Rules further requires the e-commerce entity to appoint grievance officer and provide for a grievance redressal mechanism. Any violation of these rules attracts penal action under the Consumer Protection Act, 2019.

Additionally, they would be required to share information within 72 hours with government agency which is lawfully authorised for investigative or protective or cyber security activities, for the purposes of verification of identity, or for the prevention, detection, investigation, or prosecution, of offences under any law for the time being in force, or for cyber security incidents.

In addition to the above, our Company is required to comply with the provisions of the Companies Act, various tax related legislations i.e., the Income Tax Act 1961, Indian Stamp Act, 1899 and various state-specific legislations made thereunder and other applicable statutes and laws for its day-to-day operations.

HISTORY AND CERTAIN CORPORATE MATTERS

Brief history of our Company

Our Company was incorporated as "SAMHI Hotels Private Limited" on December 28, 2010, as a private limited company under the Companies Act, 1956, at New Delhi, with a certificate of incorporation granted by the Registrar of Companies, National Capital Territory of Delhi and Haryana. On the conversion of our Company to a public limited company, pursuant to a resolution passed by our shareholders on August 2, 2019 our name was changed to "SAMHI Hotels Limited" and a fresh certificate of incorporation dated August 16, 2019 was issued by the Registrar of Companies, National Capital Territory of Delhi and Haryana.

Changes in the Registered Office

At the time of incorporation of our Company, our registered office was located at C-67, Anand Niketan, New Delhi 110 021. Details of subsequent changes in the registered office of our Company are as set out below:

Effective date	Details of change	Reasons for change
July 15, 2016	The address of the registered office of our Company was changed from C-67, Anand Niketan, New Delhi 110 021, India to D-28, 2 nd Floor, South Extension-I, New Delhi, 110 049, India.	Due to disposal of the earlier premises that was being used as a registered office of our Company, by its owner.
December 11, 2017	The address of the registered office of our Company was changed from D-28, 2 nd Floor, South Extension-I, New Delhi, 110 049, India to Caspia Hotels Delhi, District Centre, Crossing Opposite Galaxy Toyota Outer Ring Road, Haider Pur, Shalimar Bagh, Delhi 110 088, India.	Due to administrative convenience.

Our main objects

The main objects of our Company as contained in our MoA are:

- "1. To carry on the business to purchase, manage, acquire, promote and to run Hotels and own, takeover and to operate and run holiday resorts, motel, castles, rest houses, tourist bungalows, cottages, grill rooms and accommodation of all description related to Hotel business with all facilities in India or abroad.
- 2. To carry on the business of hotels, motels, resorts, recreation centre, holiday camps, amusement parks, guest houses, banquets halls restaurants, picnic spot, canteens, caterers, cafes, taverns, pubs, bars, beerhouses, refreshment rooms, clubs and lodging or apartments, shopping complex, house keepers, discotheques, swimming pools, health clubs, baths, dressing rooms, health centre, conference centre, gymnastics, yoga centre, massage and beauty parlors in and outside India and related activities thereto.
- 3. To act as collaborators franchiser, technical exports and marketing of any other hotel, motels, holiday resorts, camps, restaurants, canteens, pubs, bars, refreshment rooms, marriage home, resorts, creation centre, hotel, hotel restaurant, picnic spot and to act as agents of any hotels/company and to do perform all duties, services and office which the agents of any hotels/company usually do and perform undertake and to become bound by conditions of any agreement entered into for any of the purpose aforesaid in and outside India.
- 4. To carry on the business of consultants to the hotels, resorts, restaurants, canteens and to train-chiefs, cooks, bearers and other manpower for hotel industry in and outside India.
- 5. To purchase, erect or otherwise acquire, establish and equip, act as collaborators, technical advisor of any other part of the world in the resorts, hotel and restaurant industry.
- 6. To act as agents of any holiday resort, restaurants, cafe tavern, beer-houses, refreshment room and lodging house, hotel company or as buying and selling agents of any hotel company and to do perform all and singular the several cluites, services and function which agents, buying and selling agents of any hotel company equiality do."

Amendments to our Memorandum of Association

Set out below are the amendments to the Memorandum of Association of our Company:

Date of shareholders' resolution	Details of amendment	
August 11, 2014	The authorized share capital of our Company was increased from \gtrless 50,000,000 divided into 5,000,000 equity shares of \gtrless 10 each to \gtrless 56,000,000 divided into 5,600,000 equity shares of \gtrless 10 each.	
December 11, 2015	The authorized share capital of our Company was increased from ₹ 56,000,000 divided into 5,600,000 equity shares of ₹ 10 each to ₹ 100,000,000 divided into 10,000,000 equity shares of ₹ 10 each.	
August 2, 2019	Amendment of clause I of the memorandum of association to change the name of our Company from "SAMHI Hotels Private Limited" to "SAMHI Hotels Limited".	
August 2, 2019	The authorized share capital of our Company of ₹ 100,000,000 divided into 10,000,000 equity shares of ₹ 10 each was sub-divided into ₹ 100,000,000 divided into 100,000,000 Equity Shares of ₹ 1 each.	
August 2, 2019	The authorized share capital of our Company was increased from ₹ 100,000,000 divided into 100,000,000 Equity Shares of ₹ 1 each to ₹ 130,000,000 divided into 130,000,000 Equity Shares of ₹ 1 each.	
December 22, 2022	The authorized share capital of our Company was increased from ₹ 130,000,000 divided into 130,000,000 Equity Shares of ₹ 1 each to ₹ 250,000,000 divided into 250,000,000 Equity Shares of ₹ 1 each.	

Major events and milestones

The table below sets forth some of the major events in the history of our Company.

Calendar	Events and Milestones			
Year				
2010	Incorporation of our Company			
2011	Initial equity investment by GTI Samhi Pte. Limited and Blue Chandra in our Company			
2012	Opening of our Corporate Office in Gurugram			
	Acquisition of a majority stake (60%) in Barque and addition of Formule 1 hotels to the portfolio			
2013	Commencement of operations at Fairfield by Marriott Bangalore Rajajinagar Hotel			
2014	Investment by IFC in our Company by way of subscription to the FCCDs			
	Commencement of operations at Hyatt Place Gurgaon Udyog Vihar			
2015	Equity investment by GSA in our Company			
	Commencement of operations at Sheraton Hyderabad Hotel, Fairfield by Marriott Bangalore Outer Ring			
	Road and Courtyard by Marriott Bangalore Outer Ring Road			
2016	Acquisition of 100% shareholding in Ascent, which currently owns the Hyatt Regency Pune hotel			
	Commencement of operations at Four Points by Sheraton Visakhapatnam			
2017	Acquisition of the remaining 40% shareholding in Barque as a result of which Barque became a wholly			
	owned Subsidiary of our Company			
	Entered into hotel operator agreements with Intercontinental Hotels Group for rebranding the portfolio			
	of hotels, which was acquired as a result of acquisition of Barque, to "Holiday Inn Express"			
	Commencement of operations under the Marriott brand at Renaissance Ahmedabad Hotel and Fairfield			
2010	by Marriott Coimbatore			
2018	Acquisition of Luxury Singapore Holding Company Pte Limited's 33% shareholding in SAMHI JV, as a result of which our Company acquired 100% shareholding of SAMHI JV			
	Commencement of operations at Holiday Inn Express Pune Hinjewadi, Holiday Inn Express Chennai			
	OMR Thoraipakkam, Holiday Inn Express Gurgaon Sector 50, Holiday Inn Express Bengaluru			
	Whitefield ITPL, Holiday Inn Express Ahmedabad Prahlad Nagar, Holiday Inn Express Hyderabad			
	Banjara Hills, Holiday Inn Express Hyderabad Hitech City, Holiday Inn Express Nashik Indira Nagar,			
	Holiday Inn Express Pune Pimpri and Holiday Inn Express Yeshwanthpur Bengaluru			
	Commencement of operations at Fairfield by Marriott Bengaluru Whitefield, Fairfield by Marriott Pune			
	Kharadi, Fairfield by Marriott Goa Anjuna, Fairfield by Marriott Sriperumbudur Hotel			
2023	Acquisition of the ACIC SPVs which includes 962 keys across six operating hotels in the Upper Mid-			
	scale segment under the Fairfield by Marriott and Four Points by Sheraton brands and a parcel of land			
	for the development of a hotel under the Upper Mid-scale segment in Navi Mumbai, Maharashtra			

Time/cost overrun

We require a number of regulatory permits, licenses and approvals at various stages of construction of our hotels. For details, see "*Government and Other Approvals*" on page 491. We have, from time to time, experienced delays in completion of construction of certain hotel projects from our initial estimated date/ period of completion, on account of delays in receiving relevant construction related approvals or, on account of changes in the hotel designs. As a result of such time delays, we have also experienced overruns in terms of cost for the projects already

completed and capitalised, with respect to certain such hotel projects. In certain other instances, the costs we originally estimated were overrun on account of changes in the quality of the furniture and fixtures of our hotels. Such time and cost overruns are in the ordinary course of our business. Such time/ cost overruns involve risks and uncertainties.

Calendar Year	Awards and accreditations
2023	Hyatt Regency Pune & Residences recognised under the honours list 2023 (Hotel, Restaurant & Travel)
	by the International Hospitality Council London & International Institute of Hotels Management
	Hyatt Regency Pune awarded the "Travellers' Review" award in the Goibibo Star Partners Award 2023
	Hyatt Place Gurgaon awarded the "Travellers' Choice" by Tripadvisor
2022	Hyatt Regency Pune awarded "Best Bleisure Hotel, 2022" at the India's Best Awards, 2022 hosted by
	Travel+Leisure
	Fairfield by Marriott Pune Kharadi awarded "Certificate of Excellence – For Top Performing Hotel in
2021	Restaurant & Lounge Revenue for Year 2022 – Q1" by Marriott International
2021	Caspia Hotel New Delhi Shalimar Bagh awarded "Travellers' Choice 2021" by Tripadvisor
	Holiday Inn Express Portfolio awarded "Best Hotel of the Year" at the Hotel Investment Conference –
2020	South Asia ("HICSA") 2021
2020 2019	Caspia Hotel New Delhi Shalimar Bagh awarded "Travellers' Choice Winner 2020" by Tripadvisor Renaissance Ahmedabad Hotel awarded "Best Debut Hotel in Gujarat" as part of Gujarat Tourism
2019	Awards, 2019
	Holiday Inn Express Chennai OMR Thoraipakkam awarded "Certificate for Operations Excellence" by
	IHG for outstanding contribution to half-yearly operation metrics
	Holiday Inn Express Gurgaon Sector 50 awarded "Certificate of Operations Excellence" by IHG for
	outstanding contribution to half-yearly operation metrics
	Hyatt Regency Pune awarded the "Certificate of Excellence" by Trip Advisor
	Fairfield by Marriott Sriperumbudur awarded "Most improved Maintenance and Upkeep guestVoice
	Score" in the APEC Region for the first quarter of 2019 by Marriott International
	Fairfield by Marriott Bengaluru Rajajinagar awarded "Highest Management Positions Filled Internally" in the APEC Region for the second quarter of 2019 by Marriott International
	<i>Fairfield by Marriott Bengaluru Rajajinagar</i> awarded "3 rd Quarter Most Improved Internet guestVoice Score" by Marriott International as part of the 2019 APEC Quarterly Awards
	Fairfield by Marriott Sriperumbudur awarded "Best New Hotel of the Year" at the Hotel Investment
	Conference - South Asia ("HICSA") 2019 in recognition of outstanding hotel development in the mid
	market hotels segment presented by MakeMyTrip
	The Café, Hyatt Regency Pune awarded "Best Sunday Brunch" by Travel+Leisure India as part of its
	Delicious Food Awards 2019
	Hyatt Place Gurgaon Udyog Vihar certified with ISO 22000:2005 for food safety management system
	by Intertek Certification Limited
2017	Fairfield by Marriott Bangalore Rajajinagar Hotel awarded for "Highest Reduction in Carbon" in the
	APEC Region for the second quarter of 2017 by Marriott International
	Hyatt Place Gurgaon Udyog Vihar awarded "Best Business Hotels of the Year" as part of the Travel &
	Lifestyle Leadership Awards presented by Lonely Planet
	Hyatt Regency Pune awarded the "Trip Advisor Certificate of Excellence"

Awards and Accreditations

Defaults or rescheduling/restructuring of borrowings with financial institutions/banks

There are no defaults or rescheduling of borrowings with financial institutions, banks or conversion of loans into equity in relation to our Company, except as mentioned in "*Risk Factors – Internal Risk Factors – Risk Factors Related to Our Business*" Further, as part of security for certain borrowings availed by our Subsidiaries, Ascent, Caspia, Argon, Barque and SAMHI JV, our Company has pledged its shareholding, wholly or partially, in such Subsidiaries. For details, see "*Risk Factors – We have pledged equity shares of certain of our Subsidiaries in favor of certain lenders and if events of default arise under the relevant share pledge agreements, such lenders could exercise their rights under the agreements, adversely affecting our business, results of operations, cash flows and prospects.*" on page 48.

Details regarding material acquisitions or divestments of business/undertakings, mergers, amalgamation, any revaluation of assets, etc.

Except as disclosed below, our Company has not made any material acquisitions or divestments of any business

or undertaking, and has not undertaken any merger, amalgamation or any revaluation of assets.

Acquisition of Ascent Hotels Private Limited

Our Company entered into a share purchase and subscription agreement dated December 2, 2015 with Adarsh Kumar Jatia, Bridgestone Developers Private Limited (together, the "Sellers") and Ascent Hotels Private Limited ("Ascent") pursuant to which our Company (directly and through its nominee, Gyana Das) (i) acquired 80.93% of the issued and paid up share capital of Ascent on a fully diluted basis from the Sellers for a consideration of ₹ 1.00 million and (ii) subscribed to 92,829,832 equity shares of ₹ 10 each of Ascent, for a total consideration of ₹ 928.30 million. As a result, our Company acquired 94.79% of the issued and paid up share capital of Ascent with the balance 5.21% shareholding being held by Vascon Engineers Limited ("Vascon"). Subsequently, our Company entered into a share purchase agreement dated February 8, 2016 to purchase the remaining 5.21% from Vascon for a consideration of ₹ 266.70 million pursuant to which Ascent became our wholly owned subsidiary. Ascent currently owns the *Hyatt Regency Pune* hotel. Subsequent to the acquisition of Ascent by our Company, Ascent issued 6,726,394 optionally convertible redeemable debentures ("OCRDs") to Vascon at an issue price of ₹45.23 in accordance with the terms of a subscription cum shareholders' agreement dated February 8, 2016, wherein one of the conditions precedent for such issuance was that our Company should have completed the acquisition of a majority shareholding in Ascent. For details, see "*Financial Indebtedness*" on page 463.

Acquisition of Barque Hotels Private Limited

Our Company entered into a securities subscription and purchase agreement dated September 13, 2012 and a shareholders' agreement dated September 13, 2012 pursuant to which our Company had acquired 60% of the issued and paid up share capital of Barque Hotels Private Limited ("**Barque**") on a fully diluted basis, and subscribed to 976,800 fully compulsorily convertible debentures, for a total consideration of ₹ 127.18 million. Our Company also subscribed to 10,307,385 fully compulsorily convertible debentures for a total subscription amount of ₹ 1030.74 million upon completion under the securities subscription and purchase agreement, with the balance 40% in Barque being held by AAPC Singapore Pte Limited ("**AAPC**"). Subsequently, our Company entered into a securities purchase agreement dated April 28, 2017 with AAPC (the "**SPA**") to purchase the balance 40% of the issued and paid up share capital of Barque, on a fully diluted basis, held by AAPC for a consideration of ₹ 748.80 million (for part equity and part fully compulsorily convertible debentures), subject to any adjustments on account of applicable foreign exchange conversion charges in accordance with the SPA, making Barque a wholly-owned subsidiary of our Company. Accordingly, we acquired a portfolio of 14 hotel assets, of which Barque currently owns/leases 12 hotels (of which 11 are currently operational) and owns a parcel of land at Hosur Road, Bengaluru. Paulmech Hospitality Private Limited, the wholly owned subsidiary of Barque, owns one hotel asset which is currently under construction in Kolkata, West Bengal.

Acquisition of Caspia Hotels Private Limited

Our Company entered into a share purchase agreement dated May 28, 2014 with Vascon Pricol Infrastructures Limited and Caspia Hotels Private Limited ("**Caspia**") pursuant to which our Company acquired 100% of the issued and paid up share capital of Caspia for a consideration of ₹ 110.88 million. At the time of acquisition, Caspia owned the hotel which is currently being operated as *Fairfield by Marriott Coimbatore*.

Subsequently, our Company entered into a business transfer agreement dated March 27, 2015 (as amended) with Vishnupriya Hotels & Resorts Private Limited, Kotu Sarat Kumar and Kotu Bhavani for acquisition of the *Four Points by Sheraton Visakhapatnam* hotel as a going concern on a slump sale basis for an aggregate consideration of ₹ 950 million, payable in the manner specified under the business transfer agreement. The slump sale included the transfer of, among other things, furniture, fixtures, equipment, stock of raw materials, utilities, records, licenses, insurance policies, contracts, certain employees, goodwill and certain identified liabilities pertaining to the operation of the hotel's business. Our Company assigned all the rights and liabilities under the business transfer agreement to Caspia through an assignment agreement dated May 6, 2015, pursuant to which the *Four Points by Sheraton Visakhapatnam* hotel was transferred to Caspia.

Further, Caspia entered into a business transfer agreement dated December 28, 2015 with Siddhi (Guj) Hospitality LLP, Mukeshbhai Keshavlal Patel, Kalpeshbhai Atmaram Patel, Chetnaben Mukeshbhai Patel, Ramilaben Bharatbhai Patel and Darshanbhai Jayantibhai Patel for acquisition of the *Renaissance Ahmedabad Hotel* as a going concern on a slump sale basis for an aggregate consideration of \gtrless 1,000 million (subject to deductions on account of the liabilities being transferred and certain other expenses, in accordance with the business transfer agreement). The slump sale included transfer of the entire business pertaining to owning, running and operating

the hotel including, among other things, assets, intellectual property rights, equipment, contract, employees, property, certain identified liabilities, permits, all claims, rights and credits, to Caspia. Caspia also entered into a conveyance deed dated December 28, 2015 with Siddhi (Guj) Hospitality LLP, Mukesh Keshavlal Patel, Chetnaben Mukeshbhai Patel and Modinagar Commercial Cooperative Society Limited for the conveyance of the following land parcels to Caspia along with the transfer of the *Renaissance Ahmedabad Hotel* to Caspia:

- (a) plot no. 8/1 admeasuring 1610 square meters (allotted in lieu of survey nos.122/2 & 123) and final plot no. 10 admeasuring 6475 square meters (allotted in lieu of survey nos.126 & 127/1) of town planning scheme no. 28 situated, lying and being at village Ghatlodiya, Taluka Ghatlodiya within the Registration Sub-District Ahmedabad-2 (Wadaj) and District Ahmedabad;
- (b) plot no. 10 admeasuring 6475 square meters (allotted in lieu of survey nos.126 & 127/1) of town planning scheme no.28 (draft) situated, lying and being at village Ghatlodiya, Taluka Ghatlodiya within the Registration Sub-District Ahmedabad-2 (Wadaj) and District Ahmedabad; and
- (c) plot no.70/3 (allotted in lieu of the lands forming part of survey nos.200/1+2+3, 203/1+2, 277/1+2+278/1+279 & 280+281+282/1+2) of town planning scheme no.28 (draft) situated, lying and being at village Sola, Taluka Ghatlodiya within the Registration Sub-District Ahmedabad-8 (Sola) and District Ahmedabad.

Acquisition of SAMHI Hotels (Ahmedabad) Private Limited

Our Company entered into a share purchase agreement dated December 29, 2011 with Sunitha Baljee, Royal Orchid Hotels Limited and Royal Orchid Ahmedabad Private Limited (the former name of SAMHI Hotels (Ahmedabad) Private Limited) pursuant to which our Company acquired 100% of the issued and paid up share capital of SAMHI Hotels (Ahmedabad) Private Limited ("SAMHI Ahmedabad") for a consideration of ₹ 394.40 million (subject to any further upward or downward adjustments in accordance with the terms of the share purchase agreement). Subsequently, our Company entered into a business transfer agreement dated July 15, 2013 with Royal Orchid Hotels Limited, Chander Kamal Baljee and Baljee Hotels and Real Estate (P) Ltd. for transfer of the Sheraton Hyderabad Hotel as a going concern by way of a slump sale for an aggregate consideration of ₹ 1,790 million, payable in the manner prescribed under the business transfer agreement, subject to adjustments based on the net working capital of the hotel. The slump sale included the transfer of, inter alia, all machinery, equipment, furniture, fixtures, fixed assets, computer, hardware, software, contracts, intellectual property rights, goodwill and liabilities pertaining to the hotel. Our Company assigned all the rights and liabilities under the business transfer agreement to SAMHI Ahmedabad through an assignment agreement dated November 25, 2013, pursuant to which the Sheraton Hyderabad Hotel was transferred to SAMHI Ahmedabad. Further, certain floors that form part of the Sheraton Hyderabad Hotel have been leased to SAMHI Ahmedabad by ALIF Resources and Infrastructure Private Limited and P. Kiran Kumar pursuant to a lease deed dated April 15, 2014, for use as service apartment/commercial space.

Acquisition of SAMHI JV Business Hotels Private Limited

SAMHI JV Business Hotels Private Limited ("SAMHI JV") was incorporated as RJT Hotels Private Limited on February 15, 2011 and subsequently converted into a joint venture between our Company and Luxury Singapore Holding Company Pte. Limited ("Luxury Singapore") pursuant to a joint venture agreement dated September 21, 2011, whereby our Company held 67% of the issued share capital of SAMHI JV and 33% was held by Luxury Singapore. Our Company entered into a share sale and purchase agreement dated August 29, 2018 with Luxury Singapore and SAMHI JV and purchased the remaining 33% of the issued share capital of SAMHI JV held by Luxury Singapore for a consideration of ₹ 782 million (subject to adjustment for fair value of the sale shares in accordance with the sale and purchase agreement), pursuant to which SAMHI JV became a wholly-owned subsidiary of our Company. SAMHI JV currently owns the *Fairfield by Marriott Bangalore Outer Ring Road* and *Courtyard by Marriott Bangalore Outer Ring Road*.

Scheme of amalgamation of Xenon with Argon

Pursuant to an order dated July 2, 2019, the National Company Law Tribunal, New Delhi (Principal Bench) sanctioned a scheme of amalgamation under Sections 230 to 232 of the Companies Act 2013, whereby Xenon (erstwhile wholly owned subsidiary of our Company) was amalgamated with Argon, which prior to such amalgamation was an indirect Subsidiary of our Company, with Xenon as its immediate holding company. The appointed date for the merger was March 31, 2018 and the effective date was August 7, 2019.

Upon implementation of the scheme of amalgamation, the entire undertaking of Xenon including all property, liabilities, duties and rights were transferred to and vested in Argon. For every 61 fully paid up equity shares of \mathfrak{F} 10 each of Xenon, 237 fully paid-up equity shares of \mathfrak{F} 10 each of Argon were allotted to our Company. Argon currently owns the *Fairfield by Marriott Goa Anjuna* and the *Fairfield by Marriott Pune Kharadi*. *Fairfield by Marriott Bengaluru Whitefield* have been leased to us by third parties.

Acquisition of the ACIC SPVs

On completion of the ACIC Acquisition, Asiya Capital has sold all securities of the ACIC SPVs, and our Company has acquired all such securities, free and clear of all encumbrances, together with all accrued legal and beneficial rights, benefits, title and interests therein. In consideration for the sale of securities of the ACIC SPVs by Asiya Capital, our Company has allotted an aggregate of 37,462,680 Equity Shares to Asiya Capital, *i.e.* 33,143,887 Equity Shares to ACIC Mauritius 1 and 4,318,793 Equity Shares to ACIC Mauritius 2, based on the share swap ratio in the ACIC SSPA. In terms of the SHA, any two of three specified Shareholders are required to provide their approval for the ACIC Acquisition, and in this regard, Blue Chandra and GTI have provided their consent.

Pursuant to the completion of the ACIC Acquisition, Asiya Capital has nominated Ajish Abraham Jacob as a Non-Executive Director of our Company. For further details, see "*Our Management*" on page 247.

On completion of the ACIC Acquisition, the ACIC SPVs have become wholly-owned subsidiaries of our Company. The ACIC SPVs, collectively have a portfolio of 962 keys across six operating hotels located in India and own a parcel of land for the development of a hotel in Navi Mumbai, Maharashtra.

The ACIC SSPA records a reference enterprise value of ACIC SPVs as ₹ 11,340.14 million and for our Company as ₹ 48,441.83 million. Pursuant to the closing of the transaction and the final valuation reports relating to Asiya Capital and our Company, the total enterprise value of all nine ACIC SPVs, in aggregate, is ₹ 10,994.78 million and the enterprise value of our Company is ₹ 50,188.32 million, thus arriving at an effective equity value of ₹ 238.15 per Equity Share.

Shareholders' agreements

Amended and Restated Shareholders' Agreement dated December 11, 2015 executed by and amongst Blue Chandra, GSA, GTI, IFC, Ashish Jakhanwala, Manav Thadani, Shree Naman Developers Limited, Thadani Hospitality LLP and our Company (collectively, the "SHA Parties") and Ray Ltd., as amended by the First Amendment Agreement dated September 30, 2021 ("First Amendment Agreement") executed by and among the SHA Parties and Big Blue Ventures (formerly known as Inblue Holdings Limited) and Amendment No. 2 dated March 31, 2023 ("Amendment Agreement" and collectively, the "SHA") executed by and among the SHA Parties, Big Blue Ventures, Cerberus, Amit Jain, Anju Awtaney and Arti Jakhanwala; and the waiver letter dated March 31, 2023, each executed amongst the SHA Parties, Big Blue Ventures, Cerberus, Amit Jain, Anju Awtaney and Arti Jakhanwala ("Waiver Letter").

The SHA Parties have entered into the SHA to govern their mutual rights and obligations in relation to our Company. Pursuant to the transfer of Equity Shares from Ray Ltd, Big Blue Ventures (an affiliate of Ray Ltd) became a shareholder of the Company. Further, in relation to the issuance of Equity Shares to Cerberus, Amit Jain, Anju Awtaney and Arti Jakhanwala, please refer to "*Capital Structure – Share Capital History of our Company*" on page 101.

Pursuant to the terms of the SHA, read with the Waiver Letter, each of Blue Chandra, GSA and GTI and Ashish Jakhanwala and Manav Thadani, collectively have the right to appoint one non-executive, non-independent director on the Board, at their discretion. Further, each of GTI, Blue Chandra and GSA have the right to appoint one non-voting observer on the Board as well as on each committee of the Board, and such non-voting observers have the right to attend all meetings of the Board and the relevant committees, respectively, and are entitled to receive all notices and correspondences issued to the members of the Board or the relevant committee of the Board, as the case may be. Further, the SHA provides certain inspection and information rights to Blue Chandra, GSA and GTI, as well as certain environment, health and safety related policy and reporting rights to IFC. The Investors have also agreed to be subject to certain restrictions and obligations in relation to certain proposed transfers of shareholding by the Investors, including providing *inter-se* rights of first Offer, tag along rights and drag along rights. Pursuant to the Waiver Letter, the shareholders have waived such *inter se* rights, to the extent relevant and required in respect of the Offer.

Further, pursuant to the terms of the SHA, the SHA Parties have affirmative voting rights in relation to various reserved matters, requiring prior written approval of the respective Investors in order for our Company and Subsidiaries to undertake certain matters, including among others: (i) GSA and Blue Chandra are each required to approve matters such as provision of any guarantee, security or taking loans other than in the normal course of business, incurring indebtedness or commencing or settling litigation exceeding, in each case, ₹ 200,000,000 during any 12 month period, changing accounting or tax policies, and entering into any agreement that would materially restrict operations or business of the Company or any Subsidiary, (ii) any two of GTI, GSA and Blue Chandra are required to approve matters such as increasing/decreasing of share capital, issuance of securities or options, any merger, consolidation or spin-off involving the Company or any subsidiary (except certain mergers or amalgamations), approval or amendment of budgets, making any acquisitions, and distribution of dividends, (iii) each of Blue Chandra, GSA, GTI, Ashish Jakhanwala and Manav Thadani are required to approve matters such as appointment of a chief financial officer, managing director or chief executive officer, changing the nature of business or commencing new lines of business, creating any security interest on shares of our Subsidiaries in excess of 50%, entering into any transactions with related parties that are not on an arms' length basis and incurring debt in excess of 65% of the market value of our projects, and (iv) IFC is required to approve matters such as entering into any obligation outside the normal course of business in excess of US\$ 2 million, termination, removal or appointment of the managing director and chief executive officer, adoption or amendment of employee stock option scheme in excess of 5% of the Company's fully-diluted issued and paid up equity share capital and payment of dividend if there has been a default in repayment of interest to the holders of the FCCDs. In addition, pursuant to the terms of the SHA and the conditions set out therein in relation to the FCCDs, IFC has the right, upon receiving a notice of the Company's intention to make a payment of the interest (or part thereof) on the FCCDs to IFC, to determine the manner in and time at which they will receive such payment, including by way of a change in the conversion ratio of the FCCDs.

Pursuant to the SHA, upon the commencement of listing and trading of the Equity Shares of the Company on the Stock Exchanges pursuant to the Offer, the SHA along with all rights available to parties to the SHA, shall stand automatically terminated without requiring any further action, except for certain clauses relating to dissolution and liquidation, effectiveness of the agreement, liquidity event, indemnification and insurance, confidentiality, governing law, dispute resolution and notices that will continue to survive such termination.

However, the Amendment Agreement and the Waiver Letter will stand automatically terminated, and the SHA (as existing prior to the execution of the Amendment Agreement and the Waiver Letter) shall immediately and automatically be reinstated in the event that listing and trading of the Equity Shares of the Company has not commenced by the earlier of: (i) 45 days from the date of approval by each of Blue Chandra and GSA of the price band proposed by the Company in writing, or (ii) the date on which Blue Chandra and/or GSA decline in writing the price band, or (iii) the date on which the Board, or a committee thereof, decides to not undertake the Offer or to withdraw any offer document (including the draft red herring prospectus) filed in respect of the Offer, or (iv) the expiry of nine (9) months from the date of filing the draft red herring prospectus with SEBI in respect of the Offer.

Holding Company

As on the date of this Red Herring Prospectus, our Company does not have a holding company.

Subsidiaries of our Company

As on the date of this Red Herring Prospectus, our Company has sixteen direct Subsidiaries and one indirect Subsidiary, details of which are provided below.

Direct Subsidiaries

1. ACIC Advisory Private Limited ("AAPL")

AAPL was incorporated under the Companies Act, 2013, on June 13, 2019, as "ACIC Advisory Private Limited", a private limited company. Its CIN is U55209HR2019FTC080876, and its registered office is located at HD-067, WeWork DLF Forum, Cybercity, Phase-III Gurugram 122 002, Haryana, India. The principal business of AAPL is, among other things, to provide hotel management consultancy and advisory services.

The authorised share capital and issued, subscribed and paid-up share capital of AAPL is as follows:

Particulars	Amount	No. of shares
Authorised share capital	₹ 500,000	50,000 equity shares of face
		value ₹ 10 each
Issued, subscribed and paid-	₹ 100,000	10,000 equity shares of face
up share capital		value ₹ 10 each

The issued, subscribed and paid-up share capital of AAPL is held as follows:

S. No.	Name of the Shareholder	No. of shares held as on date	% of shareholding
1.	SAMHI Hotels Limited,	10,000 equity shares of face value ₹ 10	100%
	directly and through its	each	
	nominee, Sanjith Krishnan		

The following table sets forth certain details in relation to financial information derived from financial statements of AAPL for Fiscals 2023, 2022 which were prepared under Ind AS and Fiscal 2021 which were prepared under Indian GAAP:

		(in ₹ million, unle	ess specified otherwise)
Particulars	Financial year ended	Financial year ended	Financial year ended
	March 31, 2023	March 31, 2022	March 31, 2021
Equity share capital (paid up)	0.10	0.10	0.10
Other equity (excluding revaluation	(36.28)	(4.94)	(1.23)
reserve if any)			
Total income	39.15	5.70	-
Profit/ (loss) for the year	(31.79)	(3.71)	(0.54)
Earnings / (loss) per equity share			
- Basic (₹)	(3,134.34)	(371.00)	(54.08)
- Diluted (₹)	(3,134.34)	(371.00)	(54.08)
Networth	(36.18)	(4.84)	(1.13)

AAPL was acquired by our Company after the date of the Restated Financial Statements, and accordingly, there are no accumulated profits or losses of AAPL that have been accounted for by our Company in the Restated Financial Statements.

2. Argon Hotels Private Limited ("Argon")

Argon was incorporated as True Value Hotels India Private Limited under the Companies Act, 1956 on April 3, 2007, as a private limited company. Pursuant to a change in its name to Premier Inn India Private Limited, a fresh certificate of incorporation dated September 11, 2008 was issued by the RoC. Further, the name of the company was changed to Argon Hotels Private Limited, pursuant to which a fresh certificate of incorporation dated September 6, 2017 was issued by the RoC. Its CIN is U55101DL2007PTC161614 and its registered office is located at Caspia Hotels Delhi, District Centre Crossing, Opposite Galaxy Toyota Outer Ring Road, Haider Pur, Shalimar Bagh, Delhi 110 088, India. Argon currently owns the *Fairfield by Marriott Goa Anjuna* and *Fairfield by Marriott Pune Kharadi, Fairfield by Marriott Bengaluru Whitefield* have been leased to us by third parties.

The authorised share capital and issued, subscribed and paid-up share capital of Argon is as follows:

Particulars	Amount	No. of shares
Authorised share capital	₹ 1,020,000,000	102,000,000 equity shares of face value ₹ 10 each
Issued, subscribed and paid-up	₹ 77,704,920	7,770,492 equity shares of face
share capital		value ₹ 10 each

The issued, subscribed and paid-up share capital of Argon is held as follows:

Sl. No.	Name of the Shareholder	No. of shares held of face value of ₹ 10 each as on date on date	% of shareholding
1.	SAMHI Hotels Limited, directly and through its	7,770,492	100%
	nominee, Gyana Das		

The following table sets forth certain details in relation to the audited financial results of Argon for Fiscals 2023, 2022 and 2021:

		(in ₹ million, unle	ess specified otherwise)
Particulars	Financial year ended	Financial year ended	Financial year ended
	March 31, 2023	March 31, 2022	March 31, 2021
Equity share capital (paid up)	77.70	77.70	77.70
Other equity (excluding revaluation	(169.45)	528.30	(1,675.34)
reserve if any)			
Total income	648.89	434.42	253.95
Profit/(Loss) for the year	152.01	(527.49)	(619.42)
Earnings/(loss) per equity share			
- Basic (₹)	19.56	(67.88)	(79.71)
- Diluted (₹)	19.56	(67.88)	(79.71)
Networth	(472.22)	225.52	(1,978.11)

There are no accumulated profits or losses of Argon not accounted for by our Company.

3. Ascent Hotels Private Limited ("Ascent")

Ascent was incorporated under the Companies Act, 1956 on July 5, 2005 as a private limited company. Its CIN is U55101MH2005PTC154475 and its registered office is located at B-7 Om Parshwanath Apartments, Desai and Sheth Nagar, Sai Baba Nagar, Borivali (West), Mumbai, Maharashtra 400 092, India. Ascent currently owns the *Hyatt Regency Pune*.

The authorised share capital and issued, subscribed and paid-up share capital of Ascent is as follows:

Particulars	Amount	No. of shares
Authorised share capital	₹ 1,300,000,000	130,000,000 equity shares of
		face value ₹ 10 each
Issued, subscribed and paid-up	₹ 1,278,014,860	127,801,486 equity shares of
share capital		face value ₹ 10 each

The issued, subscribed and paid-up share capital of Ascent is held as follows:

Sl. No.	Name of the Shareholder	No. of shares held of face value of ₹ 10 each as on date on date	% of shareholding
1.	SAMHI Hotels Limited, directly and through its	127,801,486	100%
	nominee, Gyana Das		

The following table sets forth certain details in relation to the audited financial results of Ascent for Fiscals 2023, 2022 and 2021: (in \neq million, unless specified otherwise)

		(in ₹ million, unle	ess specified otherwise)
Particulars	Financial year ended	Financial year ended	Financial year ended
	March 31, 2023	March 31, 2022	March 31, 2021
Equity share capital (paid up)	1,278.01	1,278.01	1,278.01
Other equity (excluding revaluation	(3,561.68)	(3,204.14)	(2,439.68)
reserve if any)			
Total income	951.27	354.04	170.17
Profit/(loss) for the year	(522.31)	(764.07)	(806.98)
Earnings/(loss) per equity share			
- Basic (₹)	(4.09)	(5.98)	(6.31)
- Diluted (₹)	(4.09)	(5.98)	(6.31)
Networth	(2,283.66)	(1,926.13)	(1,161.66)

There are no accumulated profits or losses of Ascent not accounted for by our Company.

4. Barque Hotels Private Limited ("Barque")

Barque was incorporated under the Companies Act, 1956 on March 27, 2008, as a private limited company. Its CIN is U55101DL2008PTC175957 and its registered office is located at Caspia Hotels Delhi District Centre Crossing, Opposite Galaxy Toyota Outer Ring Road, Haider Pur, Shalimar Bagh, Delhi 110 088, India. Barque currently owns and leases, as applicable, the *Holiday Inn Express Pune Hinjewadi, Holiday Inn Express Chennai OMR Thoraipakkam, Holiday Inn Express Gurgaon Sector 50, Holiday Inn Express Bengaluru Whitefield ITPL, Holiday Inn Express Ahmedabad Prahlad Nagar, Holiday Inn Express Hyderabad Banjara Hills, Holiday Inn Express Hyderabad Hitech City, Holiday Inn Express Nashik Indira Nagar, Holiday Inn Express Pune Pimpri, Holiday Inn Express Yeshwanthpur Bengaluru, Caspia Pro Greater Noida and Holiday Inn Express Mumbai Goregaon (which is currently under construction), and also owns land at Hosur Road, Bengaluru.*

The authorised share capital and issued, subscribed and paid-up share capital of Barque is as follows:

Particulars	Amount	No. of shares
Authorised share capital	₹ 383,789,750	38,378,975 equity shares of face
		value ₹ 10 each
Issued, subscribed and paid-up	₹ 383,750,800	38,375,080 equity shares of face
share capital		value ₹ 10 each

The issued, subscribed and paid-up share capital of Barque is held as follows:

Sl. No.	Name of the Shareholder	No. of shares held of face value of ₹ 10 each as on date on date	% of shareholding
1.	SAMHI Hotels Limited, directly and through its nominee, Gyana Das	38,375,080	100%

The following table sets forth certain details in relation to the audited financial results of Barque for Fiscals 2023, 2022 and 2021:

		(in ₹ million, unle	ess specified otherwise)
Particulars	Financial year ended	Financial year ended	Financial year ended
	March 31, 2023	March 31, 2022	March 31, 2021
Equity share capital (paid up)	383.75	383.75	300.46
Other equity (excluding revaluation	(161.91)	735.23	498.29
reserve if any)			
Total income	1,458.78	580.82	321.71
Profit/(Loss) for the year	(905.39)	(655.80)	(621.99)
Earnings/(loss) per equity share			
- Basic (₹)	(23.59)	(19.25)	(20.70)
- Diluted (₹)	(23.59)	(19.25)	(20.70)
Networth	221.84	1,118.98	798.75

There are no accumulated profits or losses of Barque not accounted for by our Company.

5. Caspia Hotels Private Limited ("Caspia")

Caspia was incorporated as Compress Infocom Private Limited under the Companies Act, 1956 on July 22, 2005, as a private limited company. Pursuant to a change in its name to Caspia Hotels Private Limited, a fresh certificate of incorporation dated January 14, 2010 was issued by the Registrar of Companies, Mumbai, Maharashtra. Its CIN is U55209MH2005PTC155010 and its registered office is located at B-7 Om Parshwanath Apartments, Desai and Sheth Nagar, Sai Baba Nagar, Borivali (West), Mumbai, Maharashtra 400 092, India. Caspia currently owns the *Four Points by Sheraton Visakhapatnam, the Renaissance Ahmedabad Hotel* and *the Fairfield by Marriott Coimbatore*.

The authorised share capital and issued, subscribed and paid-up share capital of Caspia is as follows:

Amount	No. of shares
₹ 350,000,000	35,000,000 equity shares of face value ₹ 10 each
₹ 180,000,000	18,000,000 equity shares of face value ₹ 10 each
	₹ 350,000,000

Sl. No.	Name of the Shareholder	No. of shares held of face value of ₹ 10 each as on date on date	% of shareholding
1.	SAMHI Hotels Limited,	18,000,000	100%
	directly and through its		
	nominee, Ashish		
	Jakhanwala		

The issued, subscribed and paid-up share capital of Caspia is held as follows:

The following table sets forth certain details in relation to the audited financial results of Caspia for Fiscals 2023, 2022 and 2021:

		(in ₹ million, unle	ess specified otherwise)
Particulars	Financial year ended	Financial year ended	Financial year ended
	March 31, 2023	March 31, 2022	March 31, 2021
Equity share capital (paid up)	180.00	180.00	180.00
Other equity (excluding revaluation	288.66	500.39	879.39
reserve if any)			
Total income	764.82	459.64	235.58
Profit/(Loss) for the year	(211.51)	(344.06)	(417.12)
Earnings/(loss) per equity share			
- Basic (₹)	(11.75)	(19.11)	(23.17)
- Diluted (₹)	(11.75)	(19.11)	(23.17)
Networth	102.03	313.75	692.75

There are no accumulated profits or losses of Caspia not accounted for by our Company.

6. DUET India Hotels (Pune) Private Limited ("DUET Pune")

DUET Pune was incorporated under the Companies Act, 1956 on July 21, 2006, as "Dawnay Day Hotel Pune Private Limited" a private limited company. Pursuant to a change in its name to "DUET India Hotels (Pune) Private Limited", a fresh certificate of incorporation dated February 10, 2009 was issued by the Registrar of Companies, Maharashtra, Mumbai. Its CIN is U55101HR2006PTC046766, and its registered office is located at HD-058, WeWork DLF Forum, Cybercity, Phase-III, Gurugram 122 002, Haryana, India. DUET Pune currently owns and manages *Four Points by Sheraton Pune*.

The authorised share capital and issued, subscribed and paid-up share capital of DUET Pune is as follows:

Particulars	Amount	No. of shares
Authorised share capital	₹ 730,000,000	21,547,448 equity shares of face value ₹ 10 each
		5,551,980 non-convertible cumulative redeemable preference shares of face value ₹ 10 each
		45,900,572 compulsorily convertible cumulative preference shares of face value ₹ 10 each
Issued, subscribed and paid-up share capital	₹ 696,083,130	18,155,761 equity shares of face value ₹ 10 each
-		5,551,980 non-convertible cumulative redeemable preference shares of face value ₹ 10 each
		45,900,572 compulsorily convertible cumulative
		preference shares of face value ₹ 10 each

The issued, subscribed and paid-up share capital of DUET Pune is held as follows:

Sl. No.	Name of the Shareholder	No. of shares held of face value of ₹ 10 each as on date on date	% of shareholding
1.	SAMHI Hotels Limited, directly and through its nominee, Gyana Das	69,608,313 (18,155,761 equity shares of face value ₹ 10 each, 5,551,980 non- convertible cumulative redeemable preference shares of face value ₹ 10 each and 45,900,572 compulsorily convertible cumulative preference shares of face value ₹ 10 each)	100%

The following table sets forth certain details in relation to financial information derived from financial statements of DUET Pune for Fiscals 2023, 2022 which were prepared under Ind AS and Fiscal 2021 which were prepared under Indian GAAP:

		(in ₹ million, un	less specified otherwise)
Particulars	Financial year ended March 31, 2023	Financial year ended March 31, 2022	Financial year ended March 31, 2021
Equity share capital (paid up)	181.56	181.56	181.56
Instruments entirely equity in nature	2,924.32	2,924.32	-
Other equity (excluding revaluation reserve if any)	n (1,542.78)	(1,335.34)	(1,274.85)
Total income	553.71	283.67	156.39
Loss for the year	(222.73)	(153.04)	(156.10)
Loss per equity share			
- Basic (₹)	(1.03)	(0.70)	(8.60)
- Diluted (₹)	(1.03)	(0.70)	(8.60)
Networth	1,563.10	1,770.54	(578.77)

DUET Pune was acquired by our Company after the date of the Restated Financial Statements, and accordingly, there are no accumulated profits or losses of DUET Pune that have been accounted for by our Company in the Restated Financial Statements.

7. DUET India Hotels (Ahmedabad) Private Limited ("DUET Ahmedabad")

DUET Ahmedabad was incorporated under the Companies Act, 1956 on June 28, 2006, as "Dawnay Day Hospitality India Private Limited" a private limited company. Pursuant to a change in its name to "Dawnay Day Hotels Ahmedabad Private Limited" and thereafter to "DUET India Hotels (Ahmedabad) Private Limited", fresh certificates of incorporation dated March 7, 2007 and February 10, 2009, respectively, were issued by the Registrar of Companies, Maharashtra, Mumbai. Its CIN is U55101HR2006PTC046359, and its registered office is located at HD-060, WeWork DLF Forum, Cybercity, Phase-III, Gurugram 122 002, Haryana, India. DUET Ahmedabad currently owns and manages *Fairfield by Marriott Ahmedabad*.

The authorised share capital and issued, subscribed and paid-up share capital of DUET Ahmedabad is as follows:

Particulars	Amount	No. of shares
Authorised share capital	₹ 210,000,000	3,500,000 equity shares of face value ₹ 10 each
		1,500,000 non-convertible cumulative redeemable
		preference shares of face value ₹ 10 each
		16,000,000 compulsorily convertible preference shares of face value ₹ 10 each
Issued, subscribed and paid-up share capital	₹ 186,626,180	3,010,000 equity shares of face value ₹ 10 each
		1,313,400 non-convertible cumulative redeemable preference shares of face value ₹ 10 each
		14,339,218 compulsorily convertible preference shares of face value ₹ 10 each

Sl. No.	Name of the Shareholder	No. of shares held of face value of ₹ 10 each as on date on date	% of shareholding
1.	SAMHI Hotels Limited, directly and through its nominee, Gyana Das	18,662,618 (3,010,000 equity shares of face value ₹ 10 each, 1,313,400 non-convertible cumulative redeemable preference shares of face value ₹ 10 each and 14,339,218 compulsorily convertible preference shares of face value ₹ 10 each)	100%

The issued, subscribed and paid-up share capital of DUET Ahmedabad is held as follows:

The following table sets forth certain details in relation to financial information derived from financial statements of DUET Ahmedabad for Fiscals 2023, 2022 which were prepared under Ind AS and Fiscal 2021 which were prepared under Indian GAAP.

		(in ₹ million, un	less specified otherwise)
Particulars	Financial year ended March 31, 2023	Financial year ended March 31, 2022	Financial year ended March 31, 2021
Equity share capital (paid up)	30.10	30.10	30.10
Instrument entirely equity in nature	647.98	647.98	-
Other equity (excluding revaluation reserve if any)	(269.33)	(267.28)	(800.93)
Total income	241.75	124.46	73.05
Loss for the year	(4.65)	(45.26)	(87.04)
Loss per equity share			
- Basic (₹)	(0.09)	(0.91)	(28.92)
- Diluted (₹)	(0.09)	(0.91)	(28.92)
Networth	408.75	410.80	(614.30)

DUET Ahmedabad was acquired by our Company after the date of the Restated Financial Statements, and accordingly, there are no accumulated profits or losses of DUET Ahmedabad that have been accounted for by our Company in the Restated Financial Statements.

8. DUET India Hotels (Chennai) Private Limited ("DUET Chennai")

DUET Chennai was incorporated under the Companies Act, 1956 on November 26, 2009, as "DUET India Hotels (Lucknow) Private Limited" a private limited company. Pursuant to a change in its name to "DUET India Hotels (Chennai) Private Limited", a fresh certificate of incorporation dated June 14, 2010 was issued by the Registrar of Companies, National Capital Territory of Delhi and Haryana. Its CIN is U55101HR2009PTC046940, and its registered office is located at HD-063, WeWork DLF Forum, Cybercity, Phase-III, Gurugram 122 002, Haryana, India. The principal business of DUET Chennai is, among other things, owning, acquiring, developing and operating hotels, restaurants and resorts. DUET Chennai currently owns and manages *Fairfield by Marriott Chennai, Mahindra World City*.

The authorised share capital and issued, subscribed and paid-up share capital of DUET Chennai is as follows:

Particulars	Amount	No. of shares
Authorised share capital	₹ 53,500,000	5,350,000 equity shares of face value ₹ 10 each
Issued, subscribed and paid-up share capital	₹ 40,458,670	4,045,867 equity shares of face value ₹ 10 each

The issued, subscribed and paid-up share capital of DUET Chennai is held as follows:

Sl. No.	Name of the Shareholder	No. of shares held of face value of ₹ 10 each as on date on date	% of shareholding
1.	SAMHI Hotels Limited, directly and through its nominee, Gyana Das	4,045,867	100%

The following table sets forth certain details in relation to financial information derived from financial statements of DUET Chennai for Fiscals 2023, 2022 which were prepared under Ind AS and Fiscal 2021 which were prepared under Indian GAAP:

		(in ₹ million, unle	ess specified otherwise)
Particulars	Financial year ended	Financial year ended	Financial year ended
	March 31, 2023	March 31, 2022	March 31, 2021
Equity share capital (paid up)	40.46	40.46	40.46
Instruments entirely equity in nature	345.47	345.47	-
Other equity (excluding revaluation	(330.87)	(280.73)	(347.20)
reserve if any)			
Total income	150.81	74.99	41.97
Profit/(Loss) for the year	(55.17)	(76.85)	(85.98)
Earnings/(loss) per equity share			
- Basic (₹)	(7.11)	(9.91)	(21.25)
- Diluted (₹)	(7.11)	(9.91)	(21.25)
Networth	55.06	105.20	(306.74)

DUET Chennai was acquired by our Company after the date of the Restated Financial Statements, and accordingly, there are no accumulated profits or losses of DUET Chennai that have been accounted for by our Company in the Restated Financial Statements.

9. DUET India Hotels (Chennai OMR) Private Limited ("DUET Chennai OMR")

DUET Chennai OMR was incorporated under the Companies Act, 1956 on July 21, 2010, as "DUET India Hotels (Chandigarh) Private Limited" a private limited company. Pursuant to a change in its name to "DUET India Hotels (Chennai OMR) Private Limited", a fresh certificate of incorporation dated October 7, 2011, was issued by the Registrar of Companies, National Capital Territory of Delhi and Haryana. Its CIN is U55101HR2010FTC046877, and its registered office is located at HD-062, WeWork DLF Forum, Cybercity, Phase-III, Gurugram 122 002, Haryana, India. DUET Chennai OMR currently owns and manages *Four Points by Sheraton OMR*.

The authorised share capital and issued, subscribed and paid-up share capital of DUET Chennai OMR is as follows:

Particulars	Amount	No. of shares
Authorised share capital	₹ 49,900,000	4,990,000 equity shares of face value ₹ 10 each
Issued, subscribed and paid-up share capital	₹ 44,554,730	4,455,473 equity shares of face value ₹ 10 each

Sl. No.	Name of the Shareholder	No. of shares held of face value of ₹ 10 each as on date on date	% of shareholding
1.	SAMHI Hotels Limited, directly and through its nominee, Gyana Das	4,455,473	100%

The issued, subscribed and paid-up share capital of DUET Chennai OMR is as follows:

The following table sets forth certain details in relation to financial information derived from financial statements of DUET Chennai OMR for Fiscals 2023, 2022 which were prepared under Ind AS and Fiscal 2021 which were prepared under Indian GAAP:

		(in ₹ million, unle	ess specified otherwise)
Particulars	Financial year ended March 31, 2023	Financial year ended March 31, 2022	Financial year ended March 31, 2021
Equity share capital (paid up)	44.55	44.55	44.55
Instruments entirely equity in nature	580.64	580.64	-
Other equity (excluding revaluation reserve if any)	(717.39)	(664.40)	(352.61)
Total income	151.74	66.13	42.26
Profit/(Loss) for the year	(84.59)	(84.20)	(109.02)

Particulars	Financial year ended March 31, 2023	Financial year ended March 31, 2022	Financial year ended March 31, 2021
Earnings/(loss) per equity share			
- Basic (₹)	(6.13)	(6.10)	(24.47)
- Diluted (₹)	(6.13)	(6.10)	(24.47)
Networth	(92.20)	(39.21)	(308.06)

DUET Chennai OMR was acquired by our Company after the date of the Restated Financial Statements, and accordingly, there are no accumulated profits or losses of DUET Chennai OMR that have been accounted for by our Company in the Restated Financial Statements.

10. DUET India Hotels (Hyderabad) Private Limited ("DUET Hyderabad")

DUET Hyderabad was incorporated under the Companies Act, 1956 on July 25, 2008, as "Cogent Hotels Private Limited" a private limited company. Pursuant to a change in its name to "DUET India Hotels (Hyderabad) Private Limited", a fresh certificate of incorporation dated September 15, 2008 was issued by the Registrar of Companies, National Capital Territory of Delhi and Haryana. Its CIN is U55101HR2008PTC046360, and its registered office is located at HD-061, WeWork DLF Forum, Cybercity, Phase-III, Gurugram 122 002, Haryana, India. DUET Hyderabad currently owns and manages *Fairfield by Marriott Hyderabad*.

The authorised share capital and issued, subscribed and paid-up share capital of DUET Hyderabad is as follows:

Particulars	Amount	No. of shares
Authorised share capital	₹ 570,000,000	16,990,000 equity shares of face value ₹ 10 each
		40,010,000 compulsorily convertible cumulative preference shares of face value ₹ 10 each
Issued, subscribed and paid-up share capital	₹ 431,029,020	4,990,000 equity shares of face value ₹ 10 each
		38,112,902 compulsorily convertible cumulative preference shares of face value of ₹ 10 each

The issued, subscribed and paid-up share capital of DUET Hyderabad is held as follows:

Sl. No.	Name of the Shareholder	No. of shares held of face value of ₹ 10 each as on date on date	% of shareholding
1.	SAMHI Hotels Limited, directly and through one entity	431,029,02	100%

The following table sets forth certain details in relation to financial information derived from financial statements of DUET Hyderabad for Fiscals 2023, 2022 which were prepared under Ind AS and Fiscal 2021 which were prepared under Indian GAAP:

		(in ₹ million, unle	ess specified otherwise)
Particulars	Financial year ended	Financial year ended	Financial year ended
	March 31, 2023	March 31, 2022	March 31, 2021
Equity share capital (paid up)	49.90	49.90	49.90
Instruments entirely equity in nature	1626.52	1626.52	-
Other equity (excluding revaluation	(299.64)	(249.34)	(567.75)
reserve if any)			
Total income	536.33	255.91	146.49
Profit/(Loss) for the year	29.62	(77.98)	(104.34)
Earnings/(loss) per equity share			
- Basic (₹)	0.26	(0.68)	(20.91)

Particulars	Financial year ended March 31, 2023	Financial year ended March 31, 2022	Financial year ended March 31, 2021
- Diluted (₹)	0.26	(0.68)	(20.91)
Networth	1,376.78	1,427.08	(136.72)

DUET Hyderabad was acquired by our Company after the date of the Restated Financial Statements, and accordingly, there are no accumulated profits or losses of DUET Hyderabad that have been accounted for by our Company in the Restated Financial Statements.

11. DUET India Hotels (Bangalore) Private Limited ("DUET Bangalore")

DUET Bangalore was incorporated under the Companies Act, 1956 on July 25, 2008, as "Gleam Hotels Private Limited" a private limited company. Pursuant to a change in its name to "DUET India Hotels (Bangalore) Private Limited", a fresh certificate of incorporation dated September 15, 2008 was issued by the Registrar of Companies, National Capital Territory of Delhi and Haryana. Its CIN is U55101HR2008PTC046802, and its registered office is located at HD-065, WeWork DLF Forum, Cybercity, Phase-III, Gurugram 122 002, Haryana, India. The principal business of DUET Bangalore is, among other things, operating restaurants and bars.

The authorised share capital and issued, subscribed and paid-up share capital of DUET Bangalore is as follows:

Particulars	Amount	No. of shares
Authorised share capital	₹ 49,900,000	49,90,000 equity shares of face value ₹ 10 each
Issued, subscribed and paid-up share capital	₹ 23,670,680	2,367,068 equity shares of face value ₹ 10 each

The issued, subscribed and paid-up share capital of DUET Bangalore is held as follows:

Sl. No.	Name of the Shareholder	No. of shares held of face value of ₹ 10 each as on date on date	% of shareholding
1.	SAMHI Hotels Limited, directly and through its nominee, Gyana Das	2,367,068	100%

The following table sets forth certain details in relation to financial information derived from financial statements of DUET Bangalore for Fiscals 2023, 2022 which were prepared under Ind AS and Fiscal 2021 which were prepared under Indian GAAP:

		(in ₹ million, unle	ess specified otherwise)
Particulars	Financial year ended	Financial year ended	Financial year ended
	March 31, 2023	March 31, 2022	March 31, 2021
Equity share capital (paid up)	23.67	23.67	23.67
Other equity (excluding revaluation	4.72	(18.36)	272.25
reserve if any)			
Total income	149.12	88.74	44.43
Profit/(Loss) for the year	(12.93)	(2.56)	(0.58)
Earnings/(loss) per equity share			
- Basic (₹)	(5.46)	(1.08)	(0.24)
- Diluted (₹)	(5.46)	(1.08)	(0.24)
Networth	28.39	5.31	295.92

DUET Bangalore was acquired by our Company after the date of the Restated Financial Statements, and accordingly, there are no accumulated profits or losses of DUET Bangalore that have been accounted for by our Company in the Restated Financial Statements.

12. SAMHI Hotels (Ahmedabad) Private Limited ("SAMHI Ahmedabad")

SAMHI Ahmedabad was incorporated as Satkar Realties Private Limited under the Companies Act, 1956 on February 1, 2005, as a private limited company. Pursuant to a change in its name to Royal Orchid Ahmedabad Private Limited, a fresh certificate of incorporation dated May 14, 2010 was issued by the Registrar of Companies, Gujarat, Dadra and Nagar Haveli. Further, the name of the company was changed to SAMHI Hotels (Ahmedabad)

Private Limited, pursuant to which a fresh certificate of incorporation dated August 16, 2012 was issued by the RoC, Gujarat, Dadra and Nagar Haveli. Its CIN is U55101GJ2005PTC045397 and its registered office is located behind Ganesh Meridian Complex, S.G. Highway, Sola Road, Ahmedabad, Gujarat 380 060, India. SAMHI Ahmedabad currently owns the *Sheraton Hyderabad Hotel*.

The authorised share capital and issued, subscribed and paid-up share capital of SAMHI Ahmedabad is as follows:

Particulars	Amount	No. of shares
Authorised share capital	₹ 86,000,000	2,299,900 class A equity shares
		of face value of ₹ 10 each
		100 class B equity shares of
		face value of ₹ 10 each
		6,300,000 preference shares of
		face value of ₹ 10 each
Issued, subscribed and paid-up	₹ 84,649,460	2,164,936 class A equity shares
share capital		of face value ₹ 10 each
		10 class B equity shares of face
		value of ₹ 10 each
		6,300,000 0.001% compulsorily
		convertible preference shares of
		face value of ₹ 10 each

The issued, subscribed and paid-up share capital of SAMHI Ahmedabad is held as follows:

Sl. No.	Name of the Shareholder	No. of shares held of face value of ₹ 10 each as on date on date	% of shareholding
1.	SAMHI Hotels Limited, directly and through its nominee, Ashish Jakhanwala	8,464,946	100%

The following table sets forth certain details in relation to the audited financial results of SAMHI Ahmedabad for Fiscals 2023, 2022 and 2021:

		(in ₹ million, unle	ess specified otherwise)
Particulars	Financial year ended March 31, 2023	Financial year ended March 31, 2022	Financial year ended March 31, 2021
Equity share capital (paid up)	21.65	21.65	21.65
Other equity (excluding revaluation	(1,053.27)	(1,007.35)	(437.42)
reserve if any)			
Total income	1,084.01	598.31	317.05
Profit/(Loss) for the year	(45.60)	(570.28)	(696.39)
Earnings/(loss) per equity share			
- Basic (₹)	(21.06)	(26.34)	(32.17)
- Diluted (₹)	(21.06)	(26.34)	(32.17)
Networth	(1,031.62)	(985.70)	(415.77)

There are no accumulated profits or losses of SAMHI Ahmedabad not accounted for by our Company.

13. SAMHI Hotels (Gurgaon) Private Limited ("SAMHI Gurgaon")

SAMHI Gurgaon was incorporated as Milestone Landbase Estates Private Limited under the Companies Act, 1956 on July 25, 2006, as a private limited company. Pursuant to a change in its name to SAMHI Hotels (Gurgaon) Private Limited, a fresh certificate of incorporation dated April 16, 2012 was issued by the RoC. Its CIN is U70109DL2006PTC151242 and its registered office is located at Caspia Hotels Delhi, District Centre Crossing, Opposite Galaxy Toyota Outer Ring Road, Haider Pur, Shalimar Bagh, Delhi 110 088, India. SAMHI Gurgaon currently owns the *Hyatt Place Gurgaon Udyog Vihar*.

The authorised share capital and issued, subscribed and paid-up share capital of SAMHI Gurgaon is as follows:

Particulars	Amount	No. of shares
Authorised share capital	₹ 65,000,000	6,500,000 equity shares of face
		value ₹ 10 each
Issued, subscribed and paid-up	₹ 7,087,600	708,760 equity shares of face
share capital		value ₹ 10 each

The issued, subscribed and paid-up share capital of SAMHI Gurgaon is held as follows:

Sl. No.	Name of the Shareholder	No. of shares held of face value of ₹ 10 each as on date on date	% of shareholding
1.	SAMHI Hotels Limited, directly	708,760	100%
	and through its nominee, Ashish		
	Jakhanwala		

The following table sets forth certain details in relation to the audited financial results of SAMHI Gurgaon for Fiscals 2023, 2022 and 2021:

		(in ₹ million, unle	ess specified otherwise)
Particulars	Financial year ended		Financial year ended
	March 31, 2023	March 31, 2022	March 31, 2021
Equity share capital (paid up)	7.09	7.09	7.09
Other equity (excluding revaluation	241.38	269.38	448.44
reserve if any)			
Total income	430.25	207.85	114.72
Profit/(Loss) for the year	(27.50)	(178.46)	(198.98)
Earnings/(loss) per equity share			
- Basic (₹)	(38.81)	(251.79)	(280.75)
- Diluted (₹)	(38.81)	(251.79)	(280.75)
Networth	248.47	276.47	455.53

There are no accumulated profits or losses of SAMHI Gurgaon not accounted for by our Company.

14. SAMHI JV Business Hotels Private Limited ("SAMHI JV")

SAMHI JV was incorporated as RJT Hotels Private Limited under the Companies Act, 1956 on February 15, 2011, as a private limited company. Pursuant to a change in its name to SAMHI JV Business Hotels Private Limited, a fresh certificate of incorporation dated May 7, 2012 was issued by the RoC. Its CIN is U55101DL2011PTC214129 and its registered office is located at Caspia Hotels Delhi, District Centre Crossing, Opposite Galaxy Toyota Outer Ring Road, Haider Pur, Shalimar Bagh, Delhi 110 088, India. SAMHI JV currently owns the *Fairfield by Marriott Bangalore Outer Ring Road* and *Courtyard by Marriott Bangalore Outer Ring Road*.

The authorised share capital and issued, subscribed and paid-up share capital of SAMHI JV is as follows:

Particulars	Amount	No. of shares
Authorised share capital	₹ 1,300,000,000	130,000,000 equity shares of
		face value ₹ 10 each
Issued, subscribed and paid-up	₹ 1,247,800,000	124,780,000 equity shares of
share capital		face value ₹ 10 each

The issued, subscribed and paid-up share capital of SAMHI JV is held as follows:

Sl. No.	Name of the Shareholder	No. of shares held of face value of ₹ 10 each as on date on date	% of shareholding
1.	SAMHI Hotels Limited,	124,780,000	100%
	directly and through its		
	nominee, Gyana Das		

The following table sets forth certain details in relation to the audited financial results of SAMHI JV for Fiscals 2023, 2022 and 2021:

		(in ₹ million, unle	ess specified otherwise)
Particulars	Financial year ended March 31, 2023	Financial year ended March 31, 2022	Financial year ended March 31, 2021
Equity share capital (paid up)	1,247.80	1,247.80	1,247.80
Other equity (excluding revaluation reserve if any)	(1,806.44)	(856.18)	(1,139.78)
Total income	1,500.53	385.72	127.58
Profit/(Loss) for the year	(893.16)	(583.65)	(719.38)
Earnings/(loss) per equity share			
- Basic (₹)	(7.16)	(4.68)	(5.77)
- Diluted (₹)	(7.16)	(4.68)	(5.77)
Networth	(591.08)	359.18	79.72

There are no accumulated profits or losses of SAMHI JV not accounted for by our Company.

Step-down Subsidiaries

1. DUET India Hotels (Jaipur) Private Limited ("DUET Jaipur")

DUET Jaipur was incorporated under the Companies Act, 1956 on August 29, 2006, as "Dawnay Day Hotels Jaipur Private Limited" a private limited company. Pursuant to a change in its name to "DUET India Hotels (Jaipur) Private Limited", a fresh certificate of incorporation dated February 10, 2009, was issued by the Registrar of Companies, Maharashtra, Mumbai. Its CIN is U55101HR2006PTC046764, and its registered office is located at HD-059, WeWork DLF Forum, Cybercity, Phase-III, Gurugram 122 002, Haryana, India. DUET Jaipur currently owns *Four Points by Sheraton Jaipur*.

The authorised share capital and issued, subscribed and paid-up share capital of DUET Jaipur is as follows:

Particulars	Amount	No. of shares
Authorised share capital	₹ 301,000,000	7,800,000 equity shares of face value ₹ 10 each
		19,877,348 compulsorily convertible cumulative preference shares of face value of ₹ 10 each
		1,275,080 compulsorily convertible cumulative preference shares – Series 1 of face value of ₹ 19 each
Issued, subscribed and paid-	₹ 280,703,188	6,996,683 equity shares of face value ₹ 10 each
up share capital		19,877,335 compulsorily convertible cumulative preference shares of face value of ₹ 10 each
		629,632 series I compulsorily convertible cumulative preference shares of face value of ₹ 19 each

The issued, subscribed and paid-up share capital of DUET Jaipur is held as follows:

Sl. No.	Name of the Shareholder	No. of shares held of face value of ₹ 10 each as on date on date	% of shareholding
1.	DUET Pune directly, along with SAMHI Hotels Limited	6,996,683	100%

The following table sets forth certain details in relation to financial information derived from financial statements of DUET Jaipur for Fiscals 2023, 2022 which were prepared under Ind AS and Fiscal 2021 which were prepared under Indian GAAP: (I = I = I = I = I)

		(in ₹ million, unle	ess specified otherwise)
Particulars	Financial year ended	Financial year ended	Financial year ended
	March 31, 2023	March 31, 2022	March 31, 2021
Equity share capital (paid up)	69.97	69.97	69.97
Instruments entirely equity in nature	753.08	753.08	-
Other equity (excluding revaluation	(263.08)	(255.21)	(657.28)
reserve if any)			
Total income	236.71	165.64	82.66
Profit/(Loss) for the year	(2.08)	(13.16)	(65.24)
Earnings/(loss) per equity share			
- Basic (₹)	(0.03)	(0.19)	(9.32)
- Diluted (₹)	(0.03)	(0.19)	(9.32)

Particulars	Financial year ended	Financial year ended	Financial year ended
	March 31, 2023	March 31, 2022	March 31, 2021
Networth	559.97	567.84	(376.57)

DUET Jaipur was acquired by our Company after the date of the Restated Financial Statements, and accordingly, there are no accumulated profits or losses of DUET Jaipur that have been accounted for by our Company in the Restated Financial Statements.

2. DUET India Hotels (Navi Mumbai) Private Limited ("DUET Navi Mumbai")

DUET Navi Mumbai was incorporated under the Companies Act, 1956 on February 1, 1982, as "Ashok Vatika Private Limited" a private limited company. Pursuant to a change in its name to "DUET India Hotels (Navi Mumbai) Private Limited", a fresh certificate of incorporation dated March 5, 2014, was issued by the Registrar of Companies, Maharashtra, Mumbai. Its CIN is U45200HR1982PTC075000, and its registered office is located at HD-066, WeWork DLF Forum, Cybercity, Phase-III, Gurugram 122 002, Haryana, India. DUET Navi Mumbai currently owns a parcel of land within the limits of Navi Mumbai Municipal Corporation, Taluka & Registration Sub-District Thane, District and Registration District Thane, Maharashtra.

The authorised share capital and issued, subscribed and paid-up share capital of DUET Navi Mumbai is as follows:

Particulars	Amount	No. of shares
Authorised share capital	₹ 60,000,000	600,000 equity shares of face value ₹ 100 each
Issued, subscribed and paid-up share capital	₹ 55,668,800	556,688 equity shares of face value ₹ 100 each

Sl. No.	Name of the Shareholder	No. of shares held of face value of ₹ 100 each as on date on date	% of shareholding
1.	DUET Hyderabad, directly and indirectly, through its nominee DUET Chennai	556,688	100%

The issued, subscribed and paid-up share capital of DUET Navi Mumbai is held as follows:

The following table sets forth certain details in relation to financial information derived from financial statements of DUET Navi Mumbai for Fiscals 2023, 2022 which were prepared under Ind AS and Fiscal 2021 which were prepared under Indian GAAP:

		(in ₹ million, unle	ess specified otherwise)
Particulars	Financial year ended	Financial year ended	Financial year ended
	March 31, 2023	March 31, 2022	March 31, 2021
Equity share capital (paid up)	55.67	55.67	55.67
Other equity (excluding revaluation	494.97	480.96	66.38
reserve if any)			
Total income	50.66	50.79	-
Profit/(Loss) for the year	13.22	12.31	(0.91)
Earnings/(loss) per equity share			
- Basic (₹)	(1.57)	22.11	(1.64)
- Diluted (₹)	(1.57)	2.67	(0.20)
Networth	550.64	536.63	122.05

DUET Navi Mumbai was acquired by our Company after the date of the Restated Financial Statements, and accordingly, there are no accumulated profits or losses of DUET Navi Mumbai that have been accounted for by our Company in the Restated Financial Statements.

3. Paulmech Hospitality Private Limited ("Paulmech")

Paulmech was incorporated under the Companies Act, 1956 on July 27, 2010, as a private limited company. Its CIN is U55101WB2010PTC151700 and its registered office is located at Plot No. CF-15, PR No.-01-0240 AA-IC, Newtown, Rajarhat, Kolkata, West Bengal 700 156, India. Paulmech currently owns an under construction hotel in New Town, Kolkata.

Particulars	Amount	No. of shares
Authorised share capital	₹ 20,000,000	2,000,000 equity shares of face value ₹ 10 each
Issued, subscribed and paid-up share capital	ribed and paid-up ₹ 19,977,520 1,997,7	

The issued, subscribed and paid-up share capital of Paulmech is held as follows:

Sl. No.	Name of the Shareholder	No. of shares held of face value of ₹ 10 each as on date on date	% of shareholding
1.	Barque, directly and	1,997,752	100%
	indirectly, through its		
	nominee Gyana Das		

The following table sets forth certain details in relation to the audited financial results of Paulmech for Fiscals 2023, 2022 and 2021:

		(in ₹ million, unles	s specified otherwise)
Particulars	Financial year ended March 31, 2023	Financial year ended March 31, 2022	Financial year ended March 31, 2021
Equity share capital (paid up)	19.98	19.98	19.98
Other equity (excluding revaluation reserve if any)	(60.86)	(31.26)	(4.65)
Total income	0.02	0.33	-
Profit/(Loss) for the year	(29.60)	(26.62)	(21.31)
Earnings/(loss) per equity share			
- Basic (₹)	(14.82)	(13.32)	(10.66)
- Diluted (₹)	(14.82)	(13.32)	(10.66)
Networth	(40.88)	(11.28)	15.33

There are no accumulated profits or losses of Paulmech not accounted for by our Company.

Common pursuits

All our Subsidiaries are either engaged in or are authorised by their respective constitutional documents to engage in the same line of business as that of our Company. We will adopt the necessary procedures and practices as permitted by law to address any conflict situation, if and when they arise.

Significant strategic and financial partnerships

Our Company does not have any significant strategic or financial partners as on the date of this Red Herring Prospectus.

Key terms of other subsisting material agreements

Except as disclosed in "- *Shareholders Agreements*", there are no other inter-se agreements/ arrangements, deeds of assignment, acquisition agreements, shareholders' agreements, any agreements between our Company and our Shareholders, or agreements of like nature or agreements comprising clauses/covenants which are material to our Company and which needs to be disclosed. Further, there are no other clauses/covenants which are adverse or prejudicial to the interest of the minority/public shareholders of our Company.

Except as disclosed in "- *Shareholders' agreements*" above, our Company has not entered into any subsisting material agreements other than in the ordinary course of business of our Company.

Policy Rights Agreement

Our Company and IFC have entered into a policy rights agreement dated March 30, 2023, pursuant to which our Company has agreed to certain covenants and to provide its Shareholders certain information pertaining to matters relating to environment, anti-corruption and insurance, from the commencement of listing and trading of the Equity Shares on the Stock Exchanges pursuant to the Offer, until the date that IFC holds any Equity Shares of our Company.

Agreements with Key Managerial Personnel, Senior Management, Directors or any other employee

There are no agreements entered into by our Key Managerial Personnel, Senior Management or Director or any other employee of our Company, either by themselves or on behalf of any other person, with any shareholder or any other third party with regard to compensation or profit sharing in connection with dealings in the securities of our Company.

OUR MANAGEMENT

Under our Articles of Association, our Company is authorised to have up to 13 Directors. Effective from the date of listing and trading of our Equity Shares pursuant to this Offer, Part B of our Articles of Association shall stand automatically terminated and simultaneously, Part A of our Articles of Association will become effective, in accordance with which our Company will be authorised to have up to 15 Directors. As on the date of this Red Herring Prospectus, we have eight Directors on our Board, comprising one Executive Director, three Non-Executive Directors and four Independent Directors, including one woman Independent Director. The present composition of our Board and its committees is in accordance with the corporate governance requirements provided under the Companies Act 2013 and the SEBI Listing Regulations.

Our Board

The following table sets forth details regarding our Board as on the date of this Red Herring Prospectus.

Name, date of birth, designation, address, occupation, nationality, term, period of directorship and DIN of our Directors	Age (years)	Other Directorships
Name: Ashish Jakhanwala	48	Indian Companies
Date of birth: July 14, 1975		Nil
Designation: Chairman, Managing Director and Chief Executive Officer		Foreign Companies
Address: C-4/4038, Vasant Kunj, New Delhi 110 070, India		Nil
Occupation: Service		
<i>Term:</i> Five years with effect from August 22, 2019 i.e., until August 21, 2024		
Period of directorship: Since December 28, 2010		
DIN: 03304345		
Name: Manav Thadani	52	Indian Companies
Date of birth: October 1, 1970		1. Hotelivate Private Limited
Designation: Non-Executive Director		 HICSA Event Management Private Limited JLS Health Care Private Limited
<i>Address:</i> 411, The Aralias, DLF Golf Links, DLF Golf Course Phase V, Gurgaon, Haryana 122 009, India		 S&M Marketing Services Private Limited S.K.M Executive Search Private Limited Inja Hospitality Private Limited
Occupation: Hospitality consultancy		
Term: Liable to retire by rotation		Foreign Companies
Period of directorship: Since December 28, 2010		1. Hotelivate Singapore Pte. Ltd.
DIN: 00534993		

Name, date of birth, designation, address, occupation, nationality, term, period of directorship and DIN of our Directors	Age (years)	Other Directorships
Name: Ajish Abraham Jacob ⁽¹⁾	40	Indian Companies
Date of birth: August 13, 1983		1. DUET India Hotels (Ahmedabad) Private
Designation: Non-Executive Director		Limited 2. DUET India Hotels (Pune) Private Limited
<i>Address:</i> Flat No. 46, 12 th Floor, Block 12, Building 246112, Nasser Al Bader Avenue 10, Salmiya, Kuwait		 DUET India Hotels (Hyderabad) Private Limited DUET India Hotels (Chennai) Private
Occupation: Service		 Limited DUET India Hotels (Chennai OMR) Private
Term: Liable to retire by rotation		Limited 6. ACIC Advisory Private Limited
Period of directorship: Since August 10, 2023		Foreign Companies
DIN: 08525069		
	0.0	Nil
Name: Michael Peter Schulhof ⁽²⁾	80	Indian Companies
Date of birth: November 30, 1942		1. Air Works India (Engineering) Private Limited
Designation: Non-Executive Director		Foreign Companies
Address: 136 Egypt Lane, East Hampton, New York, United States of America, 11937		 Anyclip Ltd.
Occupation: Private investment		2. Air Livery Limited
Term: Liable to retire by rotation		 Air Works Empire UK Limited GTI AW I GTI Conical Course Limited
<i>Period of directorship:</i> February 23, 2016 ⁽³⁾		 GTI Capital Group Limited GTI Holdings LLC Global Technology Investment LLC
DIN: 01884261		 Global Technology Investment ELC (formerly known as GTI Group LLC) GTI Ventures LLC
Name: Aditya Jain	63	Indian Companies
Date of birth: October 27, 1960		 PR Pundit Public Relations Private Limited International Market Assessment (India)
Designation: Independent Director		Private Limited 3. Chemplast Sanmar Limited
<i>Address:</i> 63, Radhey Mohan Drive, Gadalpur Bund Road, Fatehpur Beri, South Delhi, Delhi 110 074, India		4. Chemplast Cuddalore Vinyls Limited
Occupation: Service		Foreign Companies
Term: Five years with effect from March 9, 2023		Nil
Period of directorship: Since March 9, 2023		
DIN: 00835144		
Name: Archana Capoor	64	Indian Companies
Date of birth: September 17, 1958		1. Birla Cable Limited
Designation: Independent Director		 Maral Overseas Limited RSWM Ltd.
<i>Address:</i> Ratan Capoor, S-86, 3 rd Floor, Panchsheel Park, South Delhi, Delhi 110 017, India.		 S Chand and Company Limited Sandhar Technologies Limited Vikas Publishing House Private Limited Uniproducts (India) Limited
Occupation: Consultant		• • • •
		Foreign Companies

Name, date of birth, designation, address, occupation, nationality, term, period of directorship and DIN of our Directors	Age (years)	Other Directorships
Term: Five years with effect from March 9, 2023		
Period of directorship: Since March 9, 2023		Nil
DIN: 01204170		
Name: Krishan Dhawan	66	Indian Companies
Date of birth: February 21, 1957		1. The Antara Foundation
Designation: Independent Director		2. Ascent Hotels Private Limited
<i>Address:</i> A1/1601, The World Spa East, Sector – 30/41, Gurugram, Haryana 122 001, India		Foreign Companies Nil
Occupation: Retired		
Term: Five years with effect from March 9, 2023		
Period of directorship: Since March 9, 2023		
DIN: 00082729		
Name: Michael David Holland	59	Indian Companies
Date of birth: July 1, 1964		1. Nexus Select Mall Management Private Limited
Designation: Independent Director		
Address: 1 Pine Close, Maids Moreton, Buckingham,		Foreign Companies
Bucks, MK18 1HQ		Nil
Occupation: Service		
Term: Five years with effect from March 9, 2023		
Period of directorship: Since March 9, 2023		
<i>DIN:</i> 02845141		

(1) Nominated by Asiya Capital.

(2) Nominee Director for GTI.

(3) Re-appointed on August 27, 2019, pursuant to Regulation 17(1A) of the SEBI Listing Regulations.

Arrangement or understanding with major shareholders, customers, suppliers or others

Apart from, (i) Michael Peter Schulhof, nominated by GTI, in terms of the rights of GTI under the SHA, read with the Waiver Letter, and (ii) Ajish Abraham Jacob, nominated by Asiya Capital, in terms of the rights of Asiya Capital under the ACIC SSPA, none of our Directors have been appointed pursuant to any arrangement or understanding with our major Shareholders, customers, suppliers or others. For details of the SHA and the Waiver Letter and ACIC SSPA, see "*History and Certain Corporate Matters*" on page 225.

The following table sets out details regarding Blue Chandra and GTI as on the date of this Red Herring Prospectus:

Blue Chandra Pte. Ltd.	GTI Capital Alpha Pvt Ltd
Registered Office: 61 Robinson Road, #16-02, 61	Registered Office: Apex House, Bank Street, Twenty Eight,
Robinson, Singapore (068893)	Cybercity, Ebene – 72201, Republic of Mauritius
Ownership: Tadasana Holdings, LP (100% of share	Ownership: GTI Investments Alpha L.P. (69.60%) and GTI
capital)	Capital Holdings Private Limited (30.40%)
Directors: Sum Tze Sheng, Edward Vladislav Slapansky,	Directors: Jonathan Schulhof, Jihane Muhamodsaroar and
Joshua Edward Livingstone, and Anil S/O Ponnampalam	Fesal Shabeer Thorabally
	·

Brief profiles of our Directors

Ashish Jakhanwala is the Chairman, Managing Director and Chief Executive Officer of our Company. He has been a member of our Board since December 28, 2010. He holds a bachelor's degree in commerce from the University of Delhi, a diploma in hotel management and catering technology from the National Council for Hotel Management and Catering Technology, New Delhi and a post graduate diploma in management from International Management Institute, New Delhi. He was previously associated with InterGlobe Hotels Private Limited as a regional director-development and with Pannell Kerr Forster Consultants Pvt. Ltd. as a consultant. Ashish Jakhanwala was also awarded the Gold Bernache by Accor in 2009. He co-chaired the Tourism Committee of Federation of Indian Chambers of Commerce and Industry in 2018. He has experience in the field of hotel operations, design, consulting and investment.

Manav Thadani is a Non-Executive Director of our Company. He holds a bachelor's degree in science and a master's degree in arts each from New York University. Manav Thadani is an experienced consultant in the field of hospitality and is the founder and chairman of Hotelivate Private Limited. He was previously associated with HVS Licensing LLC.

Ajish Abraham Jacob is a Non- Executive Director of our Company. He holds a bachelor's degree in commerce from the Mahatma Gandhi University, Kerela, and is a Certified Public Accountant from the State of Delaware, USA. He has previously worked with Albazie & Co.(RSM) and Ernst & Young, prior to joining Asiya Capital Investments Company K.S.C.P. He has been associated with Asiya Capital Investments Company K.S.C.P. since 2013 and is currently the Assistant Vice President – Investments.

Michael Peter Schulhof is a Non-Executive Director of our Company. He holds a bachelor's degree in arts from Grinnell College, Iowa and a master's degree in science from Cornell University, New York. He also holds a degree of doctor of philosophy (physics) from Brandeis University, Massachusetts and was awarded an honorary degree of doctor of philosophy in physics from Grinnell College, Iowa. At present, Michael Peter Schulhof is the chairman of GTI Holdings LLC.

Krishan Dhawan is an Independent Director of our Company. He holds a bachelor's degree in economics from the University of Delhi, and a post graduate diploma in management from the Indian Institute of Management, Ahmedabad. He was previously associated with Bank of America as a senior vice president and manager of its Asia Banking Unit, Oracle India as a managing director, and Shakti Sustainable Energy Foundation as the chief executive officer. He joined the Chandrakanta Kesavan Center for Energy Policy and Climate Studies at the Indian Institute of Technology, Kanpur as a governing board member in 2021. Further, he is associated with Federation of Indian Chambers of Commerce and Industry as an advisor of the Environment, Social and Governance Task Force, and with the Arun Duggal Centre of Excellence for Research in Climate Change and Air Pollution at the Indian Institute of Technology, Delhi as a member of their Advisory Committee.

Michael David Holland is an Independent Director of our Company. He holds a bachelor's degree in Building Surveying from the Thames Polytechnic, a master's degree in Property Development (Project Management) from the South Bank University, London, and is a fellow of the Royal Institution of Chartered Surveyors. He has work experience in the commercial real estate sector in Asia. He has previously worked as the chief executive officer of Embassy Office Parks Management Services Private Limited and the chief executive officer of Assetz Property Management Services Private Limited. He set up the India business of JLL and served as the country manager and managing director of its India business from 1998 to 2002.

Aditya Jain is an Independent Director of our Company. He holds a bachelors' degree in mechanical engineering from Birla Institute of Technology, Ranchi University and masters' degree in business administration from Henley – The Management College, Brunel University. He is the chairman and editorial director of International Market Assessment India Private Limited, an economic and business research company, established in 1996.

Archana Capoor is an Independent Director of our Company. She holds a master's degree in business administration from the University of Allahabad. She has experience across various sectors, including tourism and finance, and has previously worked with the Tourism Finance Corporation of India as the chairman and managing director, the Indian Trust for Rural Heritage and Development as a member secretary and Jet Airways as a finance consultant.

Relationship between Directors, Key Managerial Personnel and Senior Management

None of our Directors are related to each other or to the Key Managerial Personnel or Senior Management of our Company.

Terms of Appointment of our Executive Director

Ashish Jakhanwala

Ashish Jakhanwala was appointed on our Board at the incorporation of our Company. He was appointed as the Managing Director and Chief Executive Officer with effect from February 16, 2011. He has been reappointed as the Managing Director and Chief Executive Officer for a period of five years with effect from August 22, 2019, pursuant to resolutions passed by our Board and shareholders on August 22, 2019 and August 27, 2019, respectively. Further, he was reappointed as the Managing Director and Chief Executive Officer of the Company for five years with effect from August 22, 2024 to August 21, 2029 on terms and conditions including remuneration, as approved by resolutions of the Board and Shareholders' on August 31, 2023 and September 1, 2023, respectively.

Pursuant to the board and shareholders' resolution dated March 9, 2023 and March 11, 2023 respectively, Ashish Jakhanwala is entitled to the following remuneration and perquisites with effect from January 1, 2023:

S. No	Particulars	Remuneration per annum (₹ million)
1.	Basic salary	14.01
2.	House rent allowance	7.00
3.	Flexible salary (subject to the following sub-limits)	Up to 14.01
	i. Special allowance	11.45
	ii. Children education allowance	0.00
	iii. Car hire charges	1.00
	iv. Fuel reimbursements	0.48
	v. Vehicle maintenance	0.36
	vi. Driver salary	0.65
	vii. Meal voucher	0.03
	viii. Telephone and broadband	0.04
4.	Employers' Provident Fund (above and above fixed salary)	1.68
5.	Variable pay	Up to 17.48
6.	Gratuity	As per law
7	Leave encashment	As per Company policy

In Fiscal 2023, he received aggregate compensation of ₹48.30 million (which included an annual variable pay of ₹3.80 million for Fiscal 2022, payable in Fiscal 2023). Further, for Fiscal 2023, ₹ 14.72 million accrued as variable pay is payable in Fiscal 2024.

Compensation paid to our Non-Executive Directors and our Independent Directors by our Company

Our Non-executive Directors and Independent Directors may be entitled to receive sitting fees, as determined by our Board from time to time, for attending meeting of our Board and committees thereof.

Our Non-Executive Directors, Ajish Abraham Jacob and Michael Peter Schulhof were not paid any remuneration in Fiscal 2023.

Our Independent Directors, Krishan Dhawan, Aditya Jain, Michael David Holland, Archana Capoor and our Nonexecutive Director Manav Thadani were paid sitting fees of ₹0.20 million, ₹0.10 million, ₹0.1

Pursuant to a resolution passed by our Board and Shareholders on March 9, 2023 and March 11, 2023, respectively, our Non-Executive Directors including our Independent Directors, are each entitled to receive a sitting fee of \gtrless 0.10 million for attending each meeting of our Board and the various committees of our Board.

Remuneration paid or payable from our Subsidiaries

None of our Directors has been paid any remuneration from our Subsidiaries, including any contingent or deferred compensation accrued for Fiscal 2023.

Bonus or profit-sharing plan for the Directors

Except for Ashish Jakhanwala, who is entitled to a variable pay as approved by our Board and Shareholders pursuant to a resolution dated March 9, 2023 and March 11, 2023 respectively, our Company does not have any bonus or profit sharing plan for our Directors. For details, see " – *Terms of Appointment of our Executive Director*" on page 251.

Shareholding of our Directors

Our Articles of Association do not require our Directors to hold any qualification shares.

Other than as disclosed under "*Capital Structure – Notes to Capital Structure – Shareholding of our Directors, Key Managerial Personnel and Senior Management in our Company*" on page 111, none of our Directors hold any Equity Shares or employee stock options as on the date of this Red Herring Prospectus.

Service contracts with Directors

Except in the case of Ashish Jakhanwala as disclosed below, there are no service contracts entered into by our Directors with the Company which provide for benefits upon termination of employment.

Pursuant to an agreement dated January 28, 2016, as amended and restated on September 11, 2019 and March 27, 2023 (the "Employment Contract"), Ashish Jakhanwala is entitled to a severance payment equalling 40 months of his monthly salary (at the time of termination of his employment with our Company), payable in 12 equal monthly instalments following the termination, subject to such termination being for the following reasons: (a) removal without cause by our Company, wherein 'cause' means (i) commission of any act of fraud relating to our Company or its business, (ii) misappropriation or embezzlement of funds or larceny or theft of property of our Company, (iii) wilful and persistent failure to perform duties to our Company (after written notice by the Board and consequent failure to follow directives), (iv) material breach of the SHA, or (v) engaging in certain events, including, any competitive business, using any non-publicly available information of our Company to solicit or encourage any third party to pursue any competing business or divert from our Company any rights, benefits or profits arising out of or in connection with the business of our Company, soliciting or endeavouring to entice away any investors or employees of our Company to leave the employment of our Company or hires any person who was an employee of the Company at any time during the twelve (12) months prior to such subsequent hire; (such events covered under (v), being "Triggering Employment Events"); or (b) voluntary resignation due to a 'good reason' by Ashish Jakhanwala, wherein 'good reason' means (i) a breach of the SHA by Blue Chandra, GTI, IFC or GSA that is materially adverse to Ashish Jakhanwala, (ii) a material decrease in Ashish Jakhanwala's remuneration or a material change/derogation in Ashish Jakhanwala's position of employment, with no relation to his performance metrics and without his written consent, or (iii) breach by our Company of the Employment Contract and the SHA, if proven and incapable of remedy. If his employment is terminated without cause or if he resigns due to good reason, subject to applicable law, all of Ashish Jakhanwala's unvested stock options would be deemed to be vested before the date of termination of his employment. Further, in case Ashish Jakhanwala is unable to receive any part of his compensation our Company has undertaken to compensate him by other means in that regard. Any severance payment made pursuant to the Employment Contract is required to be returned to our Company in the event that Ashish Jakhanwala engages in any Triggering Employment Events, subject to the terms of the Employment Contract, at any time up to the completion of the severance payment period.

Further, in the event that Ashish Jakhanwala's employment is terminated by our Company without 'cause' or he voluntarily resigns for 'good reason' or in the event of his death or permanent disability, Ashish Jakhanwala (or his estate) may, in his (its) sole discretion, require our Company to promptly arrange for the purchase of up to fifty percent (50%) (or one hundred percent (100%) in the event of Ashish Jakhanwala's death or disability) of Ashish Jakhanwala's shares at their then current fair market value determined in accordance with the Employment Contract, provided that: (a) notice of such request must be given by Ashish Jakhanwala (or his estate) within three months of such termination, and (b) our Company shall have the discretion to determine whether such shares shall be repurchased by our Company or purchased by the shareholders, as defined in the SHA, (other than IFC) on a

pro-rata basis based on the shareholding of each such shareholder in our Company, calculated on a fully-diluted basis as of the date of the notice.

Contingent and deferred compensation payable to Directors

There is no contingent or deferred compensation payable to our Directors, which does not form part of their remuneration.

Interest of Directors

All our Directors may be deemed to be interested to the extent of remuneration and reimbursement of expenses, if any, payable to them by our Company and Subsidiaries as applicable, as well as sitting fees, if any, payable to them for attending meetings of our Board or committees thereof. For further details, see "- Terms of Appointment of our Executive Director", "- Compensation paid to our Non-Executive Directors and our Independent Directors" above.

Our Directors may be interested to the extent of Equity Shares, if any, held by them or held by the entities in which they are associated as partners, or that may be subscribed by or allotted to the companies, firms, ventures, trusts in which they are interested as promoters, directors, partners, proprietors, members or trustees, pursuant to the Offer and any dividend and other distributions payable in respect of such Equity Shares. Additionally, our Directors may be interested to the extent of any employee stock options that may be granted to them under the ESOP Scheme. For further details regarding the shareholding of our Directors, see "*Capital Structure – Notes to Capital Structure – Shareholding of our Directors, Key Managerial Personnel and Senior Management in our Company*" on page 111.

Our Non-executive Directors, Michael Peter Schulhof and Ajish Abraham Jacob, nominated by GTI and Asiya Capital respectively, may be deemed to be interested to the extent of the shareholding, in our Company, of the entity nominating them.

Pursuant to the resolution passed by our Board on March 18, 2014 and our Shareholders on March 19, 2014, our Company extended a loan of \gtrless 20.55 million to Ashish Jakhanwala, our Managing Director and Chief Executive Officer by way of a loan agreement dated March 20, 2014 ("Loan Agreement"), to enable Ashish Jakhanwala to subscribe to certain compulsorily convertible preference shares of our Subsidiary, SAMHI Ahmedabad. In terms of the Loan Agreement, as amended on February 21, 2018, the loan was to be repaid by March 31, 2019, which was subsequently extended to March 31, 2024 pursuant to a resolution passed by our Board on February 27, 2019 and our Shareholders on April 22, 2019. The Loan Agreement was further amended on August 30, 2019, pursuant to which the entire principal amount was required to be repaid by Ashish Jakhanwala in a single instalment along with interest of 14.75% p.a. on or prior to March 31, 2021. Subsequently, the Loan Agreement was amended on April 13, 2021, pursuant to which the date for the repayment of the principal amount, together with any interest accrued thereon, was extended to March 31, 2024, or such other date as may be extended by our Company with the approval of our Board and in accordance with applicable law. As of June 30, 2023, the total outstanding loan amount, including the accrued interest, is \gtrless 48.61 million.

No sum has been paid or agreed to be paid to our Directors or to firms or companies in which they may be members, in cash or shares or otherwise by any person either to induce him/ her to become, or to qualify him/ her as, a Director, or otherwise for services rendered by him/ her or by such firm or company, in connection with the promotion or formation of our Company.

Interest in land and property

Our Directors are not interested in any property acquired or proposed to be acquired or leased or proposed to be leased by our Company.

Interest in promotion or formation of our Company

Except for Ashish Jakhanwala and Manav Thadani who are subscribers to our MoA, our Directors have no interest in the promotion or formation of our Company as on the date of this Red Herring Prospectus.

Business interest

Except as stated in the section titled "Financial Statements – Annexure VII – Note 42 – Related party disclosures" on page 379, our Directors do not have any other business interest in our Company.

Directorships of Directors in listed companies

None of our Directors are, or for the five years prior to the date of this Red Herring Prospectus, have been on the board of directors of any listed company whose shares have been/were suspended from being traded on any of the stock exchanges, during his/her tenure.

None of our Directors has been or is a director on the board of directors of any listed company which has been /was delisted from any stock exchange(s), during his/her tenure.

Changes in our Board during the last three years

The changes in our Board during the three years immediately preceding the date of this Red Herring Prospectus are set forth below.

Name of Director	Date of Change	Reasons
Ajish Abraham Jacob	August 10, 2023	Appointment as a non-executive director
Archana Capoor	March 9, 2023	Appointment as an independent director ⁽¹⁾
Aditya Jain	March 9, 2023	Appointment as an independent director ⁽¹⁾
Krishan Dhawan	March 9, 2023	Appointment as an independent director ⁽¹⁾
Michael Holland	March 9, 2023	Appointment as an independent director ⁽¹⁾
Joshua Edward Livingstone	March 3, 2023	Cessation as a non-executive director
Joshua Edward Livingstone	May 6, 2022	Appointment as a non-executive director ⁽²⁾
Brian Douglas Finerty	May 6, 2022	Cessation as a non-executive director
Arjun Sharma	August 22, 2021	Cessation as an independent director
Bonnie Susan Gottleib	August 22, 2021	Cessation as an independent director
Dilip Puri	August 22, 2021	Cessation as a non-executive director
Anita Ramachandran	December 5, 2020	Cessation as an independent director

⁽¹⁾Regularised as an independent director pursuant to a resolution passed by our Shareholders on March 11, 2023.

⁽²⁾Regularised as a non-independent director pursuant to a resolution passed by our Shareholders on December 22, 2022.

Borrowing Powers

Pursuant to our Articles of Association and applicable provisions of the Companies Act, 2013, our Board is entitled to borrow (excluding temporary loans obtained in the ordinary course of business) up to such amount that does not exceed, in the aggregate, the paid-up share capital, free reserves and securities premium of our Company.

Corporate Governance

As on the date of this Red Herring Prospectus, we have eight Directors on our Board, comprising one Executive Director, three Non-Executive Directors and four Independent Directors, including one woman Independent Director. The Chairman of our Board, Ashish Jakhanwala, is an Executive Director. Additionally, Krishan Dhawan, an Independent Director on our Board, has also been appointed as an independent director on the board of directors of our material Subsidiary, Ascent. Our Company is in compliance with the corporate governance norms prescribed under the SEBI Listing Regulations and the Companies Act, 2013 in relation to the composition of our Board and constitution of committees thereof.

Our Company undertakes to take all necessary steps to continue to comply with all the applicable requirements of SEBI Listing Regulations and the Companies Act, 2013.

Board committees

Our Company has constituted the following committees of the Board in terms of the SEBI Listing Regulations and the Companies Act 2013:

- (a) Audit Committee;
- (b) Nomination and Remuneration Committee;

- (c) Stakeholders' Relationship Committee;
- (d) Corporate Social Responsibility Committee; and
- (e) Risk Management Committee.

Audit Committee

The Audit Committee was last reconstituted pursuant to the meeting of the Board held on March 9, 2023. The Audit Committee is in compliance with Section 177 of the Companies Act 2013 and Regulation 18 of the SEBI Listing Regulations. The Audit Committee currently consists of:

- (a) Aditya Jain (*Chairperson*);
- (b) Krishan Dhawan; and
- (c) Michael Peter Schulhof.

The Company Secretary shall act as the secretary to the Audit Committee.

Scope and terms of reference: The terms of reference of the Audit Committee shall include the following:

The Audit Committee shall have powers, including the following:

- (1) to investigate any activity within its terms of reference;
- (2) to seek information from any employee;
- (3) to obtain outside legal or other professional advice;
- (4) to secure attendance of outsiders with relevant expertise, if it considers necessary; and
- (5) such powers as may be prescribed under the Companies Act and SEBI Listing Regulations.

The role of the Audit Committee shall include the following:

- (a) Oversight of financial reporting process and the disclosure of financial information relating to the Company to ensure that the financial statements are correct, sufficient and credible.
- (b) Recommendation for appointment, re-appointment, replacement, remuneration and terms of appointment of auditors of the Company and the fixation of the audit fee.
- (c) Approval of payment to statutory auditors for any other services rendered by the statutory auditors.
- (d) Reviewing, with the management, the annual financial statements and auditor's report thereon before submission to the Board for approval, with particular reference to:
 - Matters required to be included in the director's responsibility statement to be included in the Board's report in terms of clause (c) of sub-section 3 of Section 134 of the Companies Act 2013;
 - Changes, if any, in accounting policies and practices and reasons for the same;
 - Major accounting entries involving estimates based on the exercise of judgment by management;
 - Significant adjustments made in the financial statements arising out of audit findings;
 - Compliance with listing and other legal requirements relating to financial statements;
 - Disclosure of any related party transactions; and
 - Modified opinion(s) in the draft audit report.
- (e) Reviewing, with the management, the quarterly, half-yearly and annual financial statements before submission to the Board for approval.
- (f) Reviewing, with the management, the statement of uses / application of funds raised through an issue (public issue, rights issue, preferential issue, etc.), the statement of funds utilized for purposes other than those stated

in the issue document / prospectus / notice and the report submitted by the monitoring agency monitoring the utilisation of proceeds of a public issue or rights issue or preferential issue, and making appropriate recommendations to the Board to take up steps in this matter.

- (g) Reviewing and monitoring the auditor's independence and performance, and effectiveness of audit process.
- (h) Approval of any subsequent modification of transactions of the Company with related parties and omnibus approval for related party transactions proposed to be entered into by the Company, subject to the conditions as may be prescribed;

Explanation: The term "related party transactions" shall have the same meaning as provided in Regulation 2(1)(zc) of the SEBI Listing Regulations and/or the applicable Accounting Standards and/or the Companies Act 2013.

- (i) Scrutiny of inter-corporate loans and investments.
- (j) Valuation of undertakings or assets of the Company, wherever it is necessary.
- (k) Evaluation of internal financial controls and risk management systems.
- (l) Reviewing, with the management, performance of statutory and internal auditors, adequacy of the internal control systems.
- (m) Reviewing the adequacy of internal audit function, if any, including the structure of the internal audit department, staffing and seniority of the official heading the department, reporting structure coverage and frequency of internal audit.
- (n) Discussion with internal auditors of any significant findings and follow up there on.
- (o) Reviewing the findings of any internal investigations by the internal auditors into matters where there is suspected fraud or irregularity or a failure of internal control systems of a material nature and reporting the matter to the Board.
- (p) Discussion with statutory auditors before the audit commences, about the nature and scope of audit as well as post-audit discussion to ascertain any area of concern.
- (q) Looking into the reasons for substantial defaults in the payment to depositors, debenture holders, shareholders (in case of non-payment of declared dividends) and creditors.
- (r) Recommending to the Board the appointment and removal of the external auditor, fixation of audit fees and approval for payment for any other services.
- (s) Reviewing the functioning of the whistle blower mechanism.
- (t) Overseeing the vigil mechanism established by the Company, with the chairman of the Audit Committee directly hearing grievances of victimization of employees and directors, who used vigil mechanism to report genuine concerns in appropriate and exceptional cases.
- (u) Approval of appointment of chief financial officer (i.e., the whole-time finance Director or any other person heading the finance function or discharging that function) after assessing the qualifications, experience and background, etc. of the candidate.
- (v) Reviewing the utilization of loans and/or advances from/investment by the holding company in the subsidiary exceeding ₹ 1,000,000,000 or 10% of the asset size of the subsidiary, whichever is lower including existing loans/ advances/ investments existing as on the date of coming into force of this provision.
- (w) Considering and commenting on rationale, cost-benefits and impact of schemes involving merger, demerger, amalgamation etc., on the listed entity and its shareholders.
- (x) Approving the key performance indicators for disclosure in the offer documents.
- (y) Carrying out any other functions required to be carried out by the Audit Committee as may be decided by the Board and/or as provided under the Companies Act, 2013, or as contained in the SEBI Listing Regulations or

any other applicable law, as and when amended from time to time.

Additionally, the Audit Committee shall mandatorily review the following information:

- (a) management discussion and analysis of financial condition and results of operations;
- (b) statement of significant related party transactions (as defined by the Audit Committee), submitted by management;
- (c) management letters / letters of internal control weaknesses issued by the statutory auditors;
- (d) internal audit reports relating to internal control weaknesses;
- (e) the appointment, removal and terms of remuneration of the chief internal auditor; and
- (f) statement of deviations in terms of the SEBI Listing Regulations:
 - quarterly statement of deviation(s) including report of monitoring agency, if applicable, submitted to stock exchange(s); and
 - annual statement of funds utilized for purposes other than those stated in the offer document/ prospectus/ notice.

Nomination and Remuneration Committee

The Nomination and Remuneration Committee was last re-constituted by a resolution of our Board dated March 9, 2023. The Nomination and Remuneration Committee is in compliance with Section 178 of the Companies Act 2013 and Regulation 19 of the SEBI Listing Regulations. The Nomination and Remuneration Committee currently consists of:

- (a) Michael David Holland (*Chairperson*);
- (b) Aditya Jain; and
- (c) Michael Peter Schulhof.

Scope and terms of reference: The terms of reference of the Nomination and Remuneration Committee shall include the following:

- (a) Formulation of the criteria for determining qualifications, positive attributes and independence of a director and recommend to the Board a policy relating to the remuneration of the directors, key managerial personnel and other employees.
- (b) Formulation of criteria for evaluation of performance of independent directors and the Board.
- (c) Devising a policy on Board *diversity*.
- (d) Framing suitable policies, procedures and systems to ensure that there is no violation of securities laws, as amended from time to time
- (e) Identifying persons who are qualified to become directors and who may be appointed in senior management in accordance with the criteria laid down, and recommend to the Board their appointment and removal and carrying out evaluation of every director's performance (including independent director).
- (f) Whether to extend or continue the term of appointment of the independent director, on the basis of the report of performance evaluation of independent directors.
- (g) Recommend to the Board, all remuneration, in whatever form, payable to senior management.
- (h) Carrying out any other activities as may be delegated by the Board and functions required to be carried out by the Nomination and Remuneration Committee as contained in the SEBI Listing Regulations or any other applicable law, as and when amended from time to time.

The Nomination and Remuneration Committee, while formulating the Remuneration Policy, should ensure that:

- (a) the level and composition of remuneration be reasonable and sufficient to attract, retain and motivate directors of the quality required to run the Company successfully;
- (b) relationship of remuneration to performance is clear and meets appropriate performance benchmarks; and
- (c) remuneration to directors, key managerial personnel and senior management involves a balance between fixed and incentive pay reflecting short and long term performance objectives appropriate to the working of the Company and its goals.

In addition, the Nomination and Remuneration Committee has also been empowered to perform such functions as are required to be performed by the compensation committee/Nomination and Remuneration Committee under the SEBI (Share Based Employee Benefits and Sweat Equity) Regulations, 2021, including the following:

- (a) administering the employee stock option plans of the Company as instituted from time to time, including the ESOP schemes;
- (b) determining the eligibility of employees to participate under the employee stock option plans;
- (c) granting options to eligible employees and determining the date of grant under the employee stock option plans;
- (d) determining the number of options to be granted to an employee under the employee stock option plans;
- (e) determining the exercise price under the employee stock option plans; and
- (f) construing and interpreting the employee stock option plans and any agreements defining the rights and obligations of the Company and eligible employees under the employee stock option plans, and prescribing, amending and/or rescinding rules and regulations relating to the administration of the employee stock option plans.

Stakeholders' Relationship Committee

The Stakeholders' Relationship Committee was last re-constituted by a resolution of our Board dated March 9, 2023. The Stakeholders' Relationship Committee is in compliance with Section 178 of the Companies Act 2013 and Regulation 20 of the SEBI Listing Regulations. The Stakeholders' Relationship Committee currently consists of:

- (a) Michael Peter Schulhof (*Chairperson*);
- (b) Michael David Holland; and
- (c) Aditya Jain.

Scope and terms of reference: The terms of reference of the Stakeholders' Relationship Committee shall include the following:

- (i) Considering and looking into various aspects of interest of shareholders, debenture holders and other security holders.
- (ii) Redressal of grievances of the security holders of the Company, including complaints in respect of allotment of Equity Shares, transfer/ transmission of Equity Shares, non-receipt of share certificates, declared dividends, annual reports, balance sheets of the Company, general meetings, etc.
- (iii) Giving effect to allotment of Equity Shares, approval of transfer or transmission of Equity Shares, debentures or any other securities.
- (iv) Issue of duplicate certificates and new certificates on split/consolidation/renewal, etc.

- (v) Reviewing measures taken for effective exercise of voting rights by shareholders.
- (vi) Reviewing adherence to the service standards adopted by the Company in respect of various services being rendered by the registrar and share transfer agent.
- (vii) Reviewing the various measures and initiatives undertaken by the Company for reducing the quantum of unclaimed dividends and ensuring timely receipt of dividend warrants/annual reports/statutory notices by the shareholders of the Company.
- (viii) Carrying out any other functions required to be carried out by the Stakeholders' Relationship Committee as contained in the SEBI Listing Regulations or any other applicable law, as and when amended from time to time.

Corporate Social Responsibility Committee

Our Corporate Social Responsibility Committee was last reconstituted by a resolution of our Board dated March 9, 2023. The Corporate Social Responsibility Committee is in compliance with Section 135 of the Companies Act 2013. The Corporate Social Responsibility Committee currently consists of:

- (a) Krishan Dhawan (*Chairperson*);
- (b) Archana Capoor; and
- (c) Michael Peter Schulhof.

The Corporate Social Responsibility Committee is authorized to perform the following functions:

- (a) Formulate and recommend to the Board, a Corporate Social Responsibility Policy which shall indicate the activities to be undertaken by the Company as specified in Schedule VII of the Companies Act 2013.
- (b) Review and recommend the amount of expenditure to be incurred on the activities referred to in clause (a).
- (c) Monitor the corporate social responsibility policy of the Company and its implementation from time to time.
- (d) Any other matter as the Corporate Social Responsibility Committee may deem appropriate after approval of the Board or as may be directed by the Board and/or as may be required under applicable law, as and when amended from time to time.

Risk Management Committee

Our Risk Management Committee was last re-constituted by a resolution of the Board dated March 9, 2023. The Risk Management Committee is in compliance with Regulation 21 of the SEBI Listing Regulations. The Risk Management Committee currently consists of:

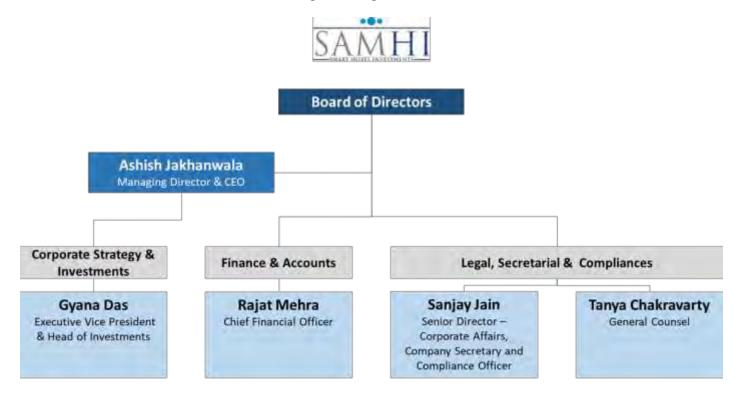
- (a) Archana Capoor (*Chairperson*);
- (b) Michael David Holland; and
- (c) Manav Thadani.

Scope and terms of reference: The terms of reference of the Risk Management Committee shall include the following:

i. Formulation of a detailed risk management policy which shall include: (a) a framework for identification of internal and external risks specifically faced by the listed entity, in particular including financial, operational, sectoral, sustainability (particularly, ESG related risks), information, cyber security risks or any other risk as may be determined by the Risk Management Committee; (b) measures for risk mitigation including systems and processes for internal control of identified risks; and (c) business continuity plan;

- ii. Ensure that appropriate methodology, processes and systems are in place to monitor and evaluate risks associated with the business of the Company;
- iii. Monitor and oversee implementation of the risk management policy, including evaluating the adequacy of risk management systems;
- iv. Periodically review the risk management policy, at least once in two years, including by considering the changing industry dynamics and evolving complexity, and recommend for any amendment or modification thereof, as necessary;
- v. Keep the Board of directors of the Company informed about the nature and content of its discussions, recommendations and actions to be taken; and
- vi. Review the appointment, removal and terms of remuneration of the chief risk officer (if any).
- vii. To implement and monitor policies and/or processes for ensuring cyber security;
- viii. Any other similar or other functions as may be laid down by Board from time to time and/or as may be required under applicable law, as and when amended from time to time, including the SEBI Listing Regulations.

Management Organisation Chart



Key Managerial Personnel and Senior Management

Key Managerial Personnel

In addition to Ashish Jakhanwala, our Managing Director and Chief Executive Officer, whose details are provided in "- *Brief Profiles of our Directors*" on page 250, the details of our other Key Managerial Personnel as on the date of this Red Herring Prospectus are set forth below.

Rajat Mehra, aged 50 years, is our Chief Financial Officer. He is an associate of the Institute of Chartered Accountants of India. He holds a bachelor's degree in commerce (honours) from the Sri Guru Teg Bahadur Khalsa College, University of Delhi and a diploma in management from the Indira Gandhi National Open University, New Delhi. He joined our Company on December 11, 2012. Previously, he was associated with Religare Corporate Services Limited as an executive vice president–finance change management. In Fiscal 2023, he received aggregate compensation of ₹19.38 million (which included an annual variable pay of ₹1.61 million for Fiscal 2022, payable in Fiscal 2023). Further, for Fiscal 2023, ₹ 4.41 million accrued as annual variable pay is payable in Fiscal 2024.

Sanjay Jain, aged 53 years, is our Senior Director – Corporate Affairs, Company Secretary and Compliance Officer. He is a member of the Institute of Company Secretaries of India and a member of the Institute of Cost and Works Accountants of India. He holds a bachelor's degree in commerce (honours) from the University of Delhi. He joined our Company on July 1, 2011. Previously, he was associated with Consortium Finance Limited, DLF Universal Limited, AAPC India Hotel Management Private Limited, Beekman Helix India Consulting Private Limited. In Fiscal 2023, he received aggregate compensation of ₹9.28 million (which included an annual variable pay of ₹1.89 million for Fiscal 2022, payable in Fiscal 2023). Further, for Fiscal 2023, ₹ 1.96 million accrued as annual variable pay is payable in Fiscal 2024.

Senior Management

In addition to our Chief Financial Officer, Rajat Mehra and our Senior Director – Corporate Affairs, Company Secretary and Compliance Officer, Sanjay Jain who are also Key Managerial Personnel of our Company and whose details are provided in "– *Key Managerial Personnel*" above, the details of our Senior Management as on the date of this Red Herring Prospectus are set forth below:

Gyana Das, aged 43 years, is our Executive Vice President and Head of Investments. He holds a bachelor's degree in architecture from Visvesvaraya National Institute of Technology, Nagpur and a master's degree in city planning from the Indian Institute of Technology, Kharagpur. He joined our Company on February 8, 2011. Previously, he was associated with InterGlobe Hotels Private Limited. In Fiscal 2023, he received aggregate compensation of ₹19.80 million (which included an annual variable pay of ₹1.77 million for Fiscal 2022, payable in Fiscal 2023). Further for Fiscal 2023, out of the total of ₹4.47 million variable pay, nil was paid in Fiscal 2024.

Tanya Chakravarty, aged 38 years, is our General Counsel. She holds a bachelor's degree in law from Army Institute of Law, Mohali, a constituent of Punjabi University, Patiala. She joined our Company on May 2, 2017. Previously, she was associated with Phoenix Legal, Vaish Associates Advocates and Unitech Limited. In Fiscal 2023, she received aggregate compensation of ₹13.15 million (which included an annual variable pay of ₹1.70 million for Fiscal 2022, payable in Fiscal 2023). Further for Fiscal 2023, out of the total of ₹3.00 million variable pay, nil was paid in Fiscal 2024.

Status of Key Managerial Personnel and Senior Management

All our Key Managerial Personnel and Senior Management are permanent employees of our Company.

Relationship among Key Managerial Personnel and Senior Management

None of our Key Managerial Personnel or Senior Management are related to each another.

Bonus or profit sharing plan for the Key Managerial Personnel and Senior Management

There is no profit sharing plan for the Key Managerial Personnel and Senior Management. Our Company makes annual variable payments to the Key Managerial Personnel and Senior Management, as part of the variable pay component of their remuneration, in accordance with their terms of appointment.

Shareholding of Key Managerial Personnel and Senior Management

Other than as provided under "*Capital Structure – Notes to Capital Structure – Shareholding of our Directors, Key Managerial Personnel and Senior Management*", none of our Key Managerial Personnel and Senior Management hold Equity Shares as on the date of this Red Herring Prospectus.

Service Contracts with Key Managerial Personnel and Senior Management

Our Key Managerial Personnel and Senior Management are governed by the terms of their appointment letters/employment contracts and have not entered into any other service contracts with our Company. Except our Managing Director and Chief Executive Officer, Ashish Jakhanwala, no officer of our Company is entitled to any benefit upon termination of employment or superannuation, other than statutory benefits. For details in relation to Ashish Jakhanwala's benefits on termination of employment, see "– *Service contracts with Directors*" on page 252.

Contingent and deferred compensation payable to Key Managerial Personnel and Senior Management

There is no contingent or deferred compensation payable to our Key Managerial Personnel and Senior Management, which does not form part of their remuneration.

Interest of Key Managerial Personnel and Senior Management

Other than to the extent of the remuneration, benefits, reimbursement of expenses incurred in the ordinary course of business, our Key Managerial Personnel and Senior Management may be interested to the extent of employee stock options that have been or may be granted to them from time to time under the ESOP Scheme. For details of our Company's ESOP Scheme, see "*Capital Structure – Notes to Capital Structure – Employee Stock Option Schemes*" on page 112. Additionally, certain of our Key Managerial Personnel and members of our Senior Management, Rajat Mehra and Tanya Chakravarty, are on the board of directors of certain of our Subsidiaries.

Pursuant to a bonus advance agreement dated November 11, 2019, our Company extended an interest free loan of \gtrless 2.50 million to Rajat Mehra, our Chief Financial Officer, which was repayable by March 31, 2021, by way of set-off against the amount of bonus due from our Company to him, and, if the same was insufficient, adjusted against any other amount due from our Company to him, in accordance with the terms of such agreement. Further, in the event that he fails to pay the outstanding loan amount prior to the expiry of the term of the agreement, our Company would have the right to adjust such amounts from any amounts that may be due and payable to him from our Company, including set-offs from his salary amounts. The date of repayment of the loan was subsequently extended to March 31, 2025, by virtue of a loan extension agreement dated April 5, 2021 that was effective from March 31, 2021. The loan extension agreement dated April 5, 2021 further provides that the loan amount would be set off against the bonus amount accruing to Rajat Mehra for Fiscal 2024, and, in case the same is not sufficient, against any amounts that may be payable by our Company to him on or prior to the expiry of the term of the agreement. As of June 30, 2023, the total outstanding loan amount from Rajat Mehra to our Company is \gtrless 2.50 million.

Pursuant to two incentive advance agreements, each dated March 8, 2022 and effective from February 25, 2022, our Company extended (i) a long-term loan of ₹ 11.00 million at an interest rate of 6.90% p.a. (subject to revisions in the interest rate by our Company at its sole discretion, at any point), and (ii) a short-term interest free loan of ₹ 4.00 million, to Gyana Das, our Executive Vice President and Head of Investments, to be set-off against any bonus or other incentives, including employee stock options, that may be payable by our Company to him, and, if the same is insufficient, or in the event of non-release of such amount, adjusted against any other amount due from our Company to him, in accordance with the terms of such agreement. The short-term loan was repayable by October 1, 2022, but was subsequently extended to March 31, 2025 by agreement dated February 17, 2023 effective from October 1, 2022, while the long-term loan is repayable by April 30, 2025, or such further period as may be extended by our Company. As of June 30, 2023, the total outstanding loan amount, including accrued interest, as applicable, from Gyana Das to our Company is ₹16.02 million.

Except for the loan extended to Ashish Jakhanwala, Managing Director and Chief Executive Officer, details of which are provided in "-*Interest of Directors*" on page 253, and the loans extended to Rajat Mehra, our Chief Financial Officer, and Gyana Das, our Executive Vice President and Head of Investments, details of which are

provided above, no loans have been availed by our Key Managerial Personnel or Senior Management from our Company that are outstanding as on the date of this Red Herring Prospectus.

Arrangements and understanding with major shareholders, customers, suppliers or others

None of our Key Managerial Personnel and Senior Management have been selected pursuant to any arrangement or understanding with our major Shareholders, customers, suppliers or any other person.

Changes in Key Managerial Personnel and Senior Management during the last three years

The changes in our Key Managerial Personnel and Senior Management during the three years immediately preceding the date of this Red Herring Prospectus are set forth below.

Name	Date	Reason
Vinay Gupta	July 31, 2021	Resigned as vice president – asset management
Gaurav Sharma	December 22, 2022	Resigned as vice president – investments

Employee stock option and stock purchase schemes

For details of the ESOP Scheme implemented by our Company, see "*Capital Structure – Notes to Capital Structure – Employee Stock Option Scheme*" on page 112.

Payment or Benefit to Key Managerial Personnel and Senior Management of our Company

Except for the loans extended to Ashish Jakhanwala, Managing Director and Chief Executive Officer, Rajat Mehra, our Chief Financial Officer, and Gyana Das, our Executive Vice President and Head of Investments, the details of which are provided in " – *Interest of Directors*" and " – *Interest of Key Managerial Personnel and Senior Management*" on pages 253 and 263, respectively, no amount or benefit has been paid or given to any officer of our Company within the two years preceding the date of filing of this Red Herring Prospectus or is intended to be paid or given, other than in the ordinary course of their employment.

OUR PRINCIPAL SHAREHOLDERS

Our Company does not have an identifiable promoter in terms of SEBI ICDR Regulations and the Companies Act 2013. Consequently, there are no members forming part of the 'promoter group' in terms of the SEBI ICDR Regulations.

Principal Shareholders

1. Shareholders who control 15% or more of the voting rights in our Company

As on date of this Red Herring Prospectus, except for Blue Chandra, Asiya Capital (*i.e.*, collectively ACIC Mauritius 1 and ACIC Mauritius 2) and GSA, no shareholder controls 15% or more of the voting rights in our Company. For further details, see "*Capital Structure – Notes to Capital Structure – Details of shareholding of the major Shareholders of our Company*" and", "*History and Certain Corporate Matters – Shareholders' agreements*" and "*History and Certain Corporate Matters – Key terms of other subsisting material agreements*" on pages 111 and 230 and 245, respectively.

2. Persons who have the right to appoint director(s) on our Board

Pursuant to the terms of the SHA, read with the Waiver Letter, each of (i) Blue Chandra, (ii) GSA, (iii) GTI, and (iv) Ashish Jakhanwala and Manav Thadani collectively, have the right to appoint one nonexecutive, non-independent director on the Board, at their discretion. In terms of the SHA, read with the Waiver Letter, Blue Chandra and GSA has agreed to not exercise their respective rights to appoint a nonexecutive, non-independent director on the Board. Further, each of GTI, Blue Chandra and GSA have the right to appoint one non-voting observer on (i) the Board, and (ii) each committee of the Board, and such non-voting observers have the right to attend all meetings of the Board and the relevant committees, respectively, and are entitled to receive all notices and correspondences issued to the members of the Board or the relevant committee of the Board, as the case may be. These rights will stand automatically terminated, with the termination of the SHA, upon commencement of listing and trading of our Company's Equity Shares on the Stock Exchanges.

DIVIDEND POLICY

The declaration and payment of dividends on the Equity Shares will be recommended by our Board and approved by our Shareholders, at their discretion, subject to the provisions of our Articles of Association, the Companies Act and the dividend distribution policy of our Company adopted by our Board at a meeting dated March 27, 2023 (the "**Dividend Distribution Policy**").

The dividend to be paid, if any, will depend on a number of factors such as:

1. Financial Parameters and Internal Factors

- (a) operating cash flow of our Company;
- (b) profit after tax during the year and earnings per share;
- (c) working capital requirements;
- (d) capital expenditure requirement;
- (e) business expansion and growth;
- (f) likelihood of crystallization of contingent liabilities, if any;
- (g) additional investment in Subsidiaries and any associates of our Company;
- (h) upgradation of technology and physical infrastructure;
- (i) debt levels and cost of borrowings; and
- (j) past dividend pay-out ratio/trends.

2. External Factors

- (a) industry outlook and economic environment;
- (b) capital markets;
- (c) global conditions;
- (d) statutory provisions and guidelines; and
- (e) dividend pay-out ratio of competitors.

Our ability to pay dividends may be impacted by restrictive covenants under the loan or financing arrangements which our Company and Subsidiaries are currently availing of or may enter into to finance our fund requirements for our business activities. For details, see "*Financial Indebtedness*" on page 463.

Our Company has not made profits and has not declared any dividends in the last three Fiscals and the period from April 1, 2023 until the date of this Red Herring Prospectus. We may retain all our future earnings, if any, for use in the operations and expansion of our business. As a result, we may not declare dividends in the foreseeable future. Any future determination as to the declaration and payment of dividends will be at the discretion of our Board and will depend on factors that our Board deems relevant, as set out above.

SECTION V – FINANCIAL INFORMATION

FINANCIAL STATEMENTS

[The rest of this page has been intentionally left blank]



Building No. 10, 12th Floor, Tower-C, DLF Cyber City, Phase-II, Gurugram – 122 002, India Telephone: Fax: +91 124 719 1000 +91 124 235 8613

INDEPENDENT AUDITOR'S EXAMINATION REPORT ON RESTATED CONSOLIDATED FINANCIAL INFORMATION

The Board of Directors SAMHI Hotels Limited 14th Floor, Tower C, DLF Building No. 10, DLF Cyber City, Phase II, Gurugram, Haryana – 122002

Dear Sirs,

- 1. We, B S R & Co. LLP, Chartered Accountants ("we" or "us" or "B S R"), have examined the attached Restated Consolidated Financial Information of SAMHI Hotels Limited (the "Company" or the "Holding Company" or the "Issuer") and its subsidiaries (the Company and its subsidiaries together referred to as the "Group"), comprising the Restated Consolidated Balance Sheet as at 31 March 2023, 31 March 2022 and 31 March 2021, the Restated Consolidated Statement of Profit and Loss (including other comprehensive income), the Restated Consolidated Statement of Changes in Equity, the Restated Consolidated Statement of Cash Flows for the years ended 31 March 2023, 31 March 2022 and 31 March 2021, the Statement of adjustments to restated consolidated financial information and the Notes to the restated consolidated financial information (collectively, the "Restated Consolidated Financial Information"), as approved by the Board of Directors of the Company at their meeting held on 31 August 2023 for the purpose of inclusion in the Red Herring Prospectus ("RHP") prepared by the Company in connection with its proposed Initial Public Offer of equity shares ("IPO") prepared in terms of the requirements of:
 - a) Section 26 of Part I of Chapter III of the Companies Act, 2013 (the "Act");
 - b) The Securities and Exchange Board of India (Issue of Capital and Disclosure Requirements) Regulations, 2018, as amended ("ICDR Regulations"); and
 - c) The Guidance Note on Reports in Company Prospectuses (Revised 2019) issued by the Institute of Chartered Accountants of India ("ICAI"), as amended from time to time (the "Guidance Note").
- 2. The Company's Board of Directors is responsible for the preparation of the Restated Consolidated Financial Information for the purpose of inclusion in the RHP to be filed with Securities and Exchange Board of India ("SEBI"), the stock exchanges where the equity shares of the Company are proposed to be listed ("Stock Exchanges") and the Registrar of Companies, National Capital Territory of Delhi and Haryana, situated at New Delhi ("ROC") in connection with the proposed IPO. The Restated Consolidated Financial Information have been prepared by the management of the Company on the basis of preparation stated in Note 1.2 of Annexure V to the Restated Consolidated Financial Information.

The respective Board of Directors of the companies included in the Group are responsible for designing, implementing and maintaining adequate internal control relevant to the preparation and presentation of the

BSR&Co.LLP

Restated Consolidated Financial Information. The respective Board of Directors are also responsible for identifying and ensuring that the Group complies with the Act, ICDR Regulations and the Guidance Note.

- 3. We have examined such Restated Consolidated Financial Information taking into consideration:
 - a) The terms of reference and terms of our engagement agreed upon with you in accordance with our engagement letter dated 09 August 2023 in connection with the proposed IPO of equity shares of the Company;
 - b) The Guidance Note. The Guidance Note also requires that we comply with the ethical requirements of the Code of Ethics issued by the ICAI;
 - c) Concepts of test checks and materiality to obtain reasonable assurance based on verification of evidence supporting the Restated Consolidated Financial Information; and
 - d) The requirements of Section 26 of the Act and the ICDR Regulations.

Our work was performed solely to assist you in meeting your responsibilities in relation to your compliance with the Act, the ICDR Regulations and the Guidance Note in connection with the proposed IPO.

- 4. These Restated Consolidated Financial Information have been compiled by the management:
 - a) As at and for the years ended 31 March 2023, 31 March 2022 and 31 March 2021: From the audited consolidated financial statements of the Group as at and for the years ended 31 March 2023, 31 March 2022 and 31 March 2021 prepared in accordance with the Indian Accounting Standards (referred to as "Ind AS") as prescribed under Section 133 of the Act read with Companies (Indian Accounting Standards) Rules, 2015, as amended and other accounting principles generally accepted in India (the "consolidated financial statements"), which have been approved by the Board of Directors of the Company at their meetings held on 17 August 2023, 29 November 2022 and 14 February 2022 respectively.
- 5. For the purpose of our examination, we have relied on auditor's reports issued by us dated 17 August 2023, 29 November 2022 and 14 February 2022 respectively on the consolidated financial statements as at and for the years ended 31 March 2023, 31 March 2022 and 31 March 2021 respectively as referred in Paragraph 4 above.
- 6. Our audit reports on the consolidated financial statements issued by us included the following audit qualifications, material uncertainty related to going concern ("MUGC") paragraph and emphasis of matter ("EOM") paragraphs on the consolidated financial statements as at and for the years ended 31 March 2023, 31 March 2022 and 31 March 2021, as applicable (described in Annexure VI to the Restated Consolidated Financial Information):
 - (i) our audit of the consolidated financial statements as of and for the year ended 31 March 2023 which includes reference to:
 - (a) Emphasis of matter paragraph which indicates that the comparative information presented as at 1 April 2021 and as at and for the year ended 31 March 2022 has been restated to correct the prior period error pertaining to measurement of Optionally Convertible Redeemable Debentures,
 - (b) Audit qualification relating to maintenance of proper books of account which explains that the back-up of certain softwares / applications which form part of the 'books of account and other relevant books and papers in electronic mode' has not been kept on the servers physically located in India. Further, in respect of certain softwares / applications, we were unable to comment on whether the back-up of the books of account and other relevant books and papers in electronic mode has been kept on servers physically located in India on a daily basis due to lack of availability of sufficient information/ evidence, and
 - (c) Audit qualifications (with respect to the internal financial controls with reference to consolidated financial statements) on the following material weaknesses identified as at 31 March 2023:

- The Group's internal financial controls with reference to financial statements in respect of General Information Technology Controls (GITCs) and automated Information Technology Application Controls over the Group's Opera and Oasis application software were not operating effectively as at 31 March 2023;
- II. The Holding Company's internal financial controls with reference to financial statements in respect of reconciliation of amounts paid by the customers through credit card with receipts recorded in the books of account were not operating effectively as at 31 March 2023; and
- III. Ascent Hotels Private Limited (Subsidiary Company) did not have an appropriate internal control system with regard to measurement of a financial instrument in accordance with Ind AS which has resulted in the restatement of the corresponding figures relating to the year ended 31 March 2022 and as at 1 April 2021 in the consolidated financial statements for the year ended 31 March 2023.
- (ii) our audit of the consolidated financial statements as of and for the year ended 31 March 2022 which includes reference to:
 - (a) Emphasis of matter paragraph related to management's assessment of going concern assumption,
 - (b) Emphasis of matter paragraph which indicates that the comparative information presented as at 1 April 2020 and as at and for the year ended 31 March 2021 has been restated to correct the accounting pertaining to subsequent measurement of Fully Compulsory Convertible Debentures, and
 - (c) Audit qualification (with respect to the internal financial controls with reference to consolidated financial statements) on material weakness identified in relation to appropriateness of internal control system with regard to subsequent measurement of Fully Compulsory Convertible Debentures in accordance with Ind AS 109.
- (iii) our audit of the consolidated financial statements as of and for the year ended 31 March 2021 which includes reference to:
 - (a) Material uncertainty related to going concern ("MUGC") paragraph that explains the events or conditions which indicate that a material uncertainty exists that may cast a significant doubt on the Group's ability to continue as a going concern.

and our audit reports for the years ended 31 March 2023, 31 March 2022 and 31 March 2021 also includes reference to qualifications in the Companies (Auditor's Report) Order, 2020 / Companies (Auditor's Report) Order, 2016, as applicable, described in Annexure VI to the Restated Consolidated Financial Information.

- 7. Based on our examination and according to the information and explanations given to us, we report that the Restated Consolidated Financial Information:
 - a) has been prepared after incorporating adjustments for the changes in accounting policies, material errors and regrouping / reclassifications retrospectively in the financial years ended 31 March 2022 and 31 March 2021 to reflect the same accounting treatment as per the accounting policies and grouping / classifications followed as at and for year ended 31 March 2023;
 - b) does not contain any qualifications requiring adjustments, except for the matters as mentioned in paragraphs 6(i)(a) and 6(ii)(b) above. The adjustments required for matters specified in paragraphs 6(i)(a) and 6(ii)(b) above have been given effect in the Restated Consolidated Financial Information. Moreover, those qualifications in the Companies (Auditor's Report) Order, 2016 and Companies (Auditor's Report) Order, 2020 issued by the Central Government of India in terms of sub section (11) of Section 143 of the Act and matters as mentioned in paragraphs 6(i)(b), 6(i)(c), 6(ii)(a), 6(ii)(c) and 6(iii)(a) which do not require any corrective adjustments in the Restated Consolidated Financial Information; and

- c) has been prepared in accordance with the Act, ICDR Regulations and the Guidance Note.
- 8. We have not audited any financial statements of the Group as of any date or for any period subsequent to 31 March 2023. Accordingly, we express no opinion on the financial position, results of operations, cash flows and statement of changes in equity of the Group as of any date or for any period subsequent to 31 March 2023.
- 9. The Restated Consolidated Financial Information does not reflect the effects of events that occurred subsequent to the respective dates of the reports on the consolidated financial statements as mentioned in paragraph 5 above.
- 10. This report should not in any way be construed as a reissuance or re-dating of any of the previous audit reports issued by us nor should this report be construed as a new opinion on any of the consolidated financial statements referred to herein.
- 11. We have no responsibility to update our report for events and circumstances occurring after the date of the report.
- 12. Our report is intended solely for use of the Board of Directors for inclusion in the RHP to be filed with Securities and Exchange Board of India ("SEBI"), the stock exchanges where the equity shares of the Company are proposed to be listed ("Stock Exchanges") and the Registrar of Companies, National Capital Territory of Delhi and Haryana, situated at New Delhi ("ROC") in connection with the proposed IPO. Our report should not be used, referred to, or distributed for any other purpose except with our prior consent in writing. Accordingly, we do not accept or assume any liability or any duty of care for any other purpose or to any other person to whom this report is shown or into whose hands it may come without our prior consent in writing.

For **B S R & Co. LLP** *Chartered Accountants* Firm Registration No: 101248W/W-100022

> Rahul Nayar Partner Membership No: 508605 ICAI UDIN: 23508605BGZYIJ8395

Place: Gurugram Date: 01 September 2023

SAMHI Hotels Limited CIN U55101DL2010PLC211816 Annexure I - Restated Consolidated Balance Sheet

(All amounts in Rupees millions, unless otherwise stated)

	Notes	As at 31 March 2023	As at 31 March 2022	As at 31 March 2021
ASSETS				
Non-current assets				
Property, plant and equipment	1	17,974.16	19,236.15	20,659.89
Capital work-in-progress	1	202.13	197.37	177.34
Right-of-use assets	1	937.56	918.65	978.39
Investment property	1	146.09	149.17	152.25
Goodwill	2	66.96	66.96	66.96
Other intangible assets	2	31.48	50.95	67.88
Financial assets				
Loans	3	66.01	58.78	44.29
Other financial assets	4	500.13	354.06	312.50
Income tax assets (net)	5	145.81	131.69	95.59
Other non-current assets	7	87.40	95.27	93.23
Total non-current assets		20,157.73	21,259.05	22,648.32
Current costs				
Current assets Inventories	8	32.79	25.15	28.71
Financial assets	0	52.79	23.13	26.71
Trade receivables	9	512.68	247.83	179.42
	10	1,185.49	1,513.98	1,450.68
Cash and cash equivalents		,		· · · · · · · · · · · · · · · · · · ·
Bank balances other than cash and cash equivalents above	11	128.78	92.85	99.94
Loans Other financial assets	12	0.26	4.26	-
	13	109.96	46.77	62.95
Other current assets	14a	432.34	305.87	339.99
	1.41	2,402.30	2,236.71	2,161.69
Assets held for sale Total current assets	14b	<u>70.00</u> 2,472.30	<u>370.00</u> 2,606.71	70.00 2,231.69
TOTAL ASSETS		22,630.03	23,865.76	24,880.01
EQUITY AND LIABILITIES				
Equity				
Equity share capital	15	85.33	76.27	76.27
Other equity	16	(8,161.79)	(6,464.67)	(2,031.16)
Total equity		(8,076.46)	(6,388.40)	(1,954.89)
Liabilities				
Non-current liabilities				
Financial liabilities				
Borrowings	17	20,552.81	23,742.21	18,706.29
Lease liabilities	18	448.10	430.98	497.29
Trade payables	19	440.10	450.98	497.29
- total outstanding dues of micro enterprises and small enterprises; and	19	-	-	
- total outstanding dues of creditors other than micro enterprises and small enterprises		13.64	79.97	
Other financial liabilities	20	40.99	1,620.22	52.92
Provisions	20	52.54	44.35	48.27
Other non-current liabilities	22	261.52	283.21	305.62
Total non-current liabilities	22	21,369.60	26,200.94	19,610.39
Current liabilities				
Financial liabilities				
Borrowings	23	6,346.95	2,191.03	5,164.02
Lease liabilities	24	92.47	97.12	76.63
Trade payables	25			
- total outstanding dues of micro enterprises and small enterprises; and		73.74	30.30	10.10
- total outstanding dues of creditors other than micro enterprises and small enterprises		1,326.09	1,194.75	992.53
Other financial liabilities	26	1,107.26	146.34	530.91
Other current liabilities	27	359.55	372.34	428.15
Provisions	28	30.83	21.34	22.17
Total current liabilities		9,336.89	4,053.22	7,224.51
Total liabilities		30,706.49	30,254.16	26,834.90
TOTAL EQUITY AND LIABILITIES		22,630.03	23,865.76	24,880.01

The above Annexure should be read with Summary of Significant Accounting Policies appearing in Annexure V, Statement of adjustments to Restated Consolidated Financial Information in Annexure VI and Notes to the Restated Consolidated Financial Information in Annexure VII.

As per our examination report of even date attached

For **B S R & Co. LLP** Chartered Accountants ICAI Firm Registration No.: 101248W/W-100022

Rahul Nayar Partner Membership No.: 508605 For and on behalf of Board of Directors of SAMHI Hotels Limited

Ashish Jakhanwala Chairman, Managing Director and CEO DIN: 03304345 Rajat Mehra Chief Financial Officer Sanjay Jain Company Secretary Membership No.: F6137

Place: Gurugram Date: 31 August 2023 272

Place: Gurugram Date: 31 August 2023 Place: Gurugram Date: 31 August 2023

Place: Gurugram Date: 1 September 2023

SAMHI Hotels Limited CIN U55101DL2010PLC211816

Annexure II - Restated Consolidated Statement of Profit and Loss (All amounts in Rupees millions, unless otherwise stated)

	Notes	For the year ended 31 March 2023	For the year ended 31 March 2022	For the year ended 31 March 2021
Income Revenue from operations Other income	29 30	7,385.70 228.50	3,227.43 103.61	1,695.80 96.70
Total income	50	7,614.20	3,331.04	1,792.50
Expenses				
Cost of materials consumed	31	579.65	327.68	185.52
Employee benefits expense	32	1,229.79	905.45	865.40
Other expenses	35	3,198.81 5,008.25	1,879.98 3,113.11	1,338.72 2,389.64
		5,008.25	5,115.11	2,389.04
Restated earnings/(loss) before finance cost, depreciation and amortisation, exceptional items and tax		2,605.95	217.93	(597.14)
Finance costs	33	5,220.60	3,460.09	3,087.29
Depreciation and amortisation expense	34	962.77	1,006.03	1,117.95
		6,183.37	4,466.12	4,205.24
Restated loss before exceptional items and tax		(3,577.42)	(4,248.19)	(4,802.38)
Exceptional items (gain) / loss	36	(191.84)	184.06	12.62
Restated loss before tax		(3,385.58)	(4,432.25)	(4,815.00)
		, <u>, , , , , , , , , , , , , , , , </u>	<u> </u>	. <u></u>
Tax expense/ (benefit) Current tax	6	0.28	0.28	(21.55)
Deferred tax credit			-	(16.18)
		0.28	0.28	(37.73)
Restated loss for the year		(3,385.86)	(4,432.53)	(4,777.27)
Destated other comprehensive income/(loss)				
Restated other comprehensive income/(loss) Items that will not be reclassified to profit or loss				
- Re-measurement loss on defined benefit obligations	39	(3.71)	(0.98)	(0.66)
- Income tax relating to items mentioned above		-	-	-
Restated other comprehensive loss, net of tax		(3.71)	(0.98)	(0.66)
Restated total comprehensive loss for the year		(3,389.57)	(4,433.51)	(4,777.93)
Restated loss attributable to: Owners of the Group		(3,385.86)	(4,432.53)	(4,777.27)
Non-controlling interest				
Restated loss for the year		(3,385.86)	(4,432.53)	(4,777.27)
Restated other comprehensive income/ (loss) attributable to:				
Owners of the Group		(3.71)	(0.98)	(0.66)
Non-controlling interest		- (2.51)	-	-
Restated other comprehensive loss for the year		(3.71)	(0.98)	(0.66)
Restated total comprehensive income/ (loss) attributable to:				
Owners of the Group		(3,389.57)	(4,433.51)	(4,777.93)
Non-controlling interest Restated total comprehensive loss for the year		(3,389.57)	(4,433.51)	(4,777.93)
• •				
Earnings/(loss) per equity share (Face value of INR 1 each):	37			
Basic (INR)		(12.02)	(50 13)	(6) (4)
Diluted (INR)		(43.93) (43.93)	(58.12) (58.12)	(62.64) (62.64)
		. ,	· /	. ,

The above Annexure should be read with Summary of Significant Accounting Policies appearing in Annexure V, Statement of adjustments to Restated Consolidated Financial Information in Annexure VI and Notes to the Restated Consolidated Financial Information in Annexure VII.

As per our examination report of even date attached

For BSR & Co. LLP Chartered Accountants ICAI Firm Registration No.: 101248W/W-100022 For and on behalf of Board of Directors of SAMHI Hotels Limited

Rahul Nayar Partner Membership No.: 508605

Place: Gurugram Date: 1 September 2023 Ashish Jakhanwala Chairman, Managing Director and CEO DIN: 03304345

Place: Gurugram Date: 31 August 2023 Rajat Mehra Chief Financial Officer Sanjay Jain Company Secretary Membership No.: F6137

Place: Gurugram Date: 31 August 2023 Place: Gurugram Date: 31 August 2023

SAMHI Hotels Limited CIN U55101DL2010PLC211816 Annexure III - Restated Consolidated Statement of Changes in Equity

(All amounts in Rupees millions except for share details and unless otherwise stated)

a. Equity share capital

Particulars	Number of shares	Amount
As at 1 April 2020	76,270,704	76.27
Changes in equity share capital during the year	-	-
As at 31 March 2021	76,270,704	76.27
As at 1 April 2021	76,270,704	76.27
Changes in equity share capital during the year	-	-
As at 31 March 2022	76,270,704	76.27
As at 1 April 2022	76,270,704	76.27
Changes in equity share capital during the year	9,063,846	9.06
As at 31 March 2023	85,334,550	85.33

b. Other equity (refer note 16)

	Reserves and surplus				Other comprehensive income	
Particulars	Capital reserve	Securities premium	Share options outstanding account	Retained earnings	Remeasurement of defined benefit plans	Total
Restated Balance as at 1 April 2020 (Refer note 56)	637.87	11,006.89	76.58	(8,974.57)	-	2,746.77
Restated loss for the year	-	-	-	(4,777.27)		(4,777.27)
Other comprehensive loss (net of tax)	-	-	-	-	(0.66)	(0.66)
Total comprehensive loss	-	-	-	(4,777.27)	(0.66)	(4,777.93)
Transferred to retained earnings	-	-	-	(0.66)	0.66	-
Balance as at 31 March 2021	637.87	11,006.89	76.58	(13,752.50)	-	(2,031.16)
Balance as at 1 April 2021	637.87	11,006.89	76.58	(13,752.50)		(2,031.16)
Restated loss for the year	-	-	-	(4,432.53)		(4,432.53)
Other comprehensive loss (net of tax)	-	-	-	-	(0.98)	(0.98)
Total comprehensive loss	-	-	-	(4,432.53)		(4,433.51)
Transferred to retained earnings	-	-	-	(0.98)	0.98	-
Balance as at 31 March 2022	637.87	11,006.89	76.58	(18,186.01)	-	(6,464.67)
			1			
Balance as at 1 April 2022	637.87	11,006.89	76.58	(18,186.01)		(6,464.67)
Restated loss for the year	-	-	-	(3,385.86)		(3,385.86)
Other comprehensive income (net of tax)	-	-	-	-	(3.71)	(3.71)
Total comprehensive loss	-	-	-	(3,385.86)		(3,389.57)
Transferred to retained earnings (refer note 50)	-	-	(76.58)	72.87	3.71	-
Securities premium on issue of equity shares		1,666.39	-	-	-	1,666.39
Share based payments (refer note 50)		-	26.06	-	-	26.06
Balance as at 31 March 2023	637.87	12,673.28	26.06	(21,499.00)	-	(8,161.79)

The above Annexure should be read with Summary of Significant Accounting Policies appearing in Annexure V, Statement of adjustments to Restated Consolidated Financial Information in Annexure VII.

As per our examination report of even date attached

For **B S R & Co. LLP** Chartered Accountants ICAI Firm Registration No.: 101248W/W-100022 For and on behalf of Board of Directors of SAMHI Hotels Limited

Rahul Nayar Partner Membership No.: 508605

Place: Gurugram Date: 1 September 2023 Ashish Jakhanwala Chairman, Managing Director and CEO DIN: 03304345 Rajat Mehra Chief Financial Officer Sanjay Jain Company Secretary Membership No.: F6137

Place: Gurugram Date: 31 August 2023

Place: Gurugram Date: 31 August 2023 Place: Gurugram Date: 31 August 2023 274

SAMHI Hotels Limited CIN U55101DL2010PLC211816 Annexure IV - Restated Consolidated Statement of Cash Flows (All amounts in Rupees millions, unless otherwise stated)

	For the year ended 31 March 2023	For the year ended 31 March 2022	For the year ended 31 March 2021
A. Cash flows from operating activities			
Restated loss before tax	(3,385.58)	(4,432.25)	(4,815.00)
Adjustments for:	0(2.77	1.006.00	1 117 05
Depreciation and amortisation expense	962.77	1,006.03	1,117.95
Unrealised loss on foreign exchange fluctuation (net)	26.24	16.93	-
Finance costs	5,220.60	3,460.09	3,087.29
Interest income	(64.17)	(25.00)	(42.07)
Gain on lease assets	-	(2.34)	(3.17)
Loss allowance for trade receivables	32.20	1.67	3.22
Capital work-in-progress written off	-	-	12.62
COVID 19 related rent concessions	(1.98)	(11.95)	(11.66)
Equity settled share based payment	26.06	-	-
(Gain)/loss on disposal of property, plant and equipment (net)	(126.77)	0.60	-
Loss on fair valuation of derivative component of FCCDs	-	3.30	(2.69)
Net gain on fair valuation of equity component of convertible PIK obligation	(68.44)	(28.80)	-
Gain on modification of financial liabilities	(37.15)	(9.37)	-
Government grant written off	-	3.15	24.91
Loss on reclassification of assets held for sale	-	186.40	-
Unwinding of discount on security deposits	(7.56)	(7.62)	(7.24)
Amortisation of income received in advance	(8.44)	(8.44)	(8.44)
Reversal of provision for impairment in value of property, plant and equipment and	(87.47)	-	(0.11)
other intangible assets	(67.47)	-	_
-	(20.72)	(1.60)	(10.45)
Provisions/liabilities no longer required written back	(30.72)	(1.60)	(10.45)
Operating cash flows before movement in assets and liabilities	2,449.59	150.80	(654.73)
	(20.5.5.1)	(=0.00)	
(Increase)/ decrease in trade receivables	(295.54)	(70.08)	154.13
(Increase)/ decrease in inventories	(7.64)	3.64	17.49
Decrease/(increase) in loans	0.98	(18.76)	(3.03)
(Increase)/ decrease in other financial assets	(1.72)	36.50	72.51
(Increase)/ decrease in other assets	(112.98)	(23.41)	28.64
Increase/ (decrease) in provisions	13.67	(6.05)	(2.27)
Increase/ (decrease) in other financial liabilities	34.46	(12.42)	24.74
(Decrease)/ increase in other liabilities	(15.13)	(58.85)	115.57
Increase in trade payables	116.64	296.81	329.98
Cash generated from operations	2,182.33	298.18	83.03
Income taxes (paid) / refunded (net)	(7.87)	(35.08)	133.50
Net cash generated from operating activities (A)	2,174.46	263.10	216.53
B. Cash flows from investing activities			
Purchase of property, plant and equipment, capital work in progress and other	(74.59)	(3.88)	(6.68)
intangible assets	((1.57))	(5.55)	(0.00)
Proceeds from sale of property, plant and equipment	942.59	3.90	
Bank deposits matured	9,130.20	3,019.23	1,887.98
Bank deposits made	(9,366.54)	(3,082.78)	(1,520.71)
-			
Interest received	52.27	38.17	<u>62.30</u> 422.89
Net cash generated from/ (used in) investing activities (B)	683.93	(25.36)	422.89
C. Cash flows from financing activities			
Lease payments	(45.14)	(33.87)	(23.93)
Interest on lease liabilities	(52.32)	(55.47)	(57.95)
Proceeds from long term borrowings	10,177.99	11,510.99	3,815.49
Repayment of long term borrowings	(10,539.41)	(8,284.25)	(2,137.94)
Proceeds/(repayment) from current borrowings - net	619.90	155.53	(156.42)
Finance costs paid	(3,347.90)	(3,467.37)	(1,374.60)
Net cash (used in)/ generated from financing activities (C)	(3,186.88)	(174.44)	64.65
Net (decrease)/increase in cash and cash equivalents (A + B + C)	(328.49)	63.30	704.07
Cash and cash equivalents at the beginning of the year	1,513.98	1,450.68	746.61
Cash and cash equivalents at the end of the year	1,185.49	1,513.98	1,450.68
. Components of cash and cash equivalents:	5 16	4.04	2.22
Cash on hand	5.16	4.24	3.22
Balances with banks			
- in current accounts	1,093.01	1,372.91	1,323.59
- in deposit accounts (with original maturity of 3 months or less)	87.32	136.83	123.87
-	1,185.49	1,513.98	1,450.68
	1,185.49	1,513.98	

SAMHI Hotels Limited CIN U55101DL2010PLC211816 Annexure IV - Restated Consolidated Statement of Cash Flows (Continued) (All amounts in Rupees millions, unless otherwise stated)

ii. Movement in financial liabilities - Borrowings including accrued interest

	For the year ended 31 March 2023	For the year ended 31 March 2022	For the year ended 31 March 2021
Opening Balance	25,976.89	24,244.01	21,061.94
Changes from financing cash flows			
Proceeds from non-current borrowings	10,177.99	11,510.99	3,815.49
Repayment of non-current borrowings	(10,539.41)	(8,284.25)	(2,137.94)
Proceeds/(repayment) from current borrowings - net	619.90	155.53	(156.42)
Finance cost paid	(3,347.90)	(3,467.37)	(1,374.60)
Other non cash changes			
Finance cost expense	5,147.16	3,431.48	3,035.54
Equity component of convertible -PIK obligation	-	(1,613.50)	-
Conversion of Optionally Convertible Debentures (unsecured) to equity shares (including securities premium)	(159.23)		-
Closing Balance	27,875.40	25,976.89	24,244.01

iii. For movement in lease liabilities, refer note 48.

iv. During the year ended 31 March 2021, the Group paid Rs. 1.90 million towards corporate social responsibility expenditure (refer note 35).

v. The Cash Flows from operating activities section in Restated Consolidated Statement of Cash flows has been prepared in accordance with the 'Indirect Method' as set out in the Ind AS 7 "Statement of Cash Flows".

The above Annexure should be read with Summary of Significant Accounting Policies appearing in Annexure V, Statement of adjustments to Restated Consolidated Financial Information in Annexure VI and Notes to the Restated Consolidated Financial Information in Annexure VII.

As per our examination report of even date attached

For BSR&Co.LLP Chartered Accountants ICAI Firm Registration No.: 101248W/W-100022

Rahul Nayar *Partner* Membership No.: 508605

Place: Gurugram Date: 1 September 2023 For and on behalf of Board of Directors of SAMHI Hotels Limited

Ashish Jakhanwala Chairman, Managing Director and CEO DIN: 03304345

Place: Gurugram

Date: 31 August 2023

Rajat Mehra Chief Financial Officer

Place: Gurugram Date: 31 August 2023 Sanjay Jain Company Secretary Membership No.: F6137

Place: Gurugram Date: 31 August 2023

(All amounts in Rupees millions, unless otherwise stated)

1.1 Corporate information

SAMHI Hotels Limited ('the Holding Company' or 'the Company') is a Company domiciled in India. The Company was incorporated in India on 28 December 2010 as per the provisions of Indian Companies Act and is limited by shares.

The Restated Consolidated Financial Information comprises financial statements of SAMHI Hotels Limited and its subsidiaries (collectively, "the Group") for the years ended 31 March 2023, 31 March 2022 and 31 March 2021.

The Group comprises following subsidiaries (including step-down subsidiary):

- SAMHI JV Business Hotels Private Limited ('SAMHI JV')
- SAMHI Hotels (Gurgaon) Private Limited ('SAMHI Gurgaon')
- Barque Hotels Private Limited ('Barque')
- SAMHI Hotels (Ahmedabad) Private Limited ('SAMHI Ahmedabad')
- CASPIA Hotels Private Limited ('CASPIA')
- Ascent Hotels Private Limited ('Ascent')
- Argon Hotels Private Limited ('Argon')
- Paulmech Hospitality Private Limited ('Paulmech') (step-down subsidiary)

The Group is a hotel development and investment Group with focus on operating internationally branded hotels across key cities in the Indian sub-continent.

1.2 Basis of preparation

A. Statement of compliance

The Restated Consolidated Financial Information of the Group comprises the Restated Consolidated Balance Sheet as at 31 March 2023, 31 March 2022 and 31 March 2021; the Restated Consolidated Statement of Profit and Loss (including Other Comprehensive Income), the Restated Consolidated Statement of Changes in Equity and the Restated Consolidated Statement of Cash Flows for the years ended 31 March 2023, 31 March 2022 and 31 March 2021, the Summary of Significant Accounting Policies, the Statement of adjustments to Restated Consolidated Financial Information and the Notes to the Restated Consolidated Financial Information (together referred to as 'Restated Consolidated Financial Information').

The Restated Consolidated Financial Information have been prepared on a going concern basis. The accounting policies are applied consistently to all the periods presented in the Restated Consolidated Financial Information.

The Restated Consolidated Financial Information has been prepared for inclusion in the Offer Document to be filed by the Company with the Securities and Exchange Board of India ('SEBI') in connection with proposed Initial Public Offering of its equity shares, in accordance with the requirements of:

- (i) Section 26 of Part I of Chapter III of the Companies Act, 2013 ("the Act");
- (ii) The Securities and Exchange Board of India (Issue of Capital and Disclosure Requirements) Regulations, 2018 as amended; and

(All amounts in Rupees millions, unless otherwise stated)

(iii) The Guidance Note on Reports in Company Prospectuses (Revised 2019) issued by the Institute of Chartered Accountants of India ("ICAI") as amended from time to time (the "Guidance Note")

The Restated Consolidated Financial Information has been prepared by the Holding Company from the audited consolidated financial statements of the Group as at and for the years ended 31 March 2023, 31 March 2022 and 31 March 2021 prepared in accordance with Indian Accounting Standards ('Ind AS') as prescribed under Section 133 of the Act read with the Companies (Indian Accounting Standards) Rules, 2015, as amended and other accounting principles generally accepted in India.

Further, in Restated Consolidated Financial Information:

- there were no changes in accounting policies during the respective years;
- there were no material amounts which have been adjusted for in arriving at loss for the respective year except as disclosed in Annexure VI; and
- there were no material adjustments for reclassification of the corresponding items of income, expenses, assets and liabilities, in order to bring them in line with the groupings as per the consolidated financial statements of the Group as at and for the year ended 31 March 2023. Refer note no 57.

The Restated Consolidated Financial Information of the Group for the years ended 31 March 2023, 31 March 2022 and 31 March 2021 were approved for issue by the Board of Directors of the Holding Company on 31 August 2023.

B. Functional and presentation currency

The Restated Consolidated Financial Information is presented in Indian Rupees (INR), which is also the Holding Company including subsidiary company's functional currency. All amounts have been rounded-off to the nearest millions, unless otherwise indicated.

C. Basis of Measurement

The Restated Consolidated Financial Information have been prepared on the historical cost basis except for the following items:

Items	Measurement Basis
Financial assets and liabilities i.e.,	Fair Value
derivative instruments	

Also refer note 51 for going concern basis of accounting used by the management.

D. Significant accounting judgments, estimates and assumptions

The preparation of Restated Consolidated Financial Information in conformity with Ind AS requires management to make judgments, estimates and assumptions that affect the application of accounting policies and the reported amounts of assets, liabilities, income and expenses and the accompanying disclosures. Uncertainty about the assumptions and estimates could result in outcomes that may require material adjustment to the carrying value of assets or liabilities affected in future periods.

(All amounts in Rupees millions, unless otherwise stated)

Estimates and underlying assumptions are reviewed on an ongoing basis. Revisions to accounting estimates are recognized in the period in which the estimates are revised and in any future periods affected.

The following are the significant areas of estimation uncertainty and critical judgments in applying accounting policies that have the most significant effect on the amounts recognized in the Restated Consolidated Financial Information:

i) Provisions and contingencies

The assessments undertaken in recognizing provisions and contingencies have been made in accordance with Ind AS 37, 'Provisions, Contingent Liabilities and Contingent Assets', which involves key assumptions about the likelihood and magnitude of an outflow of resources.

ii) Leases

Critical judgements in determining the lease period:

Ind AS 116 requires lessees to determine the lease term as the non-cancellable period of a lease adjusted with an option to extend or terminate the lease, if the use of such option is reasonably certain. The Group makes an assessment on the expected lease term on a lease-by-lease basis and there by assesses whether it is reasonably certain that any options to extend or terminate the contract will be exercised. In evaluating the lease term, the Group considers factors such as any significant leasehold improvements undertaken over the lease term, costs relating to the termination of the lease and the importance of the underlying asset to the Group's operations taking into account the location of the underlying are reassessed to ensure that the lease term reflects the current economic circumstances.

Critical judgements in determining the discount rate:

The discount rate is generally based on the incremental borrowing rate specific to the lease being evaluated or for the portfolio of leases with similar characteristics.

iii) Useful lives and impairment assessment of property, plant and equipment, capital work in progress, right of use assets and other intangible assets

The estimated useful lives and recoverable amounts of property, plant and equipment, capital work in progress, right of use assets and other intangible assets are based on estimates and assumptions regarding the expected market outlook, expected future cash flows, obsolescence, demand, competition, known technological advances. The Group reviews the useful lives and recoverable amounts of property, plant and equipment and intangible assets at the end of each reporting date.

iv) Employee benefit obligations

Employee benefit obligations (gratuity and compensated absences) are determined using actuarial valuations, which involves determination of the discount rate, future salary increases and mortality rates. Due to the complexities involved in the valuation and its long-term nature, a defined benefit

(All amounts in Rupees millions, unless otherwise stated)

obligation is highly sensitive to changes in these assumptions. All assumptions are reviewed at each reporting date.

v) Fair value measurement of financial instruments

The fair values of financial instruments recorded in the restated consolidated balance sheet in respect of which quoted prices in active markets are not available, are measured using valuation techniques. The inputs to these models are taken from observable markets where possible, but where this is not feasible, a degree of judgment is required in establishing fair values. Judgments include considerations of inputs such as liquidity risk, credit risk and volatility. Changes in assumptions about these factors could affect the reported fair value of financial instruments. Also, refer note 45 for further disclosures.

vi) Recognition of Deferred tax assets/liabilities

Recognition of deferred tax assets/liabilities involves making judgements and estimations about the availability of future taxable profit against which carried forward tax losses can be used. A deferred tax asset is recognised for unused tax losses and deductible temporary differences, to the extent that it is probable that future taxable profits will be available against which they can be utilized.

Deferred tax assets are reviewed at each reporting date and are reduced to the extent that it is no longer probable that the related tax benefit will be realized.

vii) Business combinations

Acquisition of assets along with related input, outputs and processes which qualify as a business combination is accounted for using the acquisition method involving fair valuation of consideration transferred (including contingent consideration) and fair value of the assets acquired and liabilities assumed measured on a provisional basis, if any.

viii) Going Concern assumption

The consolidated financial information of the Group have been prepared on a going concern basis. The Group has a negative net worth of INR 8,076.46 million as at 31 March 2023 and has incurred a net loss of INR 3,389.57 million during the year ended 31 March 2023. As at 31 March 2023, the Group's current liabilities exceed its current assets by INR 6,864.59 million. Further, the Group has contractual cash outflows of INR 8,806.25 million (excluding future contractual interest payments) due within 12 months of the balance sheet date.

The Group has prepared its budgets / cash flow forecasts, which involves judgement and estimation around the sources of funds to meet the financial obligations and cash flow requirements. Also refer note 51.

E. Current and non-current classification

The Group presents assets and liabilities in the balance sheet based on current / non-current classification.

(All amounts in Rupees millions, unless otherwise stated)

An asset is classified as current when it satisfies any of the following criteria:

- it is expected to be realized in, or is intended for sale or consumption in, the Group's normal operating cycle.
- it is held primarily for the purpose of being traded;
- it is expected to be realized within 12 months after the reporting date; or
- it is cash or cash equivalent unless it is restricted from being exchanged or used to settle a liability for at least 12 months after the reporting date.

A liability is classified as current when it satisfies any of the following criteria:

- it is expected to be settled in the Group's normal operating cycle;
- it is held primarily for the purpose of being traded;
- it is due to be settled within 12 months after the reporting date; or
- the Group does not have an unconditional right to defer settlement of the liability for at least 12 months after the reporting date. Terms of a liability that could, at the option of the counterparty, result in its settlement by the issue of equity instruments do not affect its classification.

Current assets/liabilities include current portion of non-current financial assets/liabilities respectively. All other assets/ liabilities are classified as non-current. Deferred tax assets and liabilities (if any) are classified as non-current assets and liabilities.

Operating cycle

Based on the nature of the operations and the time between the acquisition of assets for processing and their realization in cash or cash equivalents, the Group has ascertained its operating cycle as twelve months for the purpose of current/non-current classification of assets and liabilities.

F. Measurement of fair values

A number of the Group's accounting policies and disclosures require the measurement of fair values, for both financial and non-financial assets and liabilities. The Group has an established control framework with respect to the measurement of fair values. The finance team of the Holding Company has overall responsibility for overseeing all significant fair value measurements, including Level 3 fair values, and reports directly to the Holding Company's Chief Financial Officer.

They regularly review significant unobservable inputs and valuation adjustments. If third party information is used to measure fair values then the finance team assesses the evidence obtained from the third parties to support the conclusion that such valuations meet the requirements of Ind AS, including the level in the fair value hierarchy in which such valuations should be classified.

Fair value is the price that would be received to sell an asset or paid to transfer a liability in an orderly transaction between market participants at the measurement date. The fair value measurement is based on the presumption that the transaction to sell the asset or transfer the liability takes place either:

- In the principal market for the asset or liability, or
- In the absence of a principal market, in the most advantageous market for the asset or liability

When measuring the fair value of an asset or a liability, the Group uses observable market data as far as possible. Fair values are categorized into different levels in a fair value hierarchy based on the inputs used in the valuation techniques as follows:

(All amounts in Rupees millions, unless otherwise stated)

• Level 1: quoted prices (unadjusted) in active markets for identical assets or liabilities.

• Level 2: inputs other than quoted prices included in Level 1 that are observable for the asset or liability, either directly (i.e. as prices) or indirectly (i.e. derived from prices).

• Level 3: inputs for the asset or liability that are not based on observable market data (unobservable inputs).

If the inputs used to measure the fair value of an asset or a liability fall into different levels of the fair value hierarchy, then the fair value measurement is categorized in its entirety at the same level of the fair value hierarchy as the lowest level input that is significant to the entire measurement.

The Group recognizes transfers between levels of the fair value hierarchy at the end of the reporting period during which the change has occurred.

Further information about the assumptions made in measuring fair values is included in Note 45.

2. Summary of significant accounting policies

1) Basis of consolidation

Business Combinations (other than common control business combinations)

In accordance with Ind AS 103, the Group accounts for business combinations using the acquisition method when control is transferred to the Group. The cost of an acquisition is measured as the fair value of the consideration transferred, equity instruments issued and liabilities incurred or assumed at the date of exchange. The consideration transferred does not include amounts related to the settlement of pre-existing relationships; such amounts are generally recognised in the Statement of Profit and Loss. The cost of acquisition also includes the fair value of any contingent consideration. Identifiable assets acquired and liabilities and contingent liabilities assumed in a business combination are measured initially at fair value at the date of acquisition. Transaction costs incurred in connection with a business combination are expensed as incurred. The excess of the consideration transferred over the fair value of the net identifiable assets acquired is recorded as goodwill. If those amounts are less than the fair value of the net identifiable assets of the business acquired, the difference is recognised in other comprehensive income and accumulated in equity as capital reserve provided there is clear evidence of the underlying reasons for classifying the business combination as a bargain purchase.

Any contingent consideration is measured at fair value at the date of acquisition. If an obligation to pay contingent consideration that meets the definition of a financial instrument is classified as equity, then it is not remeasured subsequently and settlement is accounted for within equity. Other contingent consideration is remeasured at fair value at each reporting date and changes in the fair value of the contingent consideration are recognised in profit or loss.

If a business combination is achieved in stages, any previously held equity interest in the acquiree is remeasured at its acquisition date fair value and any resulting gain or loss is recognised in profit or loss or OCI, as appropriate.

2) Principles of consolidation

Control is achieved when the Group is exposed, or has rights, to variable returns from its involvement with the investee and has the ability to affect those returns through its power over the investee. Specifically, the Group controls an investee if and only if the Group has:

(All amounts in Rupees millions, unless otherwise stated)

- Power over the investee (i.e. existing rights that give it the current ability to direct the relevant activities of the investee)
- Exposure, or rights, to variable returns from its involvement with the investee, and
- The ability to use its power over the investee to affect its returns

When the Group has less than a majority of the voting or similar rights of an investee, the Group considers all relevant facts and circumstances in assessing whether it has power over an investee, including:

- The contractual arrangement with the other vote holders of the investee
- Rights arising from other contractual arrangements
- The Group's voting rights and potential voting rights
- The size of the Group's holding of voting rights relative to the size and dispersion of the holdings of the other voting rights holders

The Group re-assesses whether or not it controls an investee if facts and circumstances indicate that there are changes to one or more of the three elements of control. Consolidation of a subsidiary begins when the Group obtains control over the subsidiary and ceases when the Group loses control of the subsidiary. Assets, liabilities, income and expenses of a subsidiary acquired or disposed of during the year are included in the Restated Consolidated Financial Information from the date the Group gains control until the date the Group ceases to control the subsidiary.

Subsidiaries

Subsidiaries are entities controlled by the Group. The Group controls an entity when it is exposed to, or has rights to, variable returns from its involvement with the entity and has the ability to affect those returns through its power over the entity. The financial statements of subsidiaries are included in the Restated Consolidated Financial Information from the date on which control commences until the date on which control ceases.

Restated Consolidated Financial Information are prepared using uniform accounting policies for like transactions and other events in similar circumstances. If a member of the group uses accounting policies other than those adopted in the Restated Consolidated Financial Information for like transactions and events in similar circumstances, appropriate adjustments are made to that group member's financial statements in preparing the Restated Consolidated Financial Information to ensure conformity with the group's accounting policies.

The financial statements of all entities used for the purpose of consolidation are drawn up to same reporting date as that of the holding company, i.e., for the years ended 31 March 2023, 31 March 2022 and 31 March 2021.

Non-controlling interests (NCI)

NCI are measured at their proportionate share of the acquiree's net identifiable assets at the date of acquisition. Changes in the Group's equity interest in a subsidiary that do not result in a loss of control are accounted for as equity transactions.

Loss of control

When the Group loses control over a subsidiary, it derecognizes the assets and liabilities of the subsidiary, and any related NCI and other components of equity. Any interest retained in the former

(All amounts in Rupees millions, unless otherwise stated)

subsidiary is measured at fair value at the date the control is lost. Any resulting gain or loss is recognised in profit or loss.

Procedure of consolidation

The financial statements of all entities used for the purpose of consolidation are drawn up to same reporting date as that of the holding company.

Subsidiary:

(a) Combine like items of assets, liabilities, equity, income, expenses and cash flows of the holding company with those of its subsidiaries.

(b) Offset (eliminate) the carrying amount of the holding company's investment in each subsidiary and the holding company's portion of equity of each subsidiary. Business combinations policy explains how to account for any related goodwill.

Transactions eliminated on consolidation

Intra-group balances and transactions, and any unrealized income and expenses arising from intra-group transactions, are eliminated. Unrealized gains arising from transactions with equity accounted investees are eliminated against the investment to the extent of the Group's interest in the investee. Unrealized losses are eliminated in the same way as unrealized gains, but only to the extent that there is no evidence of impairment.

3) Property, plant and equipment

Recognition and measurement

Property, plant and equipment including capital work in progress are measured at cost less accumulated depreciation and any accumulated impairment losses if any.

Cost of property, plant and equipment not ready for use as at the reporting date are disclosed as capital work-in-progress.

Cost comprises the purchase price, import duties and other non-refundable taxes or levies, borrowing costs if capitalization criteria are met and directly attributable cost of bringing the asset to its working condition for its intended use and estimated costs of dismantling and removing the item and restoring the site on which it is located. Any trade discounts and rebates are deducted in arriving at the purchase price.

If significant parts of an item of property, plant and equipment have different useful lives, then they are accounted for as separate items (major components) of property, plant and equipment.

Subsequent costs and disposal

Subsequent expenditure related to an item of property, plant and equipment is added to its book value only if it is probable that the future economic benefits associated with the expenditure will flow to the Group. All other expenses on existing property, plant and equipment, including day-to-day repair and

(All amounts in Rupees millions, unless otherwise stated)

maintenance expenditure, are charged to the profit or loss for the period during which such expenses are incurred.

Gains or losses arising from derecognition of property, plant and equipment are measured as the difference between the net disposal proceeds and the carrying amount of the asset and are recognized in the profit or loss when the asset is derecognized.

Depreciation

Depreciation on property, plant and equipment is calculated using the straight-line method (SLM) to allocate their cost, net of their residual values, over their estimated useful lives (determined by the management based on technical estimates). Further, leasehold improvements are depreciated over the shorter of lease term and their useful lives. The assets' residual values and useful lives are reviewed, and adjusted if appropriate, at the end of each reporting period. In case of a revision, the unamortized depreciable amount is charged over the remaining useful life.

Depreciation on addition/ (disposals) is provided on a pro-rata basis i.e. from / (up to) the date on which the asset is ready for use/ (disposed off).

Asset Category*	Useful Life (Years)	Useful life as per Schedule II to the Companies Act, 2013 (Years)
Building	15-60	60
Computers and accessories	3-6	3-6
Plant and machinery	3-30	15
Furniture and fixtures	5-8	10
Vehicles	8	8
Office equipment	3-10	5

The management estimate of the useful life of various categories of assets is as follows:

* For the above class of assets, the management based on internal technical evaluation, has determined that the useful lives as given above best represent the period over which management expects to use these assets. Hence, the useful lives of few assets included in the above asset categories are different from the useful lives as prescribed under Part C of Schedule II to the Companies Act 2013.

Freehold land is not depreciated.

The residual values, useful lives and methods of depreciation of property plant and equipment's are reviewed by management at each reporting date and adjusted prospectively, as appropriate.

Transition to Ind AS

The Group had elected to use the fair value of all the items of property, plant and equipment on the date of transition i.e. 1 April 2015, and designate the same as deemed cost. Fair value was determined by obtaining an external third-party valuation, a level 3 valuation technique.

(All amounts in Rupees millions, unless otherwise stated)

4) Goodwill and Intangible assets

Goodwill

For measurement of goodwill that arises on a business combination (see note 2.1). Subsequent measurement is at cost less any accumulated impairment losses.

Intangible assets

Recognition and measurement

Intangible assets that are acquired by the Group are measured initially at cost. After initial recognition, an intangible asset is carried at its cost less accumulated amortisation and accumulated impairment loss, if any.

Subsequent expenditure is capitalised only when it increases the future economic benefits from the specific asset to which it relates.

Amortisation

Intangible assets of the Group represent computer software. Computer software are amortized using the straight-line method over the estimated useful life (at present three to ten years). The amortization period and the amortization method are reviewed at least at each financial year end. If the expected useful life of the asset is significantly different from previous estimates, the amortization period is changed accordingly.

Gains or losses arising from derecognition of an intangible asset are measured as the difference between the net disposal proceeds and the carrying amount of the asset and are recognized in the profit or loss when the asset is derecognized.

5) Financial instruments

A financial instrument is any contract that gives rise to a financial asset of one entity and a financial liability or equity instrument of another entity.

Financial assets

i. Recognition and initial measurement

Trade receivables and debt securities issued are initially recognised when they are originated. All other financial assets and financial liabilities are initially recognised when the Group becomes a party to the contractual provisions of the instrument.

All financial assets (except trade receivable without a significant financing component) are initially recognised at fair value. Fair value is the price that would be received to sell an asset or paid to transfer a liability in an orderly transaction between market participants at the measurement date. The fair value of a financial instrument on initial recognition is generally its transaction price (that is, the fair value of the consideration given or received). However, if there is a difference between the transaction price and the fair value of financial instruments whose fair value is based on a quoted price in an active market or a valuation technique that uses only data from observable markets, the Group recognizes the

(All amounts in Rupees millions, unless otherwise stated)

difference as a gain or loss at inception ('day 1 gain or loss'). In all other cases, the entire day 1 gain or loss is deferred and recognised in the Statement of Profit and Loss over the life of the transaction until the transaction matures or is closed out. A trade receivable without a significant financing component is initially measured at the transaction price.

A financial asset or financial liability is initially measured at fair value plus, for an item not at fair value through profit or loss (FVTPL), transaction costs that are directly attributable to its acquisition or issue.

ii. Classification and subsequent measurement

Financial assets

On initial recognition, a financial asset is classified as measured at:

- Amortised cost
- Debt investment measured at fair value through other comprehensive income (FVOCI)
- Fair value through profit or loss (FVTPL)
- Equity investments measured at fair value through other comprehensive income (FVOCI)

Financial assets are not reclassified subsequent to their initial recognition, except if and in the period the Group changes its business model for managing financial assets.

A financial asset is measured at amortised cost if it meets both of the following conditions and is not designated as at FVTPL:

- the asset is held within a business model whose objective is to hold assets to collect contractual cash flows; and
- the contractual terms of the financial asset give rise on specified dates to cash flows that are solely payments of principal and interest on the principal amount outstanding.

A debt investment is measured at FVOCI if it meets both of the following conditions and is not designated as at FVTPL:

- the asset is held within a business model whose objective is achieved by both collecting contractual cash flows and selling financial assets; and
- the contractual terms of the financial asset give rise on specified dates to cash flows that are solely payments of principal and interest on the principal amount outstanding.

All financial assets not classified as measured at amortised cost or FVOCI as described above are measured at FVTPL. This includes all derivative financial assets. On initial recognition, the Group may irrevocably designate a financial asset that otherwise meets the requirements to be measured at amortised cost or at FVOCI as at FVTPL if doing so eliminates or significantly reduces an accounting mismatch that would otherwise arise.

On initial recognition of an equity investment that is not held for trading, the Group may irrevocably elect to present subsequent changes in the investment's fair value in OCI. This election is made on an investment-by-investment basis.

Financial assets: Business model assessment

The Group makes an assessment of the objective of the business model in which a financial asset is held at a portfolio level because this best reflects the way the business is managed and information is provided to management. The information considered includes:

- the stated policies and objectives for the portfolio and the operation of those policies in practice.

(All amounts in Rupees millions, unless otherwise stated)

These include whether management's strategy focuses on earning contractual interest income, maintaining a particular interest rate profile, matching the duration of the financial assets to the duration of any related liabilities or expected cash outflows or realising cash flows through the sale of the assets;

- how the performance of the portfolio is evaluated and reported to the Group's management;
- the risks that affect the performance of the business model (and the financial assets held within that business model) and how those risks are managed; and
- the frequency, volume and timing of sales of financial assets in prior periods, the reasons for such sales and expectations about future sales activity.

Transfers of financial assets to third parties in transactions that do not qualify for derecognition are not considered sales for this purpose, consistent with the Group's continuing recognition of the assets.

Financial assets: Assessment whether contractual cash flows are solely payments of principal and interest

For the purposes of this assessment, 'principal' is defined as the fair value of the financial asset on initial recognition. 'Interest' is defined as consideration for the time value of money and for the credit risk associated with the principal amount outstanding during a particular period of time and for other basic lending risks and costs (e.g. liquidity risk and administrative costs), as well as a profit margin.

In assessing whether the contractual cash flows are solely payments of principal and interest, the Group considers the contractual terms of the instrument. This includes assessing whether the financial asset contains a contractual term that could change the timing or amount of contractual cash flows such that it would not meet this condition. In making this assessment, the Group considers:

- contingent events that would change the amount or timing of cash flows;
- terms that may adjust the contractual coupon rate, including variable interest rate features;
- prepayment and extension features;
- terms that limit the Group's claim to cash flows from specified assets (e.g. non-recourse features).

Financial assets at FVTPL	These assets are subsequently measured at fair value. Net gains and losses, including any interest or dividend income, are recognised in profit or loss.
Financial assets at amortised cost Debt investments	These assets are subsequently measured at amortised cost using the effective interest method. The amortised cost is reduced by impairment losses. Interest income, foreign exchange gains and losses and impairment are recognised in profit or loss. Any gain or loss on derecognition is recognised in profit or loss. These assets are subsequently measured at fair value. Interest income
at FVOCI	under the effective interest method, foreign exchange gains and losses and impairment are recognised in profit or loss. Other net gains and losses are recognised in OCI. On derecognition, gains and losses accumulated in OCI are reclassified to profit or loss.
Equity investments at FVOCI	These assets are subsequently measured at fair value. Dividends are recognised as income in profit or loss unless the dividend clearly represents a recovery of part of the cost of the investment. Other net gains and losses are recognised in OCI and are not reclassified to profit or loss.

Financial assets: Subsequent measurement and gains and losses

(All amounts in Rupees millions, unless otherwise stated)

Financial liabilities: Classification, subsequent measurement and gains and losses

Financial liabilities are classified as measured at amortised cost or FVTPL. A financial liability is classified as at FVTPL if it is classified as held-for-trading, or it is a derivative or it is designated as such on initial recognition. Financial liabilities at FVTPL are measured at fair value and net gains and losses, including any interest expense, are recognised in profit or loss. Other financial liabilities are subsequently measured at amortised cost using the effective interest method. Interest expense and foreign exchange gains and losses are recognised in profit or loss. Any gain or loss on derecognition is also recognised in profit or loss.

iii. Derecognition

Financial assets

The Group derecognizes a financial asset when the contractual rights to the cash flows from the financial asset expire, or it transfers the rights to receive the contractual cash flows in a transaction in which substantially all of the risks and rewards of ownership of the financial asset are transferred or in which the Group neither transfers nor retains substantially all of the risks and rewards of ownership and does not retain control of the financial asset.

If the Group enters into transactions whereby it transfers assets recognised on its balance sheet, but retains either all or substantially all of the risks and rewards of the transferred assets, the transferred assets are not derecognized.

Financial liabilities

The Group derecognizes a financial liability when its contractual obligations are discharged or cancelled, or expire.

The Group also derecognizes a financial liability when its terms are modified and the cash flows under the modified terms are substantially different. In this case, a new financial liability based on the modified terms is recognised at fair value. The difference between the carrying amount of the financial liability extinguished and the new financial liability with modified terms is recognised in profit or loss.

iv. Offsetting

Financial assets and financial liabilities are offset and the net amount presented in the balance sheet when, and only when, the Group currently has a legally enforceable right to set off the amounts and it intends either to settle them on a net basis or to realise the asset and settle the liability simultaneously.

v. Financial guarantee

Financial guarantee contract is a contract that requires the issuer to make specified payments to reimburse the holder for a loss it incurs because a specified debtor fails to make payment when due in accordance with the original or modified terms of a debt instrument.

Such guarantees are initially measured at fair value and subsequently at the higher of:

- the expected credit loss allowance determined in accordance with Ind AS 109; and

- the amount recognised initially less, when appropriate, cumulative amortisation recognised in accordance with Ind AS.

(All amounts in Rupees millions, unless otherwise stated)

vi. Modification of financial assets and liabilities

Financial assets:

If the terms of a financial assets are modified, the Group evaluates whether the cash flows of the modified asset are substantially different. If the cash flows are substantially different, then the contractual rights to cash flows from the original financial asset are deemed to have expired. In this case, the original financial asset is derecognized and a new financial asset is recognized at fair value.

If the cash flows of the modified asset carried at amortized cost are not substantially different, then the modification does not result in derecognition of the financial asset. In this case, the Group recalculates the gross carrying amount of the financial asset and recognizes the amount arising from adjusting the gross carrying amount as a modification gain or loss in profit or loss.

Financial Liabilities:

The Group derecognizes a financial liability when its terms are modified and the cash flows of the modified liability are substantially different. In this case, a new financial liability based on the modified terms is recognised at fair value. The difference between the carrying amount of the financial liability extinguished and the new financial liability with modified terms is recognised in profit or loss.

vii. Fully Compulsorily convertible debentures

The Holding Company has issued fully compulsorily convertible debentures (FCCDs). As per the terms of debenture agreement, each debenture will be converted into equity shares based on an agreed conversion formula (fixed to variable conversion). Accordingly, the whole amount has been treated as financial liability in books and carried at amortised cost.

viii. Non-convertible debentures (unsecured)

The Holding Company has issued unsecured non-convertible debentures (NCDs). As per the terms of debenture agreement, each debenture will be redeemed within 36-48 months from the deemed date of allotment. Accordingly, the same amount has been treated as financial liability in books and carried at amortised cost.

ix. Embedded Derivative

A derivative embedded in a hybrid contract, with a financial liability or non-financial host, is separated from the host and accounted for as a separate derivative if: the economic characteristics and risks are not closely related to the host; a separate instrument with the same terms as the embedded derivative would meet the definition of a derivative; and the hybrid contract is not measured at fair value through profit or loss. Embedded derivatives are measured at fair value with changes in fair value recognised in profit or loss. Reassessment only occurs if there is either a change in the terms of the contract that significantly modifies the cash flows that would otherwise be required or a reclassification of a financial asset out of the fair value through profit or loss category.

The Holding Company has identified the redemption right as an equity component of convertible PIK obligation of non-convertible debentures issued by its subsidiaries i.e., Barque and SAMHI JV. As the risks associated with the underlying variable are not closely related to the host instrument, the equity

(All amounts in Rupees millions, unless otherwise stated)

component has been separately accounted for as deemed investment in subsidiaries. The equity component has been fair valued through profit or loss at each balance sheet date.

6) Impairment

A. Impairment of financial instruments

The Group recognises loss allowances for expected credit losses on financial assets measured at amortised cost.

The Group also recognises loss allowances for expected credit losses on finance lease receivables, which are disclosed as financial assets.

At each reporting date, the Group assesses whether financial assets carried at amortised cost and debt securities at Fair value through profit and loss (FVTPL) are credit-impaired. A financial asset is 'credit-impaired' when one or more events that have a detrimental impact on the estimated future cash flows of the financial asset have occurred.

Evidence that a financial asset is credit-impaired includes the following observable data:

- significant financial difficulty of the borrower or issuer;
- a breach of contract such as a default or being past due for 90 days or more;
- the restructuring of a loan or advance by the Group on terms that the Group would not consider otherwise;
- it is probable that the borrower will enter bankruptcy or other financial reorganization; or
- the disappearance of an active market for a security because of financial difficulties.

The Group measures loss allowances at an amount equal to lifetime expected credit losses, except for the following, which are measured as 12 month expected credit losses

- debt securities that are determined to have low credit risk at the reporting date; and
- other debt securities and bank balances for which credit risk (i.e. the risk of default occurring over the expected life of the financial instrument) has not increased significantly since initial recognition.

Loss allowances for trade receivables are always measured at an amount equal to lifetime expected credit losses.

Lifetime expected credit losses are the expected credit losses that result from all possible default events over the expected life of a financial instrument.

12-month expected credit losses are the portion of expected credit losses that result from default events that are possible within 12 months after the reporting date (or a shorter period if the expected life of the instrument is less than 12 months).

In all cases, the maximum period considered when estimating expected credit losses is the maximum contractual period over which the Group is exposed to credit risk.

When determining whether the credit risk of a financial asset has increased significantly since initial recognition and when estimating expected credit losses, the Group considers reasonable and supportable information that is relevant and available without undue cost or effort. This includes both quantitative and qualitative information and analysis, based on the Group's historical experience and informed credit assessment and including forward-looking information.

(All amounts in Rupees millions, unless otherwise stated)

Measurement of expected credit losses

Expected credit losses are a probability-weighted estimate of credit losses. Credit losses are measured as the present value of all cash shortfalls (i.e. the difference between the cash flows due to the Group in accordance with the contract and the cash flows that the Group expects to receive).

As a practical expedient, the Group uses a provision matrix to determine impairment loss allowance on portfolio of its trade receivables. The provision matrix is based on its historically observed default rates over the expected life of the trade receivables and is adjusted for forward-looking estimates. At every reporting date, the historical observed default rates are updated and changes in the forward-looking estimates are analyzed.

Presentation of allowance for expected credit losses in the balance sheet

Loss allowances for financial assets measured at amortised cost are deducted from the gross carrying amount of the assets.

For debt securities at FVOCI, the loss allowance is charged to profit or loss and is recognised in OCI.

Write-off

The gross carrying amount of a financial asset is written off (either partially or in full) to the extent that there is no realistic prospect of recovery. This is generally the case when the Group determines that the debtor does not have assets or sources of income that could generate sufficient cash flows to repay the amounts subject to the write- off. However, financial assets that are written off could still be subject to enforcement activities in order to comply with the Group's procedures for recovery of amounts due.

B. Impairment of non-financial assets

The carrying amounts of assets are reviewed at each reporting date if there is any indication of impairment based on internal/external factors. If any such indication exists, then the asset's recoverable amount is estimated.

The recoverable amount is the greater of the asset's (or Cash Generating Unit's) fair value less costs to sell and value in use. In assessing value in use, the estimated future cash flows are discounted to their present value using a pre-tax discount rate that reflects current market assessments of the time value of money and risks specific to the asset (or cash generating unit (CGU)).

An impairment loss is recognised if the carrying amount of an asset or CGU exceeds its estimated recoverable amount. Impairment losses are recognised in the Statement of Profit and Loss. Impairment loss recognised in respect of a CGU is allocated first to reduce the carrying amount of any goodwill allocated, if any to the CGU, and then to reduce the carrying amounts of the other assets of the CGU (or group of CGUs) on a pro rata basis.

An impairment loss in respect of goodwill is not subsequently reversed. In respect of other assets for which impairment loss has been recognised in prior periods, the Group reviews at each reporting date whether there is any indication that the loss has decreased or no longer exists. An impairment loss is reversed if there has been a change in the estimates used to determine the recoverable amount. Such a reversal is made only to the extent that the asset's carrying amount does not exceed the carrying amount

(All amounts in Rupees millions, unless otherwise stated)

that would have been determined, net of depreciation or amortisation, if no impairment loss had been recognised.

7) Inventories

Inventories which comprises stock of food and beverages (including liquor), operating supplies and stock-in-trade are carried at the lower of cost and net realizable value. Cost of inventories comprises all costs of purchase and other costs incurred in bringing the inventory to their present location and condition. In determining the cost, first in first out ("FIFO") method is used. Net realisable value is the estimated selling price in the ordinary course of business, less estimated costs of completion and the estimated costs to make the sale.

8) Government grants and subsidies

Grants and subsidies from the government are recognised when there is reasonable assurance that (i) the Group will comply with the conditions attached to them, and (ii) the grant/subsidy will be received.

Export Promotion Capital Goods scheme

The grant or subsidy received to compensate the import cost of assets, subject to an export obligation is recognised in the Statement of Profit and Loss in ratio of fulfilment of associated export obligations.

Service Exports from India scheme (SEIS)

The scheme entitles the Group to receive SEIS licenses basis the annual earnings in foreign currency. These licenses can be utilized by the Group or sold in the market. The grant is recognised in the Statement of Profit and Loss on an accrual basis at realizable value.

9) **Provisions**

A provision is recognized when the Group has a present obligation as a result of past event and it is probable that an outflow of resources embodying economic benefits will be required to settle the obligation, in respect of which a reliable estimate can be made of the amount of the obligation.

The Group records a provision for site restoration costs to be incurred for the restoration of leasehold land at the end of the lease period. The provision is measured at the present value of the best estimate of the expected costs to settle the obligation and recognised as part of the cost of property, plant and equipment. The estimated future costs of decommissioning are reviewed annually and adjusted as appropriate. Changes in the estimated future costs or in the discount rate applied are added to or deducted from the costs of the asset and site restoration obligation.

If the effect of the time value of money is material, provisions are determined by discounting the expected future cash flows at a pre-tax rate that reflects current market assessments of the time value of money and the risks specific to the liability. The unwinding of the discount is recognised as finance cost. Provisions are reviewed by the management at each reporting date and adjusted to reflect the current best estimates at each reporting date.

(All amounts in Rupees millions, unless otherwise stated)

10) Contingent liabilities

A contingent liability is a possible obligation that arises from past events whose existence will be confirmed by the occurrence or non-occurrence of one or more uncertain future events beyond the control of the Group or a present obligation that is not recognised because it is not probable that an outflow of resources will be required to settle the obligation, or a present obligation whose amount cannot be estimated reliably. The Group does not recognize a contingent liability but discloses its existence in the Restated Consolidated Financial Information.

11) Borrowing costs

Borrowing costs are interest and other costs (including exchange differences arising from foreign currency borrowings to the extent that they are regarded as an adjustment to interest costs) incurred by the Group in connection with the borrowing of funds. Borrowing costs directly attributable to acquisition and/or construction of an asset which necessarily take a substantial period of time to get ready for their intended use are capitalized as part of cost of that asset. Capitalisation of borrowing costs is suspended in the period during which active development is delayed due to interruption, other than temporary interruption. Other borrowing costs are recognised as an expense in the Restated Consolidated Statement of Profit and Loss in the period in which they are incurred.

12) Employee benefits

(a) Short-term employee benefits

Employee benefits payable wholly within twelve months of receiving employee services are classified as short-term employee benefits. These benefits include salaries and wages, short-term bonus and exgratia. The undiscounted amount of short-term employee benefits to be paid in exchange for employee services is recognised as an expense as the related service is rendered by employees.

(b) Share based payment transactions

The grant date fair value of equity settled share-based payment awards granted to employees under the Employee Stock Option Scheme is recognised as an employee stock option expense, with a corresponding increase in equity, over the period that the employees unconditionally become entitled to the awards. The amount recognised as an expense is based on the estimate of the number of awards for which the related service and non-market vesting conditions are expected to be met, such that the amount ultimately recognised as an expense is based on the number of awards that do meet the related service and non-market vesting date. The increase in equity recognised in connection with a share based payment transaction is presented in "Employee stock option outstanding account", as a separate component in equity. For share-based payment awards with non-vesting conditions, the grant date fair value of the share-based payment is measured to reflect such conditions and there is no true-up for differences between expected and actual outcomes.

(All amounts in Rupees millions, unless otherwise stated)

(c) Post-employment benefits

Defined contribution plan – Provident fund and Employee state insurance

A defined contribution plan is a post-employment benefit plan under which an entity pays specified contributions and has no obligation to pay any further amounts. Provident fund scheme and employee state insurance are defined contribution schemes. The Group makes specified monthly contributions towards these schemes. The Group's contributions are recorded as an expense in the profit or loss during the period in which the employee renders the related service. If the contribution already paid is less than the contribution payable under the scheme for service received before the balance sheet date, the deficit payable under the scheme is recognized as a liability after deducting the contribution already paid. If the contribution already paid exceeds the contribution due for services received before the balance sheet date, then excess is recognized as an asset to the extent that the pre-payment will lead to a reduction in future payment or a cash refund.

Defined benefit plan – Gratuity

The Group's gratuity scheme is a defined benefit plan. The present value of obligations under such defined benefit plans are determined based on actuarial valuation carried out by an independent actuary using the Projected Unit Credit Method, which recognizes each period of service as giving rise to an additional unit of employee benefit entitlement and measures each unit separately to build up the final obligation.

The obligation is measured at the present value of estimated future cash flows. The discount rates used for determining the present value of obligation under defined benefit plans, are based on the market yields on government securities as at the balance sheet date, having maturity period approximating to the terms of related obligations.

Remeasurement gains and losses arising from experience adjustments and changes in actuarial assumptions are recognized in the period in which they occur, directly in restated consolidated other comprehensive income and are never reclassified to profit or loss. Changes in the present value of the defined benefit obligation resulting from plan amendments or curtailments are recognized immediately in the profit or loss as past service cost.

(d) Other long-term employee benefit obligations - Compensated absences

The employees can carry-forward a portion of the unutilized accrued compensated absences and utilize it in future service periods or receive cash compensation on termination of employment. Since the compensated absences do not fall due wholly within twelve months after the end of the period in which the employees render the related service and are also not expected to be utilized wholly within twelve months after the end of such period, the benefit is classified as a long-term employee benefit. The Group records an obligation for such compensated absences in the period in which the employee renders the services that increase this entitlement. The obligation is measured on the basis of independent actuarial valuation using the projected unit credit method. Remeasurements as a result of experience adjustments and changes in actuarial assumptions are recognized in the profit or loss.

(All amounts in Rupees millions, unless otherwise stated)

13) Revenue recognition

Revenue is recognized at an amount that reflects the consideration to which the Group expects to be entitled in exchange for transferring the goods or services to a customer i.e. on transfer of control of the goods or service to the customer. Revenue is net of indirect taxes and discounts.

Contract asset represents the Group's right to consideration in exchange for services that the Group has transferred to a customer when that right is conditioned on something other than the passage of time.

When there is unconditional right to receive cash, and only passage of time is required to do invoicing, the same is presented as Unbilled revenue.

A contract liability is recognized if a payment is received or a payment is due (whichever is earlier) from a customer before the Group transfers the related goods or services and the Group is under an obligation to provide only the goods or services under the contract. Contract liabilities are recognized as revenue when the Group performs under the contract (i.e., transfers control of the related goods or services to the customer).

The specific recognition criteria described below must also be met before revenue is recognized:

Room revenue, sale of food and beverages, recreation services

Revenue is recognized at the transaction price that is allocated to the performance obligation. Revenue comprises room revenue, sale of food and beverages, recreation and other services relating to hotel operations. Revenue is recognised upon rendering of the services and sale of food and beverages which is recognised once the rooms are occupied, food and beverages are sold and other services have been provided as per the contract with the customer.

Property management and Space rentals

Property management and Space rental income comprises amount earned for use of hotel premises space by other parties. The income is recognised when services are rendered as per the terms of the contract and no significant uncertainty exists regarding the collection of the consideration.

14) Recognition of dividend income, interest income or expense

Dividend income is recognised in profit or loss on the date on which the Group's right to receive payment is established.

Interest income or expense is recognised using the effective interest method.

The 'effective interest rate' is the rate that exactly discounts estimated future cash payments or receipts through the expected life of the financial instrument to:

- the gross carrying amount of the financial asset; or
- the amortised cost of the financial liability.

In calculating interest income and expense, the effective interest rate is applied to the gross carrying amount of the asset (when the asset is not credit-impaired) or to the amortised cost of the liability. However, for financial assets that have become credit-impaired subsequent to initial recognition, interest

(All amounts in Rupees millions, unless otherwise stated)

income is calculated by applying the effective interest rate to the amortised cost of the financial asset. If the asset is no longer credit-impaired, then the calculation of interest income reverts to the gross basis.

15) Foreign currency translation

Transactions and balances

Foreign currency transactions are translated into the functional currency using the exchange rates at the dates of the transactions. Foreign exchange gains and losses resulting from the settlement of such transactions and from the translation of monetary assets and liabilities denominated in foreign currencies at year end exchange rates are generally recognised in the Statement of profit and loss.

Foreign exchange differences regarded as an adjustment to borrowing costs are presented in the profit or loss, within finance costs. All other foreign exchange gains and losses are presented in the profit or loss on a net basis.

16) Income taxes

Income tax comprises current and deferred tax. It is recognised in profit or loss except to the extent that it relates to an item recognised directly in equity or in other comprehensive income.

Current tax

Current tax comprises the expected tax payable or receivable on the taxable income or loss for the year and any adjustment to the tax payable or receivable in respect of previous years. The amount of current tax reflects the best estimate of the tax amount expected to be paid or received after considering the uncertainty, if any, related to income taxes. It is measured using tax rates (and tax laws) enacted or substantively enacted by the reporting date.

Current tax assets and current tax liabilities are offset only if there is a legally enforceable right to set off the recognised amounts, and it is intended to realise the asset and settle the liability on a net basis or simultaneously.

Deferred tax

Deferred tax is recognised in respect of temporary differences between the carrying amounts of assets and liabilities for financial reporting purposes and the corresponding amounts used for taxation purposes. Deferred tax is also recognised in respect of carried forward tax losses and tax credits.

Deferred tax is not recognised for

- temporary differences arising on the initial recognition of assets or liabilities in a transaction that is not a business combination and that affects neither accounting nor taxable profit or loss at the time of the transaction;
- taxable temporary differences arising on the initial recognition of goodwill.

Deferred tax assets are recognised to the extent that it is probable that future taxable profits will be available against which they can be used. The existence of unused tax losses is strong evidence that future taxable profit may not be available. Therefore, in case of a history of recent losses, the Group recognizes a deferred tax asset only to the extent that it has sufficient taxable temporary differences or there is convincing other evidence that sufficient taxable profit will be available against which such

(All amounts in Rupees millions, unless otherwise stated)

deferred tax asset can be realized. Deferred tax assets – unrecognized or recognized, are reviewed at each reporting date and are recognised/ reduced to the extent that it is probable/ no longer probable respectively that the related tax benefit will be realized.

Deferred tax is measured at the tax rates that are expected to apply to the period when the asset is realized or the liability is settled, based on the laws that have been enacted or substantively enacted by the reporting date.

The measurement of deferred tax reflects the tax consequences that would follow from the manner in which the Group expects, at the reporting date, to recover or settle the carrying amount of its assets and liabilities.

Deferred tax assets and liabilities are offset if there is a legally enforceable right to offset current tax liabilities and assets and Group intend to settle current tax liabilities and assets on a net basis or such tax assets and liabilities will be realized simultaneously.

17) Segment reporting

Operating segments are reported in a manner consistent with the internal reporting provided to the chief operating decision maker (CODM).

Identification of segments

In accordance with Ind AS 108 "Operating Segments", the operating segments used to present segment information are identified on the basis of information reviewed by the CODM to allocate resources to the segments and assess their performance. An operating segment is a component of the Group that engages in business activities from which it earns revenues and incurs expenses, including revenues and expenses that relate to transactions with any of the Group's other components.

18) Earnings per share

Basic earnings per share are calculated by dividing the profit or loss for the period attributable to equity shareholders by the weighted average number of shares outstanding during the period.

For the purpose of calculating diluted earnings per share, the profit or loss for the period attributable to equity shareholders and the weighted average number of shares outstanding during the period are adjusted for the effects of all dilutive potential equity shares, except where the results would be anti - dilutive.

19) Leases: Transition to Ind AS 116

Ministry of Corporate affairs ("MCA") through Companies (Indian Accounting Standards) Amendment Rules, 2019 and Companies (Indian Accounting Standards) Second Amendment Rules, had issued Ind AS 116 "Leases" which replaced the existing lease standard, Ind AS 17 and other interpretations. Ind AS 116 sets out the principles, for the recognition, measurement, presentation and disclosure of leases for both lessors and lessees. It introduces a single, on- balance sheet leases accounting model for leases.

(All amounts in Rupees millions, unless otherwise stated)

Group as a Lessee

On inception of a contract, the Group (as a lessee) assesses whether it contains a lease. A contract is, or contains a lease when it conveys the right to control the use of an identified asset for a period of time in exchange for consideration. To assess whether a contract conveys the right to control the use of an identified asset, the Group assesses whether: (i) the contract involves the use of an identified asset (ii) the Group has substantially all of the economic benefits from use of the asset through the period of the lease and (iii) the Group has the right to direct the use of the asset.

At the date of commencement of the lease, the Group recognizes a right-of-use asset ("ROU") and a corresponding lease liability for all lease arrangements in which it is a lessee, except for leases with a term of twelve months or less (short-term leases) and low value leases. For these short-term and low value leases, the Group recognizes the lease payments as an operating expense on a straight-line basis over the term of the lease.

Lease contracts may contain both lease and non-lease components. The Group allocates payments in the contract to the lease and non-lease components based on their relative stand-alone prices and applies the lease accounting model only to lease components.

The right-of-use assets are initially recognised at cost, which comprises the initial amount of the lease liability adjusted for initial direct costs incurred, lease payments made at or before the commencement date, any asset restoration obligation, and less any lease incentives received. They are subsequently measured at cost less accumulated depreciation and impairment losses. Right-of-use assets are also adjusted for any re-measurement of lease liabilities. Unless the Group is reasonably certain to obtain ownership of the leased assets or renewal of the leases at the end of the lease term, recognised right-of-use assets are depreciated to a residual value over the shorter of their estimated useful life or lease term.

The lease liability is initially measured at the present value of the lease payments to be made over the lease term. The lease payments include fixed payments (including 'in-substance fixed' payments) and variable lease payments that depend on an index or a rate, less any lease incentives receivable. 'In-substance fixed' payments are payments that may, in form, contain variability but that, in substance, are unavoidable. In calculating the present value of lease payments, the Group uses its incremental borrowing rate at the lease commencement date if the interest rate implicit in the lease is not readily determinable.

The lease term includes periods subject to extension options which the Group is reasonably certain to exercise and excludes the effect of early termination options where the Group is not reasonably certain that it will exercise the option. Minimum lease payments include the cost of a purchase option if the Group is reasonably certain it will purchase the underlying asset after the lease term.

Lease liabilities are re-measured with a corresponding adjustment to the related right-of-use asset if the Group changes its assessment if whether it will exercise an extension or a termination option and any lease modification.

Variable lease payments that do not depend on an index or a rate are recognised as an expense in the period over which the event or condition that triggers the payment occurs. In respect of variable leases which guarantee a minimum amount of rent over the lease term, the guaranteed amount is considered

(All amounts in Rupees millions, unless otherwise stated)

to be an 'in-substance fixed' lease payment and included in the initial calculation of the lease liability. Payments which are 'in-substance fixed' are charged against the lease liability.

Lease liability and ROU asset have been separately presented in the restated consolidated balance sheet and lease payments have been classified as financing cash flows.

Group as a Lessor

At the inception of the lease the Group classifies each of its leases as either an operating lease or a finance lease. The Group recognizes lease payments received under operating leases as income on a straight- line basis over the lease term. In case of a finance lease, finance income is recognised over the lease term based on a pattern reflecting a constant periodic rate of return on the lessor's net investment in the lease. When the Group is an intermediate lessor it accounts for its interests in the head lease and the sub-lease separately. It assesses the lease classification of a sub-lease with reference to the right-of-use asset arising from the head lease, not with reference to the underlying asset. If a head lease is a short-term lease to which the Group applies the exemption described above, then it classifies the sub-lease as an operating lease.

If an arrangement contains lease and non-lease components, the Group applies Ind AS 115 "Revenue from contracts with customers" to allocate the consideration in the contract.

20) Cash and cash equivalents

Cash and cash equivalents comprises of cash at banks and on hand, cheques on hand and short-term, deposits with an original maturity of three months or less, which are subject to an insignificant risk of changes in value.

21) Non-current assets held for sale

Non-current assets held for sale comprising assets and liabilities are classified as held for sale if it is highly probable that they will be recovered primarily through sale rather than through continuing use.

Such assets are generally measured at the lower of their carrying amount and fair value less costs to sell.

Any impairment loss on a disposal group is allocated first to goodwill, and then to the remaining assets and liabilities on a pro rata basis, except that no loss is allocated to inventories, financial assets, deferred tax assets, employee benefit assets, investment property or biological assets, which continue to be measured in accordance with the Group's other accounting policies.

Impairment losses on initial classification as held for sale and subsequent gains and losses on remeasurement are recognized in profit or loss.

Once classified as held for sale, property, plant and equipment are no longer depreciated.

(All amounts in Rupees millions, unless otherwise stated)

22) Investment property

Investment property consists of property principally held to earn rental income or for capital appreciation or for both, but not for sale in the ordinary course of business.

Recognition and measurement

Property that is held either to earn rental income or for capital appreciation or for both, and that is not occupied by the Group, is classified as investment property. Investment property is measured initially at its cost. Subsequent to initial recognition, investment property is measured at cost less accumulated depreciation and impairment losses, if any.

Subsequent expenditure and disposal

Subsequent expenditure is capitalised to the asset's carrying amount only when it is probable that future economic benefits associated with the expenditure will flow to the Group and the cost of the item can be measured reliably. All other repair and maintenance costs are expensed when incurred. When part of an investment property is replaced, the carrying amount of the replaced part is derecognized.

Any gain or loss from disposal of an investment property is recognized in the Statement of Profit and Loss.

Depreciation

Depreciation is calculated using the straight-line method (SLM) to allocate their cost, net of their residual values, over their estimated useful lives (determined by the management based on technical estimates). Further, leased assets are depreciated over the shorter of lease term and their useful lives. The assets' residual values and useful lives are reviewed, and adjusted if appropriate, at the end of each reporting period. In case of a revision, the unamortized depreciable amount is charged over the remaining useful life.

Depreciation on addition/ (disposals) is provided on a pro-rata basis i.e. from/ (up to) the date on which the asset is ready for use/ (disposed off).

The management's estimate of useful life is as follows:

Asset Category	Useful Life (years)	Useful life as per Schedule II to the Companies Act, 2013
Building	60	60

23) Measurement of earnings before finance costs, depreciation and amortisation and tax (EBITDA)

The Group has elected to present earnings before finance costs, depreciation and amortisation and tax (EBITDA) as a separate line item on the face of the Restated Consolidated Statement of profit and loss. The Group measures EBITDA on the face of profit/ (loss) from continuing operations. In the measurement, the Group does not include finance costs, depreciation and amortisation expense, exceptional items and tax expense.

(All amounts in Rupees millions, unless otherwise stated)

24) Exceptional items

On certain occasions, the size, type or incidence of an item of income or expense, pertaining to the ordinary activities of the Group is such that its disclosure improves the understanding of the performance of the Group. Such income or expense is classified as an exceptional item and accordingly, disclosed in the restated consolidated financial information.

Annexure VI - Statement of adjustments to restated consolidated financial information

(All amounts in Rupees millions, unless otherwise stated)

Part A- Statement of adjustments to Restated Consolidated Financial Information

a) Reconciliation between total equity as per audited financial statements and restated consolidated balance sheet

Particulars	As at 31 March 2023	As at 31 March 2022	As at 31 March 2021
Total equity (as per audited financial statements)	(8,076.46)	(6,553.50)	(2,344.88)
Adjustments			
- Impact of remeasurement of Optionally convertible redeemable debentures (Refer note i)	-	165.10	157.93
- Impact of remeasurement of Fully compulsory convertible debentures (Refer note ii)	-	-	232.06
Total impact of adjustments	-	165.10	389.99
Total equity as per restated consolidated balance sheet	(8,076.46)	(6,388.40)	(1,954.89)

b) Reconciliation between loss after tax as per audited financial statements and restated consolidated statement of profit and loss

Particulars	For the year ended 31 March 2023	For the year ended 31 March 2022	For the year ended 31 March 2021
Loss for the year (as per audited financial statements)	(3,385.86)	(4,439.90)	(4,463.42)
Adjustments			
-Income/(expense) of remeasurement of Optionally convertible redeemable debentures (Refer note i)	-	7.01	(1.75)
-Income/(expense) of remeasurement of Fully compulsory convertible debentures (Refer note ii)	-	-	(311.56)
-Rounding impact	-	0.36	(0.54)
Total impact of adjustments	_	7.37	(313.85)
Restated loss for the year	(3,385.86)	(4,432.53)	(4,777.27)

Notes to adjustments:

- (i) During the year ended 31 March 2016, the Group issued 5,896,566 Optionally convertible redeemable debentures (OCRDs) (unsecured) with a face value of INR 10 each at a premium of INR 35.23 each and 829,828 OCRDs with a face value of INR 10 each at a premium of INR 35.19 each in March 2016 to Vascon Engineers Limited. These OCRDs were classified as a financial liability instrument and recorded at amortised cost. During the year ended 31 March 2023, it was noted that measurement of OCRDs was not in line with the prevailing accounting standards. This has been corrected by restating each of the affected financial statement line items for prior period. Refer note 56.
- (ii) During the year ended 31 March 2015, the Group issued 1,260,000 Fully Compulsory Convertible Debentures (FCCDs) of face value INR 1,000 each. These FCCDs were classified as a financial liability instrument and recorded at amortised cost. During the year ended 31 March 2022, it was noted that measurement of FCCDs was not in line with the prevailing accounting standards. This has been corrected by restating each of the affected financial statement line items for prior period. Refer note 56.

Part B- Material regrouping

Appropriate regroupings have been made in the restated consolidated balance sheet, restated consolidated statement of profit and loss and restated consolidated statement of cash flows, wherever required, by reclassification of the corresponding items of income, expenses, assets, liabilities and cash flows, in order to bring them in line with the accounting policies and classification as per the consolidated financial statements of the Group for the year ended 31 March 2023 prepared in accordance with Schedule III to the Companies Act, 2013, requirements of Ind AS 1 - "Presentation of financial statements" and other applicable Ind AS principles and the requirements of the Securities and Exchange Board of India (Issue of Capital and Disclosure Requirements) Regulations, 2018, as amended. Refer note 57.

SAMHI Hotels Limited CIN U55101DL2010PLC211816 Annexure VI - Statement of adjustments to restated consolidated financial information (Continued)

(All amounts in Rupees millions, unless otherwise stated)

Part C- Adjusting and non adjusting events (reproduced as per the signed financial statements for respective years)

Audit qualifications, Emphasis of matter paragraphs and material uncertainty related to going concern paragraph for the respective year, which require / do not require any corrective adjustments in the Restated Consolidated Financial Information are as follows:

For the year ended 31 March 2023

SAMHI Hotels Limited (Consolidated financial statements)

Emphasis of matter paragraph in auditor's report for the respective year which requires any corrective adjustments in the Restated Consolidated Financial Information

We draw attention to Note 55 to the consolidated financial statements, which indicates that the comparative information presented as at 1 April 2021 and as at and for the year ended 31 March 2022 has been restated to correct the prior period error pertaining to measurement of Optionally Convertible Redeemable Debentures.

Our opinion is not modified in respect of this matter.

Audit qualification in auditor's report for the respective year which do not require any corrective adjustments in the Restated Consolidated Financial Information

Audit qualification with respect to Other Legal and Regulatory Requirements

In our opinion, proper books of account as required by law relating to preparation of the aforesaid consolidated financial statements have been kept so far as it appears from our examination of those books, except that the back-up of certain softwares / applications which form part of the 'books of account and other relevant books and papers in electronic mode' has not been kept on the servers physically located in India. Further, in respect of certain softwares / applications, we are unable to comment on whether the back-up of the books of account and other relevant books and papers in electronic mode' has been kept on servers physically located in India on a daily basis due to lack of availability of sufficient information/ evidence.

Audit qualification with respect to the internal financial controls with reference to consolidated financial statements

According to the information and explanation given to us and based on our audit, the following material weaknesses have been identified as at 31 March 2023:

1. The Group's internal financial controls with reference to financial statements in respect of General Information Technology Controls (GITCs) and automated Information Technology Application Controls over the Group's Opera and Oasis application software were not operating effectively as at 31 March 2023. This could potentially result in understatement/ overstatement of revenue from operations in the Group's consolidated financial statements.

2. The Holding Company's internal financial controls with reference to financial statements in respect of reconciliation of amounts paid by the customers through credit card with receipts recorded in the books of account were not operating effectively as at 31 March 2023. This could potentially result in material misstatement in the carrying value of credit card receivables in the Holding Company's financial statements.

3. Ascent Hotels Private Limited (Subsidiary Company) did not have an appropriate internal control system with regard to measurement of a financial instrument in accordance with Ind AS which has resulted in the restatement of the corresponding figures relating to the year ended 31 March 2022 and as at 1 April 2021 in the consolidated financial statements for the year ended 31 March 2023.

A 'material weakness' is a deficiency, or a combination of deficiencies, in internal financial control with reference to financial statements, such that there is a reasonable possibility that a material misstatement of the company's annual or interim financial statements will not be prevented or detected on a timely basis.

Statements / comments included in the Companies (Auditor's Report) Order, 2020, which do not require any corrective adjustments in the Restated Consolidated Financial Information

Clause (xxi) of Companies (Auditor's Report) Order, 2020

In our opinion and according to the information and explanations given to us, following companies incorporated in India and included in the consolidated financial statements, have unfavourable remarks, qualification or adverse remarks given by its auditor in his reports under the Companies (Auditor's Report) Order, 2020 (CARO):

Sr. No.	Name of the entities	CIN	Holding Company/Subsidiary	Clause number of the CARO report which is unfavorable or qualified or adverse
1	SAMHI Hotels Limited	U55101DL2010PLC2118 16	Holding	Clause (i)(c), (vii)(a), (vii)(b), (ix)(d), (xix) of annexure A to the Independent Auditor's Report
2	Barque Hotels Private Limited	U55101DL2008PTC1759 57	Subsidiary	Clause (i)(c), (vii)(a), (vii)(b), (ix)(d), (xix) of annexure A to the Independent Auditor's Report
3	Samhi JV Business Hotels Private Limited	U55101DL2011PTC2141 29	Subsidiary	Clause (i)(c), (vii)(a), (vii)(b), (ix)(d), (xix) of annexure A to the Independent Auditor's Report
4	Argon Hotels Private Limited	U55101DL2007PTC1616 14	Subsidiary	Clause (i)(c), (vii)(a), (vii)(b), (ix)(d), (xix) of annexure A to the Independent Auditor's Report
5	Paulmech Hospitality Private Limited	U55101WB2010PTC151 700	Step down Subsidiary	Clause (i)(c), (vii)(b), (ix)(d), (xix) of annexure A to the Independent Auditor's Report
6	CASPIA Hotels Private Limited	U55209MH2005PTC155 010	Subsidiary	Clause (i)(c), (vii)(a), (vii)(b), (xix) of annexure A to the Independent Auditor's Report
7	Ascent Hotels Private Limited	U55101MH2005PTC154 475	Subsidiary	Clause (i)(c), (vii)(a), (ix)(d), (xix) of annexure A to the Independent Auditor's Report
8	SAMHI Hotels (Ahmedabad) Private Limited	U55101GJ2005PTC0453 97	Subsidiary	Clause (i)(c), (vii)(a), (vii)(b), (xix) of annexure A to the Independent Auditor's Report
9	Samhi Hotels (Gurgaon) Private Limited	U70109DL2006PTC1512 42	Subsidiary	Clause (i)(c), (vii)(a), (xix) of annexure A to the Independent Auditor's Report

Annexure VI - Statement of adjustments to restated consolidated financial information (Continued) (All amounts in Rupees millions, unless otherwise stated)

SAMHI Hotels Limited (Standalone financial statements)

Audit qualification in auditor's report for the respective year which do not require any corrective adjustments in the Restated Consolidated Financial Information

Audit qualification with respect to Other Legal and Regulatory Requirements

In our opinion, proper books of account as required by law have been kept by the Company so far as it appears from our examination of those books, except that the back-up of certain softwares/ applications which form part of the books of account and other relevant books and papers in electronic mode have not been maintained on the servers physically located in India. Further, in respect of certain softwares / applications, we are unable to comment on whether the back-up of the books of account and other relevant books and papers in electronic mode has been kept on servers physically located in India on a daily basis due to lack of availability of sufficient information/ evidence.

Audit qualification with respect to the internal financial controls with reference to standalone financial statements

According to the information and explanations given to us and based on our audit, the following material weaknesses have been identified in the operating effectiveness of the Company's internal controls with reference to financial statements as at 31 March 2023:

1. The Company's internal financial controls with reference to financial statements in respect of General Information Technology Controls (GITCs) and automated Information Technology Application Controls over the Company's Opera application software were not operating effectively as at 31 March 2023. This could potentially result in understatement / overstatement of revenue from operations in the Company's standalone financial statements.

2. The Company's internal financial controls with reference to financial statements in respect of reconciliation of amounts paid by the customers through credit card with receipts recorded in the books of account were not operating effectively as at 31 March 2023. This could potentially result in material misstatement in the carrying value of credit card receivables in the Company's standalone financial statements.

A 'material weakness' is a deficiency, or a combination of deficiencies, in internal financial control with reference to financial statements, such that there is a reasonable possibility that a material misstatement of the company's annual or interim financial statements will not be prevented or detected on a timely basis.

Statements / comments included in the Companies (Auditor's Report) Order, 2020, which do not require any corrective adjustments in the Restated Consolidated Financial Information

Clause (i) (c) of Companies (Auditor's Report) Order, 2020

According to the information and explanations given to us and on the basis of our examination of the records of the Company, the title deeds of immovable property disclosed in the standalone financial statements are not held in the name of the Company, details of which are as follows:

Relevent item in the balance sheet	Description of property	Gross carrying value	Held in the name of	Whether promoter, director or their relative or employee	Period held- indicate range, where appropriate	Reason for not being held in the name of the Company
Property, plant and equipment- Freehold land	4th Block, Municipal No.1/2, 59th 'C' Cross, 4th 'M' Block, Rajajinagar, Bangalore	INR 548.00 million	SAMHI Hotels Private Limited	No	April 2012	Refer Note 52 to the standalone financial statements
Property, plant and equipment- Freehold land	S.Nos. 153/5,153/6, 153/7, and 153/8 Mambakkam village, Sriperambudur Taluk, Kanchipuram district, Chennai	INR 235.10 million	SAMHI Hotels Private Limited	No	November 2011	Refer Note 52 to the standalone financial statements
Right of use assets (Land)	District center crossing, outer ring road, opposite Galaxy Toyota Haiderpur, Shalimar Bagh, New Delhi 110088	INR 322.13 million	Premier Inn India Private Limited	No	February 2011	Immovable property has been acquired during the current year from Argon Hotels Private Limited. Refer Note 52 to the standalone financial statements

The original title deeds are under lien with banks and financial institution for the loan facilities availed by the Company. Therefore, we could not verify those title deeds and have not received independent confirmation from banks.

Clause (vii) (a) of Companies (Auditor's Report) Order, 2020

The Company does not have liability in respect of Service tax, Duty of excise and Sales tax during the year since effective 1 July 2017, these statutory dues has been subsumed into GST.

According to the information and explanations given to us and on the basis of our examination of the records of the Company, in our opinion amounts deducted / accrued in the books of account in respect of undisputed statutory dues including Value Added Tax, Provident Fund, Employees State Insurance, Income-Tax, Cess or other statutory dues have generally been regularly deposited with the appropriate authorities, though there have been slight delays in a few cases of Provident Fund and Employee State Insurance. Undisputed statutory dues on account of Goods and Services tax have not been regularly deposited by the company with the appropriate authorities and there have been serious delays in a few cases. Further, in respect of Tax deducted at Source, the company has been irregular in depositing the sum due througout the year and the amount involved is Rs. 97.72 million.

As explained to us, the Company did not have any dues on account of Duty of Customs.

According to the information and explanations given to us and on the basis of our examination of the records of the Company, no undisputed amounts payable in respect of Goods and Service Tax, Value Added Tax, Provident Fund, Employees State Insurance, Income-Tax, Cess or other statutory dues were in arrears as at 31 March 2023 for a period of more than six months from the date they became payable, except as mentioned below:

Annexure VI - Statement of adjustments to restated consolidated financial information (Continued)

(All amounts in Rupees millions, unless otherwise stated)

Name of the statute	Nature of the dues	Amount	Period to which the amount relates	Due date	Date of payment
Income Tax Act, 1961	Tax deducted at source	INR 0.14 million	April 2021 - March 2022	Various dates	Not yet paid
The Employees' Provident Funds and Miscellaneous Provisions Act, 1952	Provident fund (Additional liability due to Supreme Court Judgement)	INR 0.14 million	March 2019	15 April 2019	Not yet paid
Central Goods and Services Tax Act, 2017, State Goods and Services Tax Act, 2017	Interest liability on Goods and Service Tax	INR 0.89 million	April 2020 - August 2021	Various dates	Not yet paid

Clause (vii) (b) of Companies (Auditor's Report) Order, 2020

According to the information and explanations given to us and on the basis of our examination of the records of the Company, statutory dues relating to Goods and Services Tax, Value Added Tax, Provident Fund, Employees State Insurance, Income-Tax, Cess or other statutory dues which have not been deposited on account of any dispute are as follows:

Name of the statute	Nature of the dues	Amount	Period to which the amount relates	Forum where dispute is pending
Income Tax Act, 1961	Addition to the taxable Income	INR 18.12 million	FY 2015-16	Commissioner of Income Tax (Appeals)

Clause (ix) (d) of Companies (Auditor's Report) Order, 2020

According to the information and explanations given to us and on an overall examination of the balance sheet of the Company, we report that no funds raised on short-term basis have been used for long-term purposes by the Company except for funding operations for the year.

Clause (xix) of Companies (Auditor's Report) Order, 2020

We draw attention to Note 48 to the standalone financial statements which explains that the Company has incurred losses in current year and previous year and has accumulated losses as at 31 March 2023. Further, the Company's current liabilities exceed its current assets as at 31 March 2023 by Rs. 3,614.48 million.

Further, it explains the management's assessment of going concern assumption and its assertion that based on best estimates made by it, the Company will continue as a going concern i.e. continue its operations and will be able to discharge its liabilities and realise its assets, for the foreseeable future.

On the basis of the above and according to the information and explanations given to us, on the basis of the financial ratios, ageing and expected dates of realisation of financial assets and payment of financial liabilities, other information accompanying the standalone financial statements, our knowledge of the Board of Directors and management plans and based on our examination of the evidence supporting the assumptions, nothing has come to our attention, which causes us to believe that any material uncertainty exists as on the date of the audit report that the Company is not capable of meeting its liabilities existing at the date of balance sheet as and when they fall due within a period of one year from the balance sheet date. We, however, state that this is not an assurance as to the future viability of the Company. We further state that our period is balance of any guarantee nor any assurance that all liabilities falling due within a period of one year from the balance sheet date, when they fall due.

Barque Hotels Private Limited

Audit qualification in auditor's report for the respective year which do not require any corrective adjustments in the Restated Consolidated Financial Information

Audit qualification with respect to Other Legal and Regulatory Requirements

In our opinion, proper books of account as required by law have been kept by the Company so far as it appears from our examination of those books. In respect of certain softwares/applications, we are unable to comment on whether the back-up of the books of account and other relevant books and papers in electronic mode has been kept on servers on a daily basis due to lack of availability of sufficient information/ evidence.

Audit qualification with respect to the internal financial controls with reference to financial statements

According to the information and explanations given to us and based on our audit, the following material weakness has been identified in the operating effectiveness of the Company's internal controls with reference to financial statements as at 31 March 2023:

The Company's internal financial controls with reference to financial statements in respect of General Information Technology Controls (GITCs) and automated Information Technology (IT) Application Controls over the Company's Oasis application software were not operating as at 31 March 2023. This could potentially result in understatement/ overstatement of revenue from operations.

A 'material weakness' is a deficiency, or a combination of deficiencies, in internal financial control with reference to financial statements, such that there is reasonable possibility that a material misstatement of the company's annual or interim financial statements will not be prevented or detected on a timely basis.

SAMHI Hotels Limited CIN U55101DL2010PLC211816 Annexure VI - Statement of adjustments to restated consolidated financial information (Continued) (All amounts in Rupees millions, unless otherwise stated)

Statements / comments included in the Companies (Auditor's Report) Order, 2020, which do not require any corrective adjustments in the Restated Consolidated Financial Information

Clause (i) (c) of Companies (Auditor's Report) Order, 2020

According to the information and explanations given to us and on the basis of our examination of the records of the Company, the title deeds of immovable properties (other than immovable properties where the Company is the lessee and the leases agreements are duly executed in favour of the lessee) disclosed in the financial statements are held in the name of the Company. However, original title deeds are under lien with lender. Therefore, we could not verify those title deeds and have not received independent confirmation from lender for the same.

Clause (vii) (a) of Companies (Auditor's Report) Order, 2020

The Company does not have liability in respect of Service tax, Duty of excise, Sales tax and Value Added tax during the year since effective 1 July 2017, these statutory dues has been subsumed into GST.

According to the information and explanations given to us and on the basis of our examination of the records of the Company, in our opinion amounts deducted / accrued in the books of account in respect of undisputed statutory dues including Goods and Services Tax ('GST') Provident Fund, Employees State Insurance, Income-Tax, Cess or other statutory dues have generally been regularly deposited with the appropriate authorities, though there have been slight delays in a few cases of Income Tax, Employees State Insurance, Professional Tax and Labour Welfare Fund. Further, in respect of GST, the Company has been irregular in depositing the sum due throughout the year and amount involved is INR 0.56 million.

As explained to us, the Company did not have any dues on account of Duty of Customs.

According to the information and explanations given to us and on the basis of our examination of the records of the Company, no undisputed amounts payable in respect of Goods and Services Tax, Provident Fund, Employees State Insurance, Income-Tax, Cess or other statutory dues were in arrears as at 31 March 2023 for a period of more than six months from the date they became payable, except as mentioned below:

Name of the statute	Nature of the dues	Amount	Period to which the amount relates	Due date	Date of payment
	Provident fund (Additional liability due to Supreme court judgement)	INR 0.18 million	March 2019	15 April 2019	Not yet paid
Central Goods and Services Tax Act, 2017 and State Goods and Services Tax Act, 2017	Interest liability on Goods and Services Tax	INR 0.56 million	April 2021 - March 2022	#	Not yet paid

These amounts have fallen due at various points of time during the previous year.

Clause (vii) (b) of Companies (Auditor's Report) Order, 2020

According to the information and explanations given to us and on the basis of our examination of the records of the Company, statutory dues relating to Goods and Services Tax, Provident Fund, Employees State Insurance, Income-Tax, Cess or other statutory dues which have not been deposited on account of any dispute are as follows:

Name of the statute	Nature of the dues	Amount	Period to which the amount relates (Financial Year)	Forum where dispute is pending
Income Tax Act, 1961	Penalty u/s 271C	INR 0.12 million	2015-16	Commissioner of Income Tax (Appeals)
Income Tax Act, 1961	Act, 1961 Penalty u/s 271C INR 1.01		2016-17	Commissioner of Income Tax (Appeals)
Income Tax Act, 1961 Addition to the taxable income		INR 296.97 million*	2016-17	Commissioner of Income Tax (Appeals)

*Amounts represents additions to taxable income

Clause (ix) (d) of Companies (Auditor's Report) Order, 2020

According to the information and explanations given to us, and the procedures performed by us, and on an overall examination of the balance sheet of the Company, we report that the Company has used funds raised on short-term basis aggregating to INR 344.73 million for long-term purposes.

Clause (xix) of Companies (Auditor's Report) Order, 2020

We draw attention to Note 49 to the financial statements which explains that the Company has incurred losses in the current year and previous year and has accumulated losses as at 31 March 2023. Further, the Company's current liabilities exceed its current assets as at 31 March 2023 by INR 464.06 million.

Futher, it explains the management's assessment of going concern assumption and its assertion that based on best estimates made by it, the Company will continue as a going concern i.e. continue its operations and will be able to discharge its liabilities and realise its assets, for forseeable future.

On the basis of the above and according to the information and explanations given to us, on the basis of the financial ratios, ageing and expected dates of realisation of financial assets and payment of financial liabilities, other information accompanying the financial statements, our knowledge of the Board of Directors and management plans and based on our examination of the evidence supporting the assumptions, nothing has come to our attention, which causes us to believe that any material uncertainty exists as on the date of the audit report that the Company is not capable of meeting its liabilities existing at the date of balance sheet as and when they fall due within a period of one year from the balance sheet date. We, however, state that this is not an assurance as to the future viability of the Company. We further state that our reporting is based on the facts up to the date of the audit report and we neither give any guarantee nor any assurance that all liabilities falling due within a period of one year from the balance sheet date, well, but the date of the audit report and we neither give any guarantee nor any assurance that all liabilities falling due within a period of one year from the balance sheet date, well get discharged by the Company as and when they fall due.

Annexure VI - Statement of adjustments to restated consolidated financial information (Continued)

(All amounts in Rupees millions, unless otherwise stated)

Argon Hotels Private Limited

Audit qualification in auditor's report for the respective year which do not require any corrective adjustments in the Restated Consolidated Financial Information

Audit qualification with respect to Other Legal and Regulatory Requirements

In our opinion, proper books of account as required by law have been kept by the Company so far as it appears from our examination of those books, except that the back-up of certain softwares / applications which form part of the 'books of account and other relevant books and papers in electronic mode' has not been kept on the servers physically located in India. Further, in respect of certain softwares / applications, we are unable to comment on whether the back-up of the books of account and other relevant books and papers in electronic mode has been kept on servers physically located in India on a daily basis due to lack of availability of sufficient information/ evidence.

Audit qualification with respect to the internal financial controls with reference to financial statements

According to the information and explanations given to us and based on our audit, the following material weakness have been identified in the operating effectiveness of the Company's internal controls with reference to financial statements as at 31 March 2023:

The Company's internal financial controls with reference to financial statements in respect of General Information Technology Controls (GITCs) and automated Information Technology Application Controls over the Company's Opera application software were not operating effectively as at 31 March 2023. This could potentially result in understatement / overstatement of revenue from operations in the company's financial statements.

A 'material weakness' is a deficiency, or a combination of deficiencies, in internal financial control with reference to financial statements, such that there is a reasonable possibility that a material misstatement of the company's annual or interim financial statements will not be prevented or detected on a timely basis.

Statements / comments included in the Companies (Auditor's Report) Order, 2020, which do not require any corrective adjustments in the Restated Consolidated Financial Information

Clause (i) (c) of Companies (Auditor's Report) Order, 2020

According to the information and explanations given to us and on the basis of our examination of the records of the Company, the title deeds of immovable properties as disclosed in the financial statements are not held in the name of the Company, details of which are as follows:

Description of property	Gross carrying value	Held in the name of	Whether promoter, director or their relative or employee	Period held- indicate range, where appropriate	Reason for not being held in the name of the Company. Also indicate if in dispute
Freehold land at Survey No.13/1A/2A/11/2 and parts of Survey No.1311 A/2A/11, Mundhwa - Kharadi Rd, Thite Nagar, Kharadi, Pune, Maharashtra 411014	INR 219.00 million	Premier Inn India Private Limited	No	October 2008	Refer Note 50 to the financial statements
Freehold land at Survey No 11/14 Plot B C&E Anjuna, Simvaddo Goa 403509	INR 126.00 million	Premier Inn India Private Limited	No	July 2011	Refer Note 50 to the financial statements
Right of use assets at 3-A1 Kundanahalli Main Road Mahadevpura, opposite Ifb Campus, Whitefield, Bengaluru, Karnataka 560048	INR 168.28 million	True Value Hotels India Private Limited	No	September 2008	Refer Note 50 to the financial statements

The original title deeds are under lien with banks for the loan facilities availed by the Company. Therefore, we could not verify those title deeds and have not received independent confirmation from banks.

Clause (vii) (a) of Companies (Auditor's Report) Order, 2020

The Company does not have liability in respect of Service tax, Duty of excise and Sales tax during the year since effective 1 July 2017, these statutory dues has been subsumed into GST.

According to the information and explanations given to us and on the basis of our examination of the records of the Company, in our opinion amounts deducted / accrued in the books of account in respect of undisputed statutory dues including Goods and Service Tax, Value added tax, Provident Fund, Employees State Insurance, Income-Tax, Cess and other statutory dues have generally been regularly deposited by the Company with the appropriate authorities, though there have been slight delays in a few cases of Provident Fund, Employees State Insurance, Tax Deducted at Source and Value added tax. As explained to us, the Company did not have any dues on account of Duty of Customs.

According to the information and explanations given to us and on the basis of our examination of the records of the Company, no undisputed amounts payable in respect of Goods and Service Tax, Provident Fund, Employees State Insurance, Income-Tax, Value added tax, Cess and other statutory dues were in arrears as at 31 March 2023 for a period of more than six months from the date they became payable, except as mentioned below:

Name of the statute	Nature of the dues	Amount	Period to which the amount relates	Due date	Date of payment
The Employees' Provident Funds and Miscellaneous Provisions Act, 1952	Provident Fund (additional liability due to Supreme Court judgement)	INR 0.23 million	March 2019	15 April 2019	Not paid yet
Central Goods and Services Tax Act, 2017, State Goods and Services Tax Act, 2017 and Integrated Goods and Services Tax Act, 2017	Interest liability on Goods and Services Tax	INR 1.53 million	July 2017 to March 2022	#	Not paid yet

These amounts have fallen due at various points of time during ealier years.

Annexure VI - Statement of adjustments to restated consolidated financial information (Continued)

(All amounts in Rupees millions, unless otherwise stated)

Clause (vii) (b) of Companies (Auditor's Report) Order, 2020

According to the information and explanations given to us and on the basis of our examination of the records of the Company, statutory dues relating to Goods and Service Tax, Provident Fund, Employees State Insurance, Income-Tax, Value added tax, Cess and other statutory dues which have not been deposited on account of any dispute are as follows:

Name of the statute	Nature of the dues	Amount	Amount paid under protest	Period to which the amount relates	Forum where dispute is pending
Income Tax Act, 1961	Addition to the taxable income	INR 76.81 million	INR 15.36 million	AY 2017-18	Commissioner of Income Tax (Appeals)

Clause (ix) (d) of Companies (Auditor's Report) Order, 2020

According to the information and explanations given to us, and the procedures performed by us, and on an overall examination of the balance sheet of the company, we report that the company has used funds raised on short term basis aggregating to Rs. 174.41 million for long term purposes.

Clause (xix) of Companies (Auditor's Report) Order, 2020

We draw attention to Note 41 to the financial statements which explains that the Company has accumulated losses as at 31 March 2023. Further, the Company's current liabilities exceed its current assets as at 31 March 2023 by Rs. 224.09 million.

Further, it explains the management's assessment of going concern assumption and its assertion that based on best estimates made by it, the Company will continue as a going concern i.e. continue its operations and will be able to discharge its liabilities and realise its assets, for the foreseeable future.

On the basis of the above and according to the information and explanations given to us, on the basis of the financial ratios, ageing and expected dates of realisation of financial assets and payment of financial liabilities, other information accompanying the financial statements, our knowledge of the Board of Directors and management plans and based on our examination of the evidence supporting the assumptions, nothing has come to our attention, which causes us to believe that any material uncertainty exists as on the date of the audit report that the Company is not capable of meeting its liabilities existing at the date of balance sheet date. We, however, state that this is not an assurance as to the future viability of the Company. We further state that our reporting is based on the facts up to the date of the audit report and we neither give any guarantee nor any assurance that all liabilities falling due within a period of one year from the balance sheet date, will get discharged by the Company as and when they fall due.

SAMHI JV Business Hotels Private Limited

Audit qualification in auditor's report for the respective year which do not require any corrective adjustments in the Restated Consolidated Financial Information

Audit qualification with respect to Other Legal and Regulatory Requirements

In our opinion, proper books of account as required by law have been kept by the Company so far as it appears from our examination of those books, except that the back-up of certain softwares / applications which form part of the 'books of account and other relevant books and papers in electronic mode' has not been kept on the servers physically located in India. Further, in respect of certain softwares / applications, we are unable to comment on whether the back-up of the books of account and other relevant books and papers in electronic mode has been kept on servers physically located in India on a daily basis due to lack of availability of sufficient information/ evidence.

Audit qualification with respect to the internal financial controls with reference to financial statements

According to the information and explanations given to us and based on our audit, the following material weakness has been identified in the operating effectiveness of the Company's internal controls with reference to financial statements as at 31 March 2023:

The Company's internal financial controls with reference to financial statements in respect of General Information Technology Controls (GITCs) and automated Information Technology (IT) Application Controls over the Company's Opera application software were not operating effectively as at 31 March 2023. This could potentially result in understatement / overstatement of revenue from operations.

A 'material weakness' is a deficiency, or a combination of deficiencies, in internal financial control with reference to financial statements, such that there is a reasonable possibility that a material misstatement of the company's annual or interim financial statements will not be prevented or detected on a timely basis.

Statements / comments included in the Companies (Auditor's Report) Order, 2020, which do not require any corrective adjustments in the Restated Consolidated Financial Information

Clause (i) (c) of Companies (Auditor's Report) Order, 2020

According to the information and explanations given to us and on the basis of our examination of the records of the Company, the title deeds of immovable property disclosed in the financial statements are held in the name of the Company. However, original title deeds are under lien with lender. Therefore, we could not verify those title deeds and have not received independent confirmation from the lender.

Clause (vii) (a) of Companies (Auditor's Report) Order, 2020

The Company does not have liability in respect of Service tax, Duty of excise, Value Added Tax and Sales tax during the year since effective 1 July 2017, these statutory dues has been subsumed into GST.

According to the information and explanations given to us and on the basis of our examination of the records of the Company, in our opinion amounts deducted / accrued in the books of account in respect of undisputed statutory dues including Goods and Services Tax, Provident Fund, Employees State Insurance, Income-Tax, Cess or other statutory dues have generally been regularly deposited with the appropriate authorities, though there have been slight delays in a few cases of Goods and Services Tax, Provident Fund, Employees State Insurance and Income-Tax.

As explained to us, the Company did not have any dues on account of Duty of Customs.

According to the information and explanations given to us and on the basis of our examination of the records of the Company, no undisputed amounts payable in respect of Goods and Services Tax, Provident Fund, Employees State Insurance, Income-Tax, Cess or other statutory dues were in arrears as at 31 March 2023 for a period of more than six months from the date they became payable, except as mentioned below:

Name of the statute	Nature of the dues	Amount	Period to which the amount relates	Due date	Date of payment
Funds and Miscellaneous	Provident fund (Additional liability due to Supreme Court Judgement)	INR 0.29 million	March 2019	15 April 2019	Not yet paid
Central Goods and Services Tax Act, 2017 and State Goods and Services Tax Act, 2017	Interest liability on Goods and Services Tax	INR 0.67 million	April 2021 - March 2022	#	Not yet paid

These amounts have fallen due at various points of time during the previous year

Annexure VI - Statement of adjustments to restated consolidated financial information (Continued) (All amounts in Rupees millions, unless otherwise stated)

Clause (vii) (b) of Companies (Auditor's Report) Order, 2020

According to the information and explanations given to us and on the basis of our examination of the records of the Company, statutory dues relating to Goods and Services Tax, Provident Fund, Employees State Insurance, Income-Tax, Cess or other statutory dues which have not been deposited on account of any dispute are as follows:

Name of the statute	Nature of the dues	Amount	Period to which the amount relates	Forum where dispute is pending
Finance Act 1994	Excess availment of CENVAT credit and short payment of service tax	INR 89.30 million (Including Interest)	2014-15 to 2017-18	Commissioner of Goods and Service Tax (Appeals)

Clause (ix) (d) of Companies (Auditor's Report) Order, 2020

According to the information and explanations given to us, and the procedures performed by us, and on an overall examination of the financial statements of the Company, we report that during the year, the Company has used funds raised on short term basis aggregating to INR 405.60 million for long term purposes.

Clause (xix) of Companies (Auditor's Report) Order, 2020

We draw attention to Note 41 to the financial statements which explains that the Company has incurred losses in current year and previous year and has accumulated losses as at 31 March 2023. Further, the Company's current liabilities exceed its current assets as at 31 March 2023 by INR 575.82 million.

Further, it explains the management's assessment of going concern assumption and its assertion that based on best estimates made by it, the Company will continue as a going concern i.e. continue its operations and will be able to discharge its liabilities and realise its assets, for the foreseeable future.

On the basis of the above and according to the information and explanations given to us, on the basis of the financial ratios, ageing and expected dates of realisation of financial assets and payment of financial liabilities, other information accompanying the financial statements, our knowledge of the Board of Directors and management plans and based on our examination of the evidence supporting the assumptions, nothing has come to our attention, which causes us to believe that any material uncertainty exists as on the date of the audit report that the Company is not capable of meeting its liabilities existing at the date of balance sheet date. We, however, state that this is not an assurance as to the future viability of the Company. We further state that our reporting is based on the facts up to the date of the audit report and we neither give any guarantee nor any assurance that all liabilities falling due within a period of one year from the balance sheet date, will get discharged by the Company as and when they fall due.

SAMHI Hotels (Gurgaon) Private Limited

Audit qualification in auditor's report for the respective year which do not require any corrective adjustments in the Restated Consolidated Financial Information

Audit qualification with respect to Other Legal and Regulatory Requirements

In our opinion, proper books of account as required by law have been kept by the Company so far as it appears from our examination of those books, except that the back-up of certain softwares/ applications which form part of the 'books of account and other relevant books and papers in electronic mode' have not been maintained on the servers physically located in India. Further, in respect of one software / application, we are unable to comment on whether the back-up of the books of account and other relevant books and papers in electronic mode has been kept on servers on a daily basis due to lack of availability of sufficient information / evidence.

Audit qualification with respect to the internal financial controls with reference to financial statements

According to the information and explanations given to us and based on our audit, the following material weakness has been identified in the operating effectiveness of the Company's internal controls with reference to financial statements as at 31 March 2023:

The Company's internal financial controls with reference to financial statements in respect of General Information Technology Controls (GITCs) and automated Information Technology (IT) Application Controls over the Company's Opera Application software were not operating effectively as at 31 March 2023. This could potentially result in understatement / overstatement of revenue from operations.

A 'material weakness' is a deficiency, or a combination of deficiencies, in internal financial control with reference to financial statements, such that there is a reasonable possibility that a material misstatement of the company's annual or interim financial statements will not be prevented or detected on a timely basis.

Statements / comments included in the Companies (Auditor's Report) Order, 2020, which do not require any corrective adjustments in the Restated Consolidated Financial Information

Clause (i) (c) of Companies (Auditor's Report) Order, 2020

According to the information and explanations given to us and on the basis of our examination of the records of the Company, the title deeds of immovable property ("Freehold Land") disclosed in the financial statements are not held in the name of the Company, details of which are as follows:

Description of property	Gross carrying value	Held in the name of	Whether promoter, director or their relative or employee	Period held- indicate range, where appropriate	Reason for not being held in the name of the Company. Also, Indicate if in dispute
Khasra No. 22/1/2/1/1, 2/1/1, 3, 4/1 in the revenue estate of village Mollahera, Distt Gurugram	INR 801.80 million	Milestone Landbase Estates Private Limited	No	04 August 2009	Refer Note 43 to the financials statements.

However, original title deeds are under lien with bank for the loan facilities availed by the Company. Therefore, we could not verify those title deeds and have not received independent confirmation from bank for the same.

Clause (vii) (a) of Companies (Auditor's Report) Order, 2020

The Company does not have liability in respect of Service tax, Duty of excise and Sales tax during the year since effective 1 July 2017, these statutory dues has been subsumed into GST.

According to the information and explanations given to us and on the basis of our examination of the records of the Company, in our opinion amounts deducted / accrued in the books of account in respect of undisputed statutory dues including Goods and Services Tax (GGT), Value Added Tax, Provident Fund, Employees State Insurance, Income-Tax, Cess or other statutory dues have generally been regularly deposited with the appropriate authorities, though there have been slight delays in a few cases of Income-Tax. Further in respect of interest on Goods and Services Tax, the Company has been irregular in depositing the sum due throughout the year and the amount involved is INR 0.42 million.

As explained to us, the Company did not have any dues on account of Duty of Customs.

According to the information and explanations given to us and on the basis of our examination of the records of the Company, no undisputed amounts payable in respect of Goods and Services Tax ('GST'), Value Added Tax, Provident Fund, Employees State Insurance, Income-Tax, Cess or other statutory dues were in arrears as at 31 March 2023 for a period of more than six months from the date they became payable, except as mentioned below:

Annexure VI - Statement of adjustments to restated consolidated financial information (Continued)

(All amounts in Rupees millions, unless otherwise stated)

Name of the statute	Nature of the dues	Amount	Period to which the amount relates	Due date	Date of payment
Provisions Act, 1952	Provident fund	INR 0.12 million	March 2019	15 April 2019	Not yet paid
Central Goods and Services Tax Act, 2017 and State Goods and Services Tax Act, 2017	Interest liability on Goods and Services Tax	INR 0.42 million	April 2022 - August 2022	20 September 2022	Not yet paid

Clause (xix) of Companies (Auditor's Report) Order, 2020

We draw attention to Note 37 to the financial statements which explains that the Company has incurred losses in current year and previous year and has accumulated losses as at 31 March 2023. Further, the Company's current liabilities exceed its current assets as at 31 March 2023 by INR 173.52 million.

Further, it explains the management's assessment of going concern assumption and its assertion that based on best estimates made by it, the Company will continue as a going concern i.e. continue its operations and will be able to discharge its liabilities and realise its assets, for the foreseeable future.

On the basis of the above and according to the information and explanations given to us, on the basis of the financial ratios, ageing and expected dates of realisation of financial assets and payment of financial liabilities, other information accompanying the financial statements, our knowledge of the Board of Directors and management plans and based on our examination of the evidence supporting the assumptions, nothing has come to our attention, which causes us to believe that any material uncertainty exists as on the date of the audit report that the Company is not capable of meeting its liabilities existing at the date of balance sheet as and when they fall due within a period of one year from the balance sheet date. We, however, state that this is not an assurance as to the future viability of the Company. We further state that our reporting is based on the facts up to the date of the audit report and we neither give any guarantee nor any assurance that all liabilities falling due within a period of one year from the balance sheet date, will get discharged by the Company as and when they fall due.

Ascent Hotels Private Limited

Emphasis of matter paragraph in auditor's report for the respective year which requires any corrective adjustments in the Restated Consolidated Financial Information

We draw attention to Note 44 to the financial statements which indicates that the comparative information presented as at 1 April 2021 and as at and for the year ended 31 March 2022 has been restated to correct the prior period error pertaining to measurement for Optionally Convertible Redeemable Debentures.

Our Opinion is not modified in respect of this matter.

Audit qualification in auditor's report for the respective year which do not require any corrective adjustments in the Restated Consolidated Financial Information

Audit qualification with respect to Other Legal and Regulatory Requirements

In our opinion, proper books of account as required by law have been kept by the Company so far as it appears from our examination of those books, except that the back-up of certain softwares/ applications which form part of the 'books of account and other relevant books and papers in electronic mode' have not been maintained on the servers physically located in India.

Audit qualification with respect to the internal financial controls with reference to financial statements

According to the information and explanation given to us and based on our audit, the following material weaknesses have been identified as at as at 31 March 2023:-

1. The Company did not have an appropriate internal control system in regard to measurement of Optionally convertible redeemable debentures in accordance with IND AS 109 which has resulted in restatement of the corresponding figures relating to year end 31 March 2022 and as at 1 April 2021 in the financial statements for the year ended 31 March 2023.

2. The Company's internal financial controls with reference to financial statements in respect of General Information Technology Controls (GITCs) and automated Information Technology Application Controls over the Company's Opera Application software were not operating effectively as at 31 March 2023. This could potentially result in understatement / overstatement of revenue from operations in the Company's financial statements.

A 'material weakness' is a deficiency, or a combination of deficiencies, in internal financial control with reference to financial statements, such that there is a reasonable possibility that a material misstatement of the company's annual or interim financial statements will not be prevented or detected on a timely basis.

Statements / comments included in the Companies (Auditor's Report) Order, 2020, which do not require any corrective adjustments in the Restated Consolidated Financial Information

Clause (i) (c) of Companies (Auditor's Report) Order, 2020

According to the information and explanations given to us and on the basis of our examination of the records of the Company, the title deeds of immovable properties disclosed in the financial statements are held in the name of the Company. However, original title deeds are under lien with banks for the loan facilities availed by the Company. Therefore, we could not verify those title deeds. However, we have received independent confirmation from security trustee.

Clause (vii) (a) of Companies (Auditor's Report) Order, 2020

The Company does not have liability in respect of Service tax, Duty of excise and Sales tax during the year since effective 1 July 2017, these statutory dues has been subsumed into GST.

According to the information and explanations given to us and on the basis of our examination of the records of the Company, in our opinion amounts deducted / accrued in the books of account in respect of undisputed statutory dues including Goods and Services Tax, Value added tax, Provident Fund, Employees State Insurance, Income-Tax, or Cess or other statutory dues have been generally been regularly deposited by the Company with the appropriate authorities though there have been slight delays in few cases of Provident Fund, Employee State Insurance, Professional tax and Goods and Service tax. Further in respect of tax deducted at source and interest on Goods and services tax, the Company has been irregular in depositing the sum due throughout the year and the amount involved is Rs. 53.46 millions and 1.56 millions respectively.

As explained to us, the Company did not have any dues on account of Duty of Customs.

According to the information and explanations given to us and on the basis of our examination of the records of the Company, no undisputed amounts payable in respect of Goods and Service Tax, Value added tax, Provident Fund, Employees State Insurance, Income-Tax, Duty of Customs or Cess or other statutory dues were in arrears as at 31 March 2023 for a period of more than six months from the date they became payable, except as mentioned below:

Name of the statute	Nature of the dues	Amount	Period to which the amount relates	Due date	Date of payment
The Employees' Provident Funds And Miscellaneous Provisions Act, 1952	Provident fund (Additional liability due to Supreme Court Judgement)	INR 0.31 million	March 2019	15 April 2019	Not yet paid
Income Tax Act, 1961	TDS Liability	INR 11.98 million	March 2022 to August 2022	Various dates	Not yet paid
Income Tax Act, 1961	Interest on TDS	INR 0.62 million	March 2022 to August 2022	Various dates	Not yet paid
Central Goods and Service Tax Act, 2017 and State Goods and Service Tax Act, 2017	Interest Liability on GST Reversal	INR 1.18 million	July 2017 to August 2022	Various dates	Not yet paid

Annexure VI - Statement of adjustments to restated consolidated financial information (Continued) (All amounts in Rupees millions, unless otherwise stated)

Clause (ix) (d) of Companies (Auditor's Report) Order, 2020

According to the information and explanations given to us, and the procedures performed by us, and on an overall examination of the financial statements of the company, we report that the company has used funds raised on short term basis aggregating to Rs. 115.78 millions for long-term purposes.

Clause (xix) of Companies (Auditor's Report) Order, 2020

We draw attention to Note 38 to the financial statements which explains that the Company has incurred losses in current year and previous year and has accumulated losses as at 31 March 2023. Further, the Company's current liabilities exceed its current assets as at 31 March 2023 by Rs. 760.81.

Further, it explains the management's assessment of going concern assumption and its assertion that based on best estimates made by it, the Company will continue as a going concern i.e. continue its operations and will be able to discharge its liabilities and realise its assets, for the foreseeable future.

On the basis of the above and according to the information and explanations given to us, on the basis of the financial ratios, ageing and expected dates of realisation of financial assets and payment of financial liabilities, other information accompanying the financial statements, our knowledge of the Board of Directors and management plans and based on our examination of the evidence supporting the assumptions, nothing has come to our attention, which causes us to believe that any material uncertainty exists as on the date of the audit report that the Company is not capable of meeting its liabilities existing at the date of balance sheet as and when they fall due within a period of one year from the balance sheet date. We, however, state that this is not an assurance as to the future viability of the Company. We further state that our reporting is based on the facts up to the date of the audit report and we neither give any guarantee nor any assurance that all liabilities falling due within a period of one year from the balance sheet date, will get discharged by the Company as and when they fall due.

SAMHI Hotels (Ahmedabad) Private Limited

Audit qualification in auditor's report for the respective year which do not require any corrective adjustments in the Restated Consolidated Financial Information

Audit qualification with respect to Other Legal and Regulatory Requirements

In our opinion, proper books of account as required by law have been kept by the Company so far as it appears from our examination of those books, except that the back-up of certain softwares / applications which form part of the 'books of account and other relevant books and papers in electronic mode' has not been kept on the servers physically located in India. Further, in respect of certain softwares / applications, we are unable to comment on whether the back-up of the books of account and other relevant books and papers in electronic mode has been kept on servers physically located in India on a daily basis due to lack of availability of sufficient information/ evidence.

Audit qualification with respect to the internal financial controls with reference to financial statements

According to the information and explanations given to us and based on our audit, the following material weakness haves been identified in the operating effectiveness of the Company's internal controls with reference to financial statements as at 31 March 2023:

The Company's internal financial controls with reference to financial statements in respect of General Information Technology Controls (GITCs) and automated Information Technology (IT) Application Controls over the Company's Opera Application software were not operating effectively as at 31 March 2023. This could potentially result in understatement / overstatement of revenue from operations.

A 'material weakness' is a deficiency, or a combination of deficiencies, in internal financial control with reference to financial statements, such that there is a reasonable possibility that a material misstatement of the company's annual or interim financial statements will not be prevented or detected on a timely basis.

Statements / comments included in the Companies (Auditor's Report) Order, 2020, which do not require any corrective adjustments in the Restated Consolidated Financial Information

Clause (i) (c) of Companies (Auditor's Report) Order, 2020

According to the information and explanations given to us and on the basis of our examination of the records of the Company, the title deed of immovable property (other than immovable properties where the Company is the lessee and the leases agreements are duly executed in favour of the lessee) disclosed in the financial statements is held in the name of the Company. However, original title deed of land is under lien with the financial institution for the loan facilities availed by the Company. Therefore, we could not verify that title deed and has not received independent confirmation from financial institution.

SAMHI Hotels Limited CIN U55101DL2010PLC211816 Annexure VI - Statement of adjustments to restated consolidated financial information (Continued)

(All amounts in Rupees millions, unless otherwise stated)

Clause (vii) (a) of Companies (Auditor's Report) Order, 2020

The Company does not have liability in respect of Service tax, Duty of excise, Sales tax and Value added tax during the year since effective 1 July 2017, these statutory dues has been subsumed into GST.

According to the information and explanations given to us and on the basis of our examination of the records of the Company, in our opinion amounts deducted / accrued in the books of account in respect of undisputed statutory dues including Goods and Service Tax, Provident Fund, Employees State Insurance, Income-Tax, Cess or other statutory dues have generally been regularly deposited with the appropriate authorities, though there have been slight delays in a few cases of Goods and Service Tax, Provident Fund, Employees State Insurance and Professional Tax. Further in respect of Income-Tax, the Company has been irregular in depositing the sum due for 6 months and the amount involved is Rs. 21.69 millions.

As explained to us, the Company did not have any dues on account of Duty of Customs.

According to the information and explanations given to us and on the basis of our examination of the records of the Company, no undisputed amounts payable in respect of Goods and Service Tax, Provident Fund, Employees State Insurance, Income-Tax, Cess or other statutory dues were in arrears as at 31 March 2023 for a period of more than six months from the date they became payable, except as mentioned below:

Name of the statute	Nature of the dues	Amount	Period to which the amount relates	Due date	Date of payment
The Employees' Provident Funds and Miscellaneous Provisions Act, 1952	Provident fund	INR 0.27 million	March 2019	15 April 2019	Not yet paid
Central Goods and Service Tax Act, 2017 and State Goods and Service Tax Act, 2017	Interest Liability on Goods and Service Tax	INR 0.30 million	December 2017 to August 2021	#	Not yet paid
Telangana State Industrial Infrastucture Corporation Ltd	Property Tax	INR 2.24 million	FY 2021-22	30 April 2021	Not yet paid
Telangana State Industrial Infrastucture Corporation Ltd	Interest liability on Property Tax	INR 0.27 million	FY 2021-22	26 April 2022	Not yet paid
Telangana State Industrial Infrastucture Corporation Ltd	Property Tax	INR 2.24 million	FY 2022-23	26 April 2022	Not yet paid
Telangana State Industrial Infrastucture Corporation Ltd	Interest liability on Property Tax	INR 0.81 million	FY 2022-23	26 April 2022	Not yet paid

#These amounts have fallen due at various points of time during the previous and current year.

Clause (vii) (b) of Companies (Auditor's Report) Order, 2020

According to the information and explanations given to us and on the basis of our examination of the records of the Company, statutory dues relating to Goods and Service Tax which have not been deposited on account of any dispute are as follows:

Name of the statute	Nature of the dues	Amount	Period to which the amount relates	Forum where dispute is pending
Central Goods and Services Tax Act, 2017	Penalty on delay in deposit of GST	INR 26.50 million	April 2020 to December 2020 (except July 2020)	Commissioner (Appeals-I) Customs, Central Tax, Hyderabad

Clause (xix) of Companies (Auditor's Report) Order, 2020

We draw attention to Note 41 to the financial statements which explains that the Company has incurred losses in current year and previous year and has accumulated losses as at 31 March 2023. Further, the Company's current liabilities exceed its current assets as at 31 March 2023 by Rs. 788.85 millions.

Further, it explains the management's assessment of going concern assumption and its assertion that based on best estimates made by it, the Company will continue as a going concern i.e. continue its operations and will be able to discharge its liabilities and realise its assets, for the foreseeable future.

On the basis of the above and according to the information and explanations given to us, on the basis of the financial ratios, ageing and expected dates of realisation of financial assets and payment of financial liabilities, other information accompanying the financial statements, our knowledge of the Board of Directors and management plans and based on our examination of the evidence supporting the assumptions, nothing has come to our attention, which causes us to believe that any material uncertainty exists as on the date of the audit report that the Company is not capable of meeting its liabilities existing at the date of balance sheet as and when they fall due within a period of one year from the balance sheet date. We, however, state that this is not an assurance as to the future viability of the Company. We further state that our reporting is balance sheet date. We, however, state that this falling due within a period of one year from the balance sheet date, will get discharged by the Company as and when they fall due.

Annexure VI - Statement of adjustments to restated consolidated financial information (Continued) (All amounts in Rupees millions, unless otherwise stated)

(in amounts in Rupces minions, amess on

CASPIA Hotels Private Limited

Audit qualification in auditor's report for the respective year which do not require any corrective adjustments in the Restated Consolidated Financial Information

Audit qualification with respect to Other Legal and Regulatory Requirements

In our opinion, proper books of account as required by law have been kept by the Company so far as it appears from our examination of those books, except that the back-up of certain softwares/ applications which form part of the 'books of account and other relevant books and papers in electronic mode' has not been kept on the servers physically located in India.

Audit qualification with respect to the internal financial controls with reference to financial statements

According to the information and explanations given to us and based on our audit, the following material weakness have been identified in the operating effectiveness of the Company's internal controls with reference to financial statements as at 31 March 2023:

The Company's internal financial controls with reference to financial statements in respect of General Information Technology Controls (GITCs) and automated Information Technology (IT) Application Controls over the Company's Opera Application software were not operating effectively as at 31 March 2023. This could potentially result in understatement / overstatement of revenue from operations.

A 'material weakness' is a deficiency, or a combination of deficiencies, in internal financial control with reference to financial statements, such that there is a reasonable possibility that a material misstatement of the company's annual or interim financial statements will not be prevented or detected on a timely basis.

Statements / comments included in the Companies (Auditor's Report) Order, 2020, which do not require any corrective adjustments in the Restated Consolidated Financial Information

Clause (i) (c) of Companies (Auditor's Report) Order, 2020

According to the information and explanations given to us and on the basis of our examination of the records of the Company, the title deeds of immovable properties disclosed in the financial statements are held in the name of the Company. However, original title deeds are under lien with banks for the loan facilities availed by the Company. Therefore, we could not verify those title deeds and have not received independent confirmation from banks.

Clause (vii) (a) of Companies (Auditor's Report) Order, 2020

The Company does not have liability in respect of Service tax, Duty of excise and Sales tax during the year since effective 1 July 2017, these statutory dues has been subsumed into GST.

According to the information and explanations given to us and on the basis of our examination of the records of the Company, in our opinion amounts deducted / accrued in the books of account in respect of undisputed statutory dues including Goods and Service Tax ('GST'), Value Added Tax, Provident Fund, Employees State Insurance, Income-Tax, Cess or other statutory dues have generally been regularly deposited with the appropriate authorities, though there have been slight delays in a few cases of Goods and Service Tax ('GST'), Provident Fund, Employees State Insurance, Income-Tax and Professional Tax.

As explained to us, the Company did not have any dues on account of Duty of Customs.

According to the information and explanations given to us and on the basis of our examination of the records of the Company, no undisputed amounts payable in respect of Goods and Service Tax ('GST'), Value Added Tax, Provident Fund, Employees State Insurance, Income-Tax, Cess or other statutory dues were in arrears as at 31 March 2023 for a period of more than six months from the date they became payable, except as mentioned below:

Name of the statute	Nature of the dues	Amount	Period to which the amount relates	Due date	Date of payment
The Employees' Provident Funds and Miscellaneous Provisions Act, 1952	Provident fund	INR 0.34 million	March 2019	15 April 2019	Not yet paid

Clause (vii) (b) of Companies (Auditor's Report) Order, 2020

According to the information and explanations given to us and on the basis of our examination of the records of the Company, statutory dues relating to Goods and Service Tax ('GST'), Value Added Tax, Provident Fund, Employees State Insurance, Income-Tax, Cess or other statutory dues which have not been deposited on account of any dispute are as follows:

Name of the statute	Nature of the dues	Amount	Paid under protest	Period to which the amount relates	Forum where dispute is pending
Income Tax Act, 1961	Unexplained sundry creditors and interest on delay in deposit of statutory dues	INR 9.17 million	INR 4.50 million	FY 2015-16	Commissioner of Income Tax (Appeals)
Income Tax Act, 1961	Unexplained expenditure under section 69C	INR 2.46 million	INR 0.49 million	FY 2016-17	Commissioner of Income Tax (Appeals)
Income Tax Act, 1961	Unexplained expenditure under section 69C	INR 11.36 million	-	FY 2017-18	Commissioner of Income Tax (Appeals)

Clause (xix) of Companies (Auditor's Report) Order, 2020

We draw attention to Note 40 to the financial statements which explains that the Company has incurred losses in current year and previous year and has accumulated losses as at 31 March 2023. Further, the Company's current liabilities exceed its current assets as at 31 March 2023 by Rs. 261.07 millions.

Further, it explains the management's assessment of going concern assumption and its assertion that based on best estimates made by it, the Company will continue as a going concern i.e. continue its operations and will be able to discharge its liabilities and realise its assets, for the foreseeable future.

On the basis of the above and according to the information and explanations given to us, on the basis of the financial ratios, ageing and expected dates of realisation of financial assets and payment of financial liabilities, other information accompanying the financial statements, our knowledge of the Board of Directors and management plans and based on our examination of the evidence supporting the assumptions, nothing has come to our attention, which causes us to believe that any material uncertainty exists as on the date of the audit report that the Company is not capable of meeting its liabilities existing at the date of balance sheet date. We, however, state that this is not an assurance as to the future viability of the Company. We further state that our reporting is based on the facts up to the date of the audit report and we neither give any guarantee nor any assurance that all liabilities falling due within a period of one year from the balance sheet date, will get discharged by the Company as and when they fall due.

Annexure VI - Statement of adjustments to restated consolidated financial information (Continued) (All amounts in Rupees millions, unless otherwise stated)

Paulmech Hospitality Private Limited

Statements / comments included in the Companies (Auditor's Report) Order, 2020, which do not require any corrective adjustments in the Restated Consolidated Financial Information

Clause (i) (c) of Companies (Auditor's Report) Order, 2020

According to the information and explanations given to us and on the basis of our examination of the records of the Company, the title deed of immovable property disclosed in the financial statements is held in the name of the Company. However, original title deed is with the third party. Therefore, we could not verify that title deed and have not received independent confirmation from third party for the same.

Clause (vii) (b) of Companies (Auditor's Report) Order, 2020

According to the information and explanations given to us and on the basis of our examination of the records of the Company, statutory dues relating to Income-Tax which have not been deposited on account of any dispute are as follows:

Name of the statute	Nature of the dues	Amount	Paid under protest	Period to which the amount relates	Forum where dispute is pending
Income Tax Act, 1961	Addition on account of Unreasonable share premium under section 56(2)(viib)	INR 13.72 million	INR 2.06 million	FY 2013-14	Commissioner of Income Tax (Appeals)

Clause (ix) (d) of Companies (Auditor's Report) Order, 2020

According to the information and explanations given to us and on an overall examination of the balance sheet of the Company, we report that the Company has used funds raised on short-term basis aggregating to INR 2.21 million for long-term purposes.

Clause (xix) of Companies (Auditor's Report) Order, 2020

We draw attention to Note 26 to the financial statements which explains that the Company has incurred losses in current year and previous year and has accumulated losses as at 31 March 2023. Further, the Company's current liabilities exceed its current assets as at 31 March 2023 by Rs. 2.21 million.

Further, it explains the management's assessment of going concern assumption and its assertion that based on best estimates made by it, the Company will continue as a going concern i.e. continue its operations and will be able to discharge its liabilities and realise its assets, for the foreseeable future.

On the basis of the above and according to the information and explanations given to us, on the basis of the financial ratios, ageing and expected dates of realisation of financial assets and payment of financial liabilities, other information accompanying the financial statements, our knowledge of the Board of Directors and management plans and based on our examination of the evidence supporting the assumptions, nothing has come to our attention, which causes us to believe that any material uncertainty exists as on the date of the audit report that the Company is not capable of meeting its liabilities existing at the date of balance sheet as and when they fall due within a period of one year from the balance sheet date. We, however, state that this is not an assurance as to the future viability of the Company. We further state that our reporting is based on the facts up to the date of the audit report and we neither give any guarantee nor any assurance that all liabilities falling due within a period of one year from the balance sheet date, will get discharged by the Company as and when they fall due.

Annexure VI - Statement of adjustments to restated consolidated financial information (Continued)

(All amounts in Rupees millions, unless otherwise stated)

For the year ended 31 March 2022

SAMHI Hotels Limited (Consolidated financial statements)

Emphasis of matter paragraph in auditor's report for the respective year which requires any corrective adjustments in the Restated Consolidated Financial Information

We draw attention to Note 57 to the consolidated financial statements which indicates that the comparative information presented as at 1 April 2020 and as at and for the year ended 31 March 2021 has been restated to correct the accounting pertaining to subsequent measurement for Fully Compulsory Convertible Debentures.

Our opinion is not modified in respect of this matter.

Emphasis of matter paragraph in auditor's report for the respective year which do not require any corrective adjustments in the Restated Consolidated Financial Information

We draw attention to Note 53 to the consolidated financial statements, which explains the management's assessment of going concern assumption and financial impact on account of COVID- 19 pandemic situation and its assertion that based on best estimates made by it, the Group will continue as a going concern i.e. continue its operations and will be able to discharge its liabilities and realise its assets, for the foreseeable future.

Our opinion is not modified in respect of this matter.

Audit qualification in auditor's report for the respective year which do not require any corrective adjustments in the Restated Consolidated Financial Information

Audit qualification with respect to the internal financial controls with reference to consolidated financial statements

According to the information and explanation given to us and based on our audit, the following material weakness has been identified as at 31 March 2022:

The Group did not have an appropriate internal control system with regard to subsequent measurement of Fully Compulsory Convertible Debentures in accordance with Ind AS 109 - "Financial Instruments" which has resulted in restatement of the corresponding figures relating to the year ended 31 March 2021 and as at 1 April 2020 in the consolidated financial statements for the year ended 31 March 2022.

A 'material weakness' is a deficiency, or a combination of deficiencies, in internal financial control over financial reporting, such that there is a reasonable possibility that a material misstatement of the company's annual or interim financial statements will not be prevented or detected on a timely basis.

Statements / comments included in the Companies (Auditor's Report) Order, 2020, which do not require any corrective adjustments in the Restated Consolidated Financial Information

Clause (xxi) of Companies (Auditor's Report) Order, 2020

In our opinion and according to the information and explanations given to us, following companies incorporated in India and included in the consolidated financial statements, have unfavourable remarks, qualification or adverse remarks given by its auditor in his reports under the Companies (Auditor's Report) Order, 2020 (CARO)

Sr. No.	Name of the entities	CIN	Holding Company/Subsidiary	Clause number of the CARO report which is unfavorable or qualified or adverse
1	SAMHI Hotels Limited	U55101DL2010PLC211816	Holding	Clause (i)(c), (vii)(a), (ix)(d), (xix) of annexure A to the Independent auditors report
2	Barque Hotels Private Limited	U55101DL2008PTC175957	Subsidiary	Clause (i)(c), (vii)(a), (xix) of annexure A to the Independent auditors report
3	Samhi JV Business Hotels Private Limited	U55101DL2011PTC214129	Subsidiary	Clause (i)(c), (vii)(a), (xix) of annexure A to the Independent auditors report
4	Argon Hotels Private Limited	U55101DL2007PTC161614	Subsidiary	Clause (i)(c), (vii)(a), (xix) of annexure A to the Independent auditors report
5	Paulmech Hospitality Private Limited	U55101WB2010PTC151700	Step down Subsidiary	Clause (xix) of annexure A to the Independent auditors report
6	CASPIA Hotels Private Limited	U55209MH2005PTC155010	Subsidiary	Clause (vii)(a), (xix) of annexure A to the Independent auditors report
7	Ascent Hotels Private Limited	U55101MH2005PTC154475	Subsidiary	Clause (i)(c), (vii)(a), (ix)(d), (xix) of annexure A to the Independent auditors report
8	SAMHI Hotels (Ahmedabad) Private Limited	U55101GJ2005PTC045397	Subsidiary	Clause (i)(c), (vii)(a), (xix) of annexure A to the Independent auditors report
9	Samhi Hotels (Gurgaon) Private Limited	U70109DL2006PTC151242	Subsidiary	Clause (i)(c), (vii)(a), (xix) of annexure A to the Independent auditors report

Annexure VI - Statement of adjustments to restated consolidated financial information (Continued) (All amounts in Rupees millions, unless otherwise stated)

SAMHI Hotels Limited (Standalone financial statements)

Emphasis of matter paragraph in auditor's report for the respective year which requires any corrective adjustments in the Restated Consolidated Financial Information

We draw attention to Note 46 to the standalone financial statements which indicates that the comparative information presented as at 1 April 2020 and as at and for the year ended 31 March 2021 has been restated to correct the accounting pertaining to subsequent measurement for Fully Compulsory Convertible Debentures.

Our Opinion is not modified in respect of this matter.

Emphasis of matter paragraph in auditor's report for the respective year which do not require any corrective adjustments in the Restated Consolidated Financial Information

We draw attention to Note 49 to the standalone financial statements, which explains the management's assessment of going concern assumption and financial impact on account of COVID- 19 pandemic situation and its assertion that based on best estimates made by it, the Company will continue as a going concern i.e. continue its operations and will be able to discharge its liabilities and realise its assets, for the foreseeable future.

Our Opinion is not modified in respect of this matter.

Audit qualification in auditor's report for the respective year which do not require any corrective adjustments in the Restated Consolidated Financial Information

Audit qualification with respect to the internal financial controls with reference to standalone financial statements

According to the information and explanation given to us and based on our audit, the following material weakness has been identified as at 31 March 2022:

The Company did not have an appropriate internal control system with regard to subsequent measurement of Fully Compulsory Convertible Debentures in accordance with Ind AS 109 - "Financial Instruments" which has resulted in restatement of the corresponding figures relating to the year ended 31 March 2021 and as at 1 April 2020 in the standalone financial statements for the year ended 31 March 2022.

A 'material weakness' is a deficiency, or a combination of deficiencies, in internal financial control over financial reporting, such that there is a reasonable possibility that a material misstatement of the company's annual or interim financial statements will not be prevented or detected on a timely basis.

Statements / comments included in the Companies (Auditor's Report) Order, 2020, which do not require any corrective adjustments in the Restated Consolidated Financial Information

Clause (i) (c) of Companies (Auditor's Report) Order, 2020

According to the information and explanations given to us and on the basis of our examination of the records of the Company, the title deeds of immovable property ("Freehold Land") disclosed in the standalone financial statements are not held in the name of the Company, details of which are as follows:

Description of property	Gross carrying value	Held in the name of	Whether promoter, director or their relative or employee	Period held- indicate range, where appropriate	Reason for not being held in the name of the Company
4th Block, Municipal No.1/2, 59th 'C' Cross, 4th 'M' Block, Rajajinagar, Bangalore	INR 548.00 million	SAMHI Hotels Private Limited	No	April 2012	Refer Note 52 to the standalone financial statements
S.Nos. 153/5,153/6, 153/7, and 153/8 Mambakkam village, Sriperambudur Taluk, Kanchipuram district, Chennai	INR 235.11 million	SAMHI Hotels Private Limited	No	November 2011	Refer Note 52 to the standalone financial statements

However, original title deeds are under lien with bank for the loan facilities availed by the Company. Therefore, we could not verify those title deeds and have not received independent confirmation from bank.

Clause (vii) (a) of Companies (Auditor's Report) Order, 2020

The Company does not have liability in respect of Service tax, Duty of excise and Sales tax during the year since effective 1 July 2017, these statutory dues has been subsumed into GST.

According to the information and explanations given to us and on the basis of our examination of the records of the Company, in our opinion amounts deducted / accrued in the books of account in respect of undisputed statutory dues including Goods and Services Tax ('GST'), Value Added Tax, Provident Fund, Employees State Insurance, Income-Tax, Cess and other statutory dues have generally been regularly deposited with the appropriate authorities, though there have been slight delays in a few cases of Provident fund and Employees State Insurance. Further, in respect of Income-Tax, the Company has been irregular in depositing the sum due throughout the year and the amount involved is INR 75.58 million.

According to the information and explanations given to us and on the basis of our examination of the records of the Company, no undisputed amounts payable in respect of Goods and Service Tax, Value Added Tax, Provident Fund, Employees State Insurance, Income-Tax, Cess and other statutory dues were in arrears as at 31 March 2022 for a period of more than six months from the date they became payable, except as mentioned below:

Annexure VI - Statement of adjustments to restated consolidated financial information (Continued)

(All amounts in Rupees millions, unless otherwise stated)

Name of the statute	Nature of the dues	Amount	Period to which the amount relates	Due date	Date of payment
The Employees' Provident Funds and Miscellaneous Provisions Act, 1952	Provident Fund (Additional liability due to Supreme Court judgement) Refer Note 37 to the standalone financial statements	INR 0.15 million	March 2019	15 April 2019	Not yet paid
Central Goods and Services Tax Act, 2017, State Goods and Services Tax Act, 2017 and Integrated Goods and Services Act, 2017	Interest liability on Goods and Service Tax	INR 0.32 million	April 2021 - August 2021	#	Not yet paid
Central Goods and Services Tax Act, 2017, State Goods and Services Tax Act, 2017 and Integrated Goods and Services Act, 2017	Interest liability on Goods and Service tax	INR 0.18 million	April 2020 - August 2021	##	Paid on 13 June 2022
Central Goods and Services Tax Act, 2017, State Goods and Services Tax Act, 2017 and Integrated Goods and Services Act, 2017	Interest liability on Goods and Service tax	INR 0.57 million	April 2020 - August 2021	##	Not yet paid
Income Tax Act, 1961	Tax deducted at source	INR 18.01 million	April 2021 - August 2021	#	Paid on 30 June 2022
Income Tax Act, 1961	Tax deducted at source	INR 0.62 million	April 2021 - August 2021	#	Paid on 01 July 2022
Central Goods and Services Tax Act, 2017, State Goods and Services Tax Act, 2017 and Integrated Goods and Services Act, 2017	Goods and Service Tax	INR 2.98 million	April 2020 - March 2021	20 April 2021	Paid on 13 June 2022
Central Goods and Services Tax Act, 2017, State Goods and Services Tax Act, 2017 and Integrated Goods and Services Act, 2017	Goods and Service Tax	INR 6.50 million	April 2020 - March 2021	20 April 2021	Adjusted with Input tax credit on 20 July 2022
Central Goods and Services Tax Act, 2017, State Goods and Services Tax Act, 2017 and Integrated Goods and Services Act, 2017	Goods and Service Tax	INR 2.98 million	April 2020 - March 2021	20 April 2021	Adjusted with Input tax credit on 20 October 2022

These amounts have fallen due at various points of time during the current year.

These amounts have fallen due at various points of time during the previous year and current year.

Clause (vii) (b) of Companies (Auditor's Report) Order, 2020

According to the information and explanations given to us and on the basis of our examination of the records of the Company, statutory dues relating to Goods and Service Tax, Value Added Tax, Provident Fund, Employees State Insurance, Income-Tax, cess and other statutory dues which have not been deposited on account of any dispute are as follows:

Name of the statute	Nature of the dues	Amount	Period to which the amount relates	Forum where dispute is pending
Income Tax Act, 1961	Addition to the taxable Income	INR 18.13 million	FY 2015-16	Commissioner of Income Tax (Appeals)

Clause (ix) (d) of Companies (Auditor's Report) Order, 2020

According to the information and explanations given to us and on an overall examination of the balance sheet of the Company, we report that the Company has not used funds raised on short-term basis for long-term purposes except for funding operations for the year.

Annexure VI - Statement of adjustments to restated consolidated financial information (Continued) (All amounts in Rupees millions, unless otherwise stated)

Clause (xix) of Companies (Auditor's Report) Order, 2020

We draw attention to Note 49 to the standalone financial statements which explains that the Company has incurred losses in current year and previous year and has accumulated losses as at 31 March 2022. Further, the Company's current liabilities exceed its current assets as at 31 March 2022 by INR 317.82 million.

The note also explains the management's assessment of going concern assumption and financial impact on account of COVID-19 pandemic situation and its assertion that based on best estimates made by it, the Company will continue as a going concern i.e. continue its operations and will be able to discharge its liabilities and realise its assets, for the foreseeable future.

On the basis of the above and according to the information and explanations given to us, on the basis of the financial ratios, ageing and expected dates of realisation of financial assets and payment of financial liabilities, other information accompanying the standalone financial statements, our knowledge of the Board of Directors and management plans and based on our examination of the evidence supporting the assumptions, nothing has come to our attention, which causes us to believe that any material uncertainty exists as on the date of the audit report that the Company is not capable of meeting its liabilities existing at the date of balance sheet as and when they fall due within a period of one year from the balance sheet date. We, however, state that this is not an assurance as to the future viability of the Company. We further state that our reporting is based on the facts up to the date of the audit report and we neither give any guarantee nor any assurance that all liabilities falling due within a period of one year from the balance sheet date, will get discharged by the Company as and when they fall due.

Barque Hotels Private Limited

Emphasis of matter paragraph in auditor's report for the respective year which do not require any corrective adjustments in the Restated Consolidated Financial Information

We draw attention to Note 49 to the financial statements, which explains the management's assessment of going concern assumption and financial impact on account of COVID-19 pandemic situation and its assertion that based on best estimates made by it, the Company will continue as a going concern i.e. continue its operations and will be able to discharge its liabilities and realise its assets, for the foreseeable future.

Our opinion is not modified in respect of this matter

Statements / comments included in the Companies (Auditor's Report) Order, 2020, which do not require any corrective adjustments in the Restated Consolidated Financial Information

Clause (i) (c) of Companies (Auditor's Report) Order, 2020

According to the information and explanations given to us and based on our examination of the records of the Company, the title deeds of immovable properties (other than immovable properties where the Company is the lessee and the lease agreements are duly executed in favour of the lessee) disclosed in the financial statements are held in the name of the Company. However, original title deeds are under lien with debenture trustee for the non-convertible debentures issued by the Company during the current year. Therefore, we could not verify those title deeds and have not received independent confirmation from the debenture trustee.

Clause (vii) (a) of Companies (Auditor's Report) Order, 2020

The Company does not have liability in respect of Service tax, Duty of excise, Sales tax and Value Added tax during the year since effective 1 July 2017, these statutory dues has been subsumed into GST.

According to the information and explanations given to us and on the basis of our examination of the records of the Company, in our opinion, amounts deducted / accrued in the books of account in respect of undisputed statutory dues including Goods and Services Tax, Provident Fund, Employees State Insurance, Income-Tax, Cess and Other statutory dues have generally been regularly deposited with the appropriate authorities, though there have been slight delays in a few cases of Income tax.

According to the information and explanations given to us and on the basis of our examination of the records of the Company, no undisputed amounts payable in respect of Goods and Services Tax, Provident Fund, Employees State Insurance, Income-Tax, Cess and Other statutory dues were in arrears as at 31 March 2022 for a period of more than six months from the date they became payable, except as mentioned below

Name of the statute	Nature of the dues	Amount	Period to which the amount relates	Due date	Date of payment
The Employees' Provident Funds and Miscellaneous Provisions Act, 1952	Provident fund (Additional liability due to Supreme court judgement)	INR 0.18 million	March 2019	15 April 2019	Not yet paid
The Haryana Tax on Luxuries Act, 2007	Luxury Tax	INR 0.35 million	October 2016	15 November 2016	Not yet paid
The Haryana Tax on Luxuries Act, 2007	Luxury Tax	INR 0.42 million	November 2016	15 December 2016	Not yet paid
The Haryana Tax on Luxuries Act, 2007	Luxury Tax	INR 0.32 million	December 2016	15 January 2017	Not yet paid
Central Goods and Services Tax Act, 2017 and State Goods and Services Tax Act, 2017	Interest liability on Goods and Services Tax	INR 0.34 million	April 2021 - August 2021	20 September 2021	Not yet paid

Clause (vii) (b) of Companies (Auditor's Report) Order, 2020

According to the information and explanations given to us and on the basis of our examination of the records of the Company, statutory dues relating to Goods and Service Tax, Provident Fund, Employees State Insurance, Income-Tax, Cess and other statutory dues which have not been deposited on account of any dispute are as follows:

Name of the statute	Nature of the dues	Amount	Period to which the amount relates (Financial Year)	Forum where dispute is pending
Income Tax Act, 1961	Penalty u/s 271C	INR 0.12 million	2015-16	Commissioner of Income Tax (Appeals)
Income Tax Act, 1961	Penalty u/s 271C	INR 1.01 million	2016-17	Commissioner of Income Tax (Appeals)
Income Tax Act, 1961	Addition to the taxable income	INR 296.97 million*	2016-17	Commissioner of Income Tax (Appeals)

*Amounts represents additions to taxable income

Annexure VI - Statement of adjustments to restated consolidated financial information (Continued)

(All amounts in Rupees millions, unless otherwise stated)

Clause (xix) of Companies (Auditor's Report) Order, 2020

We draw attention to Note 49 to the financial statements which explains that the Company has incurred losses in current year and previous year and has accumulated losses as at 31 March 2022. The note also explains the management's assessment of going concern assumption and financial impact on account of COVID-19 pandemic situation and its assertion that based on best estimates made by it, the Company will continue as a going concern i.e., continue its operations and will be able to discharge its liabilities and realize its asserts, for the foreseeable future.

On the basis of the above and according to the information and explanations given to us, on the basis of the financial ratios, ageing and expected dates of realization of financial assets and payment of financial liabilities, other information accompanying the financial statements, our knowledge of the Board of Directors and management plans and based on our examination of the evidence supporting the assumptions, nothing has come to our attention, which causes us to believe that any material uncertainty exists as on the date of the addit report that the Company is not capable of meeting its liabilities existing at the date of balance sheet as and when they fall due within a period of one year from the balance sheet date. We, however, state that this is not an assurance as to the future viability of the Company. We further state that our reporting is based on the facts up to the date of the addit report and we neither give any guarantee nor any assurance that all liabilities falling due within a period of one year from the balance sheet date, will get discharged by the Company as and when they fall due.

Argon Hotels Private Limited

Emphasis of matter paragraph in auditor's report for the respective year which do not require any corrective adjustments in the Restated Consolidated Financial Information

We draw attention to Note 42 to the financial statements, which explains the management's assessment of going concern assumption and financial impact on account of COVID-19 pandemic situation and its assertion that based on best estimates made by it, the Company will continue as a going concern i.e. continue its operations and will be able to discharge its liabilities and realise its asserts, for the foreseeable future.

Our opinion is not modified in respect of this matter.

Statements / comments included in the Companies (Auditor's Report) Order, 2020, which do not require any corrective adjustments in the Restated Consolidated Financial Information

Clause (i) (c) of Companies (Auditor's Report) Order, 2020

According to the information and explanations given to us and on the basis of our examination of the records of the Company, the title deeds of immovable property as disclosed in the financial statements are not held in the name of the Company, details of which are as follows:

Relevant items in the Balance sheet	Description of property	Gross carrying value	Held in the name of	Whether promoter, director or their relative or employee	Period held- indicate range, where appropriate	Reason for not being held in the name of the Company. Also indicate if in dispute
Property, plant and equipment -Freehold Land	Survey No. 13/1A/2A/11/2 and parts of Survey No. 13/1A/2A/11, Mundhwa- Kharadi Rd, Thite Nagar, Kharadi, Pune, Maharashtra 411014	INR 219 million	Premier Inn India Private Limited	No	October 2008	Refer Note 49 to the financial statements
Property, plant and equipment -Freehold Land	Survey No 11/14 Plot B, C & E Anjuna, Simvaddo Goa 403509	INR 126 million	Premier Inn India Private Limited	No	July 2011	Refer Note 49 to the financial statements
Asset held for sale	169 Rajiv Gandhi Salai, Old, Mahabalipuram Road, Semmancheri, Chennai, Tamil Nadu, 600119	INR 139 million	Premier Inn India Private Limited	No	March 2012	Refer Note 49 to the financial statements
Right of Use Assets (Land)	District Centre, Crossing, Outer Ring Rd, opposite Galaxy Toyota, Haiderpur, Shalimar Bagh, New Delhi 110088	INR 322.14 million	Premier Inn India Private Limited	No	February 2011	Refer Note 49 to the financial statements
Right of Use Assets (Building)	3-A1 Kundanahalli Main Road Mahadevpura, opposite Ifb Campus, Whitefield, Bengaluru, Karnataka 560048	INR 168.28 million	True Value Hotels India Private Limited	No	September 2008	Refer Note 49 to the financial statements

However, original title deeds are under lien with bank for the loan facilities availed by the Company. Therefore, we could not verify those title deeds and have not received independent confirmation from bank.

Clause (vii) (a) of Companies (Auditor's Report) Order, 2020

The Company does not have liability in respect of Service tax, Duty of excise and Sales tax during the year since effective 1 July 2017, these statutory dues has been subsumed into GST.

According to the information and explanations given to us and on the basis of our examination of the records of the Company, in our opinion amounts deducted / accrued in the books of account in respect of undisputed statutory dues including Goods and Service Tax, Provident Fund, Employees State Insurance, Income-Tax, Value added tax, Cess and other statutory dues have generally been regularly deposited with the appropriate authorities, though there have been slight delays in a few cases of Income-Tax and Provident Fund.

According to the information and explanations given to us and on the basis of our examination of the records of the Company, no undisputed amounts payable in respect of Goods and Service Tax, Provident Fund, Employees State Insurance, Income-Tax, Value added tax, Cess and other statutory dues were in arrears as at 31 March 2022 for a period of more than six months from the date they became payable, except as mentioned below:

Name of the statute	Nature of the dues	Amount	Period to which the amount relates	Due date	Date of payment
The Employees' Provident Funds and Miscellaneous Provisions Act, 1952	Provident Fund (Additional liability due to Supreme Court judgement (refer note 37)	INR 0.23 million	March 2019	15 April 2019	Not paid yet
Central Goods and Services Tax Act, 2017, State Goods and Services Tax Act, 2017 and Integrated Goods and Services Tax Act, 2017	Interest liability on Goods and Services Tax	INR 0.92 million	April 2021 to August 2021	20 September 2021	Not paid yet

Annexure VI - Statement of adjustments to restated consolidated financial information (Continued)

(All amounts in Rupees millions, unless otherwise stated)

Clause (vii) (b) of Companies (Auditor's Report) Order, 2020

According to the information and explanations given to us and on the basis of our examination of the records of the Company, statutory dues relating to Goods and Service Tax, Provident Fund, Employees State Insurance, Income-Tax, Value Added tax, Cess and other statutory dues which have not been deposited on account of any dispute are as follows:

Name of the s	statute	Nature of the dues	Amount	Amount paid under protest	Period to which the amount relates	Forum where dispute is pending
Income Tax Ac	et, 1961	Income Tax	INR 76.81 million	INR 15.36 million	AY 2017-18	Commissioner of Goods and Service Tax (Appeals)

Clause (xix) of Companies (Auditor's Report) Order, 2020

We draw attention to Note 42 to the financial statements which explains that the Company has incurred losses in current year and previous year and has accumulated losses as at 31 March 2022. Further, the Company's current liabilities exceeds its current assets as at 31 March 2022 by INR 201.24 million. The note also explains the management's assessment of going concern assumption and financial impact on account of COVID-19 pandemic situation and its assertion that based on best estimates made by it, the Company will continue as a going concern i.e. continue its operations and will be able to discharge its liabilities and realise its assets, for the foreseeable future.

On the basis of the above and according to the information and explanations given to us, on the basis of the financial ratios, ageing and expected dates of realisation of financial assets and payment of financial liabilities, other information accompanying the financial statements, our knowledge of the Board of Directors and management plans and based on our examination of the evidence supporting the assumptions, nothing has come to our attention, which causes us to believe that any material uncertainty exists as on the date of the audit report that the Company is not capable of meeting its liabilities existing at the date of balance sheet as and when they fall due within a period of one year from the balance sheet date. We, however, state that this is not an assurance as to the future viability of the Company. We further state that our reporting is based on the facts up to the date of the audit report and we neither give any guarantee nor any assurance that all liabilities falling due within a period of one year from the balance sheet date, will get discharged by the Company as and when they fall due.

SAMHI JV Business Hotels Private Limited

Emphasis of matter paragraph in auditor's report for the respective year which do not require any corrective adjustments in the Restated Consolidated Financial Information

We draw attention to Note 42 to the financial statements, which explains the management's assessment of going concern assumption and financial impact on account of COVID-19 pandemic situation and its assertion that based on best estimates made by it, the Company will continue as a going concern i.e. continue its operations and will be able to discharge its liabilities and realise its assets, for the foreseeable future.

Our opinion is not modified in respect of this matter.

Statements / comments included in the Companies (Auditor's Report) Order, 2020, which do not require any corrective adjustments in the Restated Consolidated Financial Information

Clause (i) (c) of Companies (Auditor's Report) Order, 2020

According to the information and explanations given to us and on the basis of our examination of the records of the Company, the title deeds of immovable property disclosed in the financial statements are held in the name of the Company. However, original title deeds are under lien with debenture trustee for the non- convertible debentures issued by the Company during the current year. Therefore, we could not verify those title deeds and have not received independent confirmation from the debenture trustee.

Clause (vii) (a) of Companies (Auditor's Report) Order, 2020

The Company does not have liability in respect of Service tax, Duty of excise and Sales tax during the year since effective 1 July 2017, these statutory dues has been subsumed into GST.

According to the information and explanations given to us and on the basis of our examination of the records of the Company, in our opinion amounts deducted / accrued in the books of account in respect of undisputed statutory dues including Goods and Service Tax, Provident Fund, Employees State Insurance, Income-Tax, Value added tax, Cess and other statutory dues have generally been regularly deposited with the appropriate authorities, though there have been slight delays in a few cases of Income tax and Provident fund.

According to the information and explanations given to us and on the basis of our examination of the records of the Company, no undisputed amounts payable in respect of Goods and Service Tax, Provident Fund, Employees State Insurance, Income-Tax, Value added tax, Cess and other statutory dues were in arrears as at 31 March 2022 for a period of more than six months from the date they became payable, except as mentioned below:

Name of the statute	Nature of the dues	Amount	Period to which the amount relates	Due date	Date of payment
	Provident fund (Additional liability due to Supreme Court Judgement)	INR 0.29 million	March 2019	15 April 2019	Not yet paid
Central Goods and Services Tax Act, 2017 and State Goods and Services Tax Act, 2017	Interest liability on Goods and Services Tax	INR 0.68 million	April 2021 - August 2021	20 September 2021	Not yet paid

Annexure VI - Statement of adjustments to restated consolidated financial information (Continued)

(All amounts in Rupees millions, unless otherwise stated)

Clause (vii) (b) of Companies (Auditor's Report) Order, 2020

According to the information and explanations given to us and on the basis of our examination of the records of the Company, statutory dues relating to Goods and Service Tax, Provident Fund, Employees State Insurance, Income-Tax, Value Added tax, Cess and other statutory dues which have not been deposited on account of any dispute are as follows:

Name of the statute	Nature of the dues	Amount	Period to which the amount relates	Forum where dispute is pending
Finance Act 1994	Excess availment of CENVAT credit and short payment of service tax	INR 89.30 million (Including Interest)	2014-15 to 2017-18	Commissioner of Goods and Service Tax (Appeals)

Clause (xix) of Companies (Auditor's Report) Order, 2020

We draw attention to Note 42 to the financial statements which explains that the Company has incurred losses in current year and previous year and has accumulated losses as at 31 March 2022. Further, the Company's current liabilities exceed its current assets as at 31 March 2022 by INR 5.77 million.

The note also explains the management's assessment of going concern assumption and financial impact on account of COVID-19 pandemic situation and its assertion that based on best estimates made by it, the Company will continue as a going concern i.e. continue its operations and will be able to discharge its liabilities and realise its assets, for the foreseeable future.

On the basis of the above and according to the information and explanations given to us, on the basis of the financial ratios, ageing and expected dates of realisation of financial assets and payment of financial liabilities, other information accompanying the financial statements, our knowledge of the Board of Directors and management plans and based on our examination of the evidence supporting the assumptions, nothing has come to our attention, which causes us to believe that any material uncertainty exists as on the date of the audit report that the Company is not capable of meeting its liabilities existing at the date of balance sheet as and when they fall due within a period of one year from the balance sheet date. We, however, state that this is not an assurance as to the future viability of the Company. We further state that our reporting is based on the facts up to the date of the audit report and we neither give any guarantee nor any assurance that all liabilities falling due within a period of one year from the balance sheet date, will get discharged by the Company as and when they fall due.

SAMHI Hotels (Gurgaon) Private Limited

Emphasis of matter paragraph in auditor's report for the respective year which do not require any corrective adjustments in the Restated Consolidated Financial Information

We draw attention to Note 37 to the financial statements, which explains the management's assessment of going concern assumption and financial impact on account of COVID-19 pandemic situation and its assertion that based on best estimates made by it, the Company will continue as a going concern i.e. continue its operations and will be able to discharge its liabilities and realise its asserts, for the foreseeable future.

Our opinion is not modified in respect of this matter.

Statements / comments included in the Companies (Auditor's Report) Order, 2020, which do not require any corrective adjustments in the Restated Consolidated Financial Information

Clause (i) (c) of Companies (Auditor's Report) Order, 2020

According to the information and explanations given to us and on the basis of our examination of the records of the Company, the title deeds of immovable property ("Freehold Land") disclosed in the financial statements are not held in the name of the Company, details of which are as follows:

Description of property	Gross carrying value	Held in the name of	Whether promoter, director or their relative or employee	Period held- indicate range, where appropriate	Reason for not being held in the name of the Company. Also, Indicate if in dispute
Khasra No. 22/1/2/1/1, 2/1/1, 3, 4/1 in the revenue estate of village Mollahera, Distt Gurugram	INR 801.80 million	Milestone Landbase Estates Private Limited	No	04 August 2009	The sale deed of land is in the name of Milestone Landbase Estates Private Limited, erstwhile name of the company which was changed to SAMHI Hotels (Gurgaon) Private Limited. Fresh Certificate of Incorporation consequent to change of name dated 16 April 2012 was issued by the Registrar of Companies, National Capital Territory of Delhi and Haryana.

However orignal title deeds are under lien for the loan facilities availed by the company. Therefore, we could not verify these title deeds and have not received independent confirmation from the bank.

Clause (vii) (a) of Companies (Auditor's Report) Order, 2020

The Company does not have liability in respect of Service tax, Duty of excise and Sales tax during the year since effective 1 July 2017, these statutory dues has been subsumed into GST.

According to the information and explanations given to us and on the basis of our examination of the records of the Company, in our opinion amounts deducted / accrued in the books of account in respect of undisputed statutory dues including Goods and Services Tax, Provident Fund, Employees State Insurance, Income-Tax, Value Added Tax, Cess and Other statutory dues have generally been regularly deposited with the appropriate authorities, though there have been slight delays in a few cases of Income-Tax, Provident fund and Goods and Services Tax.

According to the information and explanations given to us and on the basis of our examination of the records of the Company, no undisputed amounts payable in respect of Goods and Services Tax, Provident Fund, Employees State Insurance, Income-Tax, Value Added Tax, Cess and Other statutory dues were in arrears as at 31 March 2022 for a period of more than six months from the date they became payable.

Annexure VI - Statement of adjustments to restated consolidated financial information (Continued)

(All amounts in Rupees millions, unless otherwise stated)

Clause (xix) of Companies (Auditor's Report) Order, 2020

We draw attention to Note 37 to the financial statements which explains that the Company has incurred losses in current year and previous year and has accumulated losses as at 31 March 2022. Further, the Company's current liabilities exceed its current assets as at 31 March 2022 by INR 116.79 million. The note also explains the management's assessment of going concern assumption and financial impact on account of COVID-19 pandemic situation and its assertion that based on best estimates made by it, the Company will continue as a going concern i.e. continue its operations and will be able to discharge its liabilities and realise its assets, for the foreseeable future.

On the basis of the above and according to the information and explanations given to us, on the basis of the financial ratios, ageing and expected dates of realisation of financial assets and payment of financial liabilities, other information accompanying the financial statements, our knowledge of the Board of Directors and management plans and based on our examination of the evidence supporting the assumptions, nothing has come to our attention, which causes us to believe that any material uncertainty exists as on the date of the audit report that the Company is not capable of meeting its liabilities existing at the date of balance sheet as and when they fall due within a period of one year from the balance sheet date. We, however, state that this is not an assurance as to the future viability of the Company. We further state that our reporting is based on the facts up to the date of the audit report and we neither give any guarantee nor any assurance that all liabilities falling due within a period of one year from the balance sheet date, will get discharged by the Company as and when they fall due.

Ascent Hotels Private Limited

Emphasis of matter paragraph in auditor's report for the respective year which do not require any corrective adjustments in the Restated Consolidated Financial Information

We draw attention to Note 38 to the financial statements, which explains the management's assessment of going concern assumption and financial impact on account of COVID-19 pandemic situation and its assertion that based on best estimates made by it, the Company will continue as a going concern i.e. continue its operations and will be able to discharge its liabilities and realise its asserts, for the foreseeable future.

Our opinion is not modified in respect of this matter.

Statements / comments included in the Companies (Auditor's Report) Order, 2020, which do not require any corrective adjustments in the Restated Consolidated Financial Information

Clause (i) (c) of Companies (Auditor's Report) Order, 2020

According to the information and explanations given to us and on the basis of our examination of the records of the Company, the title deed of immovable property disclosed in the financial statements is held in the name of the Company. However, original title deed is under lien with bank for the loan facilities availed by the Company. Therefore, we could not verify that title deed and have not received independent confirmation from bank.

Clause (vii) (a) of Companies (Auditor's Report) Order, 2020

The Company does not have liability in respect of Service tax, Duty of excise and Sales tax during the year since effective 1 July 2017, these statutory dues has been subsumed into GST.

According to the information and explanations given to us and on the basis of our examination of the records of the Company, in our opinion amounts deducted / accrued in the books of account in respect of undisputed statutory dues including Goods and Service Tax, Provident Fund, Employees State Insurance, Income-Tax, Value Added Tax, Cess or other statutory dues have generally been regularly deposited by the Company with the appropriate authorities, though there have been slight delays in a few cases of Provident Fund and Employees State Insurance. Further, in respect of Income-Tax, the Company has been irregular in depositing the sum due throughout the year and the amount involved is INR 21.82 million.

As explained to us, the Company did not have any dues on account of Duty of Customs.

According to the information and explanations given to us and on the basis of our examination of the records of the Company, no undisputed amounts payable in respect of Goods and Service Tax, Provident Fund, Employees State Insurance, Income-Tax, Value Added Tax, Cess or other statutory dues were in arrears as at 31 March 2022 for a period of more than six months from the date they became payable, except as mentioned below:

Name of the statute	Nature of the dues	Amount	Period to which the amount relates	Due date	Date of payment
Income Tax Act, 1961	TDS Liability	INR 10.07 million	April 2021 to August 2021	#	Not yet paid
Income Tax Act, 1961	Interest on TDS	INR 1.30 million	April 2021 to August 2021	#	Not yet paid
Central Goods and Service Tax Act, 2017 and State Goods and Service Tax Act, 2017	Interest Liability on GST Reversal	INR 1.04 million	July 2017 to August 2021	#	Not yet paid

These amounts have fallen due at various points of time during the previous and current year.

Annexure VI - Statement of adjustments to restated consolidated financial information (Continued)

(All amounts in Rupees millions, unless otherwise stated)

Clause (ix) (d) of Companies (Auditor's Report) Order, 2020

According to the information and explanations given to us and on an overall examination of the balance sheet of the Company, we report that the Company has not used funds raised on short-term basis for long-term purposes except for funding operations for the year.

Clause (xix) of Companies (Auditor's Report) Order, 2020

We draw attention to Note 38 to the financial statements which explains that the Company has incurred losses in current year and previous year and has accumulated losses as at 31 March 2022. Further, it explains the management's assessment of going concern assumption and financial impact on account of COVID-19 pandemic situation and its assertion that based on best estimates made by it, the Company will continue as a going concern i.e. continue its operations and will be able to discharge its liabilities and realise its assets, for the foreseeable future.

On the basis of the above and according to the information and explanations given to us, on the basis of the financial ratios, ageing and expected dates of realisation of financial assets and payment of financial liabilities, other information accompanying the financial statements, our knowledge of the Board of Directors and management plans and based on our examination of the evidence supporting the assumptions, nothing has come to our attention, which causes us to believe that any material uncertainty exists as on the date of the audit report that the Company is not capable of meeting its liabilities existing at the date of balance sheet as and when they fall due within a period of one year from the balance sheet date. We, however, state that this is not an assurance as to the future viability of the Company. We further state that our reporting is based on the facts up to the date of the audit report and we neither give any guarantee nor any assurance that all liabilities falling due within a period of one year from the balance sheet date, weil get discharged by the Company as and when they fall due.

SAMHI Hotels (Ahmedabad) Private Limited

Emphasis of matter paragraph in auditor's report for the respective year which do not require any corrective adjustments in the Restated Consolidated Financial Information

We draw attention to Note 41 to the financial statements, which explains the management's assessment of going concern assumption and financial impact on account of COVID-19 pandemic situation and its assertion that based on best estimates made by it, the Company will continue as a going concern i.e. continue its operations and will be able to discharge its liabilities and realise its assets, for the foreseeable future.

Statements / comments included in the Companies (Auditor's Report) Order, 2020, which do not require any corrective adjustments in the Restated Consolidated Financial Information

Clause (i) (c) of Companies (Auditor's Report) Order, 2020

According to the information and explanations given to us and on the basis of our examination of the records of the Company, the title deeds of immovable properties (other than immovable properties where the Company is the lessee and the leases agreements are duly executed in favour of the lessee) disclosed in the financial statements are held in the name of the Company, except for the following which are not held in the name of the Company:

Description of property	Gross carrying value	Held in the name of	Whether promoter, director or their relative or employee	Period held- indicate range, where appropriate	Reason for not being held in the name of the Company. Also, Indicate if in dispute
Freehold Land- Sub Plot No. 4 of Final Plot No. 578 of Town Planning Scheme No. 3/5 (varied) of Ahmedabad, situated at Mousie Chhadavad, Taluka City, District Ahmedabad	INR 275 million	Satkar Realties Pvt. Ltd.	No	27 March 2006	The sale deed of land is in the name of Satkar Realities Pvt. Ltd., erstwhile name of the company which was changed to Royal Orchid Ahmedabad Private Limited and after that Samhi Hotels (Ahmedabad) Private Limited. Fresh Certificate of Incorporation consequent to change of name dated 14 May 2010 and 16 August 2012 respectively was issued by the Registrar of Companies, National Capital Territory of Gujarat.

However, original title deeds of lands are under lien with bank for the loan facilities availed by the Company. Therefore, we could not verify those title deeds and have not received independent confirmation from bank.

Annexure VI - Statement of adjustments to restated consolidated financial information (Continued)

(All amounts in Rupees millions, unless otherwise stated)

Clause (vii) (a) of Companies (Auditor's Report) Order, 2020

The Company does not have liability in respect of Service tax, Duty of excise, Sales tax and Value added tax during the year since effective 1 July 2017, these statutory dues has been subsumed into GST.

According to the information and explanations given to us and on the basis of our examination of the records of the Company, in our opinion amounts deducted / accrued in the books of account in respect of undisputed statutory dues including Goods and Service Tax ('GST'), Provident Fund, Employees State Insurance, Income-Tax, Cess or other statutory dues have generally been regularly deposited with the appropriate authorities, though there have been slight delays in a few cases of Goods and Service Tax ('GST'), Provident fund, Employees State Insurance, Professional Tax and Labour Welfare Fund. Further, in respect of Income-Tax, the Company has been irregular in depositing the sum due throughout the year and the amount involved is INR 40.10 million.

As explained to us, the Company did not have any dues on account of Duty of Customs.

According to the information and explanations given to us and on the basis of our examination of the records of the Company, no undisputed amounts payable in respect of Goods and Service Tax, Provident Fund, Employees State Insurance, Income-Tax, Cess or other statutory dues were in arrears as at 31 March 2022 for a period of more than six months from the date they became payable, except as mentioned below:

Name of the statute	Nature of the dues	Amount	Period to which the amount relates	Due date	Date of payment
The Employees' Provident Funds and Miscellaneous Provisions Act, 1952	Provident fund (Additional liability due to Supreme Court Judgement) Refer Note 35	INR 0.27 million	March 2019	15 April 2019	Not yet paid
Bombay Provincial Municipal Corporations Act, 1949	Property Tax	INR 2.18 million	FY 2019-20	30 April 2019	Not yet paid
Bombay Provincial Municipal Corporations Act, 1949	Property Tax	INR 2.18 million	FY 2020-21	30 April 2020	Not yet paid
Bombay Provincial Municipal Corporations Act, 1949	Property Tax	INR 1.80 million	FY 2021-22	30 April 2021	Not yet paid
Central Goods and Service Tax Act, 2017 and State Goods and Service Tax Act, 2017	Interest Liability on Goods and Service Tax	INR 0.30 million	December 2017 to August 2021	#	Not yet paid

#These amounts have fallen due at various points of time during the previous and current year.

Clause (vii) (b) of Companies (Auditor's Report) Order, 2020

According to the information and explanations given to us and on the basis of our examination of the records of the Company, statutory dues relating to Value added tax which have not been deposited on account of any dispute are as follows:

Name of the statute	Nature of the dues	Amount	Period to which the amount relates	Forum where dispute is pending	Remarks, if any
Value Added Tax Act, 2003	VAT Liability	INR 1.71 million	FY 2014-15	Dy. State Tax Commissioner, Ahmedabad	NA

Clause (xix) of Companies (Auditor's Report) Order, 2020

We draw attention to Note 41 to the financial statements which explains that the Company has incurred losses in current year and previous year and has accumulated losses as at 31 March 2022. Further, it explains the management's assessment of going concern assumption and financial impact on account of COVID-19 pandemic situation and its assertion that based on best estimates made by it, the Company will continue as a going concern i.e. continue its operations and will be able to discharge its liabilities and realise its assets, for the foreseeable future.

On the basis of the above and according to the information and explanations given to us, on the basis of the financial ratios, ageing and expected dates of realisation of financial assets and payment of financial liabilities, other information accompanying the financial statements, our knowledge of the Board of Directors and management plans and based on our examination of the evidence supporting the assumptions, nothing has come to our attention, which causes us to believe that any material uncertainty exists as on the date of the audit report that the Company is not capable of meeting its liabilities existing at the date of balance sheet as and when they fall due within a period of one year from the balance sheet date. We, however, state that this is not an assurance as to the future viability of the Company. We further state that our reporting is based on the facts up to the date of the audit report and we neither give any guarantee nor any assurance that all liabilities falling due within a period of one year from the balance sheet date, weil get discharged by the Company as and when they fall due.

Annexure VI - Statement of adjustments to restated consolidated financial information (Continued)

(All amounts in Rupees millions, unless otherwise stated)

CASPIA Hotels Private Limited

Emphasis of matter paragraph in auditor's report for the respective year which do not require any corrective adjustments in the Restated Consolidated Financial Information

We draw attention to Note 40 to the financial statements, which explains the management's assessment of going concern assumption and financial impact on account of COVID-19 pandemic situation and its assertion that based on best estimates made by it, the Company will continue as a going concern i.e. continue its operations and will be able to discharge its liabilities and realise its assets, for the foreseeable future.

Our opinion is not modified in respect of this matter.

Statements / comments included in the Companies (Auditor's Report) Order, 2020, which do not require any corrective adjustments in the Restated Consolidated Financial Information

Clause (vii) (a) of Companies (Auditor's Report) Order, 2020

The Company does not have liability in respect of Service tax, Duty of excise and Sales tax during the year since effective 1 July 2017, these statutory dues has been subsumed into GST.

According to the information and explanations given to us and on the basis of our examination of the records of the Company, in our opinion amounts deducted / accrued in the books of account in respect of undisputed statutory dues including Goods and Service Tax ('GST'), Value Added Tax, Provident Fund, Employees State Insurance, Income-Tax, Cess or other statutory dues have generally been regularly deposited with the appropriate authorities, though there have been slight delays in a few cases of Goods and Service Tax ('GST'), Provident Fund, Employees State Insurance, Income-Tax, Professional Tax and Labour Welfare Fund.

According to the information and explanations given to us and on the basis of our examination of the records of the Company, no undisputed amounts payable in respect of Goods and Service Tax, Value Added Tax, Provident Fund, Employees State Insurance, Income-Tax, Cess or other statutory dues were in arrears as at 31 March 2022 for a period of more than six months from the date they became payable, except as mentioned below:

Name of the statute	Nature of the dues	Amount	Period to which the amount relates	Due date	Date of payment	Remarks, if any
The Employees' Provident Funds and Miscellaneous Provisions Act, 1952	Provident fund (Additional liability due to Supreme Court Judgement) Refer Note 32		March 2019	15 April 2019	Not yet paid	NA

Clause (vii) (b) of Companies (Auditor's Report) Order, 2020

According to the information and explanations given to us and on the basis of our examination of the records of the Company, statutory dues relating to Income tax which have not been deposited on account of any dispute are as follows:

Name of the statute	Nature of the dues	Amount	Period to which the amount relates	Forum where dispute is pending	Remarks, if any
Income Tax Act, 1961	Addition to the Taxable income	INR 9.17 million*	FY 2015-16	Commissioner of Income Tax (Appeals)	NA
Income Tax Act, 1961	Addition to the Taxable income	INR 2.46 million**	FY 2016-17	Commissioner of Income Tax (Appeals)	NA
Income Tax Act, 1961	Addition to the Taxable income	INR 5.68 million	FY 2017-18	Commissioner of Income Tax (Appeals)	NA

* Amount paid under protest INR 4.50 million

** Amount paid under protest INR 0.49 million

Clause (xix) of Companies (Auditor's Report) Order, 2020

We draw attention to Note 40 to the financial statements which explains that the Company has incurred losses in current year and previous year and has accumulated losses as at 31 March 2022. Further, it explains the management's assessment of going concern assumption and financial impact on account of COVID-19 pandemic situation and its assertion that based on best estimates made by it, the Company will continue as a going concern i.e. continue its operations and will be able to discharge its liabilities and realise its assets, for the foreseeable future.

On the basis of the above and according to the information and explanations given to us, on the basis of the financial ratios, ageing and expected dates of realisation of financial assets and payment of financial liabilities, other information accompanying the financial statements, our knowledge of the Board of Directors and management plans and based on our examination of the evidence supporting the assumptions, nothing has come to our attention, which causes us to believe that any material uncertainty exists as on the date of the audit report that the Company is not capable of meeting its liabilities existing at the date of balance sheet as and when they fall due within a period of one year from the balance sheet date. We, however, state that this is not an assurance as to the future viability of the Company. We further state that our reporting is based on the facts up to the date of the audit report and we neither give any guarantee nor any assurance that all liabilities falling due within a period of one year from the balance sheet date. will get discharged by the Company as and when they fall due.

Annexure VI - Statement of adjustments to restated consolidated financial information (Continued)

(All amounts in Rupees millions, unless otherwise stated)

Paulmech Hospitality Private Limited

Emphasis of matter paragraph in auditor's report for the respective year which do not require any corrective adjustments in the Restated Consolidated Financial Information

We draw attention to Note 26 to the financial statements, which explains the management's assessment of going concern assumption and financial impact on account of COVID-19 pandemic situation and its assertion that based on best estimates made by it, the Company will continue as a going concern i.e. continue its operations and will be able to discharge its liabilities and realise its assets, for the foreseeable future. Our opinion is not modified in respect of this matter.

Statements / comments included in the Companies (Auditor's Report) Order. 2020, which do not require any corrective adjustments in the Restated Consolidated Financial Information

Clause (vii) (b) of Companies (Auditor's Report) Order, 2020

According to the information and explanations given to us and on the basis of our examination of the records of the Company, statutory dues relating to Income tax which have not been deposited on account of any dispute are as follows:

Name of the statute	Nature of the dues	Amount	Period to which the amount relates	Forum where dispute is pending	Remarks, if any
Income Tax Act, 1961	Addition to the Taxable income	INR 13.72 million*	FY 2013-14	Commissioner of Income Tax (Appeals)	NA

* Amount paid under protest INR 2.06 million

Clause (xix) of Companies (Auditor's Report) Order, 2020

We draw attention to Note 26 to the financial statements which explains that the Company has incurred losses in current year and previous year and has accumulated losses as at 31 March 2022. Further, the Company's current liabilities exceed its current assets as at 31 March 2022 by INR 5.25 million.

Further, it explains the management's assessment of going concern assumption and financial impact on account of COVID-19 pandemic situation and its assertion that based on best estimates made by it, the Company will continue as a going concern i.e. continue its operations and will be able to discharge its liabilities and realise its assets, for the foreseeable future.

On the basis of the above and according to the information and explanations given to us, on the basis of the financial ratios, ageing and expected dates of realisation of financial assets and payment of financial liabilities, other information accompanying the financial statements, our knowledge of the Board of Directors and management plans and based on our examination of the evidence supporting the assumptions, nothing has come to our attention, which causes us to believe that any material uncertainty exists as on the date of the audit report that the Company is not capable of meeting its liabilities existing at the date of balance sheet as and when they fall due within a period of one year from the balance sheet date. We, however, state that this is not an assurance as to the future viability of the Company. We further state that our peorting is based on the facts up to the date of the audit report and we neither give any guarantee nor any assurance that all liabilities falling due within a period of one year from the balance sheet date, will get discharged by the Company as and when they fall due.

SAMHI Hotels Limited CIN U55101DL2010PLC211816 Annexure VI - Statement of adjustments to restated consolidated financial information (Continued)

(All amounts in Rupees millions, unless otherwise stated)

For the year ended 31 March 2021

SAMHI Hotels Limited (Consolidated financial statements)

Material Uncertainty Related to Going Concern for the respective year which do not require any corrective adjustments in the Restated Consolidated Financial Information

We draw attention to Note 56 in the consolidated financial statements, which indicates that the Group incurred a net loss of INR 4,464.08 million during the year ended 31 March 2021 and, as of that date, the Group's current liabilities exceeded its current assets by INR 4,982.43 million and there are significant repayments due of INR 5,537.72 million (including interest accrued and due) within 12 months of the balance sheet date. As stated therein, these events or conditions indicate that a material uncertainty exists that may cast significant doubt on the Group's ability to continue as a going concern.

The Group's ability to continue as a going concern is dependent on ability to refinance loans, get necessary approval of application to lenders under Emergency Credit Line Guarantee Scheme and the ability to generate profits from operations which are subject to COVID- 19 related material uncertainties. Further, loans and related obligations in group entities have cross default clauses which may impact the Group.

Subsequent to the balance sheet date, till the date of signing of these financial statements, the Group has met significant part of its short-term obligation of INR 4,878.30 million that were due within 12 months. It has refinanced certain of its borrowings and negotiations with lenders for refinancing other borrowings are pending conclusion; Group has availed disbursement of additional loan facilities from lenders under Emergency Credit Line Guarantee Scheme 2.0 & 3.0 to the extent of INR 2,515.59 million, additional sanction letters under ECLGS 3.0 to the extent of INR 285.97 million are available and Group has made application to lender under Emergency Credit Line Guarantee Scheme 3.0 for INR 1,207 million which is pending approval. Further management is confident that defaults, if any, in compliance with loan covenants in other group entities will not have any adverse impact on the Group.

In view of the above, the management and the Board of Directors believe that the Group will be able to meet all its contractual obligations and liabilities as and when they fall due and accordingly, these consolidated financial statements have been prepared on a going concern basis.

Our opinion is not modified in respect of this matter.

SAMHI Hotels Limited (Standalone financial statements)

Material Uncertainty Related to Going Concern for the respective year which do not require any corrective adjustments in the Restated Consolidated Financial Information

We draw attention to Note 54 in the standalone financial statements, which indicates that the Company incurred a net loss of INR 558.28 million during the year ended 31 March 2021 and, as of that date, the Company's current liabilities exceeded its current assets by INR 608.75 million. The Company has been largely funded by loans from banks/ financial institutions and there are significant repayments due of INR 1,083.02 million (including interest accrued and due) within 12 months of the balance sheet date. As stated therein, these events or conditions indicate that a material uncertainty exists that may cast significant doubt on the Company's ability to continue as a going concern.

The Company's ability to continue as a going concern is dependent interalia on funding arrangements with its subsidiary, approval of application to lenders under Emergency Credit Line Guarantee Scheme and the ability to generate profits from operations which are subject to COVID-19 related material uncertainties.

Subsequent to the balance sheet date, till the date of signing of these standalone financial statements, the Company has met substantial portion of its short term obligation aggregating to INR 1,032.83 million that were due within 12 months based on funding arrangements concluded at the subsidiary. Further it has made application to lender under Emergency Credit Line Guarantee Scheme which is pending approval. Management is confident that defaults, if any, in compliance with loan covenants in other group entities will not have any adverse impact on the Company.

Further, the business performance has shown improvement. In view of the above, the management and the Board of Directors believe that the Company will be able to meet all its contractual obligations and liabilities as and when they fall due and accordingly, these standalone financial statements have been prepared on a going concern basis.

Our opinion is not modified in respect of this matter.

Statements / comments included in the Companies (Auditor's Report) Order, 2016, which do not require any corrective adjustments in the Restated Consolidated Financial Information

Clause (i) (c) of Companies (Auditor's Report) Order, 2016

According to the information and explanations given to us, the title deeds of immovable properties are held in the name of the Company. However, original title deeds are under lien with bank for the loan facility availed by the Company. Therefore, we could not verify those title deeds and have not received independent confirmations from the bank.

Clause (vii) (a) of Companies (Auditor's Report) Order, 2016

According to the information and explanations given to us and on the basis of our examination of the records of the Company, the amounts deducted/ accrued in the books of account in respect of undisputed statutory dues including provident fund, employees' state insurance, duty of customs and other material statutory dues have been regularly deposited with the appropriate authorities, however there have been serious delays in a large number of cases in Income tax and Goods and Services tax. With introduction of Goods and services tax, the provisions of Duty of excise, Value added tax, Sales tax, Service tax and Cess are not applicable to the Company.

According to the information and explanations given to us, except as disclosed below, no undisputed amounts payable in respect of Value added tax, Duty of customs, Provident fund, Employees' state insurance, Income tax, Goods and Services tax and other material statutory dues were in arrears as at 31 March 2021 for a period of more than six months from the date they became payable.

Name of the statute	Nature of the dues	Period to which the amount relates	Amount	Due date	Date of payment
The Employees' Provident Funds and Miscellaneous Provisions Act, 1952	Provident Fund (Additional liability due to Supreme Court judgement. Refer Note 37)	March 2019	INR 0.15 million	15 April 2019	Not yet paid
Central Goods and Services Tax Act, 2017 and State Goods and ServicesTax Act, 2017	Goods and services Tax	April 2020 - August 2020	INR 0.37 million	#	Not yet paid

These amounts have fallen due at various points of time during the current year.

Annexure VI - Statement of adjustments to restated consolidated financial information (Continued)

(All amounts in Rupees millions, unless otherwise stated)

Clause (vii) (b) of Companies (Auditor's Report) Order, 2016

According to the information and explanations given to us, there are no dues of Income tax, Value added tax, Goods and Services tax and Duty of customs which have not been deposited with the appropriate authorities on account of any dispute, except as disclosed below:

Name of the Statute	Nature of the dues	Amount*	Amount paid under protest	Period to which the amount relates (Financial Year)	Forum where dispute is pending
Income Tax Act, 1961	Addition to the taxable income	INR 18.13 million	-	2015-16	Commissioner of Income Tax (Appeals)

*Amount represents additions to taxable income

Barque Hotels Private Limited

Material Uncertainty Related to Going for the respective year which do not require any corrective adjustments in the Restated Consolidated Financial Information

We draw attention to Note 47 in the financial statements, which indicates that the Company incurred a net loss of INR 622.05 million during the year ended 31 March 2021 and, as of that date, the Company's current liabilities exceeded its current assets by INR 2,643.44 million. As stated therein, these events or conditions indicate that a material uncertainty exists that may cast significant doubt on the Company's ability to continue as a going concern.

The Company's ability to continue as a going concern is dependent on continued financial and operational support provided to the Company by SAMHI Hotels Limited (the holding company) and the ability to generate profits from operations which are subject to COVID- 19 related material uncertainties. Subsequent to the balance sheet date, the Company has been able to refinance loan due within 12 months of the balance sheet date. Further, the business performance has shown improvement. In view of the above, the management and the Board of Directors believe that the Company will be able to meet all its contractual obligations and liabilities as and when they fall due and accordingly, these financial statements have been prepared on a going concern basis.

Our opinion is not modified in respect of this matter.

Statements / comments included in the Companies (Auditor's Report) Order, 2016, which do not require any corrective adjustments in the Restated Consolidated Financial Information

Clause (i) (c) of Companies (Auditor's Report) Order, 2016

According to the information and explanations given to us, the title deeds of immovable properties are held in the name of the Company. However, original title deeds are under lien with financial institution for the loan facility availed by the Company. Therefore, we could not verify those title deeds and have not received independent confirmations by financial institutions.

Clause (vii) (a) of Companies (Auditor's Report) Order, 2016

According to the information and explanations given to us and on the basis of our examination of the records of the Company, the amounts deducted/ accrued in the books of account in respect of undisputed statutory dues including provident fund, employees' state insurance, duty of customs and other material statutory dues have been regularly deposited with the appropriate authorities, however there have been serious delays in a large number of cases in Income tax and Good and Services tax. With introduction of Goods and services tax, the provisions of Duty of excise, Value added tax, Sales tax, Service tax and Cess are not applicable to the Company.

According to the information and explanations given to us, except as disclosed below, no undisputed amounts payable in respect of Value added tax, Duty of customs, Provident fund, Employees' state insurance, Income tax, Goods and Services tax and other material statutory dues were in arrears as at 31 March 2021 for a period of more than six months from the date they became payable.

Name of the statute	Nature of the dues	Period to which the amount relates	Amount	Due date	Date of payment
The Employees' Provident Funds and Miscellaneous Provisions Act, 1952	Provident Fund (Additional liability due to Supreme Court judgement. Refer Note 37)	March 2019	INR 0.18 million	15 April 2019	Not yet paid
The Haryana Tax on		October 2016	INR 0.35 million	15 November 2016	Not yet paid
Luxuries Act, 2007	Luxury Tax	November 2016	INR 0.42 million	15 December 2016	Not yet paid
		December 2016	INR 0.32 million	15 January 2017	Not yet paid
Income Tax Act, 1961	Tax deducted at source	April 2020 to August 2020	INR 15.80 million	#	*
Central Goods and Services Tax Act, 2017 and State Goods and Services Tax Act, 2017	Goods and Services tax	May 2020	INR 0.21 million	20 June 2020	19 November 2021

These amounts have fallen due at various points of time during the current year.

*The Company has paid the dues towards Tax deducted at source subsequent to year end on multiple dates.

Annexure VI - Statement of adjustments to restated consolidated financial information (Continued)

(All amounts in Rupees millions, unless otherwise stated)

Clause (vii) (b) of Companies (Auditor's Report) Order, 2016

According to the information and explanations given to us, there are no dues of Income tax, Value added tax, Goods and Services tax and Duty of customs which have not been deposited with the appropriate authorities on account of any dispute, except as disclosed below:

Name of the Statute	Nature of the dues	Amount	Amount paid under protest	Period to which the amount relates (Financial Year)	Forum where dispute is pending
Income Tax Act, 1961	Addition to the taxable income	INR 1.13 million*	Nil	2015-16	Commissioner of Income Tax (Appeals)
Income Tax Act, 1961	Penalty u/s 271C	INR 0.12 million	Nil	2015-16	Commissioner of Income Tax (Appeals)
Income Tax Act, 1961	Penalty u/s 271C	INR 1.01 million	Nil	2016-17	Commissioner of Income Tax (Appeals)
Income Tax Act, 1961	Addition to the taxable income	INR 296.97 million*	Nil	2016-17	Commissioner of Income Tax (Appeals)

* Amount represents additions to taxable income.

Argon Hotels Private Limited

Material Uncertainty Related to Going Concern for the respective year which do not require any corrective adjustments in the Restated Consolidated Financial Information

We draw attention to Note 42 in the financial statements, which indicates that the Company incurred a net loss of INR 619.66 million during the year ended 31 March 2021 and, as of that date, the Company's current liabilities exceeded its current assets by INR 89.22 million. As stated therein, these events or conditions indicate that a material uncertainty exists that may cast significant doubt on the Company's ability to continue as a going concern.

The Company's ability to continue as a going concern is dependent on continued financial and operational support provided to the Company by SAMHI Hotels Limited (the holding company); approval of application to lenders under Emergency Credit Line Guarantee Scheme and the ability to generate profits from operations which are subject to COVID- 19 related material uncertainties. Further, loans and related obligations in other group entities have cross default clauses which may impact the Company. The Management is confident that defaults, if any, in compliance with loan covenants in other group entities will not have any adverse impact on the Company.

In view of the above, the management and the Board of Directors believe that the Company will be able to meet all its contractual obligations and liabilities as and when they fall due and accordingly, these financial statements have been prepared on a going concern basis.

Our opinion is not modified in respect of this matter.

Statements / comments included in the Companies (Auditor's Report) Order, 2016, which do not require any corrective adjustments in the Restated Consolidated Financial Information

Clause (i) (c) of Companies (Auditor's Report) Order, 2016

According to the information and explanations given to us, the title deeds of immovable properties are held in the name of the Company. However, original title deeds are under lien with banks for the loan facilities availed by the Company. Therefore, we could not verify those title deeds and have not received independent confirmations by banks.

Clause (vii) (a) of Companies (Auditor's Report) Order, 2016

According to the information and explanations given to us and on the basis of our examination of the records of the Company, amounts deducted/accrued in the books of account in respect of undisputed statutory dues including Value added tax, Duty of customs, Provident fund, Employees' state insurance, Goods and Services tax and other material statutory dues have generally been regularly deposited during the year by the Company with the appropriate authorities though there have been serious delays in cases of Income tax. With introduction of Goods and services tax, the provisions of Duty of excise, Sales tax, Service tax and Cess are not applicable to the Company.

According to the information and explanations given to us, except as disclosed below, no undisputed amounts payable in respect of Provident fund, Employees' State Insurance, Income tax, Goods and Services tax, Value added tax, Duty of Customs and other material statutory dues were in arrears as at 31 March 2021 for a period of more than six months from the date they became payable.

Name of the statute	Nature of the dues	Period to which the amount relates	Amount	Due date	Date of payment
The Employees' Provident Funds and Miscellaneous Provisions Act, 1952	Provident Fund (Additional liability due to Supreme Court judgement. Refer Note 36)	March 2019	INR 0.23 million	15 April 2019	Not yet paid
Income tax Act, 1961	Tax deducted at source	April'20 to September'20	INR 3.05 million	#	Paid in April' 21

These amounts have fallen due at various points of time during the current year.

Clause (vii) (b) of Companies (Auditor's Report) Order, 2016

According to the information and explanations given to us, there are no dues of Income tax, Value added tax, Goods and Services tax and Duty of customs which have not been deposited with the appropriate authorities on account of any dispute, except as disclosed below:

Name of the Statute	Nature of the dues	Amount	Amount paid under protest	Period to which the amount relates (Financial Year)	Forum where dispute is pending
Income Tax Act, 1961	Income tax	INR 76.81 million	INR 15.36 million	2016-17	Commissioner of Income Tax (Appeals)

Annexure VI - Statement of adjustments to restated consolidated financial information (Continued)

(All amounts in Rupees millions, unless otherwise stated)

SAMHI JV Business Hotels Private Limited

Material Uncertainty Related to Going Concern which do not require any corrective adjustments in the Restated Consolidated Financial Information

We draw attention to Note 43 in the financial statements, which indicates that the Company incurred a net loss of INR 719.39 million during the year ended 31 March 2021 and, as of that date, the Company's current liabilities exceeded its current assets by INR 204.97 million. As stated therein, these events or conditions indicate that a material uncertainty exists that may cast significant doubt on the Company's ability to continue as a going concern.

The Company's ability to continue as a going concern is dependent on continued financial and operational support provided to the Company by SAMHI Hotels Limited (the holding company); ability to refinance certain loans; approval of application to lenders under Emergency Credit Line Guarantee Scheme and the ability to generate profits from operations which are subject to COVID-19 related material uncertainties. Further, loans and related obligations in other group entities have cross default clauses which may impact the Company.

Subsequent to the balance sheet date, till the date of signing of these financial statements, the Company has availed disbursement of additional loan facilities from lenders under Emergency Credit Line Guarantee Scheme, additional sanction letters under ECLGS 3.0 are available. Management is confident that defaults, if any, in compliance with loan covenants in other group entities will not have any adverse impact on the Company. Further, the business performance has shown improvement. In view of the above, the management and the Board of Directors believe that the Company will be able to meet all its contractual obligations and liabilities as and when they fall due and accordingly, these financial statements have been prepared on a going concern basis.

Our opinion is not modified in respect of this matter.

Statements / comments included in the Companies (Auditor's Report) Order, 2016, which do not require any corrective adjustments in the Restated Consolidated Financial Information

Clause (i) (c) of Companies (Auditor's Report) Order, 2016

According to the information and explanations given to us, the title deeds of immovable properties are held in the name of the Company. However, original title deeds are under lien with banks/financial institutions for the loan facilities availed by the Company. Therefore, we could not verify those title deeds and have not received independent confirmations from banks/ financial institutions.

Clause (vii) (a) of Companies (Auditor's Report) Order, 2016

According to the information and explanations given to us and on the basis of our examination of the records of the Company, the amounts deducted/ accrued in the books of account in respect of undisputed statutory dues provident fund, employees' state insurance, duty of customs, value added tax and any other statutory dues to the appropriate authorities have been regularly deposited with the appropriate authorities, however there have been serious delays in a large number of cases in Income tax, Goods and Services tax and Property Tax. With introduction of Goods and services tax, the provisions of Duty of excise, Sales tax, Service tax and Cess are not applicable to the Company.

According to the information and explanations given to us, except as disclosed below, no undisputed amounts payable in respect of Value added tax, Duty of customs, Provident fund, Employees' state insurance, Income tax, Goods and Services tax and other material statutory dues were in arrears as at 31 March 2021 for a period of more than six months from the date they became payable:

Name of the statute	Nature of the dues	Period to which the amount relates	Amount	Due date	Date of payment
Income Tax Act, 1961	Tax deducted at source	April 2020 to August 2020	INR 11.42 million	#	15 December 2021
Income Tax Act, 1961	Tax deducted at source	April 2020 to August 2020	INR 0.91 million	#	30 September 2021
Income Tax Act, 1961	Tax deducted at source	April 2020 to August 2020	INR 1.33 million	#	30 June 2021
Income Tax Act, 1961	Tax deducted at source	April 2020 to August 2020	INR 0.07 million	#	28 April 2021
The Employees' Provident Funds and Miscellaneous Provisions Act, 1952	Provident Fund (Additional liability due to Supreme Court judgement. Refer note 35)	March 2019	INR 0.29 million	15 April 2019	Not yet paid
Karnataka Municipal Corporations Act, 1976	Property Tax	April 2020 to March 2021	INR 17.46 million	30 April 2020	29 October 2021
Karnataka Municipal Corporations Act, 1976	Property Tax	April 2019 to March 2020	INR 21.34 million	30 April 2019	30 September 2021

These amounts have fallen due at various points of time during the current year.

Clause (vii) (b) of Companies (Auditor's Report) Order, 2016

According to the information and explanations given to us, there are no dues of Income tax, Value added tax, Service Tax, Goods and Services tax and Duty of customs which have not been deposited with the appropriate authorities on account of any dispute, except as disclosed below:

Name of the Statute	Nature of the dues	Amount	Amount paid under protest	Period to which the amount relates (Financial year)	Forum where dispute is pending
Finance Act, 1994 (Service tax)	Excess availment of CENVAT credit and short payment of service tax	INR 89.30 million (including interest)	-	2014-15 to 2017-18	Commissioner of Goods and Services Tax (Appeals)

Annexure VI - Statement of adjustments to restated consolidated financial information (Continued)

(All amounts in Rupees millions, unless otherwise stated)

SAMHI Hotels (Gurgaon) Private Limited

Material Uncertainty Related to Going Concern which do not require any corrective adjustments in the Restated Consolidated Financial Information

We draw attention to Note 39 in the financial statements, which indicates that the Company incurred a net loss of INR 199.10 million during the year ended 31 March 2021 and, as of that date, the Company's current liabilities exceeded its current assets by INR 60.25 million. As stated therein, these events or conditions indicate that a material uncertainty exists that may cast significant doubt on the Company's ability to continue as a going concern.

The Company's ability to continue as a going concern is dependent on continued financial and operational support provided to the Company by SAMHI Hotels Limited (the holding company) and the ability to generate profits from operations which are subject to COVID-19 related material uncertainties.

Subsequent to the balance sheet date, till the date of signing of these financial statements, the Company has availed disbursement of additional loan facilities from lenders under Emergency Credit Line Guarantee Scheme. Further, the business performance has shown improvement. In view of the above, the management and the Board of Directors believe that the Company will be able to meet all its contractual obligations and liabilities as and when they fall due and accordingly, these financial statements have been prepared on a going concern basis.

Our opinion is not modified in respect of this matter.

Statements / comments included in the Companies (Auditor's Report) Order, 2016, which do not require any corrective adjustments in the Restated Consolidated Financial Information

Clause (i) (c) of Companies (Auditor's Report) Order, 2016

According to the information and explanations given to us, the title deeds of immovable properties are held in the name of the Company. However, original title deeds are under lien with banks/financial institutions for the loan facilities availed by the Company. Therefore, we could not verify those title deeds and have not received independent confirmations by banks/ financial institutions.

Clause (vii) (a) of Companies (Auditor's Report) Order, 2016

According to the information and explanations given to us and on the basis of our examination of the records of the Company, the amounts deducted/ accrued in the books of account in respect of undisputed statutory dues including provident fund, employees' state insurance, duty of customs and other material statutory dues have been regularly deposited with the appropriate authorities, however there have been serious delays in a large number of cases in Income tax and Good and Services tax. With introduction of Goods and services tax, the provisions of Duty of excise, Sales tax, Service tax and Cess are not applicable to the Company.

According to the information and explanations given to us, no undisputed amounts payable in respect of Value added tax, Duty of customs, Provident fund, Employees' state insurance, Income tax, Goods and Services tax and other material statutory dues were in arrears as at 31 March 2021 for a period of more than six months from the date they became payable.

Ascent Hotels Private Limited

Material Uncertainty Related to Going Concern which do not require any corrective adjustments in the Restated Consolidated Financial Information

We draw attention to Note 42 in the financial statements, which indicates that the Company incurred a net loss of INR 806.98 million during the year ended 31 March 2021 and, as of that date, the Company's current liabilities exceeded its current assets by INR 1,350.98 million. As stated therein, these events or conditions indicate that a material uncertainty exists that may cast significant doubt on the Company's ability to continue as a going concern.

The Company's ability to continue as a going concern is dependent on continued financial and operational support provided to the Company by SAMHI Hotels Limited (the holding company); approval of application to lenders under Emergency Credit Line Guarantee Scheme; ability to refinance/renegotiate its loans and related obligations falling due within 12 months from the balance sheet date; and the ability to generate profits from operations which are subject to COVID 19 related material uncertainties. Further, loans and related obligations in other group entities have cross default clauses which may impact the Company

Subsequent to the balance sheet date, till the date of signing of these financial statements. the Company has availed disbursement of additional loan facilities from lenders under Emergency Credit Line Guarantee Scheme. Additional sanction letters under ECLGS 3.0 are available and the Company has made application to lender under Emergency Credit Line Guarantee Scheme which is pending approval. The Company is also in the preliminary stages of renegotiating/refinancing of its borrowings falling due within 1 year from the Balance Sheet date. Further, the business performance has shown improvement. The Management is also confident that defaults, if any, in compliance with loan covenants in other group entities will not have any adverse impact on the Company.

In view of the above, the management and the Board of Directors believe that the Company will be able to meet all its contractual obligations and liabilities as and when they fall due and accordingly, these financial statements have been prepared on a going concern basis.

Our opinion is not modified in respect of this matter.

Statements / comments included in the Companies (Auditor's Report) Order, 2016, which do not require any corrective adjustments in the Restated Consolidated Financial Information

Clause (i) (c) of Companies (Auditor's Report) Order, 2016

According to the information and explanations given to us, the title deeds of immovable properties are held in the name of the Company. However, original title deeds are under lien with banks/financial institutions for the loan facilities availed by the Company. Therefore, we could not verify those title deeds and have not received independent confirmations by banks/financial institutions.

Clause (vii) (a) of Companies (Auditor's Report) Order, 2016

According to the information and explanations given to us and on the basis of our examination of the records of the Company, the amounts deducted/ accrued in the books of account in respect of undisputed statutory dues including provident fund, employees' state insurance, duty of customs and other material statutory dues have been regularly deposited with the appropriate authorities, however there have been serious delays in a large number of cases in Income tax, Good and Services tax, professional tax, and Value added tax. With introduction of Goods and services tax, the provisions of Duty of excise, Sales tax, Service tax and Cess are not applicable to the Company.

According to the information and explanations given to us, except as disclosed below, no undisputed amounts payable in respect of Value added tax, Duty of customs, Provident fund, Employees' state insurance, Income tax, Goods and Services tax and other material statutory dues were in arrears as at 31 March 2021 for a period of more than six months from the date they became payable:

Annexure VI - Statement of adjustments to restated consolidated financial information (Continued)

(All amounts in Rupees millions, unless otherwise stated)

Name of the statute	Nature of the dues	Period to which the amount relates	Amount	Due date	Date of payment
Income tax Act, 1961	Tax deducted at source	April 2020 to August 2020	INR 1.99 million	#	30 May 2021
Central Goods and Services Tax Act, 2017 and State Goods and Services Tax Act, 2017	Goods and Service Tax	April 2020 to August 2020	INR 6.42 million	#	28 May 2021

These amounts have fallen due at various points of time during the current year.

SAMHI Hotels (Ahmedabad) Private Limited

Material Uncertainty Related to Going Concern which do not require any corrective adjustments in the Restated Consolidated Financial Information

We draw attention to Note 48 in the financial statements, which indicates that the Company incurred a net loss of INR 696.77 million during the year ended 31 March 2021 and as of that date, the Company's current liabilities exceeded its current assets by INR 217.15 million. As stated therein, these events or conditions indicate that a material uncertainty exists that may cast significant doubt on the Company's ability to continue as a going concern.

The Company's ability to continue as a going concern is dependent on continued financial and operational support provided to the Company by SAMHI Hotels Limited (the holding company) and the ability to generate profits from operations which are subject to COVID- 19 related material uncertainties. Further, loans and related obligations in other group entities have cross default clauses which may impact the Company.

Subsequent to the balance sheet date till the date of signing of these financial statements. The Company has availed disbursement of additional loan facilities from lenders under Emergency Credit Line Guarantee Scheme, additional sanction letters under ECLGS 3.0 are available. Management is confident that defaults, if any, in compliance with loan covenants in other group entities will not have any adverse impact on the Company. Further the business performance has shown improvement.

In view of the above, the management and the Board of Directors believe that the Company will be able to meet all its contractual obligations and liabilities as and when they fall due and accordingly, these financial statements have been prepared on a going concern basis.

Our opinion is not modified in respect of this matter.

Statements / comments included in the Companies (Auditor's Report) Order, 2016, which do not require any corrective adjustments in the Restated Consolidated Financial Information

Clause (i) (c) of Companies (Auditor's Report) Order, 2016

According to the information and explanations given to us, the title deeds of immovable properties are held in the name of the Company. However, original title deeds are under lien with banks/financial institutions for the loan facilities availed by the Company. Therefore, we could not verify those title deeds and have not received independent confirmations by banks/financial institutions.

Clause (vii) (a) of Companies (Auditor's Report) Order, 2016

According to the information and explanations given to us and on the basis or our examination of the records of the Company, the amounts deducted/ accrued in the books of account in respect of undisputed statutory dues including provident fund, employees' state insurance, income tax, service tax, goods and services tax, duty of customs and other material statutory dues have been regularly deposited with the appropriate authorities, however there have been serious delays in a large number of cases in Income tax, Goods and Services tax and professional tax. With introduction of Goods and services tax, the provisions of Duty of excise, Sales tax, Service tax and Cess are not applicable to the Company.

According to the information and explanations given to us, except as disclosed below, no undisputed amounts payable in respect of Value added tax, Duty of customs, Provident fund, Employees' state insurance, Income tax, Goods and Services tax and other material statutory dues were in arrears as at 31 March 2021 for a period of more than six months from the date they became payable:

Name of the statute	Nature of the dues	Period to which the amount relates	Amount	Due date	Date of payment
Income tax Act, 1961	Tax deducted at source	April 2020 to August 2020	INR 13.82 million	#	Not yet paid
Income tax Act, 1961	Tax deducted at source	April 2020 to August 2020	INR 0.58 million	#	10 April 2021
Income tax Act, 1961	Tax deducted at source	April 2020 to August 2020	INR 0.16 million	#	29 May 2021
Income tax Act, 1961	Tax deducted at source	April 2020 to August 2020	INR 0.54 million	#	02 June 2021
Income tax Act, 1961	Tax deducted at source	April 2020 to August 2020	INR 0.45 million	#	24 June 2021
The Employees' Provident Funds and Miscellaneous Provisions Act, 1952	Provident Fund (Additional liability due to Supreme Court judgement. Refer note 38)	March 2019	INR 0.07 million	15 April 2019	Not yet paid
Bombay Provincial Municipal Corporations Act. 1949	Property Tax (Including interest)	April 2020 to March 2021	INR 9.27 million	30 April 2020	Not yet paid

These amounts have fallen due at various points of time during the current year.

(All amounts in Rupees millions, unless otherwise sta

CASPIA Hotels Private Limited

Material Uncertainty Related to Going Concern which do not require any corrective adjustments in the Restated Consolidated Financial Information

We draw attention to Note 44 in the financial statements, which indicates that the Company incurred a net loss of INR 417.16 million during the year ended 31 March 2021. As stated therein, these events or conditions indicate that a material uncertainty exists that may cast significant doubt on the Company's ability to continue as a going concern.

The Company's ability to continue as a going concern is dependent on continued financial and operational support provided to the Company by SAMHI Hotels Limited (the holding company) and the ability to generate profits from operations which are subject to COVID- 19 related material uncertainties. Subsequent to the balance sheet date, the Company has availed disbursement of additional loan facilities from lenders under Emergency Credit Line Guarantee Scheme. Further, the business performance has shown improvement. In view of the above, the management and the Board of Directors believe that the Company will be able to meet all its contractual obligations and liabilities as and when they fall due and accordingly, these financial statements have been prepared on a going concern basis.

Our opinion is not modified in respect of this matter.

Statements / comments included in the Companies (Auditor's Report) Order, 2016, which do not require any corrective adjustments in the Restated Consolidated Financial Information

Clause (i) (c) of Companies (Auditor's Report) Order, 2016

According to the information and explanations given to us, the title deeds of immovable properties are held in the name of the Company. However, original title deeds are under lien with banks/financial institutions for the loan facilities availed by the Company. Therefore, we could not verify those title deeds and have not received independent confirmations by banks/ financial institutions.

Clause (vii) (a) of Companies (Auditor's Report) Order, 2016

According to the information and explanations given to us and on the basis of our examination of the records of the Company, the amounts deducted/ accrued in the books of account in respect of undisputed statutory dues including provident fund, employees' state insurance, duty of customs and other material statutory dues have been regularly deposited with the appropriate authorities, however there have been serious delays in a large number of cases in lncome tax, Goods and Service tax and professional tax. With introduction of Goods and services tax, the provisions of Duty of excise, Sales tax, Service tax and Cess are not applicable to the Company.

According to the information and explanations given to us, except as disclosed below, no undisputed amounts payable in respect of Value added tax, Duty of customs, Provident fund, Employees' state insurance, Income tax, Goods and Services tax and other material statutory dues were in arrears as at 31 March 2021 for a period of more than six months from the date they became payable:

Name of the statute	Nature of the dues	Period to which the amount relates	Amount	Due date	Date of payment
Income tax Act, 1961	Tax deducted at source	April 2020 to August 2020	INR 1.13 million	#	9 April 2021

These amounts have fallen due at various points of time during the current year.

Clause (vii) (b) of Companies (Auditor's Report) Order, 2016

According to the information and explanations given to us, there are no dues of Income tax, Value added tax, Goods and Services tax and Duty of customs which have not been deposited with the appropriate authorities on account of any dispute, except as disclosed below:

Name of the Statute	Nature of the dues	Amount*	Amount paid under protest	Period to which the amount relates (Financial year)	Forum where dispute is pending
Income Tax Act, 1961	Addition to the taxable income	INR 9.17 million	INR 4.5 million	2015-16	Commissioner of Income Tax (Anneals)
Income Tax Act, 1961	Addition to the taxable income	INR 2.46 million	INR 0.49 million	2016-17	Commissioner of Income Tax (Anneals)

*Amount represents addition to taxable income

Paulmech Hospitality Private Limited

Material Uncertainty Related to Going Concern which do not require any corrective adjustments in the Restated Consolidated Financial Information

We draw attention to Note 26 in the financial statements, which indicates that the Company incurred a net loss of INR 21.31 million during the year ended 31 March 2021 and, as of that date, the Company's current liabilities exceeded its current assets by INR 5.93 million. As stated therein, these events or conditions indicate that a material uncertainty exists that may cast significant doubt on the Company's ability to continue as a going concern.

The Company's ability to continue as a going concern is dependent on continued financial and operational support provided to the Company by SAMHI Hotels Limited (the ultimate holding company) and the successful completion of the Kolkata Hotel which is currently under construction and the ability to generate profits from operations all of which are subject to COVID- 19 related material uncertainties.

In view of the above, the management and the Board of Directors believe that the Company will be able to meet all its contractual obligations and liabilities as and when they fall due and accordingly. these financial statements have been prepared on a going concern basis.

Our opinion is not modified in respect of this matter.

Annexure VI - Statement of adjustments to restated consolidated financial information (Continued)

(All amounts in Rupees millions, unless otherwise stated)

Statements / comments included in the Companies (Auditor's Report) Order, 2016, which do not require any corrective adjustments in the Restated Consolidated Financial Information

Clause (i) (c) of Companies (Auditor's Report) Order, 2016

According to the information and explanations given to us and on the basis of our examination of the records of the Company, the title deed of immovable property is held in the name of the Company. However, original title deed of the immovable property is held by financial institution under lien for the loan facility availed by Barque Hotels Private Limited, the Holding Company. Therefore, we could not verify this title deed and have not received independent confirmation by financial institution.

Clause (vii) (a) of Companies (Auditor's Report) Order, 2016

According to the information and explanations given to us and on the basis of our examination of the records or the Company, amounts deducted/accrued in the books of account in respect of undisputed statutory clues including Goods and Services tax and other material statutory dues have been regularly deposited with the appropriate authorities however there have been serious delays in a large number of cases in Income tax. With introduction of Goods and services tax, the provisions or Duty of excise, Sales tax, Service tax and Cess are not applicable to the Company.

According to the information and explanations given to us, no undisputed amounts payable in respect of Income tax, Goods and Services tax and other material statutory clues were in arrears as at 31 March 2021 for a period of more than six months from the date they became payable.

Clause (vii) (b) of Companies (Auditor's Report) Order, 2016

According to the information and explanations given to us, there are no dues of Income tax, Value added tax, Goods and Services tax and Duty of customs which have not been deposited with the appropriate authorities on account of any dispute, except as disclosed below:

Name of the Statute	Nature of the dues	Amount*	Amount paid under protest	Period to which the amount relates (Financial year)	Forum where dispute is pending
Income Tax Act, 1961	Addition to the taxable income	INR 13.72 million	INR 2.06 million	2013-14	Commissioner of Income Tax (Anneals)

*Amount represents addition to taxable income

1 Property, plant and equipment, Right-of-use assets, Investment property and Capital work-in-progress

Reconciliation of carrying amount

	Freehold land	Buildings	Plant and machinery	Leasehold improvements	Furniture and fixtures	Vehicles	Computers and accessories	Office equipment	Total Property, plant and equipment	Right of Use (Building)	Right of Use (Land)	Total Right-of- use assets	Investment property (Building)	Capital work- in-progress
Gross carrying amount	7.223.66	12 010 52	5,000.41	14.00	1 707 01	57.99	404.03	208.10	27.714.62	584.72	324.24	908.96	148.72	189.47
Balance as at 1 April 2020	,	13,018.53	-)	14.90	1,787.01	57.99	404.03 1.29		27,714.63 1.63	584.72 189.63	324.24	189.63	148.72	0.49
Additions during the year	-	-	0.34	-	-	-		-			-			
Deletions/transfer during the year	-	-	-	-	-	-	-	-	-	(26.64)	-	(26.64)	-	(12.62)
Balance as at 31 March 2021	7,223.66	13,018.53	5,000.75	14.90	1,787.01	57.99	405.32	208.10	27,716.26	747.71	324.24	1,071.95	164.30	177.34
Accumulated depreciation/amortisation and impairment losses														
Balance as at 1 April 2020	-	2,847.74	1,615.54	12.05	1,078.65	25.77	281.27	142.91	6,003.93	60.96	8.78	69.74	8.97	-
Depreciation/Amortisation charge for the year	-	476.37	320.40	0.33	182.54	6.40	48.95	17.45	1,052.44	34.96	3.33	38.29	3.08	-
Reversal on disposal of assets	-	-	-	-	-	-	-	-	-	(14.47)	-	(14.47)	-	-
Balance as at 31 March 2021	-	3,324.11	1,935.94	12.38	1,261.19	32.17	330.22	160.36	7,056.37	81.45	12.11	93.56	12.05	-
Net carrying amount														
Balance as at 31 March 2021	7,223.66	9,694.42	3,064.81	2.52	525.82	25.82	75.10	47.74	20,659.89	666.26	312.13	978.39	152.25	177.34
	Freehold land	Buildings	Plant and machinery	Leasehold improvements	Furniture and fixtures	Vehicles	Computers and accessories	Office equipment	Total Property, plant and equipment	Right of Use (Building)	Right of Use (Land)	Total Right-of- use assets	Investment property (Building)	Capital work- in-progress
Gross carrying amount														
Balance as at 1 April 2021	7,223.66	13,018.53	5,000.75	14.90	1,787.01	57.99	405.32	208.10	27,716.26	747.71	324.24	1,071.95	164.30	177.34
Additions during the year	-	3.66	3.23	-	-	-	1.68	-	8.57	-	-	-	-	20.03
Deletions/transfer during the year	-	-	-	-	-	(8.08)	-	-	(8.08)	(17.22)	-	(17.22)	-	-
Reclassified to asset held for sale**	(139.00)	(406.76)	(86.15)	-	(53.89)	-	(21.68)	(13.81)) (721.29)	-	-	-	-	-
Balance as at 31 March 2022	7,084.66	12,615.43	4,917.83	14.90	1,733.12	49.91	385.32	194.29	26,995.46	730.49	324.24	1,054.73	164.30	197.37
Accumulated depreciation/amortisation and impairment losses														
Balance as at 1 April 2021	-	3,324.11	1,935.94	12.38	1,261.19	32.17	330.22	160.36	7,056.37	81.45	12.11	93.56	12.05	-
Depreciation/Amortisation charge for the year	-	460.74	310.90	0.31	127.57	5.97	26.94	9.61	942.04	41.08	3.33	44.41	3.08	-
Additional amortisation charge*	-	-	-	-	-	-	-	-	-	15.33	-	15.33	-	-
Reversal on disposal of assets	-	-	-	-	-	(3.58)	-	-	(3.58)	(17.22)	-	(17.22)	-	-
Reclassified to asset held for sale**	-	(133.29)	(35.00)	-	(35.64)	-	(20.59)	(11.00)	/ /	-	-	-	-	-
Balance as at 31 March 2022	-	3,651.56	2,211.84	12.69	1,353.12	34.56	336.57	158.97	7,759.31	120.64	15.44	136.08	15.13	-
Net carrying amount														
Balance as at 31 March 2022	7,084.66	8,963.87	2,705.99	2.21	380.00	15.35	48.75	35.32	19,236.15	609.85	308.80	918.65	149.17	197.37

** Refer Note 14b for disclosure of Asset held for sale

* During the year ended 31 March 2022, the Group had terminated the lease agreement for Goregaon (Mumbai, Maharashtra) property. Accordingly, additional amortisation charge of INR 15.33 was recorded on ROU assets.

1 Property, plant and equipment, Right-of-use assets, Investment property and Capital work-in-progress (Continued)

	Freehold land	Buildings	Plant and machinery	Leasehold improvements	Furniture and fixtures	Vehicles	Computers and accessories	Office equipment	Total Property, plant and equipment	Right of Use (Building)	Right of Use (Land)	Total Right-of- use assets	Investment property (Building)	Capital work in-progress
Gross carrying amount														
Balance as at 1 April 2022	7,084.66	12,615.43	4,917.83	14.90	1,733.12	49.91	385.32	194.29	26,995.46	730.49	324.24	1,054.73	164.30	197.3
Additions during the year	-	7.80	22.40	-	3.89	10.83	12.21	2.77	59.90	63.16	-	63.16	-	4.3
Deletions/transfer during the year	(275.00)	(340.81)	(88.31)	-	(28.24)	(14.10)	(4.97)	(11.14)	(762.57)	-	-	-	-	-
Balance as at 31 March 2023	6,809.66	12,282.42	4,851.92	14.90	1,708.77	46.64	392.56	185.92	26,292.79	793.65	324.24	1,117.89	164.30	202.1
Accumulated depreciation/amortisation and impairment losses														
Balance as at 1 April 2022		3,651.56	2,211.84	12.69	1,353.12	34.56	336.57	158.97	7,759.31	120.64	15.44	136.08	15.13	-
Depreciation/Amortisation charge for the year	-	469.95	305.65	0.30	97.66	4.88	9.95	5.68	894.07	40.94	3.31	44.25	3.08	-
Reversal on disposal of assets	-	(147.74)	(49.10)	-	(26.58)	(9.07)	(4.53)	(10.59)	(247.61)	-	-	-	-	-
Reversal of impairment loss (refer note 52)	-	(73.98)	(13.00)	-	(0.10)	(0.01)	(0.01)	(0.04)	(87.14)	-	-	-	-	-
Balance as at 31 March 2023	-	3,899.79	2,455.39	12.99	1,424.10	30.36	341.98	154.02	8,318.63	161.58	18.75	180.33	18.21	
Net carrying amount														
Balance as at 31 March 2023	6,809.66	8,382.63	2,396.53	1.91	284.67	16.28	50.58	31.90	17,974.16	632.07	305.49	937.56	146.09	202.1

a) Refer to Note 38 and 23 for information on property, plant and equipment pledged as security by the Group.b) Refer Note 53 for disclosures in relation to Investment property.

c) Refer Note 52 for disclosures in relation to impairment of assets.

Description	As at	As at	As at
	31 March 2023	31 March 2022	31 March 2021
Accumulated Depreciation and amortisation includes impairment loss on property, plant and equipment and Right of use assets	807.43	922.91	1,026.76

Capital-Work-in Progress (CWIP)

i) CWIP aging schedule

Ageing for capital work in progress as on 31 March 2023 :

CWIP		Total			
	Less than 1 year	1-2 years	2-3 years	More than 3 years	Totai
Projects in progress	4.28	0.30	0.45	9.87	14.90
Projects temporarily suspended	0.48	0.10	0.15	186.50	187.23
Total	4.76	0.40	0.60	196.37	202.13

Ageing for capital work in progress as on 31 March 2022 :

CWIP		Total			
ewn	Less than 1 year	1-2 years	2-3 years	More than 3 years	Totai
Projects in progress	0.30	0.45	6.37	3.50	10.62
Projects temporarily suspended	0.10	0.15	2.20	184.30	186.75
Total	0.40	0.60	8.57	187.80	197.37

Ageing for capital work in progress as on 31 March 2021 :

CWIP		Amount in CWIP for a period of					
ewn	Less than 1 year	1-2 years	2-3 years	More than 3 years	Total		
Projects in progress	0.45	6.42	3.06	0.47	10.40		
Projects temporarily suspended	0.15	2.20	4.64	159.95	166.94		
Total	0.60	8.62	7.70	160.42	177.34		

ii) CWIP completion schedule

for capital work-in project is expected to be completed as of 31 March 2023, 31 March 2022 and 31 March 2021 are as follows :

As on 31 March 2023

CWIP		To be completed in					
ewn	Less than 1 year	1-2 years	2-3 years	More than 3 years	Total		
Project 1	-	10.00	-	-	10.00		
Project 2	-	2.98	-	-	2.98		
Project 3	-	123.23	-	-	123.23		
Project 4	-	-	64.00	-	64.00		
Project 5	1.92	-	-	-	1.92		
Total	1.92	136.21	64.00	-	202.13		

As on 31 March 2022

CWIP		Total			
	Less than 1 year	1-2 years	2-3 years	More than 3 years	Total
Project 1	-	9.29	-	-	9.29
Project 2	-	1.44	-	-	1.44
Project 3	-	122.64	-	-	122.64
Project 4	-	-	64.00	-	64.00
Total	-	133.37	64.00	-	197.37

As on 31 March 2021

CWIP		Total			
ewn	Less than 1 year	1-2 years	2-3 years	More than 3 years	Totai
Project 1	-	-	9.01	-	9.01
Project 2	-	-	1.24	-	1.24
Project 3	-	-	103.09	-	103.09
Project 4	-	-	-	64.00	64.00
Total	-	-	113.34	64.00	177.34

The Group does not have any capital work in progress where cost has exceeded from its original plan.

2 Other intangible assets and Goodwill

Reconciliation of carrying amount

Reconcination of carrying amount			Other Intangible assets	Goodwill
		-	Computer software	(Refer note 52)
Gross carrying amount		-		
Balance as at 1 April 2020			189.77	272.86
Additions during the year		-	1.00	-
Balance as at 31 March 2021		-	190.77	272.86
Accumulated amortisation and impairment losses				
Balance as at 1 April 2020			98.75	205.90
Amortisation expense for the year		-	24.14	-
Balance as at 31 March 2021		-	122.89	205.90
Net carrying amount		_		
Balance as at 31 March 2021		-	67.88	66.96
			Other Intangible assets	Goodwill
		-	Computer software	(Refer note 52)
Gross carrying amount				
Balance as at 1 April 2021			190.77	272.86
Additions during the year			0.19	-
Reclassified to asset held for sale		-	(12.28)	-
Balance as at 31 March 2022		-	178.68	272.86
Accumulated amortisation and impairment losses				
Balance as at 1 April 2021			122.89	205.90
Amortisation expense for the year			16.50	-
Reclassified to asset held for sale Balance as at 31 March 2022		-	(11.66) 127.73	- 205.90
		-	127.75	203.90
Net carrying amount		-		
Balance as at 31 March 2022		-	50.95	66.96
		-	Other Intangible assets	Goodwill
~ · · ·		-	Computer software	(Refer note 52)
Gross carrying amount Balance as at 1 April 2022			178.68	272.96
Balance as at 1 April 2022			2.55	272.86
Additions during the year Deletions/transfer during the year			(5.42)	-
Balance as at 31 March 2023			175.80	272.86
Accumulated amortisation and impairment losses				
Balance as at 1 April 2022			127.73	205.90
Amortisation expense for the year			21.37	20000
Reversal on disposal of assets			(4.45)	-
Reversal of impairment loss (refer note 52)			(0.33)	-
Balance as at 31 March 2023		-	144.32	205.90
Net carrying amount				
Balance as at 31 March 2023		-	31.48	66.96
Description	As at	As at	As at	

Description	As at 31 March 2023	As at 31 March 2022	As at 31 March 2021
Accumulated amortisation includes impairment loss on other intangible assets	6.51	6.84	6.84
Accumulated amortisation includes impairment loss on goodwill	205.90	205.90	205.90

Annexure VII - Notes to the Restated Consolidated Financial Information (Continued) (All amounts in Ruppers millions, unless otherwise stated)

(An amounts in Rupees mitions, unless other wise stated)	As at 31 March 2023	As at 31 March 2022	As at 31 March 2021
3 Non-current financial assets - Loans (Unsecured, considered good) Loans to related parties			
Loans to Key Management Person* # Other Ioans	50.35	47.32	44.29
Loan to employees	15.66	11.46	-
	66.01	58.78	44.29

* Represent loan given to Managing Director of the Holding Company on 29 March 2014 for a period of 3 years at an interest rate of 14.75% per annum. The initial loan period has been extended till 31 March 2024. Also, includes interest free loan amounting to INR 2.50 extended to Mr. Rajat Mehra (Chief Financial Officer). Refer note 40 for related party disclosure.

Accrued interest on	As at	As at	As at
	31 March 2023	31 March 2022	31 March 2021
#Loan to Key Management Person	27.33	24.30	21.30

Loans and advances to specified person

Type of Borrower	As at 31 March 2023	% to total loan & advances	As at 31 March 2022	% to total loan & advances	As at 31 March 2021	% to total loan & advances
Key Management Person (Refer note 3 and 12)	50.35	75.98%	47.32	75.06%	44.29	100.00%

	As at 31 March 2023	As at 31 March 2022	As at 31 March 2021
4 Non-current financial assets - Others			
(Unsecured, considered good)			
Bank deposits (due to mature after 12 months from the reporting date)*#	359.28	211.38	152.44
Security deposits	140.85	133.33	133.36
Lease receivable	-	9.35	23.40
Derivative component of Fully compulsorily convertible debentures ^		<u> </u>	3.30
	500.13	354.06	312.50

Bank deposits (due to mature after 12 months from the reporting date) includes	As at 31 March 2023	As at 31 March 2022	As at 31 March 2021
* Bank deposits under lien	316.58	193.90	137.60
# Interest accrued	8.09	5.90	14.84

^ The Holding company had issued 1,260,000 fully compulsorily convertible debentures (FCCDs) to International Financial Corporation (IFC). As per the terms of FCCDs, the conversion of FCCDs into equity shares is based on the Holding company achieving certain IRR % in foreign currency (USD) terms. The Holding company has identified the foreign currency IRR as an embedded derivative. As the risks associated with the underlying variable are not closely related to the host instrument, the embedded derivative has been separately accounted for from the FCCDs. The embedded derivative has been fair valued through profit or loss at each balance sheet date. Refer Note 45 for financial instruments disclosure (including fair value disclosure). During the year ended 31 March 2022, due to modification in terms of the agreement the derivative has been charged off to the consolidated statement of profit and loss in the year ended 31 March 2022.

Acat

5 Income tax assets (net)	As at 31 March 2023	As at 31 March 2022	31 March 2021
Tax deducted at source	145.81	131.69	95.59
	145.81	131.69	95.59

6 Income tax

A. The major components of income tax expense/(income) are

A. The major components of income tax expense/(income) are	For the year ended 31 March 2023	For the year ended 31 March 2022	For the year ended 31 March 2021
Recognised in profit or loss			
Current tax Deferred tax	0.28	0.28	(21.55) (16.18)
Recognised in Other comprehensive income Income tax on Other comprehensive income	0.28	0.28	(37.73)
B. Deferred tax assets / liabilities	As at 31 March 2023	As at 31 March 2022	As at 31 March 2021
Deferred tax assets			
Disallowance under section 43B of Income-tax Act, 1961 for accrued interest Unabsorbed losses and depreciation Loss allowance for trade receivables Provision for employee benefits Others	360.56 6,462.32 16.55 41.37 171.83 7,052.63	420.30 5,402.30 8.80 53.00 216.13 6,100.53	546.15 4,001.61 8.60 56.58 218.19 4,831.13
Deferred tax liabilities Property, plant and equipment, Right-of-use assets, Capital work-in-progress and other Intangible assets Others	(1,586.62) (255.64) (1,842.26)	(1,591.02) (582.10) (2,173.12)	(1,524.39) (77.15) (1,601.54)
Net deferred tax asset	5,210.37	3,927.41	3,229.59

Net deferred tax asset / (liability) recognised*

*The Group has significant unabsorbed depreciation and carry forward business losses as per Income Tax Act, 1961. In view of absence of reasonable certainty of sufficient future taxable profits, deferred tax assets has been recognised to the extent of deferred tax liabilities only.

C. Movement in temporary differences

Disallowance under section 43B of Income-tax Act, 1961 for accrued interest - 232.65 - 313.50 546.15 -	
Unabsorbed losses and depreciation 45.77 3,077.95 45.77 923.66 4,001.61 - Disallowance under section 43B of Income-tax Act, 1961 for accrued interest - 232.65 - 313.50 546.15 -	
Disallowance under section 43B of Income-tax Act, 1961 for accrued interest - 232.65 - 313.50 546.15 -	
	,001.61
	546.15
Loss allowance for trade receivables 0.29 8.08 0.29 0.52 8.60 -	8.60
Provision for employee benefits 1.60 52.75 1.60 3.83 56.58 -	56.58
Others 107.60 144.71 107.60 73.48 218.19 -	218.19
155.26 3,516.14 155.26 1,314.99 4,831.13 -	,831.13
Deferred tax liabilities	-
Property, plant and equipment, Right-of-use assets, Capital work-in-progress and other intangible assets (171.44) (1,064.79) (171.44) (459.60) (1,524.39) - (1,224.39)	,524.39)
Others - (323.17) - 246.02 (77.15) -	(77.15)
(171.44) (1,387.96) (171.44) (213.58) (1,601.54) - (1,601.54)	,601.54)
Net deferred tax (liability)/ asset (16.18) 1,101.41 3,229.59 -	3,229.59

-

-

-

		(B)	C=(A+B)
31 March 2022	(A)	(0)	C (A'D)
Deferred tax assets			
Unabored losses and depreciation	4,001.61	1,400.69	5,402.30
Disallowance under section 43B of Income-tax Act, 1961 for accrued interest	546.15	(125.85)	420.30
Loss allowance for trade receivables	8.60	0.20	8.80
Provision for employee benefits	56.58	(3.58)	53.00
Others	218.19	(2.06)	216.13
	4,831.13	1,269.40	6,100.53
Deferred tax liabilities			
Property (at anothers) Property, plant and equipment, Right-of-use assets, Capital work-in-progress and other intangible assets	(1,524.39)	(66.63)	(1,591.02)
Others	(77.15)		(582.10)
	(1,601.54)	(571.58)	(2,173.12)
		(* ***)	
Net deferred tax asset	3,229.59	697.82	3,927.41
	Balance as at 1 April 2022	Deferred tax on differences generated but not recognised during 2022-23	Balance as at 31 March 2023
	(A)	(B)	C=(A+B)
31 March 2023			
Deferred tax assets	5 402 20	1,060.02	(1(2 22
Unabsorbed losses and depreciation Disallowance under section 43B of Income-tax Act, 1961 for accrued interest	5,402.30 420.30	(59.74)	6,462.32 360.56
Loss allowance for trade receivables	420.30	7.75	16.55
Provision for employee benefits	53.00	(11.63)	41.37
Others	216.13	(44.30)	171.83
	6,100.53	952.10	7,052.63
Deferred tax liabilities		4.40	(1,586.62)
Property, plant and equipment, Right-of-use assets, Capital work-in-progress and other intangible assets	(1,591.02)		
	(582.10)	326.46	(255.64)
Property, plant and equipment, Right-of-use assets, Capital work-in-progress and other intangible assets		326.46	

D. Reconciliation of effective tax rate (tax expense and the accounting profit multiplied by Group's domestic tax rate)

	For the year 31 March 2		For the yes 31 Marcl		For the year 31 March 2	
-	%	Amount	%	Amount	%	Amount
Loss before tax		(3,385.58)		(4,432.25)		(4,815.00)
Tax using the Group's domestic tax rate	25.17%	(852.08)	25.17%	(1,115.60)	25.17%	(1,211.94)
Tax effect of:						
Non recognition of deferred taxes on temporary differences	(37.89%)	1,282.96	(15.74%)	697.82	(22.87%)	1,101.41
Non-deductible expenses	(0.86%)	29.02	(0.45%)	19.88	(1.02%)	48.90
Non Convertible Debentures (PIK Obligation recognised through equity)	13.75%	(465.49)	(9.16%)	406.12	-	-
Others	(0.17%)	5.87	0.18%	(7.94)	(0.50%)	23.90
Effective tax rate	(0.01%)	0.28	(0.01%)	0.28	0.78%	(37.73)

E. Tax losses carried forward

Tax losses for which no deferred tax asset was recognised with expiry date are as follows:

Tax losses for which no deferred tax asset was recognised with expiry date are as follows:						
	As at 31 Ma	rch 2023	As at 31	March 2022	As at 31 M	arch 2021
	Amount	Expiry period	Amount	Expiry period	Amount	Expiry period
		(FY)		(FY)		(FY)
Business loss	267.04	2023-24	150.99	2022-23	23.90	2021-22
Business loss	428.33	2024-25	267.04	2023-24	150.80	2022-23
Business loss	692.16	2025-26	428.33	2024-25	267.40	2023-24
Business loss	1,141.25	2026-27	704.50	2025-26	428.00	2024-25
Business loss	682.96	2027-28	1,141.25	2026-27	703.80	2025-26
Business loss	2,264.99	2028-29	681.64	2027-28	1,140.80	2026-27
Business loss	4,450.70	2029-30	2,264.99	2028-29	678.50	2027-28
Business loss	3,457.42	2030-31	4,299.40	2029-30	2,349.90	2028-29
Capital loss	125.94	2030-31	-	-	-	-
Unabsorbed depreciation	12,177.11	Never expire	11,525.50	Never expire	10,231.20	Never expire
		As at 31 March 2023		As at 31 March 2022		As at 31 March 2021
7 Other non-current assets	-		-		-	
(Unsecured, considered good)						
Capital advances		44.92		37.59		38.89
Advances other than capital advances						
Taxes paid under appeal (refer note 41)		22.42		24.12		24.12
Prepaid expenses		11.25		11.95		4.65
Balance with statutory authorities		8.81		8.67		8.39
Other receivables	_	-	_	12.94		17.18
	_	87.40		95.27		93.23
8 Inventories					_	
(valued at lower of cost and net realizable value)						
Food and beverages		32.79		25.15		28.71
-	—	32.79	_	25.15	_	28.71
For current assets secured against borrowings, refer note 23 and 38.	=		=		=	

Annexure VII - Notes to the Restated Consolidated Financial Information (Continued)

(All amounts in Rupees million	s, unless otherwise stated)
--------------------------------	-----------------------------

	As at 31 March 2023	As at 31 March 2022	As at 31 March 2021
9 Current financial assets - Trade receivables			
(Unsecured)			
Trade receivables			
-Considered good	445.46	177.66	142.90
-Credit impaired	36.68	35.10	34.16
Unbilled revenue *			
-Considered good	96.33	70.17	36.52
	578.47	282.93	213.58
Less: Loss allowance	(65.79)	(35.10)	(34.16)
	512.68	247.83	179.42

a) The Group's exposure to credit and currency risks, and loss allowances related to trade receivables are disclosed in note 45.

b) For receivables secured against borrowings, refer note 23 and 38.

*Unbilled Revenue	As at	As at	As at
	31 March 2023	31 March 2022	31 March 2021
Net of advances from customers	55.53	44.00	25.80

As at 31 March 2023

	Outstanding for following periods from date of transaction						
Particulars	Unbilled revenue	Less than 6 months	6 months - 1 year	1 - 2 years	2 - 3 years	More than 3 years	Total
Undisputed Trade receivables – considered good	96.33	355.38	71.60	10.58	2.61	5.29	541.79
Undisputed Trade receivables – credit impaired	-	5.18	0.48	5.76	3.28	21.98	36.68
Total	96.33	360.56	72.08	16.34	5.89	27.27	578.47

As at 31 March 2022

	Outstanding for following periods from date of transaction						
Particulars	Unbilled revenue	Less than 6 months	6 months - 1 year	1 - 2 years	2 - 3 years	More than 3 years	Total
Undisputed Trade receivables – considered good	70.17	139.10	18.60	9.70	6.10	4.16	247.83
Undisputed Trade receivables – credit impaired	-	-	3.60	5.30	9.70	16.50	35.10
Total	70.17	139.10	22.20	15.00	15.80	20.66	282.93

As at 31 March 2021

	Outstanding for following periods from date of transaction						
Particulars	Unbilled revenue	Less than 6 months	6 months - 1 year	1 - 2 years	2 - 3 years	More than 3 years	Total
Undisputed Trade receivables - considered good	36.52	44.00	70.60	18.50	7.20	2.60	179.42
Undisputed Trade receivables - credit impaired	-	-	4.20	13.50	6.10	10.36	34.16
Total	36.52	44.00	74.80	32.00	13.30	12.96	213.58

The Group does not have any disputed trade receivables as at 31 March 2023, 31 March 2022 and 31 March 2021.

10 Current financial assets - Cash and cash equivalents

10 Current financial assets - Cash and cash equivalents	As at 31 March 2023	As at 31 March 2022	As at 31 March 2021
Balances with banks			
- in current accounts	1,093.01	1,372.91	1,323.59
- in deposit accounts (with original maturity of 3 months or less)*	87.32	136.83	123.87
Cash on hand	5.16	4.24	3.22
	1,185.49	1,513.98	1,450.68
*Denosit Accounts (with original maturity of 3 months or less) includes	As at As at As at		

*Deposit Accounts (with original maturity of 3 months or less) includes	As at	As at	As at
	31 March 2023	31 March 2022	31 March 2021
Interest accrued	0.11	0.50	0.20

		As at 31 March 2023	As at 31 March 2022	As at 31 March 2021
11 Current financial assets - Bank balances other than cash and cash equivalents above				
Bank deposits (original maturity of more than 3 months but less than 12 months) * #		128.78	92.85	99.94
		128.78	92.85	99.94
Bank deposits (original maturity of more than 3 months but less than 12 months) includes	As at As at	As at		
*Interest accrued	31 March 2023 31 March 202 1.69	22 31 March 2021 2.00 3.18		
# Bank deposits under lien		25.70 96.70		
		As at	As at	As at
12 Current financial assets - Loans (Unsecured, considered good)		31 March 2023	31 March 2022	31 March 2021
Other loans				
Loan to employees		0.26	4.26	
13 Current financial assets - Others (Unsecured, considered good)		0.26	4.26	<u> </u>
Security deposits		5.64	6.50	4.58
Government grant #		-	5.42	37.69
Lease receivable		9.34	14.06	11.81
Bank deposits (due to mature within 12 months from the reporting date)\$** Other receivables*		57.75	2.09	-
Considered good		37.23	18.70	8.87
Credit impaired		-	3.05	3.05
-		109.96	49.82	66.00
Allowance for credit impaired			(3.05)	(3.05)
		109.96	46.77	62.95

represents export incentive under Service Exports from India Scheme (SEIS). Under the scheme, the Group is entitled to receive SEIS licenses based on the annual earnings in foreign currency.

* Includes INR 21.44 as at 31 March 2023 incurred by the Holding Company in relation to Offer for sale through Proposed Initial Public Offer (IPO') by existing shareholders.

Bank deposits (due to mature within 12 months from the reporting date) includes	As at 31 March 2023	As at 31 March 2022	As at 31 March 2021
\$ Interest accrued	1.57	0.30	-
** Bank deposits under lien	0.70	2.09	-

Annexure VII - Notes to the Restated Consolidated Financial Information (Continued) (All amounts in Rupees millions, unless otherwise stated)

	As at 31 March 2023	As at 31 March 2022	As at 31 March 2021
14a Other current assets			
(Unsecured, considered good)			
Balance with statutory authorities	145.53	174.81	233.83
Prepaid expenses *#	249.09	85.74	62.15
Advance to suppliers	37.72	45.32	44.01
	432.34	305.87	339.99

* Includes INR 128.95 incurred by the Holding Company in relation to Company's plan of raising funds from capital market through Proposed Initial Public Offer (IPO).

	Particulars	As at	As at	As at		
		31 March 2023	31 March 2022	31 March 2021		
	# Includes current portion of non-current prepaid expenses	15.34	2.50	3.00		
			-	As at 31 March 2023	As at 31 March 2022	As at 31 March 2021
14b	Assets held for sale Assets held for sale (refer notes below)		-	70.00 70.00	<u> </u>	<u> </u>

i) As at 31 March 2022, the Group reclassified its Hotel Land and Building at Fairfield by Marriott, Chennai as asset held for sale. The asset held for sale was measured at fair value less cost to sell of INR 300.00 and the difference of INR 186.40 between the carrying value and fair value was recognised as loss under the head 'exceptional item' Torque less cost to sell was determined basis an agreement to sale with an unrelated party. During the year ended 31 March 2023, the Group has sold the asset for a sales consideration of INR 322.65 as a going concern on a slump sale basis. The gain amounting to INR 22.65 on said transaction has been recognised as income in the Statement of Profit and Loss as an "exceptional item" in the current year (Refer note 36).

ii) The Group reclassified a parcel of land and capital work-in-progress as asset held for sale. The asset held for sale is measured at fair value less cost to sell of INR 70.00. The fair value less cost to sell is determined by an independent valuer basis the market approach by reference to sales in the market of comparable properties. Also refer note 41.

SAMHI Hotels Limited

CIN U55101DL2010PLC211816

Annexure VII - Notes to the Restated Consolidated Financial Information (Continued)

(All amounts in Rupees millions except for share details and unless otherwise stated)

	As at 31 Mar	As at 31 March 2023		As at 31 March 2022		ch 2021
	Number of shares	Amount	Number of shares	Amount	Number of shares	Amount
15 Equity share capital						
Authorised share capital						
Equity Shares of INR 1 each	250,000,000	250.00	130,000,000	130.00	130,000,000	130.00
	250,000,000	250.00	130,000,000	130.00	130,000,000	130.00
Issued, subscribed and fully paid up						
Equity Shares of INR 1 each	85,334,550	85.33	76,270,704	76.27	76,270,704	76.27
	85,334,550	85.33	76,270,704	76.27	76,270,704	76.27

a) Reconciliation of the equity shares outstanding at the beginning and at the end of year

	For the year ended 31 March 2023		For the ye 31 Marc		For the year ended 31 March 2021	
	Number of shares	Amount	Number of shares	Amount	Number of shares	Amount
Equity shares						
At the beginning of the year	76,270,704	76.27	76,270,704	76.27	76,270,704	76.27
Add : Issued during the year	9,063,846	9.06	-	-		-
Balance at the end of the year	85,334,550	85.33	76,270,704	76.27	76,270,704	76.27

b) Rights, preferences and restrictions attached to equity shares

The Holding company has only one class of equity shares having the par value of INR 1 per share. Each holder of equity share is entitled to one vote per share. The equity shares are entitled to receive dividend as and when declared. In the event of liquidation of the Holding company, the holder of equity shares will be entitled to receive remaining assets of the Holding company, after distribution of all preferential amounts. The distribution will be in proportion to the number of equity shares held by the shareholders.

c) Details of shareholders holding more than 5% shares

Name of shareholder	As at 31 Mar	As at 31 March 2023		As at 31 March 2022		2021
Name of shareholder	Number of shares	%	Number of shares	%	Number of shares	%
Equity shares						
Blue Chandra Pte. Limited	37,641,140	44.11%	37,641,140	49.35%	37,641,140	49.35%
GTI Capital Alpha Private Limited	13,747,395	16.11%	13,747,395	18.02%	13,747,395	18.02%
Goldman Sachs Investment Holding (Asia) Limited	22,023,692	25.81%	22,023,692	28.88%	22,023,692	28.88%
Sarvara Investment Fund I	8,202,419	9.61%	-	-	-	-

d) Shares reserved for issue under options

Refer note 50 for details of shares issued under Employee stock option plan of the Holding company.

e) During the last five year period, 9,063,846 (31 March 2022: Nil, 31 March 2021: Nil) equity shares of face value INR 1 each have been alloted as fully paid up pursuant to conversion of Optionally convertible debentures (unsecured) and Non Convertible Debenture (secured).

f) Refer note 38 for shares reserved and conversion terms in respect of Fully Compulsory Convertible Debentures (FCCD), Optionally convertible redeemable debentures (OCRDs), Optionally convertible Debentures (secured).

g) There in no Promotor shareholding in the Holding company.

h) Refer note 58 for changes to authorized share capital during the year ended 31 March 2023.

16				
16	Other equity	As at 31 March 2023	As at 31 March 2022	As at 31 March 2021
	Share options outstanding account	26.06	76.58	76.58
	Capital reserve	637.87	637.87	637.87
	Securities premium	12,673.28	11,006.89	11,006.89
	Retained earnings	(21,499.00)	(18,186.01)	(13,752.50)
	Actance cannings	(8,161.79)	(6,464.67)	(2,031.16)
		(8,101.77)	(0,404.07)	(2,051.10)
		For the year ended	For the year ended	For the year ended
		31 March 2023	31 March 2022	31 March 2021
a)	Share options outstanding account			
	Balance at the beginning of the year	76.58	76.58	76.58
	Transferred to retained earnings (refer note 50)	(76.58)	-	-
	Share based payments expense (refer note 50)	26.06	-	-
		26.06	76.58	76.58
	The Group has established equity settled shared based payment plan for certain categories of employees of the Group. Refer note 50 for further details on this plan.			
b)	Capital reserve			
	Balance at the beginning of the year	637.87	637.87	637.87
	Add : Additions made during the year		-	
	This represents capital reserve on business combination being the difference between purchase consideration and fair value of net assets/liabilities acquired.	637.87	637.87	637.87
c)	Securities premium			
	Balance at the beginning of the year	11,006.89	11,006.89	11,006.89
	Add : Additions made during the year	1,666.39	-	-
		12,673.28	11,006.89	11,006.89
	Securities premium is used to record the premium received on issue of shares. It is utilised in accordance with the provisions of the Companies Act ,2013.			
d)	Retained earnings			
	Balance at the beginning of the year	(18,186.01)	(13,752.50)	(8,974.57)
	Restated loss for the year	(3,385.86)	(4,432.53)	(4,777.27)
	Transfer from share options outstanding account (refer note 50)	76.58	-	-
	Transfer from other comprehensive income	(3.71)	(0.98)	(0.66)
		(21,499.00)	(18,186.01)	(13,752.50)
	Retained earnings represent the amount of accumulated losses of the Group.			
e)	Other comprehensive income - Remeasurement of defined benefit plans			
	Balance at the beginning of the year	-	-	-
	Remeasurement of defined benefit liability (net of tax)	(3.71)	(0.98)	(0.66)
	Transferred to retained earnings	3.71	0.98	0.66
		-	-	-
	Remeasurements of defined benefit liability comprises actuarial losses.			

Annexure VII - Notes to the Restated Consolidated Financial Information (Continued)

(All amounts in Rupees millions, unless otherwise stated)

	As at 31 March 2023	As at 31 March 2022	As at 31 March 2021
Non-current financial liabilities - Borrowings			
 a) Fully Compulsory Convertible Debentures (unsecured) 31 March 2023: 1,260,000; 31 March 2022: 1,260,000; 31 March 2021: 1,260,000; 8.50 % Fully Compulsory Convertible Debentures (FCCD) of INR 1,000 each held by International Finance Corporation (IFC) 	1,639.96	1,880.84	1,923.52
Less: Current maturities (refer note 23)	(1,639.96)	-	-
· · · · · · · · · · · · · · · · · · ·	-	1,880.84	1,923.52
 b) Optionally convertible redeemable debentures (OCRD) (unsecured) 31 March 2023: 6,726,394; 31 March 2022: 6,726,394; 31 March 2021: 6,726,394; OCRDs of INR 10 each held by Vascon Engineers Limited 	84.70	86.80	61.87
c) Optionally convertible debentures (unsecured) 31 March 2023: Nil; 31 March 2022: 680; 31 March 2021: Nil, 25 % Optionally Convertible Debentures of INR 100.000 each	-	81.81	-
31 March 2023: Nil; 31 March 2022: 100; 31 March 2021: Nil, 18 % Optionally Convertible Debentures of INR 100,000 each		11.55	-
 d) Non Convertible Debentures (unsecured) 31 March 2023: 1,095; 31 March 2022: 1,095; 31 March 2021: 870, 25 % Non Convertible Debentures of INR 1,000,000 each 	1,832.19	1,417.38	857.81
Less: Current maturities (refer note 23)	(1,240.90)		- 857.81
 e) Non Convertible Debentures (secured) 31 March 2023: Nil; 31 March 2022: 6,950; 31 March 2021: Nil, 19.50 % Non Convertible Debentures of INR 1,000,000 each 	-	5,556.70	-
f) From banks			
Term loans (secured)^	13,179.43	9,233.26	8,466.81
Term loan (unsecured)	61.14	-	-
Vehicle loans (secured)	8.82	3.95	8.22
Less: Interest accrued on borrowings (refer note 26) Less: Current maturities of long term borrowings (refer note 23)	(23.52) (1,285.31)	(6.33) (930.46)	(229.43 (669.79
Less. Current maturities of long term borrowings (refer note 25)	11,940.56	8,300.42	7,575.81
g) From financial institutions (secured)	,		,,
Term loan ^	10,137.87	7,401.12	12,777.83
Less: Interest accrued on borrowings (refer note 26)	(952.12)	(37.32)	(144.27
Less: Current maturities of long term borrowings (refer note 23)	(1,249.49)	(957.09)	(4,346.28
	7,936.26	6,406.71	8,287.28
-	20,552.81	23,742.21	18,706.29

^ For the period 1 March 2020 to 31 August 2020, the Group had taken Moratorium with reference to Reserve Bank of India ('RBI') circular DOR.No.BP.BC.47/21.04.048/2019-20 dated 27 March 2020 and DOR.No.BP.BC.71/21.04.048/2019-20 dated 23 May 2020. Accordingly, interest on secured loans for this period was capitalised in the loan balance. Basis correspondence with respective bank/financial institution, it was agreed that the amount capitalised will be paid in proportion to ratio of the original principal repayments or will be paid along with the last installment of loan.

Refer note 38 for terms and conditions in respect of non-current borrowings.

Information about the Group's exposure to interest rate and liquidity risks is included in note 45.

Annexure VII - Notes to the Restated Consolidated Financial Information (Continued)

(All amounts in Rupees millions, unless otherwise stated)

		As at 31 March 2023	As at 31 March 2022	As at 31 March 2021
18	Non-current financial liabilities - Lease liabilities			
	Lease liabilities (Refer Note 48)	448.10 448.10	430.98 430.98	497.29 497.29
19	Non-current financial liabilities - Trade payables			
	 total outstanding dues of micro enterprises and small enterprises (MSME) total outstanding dues of creditors other than micro enterprises and small enterprises 	13.64 13.64	79.97 79.97	-

The Group exposure to currency and liquidity risks related to trade payables is disclosed in note 45.

Trade payable ageing

As at 31 March 2023

	Outstanding for following periods from the date of transaction					
Particulars	Accrued Expenses	Less than 1 year	1-2 years	2-3 years	More than 3 years	Total
MSME	-	-	-	-	-	-
Others	-	13.64	-	-	-	13.64
Total	-	13.64	-	-	-	13.64

As at 31 March 2022

Doutionloss	Outstanding for following periods from the date of transaction					
Particulars	Accrued Expenses	Less than 1 year	1-2 years	2-3 years	More than 3 years	Total
MSME	-	-	-	-	-	-
Others	-	51.40	26.20	2.37	-	79.97
Total	-	51.40	26.20	2.37	-	79.97

The Group does not have any disputed dues which are payable as at 31 March 2023, 31 March 2022 and 31 March 2021.

		As at 31 March 2023	As at 31 March 2022	As at 31 March 2021
20	Non-current financial liabilities - Others			
	(unsecured unless otherwise stated)			
	Security deposit received	40.99	34.84	31.23
	Payable for capital assets	-	0.68	1.27
	Derivative component of Non Convertible Debentures (FVTPL)	-	-	20.42
	Derivative component of Convertible-PIK (secured)* (FVTPL)	<u> </u>	1,584.70	-
		40.99	1,620.22	52.92

* This represents the fair value of Convertible PIK obligation of Non-Convertible Debentures issued during the year ended 31 March 2022. Convertible PIK (Payment in kind) is portion of accrued interest on the debentures convertible into equity shares in accordance with the share allotment agreement of subsidiaries (Barque Hotels Private Limited [Barque] and SAMHI JV Business Hotels Private Limited [SAMHI JV]) with the debentures holder dated 22 October 2021 and 19 January 2022 respectively. During the year ended 31 March 2023, Convertible PIK portion of accrued interest on the Debentures has been converted in equity shares. For details refer note 38 (e).

Annexure VII - Notes to the Restated Consolidated Financial Information (Continued)

(All amounts in Rupees millions, unless otherwise stated)

		As at 31 March 2023	As at 31 March 2022	As at 31 March 2021
21	Non-current provisions			
	Provision for employee benefits			
	Gratuity (refer note 39)	27.07	27.17	27.65
	Compensated absences (refer note 39)	24.44	16.16	19.61
	Other provisions			
	Decommissioning liabilities*	1.03	1.02	1.01
		52.54	44.35	48.27
	* Movement in provision for decommissioning liabilities			
		For the year ended	For the year ended	For the year ended

	31 March 2023	31 March 2022	31 March 2021
Opening balance	1.02	1.01	1.04
Provisions made during the year	0.01	0.01	-
Provisions utilised during the year		-	(0.03)
Closing balance	1.03	1.02	1.01

A provision has been recognised for decommissioning liabilities associated with office premises taken on operating lease. As per the lease agreement, the Group is required to restore the office premises to the original condition.

	As at 31 March 2023	As at 31 March 2022	As at 31 March 2021
22 Other non-current liabilities			
Income received in advance	130.89	139.32	147.76
Unamortised premium on OCRDs #	130.00	140.83	151.66
Advance rental	0.63	3.06	6.20
	261.52	283.21	305.62

Unamortised premium on Optionally convertible redeemable debentures (OCRDs): (Also refer note 38b) The difference between the fair value at initial recognition (the transaction price) and the value that would have been derived had valuation techniques been applied at initial recognition, less subsequent releases, is as follows:

	For the year ended 31 March 2023	For the year ended 31 March 2022	For the year ended 31 March 2021
Unamortised balance at the beginning of the year Amortisation recognised in Restated Consolidated Statement of Profit and Loss	151.67 (10.83)	162.50 (10.83)	173.33 (10.83)
Unamortised balance at the end of the year	140.84	151.67	162.50
Non-current portion	130.00	140.83	151.66
Current portion	10.84	10.84	10.84

	As at 31 March 2023	As at 31 March 2022	As at 31 March 2021
23 Current financial liabilities - Borrowings	51 March 2025	51 March 2022	51 March 2021
(Secured)			
Cash credit and overdraft facilities from bank #	916.95	144.98	147.95
Loan from bank	-	158.50	-
Current maturities of long-term borrowings (refer note 17)	2,473.66	1,887.55	5,016.07
(Unsecured)			
Cash credit and overdraft facilities from bank	14.34	-	-
Current maturities of long-term borrowings (refer note 17)	61.14	-	-
Current maturities of Fully Compulsory Convertible Debentures (refer note 17)*			
1,260,000; 8.50 % Fully Compulsory Convertible Debentures (FCCD) of INR 1,000 each	1,639.96	-	-
Current maturities of Non Convertible Debentures (refer note 17)*			
720; 25 % Non Convertible Debentures of INR 1,000,000 each	1,240.90	-	-
	6,346.95	2,191.03	5,164.02

Interest accrued	As at	As at	As at
	31 March 2023	31 March 2022	31 March 2021
# Cash credit and overdraft facilities from bank	7.91	0.70	-

* Refer note 38 for terms and conditions of borrowings.

Terms and conditions related to Cash credit and overdraft facilities from bank

Particulars	Sanctioned Amount	t Interest rate charged per annum			Repayment Terms	Security details	
	(INR Millions)	31 March 2023	31 March 2022	31 March 2021			
SAMHI Hotels Limited							
IndusInd Bank Limited	50.00	10.05%	8.65%	MCLR + 0.2% i.e. 10.05%		 This is secured by exclusive: 1.First charge on all immovable fixed assets of Fairfield by Marriott Bengaluru, Rajajinagar and Fairfield by Marriott, Sriperumbudur (Hotels). 2.First charge on all movable fixed assets of the Hotels, both present and future. 3. First charge on all current assets of the Hotels both present and future. 4. First charge on all the cash flows of the Hotels both present and future. 	

(All amounts in Rupees millions, unless otherwise stated)

Particulars	Sanctioned Amount	Interes	t rate charged per ar	num	Repayment Terms	Security details
	(INR Millions)	31 March 2023	31 March 2022	31 March 2021		-
SAMHI Hotels (Ahmedabad) P	rivate Limited [SAMH	II Ahmedabad]				
Standard Chartered Bank	180.00	11.05%	10.75%	10.80%	Repayable on demand.	This is secured by first exclusive charge over the hotel asset (Four Points by Sheraton, Ahmedabad) (both Immovable property and movable fixed assets) and charge on current and future receivables and cash flows of the hotel. The Holding Company has provided a cash shortfall undertaking. During the year ended 31 March 2023, hotel has been sold and the proceeds have been utilised for partial repayment of loan.
SAMHI Hotels (Gurgaon) Priva	te Limited [SAMHI G	urgaon]				
IndusInd Bank Limited	90.00	10.45%	9.10%	9.10%	Repayable on demand.	These are secured by: (a) First charge on all immovable fixed assets of the Hotel (Hyatt Place, Gurgaon) (b) First charge on all movable fixed assets of the Hotel (c) First charge on all current assets of the Hotel (d) First charge on all the cash flows of the Hotel to be routed through IndusInd Account of the Hotel (e) Non disposal undertaking for 100% equity share capital from the SAMHI Hotels Limited ('Holding Company').
CASPIA Hotels Private Limited						
HDFC Bank Limited	20.00	1 year MCLR plus 135bps i.e. 9.50%	1 year MCLR plus 135bps i.e. 8.65%	l year MCLR plus 135bps i.e. 9.65%	Repayable on demand.	This is secured by an exclusive charge over : (i) Movable fixed assets of the hotel. (Four Points By Sheraton, Visakhapatnam) (ii) Current assets of the hotel (iii) Immovable assets of the hotel . (iv) First exclusive pari passu charges over Escrow account.

(All amounts in Rupees millions, unless otherwise stated)

Particulars	Sanctioned Amount	Interes	t rate charged per a	nnum	Repayment Terms	Security details
	(INR Millions)	31 March 2023	31 March 2022	31 March 2021		
State Bank of India	15.00	NA	NA		Repayable on demand. The loan has been repaid in full.	Secured by first charge by the way of: (i). First charge by the way of equitable mortgage on the project entire fixed assets of the project Hotel land Area & Hotel Building. (Fairfield by Marriott Hotel, Coimbatore) (ii). First charge by the way of hypothecation on the entire moveable fixed assets of the hotel. (iii). First charge on all the monies lying in the designated account, all project revenues and insurance proceeds of the hotel. (iv). First charge over all the rights, titles, benefits, claims and demands of borrower under project contracts. (v). Pledge of shares to the extent of 30% of the total paid up equity share capital of CASPIA held by the Holding Company. (vi) Non-disposal undertaking from the Holding Company to the extent of 51% of paid-up share capital of CASPIA. (vii) Project shortfall undertaking by the Holding Company.
SAMHI JV Business Hotels Priv	400.00	1	NA	NA	Repayable on demand.	 i) First exclusive mortgage on the Assets of borrower and Asset of Co- Borrower (Barque Hotels Private Limited and Argon Hotels Private Limited), including mortgage over leasehold rights for leased assets. ii) Hypothecation on the receivables and Bank accounts iii) 99% of share pledge of the borrowers shares and Non disposal undertaking on the balance un-pledged from Holding Company. iv) Corporate Guarantee of Holding Company
Barque Hotels Private Limited [-	
CITI BANK, N.A.	400.00	3 months T-bill rate + Margin (3.75%) i.e. 10.63%	NA	NA	Repayable on demand.	 i) First exclusive mortgage on the Assets of borrower and Asset of Co- Borrower (SAMHI JV Business Hotels Private Limited and Argon Hotels Private Limited), including mortgage over leasehold rights for leased assets. ii) Hypothecation on the receivables and Bank accounts iii) 99% of share pledge of the borrowers shares and Non disposal undertaking on the balance un-pledged from Holding Company. iv) Corporate Guarantee of Holding Company.

(All amounts in Rupees millions, unless otherwise stated)

N 4 1	Sanctioned Amount	Interest rate charged per annum					
Particulars	(INR Millions)	31 March 2023	31 March 2022	31 March 2021	Repayment Terms	Security details	
Argon Hotels Private Limited [#	ARGON						
CITI BANK, N.A.	200.00	3 months T-bill rate + Margin (3.75%) i.e. 10.62%	NA	NA		 i) First exclusive mortgage on the Assets of borrower and Asset Co- Borrower (Barque Hotels Private Limited and SAMHI Business Hotels Private Limited), including mortgage over leasend rights for leased assets. ii) Hypothecation on the receivables and Bank accounts iii) 99% of share pledge of the borrowers shares and Non dispo undertaking on the balance un-pledged from Holding Company. iv) Corporate Guarantee of Holding Company. 	
Short term loan from Banks SAMHI Hotels Limited							
DBS Bank India Limited	158.50	NA	13.00%	NA		 Term loan from DBS bank is secured by: Second charge on all immovable fixed assets of the Ascent Hot Private Limited ("Subsidiary") in the Project (including the hot property and land) both present and future. Second charge on all movable fixed assets of the Subsidiary in Project, both present and future. Second charge on all current assets of the Subsidiary in Project, both present and future. Charge by way of pledge over shares of the Ascent Hotels Priv Limited ("Subsidiary") 	

(All amounts in Rupees millions, unless otherwise stated)

		As at 31 March 2023	As at 31 March 2022	As at 31 March 2021
24	Current financial liabilities - Lease liabilities			
	Lease liabilities (Refer Note 48)	92.47	97.12	76.63
		92.47	97.12	76.63
25	Current financial liabilities - Trade payables			
	Trade payables			
	- total outstanding dues of micro enterprises and small enterprises (MSME)	73.74	30.30	10.10
	- total outstanding dues of creditors other than micro enterprises and small enterprises	1,326.09	1,194.75	992.53
		1,399.83	1,225.05	1,002.63

a) The Group's exposure to currency and liquidity risks related to trade payables is disclosed in note 45.

b) Refer note 40 for related party disclosure.

As at 31 March 2023

	Outstanding for following periods from the date of transaction								
Particulars	Accrued Expenses	Less than 1 year	1-2 years	2-3 years	More than 3 years	Total			
MSME	-	70.74	1.83	0.61	0.56	73.74			
Others	454.30	485.47	184.61	102.56	99.15	1,326.09			
Total	454.30	556.21	186.44	103.17	99.71	1,399.83			

As at 31 March 2022

	Outstanding for following periods from the date of transaction								
Particulars	Accrued Expenses	Less than 1 year	1-2 years	2-3 years	More than 3 years	Total			
MSME	-	28.40	1.20	0.60	0.10	30.30			
Others	356.20	430.60	155.70	204.50	47.75	1,194.75			
Total	356.20	459.00	156.90	205.10	47.85	1,225.05			

As at 31 March 2021

	Outstanding for following periods from the date of transaction								
Particulars	Accrued Expenses	Less than 1 year	1-2 years	2-3 years	More than 3 years	Total			
MSME	-	7.80	2.10	0.20	-	10.10			
Others	298.90	398.40	236.68	27.29	31.26	992.53			
Total	298.90	406.20	238.78	27.49	31.26	1,002.63			

The Group does not have any disputed dues which are payable as at 31 March 2023, 31 March 2022 and 31 March 2021.

Current financial liabilities - Others 26 As at As at As at 31 March 2023 31 March 2022 31 March 2021 373.70 Interest accrued on borrowings (refer note 17) 975.64 43.65 Payable for capital assets 21.98 21.36 51.44 101.06 103.83 79.53 Employee related payables Security deposits received 1.46 1.80 1.94 Other payables * 7.12 146.34 530.91 1,107.26

* This represents the excess consideration received in respect to sale of Fairfield by Marriott, Chennai. The same is to be refunded by the Group. Also refer note 14 (b).

SAMHI Hotels Limited CIN U55101DL2010PLC211816

Annexure VII - Notes to the Restated Consolidated Financial Information (Continued)

(All amounts in Rupees millions, unless otherwise stated)

	As at 31 March 2023	As at 31 March 2022	As at 31 March 2021
27 Other current liabilities			
Advance from customers	75.78	81.94	52.24
Income received in advance	8.44	8.44	8.44
Statutory dues payable	262.02	267.51	350.50
Deferred government grant*	-	-	2.52
Unamortised premium on OCRDs (refer note 22)	10.84	10.84	10.84
Advance rental	2.47	3.61	3.61
	359.55	372.34	428.15

*Represents assistance received under the Export Promotion Capital Goods Scheme of the Government of India in the form of custom duty exemption on import of capital equipment for use in its hotel projects.

28 Current provisions

Provision for employee benefits			
Gratuity (refer note 39)	9.29	9.90	9.63
Compensated absences (refer note 39)	17.53	7.71	9.09
Other provisions			
Provision for income-tax litigation	4.01	3.73	3.45
	30.83	21.34	22.17
Movement of provision for income-tax litigation			
Opening Balance	3.73	3.45	3.16
Provision created during the year	0.28	0.28	0.29
Closing Balance	4.01	3.73	3.45

SAMHI Hotels Limited CIN U55101DL2010PLC211816

Annexure VII - Notes to the Restated Consolidated Financial Information (Continued)

(All amounts in Rupees millions, except for share details and unless otherwise stated)

	For the year ended 31 March 2023	For the year ended 31 March 2022	For the year ended 31 March 2021
29 Revenue from operations			
Sale of services			
- Room revenue	5,328.32	2,136.62	1,084.27
- Food and beverage revenue	1,820.38	949.67	509.93
- Recreation and other services	151.73	64.34	34.59
	7,300.43	3,150.63	1,628.79
Other operating revenues			
- Property management and space rental	85.27	76.80	67.01
	85.27	76.80	67.01
	7,385.70	3,227.43	1,695.80

The contract liabilities primarily relate to the advance consideration received from customers for which revenue is recognized when the performance obligation is over/ services delivered. Advance collection is recognised when payment is received before the related performance obligation is satisfied. This includes advances received from the customer towards rooms / restaurant/ banquets. Revenue is recognised once the performance obligation is met i.e. on room stay/ sale of food and beverage / provision of banquet services. Excess of revenue over invoicing is recorded as unbilled revenue. Revenue recognised in the statement of profit and loss is same as the contracted price.

	As at 31 March 2023	As at 31 March 2022	As at 31 March 2021
Contract liabilities Advance from customers	75.78	81.94	52.24
Trade receivables	512.68	247.83	179.42

Note: Considering the nature of business of the Group, the above contract liabilities are generally materialised as revenue and trade receivables is converted into cash within the same operating cycle.

	For the year ended 31 March 2023	For the year ended 31 March 2022	For the year ended 31 March 2021
30 Other income			
Interest income from financial assets at amortised cost			
- on bank deposits	52.19	18.12	24.64
- on security deposits	-	-	0.69
- on others	4.21	3.10	3.03
Interest on advance recoverable	3.24	3.05	7.25
Amortisation of income received in advance	8.44	8.44	8.44
Interest on income tax refund	4.54	0.73	6.46
Provisions/ liabilities no longer required written back	30.72	1.60	10.45
Rental income	4.13	4.03	4.00
Lease income	1.30	2.29	3.11
Unwinding of discount on security deposits	7.56	7.62	7.24
Gain on fair valuation of derivative component of FCCDs	-	-	2.69
Net gain on fair valuation of equity component of convertible PIK obligation	68.44	28.80	-
Government grant	0.72	3.45	2.63
COVID 19 related rent concessions	1.98	11.95	11.66
Gain on modification of financial liabilities	37.15	9.37	-
Gain on modification of leased assets	-	-	3.17
Miscellaneous income	3.88	1.06	1.24
	228.50	103.61	96.70
31 Cost of materials consumed			
Consumption of food and beverages			
Inventory at the beginning of the year	25.15	28.71	42.85
Add: Purchases during the year	587.29	324.12	171.38
Inventory at the end of the year	(32.79)	(25.15)	(28.71)

579.65

327.68

185.52

	For the year ended 31 March 2023	For the year ended 31 March 2022	For the year ended 31 March 2021
2 Employee benefit expense			
Salaries, wages and bonus	983.01	760.74	750.36
Contribution to provident fund and other funds [refer note 39 and 41(i)]	62.46	46.99	42.59
Compensated absences (refer note 39)	32.79	4.50	2.07
Gratuity expense (refer note 39)	6.93	6.94	7.56
Share based payments (refer note 50)	26.06	-	-
Staff welfare expenses	118.54	86.28	62.82
	1,229.79	905.45	865.40
3 Finance costs			
Interest expense on financial liabilities carried at amortised cost			
- Loans from banks and financial institutions *	2,065.75	2,423.70	2,461.86
- Vehicle loan	0.54	0.69	0.8
- On security deposit received	4.12	3.51	3.0
- Fully Compulsory Convertible Debentures#	(240.64)	(42.67)	484.9
- Non Convertible Debentures (NCDs)	3,140.16	807.59	9.5
- Optionally Convertible Debentures	68.08	17.07	-
 Optionally convertible redeemable debentures (OCRD) ** 	(12.94)	14.10	20.7
- Lease liabilities	52.32	55.47	57.9
- Others	32.74	1.87	-
Interest expense on delay in deposit of statutory dues	31.90	43.35	7.0
Unwinding of discount on asset retirement obligation	0.01	-	0.10
Other finance costs	78.56	135.41	41.10
	5,220.60	3,460.09	3,087.29
*Particulars	For the year ended	For the year ended	For the year ended

*Particulars	For the year ended	For the year ended	For the year ended
	31 March 2023	31 March 2022	31 March 2021
Gross interest expense on loans from banks and financial institutions	2,073.17	2,428.00	2,489.56
Less:-Interest income on loan funds	7.42	4.30	27.70
Net interest expense on loans from banks and financial institutions	2,065.75	2,423.70	2,461.86

Particulars	For the year ended 31 March 2023	For the year ended 31 March 2022	For the year ended 31 March 2021
# Includes gain/(loss) on remeasurement of cashflows	251.58	169.66	(369.39)
** Net of amortisation of premium on Optionally convertible redeemable debentures (OCRD)	10.83	10.83	10.83

34 Depreciation and amortisation expense	For the year ended 31 March 2023	For the year ended 31 March 2022	For the year ended 31 March 2021
Depreciation of property, plant and equipment	894.07	942.04	1,052.44
Depreciation on investment property	3.08	3.08	3.08
Amortisation of right-of-use assets	44.25	44.41	38.29
Amortisation of other intangible assets	21.37	16.50	24.14
	962.77	1,006.03	1,117.95

SAMHI Hotels Limited CIN U55101DL2010PLC211816

Annexure VII - Notes to the Restated Consolidated Financial Information (Continued)

(All amounts in Rupees millions, except for share details and unless otherwise stated)

	For the year ended 31 March 2023	For the year ended 31 March 2022	For the year ended 31 March 2021
35 Other expenses			
Rates and taxes	166.90	161.96	138.92
Consumption of stores and supplies	287.89	184.24	89.94
Management and incentive fees	356.08	89.09	46.77
Commission	317.78	144.76	72.48
Communication	62.68	58.29	52.29
Expenditure on Corporate Social Responsibility	-	-	1.90
Training expenses	9.68	7.13	5.50
Rent (refer note 48)	113.65	45.08	27.93
Power, fuel and water	572.25	414.86	313.06
Repair and maintenance			
- Building	99.75	62.58	48.91
- Machinery	117.88	95.30	85.05
- Others	77.35	54.21	25.70
Insurance	27.31	28.33	28.58
Travelling and conveyance	136.86	57.49	30.52
Loss allowance for trade receivables	32.20	1.67	3.22
Hotel running expenses	21.64	12.32	5.96
Director sitting fees	0.60	-	-
Legal and professional fees	188.17	155.40	143.81
Contractual labour	221.97	116.18	58.72
Payment to auditors	14.36	14.30	12.59
General administration expenses	45.30	26.89	19.32
Advertisement and business promotion	236.83	99.85	74.15
Loss on foreign exchange fluctuation (net)	64.65	16.93	0.13
Loss on fair valuation of derivative component of FCCD	-	3.30	-
Government grant written off	-	3.15	24.91
Miscellaneous expenses	27.03	26.67	28.36
	3,198.81	1,879.98	1,338.72
36 Exceptional items			
Initial Public Offering (IPO) related costs	22.40	-	-
Loss on reclassification of asset held for sale (refer note 14b)	-	186.40	-
Net gain on sale of property, plant and equipment and other intangible assets	(126.77)	-	-
CWIP written off	-	-	12.62
Gain on lease assets	-	(2.34)	-
Reversal of provision for impairment in value of property, plant and equipment	(87.47)	-	-
and other intangible assets (refer note 52)	(191.84)	184.06	12.62
=	(191.84)	104.00	12.62

37 Earnings /(loss) per share (EPS)

Restated basic EPS amounts are calculated by dividing the loss for the year attributable to equity holders by the weighted average number of equity shares outstanding during the year. Restated diluted EPS are calculated by dividing the loss for the year attributable to the equity holders by weighted average number of equity shares outstanding during the year plus the weighted average number of equity shares that would be issued on conversion of all the dilutive potential equity shares into equity shares.

	For the year ended 31 March 2023	For the year ended 31 March 2022	For the year ended 31 March 2021
Restated net loss attributable to equity shareholders	(3,385.86)	(4,432.53)	(4,777.27)
Weighted average number of equity shares for calculation of basic EPS #	77,071,295	76,270,704	76,270,704
Weighted average number of equity shares for calculation of diluted EPS* #	77,071,295	76,270,704	76,270,704
Nominal value of equity share (INR)	1.00	1.00	1.00
Basic earnings/(loss) per share (INR)	(43.93)	(58.12)	(62.64)
Diluted earnings/(loss) per share (INR)	(43.93)	(58.12)	(62.64)
Calculation of weighted average number of equity shares for Basic EPS:			
Number of shares at the beginning of the year	76,270,704	76,270,704	76,270,704
Effect of shares issued in relation to convertible PIK component of non convertible debentures	741,589	-	-
Effect of shares issued in relation to Optionally convertible debentures (unsecured)	59,002	-	-
Number of shares outstanding at the end of the year	77,071,295	76,270,704	76,270,704

* The outstanding potential equity shares have an anti-dilutive effect on EPS. Hence, the same have not been considered for calculation of diluted loss per share. # Also refer note 50

38 Terms and conditions in respect of non-current borrowings

a) Fully compulsory convertible debentures (FCCDs) (unsecured)

As per the debenture agreement dated 12 August 2014 between the Holding Company and International Financial Corporation (IFC), each debenture must be mandatorily converted on liquidity event or maturity date (September 2024) whichever is earlier. Further, IFC also has a right of voluntary conversion upon giving notice to the Holding Company within maturity date. Conversion ratio will be as provided under the Subscription Agreement. The Interest shall accrue for a period of first thirty six (36) months from the date of the IFC Subscription and shall be compounded on an annual basis until such interest has been paid by the Holding Company to IFC.

The IFC Fully compulsory convertible debentures (FCCD's) bear interest at the rate of 8.5% per annum. If all IFC FCCDs have not been converted in accordance with the provisions hereof by the seventh (7th) anniversary of the IFC Subscription, the Base Interest shall increase to 10% per annum (compounded on an annual basis). Any Interest that is due but not paid by the Holding Company shall carry an additional interest of 2% per annum (compounded on an annual basis) from the date of default in payment of such interest until the date of payment. However, no additional interest shall be payable with respect to the interest accrued during the Grace Period (first 36 months) until the seventh (7th) anniversary of the IFC Subscription.

During the financial year ended 31 March 2022, the following amendments were made to the IFC debenture agreement:

1. Removal of 21% IRR Cap for return on investment (foreign currency derivative)

2. Prior to payment of interest, the holding company will issue a notification and IFC will have the option to choose either of the following:

a) Receive the interest; or

b) Convert CCDs to equity shares of the Holding Company in accordance with the agreed conversion formula. In the event IFC does choose this option, the Holding Company shall have no further liability with respect to the CCDs after such conversion (including payment of any interest) or

c) Receive the interest at a later date.

Subsequent to 31 March 2023, the Holding Company has issued notice for redemption / conversion of FCCDs. As per the terms of the agreement, IFC has opted to receive the outstanding interest liability in cash at a later date i.e. on consummation of IPO by the Company and accordingly the carrying value of FCCDs has been converted into one equity share of INR 1 at a premium of INR 237.15. Further, as agreed between the Holding Company and IFC, the interest liability outstanding in books will be paid from the IPO proceeds. The company expects to settle this liability by 30 September 2023. In case of delay in liquidity event, the interest liability will be settled by the maturity date.

Also, refer note 4 for derivative component of FCCDs and note 56 for restatement impact of remeasurement of FCCDs.

b) Optionally convertible redeemable debentures (OCRDs) (unsecured)

In March 2016, the Ascent Hotels Private Limited (Ascent) issued 5,896,566 OCRDs with a face value of INR 10 each at a premium of INR 35.23 each and 829,828 OCRDs with a face value of INR 10 each at a premium of Rs. 35.19 each to Vascon Engineers Limited.

Redemption -

(i) The OCRDs are redeemable on 1 April 2036.

- (ii) The OCRDs are redeemable for an amount equivalent to the fair market value of such number of equity shares as are equivalent to 1.43 times the number of OCRDs in case Ascent achieves the target of EBITDA of INR 700 in any financial year prior to 1 April , 2036, or
- (iii) The OCRDs are redeemable for an amount equivalent to the fair market value of such number of equity shares as are equivalent to the number of OCRDs in case Ascent does not achieve the target of EBITDA of INR 700 in any financial year prior to 1 April, 2036.

Terms of Conversion : -

(i) The OCRDs can be converted at the option of the subscriber at any time after 1 April 2021.

(ii) The OCRDs will be converted into equity shares in the ratio of 1:1.43 in case Ascent achieves the target of EBITDA of INR 700 million in any financial year prior to date of exercise of option to convert.

(iii) In any other case, the OCRDs will be converted into equity shares in the ratio of 1:1.

The effective interest rate on OCRDs is 7.81% per annum.

	March 2016 (Date of
	issue)
Proceeds from issue of OCRDs	304.20
Less: Fair value of OCRDs *	(87.54)
Unamortised premium on OCRDs	216.66

	31 March 2023	31 March 2022	31 March 2021
OCRDs balance at the beginning of the year	86.80	61.87	30.24
(Gain)/Loss recognised in statement of profit and loss	(2.10)	24.93	31.63
OCRDs balance at the end of the year	84.70	86.80	61.87

Manah 2016 (Data of

* The derived fair value has been calculated on March 2016 (date of issue of OCRDs) based on the present value of expected cashflows/ convertible value of OCRDs on maturity (Level 3). Significant unobservable inputs for measurement of fair value include risk free rate, terminal growth rate and discount rate. Refer note 45D for significant unobservable inputs.

c) Optionally convertible debentures (unsecured)

As per debenture agreement between the Holding Company and the debenture holders, debentures shall be redeemed/converted after 36 months from the deemed date of allotment. These debentures shall be ar interest at 18% p.a. to 25% p.a. The Interest payable on the OCDs shall be calculated from the deemed date of allotment to the Interest Payment Date as per debenture agreement. On the maturity date, OCD's shall be redeemed in cash or converted into equity shares at the sole discretion of the debenture holders at the value decided by Board.

During the year ended 31 March 2023, the Company has converted these OCDs (including accrued interest) in to 861,427 equity shares of Holding Company at Rs. 130.22 per share. The difference between the fair value and the issue price has been recorded as finance cost amounting to INR 47.06 million.

d) Non Convertible Debentures (unsecured)

As per debenture agreement dated 10 March 2021 between the Holding Company and the debenture holders, debentures shall be redeemed after 36 months from the deemed date of allotment. These debentures shall bear interest at 25% p.a. As per the repayment terms agreed, if the redemption date is after 6 months from the deemed date of allotment, then a return of 2.5 times the principal amount will be paid to the debenture holders. These debentures carry an effective interest rate of 35.72% p.a. The Interest payable on the NCDs shall be calculated from the deemed date of allotment to the interest payment date as per debenture agreement. The redemption date can be extended with the consent of all the Debenture Holders and such extension shall, under no circumstance, extend beyond 48 months from the Deemed Date of Allotment.

During the year ended 31 March 2023, the redemption period for one of the debenture holder (GTI Capital Epsilon Private Limited) was extended to 48 months from the deemed date of allotment. This has resulted in modification of financial instrument and the revised effective interest rate is 26.20% p.a.

e) Non Convertible Debenture (secured)

(i) Barque Hotels Private Limited [Barque]

1.On 22 October 2021, Debenture Trust Deed ('DTD') was executed between Barque Hotels Private Limited ('Barque'), Paulmech Hospitality Private Limited (wholly owned subsidiary of the Barque), SAMHI Hotels Limited ('Holding Company') and Vistra ITCL (India) Limited ('Debenture Trustee'). Basis aforesaid Debenture Trust Deed, during the financial year ended 31 March 2022, the Barque had issued 2,850 unlisted, secured, redeemable, non-convertible debentures of a face value of INR 1,000,000 each aggregating to INR 2,850 on a private placement basis to Sarvara Investment Fund I on the terms and conditions set out in DTD.

2. These non-convertible debentures are secured by following:-

(a) a first ranking mortgage on all immovable assets of Barque and its subsidiary, Paulmech Hospitality Private Limited ("Subsidiary"), both present and future, including the Barque's and its subsidiary's hotel properties.

(b) a first ranking charge on all the movable assets (current, non-current and movable fixed assets) of Barque and the Subsidiary, both present and future, including but not limited to:

i) movable properties including plant and machinery, machine spares, tools and accessories, furniture, fixtures, vehicle and other non-current assets;

ii) the Permitted Investments which includes government securities, fixed deposits in any scheduled commercial bank in India, which is not a lender to the Group, liquid mutual fund debt schemes. iii) intangible assets,

iv) all current assets of the Barque and its subsidiary, including but not limited to the receivables of the Barque and its subsidiary including cash in hand, investments classified as "held for trading", raw materials, consumable stores and spares, book debts, operating cash flow and stock in trade,

v) all investments and bank accounts of Barque and its subsidiary and monies lying therein,

(c) a first ranking exclusive charge over all rights and receivables of the Holding Company which includes all amounts receivable by the Holding Company (whether as operational payments or otherwise) from Barque including but not limited to the receivables of the Holding Company under the inter-company loan agreement dated 1 December, 2017 (as amended on 1 April, 2019) for unsecured and interest free inter-corporate deposit of INR 2,436.10.

(d) a first ranking exclusive pledge over the shares and securities constituting 100% shareholding held by the Holding Company save and except the 1 equity share held by a nominee shareholder of the Holding Company.

(e) the Corporate Guarantees provided by Paulmech Hospitality Private Limited in favour of debenture trustee;

(f) all encumbrances created or to be created to secure the unlisted, secured, redeemable, non-convertible debentures ("SAMHI JV Debentures") issued by SAMHI JV Business Hotels Private Limited ("SAMHI JV") in favour of the debenture holders, ranking pari passu inter-se the Barque Debentures and the SAMHI JV Debentures.

3. As per Debenture Trust Deed, return on non-convertible debentures is sum of Cash PIK and Convertible PIK.

(i) At all times during the tenure of non-convertible debentures, the debenture holder is entitled to a minimum IRR of not less than 21.34% per annum (i.e. 19.5% per annum compounded monthly).

(ii) Cash PIK is an amount that would give the debenture holder a return equal to 14.5% per annum compounded monthly during the term of debentures. Cash PIK obligation on non-convertible debentures is to be serviced at 1% p.a. payable monthly for the first year, at 14.5% p.a. payable monthly for balance term of 3 years (to the extent applicable) and remaining obligation on redemption of debentures.

(iii) Convertible PIK is portion of accrued interest on the non-convertible debentures that will be converted into equity shares of SAMHI Hotels Limited (Holding Company) in accordance with the SAMHI shares allotment agreement dated 22 October 2021 between Barque, holding company and debenture trustee.

(iv) During the financial year ended 31 March 2022, Barque paid debenture holder upfront interest of 3% of the nominal value of each non-convertible debentures issued as an additional interest.

(v) After lock-in-period for the non-convertible debentures of 12 months from the date of first disbursement i.e. 25 October 2021, these debentures are redeemable within 4 years at the option of Barque or at the end of 4 years from date of first disbursement. Further, the non-convertible debentures will be mandatorily redeemed within 30 days of occurrence of an IPO event.

(ii) SAMHI JV Business Hotels Private Limited [SAMHI JV]

1. On 19 January 2022, Debenture Trust Deed ('DTD') was executed between SAMHI JV Business Hotels Private Limited ('SAMHI JV'), SAMHI Hotels Limited ('holding company') and Vistra ITCL (India) Limited ('Debenture Trustee'). Basis aforesaid Debenture Trust Deed, during the financial year ended 31 March 2022, SAMHI JV has issued 4,100 unlisted, secured, redeemable, non-convertible debentures of a face value of INR 1,000,000 each, aggregating to INR 4,100 on a private placement basis to Sarvara Investment Fund I on the terms and conditions set out in DTD.

2. These non-convertible debentures are secured by following:

a) a first ranking mortgage on all immovable assets of SAMHI JV, both present and future, including the SAMHI JV's properties at Bengaluru.

b) a first ranking charge on all the movable assets (current, non-current and movable fixed assets) of the SAMHI JV, both present and future, including but not limited to:

i) movable properties including plant and machinery, machine spares, tools and accessories, furniture, fixtures, vehicle and other non-current assets;

ii) the permitted investments which includes government securities, fixed deposits in any scheduled commercial bank in India, which is not a lender to the Group, liquid mutual fund debt schemes. iii) intangible assets.

iv) all current assets of SAMHI JV, including but not limited to the receivables of the SAMHI JV including cash in hand, investments classified as "held for trading", raw materials, consumable stores and spares, book debts, operating cash flow and stock in trade, and

v) all investments and bank accounts of SAMHI JV and monies lying therein.

c) a first ranking exclusive charge over all rights and receivables of the Holding Company which includes all amounts receivable by the Holding Company (whether as operational payments or otherwise) from SAMHI JV.

d) a first ranking exclusive pledge over the shares and securities constituting 100% shareholding held by the Holding Company.

e) the Corporate Guarantees provided by Barque Hotels Private Limited and Paulmech Hospitality Private Limited in favour of debenture trustee;

f) all encumbrances created or to be created to secure the Barque Hotels Private Limited Debentures (Barque Debentures), ranking pari passu inter-se the SAMHI JV Debentures and the Barque Debentures., other than the Promoter Guarantee issued by SAMHI Hotels Limited (Promoter) for securing the Barque Debentures.

3. As per Debenture Trust Deed, return on non-convertible debentures is sum of Cash PIK and Convertible PIK.

(i) At all times during the tenure of non-convertible debentures, the debenture holder is entitled to a minimum IRR of not less than 21.34% per annum (i.e. 19.5% per annum compounded monthly).

(ii) Cash PIK is an amount that would give the debenture holder a return equal to 14.50% p.a. compounded monthly during the term of debentures. Cash PIK obligation on non-convertible debentures is to be serviced at 1.00% p.a. payable monthly for the first 6 months, at 3.50% p.a. payable monthly from the commencement of 7th month until the expiry of 12 months and at 14.50% p.a. payable monthly for balance term of 3 years (to the extent applicable) and remaining obligation on redemption of debentures.

(iii) Convertible PIK is portion of accrued interest on the non-convertible debentures that will be converted into equity shares of SAMHI Hotels Limited (Holding Company) in accordance with the SAMHI shares allotment agreement dated 19 January 2022 between SAMHI JV, holding company and debenture trustee.

(iv) During the financial year ended 31 March 2022, SAMHI JV paid debenture holder upfront interest of 3.00% of the nominal value of each non-convertible debentures issued as an additional interest.

(v) After lock-in-period for the non-convertible debentures of 12 months from the date of first disbursement i.e. 21 January 2022, these debentures are redeemable within 4 years at the option of SAMHI JV or at the end of 4 years from date of first disbursement. Further, the non-convertible debentures will be mandatorily redeemed within 30 days of occurrence of an IPO event.

During the year ended 31 March 2023, the debentures have been redeemed. Accordingly, the Cash PIK component has been fully repaid and the Convertible PIK component has been converted into 8,202,419 equity shares of Holding Company allotted to Sarvara Investment Fund I at a fair value of INR 184.85 per share.

f) Term loans from banks and financial institutions:

	Sanctioned Amount	Interes	t rate charged per a	num		
Particulars	(INR Millions)	31 March 2023	31 March 2022	31 March 2021	Repayment Terms	Security details
Term Loans from Banks					·	
SAMHI Hotels Limited						
Standard Chartered Bank	310.00	NA	9.25%		months from the first disbursement date i.e. 25 March 2021. The loan has been repaid in full during February 2023.	 2 Working capital term loan from bank is secured by second charge: 1) Second charge on five hotel properties of Argon Hotels Private Limited (subsidiary) 2) Second charge/hypothecation on moveable fixed assets of five hotel properties of subsidiary 3) Second charge on present and future receivables of five hotel properties of subsidiary.
IndusInd Bank Limited	1,378.52	9.25%	9.25%	9.25%	 Tranche 1 During the year ended 31 March 2021, the Holding Company had obtained working capital term loan amounting to INR 488.40 (under ECLGS scheme). The loan is repayable in 48 monthly installments after 12 months from first disbursement date i.e. 6 February 2021. Interest shall be payable at monthly intervals. Tranche 2 During the year ended 31 March 2022, the Holding Company had obtained working capital term loan amounting to INR 488.40 (under ECLGS scheme). The loan is repayable in 48 monthly installments after 24 months from first disbursement date i.e. 30 September 2021. Interest shall be payable at monthly intervals. Tranche 3 During the year ended 31 March 2023, the Holding Company had obtained working capital term loan amounting to INR 488.40 (under ECLGS scheme). The loan is repayable in 48 monthly intervals. Tranche 3 During the year ended 31 March 2023, the Holding Company had obtained working capital term loan amounting to INR 401.72 (under ECLGS scheme). The loan is repayable in 48 monthly installments after 24 months from first disbursement date i.e. 29 August 2022. Interest shall be payable at monthly intervals. 	Primary Security: 1. Second charge on all immovable fixed assets of Fairfield by Marriott Bengaluru Rajajinagar and Fairfield by Marriott, Sriperumbudur (Hotels). 2. Second charge on all movable fixed assets of the above hotels, both present and future. 3. Second charge on all current assets of the above hotels both present and future. 4. Second charge on all the cash flows of the above hotels both present and future.

Particulars	Sanctioned Amount	nt Interest rate charged per annum			Repayment Terms	Security Details
1 articulars	(INR Millions)	31 March 2023	31 March 2022	31 March 2021	Repayment Terms	Security betails
DBS Bank India Limited	249.39	11.00%	11.00%	NA	The loan is repayable as bullet repayment after 24 months from first disbursement date i.e. 24 February 2022.	s Term loans from bank is secured by 1. Second charge on all immovable fixed assets of the Ascent Hotels Private Limited ("Subsidiary") in the Project (including the hotel property and land) both present and future. 2. Second charge on all current assets of the Subsidiary in the Project, both present and future. 3. Second charge on all current assets of the Subsidiary in the Project, both present and future. 4. Charge by way of pledge over 99% shares of the subsidiary.
IndusInd Bank Limited	1,603.10	9.00%	8.65%		The loan is repayable in 56 structured quarterly installment: after 15 months of moratorium commencing from 30 September 2020 till 30 June 2034.	 s Term loan from bank is secured by first charge: 1.First charge on all immovable fixed assets of Fairfield by Marriott Bengaluru, Rajajinagar and Fairfield by Marriott, Sriperumbudur (Hotels). 2.First charge on all movable fixed assets of the Hotels, both present and future. 3.Security cover/FACR of 1.25x (considering value of movable and immovable fixed assets) during the entire tenor of facilities. 4. First charge on all turrent assets of the Hotels both present and future. 5. First charge on all the cash flows of the Hotels both present and future. 6. Cross collateralization of all assets and cash flows of hotels. 7. Further, the Holding Company shall maintain DSRA equivalent to one quarter principal and interest repayment due in the form of fixed deposits duly lien marked in favor of the bank.
Ascent Hotels Private Limited [Ascent						
DBS Bank India Limited	358.50	NA	9.20%	9.20%	The loan amount is repayable by bullet payment after 6 years from the date of first disbursement (12 February 2016). The loan has been repaid in full on 12 February 2022.	 s Bullet loans from banks is secured by way of: (i) Registered mortgage creating second charge over the immovable fixed assets of Ascent Hotels Private Limited both present and future. (ii) Charge by way of hypothecation creating second charge over entire movable fixed assets and the current assets of Ascent Hotels Private Limited. (iii) Charge by way of a pledge over shares of Ascent Hotels Private Limited. (iv) Corporate Guarantee by SAMHI Hotels Limited (Holding Company)
DBS Bank India Limited	105.00	7.95% to 8.65%	7.80%	NA		 Secured working capital term loan from bank (ECLGS) is secured by way of: f(i) Registered mortgage creating second charge over the immovable fixed assets of Ascent Hotels Private Limited both present and future. (ii) Charge by way of hypothecation creating second charge over entire movable fixed assets and the current assets of Ascent Hotels Private Limited. (iii) Charge by way of a pledge over shares of Ascent Hotels Private Limited.

Sanctioned Amount Interest rate charged per annum							
Particulars	(INR Millions)	31 March 2023	31 March 2022	31 March 2021	Repayment Terms	Security Details	
CASPIA Hotels Private Limited [CAS	SPIA]						
HDFC Bank	610.00	1 year MCLR + 135 bps i.e. 9.90%	1 year MCLR + 135 bps i.e. 8.55%		The loan is repayable in 56 quarterly installments starting from February 2019.	Term Ioan from HDFC Bank is secured by an exclusive charge over : (i) Movable fixed assets of the hotel. (Four Points By Sheraton, Visakhapatnam) (ii) Current assets of the hotel (iii) Immovable assets of the hotel. (iv) First exclusive pari passu charges over Escrow account.	
HDFC Bank	245.60	ECLGS 2.0 : 1 year MCLR + 25 bps i.e. 9.25% ECLGS 3.0: 1 year MCLR + 30 bps i.e. 8,50%	ECLGS 2.0 : 1 year MCLR + 25 bps i.e. 7.50% ECLGS 3.0: 1 year MCLR + 30 bps i.e. 7.50%		 Tranche 1 During the year ended 31 March 2021, the Company had obtained working capital term loan amounting to INR 122.80 (under ECLGS scheme). The loan is repayable in 48 monthly installments after 12 months from first disbursement date i.e. 11 February 2021. Interest shall be payable at monthly intervals. Tranche 2 During the year ended 31 March 2022, the Company had obtained working capital term loan amounting to INR 122.80 (under ECLGS scheme). The loan is repayable in 48 monthly installments after 24 months from first disbursement date i.e. 28 September 2021. Interest shall be payable at monthly intervals. 		
Standard Chartered Bank	900.00	MCLR + Margin of 2.35% p.a. i.e. 11.25%	MCLR + Margin of 2.35% p.a. i.e. 11.20%			Term Ioan from Standard Chartered Bank is secured by: (i) First exclusive mortgage / charge on Renaissance Ahmedabad (Hotel). (ii) First exclusive charge / hypothecation on the movable fixed assets of the Hotel (iii) First exclusive charge on present and future receivables of the Hotel (iv) Cash shortfall undertaking by the Holding Company	
Standard Chartered Bank	340.00	9.25%	9.25%		repayable in 48 monthly instalments after 12 months of moratorium from date of first disbursement i.e. 31 March 2021. Tranche 2 The working capital term loan amount of INR 170.00 is repayable in 48 monthly instalments after 24 months of moratorium from date of first disbursement i.e. 07 March 2022.		
State Bank of India	545.30	6 Month MCLR + 4.55% i.e. 12.85%	6 Month MCLR + 8.10% i.e. 15.05%	1 Year MCLR + 225 bps. i.e. 10.85%	The loan is repayable in 48 quarterly installments starting from June 2020.	 Term Loan from State Bank of India is secured by : (i). First charge by the way of equitable mortgage on entire fixed assets of the project Hotel land Area & Hotel Building. (Fairfield Hotel, Coimbatore) (ii). First charge by the way of hypothecation on the entire moveable fixed assets of the hotel. (iii). First charge on all the monies lying in the designated account, all project revenues and insurance proceeds of the hotel. (iv). First charge over all the rights, titles, benefits, claims and demands of borrower under project contracts. (v). Pledge of shares to the extent of 30% of the total paid up equity share capital of CASPIA held by the Holding Company. (vi). First charge over the DSRA maintained with the Rupee lender 	

	Sanctioned Amount	Interes	t rate charged per annum		D	Security Details
Particulars	(INR Millions)	31 March 2023	31 March 2022	31 March 2021	Repayment Terms	Security Details
State Bank of India	291.30	ECLGS 2.0 : 1% above External Benchmark Linked Rate (EBLR) i.e. 9.25% ECLGS 3.0 : 1% above External Benchmark Linked Rate (EBLR) i.e. 8.90% ECLGS 3.0 extension: 1% above External Benchmark Linked Rate (EBLR) i.e. 9.25%	ECLGS 2.0 : 1% above External Benchmark Linked Rate (EBLR) i.e. 7.95% ECLGS 3.0 : 1% above External Benchmark Linked Rate (EBLR) i.e. 7.95%	N.	 A Tranche 1 The working capital term loan amount of INR 111.40 is repayable in 48 monthly instalments after 12 months of moratorium from date of first disbursement i.e. INR 20.00 or 5 February 2021 and INR 91.40 on 11 February 2021. Tranche 2 The working capital term loan amount of INR 111.40 is repayable in 48 monthly instalments after 24 months of moratorium from date of first disbursement i.e. 03 November 2021. Tranche 3 The working capital term loan amount of INR 68.50 is repayable in 48 monthly instalments after 24 months of moratorium from date of first disbursement i.e. 28 December 2022. 	 (ii). Second charge by the way of hypothecation on the entire moveable fixed assets of the hotel. (iii). Second charge on all the monies lying in the designated account, all project revenues and insurance proceeds of the hotel. (iv). Second charge over all the rights, titles, benefits, claims and demands of borrower under project contracts. (v). Pledge of shares to the extent of 30% of the total paid up equity share capital of CASPIA held by the Holding Company. f(vi). Second charge over the DSRA maintained with the Rupee lender
SAMHI Hotels (Ahmedabad) Private l	imited [SAMHI Abm	adabadl				
Standard Chartered Bank	430.00	10.85%	10.80%	10.809	6 The loan is repayable in 48 amortizing quarterly instalments starting from immediate quarter of first disbursement i.e. December 2017.	5 6 1 1 5
Standard Chartered Bank	230.80	9.25%	9.25%	9.25%	 6 Tranche I The loan amount of INR 115.40 is repayable in 48 equal monthly instalments after 1 year of moratorium from date of first disbursement i.e. 31 March 2021. However, there is no moratorium for interest. It shall be payable at monthly intervals. 7 Tranche 2 The term loan amount of INR 115.40 is repayable in 48 equal monthly instalments after 2 year of moratorium from date of first disbursement i.e. 12 March 2022. However, there is no moratorium for interest. It shall be payable at monthly intervals. 	f and cash flows of the hotel. Further, second charge on Debt Service Reserve Account (DSRA) equivalent to principal and interest o falling due in next 3 months is be maintained at all times. During the year ended 31 March 2023, hotel has been sold and the y proceeds have been utilised for partial repayment of loan and security has been released on 10 March 2023. The remaining loan has been shown as unsecured.
SAMHI Hotels (Gurgaon) Private Lim	ited [SAMHI Gurgaon	l			1.5	
IndusInd Bank	1,200.00	1 year MCLR plus 1.20% i.e. 8.25% - 9.00%	1 year MCLR plus 1.20% i.e. 8.25% - 9.65%	1 year MCLR plu 1.20% i.e. 9.50% 9.65%	- installments starting from 16 February 2019.	 Loan is secured by the way: a) First charge on all immovable fixed assets of the Hyatt Place Gurgaon (Hotel). b) First charge on all movable fixed assets of the Hotel. c) First charge on all current assets of the Hotel to be routed through IndusInd Account of the Hotel. d) First charge on all the cash flows of the Hotel to be routed through IndusInd Account of the Hotel. e) Debt Service Reserve Account (DSRA) of one quarter interest and principal to be maintained throughout the tenor of the Ioan. f) Non disposal undertaking for 100% equity share capital from the promoter ("SAMHI Hotels Limited").

Particulars	Sanctioned Amount	Interes	Interest rate charged per annum		Repayment Terms	Security Details
	(INR Millions)	31 March 2023	31 March 2022	31 March 2021	. E	····· ¥ ···· ·
IndusInd Bank	598.42	Tranche 1 9.25% Tranche 2 8.75% to 9.15% Tranch 3 9.25%	Tranche 1 9.25% Tranche 2 8.75%	9.25% Tranche 2		 f Primary security: a) Second charge on all present and future current assets of the Hyatt Place Gurgaon (Hotel). b) Second charge on all present and future movable fixed assets of the Hotel. Collateral security: a) Second charge by way of mortgage on immovable fixed assets of the Hotel. b) Cashflow of the Hotel both present and future.
Argon Hotels Private Limited [Argon			10.000/ 10.000/			
Standard Chartered Bank	1,120.00	NA	12.00% -13.00%		repaid in full.	 First charge on five of Argon's hotel properties. First charge/hypothecation on, moveable fixed assets of Argon's five hotel properties First charge on present and future receivables of five of Argon's hotel properties 30% pledge of Argon's shares held by its holding company Secured term loan and working capital loan are secured by following five of the Argon's hotel properties: I) IFB Campus, Whitefield, Bengaluru Mahabalipuram Road, Semmancheri, Chennai Haiderpur, Shalimar Bagh, New Delhi Thite Nagar, Kharadi, Pune Anjuna, Simvaddo Goa During the year ended 31 March 2023, the loan has been repaid and securities have been released.
Standard Chartered Bank	350.00	NA	NA	12.00% to 13.00%	The loan amount is repayable on demand as a bullet payment including all the dues after a period of 3 years from the date of drawdown i.e. January 2018. The loan has been repaid in full.	

Particulars	Sanctioned Amount	Interes	t rate charged per a	nnum	Repayment Terms	Security Details
Tarticulars	(INR Millions)	31 March 2023	31 March 2022	31 March 2021		
Standard Chartered Bank	70.00	NA	9.25%	9.25%	The loan is repayable in 36 monthly installments after 12 months from first disbursement date i.e. March 2021. During the year ended 31 March 2023, the loan has been repaid in full.	
CITI BANK, N.A.	1,083.00	3 months T-bill rate + Margin (3.75%) i.e. 10.62%	NA	NA	The loan is repayable in 44 structured quarterly installments starting after 12 months from the first disbursement date i.e. 27 February 2023. Fixed mandatory payment - On or prior to 12 months from the first disbursement date, INR 300.00 to be repaid towards pro-rata prepayment of all the facilities from Citi Bank NA and Citicorp Finance (India) Ltd. ("CFIL") excluding cash credit and overdraft facilities.	iv) Corporate Guarantee of Holding Company.
SAMHI JV Business Hotels Private I	Limited [SAMHI JV]					
CITI BANK, N.A.	2,735.00	3 months T-bill rate + Margin (3.75%) i.e. 10.63%	NA	NA	The loan is repayable in 44 structured quarterly installments starting after 12 months from the first disbursement date i.e. 27 February 2023. Fixed mandatory payment - On or prior to 12 months from the first disbursement date, INR 300.00 to be repaid towards pro-rata prepayment of all the facilities from Citi Bank NA and Citicorp Finance (India) Ltd. ("CFIL") excluding cash credit and overdraft facilities.	Hotels Private Limited), including mortgage over leasehold rights for leased assets. ii) Hypothecation on the receivables and Bank accounts iii) 99% of share pledge of the borrowers shares and Non disposal undertaking on the balance un-pledged from SAMHI Hotels Ltd. iv) Corporate Guarantee of Holding Company.
Barque Hotels Private Limited [Barq	[ue]					
CITI BANK, N.A.	2,232.00	3 months T-bill rate + Margin (3.75%) i.e. 10.63%	NA	NA	starting after 12 months from the first disbursement date i.e. 27 February 2023.	iv) Corporate Guarantee of Holding Company.

Particulars	Sanctioned Amount (INR Millions)	t Interest rate charged per annum			Repayment Terms	Security Details
1 articulars		31 March 2023	31 March 2022	31 March 2021	Repayment Terms	Scurity Details
Loan from Financial Institutions					•	•
SAMHI Hotels Limited						
STCI Finance Limited	600.00	12.75%	NA	NA	The term loan is repayable in 16 quarterly instalments after 12 months of moratorium from date of first disbursement i.e. 29 March 2023.	Loans from STCI Finance Limited is secured by way of: (i) First exclusive charge by equitable mortgage on hotel "Caspia" Shalimar Bagh Delhi (ii) First charge on the receivables of the borrower from its subsidiaries towards common cost allocation. (iii) First exclusive charge on the Receivables from the Hotel Caspia Shalimar Bagh Delhi
Piramal Capital & Housing Finance Limited	750.00	15.50%	15.00%	NA		Loans from Piramal Capital and Housing Finance Limited is secured by way of: (i) First ranking pari passu charge, by way of a memorandum of deposit of title deeds, over the Hyderabad Property in SAMHI Hotels (Ahmedabad) Private Limited ("Subsidiary") (ii) First ranking pari passu charge under a deed of hypothecation inter alia over the Hyderabad Receivables, and the accounts created pursuant to the Hyderabad Escrow Agreement. (iii) Demand promissory note executed by the Company for Rs. 750 million for the benefit of the Lender (iv) Non-disposal undertaking from the Company for 100% (hundred percent) of the shares of Hyderabad Borrower ("NDU") (v) Undertaking cum guarantee provided by the Company and the Pune Borrower (Ascent Hotels Private Limited) for utilization of any surplus from Pune Asset deposited in the Promoter ("SAMHI Hotels Limited") Escrow Account towards repayment of Outstanding Amounts.
Piramal Enterprises Limited (earlier known as PHL Finvest Private Limited)	750.00	NA	Lending Rate	Lending Rate (PPLR) less facility	The entire interest accrued and principal outstanding will be repaid at the end of the loan term of 3 years. On 22 July 2021, loan has been repaid in full.	 Loans from Piramal Enterprises Limited (earlier known as PHL Finvest Private Limited) is secured by way of: (i) First ranking pari passu charge, over property of courtyard & Fairfield by Marriott, Bangalore ("Bangalore Project") [under entity Samhi JV Business Private Limited] (ii) First ranking pari passu charge, over property of Sheraton Hyderabad , ("Sheraton Hyderabad Project") [under entity Samhi Hotels (Ahmedabad) Private Limited] (iii) First ranking pari passu charge, over Bangalore Project (Courtyard and Fairfield ORR, Bangalore) Receivables, Current Account and Project Escrow Account. (iv) First ranking pari passu charge, over Hyderabad Project (Sheraton, Hyderabad) receivables, Current Account and Project Escrow Account. (v) Non-disposal undertaking from promoter for 100% shares of SAMHI Hotels (Ahmedabad) Private Limited. (vi) First ranking pari passu charge by way of 100% Share Pledge of SAMHI JV Business Hotels Private Limited. (vii) Non-disposal undertaking from promoter ("SAMHI Hotels Limited") for 50% shares of SAMHI JV Business Hotels Private Limited.
Barque Hotels Private Limited [Barqu	e]					•
IL&FS Financial Services Limited	3,000.00	NA	Base rate minus 5.10% which is 10.90%		availed for extension of term loan in consonance with the circular DOR.No.BP.BC/3/21.04.048/2020-21 issued by Reserve Bank of India on 6 August 2021 on Resolution	 First charge of fully paid up equity shares by way of pledge on (i) 51 % shares of Barque Hotels held by SAMHI Hotels Limited and (ii) 100% shares of Paulmech Hospitality Private Limited ('Subsidiary company') held by Barque Hotels. First charge by way of equitable/registered mortgage on immovable fixed assets (including mortgage of leasehold rights) of all the hotels (both present and future), for Barque Hotels Private Limited ('Company) and its subsidiary's owned land and building; First charge by way of security interest/hypothecation including substitution of leasehold rights of all the Project Assets First charge by way of hypothecation on the entire current assets of the Project, both present and future; First charge by way of hypothecation on all fixed/movable assets pertaining to the Project, both present and future;

	Particul	lare		Sanctioned Amount	Interes	t rate charged per a	nnum	Repayment Terms	Security Details
	1 ai ucui	141 5		(INR Millions)	31 March 2023	31 March 2022	31 March 2021	Replayment rering	Scurry brails
Citicorp ("CFIL")	Finance ((India)	Limited.	520.00	3 months T-bill rate + Margin (4.75%) i.e. 11.63%	NA	NA	starting after 12 months from the first disbursement date i.e. 27 February 2023.	· · · · · · · · · · · · · · · · · · ·
	tels Private		d [Ascent]						
Housing Corporation	Developn n Limited	ment	Finance	1,400.00	13.15% to 15.50%	12.95%	12.95%	commencing from May 2018.	 Senior loan from HDFC Limited is secured by way of: (i) First charge on all the immovable assets of Ascent Hotels Private Limited both present and future. (ii) First charge by way of hypothecation of all the movable fixed assets both present and future. (iii) A first charge on the current assets of Ascent subject to the charges created/ to be created in favour of the working capital lenders under the Deed of Hypothecation. (iv) A first charge on Debt Service Reserve Account and other reserves and any other bank account relating to the Project, wherever maintained, both present and future, under the Deed of Hypothecation. (v) Pledge in favour of the Security Trustee.
Housing Corporation	Developn n Limited	ment	Finance	446.50	NA	5.00%	5.00%		 Bullet loan from HDFC Limited is secured by way of: (i) Registered mortgage creating second charge over the immovable fixed assets of Ascent Hotels Private Limited both present and future. (ii) Charge by way of hypothecation creating second charge over entire movable fixed assets and the current assets. (iii) Charge by way of a pledge over shares of Ascent Hotels. (iv) Corporate Guarantee by SAMHI Hotels Limited (Holding Company).

Particulars	Sanctioned Amount		st rate charged per a	nnum	Repayment/Modification of Terms	Security Details
Housing Development Finance Corporation Limited	(INR Millions) 966.00	31 March 2023 Tranche I Prime Lending Rate (PPLR) less spread i.e 9.35% - 11.80% Tranche 2 Prime Lending Rate (PPLR) less spread i.e. 9.35% - 11.80% Tranche 3 Prime Lending Rate (PPLR) less spread i.e. 10.60% - 11.45%	Rate (PPLR) less spread i.e. 9.25% Tranche 2 Prime Lending Rate (PPLR) less spread i.e. 9.25%	(PPLR) less spread i.e. 9.25%	Tranche 1 The working capital term loan amount of INR 370.00 is repayable in 48 monthly instalments after 12 months of moratorium from date of first disbursement i.e. February 2021. Tranche 2 The working capital term loan amount of INR 370.00 is repayable in 48 monthly instalments after 24 months of moratorium from date of first disbursement i.e. February 2022. Tranche 3 The working capital term loan amount of INR 226.00 is repayable in 48 monthly instalments after 24 months of moratorium from date of first disbursement i.e. February 2022.	Secured working capital term loan from HDFC Limited (ECLGS) is secured by way of: (i) Second charge on all the immovable assets of the Ascent Hotels Private Limited both present and future (ii) Second charge by way of hypothecation of all the movable fixed assets both present and future (iii) A second charge on the current assets of Ascent Hotels subject to the charges created/ to be created in favour of the working capital lenders under the Deed of Hypothecation. (iv) A second charge on Debt Service Reserve Account and other reserves and any other bank account relating to the Project, wherever maintained, both present and future, under the Deed of Hypothecation.
Piramal Enterprises Limited (earlier known as PHL Finvest Private Limited)	1,200.00	· · · ·	s Lending Rate . (PPLR) less facility	Lending Rate (PPLR) less facility	instalments commencing from September 2021. Accrued interest will be paid by the end of the 60th Month from the first disbursement date of loan i.e. July, 2018. No interest payment is required for six months from the first disbursement date of loan. Thereafter, interest to be paid at a rate of 8% from the 7th month to the 36th month. Interest to	Loans from Piramal Enterprises Limited (earlier known as PHL Finvest Private Limited) are secured by way of: (i) First ranking pari passu charge, over property of Hyatt Regency, Pune ("Pune Project") [under entity Ascent Hotels Private Limited] (ii) First ranking pari passu charge, over property of Sheraton, Hyderabad ("Hyderabad Project") [under entity SAMHI Hotels (Ahmedabad) Private Limited] (iii) First ranking pari passu charge, over Pune Project Receivables, Current Account and Project Escrow Account (iv) First ranking pari passu charge, over Hyderabad Project receivables, Current Account and Project Escrow Account (iv) First ranking pari passu charge by way of 100% Share Pledge of Ascent Hotels Private Limited (vii) Non-disposal undertaking from promoter for 100% shares of SAMHI Hotels (Ahmedabad) Private Limited (viii) Demand promissory note executed by Ascent Hotels Private Limited securing the Loan for the benefit of Piramal (ix) First ranking pari passu charge, over property of Courtyard & Fairfield by Marriott, Bangalore ("Bangalore Project") [under entity SAMHI JV Business Hotels Private Limited] (x) First ranking pari passu charge, over Bangalore Project Receivables, Current Account and Project Escrow Account (xi) First ranking pari passu charge, over Bangalore Project Receivables, Current Account and Project Escrow Account (xi) First ranking pari passu charge, over Bangalore Project Receivables, Current Account and Project Escrow Account (xi) First ranking pari passu charge by way of 100% Share Pledge of SAMHI JV Business Hotels Private Limited (xii) Non-disposal undertaking from promoter ("SAMHI Hotels Limited") for 50% shares of SAMHI JV Business Hotels Private Limited Below securities included above were removed from January 2022 :
Piramal Enterprises Limited (earlier known as PHL Finvest Private Limited)	472.00	Tranche 1 Piramal Prime Lending Rate (PPLR) less spread i.e. 13%. Tranche 2 Piramal Prime Lending Rate (PPLR) less spread i.e. 13%.	Lending Rate (PPLR) less spread i.e. 13%.		repayable in 48 monthly instalments after 12 months of	(i) First ranking pari passu charge, over property of Courtyard & Fairfield by Marriott, Bangalore ("Bangalore Project") [under entity SAMHI JV Business Hotels Private Limited] (ii) First ranking pari passu charge, over Bangalore Project Receivables, Current Account and Project Escrow Account (iii) First ranking pari passu charge by way of 100% Share Pledge of SAMHI JV Business Hotels Private Limited (iv) Non-disposal undertaking from promoter for 50% shares of SAMHI JV Business Hotels Private Limited The security for the facility shall rank second charge with the existing credit facilities provided by Piramal Enterprises Limited (earlier known as PHL Finvest Private Limited) with the second charge on the assets financed under original facility. Demand promissory note executed by the Company for an amount equivalent to the ECLGS Loan for the benefit of the Lender ("DPN").

Particulars	Sanctioned Amount	Interes	t rate charged per a	inum	Repayment/Modification of Terms	Security Details	
	(INR Millions)	31 March 2023	31 March 2022	31 March 2021	· F. · v	•	
SAMHI JV Business Hotels Private Li Citicorp Finance (India) Limited ("CFIL")		3 months T-bill rate + Margin (4.75%) i.e. 11.63%	NA	NA	starting after 12 months from the first disbursement date i.e. 27 February 2023.		
Piramal Enterprises Limited (earlier known as PHL Finvest Private Limited)	2,100.00	NA	Lending Rate	Lending Rate (PPLR) less facility	instalments commencing from September 2021. Accrued interest will be paid by the end of the 60th month from the first disbursement date of loan. No interest payment is required for six months from the first disbursement date of loan. Thereafter, interest to be paid at a concessional rate of 8% from the 7th month to the 36th month. Interest to be paid at PPLR less facility spread from 37th Month till end of the tenure of the loan.	(ii) First ranking pari passu charge, over property of Sheraton, Hyderabad ("Hyderabad Project") [under entity SAMHI Hotel	
Piramal Enterprises Limited (earlier known as PHL Finvest Private Limited)	420.00	NA	13.00%	13.00%	instalments after 1 year of moratorium from date of first disbursement i.e. 4 March 2021.	Loans from Piramal Enterprises Limited (earlier known as PHL Finvest Private Limited) is secured by way of: (i) First ranking pari passu charge, over property of Courtyard & Fairfield by Marriott, Bangalore ("Bangalore Project") [under entity SAMHI JV Business Hotels Private Limited] (ii) First ranking pari passu charge, over property of Sheraton, Hyderabad ("Hyderabad Project") [under entity SAMHI Hotel (Ahmedabad) Private Limited] (iii) First ranking pari passu charge, over Bangalore Project Receivables, Current Account and Project Escrow Account (iv) First ranking pari passu charge, over Hyderabad Project receivables, Current Account and Project Escrow Account (v) First ranking pari passu charge by way of 100% Share Pledge of SAMHI JV Business Hotels Private Limited (vi) First ranking pari passu charge by way of hypothecation of the Promoter Escrow Account (vi) First ranking pari passu underge by way of hypothecation of the Promoter Escrow Account (vii) Non-disposal undertaking from promoter ("SAMHI Hotels Limited") for 100% shares of SAMHI Hotels (Ahmedabad (viii) Second charge on all assets of SAMHI JV Business Hotels Private Limited	
Argon Hotels Private Limited [ARGO Citicorp Finance (India) Limited	N] 55.00	3 months T-bill rate +	NA	NT A	The loop is repeatable in 44 structured quarterly installing and	i) First exclusive mortgage on the Assets of borrower and Asset of Co- Borrower (Barque Hotels Private Limited and SAMHI JV	
("CFIL")	55.00	3 months 1-611 rate + Margin (4.75%) i.e. 11.62%	NA	NA	starting after 12 months from the first disbursement date i.e. 27 February 2023.	Business Hotels Private Limited), including mortgage over leasehold rights for leased assets. ii) Hypothecation on the receivables and Bank accounts iii) 99% of share pledge of the borrowers shares and non disposal undertaking on the balance un-pledged from Holding Company. iv) Corporate Guarantee of Holding Company.	

	Sanctioned Amount	Interes	st rate charged per a	nnum		
Particulars	(INR Millions)	31 March 2023	31 March 2022	31 March 2021	Repayment Terms	Security details
SAMHI Hotels (Ahmedabad) Private L	imited [SAMHI Ahm	dabad]		1	•	
SAMHI Hotels (Ahmedabad) Private L Piramal Enterprises Limited (earlier known as PHL Finvest Private Limited)		Piramal Prime Lending Rate (PPLR) less	Lending Rate (PPLR) less facility	Lending Rate (PPLR) less facility	interest will be paid by the end of the 60th Month from the first disbursement i.e. July 2018. Revolving credit facility converted to term loan. No interest payment is required for six months from the first disbursement date of loan. Thereafter, interest to be paid at a concessional rate of 8% from the 7th month to the 36th	 (i) First ranking pari passu charge, over property of Sheraton, Hyderabad ("Hyderabad Project") [under entity SAMHI Hotel (Ahmedabad) Private Limited] (ii) First ranking pari passu charge, over Hyderabad Project receivables, Current Account and Project Escrow Account (iii) First ranking pari passu charge by way of hypothecation of the Promoter ("SAMHI Hotels Limited") Escrow Account (iv) Non-disposal undertaking from promoter for 100% shares of SAMHI Hotels (Ahmedabad) Private Limited (v) Demand promissory note executed by SAMHI Hotels (Ahmedabad) Private Limited securing the Loan for the benefit of
Piramal Enterprises Limited (earlier known as PHL Finvest Private Limited)	978.00	13.00%	13.00%	13.00%	Tranche 1 The working capital term loan amount of INR 489.00 is repayable in 48 monthly instalments after 1 year of moratorium from date of first disbursement i.e. 04 March 2021. Tranche 2 The working capital term loan amount of INR 489.00 is repayable in 48 monthly instalments after 2 year of moratorium from date of first disbursement i.e. 02 June 2022. However, there is no moratorium for interest. It shall be payable at monthly intervals.	The security for the facility shall rank second charge with the existing credit facilities provided by Piramal Enterprises Limite (earlier known as PHL Finvest Private Limited) with the second charge on the assets financed under original facility.
Vehicle Loans from Banks and Financi	al institution					
SAMHI Hotels Limited				-		
BMW Financial Services	9.00	11.25%	NA		Repayable in 60 monthly installments	It is secured by way of hypothecation against the respective vehicles
BMW Financial Services	5.62	NA	. 9.70%	9.70%	Repayable in 48 monthly installments. The same was repaid during the year ended 31 March 2023.	It is secured by way of hypothecation against the respective vehicles. During the year ended 31 March 2023, the loan was repai and security was released.
CASPIA Hotels Private Limited [CASI	PIA]		•		·	
HDFC Bank	. 0.80	NA	NA	10.00%	Repayable in 36 monthly installments	It is secured by way of hypothecation against the respective vehicles

The Group did not have any continuing defaults in the repayment of loans and interest. There have been no material loan covenant defaults and there has been no intimation from the banks/ financial institutions for recalling any loan facility. The Group has sought and received waiver letters from all its lenders as at and for the year ended 31 March 2023.

The Group has availed moratorium on principal and interest payments with reference to RBI circular DOR.No.BP.BC.47/21.04.048/2019-20 dated 27 March 2020 and DOR.No.BP.BC.71/21.04.048/2019-20 dated 23 May 2020 for the period 1 March 2020 to 31 August 2020. Accordingly, principal repayments falling due during the period 1 March 2020 to 31 August 2020 have been shifted across the board, wherever applicable, resulting in increasing the loan tenure by 6 months. Further, interest has been capitalised in the loan value on certain borrowings and it will be payable in proportion to ratio of the original principal repayments or will be paid along with the last installment of loan basis correspondence from the respective bank/financial institution.

For information about the Group's exposure to interest rate and liquidity risks refer note 45.

39 Employee benefit expense

a. Defined Contribution plans

The Group makes contributions, determined as a specified percentage of employee salaries, in respect of qualifying employees towards Provident Fund, Labour Welfare Fund and Employees' State Insurance, which are defined contribution plans. The Group has no obligations other than to make the specified contributions. The contributions are charged to profit or loss as they accrue. The amount recognised as an expense towards contribution to Provident Fund, Labour Welfare Fund and Employees' State Insurance for the year aggregated to 31 March 2023: INR 62.46; 31 March 2022: INR 46.99; 31 March 2021: INR 42.59.

b. Compensated absences

The Principal assumptions used in determining the compensated absences benefit obligation are as given below:

Particulars	As at	As at	As at
	31 March 2023	31 March 2022	31 March 2021
Discounting rate	7.04% - 7.06%	4.45% - 4.97%	3.99% - 4.53%
Salary growth rate	5.50% - 6.50%	5.50% - 8.00%	5.50% - 8.00%

c. Defined Benefit Plan

Gratuity

The Group has a defined benefit gratuity plan. Every employee who has completed five years or more of service gets a gratuity on departure at 15 days salary (last drawn salary) for each completed year of service. The following tables summarize the components of net benefit expense recognized in profit or loss, the funded status and amounts recognized in the balance sheet for the gratuity plans.

a) Expense recognised in Statement of Profit and Loss

Particulars	For the year ended 31 March 2023	For the year ended 31 March 2022	For the year ended 31 March 2021
Current service cost	4.89	5.20	6.00
Interest cost	2.04	1.74	1.56
Total expenses recognised in profit or loss	6.93	6.94	7.56

b) Remeasurements recognized directly in other comprehensive income

Particulars	For the year ended 31 March 2023	For the year ended 31 March 2022	For the year ended 31 March 2021
Net actuarial (gain)/loss recognized in the year			
- changes in demographic assumptions	(7.33)	(10.10)	(10.58)
- changes in financial assumptions	(8.28)	(1.62)	2.13
- changes in experience adjustments	19.32	12.70	9.11
Amount to be recognized in other comprehensive income	3.71	0.98	0.66

c) Change in present value of benefit obligation

Particulars	For the year ended 31 March 2023	For the year ended 31 March 2022	For the year ended 31 March 2021
Present value of obligation as at the beginning of the year	37.07	37.28	31.05
Current service cost	4.89	5.20	6.00
Interest cost	2.04	1.74	1.56
Actuarial (gain)/loss	3.71	0.98	0.66
Remeasurement of direct benefit liability/ asset (net of tax)	-	(0.14)	0.06
Divestment adjustment	(1.21)	-	-
Benefits paid	(10.14)	(7.99)	(2.05)
Present value of obligation as at the end of the year	36.36	37.07	37.28

(All amounts in Rupees millions, unless otherwise stated)

d) Amounts to be recognized in Balance sheet

Particulars	As at 31 March 2023	As at 31 March 2022	As at 31 March 2021
Present value of the defined benefit obligation as at the end of the year	36.36	37.07	37.28
Fair value of plan assets as at the end of the year Net liability recognized in the Balance Sheet	36.36	37.07	37.28
Current	9.29	9.90	9.63
Non-Current	27.07	27.17	27.65

e) The Principal assumptions used in determining the gratuity benefit obligation are as given below

Particulars	As at 31 March 2023	As at 31 March 2022	As at 31 March 2021
	%	%	%
Discounting rate p.a.(i)	7.04% - 7.06%	4.45% - 4.97%	3.99% - 4.53%
Salary growth rate p.a. (ii)	5.50% - 6.50%	5.50% - 8.00%	5.50% - 8.00%

(i) The discount rate is generally based upon the market yields available on Government bonds at the accounting date with a term that matches that of the liabilities.(ii) The salary growth rate takes account of inflation, seniority, promotion and other relevant factors on long term basis.

Demographic Assumptions	As at 31 March 2023	As at 31 March 2022	As at 31 March 2021
Retirement Age (years)	58	58	58
Mortality Table	IALM (2012-2014) ultimate table	IALM (2012-2014) ultimate table	IALM (2012-2014) ultimate table
	%	%	%
Withdrawal Rate (For Ascent Hotels Private Limited)	52	52	52
Withdrawal Rate (For all companies other than Ascent Hotels Private Limited)			
Ages	%	%	%
Up to 30 Years	18-83	21-84	21-68
From 31 to 44 years	18-83	21-84	49-68
Above 44 years	18-83	21-84	50-68

f) The Group's best estimate of expense for the next year - 31 March 2023: INR 7.20; 31 March 2022: INR 6.90; 31 March 2021: INR 8.00.

(All amounts in Rupees millions, unless otherwise stated)

g) Sensitivity analysis

Reasonably possible changes at the reporting date to one of the relevant actuarial assumptions, holding other assumptions constant, would have affected the defined benefit obligation by the amounts shown below.

	31 Marcl	h 2023	31 Marc	h 2022	31 March 2021	
	Increase*	Decrease *	Increase*	Decrease *	Increase*	Decrease *
Discount rate (0.5% movement)	(0.56)	0.57	(0.60)	0.60	(0.57)	0.59
Salary growth rate (0.5% movement)	0.58	(0.58)	0.60	(0.60)	0.58	(0.56)

Although the analysis does not take account of the full distribution of cash flows expected under the plan, it does provide an approximation of the sensitivity of the assumptions shown.

* Positive amount represents increase in provision

* Negative amount represents decrease in provision

Sensitivity changes due to withdrawal and mortality are not material and hence not disclosed.

There was no change in the method and assumptions used in preparing the senstivity analysis from prior years.

h) Maturity profile of defined benefit obligation

Year	As at 31 March 2023	As at 31 March 2022	As at 31 March 2021
0-1 year	9.29	9.90	9.63
1-2 year	8.05	9.03	8.78
2-3 year	4.51	5.06	5.13
3-4 year	3.03	3.20	3.22
4-5 year	2.69	2.18	2.18
5-6 year	1.59	1.90	1.50
More than 6 year	7.20	5.80	6.84
	36.36	37.07	37.28

(All amounts in Rupees millions except for share details and unless otherwise stated)

40 Related party disclosures

I Disclosures post elimination of intra-group transactions

(a) Related party and nature of related party relationship:

Description of relationship

Entities having significant influence

Key managerial personnel (KMP)

Name of the Party

Blue Chandra Pte Limited GTI Capital Alpha Private Limited Goldman Sachs Investments Holding (Asia) Limited.

Ashish Jakhanwala (Managing director and CEO) Rajat Mehra (Chief Financial Officer) Archana Capoor (Independent Director) Manav Thadani (Director) Krishan Dhawan (Independent Director) Aditya Jain (Independent Director) Michael David Holland (Independent Director)

Arti Jakhanwala (Spouse of Ashish Jakhanwala)

Thadani Ventures LLP

Relative of Key Managerial Personnel (KMP)

Enterprises in which KMP have control or exercise significant influence (Manav Thadani)

(b) Related party transactions during the year:

Particulars	Entities ha	Entities having significant influence			nnagerial Personnel (KMP), Relatives of K! erprises in which KMP have control or exer significant influence		
	31 March 2023	31 March 2022	31 March 2021	31 March 2023	31 March 2022	31 March 2021	
Interest income on unsecured loan	-	-	-	3.03	3.03	3.03	
Ashish Jakhanwala	-	-	-	3.03	3.03	3.03	
Interest expense on Optionally convertible debentures (unsecured)	-	-	-	32.91	8.23	-	
Arti Jakhanwala	-	-	-	7.51	1.73	-	
Thadani Ventures LLP	-	-	-	25.40	6.50	-	
Issue of Equity share capital (including share premium)	-	-	-	77.70	-	-	
Arti Jakhanwala	-	-	-	18.85	-	-	
Thadani Ventures LLP	-	-	-	58.85	-	-	
Reimbursement of expenses to	-	5.64	-	-	-	-	
Blue Chandra Pte Limited	-	5.64	-	-	-	-	
Issue of Optionally Convertible Debentures (unsecured)	-	-	-	-	38.50	-	
Arti Jakhanwala	-	-	-	-	10.00	-	
Thadani Ventures LLP	-	-	-	-	28.50	-	

(All amounts in Rupees millions except for share details and unless otherwise stated)

Particulars	Entities ha	ving significant inf	luence	Enterprises in whi	Personnel (KMP), Relatives of KM which KMP have control or exerci significant influence	
	31 March 2023	31 March 2022	31 March 2021	31 March 2023	31 March 2022	31 March 2021
Director's sitting fees				0.60		-
Archana Capoor	-	_	-	0.10	-	-
Manav Thadani	-	-	-	0.10	-	-
Krishan Dhawan	-	-	-	0.20	-	-
Aditya Jain	-	-	-	0.10	-	-
Michael David Holland	-	-	-	0.10	-	-
Key management personnel compensation	-	-	-	76.84	70.45	55.93
Ashish Jakhanwala:						
Short-term employee benefits	-	-	-	45.99	50.60	38.87
Post-employment benefits - provident fund	-	-	-	0.21	0.57	0.36
Post-employment benefits - gratuity	-	-	-	1.38	0.72	0.64
Other long term employee benefits - Compensated absences	-	-	-	4.20	-	0.51
Rajat Mehra:						
Short-Term employee benefits	-	-	-	21.05	17.72	14.84
Post-employment benefits - provident fund	-	-	-	0.68	0.62	0.18
Post-employment benefits - gratuity	-	-	-	1.01	0.22	0.29
Other long term employee benefits - Compensated absences	-	-	-	2.32	-	0.24

In addition to the above transactions:

During the year ended 31 March 2021, the Holding Company issued 25% Non convertible debentures (NCDs) to GTI Capital Epsilon Private Limited and Mercer Investments (Singapore) Pte Limited are related parties of the equity shareholders of the Holding company i.e. GTI Capital Alpha Private limited and Goldman Sachs Investments Holding (Asia) Limited respectively. The interest expense on these NCDs issued to GTI Capital Epsilon Private Limited amounts to 31 March 2023: INR 34.27, 31 March 2022: INR 55.26 and 31 March 2021: INR 1.64 and carrying value of these NCDs amounts to 31 March 2021: INR 151.52 respectively. The interest expense on these NCDs issued to Mercer Investments (Singapore) Pte Limited amounts to 31 March 2022: INR 24.13, 31 March 2022: INR 202.63 and 31 March 2021: INR 151.52 respectively. The interest expense on these NCDs issued to Mercer Investments (Singapore) Pte Limited amounts to 31 March 2022: INR 264.92 and 31 March 2021: INR 7.89 and carrying value of these NCDs amounts to 31 March 2023: INR 951.89 and 31 March 2021: INR 726.71 respectively.

Refer note 38 for change in terms of NCDs issued to GTI Capital Epsilon Private Limited.

(All amounts in Rupees millions except for share details and unless otherwise stated)

(c) Related party balances as at year end

Particulars	Entities ha	wing significant inf	luence	Key Managerial Personnel (KMP), Relatives of K Enterprises in which KMP have control or ex significant influence		
	31 March 2023	31 March 2022	31 March 2021	31 March 2023	31 March 2022	31 March 2021
Trade payables		5.64	-	-	-	-
Blue Chandra Pte Limited	-	5.64	-	-	-	-
Optional Convertible Debentures (unsecured)		-	-	-	45.90	_
Arti Jakhanwala	-	-	-	-	11.55	-
Thadani Ventures LLP	-	-	-	-	34.35	-
Financial assets - Loans (Other loans)		-	-	50.35	47.32	44.29
Ashish Jakhanwala	-	-	-	47.85	44.82	41.79
Rajat Mehra	-	-	-	2.50	2.50	2.50
Provision for employee benefits				20.87	11.97	11.66
Ashish Jakhanwala:						
Post-employment benefits - gratuity	-	-	-	7.61	6.24	5.52
Other long term employee benefits - Compensated absences	-	-	-	6.54	2.34	2.73
Rajat Mehra:						
Post-employment benefits - gratuity	-	-	-	3.36	2.35	2.14
Other long term employee benefits - Compensated absences	-	-	-	3.36	1.04	1.28

Outstanding balances at the year-end are unsecured and are settled in cash. For the year ended 31 March 2023, 31 March 2021, the Group has not recorded any impairment of receivables relating to amounts owed by related parties. This assessment is undertaken at each reporting year.

The Holding company [SAMHI Hotels Limited] has provided an undertaking / corporate guarantee (refer note 38) on behalf of SAMHI Hotels (Ahmedabad) Private Limited, CASPIA Hotels Private Limited, Ascent Hotels Private Limited, SAMHI Hotels (Gurgaon) Private Limited, Barque Hotels Private Limited, SAMHI JV Business Hotels Private Limited and Argon Hotels Private Limited in respect of loans obtained from banks/ financial institutions. Also refer note 38 in respect of securities / guarantees provided by subsidiaries on behalf of other group entities for loans obtained from Banks and Financial institutions.

The Holding Company has provided, corporate guarantee to Starwood Hotel and Resorts India Private Limited [Operator of SAMHI Hotels (Ahmedabad) Private Limited] pursuant to the Operating services agreement entered by SAMHI Hotels (Ahmedabad) Private Limited. Also undertaking has been provided by Holding Company to IHG (India) Private Limited and IHG (Asia) Pacific Pte Ltd [Operator of Barque Hotels Private Limited] pursuant to the Operating services agreement entered by Barque Hotels Private Limited.

Following shares held by SAMHI Hotels Limited in subsidiaries have been pledged with banks/financial institutions in respect of loans obtained by subsidiaries.

Subsidiary	As at	As at	As at
	31 March 2023	31 March 2022	31 March 2021
Barque Hotels Private Limited	38,375,079	38,375,079	15,323,514
CASPIA Hotels Private Limited	5,400,000	5,400,000	5,400,000
Ascent Hotels Private Limited	127,801,485	127,801,485	127,801,485
SAMHI JV Business Hotels Private Limited	124,779,999	124,779,999	124,779,999
Argon Hotels Private Limited	7,770,491	2,331,148	2,331,148

- 40 Related party disclosures
- II Disclosures prior to elimination of intra-group transactions
- (a) Related party and nature of related party relationship:

Description of relationship	Name of the Party
Entities having significant influence	Blue Chandra Pte Limited
	GTI Capital Alpha Private Limited
	Goldman Sachs Investment Holding (Asia) Ltd.
Subsidiaries (including step-down subsidiaries)	SAMHI JV Business Hotels Private Limited
	SAMHI Hotels (Gurgaon) Private Limited
	Barque Hotels Private Limited
	SAMHI Hotels (Ahmedabad) Private Limited
	CASPIA Hotels Private Limited
	Ascent Hotels Private Limited
	Argon Hotels Private Limited
	Paulmech Hospitality Private Limited (Step-down subsidiary)
Key managerial personnel (KMP)	Ashish Jakhanwala (Managing Director and CEO)
	Rajat Mehra (Chief Financial Officer)
	Archana Capoor (Independent Director)
	Manav Thadani (Director)
	Krishan Dhawan (Independent Director)
	Aditya Jain (Independent Director)
	Michael David Holland (Independent Director)
Relative of key managerial personnel (KMP)	Arti Jakhanwala (Spouse of Ashish Jakhanwala)
Enterprises in which KMP have control or exercise significant influence (Manav Thadani)	Thadani Ventures LLP

(b) Details of transactions and balances of Holding Company with subsidiaries in accordance with Securities and Exchange Board of India (Issue of Capital and Disclosure Requirements) Regulations, 2018

Reporting Entity	Nature	Transacting entity	Transactions during the year	Outstanding balances	Transactions during	Outstanding balances	Transactions during	Outstanding balances
			ended	as on	the year ended	as on	the year ended	as on
			31 March 2023	31 March 2023	31 March 2022	31 March 2022	31 March 2021	31 March 2021
SAMHI Hotels Limited	Unsecured Loan given to subsidiary	Argon Hotels Private Limited	11.50	-	122.75	-	36.20	-
SAMHI Hotels Limited	Repayment of Unsecured Loan	Argon Hotels Private Limited	134.25	-	-	-	747.08	-
SAMHI Hotels Limited	Repayment of Unsecured Loan received - loan portion	SAMHI JV Business Hotels Private Limited	-	-	6.50	-	56.80	-
SAMHI Hotels Limited	Interest expense	SAMHI JV Business Hotels Private Limited	223.09	-	76.46	-	38.64	-
SAMHI Hotels Limited	Interest expense	SAMHI Hotels (Ahmedabad) Private Limited	0.63	-	2.40	-	-	-
SAMHI Hotels Limited	Interest expense	Arti Jakhanwala	7.51	-	1.73	-	-	-
SAMHI Hotels Limited	Interest expense	Thadani Ventures LLP	25.40	-	6.50	-	-	-
SAMHI Hotels Limited	Interest income on Unsecured Loan	Argon Hotels Private Limited	10.91	-	5.05	-	289.43	-
SAMHI Hotels Limited	Interest income on Unsecured Loan	Ascent Hotels Private Limited	113.42	-	13.31	-	-	-
SAMHI Hotels Limited	Interest income on Unsecured Loan	SAMHI Hotels (Ahmedabad) Private Limited	49.59	-	-	-	-	-
SAMHI Hotels Limited	Interest income on Unsecured Loan	Ashish Jakhanwala	3.03	-	3.03	-	3.03	-
SAMHI Hotels Limited	Unsecured Loan given - directly recognised as deemed investment	SAMHI Hotels (Gurgaon) Private Limited	-	-	-	-	92.10	-
SAMHI Hotels Limited	Unsecured Loan given - directly recognised as deemed investment	CASPIA Hotels Private Limited	-	-	-	-	146.47	-
SAMHI Hotels Limited	Unsecured Loan given - directly recognised as deemed investment	Barque Hotels Private Limited	20.00	-	254.55	-	536.17	-
SAMHI Hotels Limited	Advance paid	Ascent Hotels Private Limited	30.00	-	-	-	-	-
SAMHI Hotels Limited	Advance received back	Ascent Hotels Private Limited	30.00	-	-	-	-	-

SAMHI Hotels Limited CIN U55101DL2010PLC211816

Annexure VII - Notes to the Restated Consolidated Financial Information (Continued)

(All amounts in Rupees millions except for share details and unless otherwise stated)

Reporting Entity	Nature	Transacting entity	Transactions during the year ended 31 March 2023	Outstanding balances as on 31 March 2023	Transactions during the year ended 31 March 2022	Outstanding balances as on 31 March 2022	Transactions during the year ended 31 March 2021	Outstanding balances as on 31 March 2021
SAMHI Hotels Limited	Unsecured Loan given - directly recognised as deemed investment	Ascent Hotels Private Limited	-	-	-	-	142.45	-
SAMHI Hotels Limited	Loss on early repayment of loan to subsidiary company directly recognised as deemed investment	SAMHI JV Business Hotels Private Limited	-	-	4.14	-	37.82	-
SAMHI Hotels Limited	Repayment of unsecured Loan given - directly adjusted through deemed investment	SAMHI Hotels (Ahmedabad) Private Limited	-	-	-	-	20.00	-
SAMHI Hotels Limited	Repayment of unsecured Loan given - directly adjusted through deemed investment	CASPIA Hotels Private Limited	-	-	35.00	-	-	-
SAMHI Hotels Limited	Repayment of unsecured Loan given - directly adjusted through deemed investment	Argon Hotels Private Limited	850.00	-	-	-	-	-
SAMHI Hotels Limited	Purchase of business on slump sale basis	Argon Hotels Private Limited	750.00	-	-	-	-	-
SAMHI Hotels Limited	Reimbursement of Expenses (net)	SAMHI Hotels (Ahmedabad) Private Limited	5.77	-	1.02	-	0.30	-
SAMHI Hotels Limited	Reimbursement of Expenses (net)	Barque Hotels Private Limited	0.92	-	-	-	-	-
SAMHI Hotels Limited	Reimbursement of Expenses (net)	Argon Hotels Private Limited	0.79	-	-	-	2.59	-
SAMHI Hotels Limited	Reimbursement of Expenses (net)	SAMHI Hotels (Gurgaon) Private Limited	0.97	-	-	-	-	-
SAMHI Hotels Limited	Reimbursement of Expenses (net)	SAMHI JV Business Hotels Private Limited	4.94	-	2.99	-	0.91	-
SAMHI Hotels Limited	Reimbursement of Expenses (net)	CASPIA Hotels Private Limited	0.06	-	0.01	-	-	-
SAMHI Hotels Limited	Reimbursement of Expenses (net)	Ascent Hotels Private Limited	-	-	0.06	-	-	-
SAMHI Hotels Limited	Modification in terms of loan given - reclassed to deemed investment	Ascent Hotels Private Limited	-	-	-	-	172.80	-
SAMHI Hotels Limited	Modification in terms of loan given - reclassed to deemed investment	Argon Hotels Private Limited	-	-	2,731.47	-	-	-
SAMHI Hotels Limited	Sale of Services - Recreation and other services (excluding taxes)	SAMHI JV Business Hotels Private Limited	83.73	-	77.47	-	17.05	-
SAMHI Hotels Limited	Sale of Services - Recreation and other services (excluding taxes)	SAMHI Hotels (Gurgaon) Private Limited	9.27	-	11.03	-	11.42	-
SAMHI Hotels Limited	Sale of Services - Recreation and other services (excluding taxes)	Barque Hotels Private Limited	70.91	-	64.09	-	20.80	-
SAMHI Hotels Limited	Sale of Services - Recreation and other services (excluding taxes)	SAMHI Hotels (Ahmedabad) Private Limited	31.58	-	21.47	-	28.62	-
SAMHI Hotels Limited	Sale of Services - Recreation and other services (excluding taxes)	CASPIA Hotels Private Limited	22.26	-	23.98	-	24.13	-

Reporting Entity	Nature	Transacting entity	Transactions during the year ended 31 March 2023	Outstanding balances as on 31 March 2023	Transactions during the year ended 31 March 2022	Outstanding balances as on 31 March 2022	Transactions during the year ended 31 March 2021	Outstanding balances as on 31 March 2021
SAMHI Hotels Limited	Sale of Services - Recreation and other services (excluding taxes)	Ascent Hotels Private Limited	27.88	-	26.00		30.57	51 March 2021
SAMHI Hotels Limited	Sale of Services - Recreation and other services (excluding taxes)	Argon Hotels Private Limited	45.52	-	19.49	-	37.43	
SAMHI Hotels Limited	Optional Convertible Debentures (unsecured)	Arti Jakhanwala		-	10.00	-	-	
SAMHI Hotels Limited	Optional Convertible Debentures (unsecured)	Thadani Ventures LLP	_	-	28.50	-		_
SAMHI Hotels Limited	Short term employee benefits	Ashish Jakhanwala	45.99		50.60	_	38.87	_
SAMHI Hotels Limited	Post-employment benefits - provident fund	Ashish Jakhanwala	0.21		0.57		0.36	
SAMHI Hotels Limited	Post-employment benefits - gratuity	Ashish Jakhanwala	1.38	7.61	0.72	6.24	0.64	5.52
SAMHI Hotels Limited	Other long term employee benefits - Compensated absences	Ashish Jakhanwala	4.20	6.54	(0.40)	2.34	0.51	2.73
SAMHI Hotels Limited	Short term employee benefits	Rajat Mehra	21.05	-	17.72	-	14.84	-
SAMHI Hotels Limited	Post-employment benefits - provident fund	Rajat Mehra	0.68	-	0.62	_	0.18	-
SAMHI Hotels Limited	Post-employment benefits - gratuity	Rajat Mehra	1.01	3.36	0.02	2.35	0.18	2.14
SAMHI Hotels Limited	Other long term employee benefits - Compensated absences	Rajat Mehra	2.32	3.36	(0.22)	1.04	0.29	1.28
SAMHI Hotels Limited	Unsecured Loan received from subsidiary	SAMHI JV Business Hotels Private Limited	-	-	903.54	-		1.20
SAMHI Hotels Limited	Unsecured Loan received from subsidiary	SAMIT JV Busiless Hotels Hivate Limited	172.97	-	132.50	-		-
SAMHI Hotels Limited	Unsecured Loan received nonis subsidiary	Ascent Hotels Private Limited	91.42	-	808.50	-		-
SAMHI Hotels Limited	Unsecured Loan given to subsidiary	SAMHI Hotels (Ahmedabad) Private Limited	412.26	-	808.30	-	-	-
SAMHI Hotels Limited	Advance given to Subsidiary	SAMHI Hotels (Annedabad) Private Limited	412.20	-	850.00	-	-	-
SAMHI Hotels Limited	Advance given to Subsidiary Advance received from Subsidiary	SAMHI JV Business Hotels Private Limited	-	-	848.50	-	-	-
SAMHI Hotels Limited	Derivative Component of Convertible PIK Obligation	SAMHI JV Business Hotels Private Limited	-		863.30	-	-	-
SAMHI Hotels Limited	Derivative Component of Convertible PIK Obligation	Barque Hotels Private Limited	-	-	721.40	-	-	-
SAMHI Hotels Limited	Conversion of Fully compulsorily convertible debentures ("FCCD's)		-		955.76	-	-	-
	into equity shares	Barque Hotels Private Limited	-	-		-	-	-
SAMHI Hotels Limited	Reimbursement of Expenses (net)	Blue Chandra Pte Limited	-	-	5.64	-	-	-
SAMHI Hotels Limited	Gain on fair valuation of Derivative component of convertible-PIK obligation	SAMHI JV Business Hotels Private Limited	57.10	-	-	-	-	-
SAMHI Hotels Limited	Gain on fair valuation of Derivative component of convertible-PIK obligation	Barque Hotels Private Limited	11.34	-	-	-	-	-
SAMHI Hotels Limited	Unsecured loan (including accrued interest)	Argon Hotels Private Limited		-	-	127.67		2,731.47
SAMHI Hotels Limited	Unsecured loan (including accrued interest)	Ascent Hotels Private Limited		1.024.75	-	820.48		2,751.17
SAMHI Hotels Limited	Loan to KMP (including accrued interest)	Ashish Jakhanwala	-	47.85	-	44.82	-	41.79
SAMHI Hotels Limited	Loan to KMP (including accrued interest)	Rajat Mehra	-	2.50	-	2,50	-	2.50
SAMHI Hotels Limited	Investment in Equity Shares	SAMHI JV Business Hotels Private Limited	-	1,617.05	-	1,617.05	-	1.617.05
SAMHI Hotels Limited	Investment in Equity Shares	SAMHI Hotels (Gurgaon) Private Limited		721.32	-	721.32		721.32
SAMHI Hotels Limited	Investment in Equity Shares	CASPIA Hotels Private Limited	-	114.85	-	114.85	-	114.85
SAMHI Hotels Limited	Unsecured Loan repayment to subsidiary	SAMHI Hotels (Ahmedabad) Private Limited	135.23	-	-	-	-	114.05
SAMHI Hotels Limited	Investment in Equity Shares	SAMHI Hotels (Ahmedabad) Private Limited	-	616.00	-	616.00	-	616.00
SAMHI Hotels Limited	Investment in Equity Shares	Barque Hotels Private Limited	-	2,039,89	-	2,039,89	-	1.084.12
SAMHI Hotels Limited	Investment in Equity Shares	Ascent Hotels Private Limited	-	1,196.00	-	1,196.00		1,196.00
SAMHI Hotels Limited	Investment in Equity Shares	Argon Hotels Private Limited		20.00		20.00	-	20.00
SAMHI Hotels Limited	Impairment of investment in equity shares	SAMHI Hotels (Gurgaon) Private Limited	-	298.04		298.04	-	20.00
SAMHI Hotels Limited	Impairment of investment in equity shares	Barque Hotels Private Limited	-	1,241.03		1,241.03		1,241.03
SAMHI Hotels Limited	Impairment of investment in equity shares	SAMHI Hotels (Ahmedabad) Private Limited	-	990.74	-	990.74	-	990.74
SAMHI Hotels Limited	Impairment of investment in equity shares	CASPIA Hotels Private Limited	-	1,249.57	-	1,249.57	-	1,249.57
SAMHI Hotels Limited	Impairment of investment in equity shares	Ascent Hotels Private Limited	-	370.05		370.05	-	370.05
SAMHI Hotels Limited	Impairment of investment in equity shares	Argon Hotels Private Limited	-	20.00		20.00	-	20.00
SAMHI Hotels Limited	Investment of Investment in equity shares Investment in 0.001% Compulsorily Convertible Preference Shares (SAMHI Hotels (Ahmedabad) Private Limited	-	1,260.00	-	1,260.00		1,260.00
	CCPS)		-	1,200.00	-	1,200.00	-	· · · · · ·
SAMHI Hotels Limited	Investment in 10% unsecured fully compulsorily convertible debentures - deemed investment	Barque Hotels Private Limited	-	-	-	-	-	955.76

(All amounts in Rupees millions except for share details and unless otherwise stated)

Reporting Entity	Nature	Transacting entity	Transactions during the year	Outstanding balances	0	Outstanding balances	Transactions during	Outstanding balances
			ended 31 March 2023	as on 31 March 2023	the year ended 31 March 2022	as on 31 March 2022	the year ended 31 March 2021	as on 31 March 2021
SAMHI Hotels Limited	Trade Payables	SAMHI JV Business Hotels Private Limited	51 March 2025	0.52	31 March 2022	0.61	31 March 2021	0.73
SAMHI Hotels Limited	Trade Payables	SAMIT JV Busiless Hotels Hivate Limited	-	1.16		1.53		0.51
SAMHI Hotels Limited	Trade Payables	Blue Chandra Pte Limited	-	-	-	5.64	-	-
SAMHI Hotels Limited	Trade Payables	CASPIA Hotels Private Limited		0.07		0.01		-
SAMHI Hotels Limited	Trade Payables	Barque Hotels Private Limited	-	0.07		0.01		-
SAMHI Hotels Limited	Trade Payables	SAMHI Hotels (Gurgaon) Private Limited	-	0.59	-	-		-
SAMHI Hotels Limited	Trade Payables	Ascent Hotels Private Limited	-	0.56	-	- 0.06		-
SAMHI Hotels Limited	Trade Payables	Argon Hotels Private Limited	-	0.04	-			-
SAMHI Hotels Limited		0				- 97.02		- 19.95
SAMHI Hotels Limited	Trade Receivables	SAMHI JV Business Hotels Private Limited SAMHI Hotels (Gurgaon) Private Limited	-	95.34	-		-	19.95
SAMHI Hotels Limited	Trade Receivables	Bargue Hotels Private Limited	-	- 49.10	-	- 65.90	-	1.80
	Trade Receivables	1	-	.,	-		-	
SAMHI Hotels Limited	Trade Receivables	Ascent Hotels Private Limited	-	29.45	-	-	-	5.77
SAMHI Hotels Limited	Trade Receivables	CASPIA Hotels Private Limited	-	-	-	-	-	0.23
SAMHI Hotels Limited	Trade Receivables	SAMHI Hotels (Ahmedabad) Private Limited	-	30.33	-	-	-	18.93
SAMHI Hotels Limited	Trade Receivables	Argon Hotels Private Limited	-	19.77	-	22.16	-	-
SAMHI Hotels Limited	Deemed Investment - Unsecured Loan	SAMHI Hotels (Ahmedabad) Private Limited	-	555.49	-	555.49	-	555.49
SAMHI Hotels Limited	Deemed Investment - Unsecured Loan	SAMHI Hotels (Gurgaon) Private Limited	-	359.54	-	359.54	-	359.54
SAMHI Hotels Limited	Deemed Investment - Unsecured Loan	CASPIA Hotels Private Limited	-	2,632.42	-	2,632.42	-	2,667.42
SAMHI Hotels Limited	Deemed Investment - Unsecured Loan	Barque Hotels Private Limited	-	2,471.03	-	2,451.03	-	2,196.48
SAMHI Hotels Limited	Deemed Investment - Unsecured Loan	SAMHI JV Business Hotels Private Limited	-	41.96	-	41.96	-	37.82
SAMHI Hotels Limited	Deemed Investment - Unsecured Loan	Ascent Hotels Private Limited	-	315.25	-	315.25	-	315.25
SAMHI Hotels Limited	Deemed Investment - Unsecured Loan	Argon Hotels Private Limited	-	1,881.47	-	2,731.47	-	-
SAMHI Hotels Limited	Unsecured Loan received - loan portion	SAMHI JV Business Hotels Private Limited	-	1,460.09	-	1,317.89	-	345.21
SAMHI Hotels Limited	Deemed Investment - Overdraft facilities at concessional rate	SAMHI Hotels (Ahmedabad) Private Limited	-	4.90	-	4.90	-	4.90
SAMHI Hotels Limited	Deemed Investment - Overdraft facilities at concessional rate	Barque Hotels Private Limited	-	18.69	-	18.69	-	18.69
SAMHI Hotels Limited	Current Financial assets - Others - Other receivables	CASPIA Hotels Private Limited	-	-	-	-	-	0.33
SAMHI Hotels Limited	Current Financial assets - Others - Other receivables	Argon Hotels Private Limited	-	-	-	-	-	2.15
SAMHI Hotels Limited	Current Financial assets - Others - Other receivables	SAMHI Hotels (Ahmedabad) Private Limited	-	-	-	-	-	0.82
SAMHI Hotels Limited	Current liabilities - Others	CASPIA Hotels Private Limited	-	14.43	-	20.49	-	-
SAMHI Hotels Limited	Current liabilities - Others	SAMHI Hotels (Ahmedabad) Private Limited	-	-	-	31.77	-	-
SAMHI Hotels Limited	Current liabilities - Others	Ascent Hotels Private Limited	-	-	-	3.20	-	-
SAMHI Hotels Limited	Current liabilities - Others	SAMHI Hotels (Gurgaon) Private Limited	-	5.13	-	0.01	-	-
SAMHI Hotels Limited	Director's sitting fees	Archana Capoor	0.10	-	-	-	-	-
SAMHI Hotels Limited	Director's sitting fees	Manav Thadani	0.10	-	-	-	-	-
SAMHI Hotels Limited	Director's sitting fees	Krishan Dhawan	0.20	-	-	-	-	-
SAMHI Hotels Limited	Director's sitting fees	Aditya Jain	0.10	-	-	-	-	-
SAMHI Hotels Limited	Director's sitting fees	Michael David Holland	0.10	-	-	-	-	-
SAMHI Hotels Limited	Optional Convertible Debentures (unsecured including accrued interest)	Arti Jakhanwala	-	-	-	11.55	-	-
SAMHI Hotels Limited	Optional Convertible Debentures (unsecured including accrued interest)	Thadani Ventures LLP	-	-	-	34.35	-	-
SAMHI Hotels Limited	Issue of Equity Share Capital (including share premium)	Arti Jakhanwala	18.85	-	-	-	-	-
SAMHI Hotels Limited	Issue of Equity Share Capital (including share premium)	Thadani Ventures LLP	58.85	-	-	-	-	-
SAMHI Hotels Limited	Unsecured loan given (including accrued interest)	SAMHI Hotels (Ahmedabad) Private Limited	-	288.63	-	-	-	-
SAMHI Hotels Limited	Unsecured loan received (including accrued interest)	SAMHI Hotels (Ahmedabad) Private Limited				134.66		
SAMHI Hotels Limited	Deemed Investment - Derivative Component of Convertible PIK	SAMII I Hotels (Annedabad) Fivate Limited	-	806.20	-	863.30	-	-
	Obligation				-		-	-
SAMHI Hotels Limited	Deemed Investment - Derivative Component of Convertible PIK Obligation	Barque Hotels Private Limited	-	710.06	-	721.40	-	-

In addition to the above transactions:

- refer note 38 in respect of securities/ guarantees provided by subsidiaries on behalf of other group entities for loan obtained from Banks and Financial institutions.

- refer note 38 for undertakings/ corporate guarantee provided by the Holding Company on behalf of subsidiaries for loan from Banks and Financial institutions.

(c) Related party transactions and balances entered by subsidiaries during the year:

Reporting Entity	Nature	Transacting entity	Transactions during the year ended 31 March 2023	Outstanding balances as on 31 March 2023	Transactions during the year ended 31 March 2022	Outstanding balances as on 31 March 2022	Transactions during the year ended 31 March 2021	Outstanding balances as on 31 March 2021
SAMHI Hotels (Ahmedabad) Private Limited	Reimbursement of expenses (net)	CASPIA Hotels Private Limited	4.53	-	1.91	-	2.44	-
SAMHI Hotels (Ahmedabad) Private Limited	Reimbursement of expenses (net)	Argon Hotels Private Limited	6.49	-	0.40		0.69	-
SAMHI Hotels (Ahmedabad) Private Limited	Reimbursement of expenses (net)	SAMHI JV Business Holes Private Limited	2.11	-	4.59		0.32	-
SAMHI Hotels (Ahmedabad) Private Limited	Reimbursement of expenses (net)	SAMHI Hotels Limited	5.77	-	1.02		0.30	
SAMHI Hotels (Ahmedabad) Private Limited	Reimbursement of expenses (net)	SAMHI Hotels (Gurgaon) Private Limited	0.15	-	-	-	-	
SAMHI Hotels (Ahmedabad) Private Limited	Cost allocation from holding company	SAMHI Hotels Limited	31.58	-	21.47		28.62	-
SAMHI Hotels (Ahmedabad) Private Limited	Equity component of interest free loans (net of tax)	SAMHI Hotels Limited	-	392.69	-	392.69	-	392.69
SAMHI Hotels (Ahmedabad) Private Limited	Equity component of 0.001% Compulsorily Convertible Preference Shares (CCPS) (including security premium)	SAMHI Hotels Limited	-	1,260.00	-	1,260.00	-	1,260.00
SAMHI Hotels (Ahmedabad) Private Limited	Equity component of concessional Overdraft facility	SAMHI Hotels Limited	-	4.90	-	4.90	-	4.90
SAMHI Hotels (Ahmedabad) Private Limited	Unsecured loan taken	SAMHI Hotels Limited	412.26	-	-	-	-	
SAMHI Hotels (Ahmedabad) Private Limited	Unsecured loan taken (including interest accrued)	SAMHI Hotels Limited	-	288.63	-	-	-	-
SAMHI Hotels (Ahmedabad) Private Limited	Trade Payables	SAMHI Hotels Limited	-	-				18.93
SAMHI Hotels (Ahmedabad) Private Limited	Trade Payables	CASPIA Hotels Private Limited	-	0.18	-	-	-	0.74
SAMHI Hotels (Ahmedabad) Private Limited	Trade Payables	Argon Hotels Private Limited	-	- 0.15		-	-	0.19
SAMHI Hotels (Ahmedabad) Private Limited	Trade Payables Trade Payables	SAMHI Hotels (Gurgaon) Private Limited SAMHI JV Business Hotels Private Limited	-	0.15	-	- 0.47	-	- 0.39
SAMHI Hotels (Ahmedabad) Private Limited SAMHI Hotels (Ahmedabad) Private Limited	Trade Payables	SAMHI JV Business noters Private Limited	-	30.33	-	- 0.4/		0.39
SAMHI Hotels (Ahmedabad) Private Limited	Pavable to related Parties (other current financial liabilities)	SAMHI Hotels Limited	-	30.33	-			0.82
SAMHI Hotels (Annedabad) Private Limited	Trade receivables	CASPIA Hotels Private Limited		0.14		1.12		4.34
SAMHI Hotels (Annedabad) Private Limited	Trade receivables	SAMHI Hotels Limited		1.16		1.12		0.51
SAMHI Hotels (Ahmedabad) Private Limited	Trade receivables	Argon Hotels Private Limited	-	0.03	-	1.55		1.99
SAMHI Hotels (Ahmedabad) Private Limited	Trade receivables	SAMHI JV Business Hotels Private Limited		0.03		-		0.31
SAMHI Hotels (Ahmedabad) Private Limited	Trade receivables	Barque Hotels Private Limited	-		-	-	-	0.03
SAMHI Hotels (Ahmedabad) Private Limited	Unsecured Loan repayment received	SAMHI Hotels Limited	135.23			-	20.00	-
SAMHI Hotels (Ahmedabad) Private Limited	Unsecured Loan given	SAMHI Hotels Limited	172.97		132.50		-	-
SAMHI Hotels (Ahmedabad) Private Limited	Unsecured Loan given	SAMHI Hotels Limited	-	-	-	134.66	-	-
SAMHI Hotels (Ahmedabad) Private Limited	Interest expense on Unsecured loan	SAMHI Hotels Limited	49.59	-		-	-	-
SAMHI Hotels (Ahmedabad) Private Limited	Interest income on Unsecured loan	SAMHI Hotels Limited	0.63	-	2.40	-	-	-
SAMHI Hotels (Ahmedabad) Private Limited	Other Current Assets	SAMHI Hotels Limited	-	-	-	31.77	-	-
Argon Hotels Private Limited	Loan received during the year	SAMHI Hotels Limited	11.50	-	122.75	-	36.20	-
Argon Hotels Private Limited	Loan repaid during the year	SAMHI Hotels Limited	134.25	-	-	-	747.08	-
Argon Hotels Private Limited	Interest expense on Unsecured loan	SAMHI Hotels Limited	10.91	-	5.05		289.43	-
Argon Hotels Private Limited	Cost allocation from holding company	SAMHI Hotels Limited	45.52	-	19.49		37.43	-
Argon Hotels Private Limited	Reimbursement of expenses (net)	SAMHI Hotels Limited	0.79	-	-	-	2.59	
Argon Hotels Private Limited	Unsecured loan from holding company (including accrued interest)	SAMHI Hotels Limited	-	-	-	127.67	-	2,731.47
Argon Hotels Private Limited	Repayment of unsecured Loan - directly adjusted through equity	SAMHI Hotels Limited	850.00	-	-	-	-	-
Argon Hotels Private Limited	Sale of business on slump sale basis	SAMHI Hotels Limited	750.00	-			-	
Argon Hotels Private Limited	Equity Component of interest free loans from holding company	SAMHI Hotels Limited	-	1,881.47	-	2,731.47	-	
Argon Hotels Private Limited	Trade payables	SAMHI Hotels Limited	-	19.77	-	22.16	-	-
Argon Hotels Private Limited	Trade payables	Ascent Hotels Private Limited	-	-	-	0.02	-	
Argon Hotels Private Limited	Trade payables	CASPIA Hotels Private Limited	-	-	-	0.43	-	- 1.55
Argon Hotels Private Limited	Trade payables	SAMHI JV Business Hotels Private Limited SAMHI Hotels (Ahmedabad) Private Limited	-	0.10	-	3.68	-	1.55
Argon Hotels Private Limited	Trade payables Other payables	SAMHI Hotels (Anmedabad) Private Limited SAMHI Hotels Limited		0.03		1.55	-	2.15
Argon Hotels Private Limited Argon Hotels Private Limited	Sale of services - Recreation and Other Services	SAMHI Hotels Limited SAMHI Hotels (Ahmedabad) Private Limited			-	-	0.32	2.15
Argon Hotels Private Limited	Sale of services - Recreation and Other Services	SAMHI Hotels (Annedabad) Private Limited		-	-		1.16	
Argon Hotels Private Limited	Modification of financial liabilities made during the year	SAMHI JV Business Hotels Private Limited			2.731.47	-	-	
Argon Hotels Private Limited	Reimbursement of expenses (net)	SAMHI IN Business Hotels Private Limited	9.82		2,/31.4/		-	-
Argon Hotels Private Limited	Reimbursement of expenses (net)	Ascent Hotels Private Limited	,	-	0.02			
Argon Hotels Private Limited	Reimbursement of expenses (net)	CASPIA Hotels Private Limited	0.02		0.63			
Argon Hotels Private Limited	Reimbursement of expenses (net)	SAMHI Hotels (Ahmedabad) Private Limited	6.49	-	0.40		0.69	
Argon Hotels Private Limited	Trade receivables	SAMHI Hotels (Ahmedabad) Private Limited	0.47				-	0.19
Argon Hotels Private Limited	Trade receivables	SAMHI Hotels Limited	-	0.04	-	-		-
Argon Hotels Private Limited	Trade receivables	SAMHI IV Business Hotels Private Limited	1 .	-	-	-	-	0.04
Ascent Hotels Private Limited	Loans taken	SAMHI Hotels Limited	-		-	-	142.45	-
Ascent Hotels Private Limited	Loans taken - Modification of financial liability made during the year	SAMHI Hotels Limited	-		-	-	315.25	-
Ascent Hotels Private Limited	Reimbursement of expenses (net)	Argon Hotels Private Limited	-	-	0.02		-	
Ascent Hotels Private Limited	Reimbursement of expenses (net)	SAMHI Hotels Limited	-	-	0.06		-	
Ascent Hotels Private Limited	Reimbursement of expenses (net)	SAMHI Hotels (Gurgaon) Private Limited	1.05	-	0.62		-	
Ascent Hotels Private Limited	Cost allocation from holding company	SAMHI Hotels Limited	27.88	-	26.00	-	30.57	-
Ascent Hotels Private Limited	Advance received	SAMHI Hotels Limited	30.00	-	-	-	-	-
Ascent Hotels Private Limited	Advance repaid	SAMHI Hotels Limited	30.00			-		-
Ascent Hotels Private Limited	Interest expense on Unsecured loan	SAMHI Hotels Limited	113.42	-	13.31	-	-	-
Ascent Hotels Private Limited	Loan from holding company (unsecured) including interest	SAMHI Hotels Limited	91.42	-	820.48		-	-
Ascent Hotels Private Limited	Unsecured loan from holding company	SAMHI Hotels Limited	-	1,024.75		820.48	-	

Reporting Entity	Nature	Transacting entity	Transactions during the year ended 31 March 2023	Outstanding balances as on 31 March 2023	Transactions during the year ended 31 March 2022	Outstanding balances as on 31 March 2022	Transactions during the year ended 31 March 2021	Outstanding balances as on 31 March 2021
Ascent Hotels Private Limited	Trade receivables	Argon Hotels Private Limited	-	-	-	0.02	-	-
Ascent Hotels Private Limited	Trade receivables	Barque Hotels Private Limited	-	-	-	0.05	-	-
Ascent Hotels Private Limited	Trade receivables	SAMHI Hotels (Gurgaon) Private Limited	-	0.88	-	0.62	-	-
Ascent Hotels Private Limited	Trade receivables	SAMHI Hotels Limited	-	-	-	0.06	-	-
Ascent Hotels Private Limited	Other receivables	SAMHI Hotels Limited	-	-	-	3.20	-	-
Ascent Hotels Private Limited	Trade payables	SAMHI Hotels Limited	-	29.45	-	-	-	5.77
Ascent Hotels Private Limited	Equity component of interest free loans from holding company	SAMHI Hotels Limited	-	315.25	-	315.25	-	315.25
SAMHI Hotels (Gurgaon) Private Limited	Cost allocation from holding company	SAMHI Hotels Limited	9.27	-	11.03	-	11.42	-
SAMHI Hotels (Gurgaon) Private Limited	Loan received - Equity Component	SAMHI Hotels Limited	-	-	-	-	92.10	-
SAMHI Hotels (Gurgaon) Private Limited	Reimbursement of expenses (net)	SAMHI Hotels Limited	0.97	-	-	-	-	-
SAMHI Hotels (Gurgaon) Private Limited	Reimbursement of expenses (net)	SAMHI Hotels (Ahmedabad) Private Limited	0.15	-	-	-	-	-
SAMHI Hotels (Gurgaon) Private Limited	Reimbursement of expenses (net)	CASPIA Hotels Private Limited	0.01	-	-	-	-	-
SAMHI Hotels (Gurgaon) Private Limited	Reimbursement of expenses (net)	Ascent Hotels Private Limited	1.05	-	0.62	-	-	-
SAMHI Hotels (Gurgaon) Private Limited	Trade receivables	SAMHI Hotels Limited	-	0.56	-	-		-
SAMHI Hotels (Gurgaon) Private Limited	Trade receivables	SAMHI Hotels (Ahmedabad) Private Limited	-	0.15	-	-	-	-
SAMHI Hotels (Gurgaon) Private Limited	Trade receivables	CASPIA Hotels Private Limited	-	0.01	-		-	-
SAMHI Hotels (Gurgaon) Private Limited	Trade payables	SAMHI Hotels Limited		_				1.86
SAMHI Hotels (Gurgaon) Private Limited	Trade payables	Ascent Hotels Private Limited	-	0.88	-	0.62		1.00
SAMHI Hotels (Gurgaon) Private Limited	Equity component of interest free loans from holding company (net of tax)	SAMHI Hotels Limited		345.11		345.11		345.11
SAMHI Hotels (Gurgaon) Private Limited	Other current assets	SAMHI Hotels Limited		5.13		0.01		010111
SAMHI Hotels (Gurgaon) Hivate Emitted	Cost allocation from holding company	SAMHI Hotels Limited	83.73	5.15	77.47	-	17.05	
SAMHI JV Business Hotels Private Limited	Interest income on Unsecured loan	SAMHI Hotels Limited	223.09		76.46	-	38.64	
SAMHI JV Business Hotels Private Limited	Repayments of Loan to holding company(including accrued interest)	SAMHI Hotels Limited	-	-	6.50	-	56.80	
SAMHI JV Business Hotels Private Limited	Gain on early repayment of loan by holding company	SAMII Hotels Limited			4.14	-	37.82	
SAMHI JV Business Hotels Private Limited	Loan to holding company at amortised cost	SAMHI Hotels Limited			903.54	-	57.62	
SAMHI JV Business Hotels Private Limited	Advance received	SAMHI Hotels Limited			850.00	-		
SAMHI JV Business Hotels Private Limited	Advance received	SAMHI Hotels Limited			848.50	-		-
SAMILI JV Business Hotels Private Limited	Reimbursement of expenses (net)	SAMII Hotels Limited	4 94		2.99		0.91	
SAMIII JV Business Hotels Private Limited	Reimbursement of expenses (net)	CASPIA Hotels Private Limited	4.54		4.23		0.46	
SAMHI JV Business Hotels Private Limited	Reimbursement of expenses (net)	SAMHI Hotels (Ahmedabad) Private Limited	2.11		4.23	-	0.48	-
SAMHI JV Business Hotels Private Limited	Reimbursement of expenses (net)	Argon Hotels Private Limited	9.82		4.66	-	1.16	
SAMHI JV Business Hotels Private Limited	Initial recognition of equity component of Convertible PIK obligation	SAMHI Hotels Limited	9.62		4.00	-	-	-
SAMHI JV Business Hotels Private Limited	Net gain on fair valuation of equity component of Convertible PIK obligation	SAMHI Hotels Limited	57.10		14.40			-
SAMHI JV Business Hotels Private Limited	Trade pavables	SAMHI Hotels Limited	57.10	95.36	14.40	97.02	-	19.95
SAMHI JV Business Hotels Private Limited	Trade payables	CASPIA Hotels Private Limited		95.50		97.02		0.05
SAMHI JV Business Hotels Private Limited	Trade payables	Argon Hotels Private Limited	-	-				0.03
SAMHI JV Business Hotels Private Limited	Trade payables	SAMHI Hotels (Ahmedabad) Private Limited		-	-			0.04
SAMHI JV Business Hotels Private Limited SAMHI JV Business Hotels Private Limited	Loan to holding company	SAMHI Hotels (Anmedabad) Private Limited	-	1.460.09		1.317.88		345.21
SAMHI JV Business Hotels Private Limited SAMHI JV Business Hotels Private Limited	Concessional Interest component of loan to holding company	SAMHI Hotels Limited SAMHI Hotels Limited	-	610.54		610.54	-	545.21 610.54
SAMHI JV Business Hotels Private Limited	Trade receivables	SAMHI Hotels Limited		0.52		0.61		0.73
SAMHI JV Business Hotels Private Limited	Trade receivables	Argon Hotels Private Limited	-	0.52		3.68		0.73
SAMHI JV Business Hotels Private Limited		SAMHI Hotels (Ahmedabad) Private Limited		0.10	-	0.47		0.39
SAMHI JV Business Hotels Private Limited	Trade receivables	CASPIA Hotels (Anmedabad) Private Limited	-	0.55	-	0.47		0.39
	Trade receivables		-	0.00	-			
SAMHI JV Business Hotels Private Limited	Current financial assets Others	CASPIA Hotels Private Limited	-	- 32.44	-	- 32.44	-	0.53
SAMHI JV Business Hotels Private Limited	Capital Reserve	SAMHI Hotels Limited	-		-			28.30
SAMHI JV Business Hotels Private Limited	Equity component of Convertible PIK obligation	SAMHI Hotels Limited	-	806.20	-	863.30	-	
Paulmech Hospitality Private Limited	Unsecured loan taken	Barque Hotels Private Limited	6.80	-	5.10	-	8.60	
Paulmech Hospitality Private Limited	Interest expense on Unsecured loan	Barque Hotels Private Limited	26.73	-	23.28	-	20.15	-
Paulmech Hospitality Private Limited	Legal and professional fees	Barque Hotels Private Limited	-	-	-	-	0.29	-
Paulmech Hospitality Private Limited	Non current borrowings	Barque Hotels Private Limited	-	253.92	-	220.66	-	192.28
Paulmech Hospitality Private Limited	Trade payables	Barque Hotels Private Limited	-	-	-	-	-	0.02

SAMHI Hotels Limited CIN U55101DL2010PLC211816 Annexure VII - Notes to the Restated Consolidated Financial Information (Continued) (III) encouring the Description of the Information of the Information (Continued)

(All amounts in Rupees millions except for share details and unless otherwise stated)	(All amounts in Rup	pees millions excep	t for share details	and unless oth	erwise stated)
---	---------------------	---------------------	---------------------	----------------	----------------

Reporting Entity	Nature	Transacting entity	Transactions during the year ended 31 March 2023	Outstanding balances as on 31 March 2023	Transactions during the year ended 31 March 2022	Outstanding balances as on 31 March 2022	Transactions during the year ended 31 March 2021	Outstanding balances as on 31 March 2021
CASPIA Hotels Private Limited	Movement of Loan from holding company Received (Directly recognised in Other Equity)	SAMHI Hotels Limited	-	-	35.00	-	146.47	-
CASPIA Hotels Private Limited	Reimbursement of expenses (net)	SAMHI Hotels (Ahmedabad) Private Limited	4.53					
CASPIA Hotels Private Limited	Reimbursement of expenses (net)	SAMHI Hotels (Ahmedabad) Private Limited			1.91	-	2.44	
CASPIA Hotels Private Limited	Reimbursement of expenses (net)	Argon Hotels Private Limited	0.02	-	0.63	-	-	
CASPIA Hotels Private Limited	Reimbursement of expenses (net)	SAMHI Hotels Limited	0.06	-	0.01	-	-	
CASPIA Hotels Private Limited	Reimbursement of expenses (net)	SAMHI JV Business Hotels Private Limited	7.75	-	4.23	-	0.46	-
CASPIA Hotels Private Limited	Cost allocation from holding company	SAMHI Hotels Limited	22.26		23.98	-	24.13	
CASPIA Hotels Private Limited	Equity component of Interest free loans (net of tax)	SAMHI Hotels Limited	-	2.496.94		2,496,94	-	2,531,94
CASPIA Hotels Private Limited	Trade Pavables	SAMHI Hotels Limited	-	-	-	0.01	-	0.23
CASPIA Hotels Private Limited	Trade receivables	SAMHI Hotels (Ahmedabad) Private Limited	-	0.18			-	
CASPIA Hotels Private Limited	Trade receivables	SAMHI JV Business Hotels Private Limited	-	-	-	-	-	0.05
CASPIA Hotels Private Limited	Other current liabilities	SAMHI Hotels Limited	-	-	-	-	-	0.33
CASPIA Hotels Private Limited	Other current liabilities	SAMHL JV Business Hotels Private Limited	-	-		-	-	0.53
CASPIA Hotels Private Limited	Trade Pavables	SAMHI Hotels (Ahmedabad) Private Limited	-	0.14	-	1.12	-	4.34
CASPIA Hotels Private Limited	Trade Pavables	SAMHI Hotels Gurgaon Private Limited	-	0.01	-	-	-	-
CASPIA Hotels Private Limited	Trade Payables	Argon Hotels Private Limited	-	-		0.43	-	
CASPIA Hotels Private Limited	Trade receivables	SAMHI Hotels Limited	-	0.07	-	-	-	
CASPIA Hotels Private Limited	Trade Pavables	SAMHI JV Business Hotels Private Limited	-	0.53	-	0.71	-	0.42
CASPIA Hotels Private Limited	Other current assets	SAMHI Hotels Limited	-	14.46	-	20.49	-	-
CASPIA Hotels Private Limited	Other current assets	SAMHI Hotels (Ahmedabad) Private Limited	-	-	-	-	-	0.74
Barque Hotels Private Limited	Unsecured loan given	Paulmech Hospitality Private Limited	6.80	-	5.10	-	8.60	-
Barque Hotels Private Limited	Loan from holding company received (directly recognized in other equity)	SAMHI Hotels Limited	20.00	-	254.55	-	536.17	
Barque Hotels Private Limited	Conversion of Fully compulsorily convertible debentures into equity shares	SAMHI Hotels Limited	-	-	832.90	-	-	-
Barque Hotels Private Limited	Interest income on Unsecured loan	Paulmech Hospitality Private Limited	26.73	-	23.28	-	20.15	-
Barque Hotels Private Limited	Cost Allocation from holding company	SAMHI Hotels Limited	70.91	-	64.09	-	20.80	-
Barque Hotels Private Limited	Trade Payables	Ascent Hotels Private Limited		-	0.05	-	-	-
Barque Hotels Private Limited	Cost Allocation to Subsidiary	Paulmech Hospitality Private Limited	-	-		-	0.36	-
Barque Hotels Private Limited	Initial recognition of Equity component of convertible PIK obligation	SAMHI Hotels Limited	-	-	735.80	-	-	-
Barque Hotels Private Limited	Reimbursement of expenses (net)	SAMHI Hotels Limited	0.50	-	-	-	-	-
Barque Hotels Private Limited	Net gain on fair valuation of Equity component of convertible PIK obligation	SAMHI Hotels Limited	11.34	-	14.40	-	-	-
Barque Hotels Private Limited	Equity component of Fully compulsorily convertible debentures	SAMHI Hotels Limited	-	179.17	-	179.17	-	1,012.07
Barque Hotels Private Limited	Equity component of concessional overdraft facility	SAMHI Hotels Limited	-	18.69	-	18.69	-	18.69
Barque Hotels Private Limited	Equity component of interest free loans from holding company	SAMHI Hotels Limited	-	2,467.33	-	2,447.33	-	2,192.78
Barque Hotels Private Limited	Equity component of convertible PIK obligation	SAMHI Hotels Limited	-	710.06	-	721.40	-	-
Barque Hotels Private Limited	Trade Payables	SAMHI Hotels Limited	-	49.05	-	65.90	-	14.30
Barque Hotels Private Limited	Trade Payables	Ascent Hotels Private Limited	-	0.05	-	0.05	-	-
Barque Hotels Private Limited	Trade receivables	SAMHI Hotels Limited	-	0.59	-	-	-	-
Barque Hotels Private Limited	Investments in Subsidiary	Paulmech Hospitality Private Limited	-	120.72	-	120.72	-	120.72
Barque Hotels Private Limited	Provision for impairment in value of investments in Subsidiary	Paulmech Hospitality Private Limited	-	49.72	-	49.72	-	49.72
Barque Hotels Private Limited	Loan to Subsidiary (including accrued interest)	Paulmech Hospitality Private Limited	-	253.93	-	220.67	-	192.28
Barque Hotels Private Limited	Other Receivables	Paulmech Hospitality Private Limited	-	-	-	-	-	0.03

SAMHI Hotels Limited CIN U55101DL2010PLC211816

Annexure VII - Notes to the Restated Consolidated Financial Information (Continued)

(All amounts in Rupees millions, unless otherwise stated)

41 Contingent liabilities and commitments (to the extent not provided for) As at 31 March 2023 As at 31 March 2022 As at 31 March 2021 Commitments Estimated amount of contracts remaining to be executed on capital account and others, and not provided for

The Group has availed custom duty exemptions under the Export Promotion Capital Goods Scheme of the Government of India on import of capital equipment for use in its hotel projects. Under the Scheme, the Group is required to discharge the obligation over a period of next six years. The Group's export obligations outstanding under the scheme aggregate 31 March 2023: INR Nil; 31 March 2022: INR Nil; 31 March 2021 - INR 15.10 [net of earnings in foreign currency].

Contingent liabilities

Particulars	As at 31 March 2023			As at arch 2022	As at 31 March 2021		
	Total demand	Amount paid under protest	Total demand	Amount paid under protest	Total demand	Amount paid under protest	
Income Tax Act, 1961	113.52	22.42	113.52	22.42	102.16	22.42	
Gujarat Value Added Tax Act, 2003	-	-	1.70	1.70	1.70	1.70	
Finance Act, 1994 (Service Tax)	90.72	-	90.72	-	90.72	-	
Goods and Service Tax Act, 2017	26.50	-	-	-	-	-	
Other Matters	45.00	-	45.00	-	45.00	-	
Total	275.74	22.42	250.94	24.12	239.58	24.12	

(i) In February 2019, Supreme Court of India in its judgement clarified the applicability of allowances that should be considered to measure obligations under The Employees' Provident Funds And Miscellaneous Provisions Act, 1952. The Group has been legally advised that there are interpretative challenges on the application of judgement retrospectively and as such does not consider there is any probable obligations for past periods. For the period 1 March 2019 to 31 March 2019, the Group has made a provision for provident fund contribution in the books of accounts amounting to INR 1.50.

(ii) Paulmech Hospitality Private Limited [Paulmech]

The Company had received an assessment order for financial year 2013-14 whereby an addition of INR 32.79 has been made to the total income of the Company. The addition pertains to unreasonable share premium under Section 56(2)(viib) of Income Tax Act, 1961. The Company has deposited INR 2.06 towards 15% amount of total demand of INR 13.72 and has filed an appeal before the Commissioner of Income-tax (Appeals) against the said addition which is pending for disposal. The Company is carrying a provision of INR 4.01 as on 31 March 2023 (31 March 2022: INR 3.73; 31 March 2021: INR 3.45) in the books against the aforesaid case.

(iii) CASPIA Hotels Private Limited [CASPIA]

(a) The Company had received an assessment order for financial year 2015-16 whereby an addition of INR 21.36 had been made to the total income of the Company. The addition has been made on account of unexplained sundry creditors and interest on delay in deposit of statutory dues. The Company had deposited INR 4.50 against total demand of INR 9.17 and has filed an appeal before the Commissioner of Income-tax (Appeals) against the said addition which is pending for disposal.

(b) The Company had received an assessment order for financial year 2016-17 whereby an addition of INR 9.52 had been made to the total income of the Company. The addition has been made on account of staff welfare expenses, advertisement and business promotion expenses and other unexplained expenses which could not be substantiated under Section 69 C of the Income Tax Act, 1961. The Company had deposited INR 0.49 against total demand of INR 2.46 and has filed an appeal before the Commissioner of Income-tax (Appeals) against the said addition which is pending for disposal.

(c) The Company had received an assessment order for financial year 2017-18 whereby an addition of INR 18.39 has been made to the total income of the Company and has raised a demand of INR 11.36. The addition has been made on account of unexplained expenditure under Section 69C of the Income Tax Act, 1961. The Company has filed an appeal before the Commissioner of Income Tax (Appeals) against the said addition which is pending for disposal.

(d) The Company had received notice under Section 148 of Income Tax Act, 1961 for financial year 2015-16 on grounds of escaped assessment. However, subsequent to year ended 31 March 2023 the Company had received a favourable order.

(All amounts in Rupees millions, unless otherwise stated)

(iv) Barque Hotels Private Limited [Barque]

(a) The Company is subject to legal proceedings on account of Hosur land dispute. During the period ended 31 March 2023, the Company has received a favourable order from the High Court of Karnataka wherein the High Court has quashed the proceedings and directed Karnataka Industrial Areas Development Board (KIADB) to release the compensation of INR 29.84 million to the Company. Subsequently the opposing parties have moved applications before lower courts seeking multiple reliefs against which the Company has filed counter claims and appeals. The Company's management does not expect that these legal actions, when ultimately concluded, will have a material and adverse effect on the Company's financial statements.

(b) The Company had received an assessment order for financial year 2016-17 whereby an addition of INR 296.97 has been made to the total income of the Company. The addition pertains to unreasonable share premium under Section 56(2)(viib) of the Income Tax Act, 1961 and unbilled revenue, not included in income offered to tax. The Company has filed an appeal before the Commissioner of Income-tax (Appeals) against the said addition which is pending for disposal.

(c) The Company had received an assessment order for financial year 2015-16 whereby an addition of INR 1.13 had been made to the total income of the Company. The addition pertains to disallowance under Section 40(a)(ia) of the Income Tax Act, 1961, interest on TDS, undisclosed TDS and depreciation on electrical fittings. The Company had filed an appeal before the Commissioner of Income-tax (Appeals) against the said addition. During the year ended 31 March 2022, the Company has settled the matter under Vivad Se Vishwas Scheme.

(d) The Company received an intimation from IL&FS Financial Services Limited on 30 September 2018 demanding additional interest of INR 46.11 on account of document deficiencies. In response to this demand, the Company filed a reply stating that there are no deficiencies or delays attributable to the Company. During the year ended 31 March 2022, the loan has been repaid and the Company has received no dues certificate.

(v) Argon Hotels Private Limited [Argon]

(a) During the year ended 31 March 2017, the Company terminated the services of an employee (who was on probation at the time of termination), following which he filed a suit before the Delhi High Court claiming wrongful termination of employment and seeking compensation of INR 45.00 towards damages and losses. The matter was dismissed by the said court. The employee filed an appeal before the Delhi High Court which is pending for hearing and final disposal. This matter was instituted against the Company prior to its acquisition by the current shareholders and is covered under specific indemnities provided by the erstwhile shareholders.

(b) The Company has received an assessment order for financial year 2016-17 whereby an addition of INR 91.70 has been made to the total income of the Company. The addition pertains to unexplained creditors, unexplained expenses, unexplained salaries, legal and professional expenses claimed as deduction under Section 37 of the Income Tax Act, 1961 and differences in commission expenses as per books and 3CD report. The Company has deposited INR 15.36 against total demand of INR 76.81 and has filed an appeal before the Commissioner of Income-tax (Appeals) against the said addition which is pending for disposal.

(vi) SAMHI Hotels (Ahmedabad) Private Limited [SAMHI Ahmedabad]

(a) During the year ended 31 March 2022, the Company received notices under section 148 of the Income-tax Act, 1961 for assessment year 2014-15, 2015-16 and under section 148A of the Income-tax Act, 1961 for assessment year 2018-19 for initiating re-assessment proceedings against the Company. The reason for reassessment for AY 2014-15 and 2015-16 is issue of shares on securities premium and for AY 18-19 is repayment of loan to holding company The management has filed its response against the notices, citing factual inaccuracies in the notices. Subsequent to year end 31 March 2023, the Company has received a favourable order AY 2014-15 and 2015-16. In respect of AY 2018-19, management believes that based on the facts of the case and considering that the Company had significant unabsorbed depreciation in the respective years, no liability is likely to devolve on the Company.

(b) The Company had received an assessment order under Gujarat VAT Act, 2003 for financial year 2014-15 whereby a demand of INR 1.70 has been raised. The Company had deposited the aforesaid amount and had filed an appeal against the aforesaid order. The Deputy State Tax Commissioner passed order on 17 June 2022 in favor of the Company.

(c) During the year ended 31 March 2023, the Company has received notice from Commissioner (Appeals-I), Central Tax against adjudicating order passed by Additional Commissioner of Central tax, Rangareddy CGST commissionerate dated 17 June 2022 on account of penalty of INR 26.50 to be levied on account of delay in deposit of GST for the period April 2020 to December 2020 (except July 2020). Management believes that based on the facts of the case no liability is likely devolve on the Company.

(d) During the year ended 31 March 2023, the Company has received a notice u/s 263 of Income Tax Act, 1961 in relation to revision of assessment order passed u/s 143(3) for AY 2018-19 on account of non deduction of TDS on certain foreign payments. The management has filed its response against such notices, citing the fact that such transactions were in the nature of reimbursments not liable for TDS.

(vii) SAMHI JV Business Hotels Private Limited [SAMHI JV]

(a) During the year ended 31 March 2021, the Company had received a notice under Section 148 of the Income-tax Act, 1961 for assessment year 2016-17 on grounds of escaped assessment. During the year ended 31 March 2022, the Company has received favourable order in respect of this notice.

(b) During the year ended 31 March 2021, the Company has received a notice under Chapter V of the Finance Act, 1994 for the period 2014-15 to 2017-18 (upto June 2017) on grounds of excess availment of CENVAT credit and short payment of service tax involving an amount of INR 89.30 along with interest under Section 75 of the Finance Act, 1994 along with equal penalty under Rule 15 of the Cenvat Credit Rules, 2004 and Section 78 of the Finance Act, 1994. The Company has filed a written submission denying all allegations made in the notice before the Commissioner of Goods & Services Tax (Appeals) which is pending for disposal.

Annexure VII - Notes to the Restated Consolidated Financial Information (Continued)

(All amounts in Rupees millions, unless otherwise stated)

(viii) Ascent Hotels Private Limited [Ascent]

The Company had received an assessment order for financial year 2016-17 whereby an addition of INR 39.97 had been made to the total income of the Company. The addition pertains to disallowance of expenditure claimed under Section 37(1) of the Income Tax Act, 1961 and disallowance of bonus under section 43(1) of the Income Tax Act, 1961. The Company has filed an appeal before the Commissioner of Income-tax (Appeals) against the said addition. During the year ended 31 March 2022, the Company has settled the matter under the Vivad Se Vishwas Scheme (dispute resolutions scheme). Accordingly, Principal Commissioner of Income Tax (PCIT), Mumbai has determined INR. Nil as payable by the Company after adjustment of carry forward business loss via order passed on 09 November 2021.

Further, the Commissioner of Income-tax (Appeals) passed an order on 30 June 2022 disposing the matter in view of settlement under Vivad Se Vishwas Scheme.

(ix) SAMHI Hotels Limited

The Company has received an assessment order for financial year 2015-16 whereby an addition of INR 18.13 has been made to the total income of the Company. The addition pertains to unreasonable share premium under Section 56(2)(viib) of Income Tax Act, 1961 and legal and professional expenses incurred on acquisition of investment in Ascent Hotels Private Limited. The Company has filed an appeal before the Commissioner of Income-tax (Appeals) against the said addition which is pending for disposal.

(x) SAMHI Hotels (Gurgaon) Private Limited [SAMHI Gurgaon]

During the year ended 31 March 2023, the Company has received notice under Section 148 of the Income Tax Act, 1961 for financial year 2017-18 on grounds of escaped assessment. The same is pending for disposal.

For the ongoing litigations, the management is of the view that based on the merits of the arguments put forward and facts of the respective cases, the outcome is likely to be in the favour of the Group and no provision is required to be created in the books.

42 Operating Segments

The Group's chief executive officer has been identified as the Chief Operating Decision Maker ('CODM'), since he is responsible for all major decision with respect to the preparation and execution of business plan, preparation of budget, planning, alliance, merger, acquisition and expansion of any new facility. CODM has examined the Group's performance from product and geographic perspective and has identified a single business segment i.e. "Developing and running of hotels", hence no specific disclosures have been made.

A. Information about products and services

The Group primarily deals in one business namely "Developing and running of hotels", therefore product wise revenue disclosure is not applicable.

B. Information about geographical areas

The Group provides services to customers in India. Further, there are no non-current assets located outside India.

C. Information about major customers (from external customers)

The Group does not derive revenue from one customer which would amount to 10 per cent or more of the Group's revenue.

SAMHI Hotels Limited CIN U55101DL2010PLC211816 Annexure VII - Notes to the Restated Consolidated Financial Information (Continued) (All amounts in Rupees millions, unless otherwise stated)

43 The Group comprises of the following subsidiaries (including step-down subsidiary):-

Name of the Company	Country of Incorporation	% of voting power held as at 31 March 2023	% of voting power held as at 31 March 2022	% of voting power held as at 31 March 2021
SAMHI JV Business Hotels Private Limited	India	100	100	100
SAMHI Hotels (Gurgaon) Private Limited	India	100	100	100
Barque Hotels Private Limited	India	100	100	100
SAMHI Hotels (Ahmedabad) Private Limited	India	100	100	100
CASPIA Hotels Private Limited	India	100	100	100
Paulmech Hospitality Private Limited (step-down subsidiary)	India	100	100	100
Ascent Hotels Private Limited	India	100	100	100
Argon Hotels Private Limited	India	100	100	100

44 Additional information to consolidated financial statements as at 31 March 2023 (Pursuant to Schedule III to the Companies Act, 2013):

Net assets i.e. total assets minus total liabilities		Share in profit or (loss)		Share in other comprehensive income or (loss) (net of tax)		Share in total comprehensive income or (loss)		
Name of the Company	Amount	As a % of consolidated net assets	Amount	As a % of consolidated net profit or (loss)	Amount	As a % of consolidated net other comprehensive income or (loss)	Amount	As a % of consolidated total comprehensive income or (loss)
Parent								
SAMHI Hotels Limited	8,167.49	(101.13%)	(653.98)	19.31%	(2.32)	62.55%	(656.30)	19.36%
Subsidiary								
SAMHI JV Business Hotels Private Limited	(558.63)	6.92%	(893.16)	26.38%	0.01	(0.27%)	(893.15)	26.35%
SAMHI Hotels (Gurgaon) Private Limited	248.48	(3.08%)	(27.50)	0.81%	(0.49)	13.21%	(27.99)	0.83%
SAMHI Hotels (Ahmedabad) Private Limited	(1,031.62)	12.77%	(45.60)	1.35%	(0.30)	8.09%	(45.90)	1.35%
Barque Hotels Private Limited	221.83	(2.75%)	(905.39)	26.74%	(0.41)	11.05%	(905.80)	26.72%
CASPIA Hotels Private Limited	468.66	(5.80%)	(211.51)	6.25%	(0.23)	6.20%	(211.74)	6.25%
Paulmech Hospitality Private Limited	(40.88)	0.51%	(29.60)	0.87%	-	-	(29.60)	0.87%
Ascent Hotels Private Limited	(2,283.59)	28.27%	(522.32)	15.43%	(0.22)	5.94%	(522.54)	15.42%
Argon Hotels Private Limited	(91.78)	1.14%	151.94	(4.49%)	0.25	(6.77%)	152.19	(4.49%)
Intra Group elimination #	(13,176.42)	163.15%	(248.74)	7.35%	-	-	(248.74)	7.34%
Total	(8,076.46)	100.00%	(3,385.86)	100.00%	(3.71)	100.00%	(3,389.57)	100.00%

(All amounts in Rupees millions, unless otherwise stated)

Net assets i.e. total : liabili			•		Share in other comprehensive income or (loss) (net of tax)		Share in total comprehensive income or (loss)	
Name of the Company	Amount	As a % of consolidated net assets	Amount	As a % of consolidated net profit or (loss)	Amount	As a % of consolidated net other comprehensive income or (loss)	Amount	As a % of consolidated total comprehensive income or (loss)
Parent								
SAMHI Hotels Limited	7,371.06	(115.38%)	(808.86)	18.25%	0.07	(7.14%)	(808.79)	18.24%
Subsidiary								
SAMHI JV Business Hotels Private Limited	391.62	(6.13%)	(583.65)	13.16%	(0.19)	19.38%	(583.84)	13.17%
SAMHI Hotels (Gurgaon) Private Limited	276.47	(4.33%)	(178.46)	4.03%	(0.60)	61.22%	(179.06)	4.04%
SAMHI Hotels (Ahmedabad) Private Limited	(985.72)	15.43%	(570.30)	12.87%	0.35	(35.71%)	(569.95)	12.86%
Barque Hotels Private Limited	1,118.98	(17.52%)	(655.80)	14.80%	0.08	(8.16%)	(655.72)	14.79%
CASPIA Hotels Private Limited	680.40	(10.65%)	(344.06)	7.76%	0.07	(7.14%)	(343.99)	7.76%
Paulmech Hospitality Private Limited	(11.28)	0.18%	(26.62)	0.60%	-	-	(26.62)	0.60%
Ascent Hotels Private Limited	(1,761.06)	27.57%	(757.04)	17.08%	(0.40)	40.82%	(757.44)	17.08%
Argon Hotels Private Limited	606.01	(9.49%)	(527.21)	11.89%	(0.36)	36.73%	(527.57)	11.90%
Intra Group elimination #	(14,074.88)	220.32%	19.47	(0.44%)	-	-	19.47	(0.44%)
Total	(6,388.40)	100.00%	(4,432.53)	100.00%	(0.98)	100.00%	(4,433.51)	100.00%

Additional information to consolidated financial statements as at 31 March 2022 (Pursuant to Schedule III to the Companies Act, 2013):

Additional information to consolidated financial statements as at 31 March 2021 (Pursuant to Schedule III to the Companies Act, 2013):

Net assets i.e. total assets mi liabilities			Share in profit or (loss)		Share in other comprehensive income or (loss) (net of tax)		Share in total comprehensive income or (loss)	
Name of the Company	Amount	As a % of consolidated net assets	Amount	As a % of consolidated net profit or (loss)	Amount	As a % of consolidated net other comprehensive income or (loss)	Amount	As a % of consolidated total comprehensive income or (loss)
Parent								
SAMHI Hotels Limited	8,179.84	(418.43%)	(870.31)	18.22%	0.33	(50.00%)	(869.98)	18.21%
Subsidiary								
SAMHI JV Business Hotels Private Limited	108.03	(5.53%)	(719.38)	15.05%	-	-	(719.38)	15.05%
SAMHI Hotels (Gurgaon) Private Limited	455.53	(23.30%)	(198.98)	4.17%	(0.11)	16.66%	(199.09)	4.17%
SAMHI Hotels (Ahmedabad) Private Limited	(415.77)	21.27%	(696.39)	14.58%	(0.38)	57.58%	(696.77)	14.58%
Barque Hotels Private Limited	798.75	(40.86%)	(621.99)	13.02%	(0.05)	7.58%	(622.04)	13.02%
CASPIA Hotels Private Limited	1,059.39	(54.19%)	(417.12)	8.73%	(0.04)	6.06%	(417.16)	8.73%
Paulmech Hospitality Private Limited	15.33	(0.78%)	(21.30)	0.45%	-	-	(21.30)	0.45%
Ascent Hotels Private Limited	(1,003.62)	51.34%	(808.73)	16.93%	(0.17)	25.76%	(808.90)	16.93%
Argon Hotels Private Limited	(1,597.63)	81.72%	(619.84)	12.97%	(0.24)	36.36%	(620.08)	12.98%
Intra Group elimination #	(9,554.74)	488.76%	196.77	(4.12%)	-	-	196.77	(4.12%)
Total	(1,954.89)	100.00%	(4,777.27)	100.00%	(0.66)	100.00%	(4,777.93)	100.00%

Includes consolidation adjustments

SAMHI Hotels Limited CIN U55101DL2010PLC211816 Annexus VII. Notes to the Restated Consolic

Annexure VII - Notes to the Restated Consolidated Financial Information (Continued) (All amounts in Rupees millions, unless otherwise stated)

45 Financial instruments – Fair values and risk management

A. Financial instruments by category and fair value

The below table summarizes the judgements and estimates made in determining the fair values of the financial instruments that are (a) recognised and measured at fair value and (b) measured at amortised cost and for which fair values are disclosed in the financial statements. To provide an indication about the reliability of the inputs used in determining fair value, the Group has classified its financial instruments into the three levels prescribed under the accounting standard.

		31 March 2021			
Particulars	Level of Hierarchy	Fair Value Through Profit and Loss (FVTPL)	Fair Value Through Other Comprehensive Income (FVTOCI)	Amortised Cost	
Financial assets					
Non-current loans		-	-	44.29	
Other non-current financial assets	3	3.30	-	309.20	
Trade receivables		-	-	179.42	
Cash and cash equivalents		-	-	1,450.68	
Other bank balances		-	-	99.94	
Other current financial assets		-	-	62.95	
Total financial assets		3.30	-	2,146.48	
Financial liabilities					
Non-current borrowings	2 and 3	-	-	18,706.29	
Non-current lease liabilities		-	-	497.29	
Other non-current financial liabilities	3	20.42	-	32.50	
Current borrowings	2	-	-	5,164.02	
Current lease liabilities		-	-	76.63	
Current trade payables		-	-	1,002.63	
Other current financial liabilities		-	-	530.91	
Total financial liabilities		20.42	-	26,010.27	

		31 March 2022			
Particulars	Level of Hierarchy	Fair Value Through Profit and Loss (FVTPL)	Fair Value Through Other Comprehensive Income (FVTOCI)	Amortised Cost	
Financial assets					
Non-current loans		-	-	58.78	
Other non-current financial assets		-	-	354.06	
Trade receivables		-	-	247.83	
Cash and cash equivalents		-	-	1,513.98	
Other bank balances		-	-	92.85	
Current loans		-	-	4.26	
Other current financial assets		-	-	46.77	
Total financial assets		-	-	2,318.53	
Financial liabilities					
Non-current borrowings	2 and 3	-	-	23,742.21	
Non-current lease liabilities		-	-	430.98	
Non-current Trade Payables		-	-	79.97	
Other non-current financial liabilities	3	1,584.70	-	35.52	
Current borrowings	2	-	-	2,191.03	
Current lease liabilities		-	-	97.12	
Current trade payables		-	-	1,225.05	
Other current financial liabilities		-	-	146.34	
Total financial liabilities		1,584.70	-	27,948.22	

		31 March 2023			
Particulars	Level of Hierarchy	Fair Value Through Profit and Loss (FVTPL)	Fair Value Through Other Comprehensive Income (FVTOCI)	Amortised Cost	
Financial assets					
Non-current loans		-	-	66.01	
Other non-current financial assets		-	-	500.13	
Trade receivables		-	-	512.68	
Cash and cash equivalents		-	-	1,185.49	
Other bank balances		-	-	128.78	
Current loans		-	-	0.26	
Other current financial assets		-	-	109.96	
Total financial assets		-	-	2,503.31	
Financial liabilities					
Non-current borrowings	2 and 3	-	-	20,552.81	
Non-current lease liabilities		-	-	448.10	
Non-current Trade Payables		-	-	13.64	
Other non-current financial liabilities		-	-	40.99	
Current borrowings	2 and 3	-	-	6,346.95	
Current lease liabilities		-	-	92.47	
Current trade payables		-	-	1,399.83	
Other current financial liabilities		-	-	1,107.26	
Total financial liabilities		-	-	30,002.05	

(All amounts in Rupees millions, unless otherwise stated)

45 Financial instruments – Fair values and risk management

The fair value of trade receivables, cash and cash equivalents, other bank balances, current loans, other current financial assets, current borrowings, current trade payables and other current financial liabilities approximate their carrying amounts, due to their short-term nature.

Interest rates on non-current borrowings (borrowings from banks and financial institutions) are equivalent to the market rate. Such borrowings are at floating rates which are reset at short intervals. Accordingly, the carrying value of such borrowings approximates fair value.

Fair value of bank deposits (included in other non-current financial assets) and Loan to Key Management Person (included in non-current loans) are equivalent to their carrying amount, as the interest rate on them is equivalent to market rate.

The Group has not disclosed the fair value of lease receivable (included in other non-current financial assets) because their carrying amounts are a reasonable approximation of fair values.

The fair value measurement of lease liabilities is not required to be disclosed.

Fair valuation of other non-current financial assets and liabilities, non-current trade payables has been disclosed to be same as carrying value as there is no significant difference between carrying value and fair value.

Financial liabilities measured at amortised cost- Fair value measurements

	As at 31 March 2023	As at 31 March 2022	As at 31 March 2021
Financial liabilities Non-current financial liabilities - Borrowings (Refer note 17)			
a) Fully Compulsory Convertible Debentures (FCCDs) (unsecured) (Level 3)	-	1,599.66	1,507.73
b) Optionally convertible redeemable debentures (OCRD) (unsecured) (Level 3)	84.70	86.80	61.87
c) Optionally convertible debentures (unsecured) (Level 2)	-	93.36	-
d) Non Convertible Debentures (unsecured) (Level 2)	718.08	1,417.38	857.81
e) Non Convertible Debentures (secured) (Level 2)	-	6,878.46	-
Current financial liabilities - Borrowings (Refer note 23)			
a) Non Convertible Debentures (unsecured) (Level 2)	1,548.56	-	-
b) Fully Compulsory Convertible Debentures (FCCDs) (unsecured) (Level 3)	1,591.90	-	-

Financial assets and liabilities measured at fair value- recurring fair value measurements

As at
arch 2021
-
20.42
3.30

B. Measurement of fair values

Fair values are categorised into different levels in a fair value hierarchy based on the inputs used in the valuation techniques as follows:

Level 1: quoted prices (unadjusted) in active markets for identical assets or liabilities.

Level 2: inputs other than quoted prices included in Level 1 that are observable for the assets or liability, either directly (i.e. as prices) or indirectly (i.e. derived from prices).

Level 3: inputs for the assets or liability that are not based on observable market data (unobservable inputs)

There are no transfer between Level 1, Level 2 and Level 3 during the year.

C. Valuation techniques used to determine fair value

Specific valuation technique used to value financial instruments include:

- the fair value for derivative component of FCCDs is calculated using Binomial option pricing model.

- the fair value for FCCDs were calculated based on monte carlo method of valuation of the instrument.

- the fair value of derivative component of convertible -PIK (secured) were calculated based on monte carlo method of valuation of the instrument.

- the fair value of derivative component of NCD (unsecured) was calculated using Discounted cash flows method.

- fair value of OCRD is computed based on monte carlo method of valuation of the instrument.

- the fair value of Optionally convertible debentures, Non Convertible Debentures (unsecured) and Non Convertible Debentures (secured) is determined by using discounted cash flow approach basis appropriate discount rate.

SAMHI Hotels Limited CIN U55101DL2010PLC211816 Annexure VII - Notes to the Restated Consolidated Financial Information (Continued) (All amounts in Rupees millions, unless otherwise stated)

D. Details of significant unobservable inputs

Significant unobservable inputs	Inter-relationship between significant unobservable inputs and fair value					
	As at 31 March 2023	As at 31 March 2022	As at 31 March 2021	Remarks		
1) Financial liabilities measured at amortised cost						
Financial liabilities						
a) Fully Compulsory Convertible Debentures (unsecured)						
Business Value	15,176.10	14,197.81	18,118.00	The estimated fair value would increase (decrease) the business value was higher (lower).		
Risk Free rate	7.38%	5.40%	6.18%	The estimated fair value would decrease (increase) the risk free rate was higher (lower).		
Volatility rate	87.00%	76.70%	44.05%	The estimated fair value would increase (decrease) the volatility rate was higher (lower).		
Discount rate (for interest liability)	16.80%	18.70%	21.10%	The estimated fair value would decrease (increase) the discount rate was higher (lower).		
b) Optionally convertible redeemable debentures (OCRD) (unsecured)						
Business Value	1,246.55	1,262.82	903.63	The estimated fair value would increase (decrease) if the business value was higher (lower).		
Risk Free rate	7.64%	7.25%		The estimated fair value would decrease (increase) if the risk free rate was higher (lower).		
Volatility rate	59.15%	56.81%	54.78%	The estimated fair value would increase (decrease) if the volatility rate was higher (lower)		
c) Non Convertible Debentures (unsecured)						
Discount rate	17.00%	-	-	The estimated fair value would decrease (increase) if the discount rate was higher (lower).		
d) Non Convertible Debentures (secured)						
Discount rate	-	21.80%	-	The estimated fair value would decrease (increase) if the discount rate was higher (lower).		
2) Financial assets and liabilities measured at fair value						
Financial liabilities						
Non-current financial liabilities - Others						
a) Derivative component of Convertible-PIK (secured)						
Business Value	-	14,197.81	-	The estimated fair value would increase (decrease) if the business value was higher (lower).		
Risk free rate	-	4.61%	-	The estimated fair value would decrease (increase) if the risk free rate was higher (lower).		
Volatility rate	-	92.20%	-	The estimated fair value would increase (decrease) if the volatility rate was higher (lower).		
b) Derivative component of Non Convertible Debentures (unsecured)						
Discount rate	-	-	26.00%	The estimated fair value would decrease (increase) if the discount rate was higher (lower).		
Financial assets						
Non-current financial assets - Others						
a) Derivative component of FCCDs						
Growth rate	-	-	3.00%	The estimated fair value would increase (decrease) if the annual growth rate was higher (lower).		
WACC rate	-	-	11.21%	The estimated fair value would decrease (increase) if the WACC rate was higher (lower).		
Volatility rate	-	-	44.05%	The estimated fair value would increase (decrease) if the volatility rate was higher (lower).		

(All amounts in Rupees millions, unless otherwise stated)

E. Sensitivity analysis of Level 3 fair values

a) For the fair value of derivative component of FCCDs, reasonably possible changes at the reporting date due to one of the significant unobservable inputs, holding other inputs constant, would have following effects.

	Profit or (loss) / Equ	Profit or (loss) / Equity, net of tax			
	Increase	Decrease			
31 March 2021					
Growth rate (0.5% movement)	0.78	(0.70)			
WACC rate (0.5% movement)	(1.28)	3.76			
Volatility rate (0.5% movement)	0.20	(0.21)			

b) For the fair value of derivative component of NCDs, reasonably possible changes at the reporting date due to one of the significant unobservable inputs, holding other inputs constant, would have following effects:

	Profit or (loss) / Equity, net of tax		
	Increase	Decrease	
31 March 2021			
Discount rate (1% movement)	0.63	(0.66)	

c) For the fair value of derivative component of convertible PIK, reasonably possible changes at the reporting date due to one of the significant unobservable inputs, holding other inputs constant, would have following effects:

(i) SAMHI JV Business Hotels Private Limited ("subsidiary")

	Profit or (loss) / Equity, net of tax		
	Increase	Decrease	
31 March 2022			
Business Value (5% movement)	(40.10)	40.00	
Risk Free rate (1% movement)	0.90	(0.90)	
Volatility rate (1% movement)	(0.70)	0.70	

(ii) Barque Hotels Private Limited ("subsidiary")

	Profit or (loss) / Equ	ity, net of tax
	Increase	Decrease
31 March 2022		
Business Value (5% movement)	(33.50)	33.20
Risk Free rate (1% movement)	0.70	(0.80)
Volatility rate (1% movement)	(0.70)	0.60

(All amounts in Rupees millions, unless otherwise stated)

F. Reconciliation of Level 3 fair values

Derivative component of FCCDs (unsecured)	Amount
Balance as at 1 April 2020	0.61
Net change in fair value	2.69
Balance as at 31 March 2021	3.30
Net change in fair value	(3.30)
Balance as at 31 March 2022	-
Net change in fair value	-
Balance as at 31 March 2023	-
Derivative component of Non Convertible Debentures (unsecured)	
Balance as at 1 April 2020	-
Fair value of derivative component recognised during the year	20.42
Balance as at 31 March 2021	20.42
Net change in fair value	(20.42)
Balance as at 31 March 2022	
Net change in fair value	-
Balance as at 31 March 2023	-
Derivative component of Convertible PIK (secured)	
Balance as at 1 April 2021	-
Fair value of derivative component recognised during the year	1,584.70
Balance as at 31 March 2022	1,584.70
Net change in fair value	(1,584.70)
Balance as at 31 March 2023	

SAMHI Hotels Limited CIN U55101DL2010PLC211816 Annexure VII - Notes to the Restated Consolidated Financial Information (Continued) (All amounts in Rupees millions, unless otherwise stated)

45. Financial instruments - Fair values and risk management (continued)

G. Financial risk management

Risk management framework

The Group's activities exposes it to a variety of financial risks: market risk (including foreign exchange risk and interest rate risk), credit risk and liquidity risk.

The Holding Company's Chief Financial Officer under the directions of the Board of Directors implements financial risk management policies across the Group. The Group's risk management policies are established to identify and analyse the risks faced by the Group, to set appropriate risk limits and controls, to monitor risks and adherence to limits in order to minimize the financial impact of such risks. The risk management policies and systems are reviewed regularly to reflect changes in market conditions and the Group's activities.

i. Credit risk

Credit risk is the risk of financial loss to the Group if a customer or counterparty to a financial instrument fails to meet its contractual obligations. The carrying amount of financial assets represent the maximum credit risk exposure. The Group has credit policies in place and the exposures to these credit risks are monitored on an ongoing basis.

To cater to the credit risk for balances with banks, only high rated banks are accepted.

The Group has given security deposits to Government departments and to vendors for securing services from them and rental deposits for employee accommodations. The Group has other receivable balances outstanding as at year end from vendors for cost reimbursement and loan balance from its KMP / employees. Further, the Group has recognised government grant recoverable in respect of export incentives. The Group does not expect any default from these parties and accordingly the risk of default is negligible or nil.

Derivatives includes derivative component of FCCDs. The Group considers that this has a low credit risk as this transaction is with a party of high repute.

In respect of credit exposures from trade receivables/unbilled revenue, the Group has policies in place to ensure that sales on credit without collateral are made principally to travel agents and corporate companies with an appropriate credit history. Sales to other customers are made in cash or by credit/debit cards.

In case of lease receivables, the Group holds certain amounts as collateral in the form of security deposits.

The Group establishes an allowance for impairment that represents its expected credit losses in respect of trade receivables. The management uses a simplified approach for the purpose of computation of expected credit loss for trade receivables. In monitoring customer credit risk, customers are grouped according to their credit characteristics, including whether they are an individual or legal entity, their geographical location, industry and existence of previous financial difficulties, if any.

Reconciliation of loss allowance provision

	For the year ended 31 March 2023	For the year ended 31 March 2022	For the year ended 31 March 2021
Trade receivables			
Opening balance	35.10	34.16	33.25
Provisions no longer required written back during the year	(1.51)	(0.73)	(2.31)
Provision made during the year	32.20	1.67	3.22
Closing balance	65.79	35.10	34.16
Current financial assets - Others			
Opening balance	3.05	3.05	-
Provisions no longer required written back during the year	(3.05)	-	-
Provision made during the year		-	3.05
Closing balance	-	3.05	3.05

The impairment provisions for financial assets disclosed above are based on assumptions about risk of default and expected loss rates. The Group uses judgement in making these assumptions and selecting the inputs to the impairment calculation, based on the Group's past history, existing market conditions as well as forward looking estimates at the end of each reporting period.

SAMHI Hotels Limited CIN U55101DL2010PLC211816 Annexure VII - Notes to the Restated Consolidated Financial Information (Continued) (All amounts in Rupees millions, unless otherwise stated)

45. Financial instruments - Fair values and risk management (continued)

ii. Liquidity risk

The Group's approach to managing liquidity is to ensure, as far as possible, that it will have sufficient liquidity to meet its liabilities when they are due, under both normal and stressed conditions.

Ultimate responsibility for liquidity risk management rests with the board of directors, which has established an appropriate liquidity risk management framework for the management of the Group's short-term, medium term and long-term funding and liquidity management requirements.

(a) Exposure to liquidity risk

The following are the remaining contractual maturities of financial liabilities at the reporting date. The amounts are gross and undiscounted (except derivative financial liabilities) and excluding future contractual interest payments.

	Contractual cash flows (INR)						
31 March 2021	Carrying amount	Total	0-1 year	1-2 years	2-5 years	More than 5 years	
Non-derivative financial liabilities							
Non-current borrowings*	18,706.29	17,668.53	-	980.85	6,588.41	10,099.27	
Lease Liabilities	573.92	1,094.89	77.49	79.29	167.71	770.40	
Other non-current financial liabilities	32.50	32.50	-	1.89	30.61	-	
Current borrowings	5,164.02	5,164.02	5,164.02	-	-	-	
Trade and other payables	1,002.63	1,002.63	1,002.63	-	-	-	
Other current financial liabilities	530.91	530.91	530.91	-	-	-	
	26,010.27	25,493.48	6,775.05	1,062.03	6,786.73	10,869.67	
Derivative financial liabilities							
Other non current financial liabilities	20.42	20.42	-	-	20.42	-	
	20.42	20.42	-	-	20.42	-	

	Contractual cash flows (INR)						
31 March 2022	Carrying amount	Total	0-1 year	1-2 years	2-5 years	More than 5 years	
Non-derivative financial liabilities							
Non-current borrowings*	23,742.21	24,871.19	-	3,656.80	13,699.96	7,514.43	
Lease liabilities	528.10	1,228.54	98.90	81.18	190.61	857.85	
Non-current trade payables	79.97	85.64	-	82.57	3.07	-	
Other non-current financial liabilities	35.52	35.52	-	30.70	4.82	-	
Current borrowings	2,191.03	2,191.03	2,191.03	-	-	-	
Trade and other payables	1,225.05	1,225.05	1,225.05	-	-	-	
Other current financial liabilities	146.34	146.34	146.34	-	-	-	
	27,948.22	29,783.31	3,661.32	3,851.25	13,898.46	8,372.28	
Derivative financial liabilities							
Other non current financial liabilities #	1,584.70	1,584.70	-	-	1,584.70	-	
	1,584.70	1,584.70	-	-	1,584.70	-	

Annexure VII - Notes to the Restated Consolidated Financial Information (Continued)

(All amounts in Rupees millions, unless otherwise stated)

	Contractual cash flows (INR)						
31 March 2023	Carrying amount	Total	0-1 year	1-2 years	2-5 years	More than 5 years	
Non-derivative financial liabilities							
Non-current borrowings	20,552.81	20,737.50	-	2,574.33	6,137.03	12,026.14	
Lease liabilities	540.57	1,213.74	95.57	92.61	201.35	824.21	
Non-current trade payables	13.64	13.72	-	13.72	-	-	
Other non-current financial liabilities	40.99	40.99	-	39.88	1.11	-	
Current borrowings*	6,346.95	6,203.59	6,203.59	-	-	-	
Trade payables	1,399.83	1,399.83	1,399.83	-	-	-	
Other current financial liabilities	1,107.26	1,107.26	1,107.26	-	-	-	
	30,002.05	30,716.63	8,806.25	2,720.54	6,339.49	12,850.35	

During the year ended 31 March 2023, liability has been settled by issue of equity shares of holding company. Refer Note 38.

The details disclosed are after considering the impact of moratorium with reference to RBI circular DOR.No.BP.BC.47/21.04.048/2019-20 dated 27 March 2020 and DOR.No.BP.BC.71/21.04.048/2019-20 dated 23 May 2020 for the period 1 March 2020 to 31 August 2020.

* Carrying amount of Borrowings include FCCDs which comprises present value of IFC CCD conversion shares value and present value of interest accrued. There is no liquidity risk on present value of IFC FCCD conversion shares value as these are convertible into equity shares. Accordingly, no cash outflow for the same is considered in the above disclosure of contractual cash outflows. Subsequent to 31 March 2023, the Holding Company has issued notice for redemption / conversion of FCCDs. As per the terms of the agreement, IFC has opted to receive the outstanding interest liability in cash at a later date i.e. on consummation of IPO by the Company and accordingly the carrying value of FCCDs has been converted into one equity share of INR 1 at a premium of INR 237.15. Further, as agreed between the Holding Company and IFC, the interest liability outstanding in books will be paid from the IPO proceeds. The company expects to settle this liability by 30 September 2023.

Also, refer note 51 for disclosures on Going Concern assumption.

(b) Financing arrangements

The Group had access to the following undrawn borrowing facilities at the end of the reporting period:

	As at 31 March 2023	As at 31 March 2022	As at 31 March 2021
Floating rate			
Expiring within one year (bank overdraft and other facilities)	250.96	109.70	177.31
Expiring beyond one year (term loan from banks/financial institutions and revolving credit facility from financial institutions)*	540.01	1,733.64	992.44
Working capital loan		-	380.00
	790.97	1,843.34	1,549.75

* Excludes undrawn facilities from IL&FS Financial Services Limited amounting to 31 March 2023: INR Nil; 31 March 2022: INR Nil; 31 March 2021: INR 250.00.

SAMHI Hotels Limited CIN U55101DL2010PLC211816 Annexure VII - Notes to the Restated Consolidated Financial Information (Continued) (All amounts in Rupees millions, unless otherwise stated)

45. Financial instruments - Fair values and risk management (continued)

iii. Market risk

The Group is exposed to market risk primarily relating to the risk of changes in market prices, such as foreign exchange rates and interest rates, that will affect the Group's expense or the value of its holdings of financial instruments.

Currency risk

The Group's exposure to foreign currency risk is on account of payables for management fees and other expenditure in currencies other than the functional currency of the Group.

Exposure to currency risk

The Group's exposure to foreign currency risk at the end of the reporting period are as follows:

31 March 2023			
	Currency	Amount in foreign currency (in millions)	Amount in INR
Trade payables	USD	6.38	524.77
31 March 2022			
	Currency	Amount in foreign currency (in millions)	Amount in INR
Trade payables	USD	7.20	548.32
31 March 2021			
	Currency	Amount in foreign currency (in millions)	Amount in INR
Trade payables	USD	4.71	345.04

(All amounts in Rupees millions, unless otherwise stated)

Sensitivity analysis

A reasonably possible strengthening (weakening) of the Indian Rupee against foreign currency at year end would have affected the measurement of financial instruments denominated in foreign currency and affected equity and profit and loss by the amounts shown below. This analysis assumes that all other variables, in particular interest rates, remain constant and ignores any impact of forecast sales and purchases.

	(Profit	r) / loss	Equity, net of tax (increase) / decrease		
Effect in INR	Strengthening	Weakening	Strengthening	Weakening	
31 March 2023		0	0 0	- C	
1% movement					
USD	5.25	(5.25)	5.25	(5.25)	
	5.25	(5.25)	5.25	(5.25)	
	(Profit	c) / loss	Equity, net of tax (increase) / decrease		
Effect in INR	Strengthening	Strengthening Weakening		Weakening	
31 March 2022					
1% movement					
USD	5.48	(5.48)	5.48	(5.48)	
	5.48	(5.48)	5.48	(5.48)	
	(Profit	e) / loss	Equity, net (increase) / d		
Effect in INR	Strengthening	Weakening	Strengthening	Weakening	
31 March 2021					
1% movement					
USD	3.45	(3.45)	2.91	(2.91)	
	3.45	(3.45)	2.91	(2.91)	

(All amounts in Rupees millions, unless otherwise stated)

45. Financial instruments - Fair values and risk management (continued)

Interest rate risk

Interest rate risk is the risk that the fair value or future cash flows of a financial instrument will fluctuate because of changes in market interest rates. The Group's exposure to the risk of changes in market interest rates relates primarily to the Group's borrowings with floating interest rates.

The Group evaluates the interest rates in the market on a regular basis to explore the option of refinancing of the borrowings of the Group. Moreover, majority of the Group's borrowings are primarily linked to floating interest rates, thereby resulting in the adjustments of its borrowing costs in line with the market interest.

Exposure to interest rate risk

The interest rate profile of the Group's interest-bearing financial instruments is as follows:

		Amount in INR	
	31 March 2023	31 March 2022	31 March 2021
Fixed-rate instruments			
Financial assets - Bank deposits	633.13	443.15	376.25
Financial liabilities - Vehicle loans	8.82	3.95	8.22
Financial liabilities - Fully compulsory convertible debentures [FCCDs]	1,639.96	1,880.84	1,923.52
Financial liabilities - Non convertible debentures (secured)	-	5,556.70	-
Financial liabilities - Non convertible debentures (unsecured)	1,832.19	1,417.38	857.81
Financial liabilities - 25% Optionally convertible debentures (unsecured)	-	81.81	-
Financial liabilities - 18% Optionally convertible debentures (unsecured)	-	11.55	-
Financial assets - Loan to employees/Key Management Person	66.27	63.04	44.29
	4,180.37	9,458.42	3,210.09
Variable-rate instruments			
Financial liabilities - Cash credit and overdraft facilities from banks	931.29	144.98	147.95
Financial liabilities - Term loans from banks	13,240.57	9,233.26	8,466.81
Financial liabilities - Term loans from financial institutions	10,137.87	7,401.12	12,777.83
	24,309.73	16,779.36	21,392.59
Total	28,490.10	26,237.78	24,602.68

Fair value sensitivity analysis for fixed-rate instruments

The Group does not account for any fixed-rate financial assets or financial liabilities at fair value through profit and loss. Therefore, a change in interest rates at the reporting date would not affect profit and loss. Also refer note 45A for fair value disclosure.

Cash flow sensitivity analysis for variable-rate instruments

A reasonably possible change of 100 basis points in interest rates at the reporting date would have increased (decreased) equity and profit and loss by the amounts shown below. This analysis assumes that all other variables remain constant.

	(Profit	(Profit) / loss		1et of tax / decrease
	100 bp increase	100 bp decrease	100 bp increase	100 bp decrease
31 March 2023				
Financial liabilities	180.36	(180.36)	180.36	(180.36)
Cash flow sensitivity (net)	180.36	(180.36)	180.36	(180.36)
31 March 2022				
Financial liabilities	159.10	(159.10)	159.10	(159.10)
Cash flow sensitivity (net)	159.10	(159.10)	159.10	(159.10)
31 March 2021				
Financial liabilities	193.88	(193.88)	193.88	(193.88)
Cash flow sensitivity (net)	193.88	(193.88)	193.88	(193.88)

Annexure VII - Notes to the Restated Consolidated Financial Information (Continued)

(All amounts in Rupees millions, unless otherwise stated)

46 Capital Management

The Group's policy is to maintain a strong capital base so as to maintain investor, creditor and market confidence and to sustain future development of the business.

The Board of Directors of the Holding company seeks to maintain a balance between the higher returns that might be possible with higher levels of borrowing and the advantages and security afforded by a sound capital position. The Group monitors capital using loan to value (LTV) method to ensure that the loan to value does not increase beyond 65% on any given reporting date at Group level.

The Group is not subject to externally imposed capital requirements.

As a part of its capital management policy, the Group did not have any continuing defaults in the repayment of loans and interest. There have been no material loan covenant defaults and there has been no intimation from the banks/ financial institutions for recalling any loan facility. The Group has sought and received waiver letters from all its lenders as at and for the year ended 31 March 2023.

47 Transfer Pricing

The Group has established a comprehensive system of maintenance of information and documents as required by the transfer pricing regulation under Sections 92-92F of the Income-tax Act, 1961. Since the law requires existence of such information and documentation to be contemporaneous in nature, the Group continuously updates its documentation for the international transactions entered into with the associated enterprises during the year. The management is of the opinion that its international transactions are at arm's length so that the aforesaid legislation will not have any impact on the Consolidated Financial information, particularly on the amount of tax expense and that of provision for taxation.

Annexure VII - Notes to the Restated Consolidated Financial Information (Continued)

(All amounts in Rupees millions, unless otherwise stated)

48 Lease disclosures

As lessee

The Group had adopted Ind AS 116 "Leases", effective annual reporting period 1 April 2019 and applied the standard to its leases using modified retrospective approach, with the cumulative effect of applying the standard, recognised on the date of the initial application (1 April 2019).

Some leases of hotels contain variable lease payments that are based on revenue earned by the respective hotel in the Group. Variable rental payments and estimated impact on rent of 1% increase in revenue are as follows:

Details of rent expenses:	31 Ma	rch 2023	31 March 2022		31 March 2021	
Particulars	Rent Expense	Estimated impact on rent of 1% increase in Revenue	Rent Expense	Estimated impact on rent of 1% increase in Revenue	Rent Expense	Estimated impact on rent of 1% increase in Revenue
Expense relating to variable lease payments	113.53	1.14	44.98	0.45	27.56	0.28
Total rent	113.53	1.14	44.98	0.45	27.56	0.28

The Group had incurred expense on low value and short term leases for the year ended 31 March 2023: INR 0.12; 31 March 2022: INR 0.10 and 31 March 2021: INR 0.37.

The following table presents a maturity analysis of expected undiscounted cash flows for lease liabilities :

Particulars	As at	As at	As at
r articulars 3		31 March 2022	31 March 2021
0-1 year	95.57	98.90	77.49
1-2 years	92.61	81.18	79.29
2-5 years	201.35	190.61	167.71
More than 5 years	824.21	857.85	770.40
Total lease payments	1,213.74	1,228.54	1,094.89

The reconciliation of lease liabilities is as follows:

Particulars	As at 31 March 2023	As at 31 March 2022	As at 31 March 2021
Opening balance	528.10	573.92	574.46
Additions	59.59	-	51.21
Amounts recognized in statement of profit and loss as interest expense	52.32	55.47	57.95
Payment of lease liabilities (including interest on lease liabilities)	(97.46)	(89.34)	(81.88)
COVID 19 related rent concessions	(1.98)	(11.95)	(11.66)
Reversals during the year	-	-	(16.16)
Closing balance (Refer Note 18 and 24)	540.57	528.10	573.92
Non current lease liabilities	448.10	430.98	497.29
Current lease liabilities	92.47	97.12	76.63

Most of the leases entered by the Group are long term in nature and the underlying leased properties are being used as offices and hotel properties.

Annexure VII - Notes to the Restated Consolidated Financial Information (Continued)

(All amounts in Rupees millions, unless otherwise stated)

As lessor

The Group has undertaken fit-outs work at its property located in Hyderabad and provided the same on finance lease to selected companies for a period of 5 years. These leases have been accounted for as finance leases. Future minimum lease payments (MLP) under finance leases with the present value of the net MLP are as follows:

	As at 31 March 2023		As at 31 March 2022		As at 31 March 2021	
	Minimum lease payments	Present value of MLP	Minimum lease payments	Present value of MLP	Minimum lease payments	Present value of MLP
Not later than one year	9.60	9.34	15.40	14.70	14.10	11.81
Later than one year and not later than five years	-	-	9.61	8.71	24.95	23.40
Later than five years		-	-	-	-	-
Total minimum lease payments	9.60	9.34	25.01	23.41	39.05	35.21
Less: Amounts representing unearned finance income	(0.26)	-	(1.60)	-	(3.84)	-
Present value of minimum lease payments	9.34	9.34	23.41	23.41	35.21	35.21

49 New standards and interpretations, not yet adopted

Ministry of Corporate Affairs ("MCA") notifies new standard or amendments to the existing standards under Companies (Indian Accounting Standards) Rules as issued from time to time. On 31 March 2023, MCA amended the Companies (Indian Accounting Standards) Amendment Rules, 2022, applicable from 1 April 2023, as below:

Ind AS 1 - Presentation of Financial Statements: This amendment requires the entities to disclose their material accounting policies rather than their significant accounting policies. The effective date for adoption of this amendment is annual periods beginning on or after 1 April 2023. The Group has evaluated the amendment and the impact of the amendment is insignificant in the Group's consolidated financial statements.

Ind AS 8 - Accounting Policies, Changes in Accounting Estimates and Errors: This amendment has introduced a definition of 'accounting estimates' and included amendments to Ind AS 8 to help entities distinguish changes in accounting policies from changes in accounting estimates. The effective date for adoption of this amendment is annual periods beginning on or after 1 April 2023. The Group has evaluated the amendment and there is no impact on its consolidated financial statements.

Ind AS 12 - Income Taxes: This amendment has narrowed the scope of the initial recognition exemption so that it does not apply to transactions that give rise to equal and offsetting temporary differences. The effective date for adoption of this amendment is annual periods beginning on or after 1 April, 2023. The Group has evaluated the amendment and there is no impact on its consolidated financial statements.

(All amounts in Rupees millions except for share details and unless otherwise stated)

50 Share-based payments (Equity settled)

Employee Stock Option Plan 2016

On 10 November 2016, the Board of Directors of the Holding Company approved 'Employee Stock Option Plan 2016' ("the Plan") that entitles senior employees to purchase shares in the holding company. These options provide the holders of such vested options, the opportunity to acquire equity shares in the holding company in the future at the exercise price mentioned in the option certificate. All options are to be settled by equivalent number of equity shares of INR 1 each as per the terms of the scheme. The key terms and conditions related to the grants under this plan are as follows:

Grant date/employees entitled	Number of instruments	Exercise Price (INR)	Vesting period #
Scheme 1: Options granted to senior employees on 21 November 2016	· · · · ·		
Tranche 1	1,099,020	130.00	- 60% by Grant date - 40% by 31 December 2016
Tranche 1	539,470	130.00	- 30% by Grant date - 30% by 31 December 2016 - 40% by 31 December 2017
Tranche 2	275,790	115.40	- 30% by Grant date - 30% by 26 November 2017 - 40% by 26 November 2018
Tranche 3	124,400	191.90	 - 10% by Grant date - 20% by 22 September 2017 - 30% by 22 September 2018 - 40% by 22 September 2019
Scheme 2:	· · ·		·
Options granted to senior employees on 21 March 2017	560,000	224.80	- 30% by 20 March 2018 - 30% by 20 March 2019 - 40% by 20 March 2020

As per the terms of the scheme, if a liquidity event occurs before the vesting period specified above, options shall vest in full upon the occurrence of the liquidity event. However, if the liquidity event occurs prior to the first anniversary of the grant date of an option, such option shall not be capable of vesting and shall lapse on the date of such liquidity event. In such a situation, the Compensation Committee shall determine how to compensate employees in respect of options that would otherwise have vested at the time of that liquidity event in accordance with the Plan.

Exercise period:

(a) in the event of liquidity event, such reasonable period as determined by the compensation committee

(b) in the event of an early exercise opportunity, within a reasonable period prior to the anticipated date of completion of any proposed sale by a selling shareholder.

Number options granted, exercised and forfeited during the year:

	For the year ended 31 March 2023		For the year ended 31 March 2022		For the year ended 31 March 2021	
Particulars	Number of options	Weighted Average Exercise Price (INR)	Number of options	Weighted Average Exercise Price (INR)	Number of options	Weighted Average Exercise Price (INR)
Options outstanding at beginning of year	2,472,300	148.26	2,472,300	148.26	2,472,300	148.26
Options granted during the year	-	-	-	-	-	-
Options exercised during the year	-	-	-	-	-	-
Options forfeited during the year	-	-	-	-	-	-
Options lapsed during the year	(2,472,300)		-	-	-	-
Options expired during the year	-	-	-	-	-	-
Options outstanding at the end of year	-	_	2,472,300	148.26	2,472,300	148.26
Options exercisable at the end of year	-	-	2,472,300	148.26	2,472,300	148.26

(All amounts in Rupees millions except for share details and unless otherwise stated)

Measurement of fair values

The fair value at grant date is determined using the Binomial option pricing model which takes into account the exercise price, the term of the option, the share price at grant date and expected price volatility of the underlying share, the expected dividend yield and the risk free interest rate for the term of the option.

The binomial model is based on the description of an underlying instrument over a period of time rather than a single point. It breaks down the time to expiration into potentially a very large number of time intervals, or steps. A tree of stock prices is initially produced working forward from the present to expiration. At each step it is assumed that the stock price will move up or down by an amount calculated using volatility and time to expiration. This produces a binomial distribution, of underlying stock prices. The tree represents all the possible paths that the stock price could take during the life of the option.

The option prices at each step of the tree are calculated working back from expiration to the present. The option prices at each step are used to derive the option prices at the next step of the tree using risk neutral valuation based on the probabilities of the stock prices moving up or down, the risk free rate and the time interval of each step.

The fair value of the options and the inputs used in the measurement of the grant-date fair values of the equity-settled share based payment plans are as follows:

Particulars		Scheme 1			
	Tranche 1	Tranche 2	Tranche 3		
Weighted average fair value of the options at the grant dates (INR)	34.90	40.60	18.20	13.70	
Share price at grant date (INR)	121.00	121.00	121.00	128.80	
Exercise price (INR)	130.00	115.40	191.90	224.80	
Expected volatility (weighted average volatility)	35.89%	35.89%	35.89%	35.89%	
Expected dividend	0.00%	0.00%	0.00%	0.00%	
Risk-free interest rate (based on government bonds)	6.22%	6.22%	6.22%	6.82%	

The risk free interest rates are determined based on the current yield to maturity of Government Bonds with 10 years residual maturity. Expected volatility has been based on an evaluation of the historical volatility of listed closest peer companies after making suitable adjustment on account of lack of marketability and size, particularly over the historical period commensurate with the expected term. The expected life may not necessarily be indicative of the exercise patterns that may occur. Dividend yield has been calculated taking into account the expected rate of dividend on equity share price as on the grant date.

During the year ended 31 March 2022, the Board of Directors of the Company have approved that there would be no further grant of options under the Plan.

During the year ended 31 March 2023, the Board of Directors of the Company have withdrawn the 'Employee Stock Option Plan 2016 on account of non achievement of certain market conditions.

Employee Stock Option Plan 2023

On 9 March 2023, the board of directors of the Company approved 'Employee Stock Option Plan 2023' ("the Plan") that entitles senior employees to purchase shares in the Company. These options provide the holders of such vested options, the opportunity to acquire equity shares in the Company in the future at the exercise price mentioned in the option certificate. All options are to be settled by equivalent number of equity shares of Rs. 1 each as per the terms of the scheme. The key terms and conditions related to the grants under this plan are as follows:

	Number of instruments	Exercise Price (INR)	Vesting period #	Contractual life of options (years)
Tranche 1	2,017,310	1.0	- 100% by 11 March 2024	3.95
Tranche 2	1,153,517	1.0	 100% by 11 March 2025 - 100% achievement of performance condition 75% by 11 March 2025 - 80% - 99% achievement of performance condition 0% by 11 March 2025 - < 80% achievement of performance condition 	
Tranche 3	1,153,517	1.0	 100% by 11 March 2026 - 100% achievement of performance condition 75% by 11 March 2026 - 80% - 99% achievement of performance condition 0% by 11 March 2026 - < 80% achievement of performance condition 	
Tranche 4	1,153,516	1.0	 100% by 11 March 2027 - 100% achievement of performance condition 75% by 11 March 2027 - 80% - 99% achievement of performance condition 0% by 11 March 2027 - < 80% achievement of performance condition 	

As per the terms of the scheme, grant date for the options granted under Tranche 2 to 4 would be achieved once the performance targets (revenue and EBITDA) are announced by the Nomination and Remuneration Committee.

(All amounts in Rupees millions except for share details and unless otherwise stated)

Exercise period:

The exercise period shall be within 3 years from the respective vesting period.

Number options granted, exercised and forfeited during the year:

		year ended arch 2023
	Number of options	Weighted Average Exercise Price (INR)
Options outstanding at beginning of year	-	-
Options granted during the year	5,477,860	1.00
Options exercised during the year	-	-
Options forfeited during the year	-	-
Options lapsed during the year	-	-
Options expired during the year	-	-
Options outstanding at the end of year	5,477,860	1.00
Options exercisable at the end of year	-	-

Weighted average remaining contractual life of outstanding options is 5.26 years.

Measurement of fair values

The fair value is determined using the Black Scholes Option Pricing Model which takes into account the exercise price, the term of the option, the share price at grant date and expected price volatility of the underlying share, the expected dividend yield and the risk free interest rate for the term of the option.

The fair value of the options and the inputs used in the measurement of the grant-date fair values of the equity-settled share based payment plans are as follows:

		Scheme 1				
	Tranche 1	Tranche 2	Tranche 3	Tranche 4		
Weighted average fair value of the options at the grant dates (INR)	145.54	145.61	145.68	145.76		
Share price at grant date (INR)	146.37	146.37	146.37	146.37		
Exercise price (INR)	1.00	1.00	1.00	1.00		
Expected volatility (weighted average volatility)	Equity Volatility: 71.60%		24.22%	EBITDA Volatility: 55.23% Equity Volatility:		
Expected life (in years)	2.5	3.5	4.5	5.5		
Expected dividend	Nil	Nil	Nil	Nil		
Risk-free interest rate (based on government bonds)	7.31%	7.37%	7.39%	7.42%		

The risk-free interest rates are determined based on the current yield to maturity of Government Bonds for the period of expected term for each tranche vesting. Expected volatility has been based on an evaluation of the historical volatility of listed closest peer companies for the historical period commensurate with the expected term. The expected life for each tranche vesting has been considered based on the average vesting term and contractual life (3 years from the date of vesting). The expected life may not necessarily be indicative of the exercise patterns that may occur. Dividend yield considered as nil as the Management do not plan to issue dividends in foreseeable future.

In accordance with the above mentioned Scheme, 31 March 2023: INR 26.06; 31 March 2022: INR Nil; 31 March 2021 - INR Nil has been charged to the Statement of Profit and Loss.

(All amounts in Rupees millions except for share details and unless otherwise stated)

51 Going concern:

The Group has a negative net worth of INR 8,076.46 million as at 31 March 2023, incurred a net loss of INR 3,389.57 million during the year ended 31 March 2023, and as of that date, the Group's current liabilities exceed its current assets by INR 6,864.59 million. As on 31 March 2023, the Group has been largely funded by loans from banks/ financial institutions. Further, the Group has contractual cash outflows of INR 8,806.25 million (excluding future contractual interest payments) due within 12 months of the balance sheet date.

In the current year, consequent to reduction in the number of COVID-19 cases and easing of all travel restrictions, the Group has witnessed a strong recovery. Starting from Q1 FY 2022-23, the Group has witnessed improved business performance in terms of Average Room Revenue (ARR) and Occupancy levels. ARR and Average Occupancy levels in FY 2022-23 and Q1 FY 2023-24 have reached INR 5,069 & 72% and INR 5,477 & 70% respectively. The Group has projected significant increase in its cash flow from operations during the years ending 31 March 2024 and 31 March 2025. The Group has a cash and bank balance of INR 1,414.02 million (excluding restricted bank deposits) and undrawn credit facilities of INR 790.97 million as on 31 March 2023.

During the current year, the Group has refinanced its high-cost borrowings from Sarvara Investment Fund I and Standard Chartered Bank at an interest rate of 19.5% p.a. and 11.75%-12.75% p.a. respectively, with Citibank, N.A and Citicorp Finance (India) Limited ("Citi refinancing") at an interest rate of 10.62% p.a.11.63% p.a. Subsequent to the year end, the Group has also refinanced its high-cost borrowings from Piramal Enterprises Limited at an interest rate of 13%-14.05% p.a. with ICICI Prudential Corporate Credit Opportunities Fund (ICICI refinancing) at an interest rate of 10.95% p.a. These re-financing arrangements will help in reducing the overall cost of borrowings for the Group.

As per the terms of the debenture trust deed dated 31 July 2023 with ICICI Prudential Corporate Credit Opportunities Fund, the Group has to reduce its secured borrowings by INR 4,000 million on or before 31 December 2023. The loan is secured by first charge on property, plant and equipment and other assets of Sheraton hotel, Hyderabad and corporate guarantee provided by the Holding Company.

During the current year, the Group has also sold two hotels from its existing portfolio and has realized an amount of INR 962.65 million against the sale. Out of the amount realized, INR 872.68 million has been used for debt reduction.

Subsequent to the year-end, SAMHI Hotels Limited ("the Holding Company") has acquired 100% of the securities held by ACIC Mauritius 1 and ACIC Mauritius 2 ('Sellers') in Duet India Hotels (Jaipur) Private Limited, Duet India Hotels (Pune) Private Limited, Duet India Hotels (Ahmedabad) Private Limited, Duet India Hotels (Hyderabad) Private Limited, Duet India Hotels (Chennai) Private Limited, Duet India Hotels (Bangalore) Private Limited, Duet India Hotels (Chennai OMR) Private Limited, ACIC Advisory Private Limited and Duet India Hotels (Navi Mumbai) Private Limited (herein collectively referred as the 'ACIC Portfolio') as part of a shares swap transaction, wherein as consideration the Holding Company has issued and alloted 37,462,680 equity shares to the Sellers. This acquisition will further enhance the Group's projected cash flow from operations during the years ending 31 March 2024 and 31 March 2025. ACIC Portfolio has a low Borrowings to Gross Assets Value ratio of 27%, which will also enable the Group to refinance its borrowings and obtain additional borrowings to meet its current obligations as and when they fall due.

Based on the expected future cash flows, the Group has projected a net cash outflow of INR 1,488.32 million in the next 12 months of the balance sheet date after considering the impact of ACIC Portfolio acquisition, ICICI refinancing referred above and drawdown of undrawn credit facilities. These projections include contractual cash outflows of non-convertible debentures amounting to INR 1,708.08 million payable to an affiliate entity of one of the existing shareholder which are due for payment within 12 months of the balance sheet date. The redemption date of these non-convertible debentures can be extended by 12 months with the consent of all the debenture holders.

The Board of Directors of the Holding Company have approved fund raise plan of upto INR 12,000 million (fresh issue) through Initial Public Offering ("IPO") of equity shares of the Holding Company. The Holding Company has filed its Draft Red Herring Prospectus (DRHP) with Securities Exchange Board of India (SEBI) and has received its obervations. The Holding Company is in the process of filing an Updated DRHP with SEBI and Prospectus with Registrar of Companies.

Accordingly, the Group expects to fund the net cash outflow position from the potential proceeds of IPO, refinancing its existing borrowings, obtaining additional borrowings post the ACIC acquisition and the management's plan to monetise few of its hotel properties, if required, to provide the Group with the desired liquidity to meet its contractual obligations and liabilities as and when they fall due in the near future.

In view of the above, the Management and Board of Directors of the Holding Company have prepared these restated consolidated financial information on a going concern basis.

52 Impairment of asset

Impairment testing for cash-generating units

In accordance with Ind AS 36 "Impairment of Assets", the Group had identified individual hotels (consisting of property, plant and equipment and intangible assets) as a separate cash generating unit for the purpose of impairment review. Management periodically assesses whether there is an indication that an asset may be impaired using a comparison between carrying value of assets in books and the recoverable value. Recoverable value is considered as higher of fair value less costs of disposal and value in use.

Recoverable amount is the value in use of the hotel and is based on discounted cash flow method which was classified as a level 3 fair value in the fair value hierarchy due to the inclusion of one or more unobservable inputs. There has been no change in the valuation technique as compared to previous years.

Based on the results of impairment testing performed as at 31 March 2020, the written down value of Property, Plant and Equipments, Right of Use Assets and Other Intangible Assets of certain hotels was reduced to recoverable values as mentioned below.

Entity	Asset	Carrying value	Recoverable value	Impairment loss
Argon Hotels Private Limited	Fairfield by Marriott - Chennai, OMR	645.26	541.41	103.85
Argon Hotels Private Limited	Caspia - Delhi, Shalimar Bagh	607.25	543.82	63.43
Barque Hotels Private Limited	Holiday Inn Express - Pune, Hinjewadi	211.38	178.59	32.79
Barque Hotels Private Limited	Holiday Inn Express - Pune, Pimpri	456.91	374.86	82.05
Barque Hotels Private Limited	Holiday Inn Express - Nashik, Ambad	214.19	169.13	45.06
Barque Hotels Private Limited	Holiday Inn Express - Chennai, OMR	587.91	494.61	93.30
Barque Hotels Private Limited	Holiday Inn Express - Hyderabad, Banjara Hills	455.12	411.19	43.93
CASPIA Hotels Private Limited	Renaissance - Ahmedabad, SG Highway	1,365.49	1,206.05	159.44
CASPIA Hotels Private Limited	Four Points by Sheraton - Vizag, City Center	1,386.31	1,220.75	165.56
SAMHI Hotels (Ahmedabad) Private Limited	Four Points by Sheraton - Ahmedabad, City Center	588.25	472.45	115.80
SAMHI Hotels Limited	Fairfield by Marriott - Bangalore, City Center	1,122.00	1,038.58	83.42
CASPIA Hotels Private Limited	Fairfield by Marriott - Coimbatore, Airport	890.56	845.60	44.96
Total		8,530.63	7,497.04	1,033.59

(All amounts in Rupees millions, unless otherwise stated)

Based on the results of impairment testing as at 31 March 2020, impairment on goodwill was recognised in respect of following hotel assets:

Entity	Asset	Gross Carrying Value	Impairment loss	Net Carrying Value
SAMHI Hotels (Gurgaon) Private Limited	Hyatt Place - Gurgaon, Udyog Vihar	1.07	-	1.07
Paulmech Hospitality Private Limited	Holiday Inn Express - Kolkata, Rajarhaat	27.70	-	27.70
Ascent Hotels Private Limited	Hyatt Regency - Pune, Nagar Road	5.08	-	5.08
Barque Hotels Private Limited	Caspia Pro - Greater NOIDA, Knowledge Park	0.88	-	0.88
Barque Hotels Private Limited	Holiday Inn Express - Ahmedabad, SG Road	3.60	-	3.60
Barque Hotels Private Limited	Holiday Inn Express - Bangalore, Whitefield	5.13	-	5.13
Barque Hotels Private Limited	Holiday Inn Express - Gurgaon, Sohna Road	15.64	-	15.64
Barque Hotels Private Limited	Holiday Inn Express - Hyderabad, Hi-tech	3.46	-	3.46
Barque Hotels Private Limited	Holiday Inn Express - Bangalore, Tumkur Road	4.40	-	4.40
SAMHI Hotels (Ahmedabad) Private Limited	Four Points by Sheraton - Ahmedabad, City Center	170.85	170.85	-
Barque Hotels Private Limited	Holiday Inn Express - Pune, Hinjewadi	3.85	3.85	-
Barque Hotels Private Limited	Holiday Inn Express - Pune, Pimpri	8.32	8.32	-
Barque Hotels Private Limited	Holiday Inn Express - Nashik, Ambad	3.90	3.90	-
Barque Hotels Private Limited	Holiday Inn Express - Chennai, OMR	10.70	10.70	-
Barque Hotels Private Limited	Holiday Inn Express - Hyderabad, Banjara Hills	8.28	8.28	-
Total		272.86	205.90	66.96

In view of the management, the primary reasons for recognition of impairment loss in respect to the aforementioned hotel properties were high carrying value of property, plant and equipment due to fair value of land recorded in books as deemed cost in prior years and certain operational issues at the hotel.

As at 31 March 2023, impairment loss recognised in books in respect to the carrying value of Property, Plant and Equipments, Right of Use Assets and Other Intangible Assets is as follows:

Entity	Asset	Impairment loss recognized in earlier years	Reversal /Adjustment	Net Impairment loss as at 31 March 2023
Argon Hotels Private Limited	Fairfield by Marriott - Chennai, OMR*	103.85	103.85	-
Argon Hotels Private Limited	Caspia - Delhi, Shalimar Bagh ***	63.43	-	63.43
Barque Hotels Private Limited	Holiday Inn Express - Pune, Hinjewadi	32.79	-	32.79
Barque Hotels Private Limited	Holiday Inn Express - Pune, Pimpri	82.05	-	82.05
Barque Hotels Private Limited	Holiday Inn Express - Nashik, Ambad	45.06	-	45.06
Barque Hotels Private Limited	Holiday Inn Express - Chennai, OMR	93.30	-	93.30
Barque Hotels Private Limited	Holiday Inn Express - Hyderabad, Banjara Hills	43.93	-	43.93
CASPIA Hotels Private Limited	Renaissance - Ahmedabad, SG Highway	159.44	-	159.44
CASPIA Hotels Private Limited	Four Points by Sheraton - Vizag, City Center	165.56	-	165.56
SAMHI Hotels (Ahmedabad) Private Limited	Four Points by Sheraton - Ahmedabad, City Center **	115.80	115.80	-
SAMHI Hotels Limited	Fairfield by Marriott - Bangalore, City Center	83.42	-	83.42
CASPIA Hotels Private Limited	Fairfield by Marriott - Coimbatore, Airport	44.96	-	44.96
Total		1,033.59	219.65	813.94

* As at 31 March 2022, Group had reclassified its Hotel's Land and Building at Fairfield by Marriott, Chennai, OMR as Assets Held for Sale. Further during the year ended 31 March 2023, the Group has sold Fairfield by Marriott - Chennai, OMR for a sales consideration of INR 322.65 (Also refer note 14 (b)).

** During the year ended 31 March 2023, the Group has sold off Four Points by Sheraton, Ahmedabad for a sales consideration of INR 640.00. The Group has remeasured the carrying value of the assets and reversed the impairment loss of INR 87.47 (net of depreciation) recorded in books in earlier years. The same has been recorded as gain on reversal of impairment and INR 122.01 as gain on sale of assets under the head 'exceptional item' in the current year.

*** During the year ended 31 March 2023, property has been transferred to SAMHI Hotels Limited ("the Holding Company").

Based on the impairment analysis carried out by the management, no further impairment loss is required to be recorded in the financial statements.

The key assumptions used in the estimation of the recoverable amount are set out below.

Assumptions

	As at	As at	As at
	31 March 2023	31 March 2022	31 March 2021
Discount rate Pre tax / Post Tax	12.34% / 12.15%	12.22% / 11.70%	11.94%/11.40%
Average Room Revenue (ARR) growth rate	4% to 26%	6% to 25%	6% to 28%
Terminal Value multiple	14 times	14 times	14 times
Occupancy rate	59% - 89%	21% - 89%	32% - 80%

Based on the impairment testing performed, the management believes that any reasonably possible change in the key assumptions would not cause the recoverable amount to be lower than carrying amount of the CGU.

(All amounts in Rupees millions, unless otherwise stated)

53 Investment property disclosures

(i) Information regarding income and expenditure of investment property

	31 March 2023	31 March 2022	31 March 2021
Rental and maintenance income derived from investment property	82.02	73.90	64.76
Less: Direct operating expenses generating rental income	(27.23)	(28.60)	(11.61)
Profit arising from investment property before depreciation and indirect expenses	54.79	45.30	53.15

(ii) The Group has no restrictions on the realisability of investment property or the remittance of income and proceeds of disposal.

(iii) Fair value measurement:

The fair value of investment property was determined by an accredited external registered valuer as defined under Rule 2 of the Companies (Registered Valuers and Valuation) Rules, 2017. The fair value measurement of the investment property has been categorised as a Level 3 fair value based on the inputs to the valuation technique used.

The fair value of the investment property is 31 March 2023: INR 924.30, 31 March 2022: INR 819.80, 31 March 2021: INR 728.70.

(iv) Valuation technique:

The Group follows discounted cash flows technique. The valuation model considers the present value of net cash flows to be generated from the property, taking into account the expected rental growth rate, vacant periods, occupancy rate, lease incentive costs such as rent-free periods and other costs not paid by tenants. The expected net cash flows are discounted using risk-adjusted discount rates.

54 Other statutory information

(i) The Group does not have any Benami property, where any proceeding has been initiated or pending against the Group for holding any Benami property.

(ii) The Group do not have any transactions with struck off companies.

(iii) The Group has borrowings from banks and financial institutions on the basis of security of current assets. However, the Group is not required to submit quarterly returns or statements with banks and financial institutions during the current or previous years.

(iv) The Group has not traded or invested in Crypto currency or Virtual Currency during the financial year.

(v) The Group has not advanced or loaned or invested funds to any other person(s) or entity(ies), including foreign entities (Intermediaries) with the understanding that the Intermediary shall:

(a) directly or indirectly lend or invest in other persons or entities identified in any manner whatsoever by or on behalf of the company (Ultimate Beneficiaries) or

(b) provide any guarantee, security or the like to or on behalf of the Ultimate Beneficiaries

(vi) The Group has not received any fund from any person(s) or entity(ies), including foreign entities (Funding Party) with the understanding (whether recorded in writing or otherwise) that the Group shall:

(a) directly or indirectly lend or invest in other persons or entities identified in any manner whatsoever by or on behalf of the Funding Party (Ultimate Beneficiaries) or

(b) provide any guarantee, security or the like on behalf of the Ultimate Beneficiaries

(vii) The Group has not entered into any such transaction which is not recorded in the books of accounts that has been surrendered or disclosed as income during the year in the tax assessments under the Income Tax Act, 1961 (such as, search or survey or any other relevant provisions of the Income Tax Act, 1961.

(viii) The Group has not granted any loans or advances in the nature of loans to promoters, directors, KMPs and the related parties (as defined under Companies Act, 2013) either severally or jointly with any other person that are repayable on demand or without specifying any terms or period of repayment.

(ix) The Group has used the borrowings from banks and financial institutions for the specific purpose for which it was taken.

(x) None of the entities in the group have been declared wilful defaulter by any bank or financial institution or government or any government authority.

(xi) The Group has complied with the number of layers prescribed under the Companies Act, 2013.

(xii) The Group has not entered into any scheme of arrangement which has an accounting impact on current or previous financial years.

(xiii) The Group has not revalued its property, plant and equipment (including right-of-use assets) or intangible assets or both during current or previous years.

55 During financial year ended 31 March 2021, the Group scrapped the plan for construction of Goregaon hotel (Mumbai, Maharashtra) and hence capital work in progress in relation to same amounting to INR 12.62 had been written off as an exceptional item. Refer Note 36.

(All amounts in Rupees millions, unless otherwise stated)

56 Restatement of financial statements

(a) During the year ended 31 March 2015, the Group issued 1,260,000 Fully Compulsory Convertible Debentures (FCCDs) of face value INR 1,000 each. These FCCDs were classified as a financial liability instrument and recorded at amortised cost.

During the year ended 31 March 2022, it was noted that measurement of FCCDs was not in line with the prevailing accounting standards. This has been corrected by restating each of the affected financial statement line items for prior period.

(b) During the year ended 31 March 2016, the Ascent Hotels Private Limited (Ascent) issued 5,896,566 Optionally convertible redeemable debentures (OCRDs) (unsecured) with a face value of INR 10 each at a premium of INR 35.23 each and 829,828 OCRDs with a face value of INR 10 each at a premium of INR 35.19 each to Vascon Engineers Limited. These OCRDs were classified as a financial liability instrument and recorded at amortised cost.

During the year ended 31 March 2023, it was noted that measurement of OCRDs was not in line with the prevailing accounting standards. This has been corrected by restating each of the affected financial statement line items for prior period.

Break up of restatement for (a) and (b)

Particulars	As at and for	the year ended 31 March 2022			
	Restatement impact	FCCD's (a)	OCRD's (b)		
EQUITY AND LIABILITIES					
Other equity	165.10	-	165.10		
Non -current Financial liabilities					
- Borrowings	(139.79)	-	(139.79)		
Other Non-current liabilities	(32.45)	-	(32.45)		
Current liabilities	7.14	-	7.14		
Expenses					
Finance costs	(7.01)	-	(7.01)		

Particulars	As at and for	As at and for the year ended 31 March 2021			
	Restatement impact	FCCD's (a)	OCRD's (b)		
EQUITY AND LIABILITIES					
Other equity	389.99	232.06	157.93		
Non -current Financial liabilities					
- Borrowings	(372.30)	(232.06)	(140.24)		
Other Non-current liabilities	(25.39)	-	(25.39)		
Current liabilities	7.70	-	7.70		
Expenses					
Finance costs	313.31	311.56	1.75		

Particulars	As at 1 April 2020				
	Restatement impact FCCD's (a) OCRD's (b)				
EQUITY AND LIABILITIES					
Other equity	703.84	543.90	159.94		

(All amounts in Rupees millions, unless otherwise stated)

1. As at and for the year ended 31 March 2022

i) EQUITY AND LIABILITIES

		Reported amount as at 31 March 2022	Restatement (Refer b above)	As at 31 March 2022 (Restated)
Equity	Other equity	(6,629.77)	165.10	(6,464.67)
Liabilities				
Non-current Liabilities				
	Financial liabilities			
	- Borrowings	23,882.00	(139.79)	23,742.21
	Other non-current liabilities	315.66	(32.45)	283.21
Current Liabilities				
	Other current liabilities	365.20	7.14	372.34
		Reported amount for	Restatement	For the year ended 31 March
		the year ended 31 March 2022	(Refer b above)	2022 (Restated)
Expenses				
-	Finance costs	3,467.10	(7.01)	3,460.09

ii) There is no impact on restated consolidated statement of cash flows on account of remeasurement of OCRD's

iii) Earnings per share (EPS)

	Reported amount for the year ended 31 March 2022	Restatement	For the year ended 31 March 2022 (Restated)
Basic earnings per share (INR)	(58.21)	0.09	(58.12)
Diluted earnings per share (INR)	(58.21)	0.09	(58.12)

(All amounts in Rupees millions, unless otherwise stated)

2. As at and for the year ended 31 March 2021

i) EQUITY AND LIABILITIES

		Reported amount as at 31 March 2021	Restatement (Refer a and b above)	As at 31 March 2021 (Restated)
Equity				
	Other equity	(2,421.15)	389.99	(2,031.16
Liabilities				
Non-current Liabilities				
	Financial liabilities			
	Borrowings	19,078.59	(372.30)	18,706.29
	Other non-current liabilities	331.01	(25.39)	305.62
Current Liabilities				
	Other current liabilities	420.45	7.70	428.15
		Reported amount for	Restatement	For the year ended 31 March
		the year ended 31 March 2021	(Refer a and b above)	2021 (Restated)
Expenses			,	
	Finance costs	2,773.98	313.31	3,087.29

ii) There is no impact on restated consolidated statement of cash flows on account of remeasurement of FCCDs and OCRD's

iii) **Earnings per share (EPS)**

		Reported amount for the year ended 31 March 2021	Restatement	For the year ended 31 March 2021 (Restated)
	Basic earnings per share (INR)	(58.52)	(4.12)	(62.64)
	Diluted earnings per share (INR)	(58.52)	(4.12)	(62.64)
3.	As at 01 April 2020			
i)	EQUITY AND LIABILITIES			

		Reported amount as at 01 April 2020	Restatement (Refer a and b above)	As at 01 April 2020 (Restated)
Equity	Other equity	2,042.93	703.84	2,746.77

4 All related disclosures for the year ended 31 March 2022 and 31 March 2021, have been restated, where applicable.

(All amounts in Rupees millions, unless otherwise stated)

57 Pursuant to amendment in Schedule III to the Companies Act, 2013, the Company has modified the classification of security deposits from "Loans" to "Other financial assets", Current maturities of long-term borrowings from "Other financial liabilities" to "Current financial liabilities - Borrowings" and classification of unbilled revenue from "Other current financial assets" to "Trade receivable". Comparative amounts in the notes to the financial statements were reclassified for consistency.

	31 Mar	ch 2022	31 Mai	rch 2021
	As per earlier reported	Revised classification	As per earlier reported	Revised classification
Assets				
Non current assets				
Financial assets				
Loans	-	-	175.20	44.29
Others	-	-	179.10	312.50
Current assets				
Financial assets				
Trade receivable	177.66	247.83	142.90	179.42
Loans	-	-	4.54	-
Others	116.94	46.77	94.90	62.95
Other current assets	-	-	2.50	-
Liabilities				
Current liabilities				
Financial liabilities				
Borrowings	-	-	147.95	5,164.02
Other financial liabilities	-	-	5,547.00	530.91

58 The shareholders' at the Annual General Meeting ('AGM") of the Company held on 22 December 2022, approved the increase of the existing authorized share capital of the Company from INR 130 to INR 250.

59 Events occurring after the Balance sheet date:

Subsequent to the year-end, the following events have occurred:

- (i) SAMHI Hotels Limited ("the Holding Company") has acquired 100% of the securities held by ACIC Mauritius 1 and ACIC Mauritius 2 ('Sellers') in Duet India Hotels (Jaipur) Private Limited, Duet India Hotels (Pune) Private Limited, Duet India Hotels (Ahmedabad) Private Limited, Duet India Hotels (Hyderabad) Private Limited, Duet India Hotels (Chennai) Private Limited, Duet India Hotels (Bangalore) Private Limited, Duet India Hotels (Chennai OMR) Private Limited, ACIC Advisory Private Limited and Duet India Hotels (Navi Mumbai) Private Limited (herein collectively referred as the 'ACIC Portfolio') as part of a swap transaction, wherein as consideration the Holding Company has issued and allotted 37,462,680 equity shares to the Sellers.
- (ii) The Group has issued notice for redemption / conversion of IFC Fully compulsory convertible debentures (FCCDs). As per the terms of the agreement, IFC has opted to receive the outstanding interest liability in cash at a later date i.e. on consummation of IPO by the Company and accordingly the carrying value of FCCDs has been converted into one equity share of INR 1 at a premium of INR 237.15. Further, as agreed between the Holding Company and IFC, the interest liability outstanding in books will be paid from the IPO proceeds. The company expects to settle this liability by 30 September 2023.
- (iii) The Group has refinanced its high-cost borrowings from Piramal Enterprises Limited @ 13% p.a. 14.05% p.a. with ICICI Prudential Corporate Credit Opportunities Fund @ 10.95% p.a which will help in reducing the overall cost of borrowing for the Group. As per the terms of the loan agreement, the Group has to reduce its secured borrowings by Rs. 4,000 million on or before 31 December 2023. The loan is secured by first charge on Property, Plant and Equipment and other assets of Sheraton hotel, Hyderabad and corporate guarantee provided by the holding company.
- 60 The Group has foreign currency payables of INR 79.71 million towards management & license fee and incentives etc. which are outstanding for more than three years as on 31 March 2023. As per Foreign Exchange Management Act, 1999 and the applicable rules/regulations, in case of any foreign currency dues which are not remitted within a period of three years, approval from Reserve Bank of India (RBI) is required. In view of the management, the Group was unable to clear these dues within the time stipulated under law due to financial difficulties encountered by the Hotel Industry on account of COVID-19. Subsequent to March 2022, the Hotel Industry has witnessed significant improvement in its cash flows and the Group has settled some of these dues and intends to settle the balance dues in the near future. Based on legal advice obtained, the Group is of the view that it will be in a position to get the necessary approvals from RBI/ Authorised Dealer (AD) banker, if any, and will not result in imposition of any penalty which will be material to these restated consolidated financial information.

(All amounts in Rupees millions, unless otherwise stated)

61 As per the MCA Notification dated August 06, 2022, the Central Government has notified the Companies (Accounts) Fourth Amendment Rules, 2022. As per the amended rules, the Group is required to maintain a backup of the books of account and other relevant books and papers in electronic mode that should be accessible in India at all times. Also, the Group is required to ensure that backup of accounts is kept on servers physically located in India on a daily basis.

The books of account along with other relevant records and papers of the Group is maintained in electronic mode, across all hotels. These are readily accessible in India at all times and currently a backup is maintained on a cloud based / physical server. Such servers are located in India, with the exception of certain softwares/ applications, for which the servers are located overseas. The Group is in the process of complying with these requirement pursuant to the amendment.

As per our examination report of even date attached.

For **B S R & Co. LLP** Chartered Accountants ICAI Firm Registration No.: 101248W/W-100022

For and on behalf of Board of Directors of SAMHI Hotels Limited

Rahul Nayar Partner Membership No.: 508605

Place: Gurugram Date: 1 September 2023 Ashish Jakhanwala Chairman, Managing Director and CEO DIN: 03304345

Place: Gurugram

Date: 31 August 2023

Rajat Mehra Chief Financial Officer

Place: Gurugram Date: 31 August 2023 Sanjay Jain Company Secretary Membership No.: F6137

Place: Gurugram Date: 31 August 2023

PRO FORMA CONDENSED FINANCIAL INFORMATION

[The remainder of this page has intentionally been left blank]



Building No. 10, 12th Floor, Tower-C DLF Cyber City, Phase - II Gurugram - 122 002, India Tel: +91 124 719 1000 Fax: +91 124 719 8613

INDEPENDENT AUDITOR'S ASSURANCE REPORT ON THE COMPILATION OF PRO FORMA CONDENSED FINANCIAL INFORMATION INCLUDED IN RED HERRING PROSPECTUS AND PROSPECTUS

The Board of Directors **SAMHI Hotels Limited** 14th Floor, Tower C, DLF Building No. 10, DLF Cyber City, Phase II, Gurugram, Haryana – 122002

01 September 2023

Report on the compilation of Pro forma Condensed Financial Information included in Red Herring Prospectus and Prospectus

We have completed our assurance engagement to report on the compilation of Pro forma Condensed Financial Information of SAMHI Hotels Limited (the "Holding Company"), its subsidiaries (the Holding Company and its subsidiaries together referred to as "SAMHI") and the following entities in the ACIC portfolio prepared by the Management of the Holding Company:

- Duet India Hotels (Chennai) Private Limited
- Duet India Hotels (Hyderabad) Private Limited
- Duet India Hotels (Pune) Private Limited
- Duet India Hotels (Bangalore) Private Limited
- Duet India Hotels (Ahmedabad) Private Limited
- Duet India Hotels (Navi Mumbai) Private Limited
- Duet India Hotels (Chennai OMR) Private Limited
- Duet India Hotels (Jaipur) Private Limited
- ACIC Advisory Private Limited

(collectively referred to as "ACIC Portfolio") (SAMHI and ACIC Portfolio are collectively referred to as "Group")

Registered Office:

The Pro forma Condensed Financial Information consists of the Pro forma Condensed Balance Sheet as at 31 March 2023, the Pro forma Condensed Statement of Profit and Loss (including other comprehensive income) for the year ended 31 March 2023 and select explanatory notes (collectively "Pro forma Condensed Financial Information"), as set out in the Red Herring Prospectus and Prospectus prepared by the Holding Company in connection with its proposed Initial Public Offer of equity shares ("IPO"). The applicable criteria on the basis of which the Management of the Holding Company has compiled the Pro forma Condensed Financial Information is described in Note 2 of Pro forma Condensed Financial Information. Because of its nature, the Pro forma Condensed Financial Information does not represent the Group's actual financial position and financial performance.

The Pro forma Condensed Financial Information has been compiled by the Management of the Holding Company to illustrate the impact of the acquisition of ACIC Portfolio as set out in Note 2 of the Pro forma Condensed Financial Information on SAMHI's financial position as at 31 March 2023 and SAMHI's financial performance for the year ended 31 March 2023 as if the acquisition of ACIC Portfolio impacting SAMHI's financial position had been consummated on 31 March 2023 and its financial performance for the year ended 31 March 2023 as if the acquisition of ACIC Portfolio had consummated at 1 April 2022. As part of this process, information about the SAMHI's financial position, financial performance have been extracted by the Management from the Holding Company's restated consolidated financial information as at and for the year ended 31 March 2023.

Information about ACIC Portfolio has been extracted and compiled by the Holding Company from:

- (i) the Ind AS Financial Statements of Duet India Hotels (Ahmedabad) Private Limited, Duet India Hotels (Chennai) Private Limited, Duet India Hotels (Hyderabad) Private Limited, Duet India Hotels (Pune) Private Limited, Duet India Hotels (Chennai OMR) Private Limited and Duet India Hotels (Jaipur) Private Limited as at and for the year ended 31 March 2023 on which S.R. Batliboi & Co. LLP, Chartered Accountants has issued their respective audit reports on 17 August 2023.
- (ii) the Ind AS Financial Statements of Duet India Hotels (Bangalore) Private Limited and Duet India Hotels (Navi Mumbai) Private Limited as at and for the year ended 31 March 2023 on which Lodha & Co, Chartered Accountants has issued their respective audit reports on 16 August 2023.
- (iii) the Ind AS Financial Statements of ACIC Advisory Private Limited as at and for the year ended 31 March 2023 on which MASA & Company, Chartered Accountants has issued their audit report on 16 August 2023.

These Ind AS Financial Statements have been prepared in accordance with the accounting principles generally accepted in India, including the Indian Accounting Standards (Ind AS) specified under Section 133 of the Companies Act 2013 ("the Act"). We have been provided access to audit reports of these other firms of chartered accountants by the Management of the Holding Company. The intragroup eliminations (between ACIC Portfolio entities) have been extracted by the Management of the Holding Company from the related party disclosures in the Ind AS Financial Statements of ACIC Portfolio.

Management's Responsibility for the Pro forma Condensed Financial Information

Management of the Holding Company is responsible for compiling the Pro forma Condensed Financial Information on the basis as set out in Note 2 to the Pro forma Condensed Financial Information which has been approved by the Board of Directors of the Holding Company on 31 August 2023. This responsibility includes the responsibility for designing, implementing and maintaining internal control relevant for compiling the Pro forma Condensed Financial Information on the basis as set out in Note 2 to the Pro forma

Condensed Financial Information that is free from material misstatement, whether due to fraud or error. The Management of the Holding Company is also responsible for identifying and ensuring that the Holding Company complies with the laws and regulations applicable to its activities, including compliance with the provisions of the laws and regulations for the compilation of Pro forma Condensed Financial Information.

Auditor's Responsibilities

Our responsibility is to express an opinion about whether the Pro forma Condensed Financial Information has been compiled, in all material respects, by the Management of the Holding Company on the basis as set out in Note 2 to the Pro forma Condensed Financial Information.

We conducted our engagement in accordance with Standard on Assurance Engagements (SAE) 3420, "Assurance Engagements to Report on the Compilation of Pro Forma Financial Information Included in a Prospectus", issued by the Institute of Chartered Accountants of India ("ICAI"). This Standard requires that the auditor comply with ethical requirements and plan and perform procedures to obtain reasonable assurance about whether the Management has compiled, in all material respects, the Pro forma Condensed Financial Information on the basis set out in Note 2 to the Pro forma Condensed Financial Information.

For purposes of this engagement, we are not responsible for updating or reissuing any reports or opinions on any historical financial information used in compiling the Pro forma Condensed Financial Information, nor have we, in the course of this engagement, performed an audit or review of the financial information used in compiling the Pro forma Condensed Financial Information.

Our work has not been carried out in accordance with the auditing or other standards and practices generally accepted in jurisdictions other than India and accordingly should not be relied upon as if it had been carried out in accordance with those standards and practices. Our work was performed solely to assist you in meeting your responsibilities in relation to your compliance with the Securities and Exchange Board of India (Issue of Capital and Disclosure Requirements) Regulations, 2018, as amended (the "ICDR Regulations").

The purpose of the Pro forma Condensed Financial Information included in the UDRHP is solely to illustrate the impact of the above-mentioned acquisition of ACIC Portfolio on the unadjusted financial information of SAMHI as if the acquisition of ACIC Portfolio had occurred at an earlier date selected for purposes of the illustration. Accordingly, we do not provide any assurance that the actual outcome of the above-mentioned acquisition as at and for the year ended 31 March 2023 would have been as presented.

A reasonable assurance engagement is to report on whether the Pro forma Condensed Financial Information has been compiled, in all material respects, on the basis of the applicable criteria which involves performing procedures to assess whether the applicable criteria used by the Management of the Holding Company in the compilation of the Pro forma Condensed Financial Information provide a reasonable basis for presenting the significant effects directly attributable to the above mentioned acquisition, and to obtain sufficient appropriate evidence about whether:

• The related pro forma adjustments give appropriate effect to those criteria; and

• The Pro forma Condensed Financial Information reflects the proper application of those adjustments to the unadjusted financial information.

The procedures selected depend on the auditor's judgement, having regard to the auditor's understanding of the nature of the Group, the event or transaction in respect of which the Pro forma Condensed Financial Information has been compiled, and other relevant engagement circumstances.

This report should not in any way be construed as re-issuance or re-dating any of the previous audit reports issued by us on the financial statements of SAMHI referred above. We have no responsibility to update our report for events and circumstances occurring after the date of the report.

The engagement also involves evaluating the overall presentation of the Pro forma Condensed Financial Information.

We believe that the evidence we have obtained is sufficient and appropriate to provide a basis for our opinion.

Opinion

In our opinion, the Pro forma Condensed Financial Information has been compiled, in all material respects, on the basis set out in Note 2 of the Pro forma Condensed Financial Information.

Emphasis of matter

We draw attention to Note 2 (c) and 2 (f) to the accompanying Pro forma Condensed Financial Information with regard to use of provisional purchase price and provisional purchase price allocation based on the fair value of the net assets acquired. All these balances specified in Note 4 to the Pro forma Condensed Financial Information considered as adjustments to Pro forma Condensed Financial Information, may change materially when the Company carries out the transaction.

Our opinion is not modified in respect of this matter.

Other Matter

The Ind AS Financial Statements of ACIC Portfolio as at and for the year ended 31 March 2023 used by the management of the Holding Company for compilation of Pro forma Condensed Financial Information were audited by other firms of Chartered accountants (auditors of ACIC Advisory Private Limited is not a peer reviewed firm, as mentioned in Note 2(g)(ii) of Pro forma Condensed Financial Information), whose reports have been furnished to us by the Management of the Holding Company and our opinion on the Pro forma Condensed Financial Information, in so far as it relates to the amounts and disclosures included in respect of Ind AS Financial Statements of ACIC Portfolio, is based solely on the reports of the other auditors.

Restriction of use

Our report is intended solely for use of the Board of Directors of the Holding Company for inclusion in the Red Herring Prospectus to be filed with Securities and Exchange Board of India ("SEBI") and the Prospectus to be filed with Registrar of Companies ("ROC") in connection with the proposed IPO. Our report should not be used, referred to, or distributed for any other purpose except with our prior consent in writing. The Pro forma Condensed Financial Information is not a complete set of financial statements of the Group prepared in accordance with the Ind AS prescribed under Section 133 of the Act, as applicable and is not intended to give a true and fair view of the financial position of the Group as at 31 March 2023, and of its financial performance (including other comprehensive income) for the year ended 31 March 2023 in accordance with the Ind AS prescribed under Section 133 of the Act, as a result, this Pro

forma Condensed Financial Information may not be suitable for any other purpose. Accordingly, we do not accept or assume any liability or any duty of care for any other purpose or to any other person to whom this report is shown or into whose hands it may come without our prior consent in writing.

For **B S R & Co. LLP** *Chartered Accountants* ICAI Firm Registration Number: 101248W/W-100022

Rahul Nayar Partner Membership Number: 508605 ICAI UDIN: 23508605BGZYIK9918

Place: Gurugram Date: 01 September 2023

	Note	SAMHI Hotels Limited	Duet India Hotels (Chennai) Private limited	Duet India Hotels (Hyderabad) Private limited	Duet India Hotels (Pune) Private limited	Duet India Hotels (Bangalore) Private limited	Duet India Hotels (Ahmedabad) Private limited	Duet India Hotels (Navi Mumbai) Private limited		Duet India Hotels (Jaipur) Private limited	ACIC Advisory Private limited	Pro forma adj Intragroup eliminations	ustments Acquisition adjustments	Pro forma Condensed Financial Information
	+ +	(1)	(2)	(3)	(4)	(5)	(6)	(7)	(8)	(9)	(10)	(11)	(12)	(Sum = 1 to 12)
ASSETS														
Non-current assets														
Property, plant and equipment	4(a)(ii)	17,974.16	320.71	1,206.97	1,413.90	0.17	812.96	-	445.72	98.74	3.61	-	1,449.48	23,726.42
Capital work-in-progress		202.13	-	-	-	-	-	120.58	-	-	-	-	· -	322.71
Right-of-use assets	4(a)(ii)	937.56	66.91	-	-	1.71	-	683.52	-	773.25	-	(1.71)	80.63	2,541.87
Investment property		146.09	-	-	-	-	-	-	-	-	-	-	-	146.09
Goodwill	4(a)(i)	66.96	-	-	-	-	-	-	-	-	-	-	4,153.96	4,220.92
Other intangible assets Financial assets		31.48	0.14	1.32	0.26	0.25	0.01	0.07	0.43	-	-	· ·	-	33.96
Investment	4(a)(iv)	-	-	752.50	1,073.39			-		_	-	(1,571.71)	(254.18)	
Loans	/(4)(1)	66.01	-	0.69	8.03	-	-			-	-	-		74.73
Other financial assets		500.13	2.75	11.12	14.15	-	15.24	0.08	10.35	1.67	0.05	-	-	555.54
Income tax assets (net)		145.81	1.89	5.90	15.60	-	0.58	-	2.68	2.52	-	-	-	174.98
Other non-current assets		87.40	1.12	4.45	0.67	-	0.87	-	2.41	-	-	-	-	96.92
Total non-current assets		20,157.73	393.52	1,982.95	2,526.00	2.13	829.66	804.25	461.59	876.18	3.66	(1,573.42)	5,429.89	31,894.14
Ct.														
Current assets Inventories		32.79	1.47	7.66	4.26	2.86			0.48	2.20		_	-	51.72
Financial assets		52.79	1.4/	/.00	4.20	2.80	-	-	0.48	2.20	-		-	51./2
Trade receivables		512.68	9.32	32.78	77.29	30.82	15.07	-	10.25	5.48	38.52	(43.27)	-	688.94
Cash and cash equivalents		1,185.49	15.28	69.61	60.38	6.87	23.08		15.97	25.19	2.78		-	1,406.12
Bank balances other than cash and cash equivalents above		128.78	-	-	50.84	-	0.19	-	-	-	-	-	-	179.81
Loans		0.26	-	0.02	-	-	-	14.52	-	-	-	(14.54)	-	0.26
Other financial assets		109.96	0.34	0.96	0.14	23.63	0.28		0.11	0.07	0.93	-	-	136.42
Current tax assets (net)		-	-	-	-	1.03	-	-	-	-	5.58		-	6.61
Other current assets		432.34 2,402.30	9.68 36.09	31.72 142.75	17.25 210.16	0.61	12.60 51.22		17.65	14.49 47.43	7.71		-	524.38 2,994.26
Assets held for sale		2,402.30	30.09	142.75	210.10	03.82	51.22	10.00	44.40	47.43	55.52	(77.49)	-	70.00
Total current assets		2,472.30	36.09	142.75	210.16	65.82	51.22	16.00	44.46	47.43	55.52	(77.49)		3,064.26
		2,112100	20103	112000	210110	0010-		10100			0002	(/////		0,001120
TOTAL ASSETS		22,630.03	429.61	2,125.70	2,736.16	67.95	880.88	820.25	506.05	923.61	59.18	(1,650.91)	5,429.89	34,958.40
EQUITY AND LIABILITIES														
Equity														
Equity share capital	4(a)(v)	85.33	40.46	49.90	181.56	23.67	30.10	55.67	44.55	69.97	0.10	(125.64)	(370.34)	85.33
Instruments entirely equity in nature	4(a)(v)	-	345.47	1,626.52	2,924.32	-	647.98		580.64	753.08	-	(635.62)	(6,242.39)	-
Other equity	4(a)(v)	(8,161.79)	(330.87)	(299.64)	(1,542.78)	4.72	(269.33)		(717.39)	(263.08)	(36.28)		12,162.44	461.99
Total equity		(8,076.46)	55.06	1,376.78	1,563.10	28.39	408.75	550.64	(92.20)	0.97	(36.18)	(1,340.24)	5,549.71	547.32
Liabilities														
Non-current liabilities														
Financial liabilities														
Borrowings	4(a)(vi)	20,552.81	314.04	508.62	942.47	-	406.25	231.12	484.10	306.62	-	(231.12)	(77.27)	23,437.64
Lease liabilities		448.10	-	-	-	0.96	-	-	-	-	-	(0.96)	-	448.10
Trade payables														
- total outstanding dues of micro enterprises and small enterprises		-	-	-	-		-	-	-	-	-	-	-	-
 total outstanding dues of creditors other than micro enterprises and small enterprises 		13.64	-	-	-	-	-	-	-	-	-	-	-	13.64
Other financial liabilities		40.99	-	_							-		-	40.99
Provisions		52.54	1.11	3.00	5.13	2.05	1.59		1.44	2.25	5.09		-	74.21
Deferred tax liabilities (net)		-	-	-	-	-	-	38.05	-		-	-	-	38.05
Other non-current liabilities		261.52	-	40.92	-	-	-	-	-	-	-	-	-	302.44
Total non-current liabilities		21,369.60	315.15	552.54	947.60	3.01	407.84	269.17	485.54	308.87	5.09	(232.08)	(77.27)	24,355.07
C														
Current liabilities Financial liabilities														
Borrowings		6,346.95	8.05	55.39	45.93		10.42	-	10.63	10.20		_		6,487.57
Lease liabilities		92.47	- 0.05	-	- 45.95	1.10	10.42		10.05	- 10.20	-	(1.10)	-	92.47
Trade payables		2.17										(2.17
- total outstanding dues of micro enterprises and small enterprises		73.74	1.53	0.73	2.47	1.85	2.66	-	1.30	1.29	0.70	-	-	86.27
- total outstanding dues of creditors other than micro enterprises and small		1,326.09	32.26	52.97	94.85	32.27	31.49		39.10	30.51	17.49	(11.34)	-	1,645.69
enterprises														
Other financial liabilities	4(a)(iv)	1,107.26	4.69	14.47	70.63	0.96	6.65		16.27	7.34	66.78	(66.15)	(42.55)	
Other current liabilities		359.55	5.07	35.27	10.57		8.88			1 1	4.15		-	447.57
Provisions		30.83	7.80	37.55	1.01	0.14			26.82		1.15		-	109.72
Total current liabilities		9,336.89	59.40	196.38	225.46	36.55	64.29	0.44	112.71	54.77	90.27	(78.59)	(42.55)	10,056.01
TOTAL EQUITY AND LIABILITIES		22,630.03	429.61	2,125.70	2,736.16	67.95	880.88	820.25	506.05	923.61	59.18	(1,650.91)	5,429.89	34,958.40
		22,00 3100	01	2,125.70	2,					20.01	27.10	(1,000)1)	0,127.07	21,20,40

Note : The above statement should be read with notes to Pro forma Condensed Financial Information.

As per our compilation report of even date attached

SAMHI Hotels Limited Pro forma Condensed Balance Sheet as at 31 March 2023 (All amounts in rupees millions, unless otherwise stated)

For BSR&Co.LLP Chartered Accountants ICAI Firm Registration No.: 101248W/W-100022 For and on behalf of Board of Directors of SAMHI Hotels Limited

Rahul Nayar Partner Membership No.: 508605

Place: Gurugram Date: 01 September 2023

Ashish Jakhanwala Chairman, Managing Director and CEO DIN: 03304345

Rajat Mehra Chief Financial Officer

Sanjay Jain Senior Director-Corporate Affairs & Company Secretary Membership No.: F6137

Place: Gurugram Date: 31 August 2023

Place: Gurugram Date: 31 August 2023

426

Place: Gurugram Date: 31 August 2023

SAMHI Hotels Limited Pro forma Condensed Statement of Profit and Loss for the year ended 31 March 2023 (All amounts in rupees millions, unless otherwise stated)

	Note	SAMHI Hotels Limited	Duet India Hotels (Chennai) Private limite	Duet India Hotels (Hyderabad) Private	Duet India Hotels (Pune) Private limited	Duet India Hotels (Bangalore) Private	Duet India Hotels (Ahmedabad) Private	Duet India Hotels (Navi Mumbai) Private limited		Duet India Hotels (Jaipur) Private limited	ACIC Advisory Privat limited			Pro forma Condensed Financial
				limited		limited	limited		limited			Intragroup eliminations	Acquisition adjustments	Information
		(1)	(2)	(3)	(4)	(5)	(6)	(7)	(8)	(9)	(10)	(11)	(12)	(Sum = 1 to 12)
Income Revenue from operations		7,385.70	147.95	523.16	546.55	149.05	239.63		145.12	233.25	38.20	(80.52)	-	9,328.09
Other income		228.50	2.86	13.17	7.16	0.07	2.12	50.66	6.62	3.46			-	315.57
Total income		7,614.20	150.81	536.33	553.71	149.12	241.75	50.66	151.74	236.71	39.15	5 (80.52)	-	9,643.66
Expenses														
Cost of materials consumed		579.65	10.56	45.94	43.22	91.57	15.32	-	7.16	13.73		(32.76)	-	774.39
Employee benefits expense		1,229.79	26.56	61.71	84.21	39.39	44.79	-	34.94	45.71	39.84		-	1,599.54
Other expenses		3,198.81 5,008.25	94.93		279.03 406.46	38.74 169.70	109.52 169.63	2.26 2.26	89.70 131.80	121.82 181.26			-	4,155.09 6,529.02
		5,008.25	132.05	536.01	400.40	109.70	109.03	2.26	131.80	181.20	/0.80	(79.26)	-	6,529.02
Earnings/ (loss) before finance cost, depreciation and amortisation, impairment loss on investments, tax, and exceptional items		2,605.95	18.76	200.32	147.25	(20.58)	72.12	48.40	19.94	55.45	(31.71	(1.26)	-	3,114.64
Finance costs		5,220.60	40.47	95.26	129.96	0.68	52.69	30.20	75.14	41.63		(0.30)		5,686.33
Depreciation and amortisation expense	4(a)(iii)	962.77	33.49		44.13	1.09	24.17	12.24		15.91	0.23		97.99	1,295.98
Provision for impairment of long term investments	4(a)(iv)	-	-	-	195.92	-	-	-	-	-	-	(2.79)	(193.13)	-
		6,183.37	73.96	170.73	370.01	1.77	76.86	42.44	104.58	57.54	0.23	3 (4.04)	(95.14)	6,982.31
(Loss)/ profit before tax and exceptional items		(3,577.42)	(55.20)	29.59	(222.76)	(22.35)	(4.74)	5.96	(84.64)	(2.09)	(31.94	4) 2.78	95.14	(3,867.67)
Exceptional items gain		(191.84)	-	-	-	-	-	-	-	-	-	-	-	(191.84)
(Loss)/ profit before tax		(3,385.58)	(55.20)	29.59	(222.76)	(22.35)	(4.74)	5.96	(84.64)	(2.09)	(31.94	1) 2.78	95.14	(3,675.83)
Tax expense/(income)														
Current tax		0.28	-	-	-	(9.41)	-	-	-	-	-	-	-	(9.13)
Deferred tax charge/ (credit)		0.28	(0.03)		(0.03)	(0.01) (9.42)	(0.09)			(0.01)			-	(7.67)
(Loss)/ profit for the year		(3,385.86)	(55.17)	29.62	(222.73)	(12.93)	(4.65)	13.22	(84.59)	(2.08)	(31.79	2.78	95.14	(3,659.03)
Other comprehensive income/(loss) Items that will not be reclassified to profit or loss														
- Re-measurement gain/(loss) on defined benefit obligations		(3.71)	0.13	0.13	0.11	0.02	0.35	-	0.18	0.04	0.60		-	(2.15)
- Income tax relating to items mentioned above		-	(0.03)		(0.03)		(0.09)		(0.05)	(0.01)			-	(0.41)
Other comprehensive income/(loss), net of tax		(3.71)	0.10	0.10	0.08	0.01	0.26	-	0.13	0.03	0.44	-	-	(2.56)
Total comprehensive (loss)/ income for the year		(3,389.57)	(55.07)	29.72	(222.65)	(12.92)	(4.39)	13.22	(84.46)	(2.05)) (31.34	4) 2.78	95.14	(3,661.59)
(Loss)/ profit attributable to:														
Owners of the Group Non-controlling interest		(3,385.86)	(55.17)	29.62	(222.73)	(12.93)	(4.65)	13.22	(84.59)	(2.08)	(31.79	2.78	95.14	(3,659.03)
(Loss)/ profit for the year		(3,385.86)	(55.17)	29.62	(222.73)	(12.93)	(4.65)	13.22	(84.59)	(2.08)	(31.79	2.78	95.14	(3,659.03)
Other comments in income ((lear) attailed attained attai														
Other comprehensive income/ (loss) attributable to: Owners of the Group		(3.71)	0.10	0.10	0.08	0.01	0.26	-	0.13	0.03	0.44		_	(2.56)
Non-controlling interest		- (5.71)	-	-	-	-	-		-	-	-		_	-
Other comprehensive income/(loss) for the year		(3.71)	0.10	0.10	0.08	0.01	0.26	-	0.13	0.03	0.44	-	-	(2.56)
Total comprehensive (loss)/ income attributable to:														
Owners of the Group		(3,389.57)	(55.07)	29.72	(222.65)	(12.92)	(4.39)	13.22	(84.46)	(2.05)	(31.34	4) 2.78	95.14	(3,661.59)
Non-controlling interest		-	-	-	-	-	-	-	-	-	-	-	-	
Total comprehensive income/(loss) for the year		(3,389.57)	(55.07)	29.72	(222.65)	(12.92)	(4.39)	13.22	(84.46)	(2.05)	(31.34	4) 2.78	95.14	(3,661.59)
Earnings/ (loss) per equity share (Face value of INR 1 each) (Refer note 5)		(42.03)												(47.40)
Basic [INR] Diluted [INR]		(43.93) (43.93)												(47.48) (47.48)
Share [r.n]		(45.55)	I											(-76)

Note : The above statement should be read with notes to Pro forma Condensed Financial Information.

As per our compilation report of even date attached

For BSR&Co.LLP Chartered Accountants ICAI Firm Registration No.: 101248W/W-100022 For and on behalf of Board of Directors of SAMHI Hotels Limited

Rahul Nayar Partner Membership No.: 508605

Place: Gurugram Date: 01 September 2023

Ashish Jakhanwala Chairman, Managing Director, and CEO DIN: 03304345

Rajat Mehra Chief Financial Officer

Sanjay Jain Senior Director-Corporate Affairs & Company Secretary Membership No.: F6137

Place: Gurugram Date: 31 August 2023

Place: Gurugram Date: 31 August 2023

Place: Gurugram Date: 31 August 2023

SAMHI Hotels Limited

Notes to the Pro forma Condensed Financial Information for the year ended 31 March 2023 (All amounts in rupees millions, unless otherwise stated)

1 Background

SAMHI Hotels Limited ('the Holding Company' or 'the Company') is a Company domiciled in India. The Company was incorporated in India on 28 December 2010 as per the provisions of Indian Companies Act and is limited by shares.

The Restated Consolidated Financial Information as at and for the year ended 31 March 2023 comprises the Company and its subsidiaries (the Holding Company and its subsidiaries together referred to as "SAMHI").

SAMHI comprises the following subsidiaries (including step-down subsidiary):

- SAMHI JV Business Hotels Private Limited ('SAMHI JV')
- SAMHI Hotels (Gurgaon) Private Limited ('SAMHI Gurgaon')
- Barque Hotels Private Limited ('Barque')
- SAMHI Hotels (Ahmedabad) Private Limited ('SAMHI Ahmedabad')
 CASPIA Hotels Private Limited ('CASPIA')
- Paulmech Hospitality Private Limited ('Paulmech') (step-down subsidiary)
- Ascent Hotels Private Limited ('Ascent')
- Argon Hotels Private Limited ('Argon')

SAMHI is a hotel development and investment Group with focus on operating internationally branded hotels across key cities in the Indian sub-continent.

2 Background of transaction and basis of preparation

- (a) The Board of Directors of SAMHI Hotels Limited at their meeting held on 27 March 2023 approved a Share Subscription and Purchase agreement ("SSPA") between SAMHI Hotels Limited and ACIC Mauritius 1, ACIC Mauritius 1 and ACIC Mauritius 2 are collectively referred as "Sellers") and ACIC Target entities ("ACIC Portfolio", as listed below) to acquire the entire shareholding in the ACIC Portfolio ("Acquisition"). SAMHI and ACIC Portfolio entities are collectively referred to as "Group".
 - Duet India Hotels (Chennai) Private limited
 - Duet India Hotels (Hyderabad) Private limited
 - Duet India Hotels (Pune) Private limited
 Duet India Hotels (Bangalore) Private limited
 - Duet India Hotels (Ahmedabad) Private limited
 - Duet India Hotels (Navi Mumbai) Private limited
 - Duet India Hotels (Chennai OMR) Private limited
 - Duet India Hotels (Jaipur) Private limited
 - ACIC Advisory Private limited

Subsequent to the year ended 31 March 2023, SAMHI Hotels Limited ("the Holding Company") has acquired 100% of the securities held by Sellers in ACIC Portfolio as part of a swap transaction, wherein as consideration the Holding Company has issued and allotted 37,462,680 equity shares of face value INR 1 each at a premium of INR 237.15 to the Sellers.

- (b) The Pro forma condensed financial information has been prepared by the management of the Company in accordance with the requirements of clause (11)(I)(B)(iii) of Part A of Schedule VI of the Securities and Exchange Board of India (Issue of Capital and Disclosure Requirements) Regulations, 2018, as amended to date (the "SEBI Regulations") issued by the Securities and Exchange Board of India (the "SEBI"), to reflect the impact of the acquisition and to reflect the transactions for the full financial year ended 31 March 2023.
- (c) The Pro forma Condensed Financial Information as at and for the year ended 31 March 2023 has been prepared to reflect the impact of the Acquisition of the ACIC Portfolio as a going concern. The Pro forma Condensed Financial Information was approved by the Board of Directors of the Company on 31 August 2023. The purchase consideration (equity settled) is formula driven and is subject to change based on certain financial numbers (borrowings, cash and working capital) on the date of acquisition.
- (d) The Pro forma Condensed Financial Information comprises Pro forma condensed balance sheet as at 31 March 2023, Pro forma condensed statement of profit and loss for the year ended 31 March 2023 and notes to the Pro forma Condensed Financial Information (hereinafter referred as 'Pro forma Condensed Financial Information'). The accounting policies have been consistently followed throughout the period presented in the Pro forma Condensed Financial Information. The Pro forma Condensed Financial Information has been prepared specifically for inclusion in the Red Herring Prospectus to be filed by the Company in connection with the proposed Initial Public Offering ("IPO") to reflect the impact of Acquisition.

Because of their nature, the Pro forma Condensed Financial Information addresses a hypothetical situation and therefore, does not represent the Group's factual financial position or results. These are not intended to be indicative of expected results or operations in the future periods or the future financial position of the Group.

(e) The Restated Consolidated Financial Information has been adjusted in the Pro forma Condensed Financial Information to give effect to Pro forma events relating to the Company's Acquisition of the ACIC Portfolio that are a) directly attributable to the Acquisition, b) factually supportable and c) with regard to the Pro forma Condensed Statement of Profit and Loss, expected to have continuing impact on the combined results following the Acquisition.

Further, the Pro forma condensed statement of profit and loss for the year ended 31 March 2023 give effect to this transaction as if it has occurred at the beginning of the period i.e. on 1 April 2022. The Pro forma condensed balance sheet as on 31 March 2023 gives effect to this transaction as if it has occurred at the beginning of the period i.e. on 1 April 2022. The Pro forma condensed balance sheet as on 31 March 2023 gives effect to this transaction as if it has occurred at the beginning of the period i.e. on 1 April 2022. The Pro forma condensed balance sheet as on 31 March 2023 gives effect to this transaction as if it has occurred on 31 March 2023.

- (f) The Pro forma Condensed Financial Information has been prepared using the principles as prescribed under Ind AS 103 "Business Combinations" wherein the Acquisition of the ACIC Portfolio has been accounted for under the acquisition method in accordance with Ind AS 103 'Business Combinations'. Accordingly, the Company has provisionally allocated the purchase consideration to the estimated fair value of assets acquired and liabilities assumed from the ACIC Portfolio and recognised the difference between purchase consideration and net assets as Goodwill in the Pro forma Condensed Financial Information as at 31 March 2023.
- (g) The Pro forma Condensed Financial Information has been prepared taking into consideration:
 - i) The Restated Consolidated Financial Information of SAMHI Hotels Limited as at and for the year ended 31 March 2023;

ii) The Ind AS Financial Statements of the ACIC Portfolio entities included in the Pro forma Condensed Financial Information as at and for the year ended 31 March 2023 which were adopted by the Board of Directors of the respective ACIC Portfolio entities on 17 August 2023 except for ACIC Advisory Private limited and Duet India Hotels (Navi Mumbai) Private limited which were adopted by the Board of Directors on 16 August 2023. These Ind AS Financial Statements are audited by other firms of Chartered accountants which are peer reviewed firms except for the auditors of ACIC Advisory Private limited (having total assets of INR 59.18 million as at 31 March 2023 and total income of INR 39.15 million for the year ended 31 March 2023), which is not material to the overall transaction.

The management of ACIC Portfolio entities has voluntarily adopted Indian Accounting Standards in the year ending 31 March 2023 and the Ind AS Financial Statements of the ACIC Portfolio entities have been prepared in accordance with recognition and measurement principles prescribed under Section 133 of the Companies Act, 2013 read with the rule 3 of the Companies (Indian Accounting Standards) Rules, 2015 and the Companies (Indian Accounting Standards) (Amendment) Rules 2016 issued thereunder, principles of Ind AS 101, and other accounting principles generally accepted in India ("Ind AS").

The management of ACIC Portfolio entities had issued Financial Statements of each of the ACIC Portfolio entities up to and including the year ended 31 March 2022 in accordance with the accounting principles generally accepted in India, as per the Accounting Standards specified under section 133 of the Companies Act, 2013 read with paragraph 7 of the Companies (Accounts) Rules, 2014 ('Indian GAAP').

The preparation of the Ind AS Financial Statements of ACIC Portfolio entities resulted in changes to the accounting policies as compared to most recent annual financial statements prepared under Indian GAAP. The accounting policies have been applied consistently to all periods presented in these Ind AS Financial Statements. They have also been applied in preparing the Ind AS opening Balance Sheet as at 1 April 2021 (date of transition) for the purpose of transition to Ind AS required by Ind AS 101. The impact arising from the adoption of Ind AS on the date of transition has been adjusted in Retained Earnings.

iii) The accounting policies adopted for the preparation of the Ind AS Financial Statements of the ACIC Portfolio entities are aligned with the SAMHI's accounting policies.

iv) Adjustments to the Pro forma Condensed Financial Information arising from intragroup transactions within the ACIC Portfolio entities which have been extracted by the Management of the Company from the related party disclosures in the Ind AS Financial Statements of ACIC Portfolio entities as at and for the year ended 31 March 2023.

v) Adjustments to recognise the impact of allocation of proposed purchase consideration payable by the Company;

- (h) The Pro forma adjustments are based on available information and assumptions that the management of the Company believes to be reasonable. Such Pro forma Condensed Financial Information has not been prepared in accordance with generally accepted accounting principles including accounting standards and practices generally accepted in other jurisdictions and accordingly should not be relied upon as if it had been prepared in accordance with those principles and standards. Accordingly, the degree of reliance placed by anyone in other jurisdictions on such Pro forma condensed information should be limited. In addition, the rules and regulations related to the preparation of Pro forma Condensed Financial Information in other jurisdictions may also vary
- significantly from the basis of preparation of these Pro forma Condensed Financial Information as set out in these notes.
- (i) The Pro forma condensed financial information has been prepared assuming that this transaction would result into acquisition of all assets and liabilities relating to the ACIC Portfolio entities except for the assets and liabilities of the entity "Duet JKM India Hotels (Indore) Private Limited" (subsidiary of Duet India Hotels (Pune) Private Limited).
- (j) All amounts have been rounded off to the nearest million with two decimals, unless otherwise indicated.
- 3 The purpose of the Pro forma Condensed Financial Information is to reflect the impact of Acquisition of ACIC Portfolio business as set out in the basis of preparation paragraph and to solely illustrate the impact of significant events on the historical consolidated financial statements of the Company, as if the event had occurred at an earlier date selected for the purposes of illustration and based on the judgements and assumptions of the management of the Company to reflect the hypothetical impact. Further, because of its hypothetical nature, this does not provide any assurance or indication that any event will take place in the future and may not be indicative of the Pro forma Financial Information of the Company as at and for the year ended 31 March 2023 or any future periods. The actual balance sheet and statement of profit and loss may differ significantly from the Pro forma amounts reflected herein due to variety of factors.

SAMHI Hotels Limited

Notes to the Pro forma Condensed Financial Information for the year ended 31 March 2023 (All amounts in rupees millions, unless otherwise stated)

4 Pro forma adjustments

At this point in time, purchase consideration in respect of the Acquisition of ACIC Portfolio business is formula driven and is subject to change based on certain financial numbers (borrowings, cash and working capital) on the date of acquisition.

The following Pro forma adjustments have been made in the Pro forma Condensed Financial Information :

a) Acquisition adjustments

(i) Provisional purchase price allocation

Goodwill has been calculated based on the provisional purchase price allocation ("PPA") of the fair value of net assets of the ACIC Portfolio business acquired.

Accordingly, an amount of INR 4,153.96 for the year ended 31 March 2023, being the excess of the purchase consideration over its fair value of assets and liabilities has been recognised as Goodwill.

The following table summarizes the allocation of the provisional purchase price and the Goodwill arrived at (in rupees million):

	As at 31 March 2023									
Particulars	Duet India Hotels (Chennai) Private Limited	Duet India Hotels (Hyderabad) Private Limited	Duet India Hotels (Pune) Private Limited	Duet India Hotels (Bangalore) Private Limited	Duet India Hotels (Ahmedabad) Private Limited	Duet India Hotels (Navi Mumbai) Private Limited	Duet India Hotels (Chennai OMR) Private Limited	Duet India Hotels (Jaipur) Private Limited	ACIC Advisory Private Limited	Total
Non current assets	439.22	1,420.17	1,641.00	0.49	1,231.02	828.67	721.03	1,297.08	3.64	7,582.32
Current assets	32.43	141.62	210.16	63.52	44.06	1.48	42.02	39.67	17.00	591.94
Total assets	471.64	1,561.79	1,851.16	64.01	1,275.08	830.15	763.05	1,336.75	20.64	8,174.26
Non current liabilities	315.15	552.54	880.90	2.05	397.30	38.05	485.54	308.87	5.09	2,985.48
Current liabilities	56.97	196.38	163.50	35.45	64.29	0.44	108.69	54.77	38.48	718.96
Total liabilities	372.12	748.92	1,044.39	37.50	461.59	38.49	594.23	363.64	43.57	3,704.44
Net assets acquired	99.52	812.87	806.77	26.52	813.49	791.66	168.82	973.11	(22.93)	4,469.82
Consideration (assumed to be paid through issue of equity shares), also refer note 2(c)	345.41	2,248.87	2,039.10	532.87	1,134.75	830.47	305.08	1,153.45	33.78	8,623.78
Pro forma Goodwill	245.89	1,436.00	1,232.33	506.35	321.25	38.81	136.26	180.34	56.71	4,153.96

The Company has used the services of an external expert to carry out a provisional PPA of the purchase consideration to be paid to the ACIC Portfolio entities. Consequently, the values of assets and liabilities acquired and the resultant Goodwill could be materially different once the PPA valuation is completed. The final allocation could differ materially from the provisional allocations used in the pro forma adjustments. The final allocation may include (1) changes in fair values of property, plant and equipment, (2) changes in allocations to Goodwill and (3) other changes to assets and liabilities.

(ii) Reflects the fair value adjustment in the Property, plant and equipment and Right-of-use assets.

(iii) The estimated increase in depreciation on account of fair value adjustment in the Property, plant and equipment and Right-of-use assets.

- (iv) Balances of Duet India Hotels (Pune) Private limited in column (4) includes the carrying value of investment in Duet JKM India Hotels (Indore) Private Limited (subsidiary of Duet India Hotels (Pune) Private Limited) and advance received for sale of investments (included in 'other financial liabilities'). As these assets and liabilities are not part of the Acquisition, the carrying value of these assets and liabilities has been adjusted in 'other equity'. Further, the provision for impairment of long term investments recognised during the year ended 31 March 2023 with respect to investment in Duet JKM India Hotels (Indore) Private Limited has been reversed.
- (v) Adjustments to recognise the impact of provisional purchase consideration payable for the Acquisition as reduced by the net assets of the ACIC Portfolio entities. The purchase consideration is formula driven and is subject to change and acquisition adjustments recorded in these Pro forma Condenced Financial Information does not include the impact of withholding taxes, if any.
- (vi) Represents reversal of liability component of compound financial instruments held by the existing shareholders of ACIC Portfolio entities.
- (vii) Tax adjustment on the pro forma adjustments have not been considered as income tax is assessed at the level of individual entities.

b) Intragroup eliminations

- The intragroup eliminations (between ACIC Portfolio entities) have been extracted by the Management of the Holding Company from the related party disclosures in the Ind AS Financial Statements of ACIC Portfolio entities and have been eliminated from the Pro forma Condensed Financial Information.
- 5 The aforesaid transaction involves issue of equity shares to the Sellers in lieu of such Acquisition. The number of equity shares to be issued under the said transaction were not known at 31 March 2023. Hence, no adjustment of this transaction has been considered in the weighted average equity shares used for the computation of earnings per equity share.

As per our compilation report of even date attached

For **B S R & Co. LLP** Chartered Accountants ICAI Firm Registration No.: 101248W/W-100022

Rahul Nayar Partner Membership No.: 508605 For and on behalf of Board of Directors of SAMHI Hotels Limited

Ashish Jakhanwala Chairman, Managing Director and CEO DIN: 03304345 **Rajat Mehra** Chief Financial Officer Sanjay Jain Senior Director-Corporate Affairs & Company Secretary Membership No.: F6137

Place: Gurugram Date: 01 September 2023 Place: Gurugram Date: 31 August 2023 Place: Gurugram Date: 31 August 2023 Place: Gurugram Date: 31 August 2023

OTHER FINANCIAL INFORMATION

The standalone audited financials of our Company and Subsidiaries (collectively the "Audited Financial Statements") for the years ended March 31, 2023, March 31, 2022 and March 31, 2021 are available at http://www.samhi.co.in/pdf/subsidiaryfinancial-results.pdf.

Our Company is providing a link to this website solely to comply with the requirements specified in the SEBI ICDR Regulations. The Audited Financial Statements do not constitute, (i) a part of this Red Herring Prospectus; or (ii) a red herring prospectus, prospectus, a statement in lieu of a prospectus, an offering circular, an offering memorandum, an advertisement, an offer or a solicitation of any offer or an offer document to purchase or sell any securities under the Companies Act 2013, the SEBI ICDR Regulations, or any other applicable law in India or elsewhere in the world. The Audited Financial Statements should not be considered as part of information that any investor should consider to subscribe for or purchase any securities of our Company or any of its subsidiaries, or any entity in which it or its shareholders have significant influence (collectively, the "**Group**") and should not be relied upon or used as a basis for any investment decision. None of the Group or any of its advisors, nor any BRLMs or the Selling Shareholders, nor any of their respective employees, directors, affiliates, agents or representatives accept any liability whatsoever for any loss, direct or indirect, arising from any information presented or contained in the Audited Financial Statements, or the opinions expressed therein.

	D (1	D	(₹ in million)
Particulars	For the year ended March 31, 2023	For the year ended March 31, 2022	For the year ended March 31, 2021
Earnings/(losses) per equity share	2025	51, 2022	2021
Basic and Diluted EPS	(43.93)	(58.12)	(62.64)
Return on Net Worth	N.A	N.A	N.A
Net asset value per equity share	(113.07)	(92.12)	(33.99)
Weighted average number of equity shares	77,071,295	76,270,704	76,270,704
Adjusted EBITDA	2,605.95	217.93	(597.14)
Restated loss for the year	(3,385.86)	(4,432.53)	(4,777.27)
Equity share capital as per Restated Consolidated Financial Information (I)	85.33	76.27	76.27
Other equity as per Restated Consolidated Financial Information (II)	(8,161.79)	(6,464.67)	(2,031.16)
Capital reserve (III)	637.87	637.87	637.87
Net worth (I+II-III)	(8,714.33)	(7,026.27)	(2,592.76)

RESTATED CONSOLIDATED STATEMENT OF ACCOUNTING RATIOS

Notes:

The ratios on the basis of Restated Consolidated Financial Information have been computed as below:

Basic Earnings(loss) per share		
(₹)	=	Restated net loss attributable to equity shareholders
		Weighted average number of equity shares outstanding during the year
Diluted Earnings(loss) per share		
(₹)	=	Restated net loss attributable to equity shareholders
		Weighted average number of dilutive equity shares outstanding during the year
Return on Net Worth	=	Restated loss for the year
		Net worth
Net Asset Value (NAV) per equity		
share (₹)	=	Net worth
		Weighted average number of equity

shares outstanding during the year

Reconciliation of Non-GAAP Measures

Reconciliation for the following Non-GAAP financial measures included in this Red Herring Prospectus, are as set out below:

1. Reconciliation of Net Worth and Return on Net Worth

			(₹ in million)
Particulars	As at and for the year ended March 31, 2023	As at and for the year ended March 31, 2022	As at and for the year ended March 31, 2021
Equity Share Capital as per Restated Consolidated Financial Information (I)	85.33	76.27	76.27
Other Equity as per Restated Consolidated Financial Information (II)	(8,161.79)	(6,464.67)	(2,031.16)
Capital reserve (III)	637.87	637.87	637.87
Net Worth (IV=I+II-III)*	(8,714.33)	(7,026.27)	(2,592.76)
Restated loss for the year (V)	(3,385.86)	(4,432.53)	(4,777.27)
Return on Net Worth (VI=V/IV) **	NA	NA	NA
*Net Worth = Fauity share capital + Other equity - Capital reserve			

*Net Worth = Equity share capital + Other equity - Capital reserve. **Return on net worth = Restated loss for the year / Net Worth.

2. Reconciliation of Net Asset Value per Equity Share

			(₹ in million)
Particulars	As at	As at	As at
	March 31, 2023	March 31,	March 31, 2021
		2022	

Equity Share Capital as per Restated Consolidated Financial	85.33	76.27	76.27
Information (I)			
Other Equity as per Restated Consolidated Financial	(8,161.79)	(6,464.67)	(2,031.16)
Information (II)			
Capital reserve (III)	637.87	637.87	637.87
Net Worth (IV=I+II-III)	(8,714.33)	(7,026.27)	(2,592.76)
Weighted average number of equity shares (V)	77,071,295	76,270,704	76,270,704
Net Asset Value per Equity Share (₹) (VI=IV/V*10^6)*	(113.07)	(92.12)	(33.99)
	C 1 1	1. 1 . 1	

*Net Asset Value per Equity Share: Net Worth / Weighted average numbers of equity shares outstanding during the year.

3. Reconciliation of Restated loss for the year to EBITDA, Adjusted EBITDA, Adjusted EBITDA Margin and Adjusted EBITDA from Assets

			(₹ in million)
Particulars	For the year	For the year	For the year
	ended March	ended March 31,	ended March 31,
	31, 2023	2022	2021
Restated loss for the year (I)	(3,385.86)	(4,432.53)	(4,777.27)
Add:			
Finance costs (II)	5,220.60	3,460.09	3,087.29
Tax expense/(benefit) (III)	0.28	0.28	(37.73)
Depreciation and amortisation expense (IV)	962.77	1,006.03	1,117.95
EBITDA* (V=I+II+III+IV)	2,797.79	33.87	(609.76)
Exceptional items (gain)/loss (VI)	(191.84)	184.06	12.62
Adjusted EBITDA** (VII=V+VI)	2,605.95	217.93	(597.14)
Total income (VIII)	7,614.20	3,331.04	1,792.50
Adjusted EBITDA Margin*** (VII/VIII) (in %)	34.22%	6.54%	(33.31)%
Adjusted EBITDA (VII)	2,605.95	217.93	(597.14)
Corporate Expenses (IX)	199.50	224.69	243.20
Adjusted EBITDA from Assets**** (X = VIII+IX)	2,805.45	442.62	(353.94)

*EBITDA = Restated loss for the year + Finance Costs + Tax expense/(benefit) + Depreciation and Amortisation expense

** Adjusted EBITDA = Restated loss for the year + Finance Costs + Tax expense/(benefit) + Depreciation and Amortisation expense + Exceptional Items (gain)/loss.

*** Adjusted EBITDA Margin = Adjusted EBITDA / Total income.

****Adjusted EBITDA from Assets = Adjusted EBITDA + Corporate Expenses.

4. Reconciliation of Total income from Assets and Adjusted EBITDA margin from Assets

			(₹ in million)
Asset Name	For the year ended March 31, 2023	For the year ended March 31, 2022	For the year ended March 31, 2021
Total income (I)	7,614.20	3,331.04	1,792.50
Corporate income (II)	115.39	53.75	46.64
Total income from Assets (III=I - II)*	7,498.81	3,277.29	1,745.86
Adjusted EBITDA from Assets (IV)**	2,805.45	442.62	(353.94)
Adjusted EBITDA margin from Assets (V = IV/III)***	37.41%	13.51%	N.A.^

*Total Income from Assets represents revenue generated from our hotel operations (namely room revenue, food & beverage revenue, recreation and other services, Property Management and Space Rentals) as well as other income which is directly attributable to our hotel operations.

**Adjusted EBITDA from Assets = Adjusted EBITDA + Corporate Expenses

*** Adjusted EBITDA margin from Assets = Adjusted EBITDA from Assets / Total income from Assets.

^ Adjusted EBITDA margin from Assets for March 31, 2021 is negative, hence not disclosed.

5. Reconciliation of financial ratios

a) Current ratio (in times)

	As at 31 March 2023	As at 31 March 2022	As at 31 March 2021
Total current assets (I)	2,472.30	2,606.71	2,231.69
Assets held for sale (II)	70.00	370.00	70.00
Total current liabilities (III)	9,336.89	4,053.22	7,224.51
Current ratio (IV=(I-II)/III)	0.26	0.55	0.30

b) Quick ratio and Cash ratio (in times)

	As at 31 March 2023	As at 31 March 2022	As at 31 March 2021
Trade receivables (I)	512.68	247.83	179.42
Cash and cash equivalents (II)	1,185.49	1,513.98	1,450.68
Bank balances other than cash and cash equivalents above (III)	128.78	92.85	99.94
Total current liabilities (IV)	9,336.89	4,053.22	7,224.51
Quick ratio (V=(I+II+III)/IV)	0.20	0.46	0.24
Cash ratio (VI=(II+III)/IV)	0.14	0.40	0.21

c) Debt equity ratio (in times)

	As at 31 March 2023	As at 31 March 2022	As at 31 March 2021
Non-current financial liabilities - borrowings (I)	20,552.81	23,742.21	18,706.29
Current financial liabilities - borrowings (II)	6,346.95	2,191.03	5,164.02
Interest accrued on borrowings (III)	975.64	43.65	373.70
Total equity (IV)	(8,076.46)	(6,388.40)	(1,954.89)
Debt equity ratio (V=(I+II+III)/IV)	(3.45)	(4.07)	(12.40)

d) Debt service coverage ratio and interest coverage ratio (in times)

	As at and for the year 31 March 2023	As at and for the year 31 March 2022	As at and for the year 31 March 2021
Restated earnings/(loss) before finance cost, depreciation and amortisation, exceptional items and tax (I)	2,605.95	217.93	(597.14)
Depreciation and amortisation expense (II)	962.77	1,006.03	1,117.95
Repayment of long term borrowings (III)	10,539.41	8,284.25	2,137.94
Finance costs paid (IV)	3,347.90	3,467.37	1,374.60
Debt service coverage ratio (V=(I-II)/(III+IV))	0.12	(0.07)	(0.49)
Interest coverage ratio (VI=(I-II)/IV)	0.49	(0.23)	(1.25)

6. Reconciliation of Pro forma loss for the year to Pro forma EBITDA and Pro forma Adjusted EBITDA as per the Pro Forma Condensed Financial Information

	For the year 31 March 2023
Loss for the year* (I)	(3,659.03)
Add:	
Finance costs* (II)	5686.33
Tax income* (III)	(16.80)
Depreciation and amortisation expense* (IV)	1,295.98
Pro forma EBITDA (V=I+II+III+IV)	3,306.48
Exceptional items gain* (VI)	(191.84)
Pro forma Adjusted EBITDA (VII=V+VI)	3,114.64

* As per the Pro Forma Condensed Financial Information

MANAGEMENT'S DISCUSSION AND ANALYSIS OF FINANCIAL CONDITION AND RESULTS OF OPERATIONS

You should read the following discussion in conjunction with our Restated Consolidated Financial Information included herein as of and for the Financial Years 2023, 2022 and 2021, including the related notes, schedules and annexures. Our Restated Consolidated Financial Information has been prepared in accordance with Ind AS and restated in accordance with the requirements of Section 26 of the Companies Act, 2013, the SEBI ICDR Regulations and the Guidance Note. Ind AS differs in certain material respects from IFRS and US GAAP. See "Risk Factors – External Risk Factors – Risks Related to India – Significant differences exist between Ind AS used to prepare our financial information and other accounting principles, such as US GAAP and IFRS, which may affect investors' assessments of our Company's financial condition." on page 74.

Our Financial Year commences on April 1 and ends on March 31 of each year, and all references to a particular Financial Year are to the 12 months ended March 31 of that year. Unless otherwise stated, or the context otherwise requires, the financial information used in this section is derived from our "Financial Statements" beginning on page 267.

The industry-related information contained in this section is derived from a report titled "India Hospitality Industry Overview" dated June 30, 2023, prepared by Jones-Lang LaSalle Property Consultants (India) Private Limited ("JLL"), which has been exclusively commissioned and paid for by our Company in connection with the Offer (the "JLL Report"), pursuant to a letter agreement dated December 19, 2022. JLL is an independent agency and has no relationship with our Company, our Directors or our KMPs. A copy of the JLL Report will be made available on the website of our Company at http://www.samhi.co.in/pdf/industryreport.pdf from the date of the filing of this Red Herring Prospectus until the Bid/Offer Closing Date.

This discussion contains forward-looking statements that involve risks and uncertainties and reflects our current view with respect to future events and financial performance. Actual results may differ from those anticipated in these forward-looking statements as a result of factors such as those set forth under "Forward-looking Statements" and "Risk Factors" beginning on pages 20 and 32, respectively.

Overview

We are a prominent branded hotel ownership and asset management platform in India, with the third largest inventory of operational keys (owned and leased) in India as of March 31, 2023 (*Source: JLL Report*). Within 12 years of starting our business operations, we have built a portfolio of 3,839 keys across 25 operating hotels in 12 of India's key urban consumption centers, including Bengaluru (Karnataka), Hyderabad (Telangana), National Capital Region ("NCR"), Pune (Maharashtra), Chennai (Tamil Nadu) and Ahmedabad (Gujarat), as of March 31, 2023. Pursuant to the completion of the ACIC Acquisition on August 10, 2023, our portfolio has further increased to 4,801 keys across 31 operating hotels.

We have adopted an acquisition-led strategy, which is underpinned by our track record of acquiring and successfully turning around hotels to grow our business. We acquire or build primarily business hotels, and we take steps to further upgrade properties and engage with established branded hotel operators to allow the hotels to be appropriately positioned within the market. Subsequent to this one-time upgrade of the property, we deploy our in-house and proprietary asset management tools and capabilities to further enhance the ongoing financial and operational performance of the property.

Our portfolio is diversified across key consumption centers in India, at different price-points and with established brands catering to a broad set of demand (*Source: JLL Report*). We currently categorize our hotel portfolio into three distinct hotel segments based on brand classification – Upper Upscale and Upscale, Upper Mid-scale and Mid-scale. Over 51.14% of our Total Income for the Financial Year 2023 was from Upper Mid-scale and Mid-scale hotels. The Upper Mid-scale and Mid-scale segments offer significant growth opportunities in India due to their relevant price positioning and limited dependence on international travelers (*Source: JLL Report*). Our Upper Upscale and Upscale hotels, which contributed to 47.35% of our Total Income for the Financial Year 2023, are supported by markets with high density demand in cities such as Bangalore (Karnataka), Hyderabad (Telangana), Ahmedabad (Gujarat) and Pune (Maharashtra) (*Source: JLL Report*). These cities are expected to demonstrate strong growth in airline passenger traffic and premium office space absorption, which is expected to benefit the overall demand base for our hotels (*Source: JLL Report*).

As a hotel owner and asset manager, we identify the focus markets and target properties for capital allocation and growth. Our average number of keys grew by 5.8 times from the Financial Year 2014 to the Financial Year 2017, by 2.8 times from the Financial Year 2017 to the Financial Year 2020 and further grew by 1.2 times from the Financial Year 2020 to the Financial Year 2023 (after taking into account the keys acquired pursuant to the ACIC Acquisition). Our dominant position among the Upper Mid-scale and Mid-scale brands in India (Source: JLL Report) enabled us to grow our Fairfield by Marriott and Holiday Inn Express portfolio to 936 and 1,427 keys, respectively, as of March 31, 2023, making us the largest owner of these brands in India. Further, pursuant to the completion of the ACIC Acquisition on August 10, 2023, our Fairfield by Marriott portfolio has further increased to 1,429 keys. During our acquisition process, we assess multiple parameters including hotel location profile, demand / supply, competition, future business potential, product or brand profile, development cost and timelines and detailed financial analysis. We are actively involved in development of the hotel and identification of the appropriate hotel operator with established brands. The key to our successful turnaround strategy is the preparation and execution of an asset management plan. Our hotels typically operate under long-term management contracts with established and well recognized global hotel operators such as Marriott, Hyatt and IHG. These engagements benefit our hotels by giving them access to strong operating processes, sales and distribution experience, larger clientele and loyalty programs of such hotel operators.

Given our pace of expansion, scale and pan India footprint, we have developed proprietary tools that help us manage and improve the performance of our hotels. With these tools, we can leverage an extensive number of operating parameters and data that we have across our hotels and use data analytics to improve our operations and acquisition strategy. Further, our hotel portfolio is supported by our shared service centers which improve the process and quality of our operations and business units.

Significant Factors Affecting Our Results of Operations

Our results of operations and financial condition are affected by a number of important factors, including:

Acquisition, Renovation and Rebranding of Hotel Assets

The expansion of our portfolio of hotel assets through acquisition, renovation and rebranding is one of the most important factors affecting our results of operations and financial condition. We have increased the size of our hotel portfolio and presence across India primarily through the acquisition of hotel assets and we intend to continue to evaluate potential acquisitions in the future. We follow a data analytics driven approach for evaluating acquisition opportunities and the final decision to act on such opportunities is primarily driven by expected hotel profitability, integration with our existing portfolio, as well as our ability to create reasonable leverage to optimize shareholder returns. As of March 31, 2023, of the 25 hotels in our portfolio, 21 or 84.00% were acquired. The following table sets forth the aggregate contribution of these hotels to our Total Income for the years indicated:

	For the Financial Year					
	202	23	20	22	202	21
Particulars	(₹ in million)	(% of Total Income)	(₹ in million)	(% of Total Income)	(₹ in million)	(% of Total Income)
Total Income from acquired hotels	5,559.97	73.02%	2,550.25	76.56%	1,345.49	75.06%

Subsequent to the acquisition of a dislocated hotel, we typically shut down that property for a period of time to renovate and rebrand it, which has historically shown accretive returns on incremental capital expenditure. This has primarily been driven by a material increase in Average Room Rates post renovation and rebranding, which leads to a significant growth in hotel revenues and profitability. However, as we add, renovate or rebrand hotel assets in our portfolio, an initial ramp-up period of sub-optimal performance is observed during which operating expenses of the asset may exceed its revenue resulting in an operating loss. As these assets mature, we seek to break-even and achieve profitability. Therefore, for any given period, the composition of mature and ramp-up assets in our portfolio may significantly impact our profitability and financial condition.

On March 30, 2023, our Company entered into a binding share subscription and purchase agreement with Asiya Capital and the ACIC SPVs (the "ACIC SSPA") to acquire an additional 962 keys across six operating hotels and a parcel of land for the development of a hotel under the Upper Mid-scale segment in Navi Mumbai, Maharashtra (collectively, the "ACIC Portfolio" and such acquisition, the "ACIC Acquisition"). We completed the ACIC Acquisition on August 10, 2023 through the issuance of 37,462,680 Equity Shares to Asiya Capital. For further details relating to the ACIC Acquisition, see "History and Certain Corporate Matters – Details regarding

material acquisitions or divestments of business/undertakings, mergers, amalgamation, any revaluation of assets, etc. – Acquisition of the ACIC SPVs" on page 230. In addition, we currently have a strong pipeline of projects that are under development, which we intend to complete in the near future, including (i) the intended renovation and rebranding of our existing 301 keys Hyatt Regency Pune into a Luxury brand hotel under Hyatt's management, which is expected to be completed by September 30, 2025, (ii) the development of a 111 keys Holiday Inn Express in Rajarhat, Kolkata, West Bengal which is expected to be completed by September 30, 2024, and (iii) the expansion of several of our existing hotels through the addition of new keys, new F&B facilities and/or renovations and rebranding. Our total estimated capital expenditure as of March 31, 2023 is up to ₹4,610.00 million. For further details on our planned expansion projects and corresponding estimated capital expenditures, see "Business – Our Strategies – Complete Development of Identified Opportunities that are Currently Under Development" and "– Liquidity and Capital Resources – Capital Expenditures" on pages 201 and 458, respectively.

The impact of such acquisitions, renovations and rebranding on our results of operations and financial condition will depend on numerous factors, including the size of each hotel's business and operations, the terms of the acquisition, our ability to consummate transactions on favorable terms and within anticipated timelines, construction and development delays, time taken for ramp-up and stabilizing the hotel operations post opening and our ability to realize the anticipated growth opportunities and synergies. Acquisitions may also expose us to risks associated with unforeseen or hidden liabilities, incurring additional debt, diversion of management attention and resources from our existing business and difficulties in integrating acquired hotels with our existing operational infrastructure. The timing of opening of new hotels and the timing of any hotel acquisitions or dispositions may cause a variation of revenue and earnings from quarter to quarter. The acquisition of new hotel properties is expected to increase our revenue and operating expenses and may have an impact on our margins.

See also "Risk Factors – Internal Risk Factors – If we are unable to realize the anticipated growth opportunities and synergies from the assets we acquire, including from the ACIC Acquisition (as defined below) or any other acquisition that we may undertake in the future, our business, financial condition, cash flows and results of operations may be adversely affected." on page 40.

Our Relationships with Hotel Operators and Leading Hospitality Brands

As of March 31, 2023, 23 of our 25 operating hotels are managed by third-party operators, namely Marriott, IHG and Hyatt, pursuant to hotel operator services and related agreements executed with them. As of March 31, 2023, 11 of our hotels were managed by Marriott, two were managed by Hyatt and 10 were managed by IHG, comprising a total of 3,560 keys or 92.73% of our total keys. We also benefit from agreements with these operators to market our hotels under their respective global brands such as *Sheraton, Courtyard by Marriott, Renaissance, Fairfield by Marriott, Four Points by Sheraton* (each owned by Marriott), *Hyatt PlaceTM, Hyatt RegencyTM* (each owned by Hyatt or its affiliates) and *Holiday Inn Express* (owned by IHG). Further, the ACIC SPVs have entered into franchise agreements and brand license agreements to acquire a limited and non-exclusive license to use the brand name licensed by Marriott for operating the respective hotels. Accordingly, the six hotels we have acquired pursuant to the ACIC Acquisition are under Marriot-owned brands, namely Fairfield by Marriott and Four Points by Sheraton.

Our hotel operator service agreements are for terms generally ranging from 20 to 30 years. These agreements typically provide the respective hotel operators with discretion in matters relating to operation of the hotels, including, among others, charges for guestrooms and public spaces in the hotel, food and beverage services, receipt, holding, and disbursement of funds, book-keeping of banking transactions, procurement of inventories, supplies and services, promotion and publicity, and such other activities as are specifically provided for under the hotel operator services agreements or are otherwise necessary and customary for the operation of the hotels. However, such matters are subject to general compliance with the annual operating plan agreed between us and the respective hotel operators. Our hotel operators are required to prepare and submit to us a draft of an annual operating plan for the upcoming year setting out the estimated amount of gross revenue, operating profit, capital expenditure, salaries and marketing expenditure for the hotel, among others. We work closely with the respective operators to finalize annual operating plans for our hotels. Our hotel operators also assist in establishing overall human resource policies consistent with their standards and formulate and establish training and motivational programs for employees at the hotels.

We are generally obliged to pay fees for technical design services, periodic operating fees including management fees and license fees for the use of certain trademarks based on invoices raised, and commercial remittances against invoices for advertising, sales and marketing, promotion, information technology services and related expenses incurred by the hotel operator or their affiliates. These management fees and license fees compensate the hotel operators based on a fixed percentage of the gross revenue of the hotel and/or a specified portion of gross operational profits as incentive fees, subject to the terms of the hotel operator services agreements. During the last three Financial Years, the amounts payable to the hotel operators ranged from ₹46.77 million to ₹356.09 million, or 2.68% to 4.75% of Total Income from Assets, for our hotels managed by third parties.

We may also seek to rebrand our properties by using alternate brands at our hotels or renegotiate terms of our existing hotel operator services and related agreements. In the event our relationships with the hotel operators deteriorate and our agreements with them are terminated, or if we are unable to enter into hotel operator services agreements for our new hotels, our results of operations may be adversely affected.

See also "Risk Factors – Internal Risk Factors – We have entered into hotel operator services agreements and other related agreements with Marriott, Hyatt and IHG (and their affiliates) to receive operating and marketing services for our hotels. For the Financial Year 2023, our hotels managed by Marriot, Hyatt and IHG contributed ₹4,491.23 million or 60.81%, ₹1,354.77 million or 18.34%, and ₹1,358.49 million or 18.39%, respectively, to our total revenue from operations. The ACIC SPVs have entered into franchise agreements and brand license agreements with Marriott for the license of Marriott's brand name. If these agreements are terminated or not renewed, our business, results of operations and financial condition may be adversely affected." on page 38.

Changes in Consumer Demand due to Seasonality and Macroeconomic Conditions

Consumer demand for our hotels can subject our revenues to significant volatility, and are largely affected by seasonal variations across the hospitality industry as well as general macroeconomic conditions in India and globally.

The periods during which our hotels experience higher revenues vary from property to property, depending principally upon location and the guests served. According to the JLL Report, on an average the Indian hotel market experiences better performance in the second half of the Financial Year relative to the first half of the Financial Year. Seasonality affects leisure travel, including weddings, as well as inbound foreign leisure travel, such that demand is relatively stronger during the October to March period. According to the JLL Report, such seasonality affects the leisure hotel segment relative to the business hotel segment. Business travel is generally more consistent throughout the year. As all but one of our hotels cater primarily to business travel, the impact of seasonality is relatively lower for our business. However, our revenues are generally higher during the second half of each Financial Year and seasonality can be expected to cause quarterly fluctuations in our revenue, profit margins and earnings.

Further, the hospitality industry is cyclical, and demand generally follows, on a lagged basis, key macroeconomic indicators. Demand for hotel rooms, occupancy levels and room rates realized by owners of hotels experiences increases and decreases through macroeconomic cycles. The combination of changes in economic conditions and in the supply of hotel rooms can result in significant volatility in results of hotel properties. The costs of running a hotel, such as for power, fuel and water, employees and rental, tend to be more fixed than variable. Due to high operating leverage, when demand for our hotels decreases, the resulting decline in our revenues can have an adverse effect on our net cash flow, margins and profits. This effect can be especially pronounced during periods of economic contraction or slow economic growth. Similarly in conditions of economic upturns, when the demand for hotel rooms increases, due to high operating leverage, our net cash flow, margins and profits may increase disproportionately to the increase in revenues.

In addition, the hospitality industry and the demand for rooms is also affected by travel advisories, worldwide health concerns, geo-political developments, natural disasters in the region and inflation. Declines in consumer demand due to adverse general economic conditions, risks affecting or reducing travel patterns, lower consumer confidence and adverse political conditions can lower the revenues and profitability of our hotels. In particular, the hospitality industry in India has been severely affected by the outbreak of the COVID-19 pandemic since early 2020 due to reduced traveler traffic and government-mandated restrictions on movement. In particular, restrictions on domestic and overseas travel, including airport closures and lockdowns in urban areas in 2020 and 2021, resulted in significantly lower demand for and occupancy rates of rooms at our hotels. We witnessed declines in our Average Occupancy and our Average Room Rate across our total portfolio of hotels to 27.96% and ₹2,624, respectively, during the Financial Year 2021, which was significantly lower compared to prior periods. However, with the subsequent easing of COVID-19 related restrictions and recovery of travel activities, our Average Occupancy and our Average Room Rate across our total portfolio of hotels to 27.96% and ₹2,624.

₹3,149, respectively, during the Financial Year 2022, and further to 71.67% and ₹5,069, respectively, during the Financial Year 2023. According to the JLL report, occupancy levels for the overall branded hotel segment in India are gradually inching towards pre-COVID-19 levels, and average occupancy levels in India as of March 31, 2023 had returned to 2019 levels. Accordingly, while we expect continued recovery of international and domestic business travel to positively affect our average occupancy and room rates going forward, our business and results of operations for the Financial Years 2021 and 2022 have been adversely affected by the COVID-19 pandemic.

See also "Risk Factors – Internal Risk Factors – Our business is subject to seasonal and cyclical variations that could result in fluctuations in our results of operations.", "Risk Factors – External Risk Factors – Risks Related to India – A slowdown in economic growth in India could have an adverse effect on our business, results of operations and financial condition." and "Risk Factors – Internal Risk Factors – The COVID-19 pandemic, or any future pandemic or widespread public health emergency, could affect our business, financial condition, cash flows and results of operations." on pages 37, 70 and 45, respectively.

Competition

The hospitality industry in India is intensely competitive and our hotels compete with large multinational and Indian companies, in the regions in which we operate. We tend to experience competition from chain affiliated and independent hotels in the segments in which we operate, as well as certain hotels in the Upper Upscale and Upscale, Upper Mid-scale and Mid-scale segments. The competition in the hospitality industry also increases with the emergence of institutional players who are acquiring hotel assets. Our success is dependent on our ability to compete on various factors such as room rates, quality of accommodation, location of our hotels, service levels, scope of other amenities, including food and beverage facilities and brand recognition, among others. We may also have to compete with new hotel properties that commence operations in the areas in which we operate. The new supply of hotel rooms in a particular location significantly affects our ability to increase rates charged to customers at our hotels. Our ability to capture the expected growth in tourism and the hospitality industry, and respond to the consequent competition in the hospitality industry, will be critical to our results of operations in future.

See also "Risk Factors – Internal Risk Factors – The hospitality industry is intensely competitive and our inability to compete effectively may adversely affect our business, results of operations and financial condition." on page 46.

Government Regulations and Policies

Our business is subject to significant governmental regulation, particularly in relation to safety, health, environment, real estate, excise and labor laws. In connection with our ownership of hotels and development of properties, we are also subject to a variety of national, state and local laws and regulations relating to environmental laws. Under some of these laws, a current or former owner or operator of real estate property may be held liable for the costs of investigating or remediating hazardous or toxic substances or wastes on, under or in such real property, as well as third-party sites where the owner or operator sent wastes for disposal. The costs of investigating or remediating, at our properties or at properties where we sent substances or wastes for disposal, may be substantial.

We are also subject to laws and regulations governing relationships with employees in such areas as minimum wages and maximum working hours, overtime, working conditions, hiring and termination of employees, contract labor and work permits and maintenance of regulatory/ statutory records. For instance, the Government of India has introduced (i) the Code on Wages, 2019, (ii) the Code on Social Security, 2020, (iii) the Occupational Safety, Health and Working Conditions Code, 2020, and (iv) Industrial Relations Code, 2020 (collectively, the "**Codes**"). The aim of the Codes is to consolidate, subsume and replace various existing central labor legislation. We are also subject to regulations relating to the sale and service of food, alcoholic and non-alcoholic beverages and hosting of events and weddings at our hotel properties. These regulations and policies can be extensive and amended periodically. Further, we are required to comply with certain reporting requirements under the provisions of the Foreigner's Act, 1946 (read with the applicable rules and regulations) with respect to the arrival of foreign guests at our hotels. Any delay in complying with such reporting requirements within the prescribed timelines could expose us to potential litigation and penal action.

The extensive regulatory structure within which we operate may constrain our flexibility to respond to market conditions, competition or changes in our cost structure, which could have an adverse effect on our business and prospects.

See also "Risk Factors – Internal Risk Factors – We are subject to extensive government regulation with respect to safety, health, environmental, real estate, excise and labor laws and certain reporting requirements prescribed by the Reserve Bank of India ("RBI"). Any non-compliance with, or changes in, regulations and reporting requirements applicable to us may adversely affect our business, results of operations and financial condition." on page 59.

Significant Accounting Policies

Basis of Preparation

The Restated Consolidated Financial Information has been prepared for inclusion in this Red Herring Prospectus in connection with Offer, in accordance with the requirements of Section 26 of the Companies Act, 2013, the SEBI ICDR Regulations and the Guidance Note.

The preparation of the Restated Consolidated Financial Information in conformity with Ind AS requires management to make judgments, estimates and assumptions that affect the application of accounting policies and the reported amounts of assets, liabilities, income and expenses and the accompanying disclosures. Uncertainty about the assumptions and estimates could result in outcomes that may require material adjustment to the carrying value of assets or liabilities affected in future periods.

Basis of Consolidation

Business Combinations (other than common control business combinations)

In accordance with Ind AS 103, we account for business combinations using the acquisition method when control is transferred to us. The cost of an acquisition is measured as the fair value of the consideration transferred, equity instruments issued and liabilities incurred or assumed at the date of exchange. The consideration transferred does not include amounts related to the settlement of pre- existing relationships; such amounts are generally recognized in the statement of profit and loss. The cost of acquisition also includes the fair value of any contingent consideration. Identifiable assets acquired and liabilities and contingent liabilities assumed in a business combination are measured initially at fair value at the date of acquisition. Transaction costs incurred in connection with a business combination are expensed as incurred. The excess of the consideration transferred over the fair value of the net identifiable assets acquired is recorded as goodwill. If those amounts are less than the fair value of the net identifiable assets of the business acquired, the difference is recognized in other comprehensive income and accumulated in equity as capital reserve provided there is clear evidence of the underlying reasons for classifying the business combination as a bargain purchase.

Any contingent consideration is measured at fair value at the date of acquisition. If an obligation to pay contingent consideration that meets the definition of a financial instrument is classified as equity, then it is not remeasured subsequently and settlement is accounted for within equity. Other contingent consideration is remeasured at fair value at each reporting date and changes in the fair value of the contingent consideration are recognized in profit or loss.

If a business combination is achieved in stages, any previously held equity interest in the acquiree is re-measured at its acquisition date fair value and any resulting gain or loss is recognized in profit or loss or other comprehensive income, as appropriate.

Principles of Consolidation

Control is achieved when we are exposed, or have rights, to variable returns from our involvement with the investee and have the ability to affect those returns through our power over the investee. Specifically, we control an investee if and only if we have (i) power over the investee (i.e., existing rights that give us the current ability to direct the relevant activities of the investee), (ii) exposure, or rights, to variable returns from our involvement with the investee, and (iii) the ability to use our power over the investee to affect our returns.

When we have less than a majority of the voting or similar rights of an investee, we consider all relevant facts and circumstances in assessing whether we have power over an investee, including: (i) the contractual arrangement with the other vote holders of the investee, (ii) rights arising from other contractual arrangements, (iii) our voting

rights and potential voting rights, and (iv) the size of our holding of voting rights relative to the size and dispersion of the holdings of the other voting rights holders.

We re-assess whether or not we control an investee if facts and circumstances indicate that there are changes to one or more of the three elements of control. Consolidation of a subsidiary begins when we obtain control over the subsidiary and ceases when we lose control of the subsidiary. Assets, liabilities, income and expenses of a subsidiary acquired or disposed of during the year are included in the Restated Consolidated Financial Information from the date we gain control until the date we cease to control the subsidiary.

Subsidiaries

Subsidiaries are entities controlled by us. We control an entity when we are exposed to, or have rights to, variable returns from our involvement with the entity and have the ability to affect those returns through our power over the entity. The financial statements of subsidiaries are included in the Restated Consolidated Financial Information from the date on which control commences until the date on which control ceases.

The Restated Consolidated Financial Information is prepared using uniform accounting policies for like transactions and other events in similar circumstances. If a member of the group uses accounting policies other than those adopted in the Restated Consolidated Financial Information for like transactions and events in similar circumstances, appropriate adjustments are made to that group member's financial statements in preparing the Restated Consolidated Financial Information to ensure conformity with the group's accounting policies.

The financial statements of all entities used for the purpose of consolidation are drawn up to same reporting date as that of the holding company, i.e., for the years ended March 31, 2023, March 31, 2022 and March 31, 2021.

Non-controlling interests

Non-controlling interests ("NCI") are measured at their proportionate share of the acquiree's net identifiable assets at the date of acquisition. Changes in our equity interest in a subsidiary that do not result in a loss of control are accounted for as equity transactions.

Loss of control

When we lose control over a subsidiary, we derecognize the assets and liabilities of the subsidiary, and any related NCI and other components of equity. Any interest retained in the former subsidiary is measured at fair value at the date the control is lost. Any resulting gain or loss is recognized in profit or loss.

Procedure of consolidation

The financial statements of all the entities used for consolidation are drawn up to the same reporting date as that of the holding company. The procedure of consolidation involves: (a) combining like items of assets, liabilities, equity, income, expenses and cash flows of the holding company with those of its subsidiaries; and (b) offsetting (eliminating) the carrying amount of the holding company's investment in each subsidiary and the holding company's portion of equity of each subsidiary.

Transactions eliminated on consolidation

Intra-group balances and transactions, and any unrealized income and expenses arising from intra-group transactions, are eliminated. Unrealized gains arising from transactions with equity accounted investees are eliminated against the investment to the extent of our interest in the investee. Unrealized losses are eliminated in the same way as unrealized gains, but only to the extent that there is no evidence of impairment.

Revenue Recognition

Revenue is recognized at an amount that reflects the consideration to which we expect to be entitled in exchange for transferring the goods or services to a customer, i.e., on transfer of control of the goods or service to the customer. Revenue is net of indirect taxes and discounts.

Contract asset represents our right to consideration in exchange for services that we have transferred to a customer when that right is conditioned on something other than the passage of time. When there is unconditional right to receive cash, and only passage of time is required to do invoicing, the same is presented as unbilled revenue.

A contract liability is recognized if a payment is received or a payment is due (whichever is earlier) from a customer before we transfer the related goods or services and we are under an obligation to provide only the goods or services under the contract. Contract liabilities are recognized as revenue when we perform under the contract (i.e., transfer control of the related goods or services to the customer).

The specific recognition criteria described below must also be met before revenue is recognized:

Room revenue, sale of food and beverages, recreation services

Revenue is recognized at the transaction price that is allocated to the performance obligation. Revenue comprises room revenue, sale of food and beverages, recreation and other services relating to hotel operations. Revenue is recognized upon rendering of the services and sale of food and beverages, which is recognized once the rooms are occupied, food and beverages are sold and other services have been provided as per the contract with the customer.

Property management and space rentals

Property management and space rental income comprises amount earned for use of hotel premises space by other parties. The income is recognized when services are rendered as per the terms of the contract and no significant uncertainty exists regarding the collection of the consideration.

Dividend income

Dividend income is recognized in profit or loss on the date on which our right to receive payment is established.

Interest income or expense

Interest income or expense is recognized using the effective interest method. The "effective interest rate" is the rate that exactly discounts estimated future cash payments or receipts through the expected life of the financial instrument to (i) the gross carrying amount of the financial asset, or (ii) the amortised cost of the financial liability.

In calculating interest income and expense, the effective interest rate is applied to the gross carrying amount of the asset (when the asset is not credit-impaired) or to the amortised cost of the liability. However, for financial assets that have become credit-impaired subsequent to initial recognition, interest income is calculated by applying the effective interest rate to the amortised cost of the financial asset. If the asset is no longer credit-impaired, then the calculation of interest income reverts to the gross basis.

Employee Benefits

Short-term employee benefits

Employee benefits payable wholly within 12 months of receiving employee services are classified as short-term employee benefits. These benefits include salaries and wages, short-term bonus and ex-gratia. The undiscounted amount of short-term employee benefits to be paid in exchange for employee services is recognized as an expense as the related service is rendered by employees.

Share-based payment transactions

The grant date fair value of equity settled share-based payment awards granted to employees under the Employee Stock Option Scheme is recognized as an employee stock option expense, with a corresponding increase in equity, over the period that the employees unconditionally become entitled to the awards. The amount recognized as an expense is based on the estimate of the number of awards for which the related service and non-market vesting conditions are expected to be met, such that the amount ultimately recognized as an expense is based on the number of awards that do meet the related service and non-market vesting conditions at the vesting date. The increase in equity recognized in connection with a share-based payment transaction is presented in "Employee stock option outstanding account", as a separate component in equity. For share-based payment awards with non-

vesting conditions, the grant date fair value of the share-based payment is measured to reflect such conditions and there is no true-up for differences between expected and actual outcomes.

Post-employment benefits

Defined contribution plan - Provident fund and Employee state insurance

A defined contribution plan is a post-employment benefit plan under which an entity pays specified contributions and has no obligation to pay any further amounts. Provident fund scheme and employee state insurance are defined contribution schemes. We make specified monthly contributions towards these schemes. Our contributions are recorded as an expense in the profit or loss during the period in which the employee renders the related service. If the contribution already paid is less than the contribution payable under the scheme for service received before the balance sheet date, the deficit payable under the scheme is recognized as a liability after deducting the contribution already paid. If the contribution already paid exceeds the contribution due for services received before the balance sheet date, then excess is recognized as an asset to the extent that the pre-payment will lead to a reduction in future payment or a cash refund.

Defined benefit plan – Gratuity

Our gratuity scheme is a defined benefit plan. The present value of obligations under such defined benefit plans are determined based on actuarial valuation carried out by an independent actuary using the Projected Unit Credit Method, which recognizes each period of service as giving rise to an additional unit of employee benefit entitlement and measures each unit separately to build up the final obligation.

The obligation is measured at the present value of estimated future cash flows. The discount rates used for determining the present value of obligation under defined benefit plans, are based on the market yields on government securities as at the balance sheet date, having maturity period approximating to the terms of related obligations.

Remeasurement gains and losses arising from experience adjustments and changes in actuarial assumptions are recognized in the period in which they occur, directly in restated consolidated other comprehensive income and are never reclassified to profit or loss. Changes in the present value of the defined benefit obligation resulting from plan amendments or curtailments are recognized immediately in the profit or loss as past service cost.

Other long-term employee benefit obligations – Compensated absences

The employees can carry-forward a portion of the unutilized accrued compensated absences and utilize it in future service periods or receive cash compensation on termination of employment. Since the compensated absences do not fall due wholly within 12 months after the end of the period in which the employees render the related service and are also not expected to be utilized wholly within 12 months after the end of such period, the benefit is classified as a long-term employee benefit. We record an obligation for such compensated absences in the period in which the employee renders the services that increase this entitlement. The obligation is measured on the basis of independent actuarial valuation using the projected unit credit method. Remeasurements as a result of experience adjustments and changes in actuarial assumptions are recognized in the profit or loss.

Property, Plant and Equipment

Recognition and measurement

Property, plant and equipment including capital work-in-progress are measured at cost less accumulated depreciation and any accumulated impairment losses, if any. Cost of property, plant and equipment not ready for use as at the reporting date are disclosed as capital work-in-progress.

Cost comprises the purchase price, import duties and other non-refundable taxes or levies, borrowing costs if capitalization criteria are met and directly attributable cost of bringing the asset to its working condition for its intended use and estimated costs of dismantling and removing the item and restoring the site on which it is located. Any trade discounts and rebates are deducted in arriving at the purchase price.

If significant parts of an item of property, plant and equipment have different useful lives, then they are accounted for as separate items (major components) of property, plant and equipment.

Subsequent costs and disposal

Subsequent expenditure related to an item of property, plant and equipment is added to its book value only if it is probable that the future economic benefits associated with the expenditure will flow to us. All other expenses on existing property, plant and equipment, including day-to-day repair and maintenance expenditure, are charged to the profit or loss for the period during which such expenses are incurred.

Gains or losses arising from derecognition of property, plant and equipment are measured as the difference between the net disposal proceeds and the carrying amount of the asset and are recognized in the profit or loss when the asset is derecognized.

Depreciation

Depreciation on property, plant and equipment is calculated using the straight-line method ("**SLM**") to allocate their cost, net of their residual values, over their estimated useful lives (determined by our management based on technical estimates). Further, leasehold improvements are depreciated over the shorter of lease term and their useful lives. The assets' residual values and useful lives are reviewed, and adjusted if appropriate, at the end of each reporting period. In case of a revision, the unamortised depreciable amount is charged over the remaining useful life. Depreciation on addition/ (disposals) is provided on a pro-rata basis i.e., from/(up to) the date on which the asset is ready for use/(disposed of).

Our management's estimate of the useful life of various categories of assets is as follows:

Asset Category*	Useful Life (years)	Useful life as per Schedule II to the Companies Act, 2013 (years)
Building	15-60	60
Computers and accessories	3-6	3-6
Plant and machinery	3-30	15
Furniture and fixtures	5-8	10
Vehicles	8	8
Office equipment	3-10	5

*For the above class of assets, our management, based on internal technical evaluation, has determined that the useful lives as given above best represent the period over which our management expects to use these assets. Hence, the useful lives of few assets included in the above asset categories are different from the useful lives as prescribed under Part C of Schedule II to the Companies Act, 2013.

Freehold land is not depreciated. The residual values, useful lives and methods of depreciation of property plant and equipment's are reviewed by management at each reporting date and adjusted prospectively, as appropriate.

Investment Property

Investment property consists of property principally held to earn rental income or for capital appreciation, or for both, but not for sale in the ordinary course of business.

Recognition and measurement

Property that is held either to earn rental income or for capital appreciation or for both, and that is not occupied by our Company, is classified as investment property. Investment property is measured initially at its cost. Subsequent to initial recognition, investment property is measured at cost less accumulated depreciation and impairment losses, if any.

Subsequent expenditure and disposal

Subsequent expenditure is capitalized to the asset's carrying amount only when it is probable that future economic benefits associated with the expenditure will flow to us and the cost of the item can be measured reliably. All other repair and maintenance costs are expensed when incurred. When part of an investment property is replaced, the carrying amount of the replaced part is derecognized. Any gain or loss from disposal of an investment property is recognized in the statement of profit and loss.

Depreciation

Depreciation is calculated using the SLM to allocate their cost, net of their residual values, over their estimated useful lives (determined by our management based on technical estimates). Further, leased assets are depreciated over the shorter of lease term and their useful lives. The assets' residual values and useful lives are reviewed, and adjusted if appropriate, at the end of each reporting period. In case of a revision, the unamortised depreciable amount is charged over the remaining useful life.

Depreciation on addition/(disposals) is provided on a pro-rata basis i.e., from/(up to) the date on which the asset is ready for use/(disposed of). Our management's estimate of useful life is as follows

	Asset Category	Useful Life (years)	Useful life as per Schedule II to the Companies Act, 2013
Building		60	60

Goodwill and Other Intangible Assets

Goodwill

For measurement of goodwill that arises on a business combination, refer to "- *Basis of Consolidation – Business Combinations (other than common control business combinations)*" above on page 439. Subsequent measurement is at cost less any accumulated impairment losses.

Other intangible assets

Recognition and measurement

Other intangible assets that are acquired by us are measured initially at cost. After initial recognition, an intangible asset is carried at its cost less accumulated amortisation and accumulated impairment loss, if any. Subsequent expenditure is capitalized only when it increases the future economic benefits from the specific asset to which it relates.

Amortisation

Our other intangible assets represent computer software. Computer software is amortised using the SLM over the estimated useful life (at present three to 10 years). The amortisation period and the amortisation method are reviewed at least at each financial year end. If the expected useful life of the asset is significantly different from previous estimates, the amortisation period is changed accordingly.

Gains or losses arising from derecognition of an intangible asset are measured as the difference between the net disposal proceeds and the carrying amount of the asset and are recognized in the profit or loss when the asset is derecognized.

Financial Instruments

A financial instrument is any contract that gives rise to a financial asset of one entity and a financial liability or equity instrument of another entity.

Recognition and initial measurement

Trade receivables and debt securities issued are initially recognized when they are originated. All other financial assets and financial liabilities are initially recognized when we become a party to the contractual provisions of the instrument.

All financial assets (except trade receivables without a significant financing component) are initially recognized at fair value. Fair value is the price that would be received to sell an asset or paid to transfer a liability in an orderly transaction between market participants at the measurement date. The fair value of a financial instrument on initial recognition is generally its transaction price (that is, the fair value of the consideration given or received). However, if there is a difference between the transaction price and the fair value of financial instruments whose fair value is based on a quoted price in an active market or a valuation technique that uses only data from observable markets, we recognize the difference as a gain or loss at inception ('day 1 gain or loss'). In all other cases, the entire day 1 gain or loss is deferred and recognized in the Statement of Profit and Loss over the life of the transaction until the transaction matures or is closed out. A trade receivable without a significant financing component is initially measured at the transaction price.

A financial asset or financial liability is initially measured at fair value plus, for an item not at fair value through profit or loss ("**FVTPL**"), transaction costs that are directly attributable to its acquisition or issue.

Classification and subsequent measurement

Financial assets

On initial recognition, a financial asset is classified as measured at amortised cost, debt investment measured at fair value through other comprehensive income ("**FVOCI**"), equity investments measured at FVOCI, or FVTPL. Financial assets are not reclassified subsequent to their initial recognition, except if and in the period we change our business model for managing financial assets.

A financial asset is measured at amortised cost if it meets both of the following conditions and is not designated as at FVTPL: (i) the asset is held within a business model whose objective is to hold assets to collect contractual cash flows, and (ii) the contractual terms of the financial asset give rise on specified dates to cash flows that are solely payments of principal and interest on the principal amount outstanding.

A debt investment is measured at FVOCI if it meets both of the following conditions and is not designated as at FVTPL: (i) the asset is held within a business model whose objective is achieved by both collecting contractual cash flows and selling financial assets, and (ii) the contractual terms of the financial asset give rise on specified dates to cash flows that are solely payments of principal and interest on the principal amount outstanding.

All financial assets not classified as measured at amortised cost or FVOCI as described above are measured at FVTPL. This includes all derivative financial assets. On initial recognition, we may irrevocably designate a financial asset that otherwise meets the requirements to be measured at amortised cost or at FVOCI as at FVTPL if doing so eliminates or significantly reduces an accounting mismatch that would otherwise arise.

On initial recognition of an equity investment that is not held for trading, we may irrevocably elect to present subsequent changes in the investment's fair value in other comprehensive income. This election is made on an investment-by-investment basis.

Financial liabilities

Financial liabilities are classified as measured at amortised cost or FVTPL. A financial liability is classified as at FVTPL if it is classified as held-for-trading, or it is a derivative or it is designated as such on initial recognition. Financial liabilities at FVTPL are measured at fair value and net gains and losses, including any interest expense, are recognized in profit or loss. Other financial liabilities are subsequently measured at amortised cost using the effective interest method. Interest expense and foreign exchange gains and losses are recognized in profit or loss. Any gain or loss on derecognition is also recognized in profit or loss.

Derecognition

Financial assets

We recognize a financial asset when the contractual rights to the cash flows from the financial asset expire, or we transfer the rights to receive the contractual cash flows in a transaction in which substantially all of the risks and rewards of ownership of the financial asset are transferred or in which we neither transfer nor retain substantially all of the risks and rewards of ownership and do not retain control of the financial asset. If we enter into transactions whereby we transfer assets recognized on our balance sheet, but retain either all or substantially all of the risks and rewards of the transferred assets, the transferred assets are not derecognized.

Financial liabilities

We derecognize a financial liability when our contractual obligations are discharged or cancelled, or expire. We also derecognize a financial liability when its terms are modified and the cash flows under the modified terms are

substantially different. In this case, a new financial liability based on the modified terms is recognized at fair value. The difference between the carrying amount of the financial liability extinguished and the new financial liability with modified terms is recognized in profit or loss.

Offsetting

Financial assets and financial liabilities are offset and the net amount presented in the balance sheet when, and only when, we currently have a legally enforceable right to set off the amounts and we intend either to settle them on a net basis or to realize the asset and settle the liability simultaneously.

Financial guarantee

Financial guarantee contract is a contract that requires the issuer to make specified payments to reimburse the holder for a loss it incurs because a specified debtor fails to make payment when due in accordance with the original or modified terms of a debt instrument.

Such guarantees are initially measured at fair value and subsequently at the higher of: (i) the expected credit loss allowance determined in accordance with Ind AS 109, and (ii) the amount recognized initially less, when appropriate, cumulative amortisation recognized in accordance with Ind AS. *Fully compulsorily convertible debentures*

Our Company issued fully compulsorily convertible debentures ("FCCDs"). As per the terms of the debenture agreement, each debenture will be converted into equity shares based on an agreed conversion formula (fixed to variable conversion). Accordingly, the whole amount has been treated as financial liability in the books and carried at amortised cost.

Non-convertible debentures

Our Company has issued unsecured non-convertible debentures ("NCDs"). As per the terms of the debenture agreement, each debenture will be redeemed within 36 to 48 months from the deemed date of allotment. Accordingly, the same amount has been treated as financial liability in books and carried at amortised cost.

Embedded derivative

A derivative embedded in a hybrid contract, with a financial liability or non-financial host, is separated from the host and accounted for as a separate derivative if: (i) the economic characteristics and risks are not closely related to the host, (ii) a separate instrument with the same terms as the embedded derivative would meet the definition of a derivative, and (iii) the hybrid contract is not measured at FVTPL. Embedded derivatives are measured at fair value with changes in fair value recognized in profit or loss. Reassessment only occurs if there is either a change in the terms of the contract that significantly modifies the cash flows that would otherwise be required or a reclassification of a financial asset out of the FVTPL category.

Our Company identified the redemption right as an equity component of convertible payment-in-kind obligation of NCDs (unsecured) issued by its subsidiaries i.e., Barque Hotels Private Limited and SAMHI JV Business Hotels Private Limited. As the risks associated with the underlying variable are not closely related to the host instrument, the equity component has been separately accounted for as deemed investment in subsidiaries. The equity component has been fair valued through profit or loss at each balance sheet date.

Impairment

Impairment of financial instruments

We recognize loss allowances for expected credit losses on financial assets measured at amortised cost. At each reporting date, we assess whether financial assets carried at amortised cost and debt securities at FVTPL are credit-impaired. A financial asset is "credit- impaired" when one or more events that have a detrimental impact on the estimated future cash flows of the financial asset have occurred. We also recognize loss allowances for expected credit losses on finance lease receivables, which are disclosed as financial assets.

Evidence that a financial asset is credit-impaired includes the following observable data: (i) significant financial difficulty of the borrower or issuer, (ii) a breach of contract such as a default or being past due for 90 days or

more, (iii) the restructuring of a loan or advance by us on terms that we would not consider otherwise, (iv) it is probable that the borrower will enter bankruptcy or other financial reorganization, or (v) the disappearance of an active market for a security because of financial difficulties.

We measure loss allowances at an amount equal to lifetime expected credit losses, except for the following, which are measured as 12 month expected credit losses: (a) debt securities that are determined to have low credit risk at the reporting date, and (b) other debt securities and bank balances for which credit risk (i.e., the risk of default occurring over the expected life of the financial instrument) has not increased significantly since initial recognition. Loss allowances for trade receivables are always measured at an amount equal to lifetime expected credit losses. Lifetime expected credit losses are the expected credit losses that result from all possible default events over the expected life of a financial instrument. 12-month expected credit losses are the portion of expected credit losses that result from default events that are possible within 12 months after the reporting date (or a shorter period if the expected life of the instrument is less than 12 months). In all cases, the maximum period considered when estimating expected credit losses is the maximum contractual period over which we are exposed to credit risk.

When determining whether the credit risk of a financial asset has increased significantly since initial recognition and when estimating expected credit losses, we consider reasonable and supportable information that is relevant and available without undue cost or effort. This includes both quantitative and qualitative information and analysis, based on our historical experience and informed credit assessment and including forward-looking information.

Measurement of expected credit losses

Expected credit losses are a probability-weighted estimate of credit losses. Credit losses are measured as the present value of all cash shortfalls (i.e., the difference between the cash flows due to us in accordance with the contract and the cash flows that we expect to receive).

As a practical expedient, we use a provision matrix to determine impairment loss allowance on portfolio of our trade receivables. The provision matrix is based on its historically observed default rates over the expected life of the trade receivables and is adjusted for forward-looking estimates. At every reporting date, the historical observed default rates are updated and changes in the forward-looking estimates are analyzed.

Presentation of allowance for expected credit losses in the balance sheet

Loss allowances for financial assets measured at amortised cost are deducted from the gross carrying amount of the assets. For debt securities at FVOCI, the loss allowance is charged to profit or loss and is recognized in other comprehensive income.

Write-off

The gross carrying amount of a financial asset is written off (either partially or in full) to the extent that there is no realistic prospect of recovery. This is generally the case when we determine that the debtor does not have assets or sources of income that could generate sufficient cash flows to repay the amounts subject to the write- off. However, financial assets that are written off could still be subject to enforcement activities in order to comply with our procedures for recovery of amounts due.

Impairment of non-financial assets

The carrying amounts of assets are reviewed at each reporting date if there is any indication of impairment based on internal/external factors. If any such indication exists, then the asset's recoverable amount is estimated. The recoverable amount is the greater of the asset's (or cash generating unit's ("CGU")) fair value less costs to sell and value in use. In assessing value in use, the estimated future cash flows are discounted to their present value using a pre-tax discount rate that reflects current market assessments of the time value of money and risks specific to the asset (or CGU).

An impairment loss is recognized if the carrying amount of an asset or CGU exceeds its estimated recoverable amount. Impairment losses are recognized in the statement of profit and loss. Impairment loss recognized in respect of a CGU is allocated first to reduce the carrying amount of any goodwill allocated, if any to the CGU, and then to reduce the carrying amounts of the other assets of the CGU (or group of CGUs) on a pro rata basis.

An impairment loss in respect of goodwill is not subsequently reversed. In respect of other assets for which impairment loss has been recognized in prior periods, we review at each reporting date whether there is any indication that the loss has decreased or no longer exists. An impairment loss is reversed if there has been a change in the estimates used to determine the recoverable amount. Such a reversal is made only to the extent that the asset's carrying amount does not exceed the carrying amount that would have been determined, net of depreciation or amortisation, if no impairment loss had been recognized.

Inventories

Inventories which comprise stock of food and beverages (including liquor), operating supplies and stock-in-trade are carried at the lower of cost and net realizable value. Cost of inventories comprises all costs of purchase and other costs incurred in bringing the inventory to their present location and condition. In determining the cost, first in first out ("**FIFO**") method is used. Net realizable value is the estimated selling price in the ordinary course of business, less estimated costs of completion and the estimated costs to make the sale.

Government Grants and Subsidies

Grants and subsidies from the government are recognized when there is reasonable assurance that (i) we will comply with the conditions attached to them, and (ii) the grant/subsidy will be received.

Export Promotion Capital Goods Scheme ("EPCG Scheme")

The grant or subsidy received to compensate the import cost of assets, subject to an export obligation is recognized in the statement of profit and loss in ratio of fulfilment of associated export obligations.

Service Exports From India Scheme ("SEIS Scheme")

The scheme entitles us to receive SEIS Scheme licenses basis the annual earnings in foreign currency. These licenses can be utilized by us or sold in the market. The grant is recognized in the statement of profit and loss on an accrual basis at realizable value.

Provisions

A provision is recognized when we have a present obligation as a result of a past event and it is probable that an outflow of resources embodying economic benefits will be required to settle the obligation, in respect of which a reliable estimate can be made of the amount of the obligation.

We record a provision for site restoration costs to be incurred for the restoration of leasehold land at the end of the lease period. The provision is measured at the present value of the best estimate of the expected costs to settle the obligation and recognized as part of the cost of property, plant and equipment. The estimated future costs of decommissioning are reviewed annually and adjusted as appropriate. Changes in the estimated future costs or in the discount rate applied are added to or deducted from the costs of the asset and site restoration obligation.

If the effect of the time value of money is material, provisions are determined by discounting the expected future cash flows at a pre-tax rate that reflects current market assessments of the time value of money and the risks specific to the liability. The unwinding of the discount is recognized as finance cost. Provisions are reviewed by our management at each reporting date and adjusted to reflect the current best estimates at each reporting date.

Foreign Currency Translation

Foreign currency transactions are translated into the functional currency using the exchange rates at the dates of the transactions. Foreign exchange gains and losses resulting from the settlement of such transactions and from the translation of monetary assets and liabilities denominated in foreign currencies at year end exchange rates are generally recognized in the statement of profit or loss. Foreign exchange differences regarded as an adjustment to borrowing costs are presented in the profit or loss, within finance costs. All other foreign exchange gains and losses are presented in the profit or loss on a net basis.

Leases – Transition to Ind AS 116

The Ministry of Corporate affairs ("**MCA**") through the Companies (Indian Accounting Standards) Amendment Rules, 2019 and Companies (Indian Accounting Standards) Second Amendment Rules, had issued Ind AS 116 "Leases" which replaced the existing lease standard, Ind AS 17 and other interpretations. Ind AS 116 sets out the principles, for the recognition, measurement, presentation and disclosure of leases for both lessors and lessees. It introduces a single, on-balance sheet leases accounting model for leases.

Group as a lessee

On inception of a contract, we (as a lessee) assess whether it contains a lease. A contract is, or contains, a lease when it conveys the right to control the use of an identified asset for a period of time in exchange for consideration. To assess whether a contract conveys the right to control the use of an identified asset, we assess whether: (i) the contract involves the use of an identified asset, (ii) we have substantially all of the economic benefits from use of the asset through the period of the lease, and (iii) we have the right to direct the use of the asset.

At the date of commencement of the lease, we recognize a right-of-use asset ("**ROU**") and a corresponding lease liability for all lease arrangements in which we are a lessee, except for leases with a term of 12 months or less (short-term leases) and low value leases. For these short-term and low value leases, we recognize the lease payments as an operating expense on a straight-line basis over the term of the lease.

Lease contracts may contain both lease and non-lease components. We allocate payments in the contract to the lease and non-lease components based on their relative stand-alone prices and apply the lease accounting model only to lease components.

The ROU assets are initially recognized at cost, which comprises the initial amount of the lease liability adjusted for initial direct costs incurred, lease payments made at or before the commencement date, any asset restoration obligation, and less any lease incentives received. They are subsequently measured at cost less accumulated depreciation and impairment losses. ROU assets are also adjusted for any re-measurement of lease liabilities. Unless we are reasonably certain to obtain ownership of the leased assets or renewal of the leases at the end of the lease term, recognized ROU assets are depreciated to a residual value over the shorter of their estimated useful life or lease term.

The lease liability is initially measured at the present value of the lease payments to be made over the lease term. The lease payments include fixed payments (including "in-substance fixed" payments) and variable lease payments that depend on an index or a rate, less any lease incentives receivable. "In-substance fixed" payments are payments that may, in form, contain variability but that, in substance, are unavoidable. In calculating the present value of lease payments, we use our incremental borrowing rate at the lease commencement date if the interest rate implicit in the lease is not readily determinable.

The lease term includes periods subject to extension options which we are reasonably certain to exercise and excludes the effect of early termination options where we are not reasonably certain that it will exercise the option. Minimum lease payments include the cost of a purchase option if we are reasonably certain we will purchase the underlying asset after the lease term.

Lease liabilities are re-measured with a corresponding adjustment to the related ROU asset if we change our assessment on whether we will exercise an extension or a termination option and any lease modification.

Variable lease payments that do not depend on an index or a rate are recognized as an expense in the period over which the event or condition that triggers the payment occurs. In respect of variable leases which guarantee a minimum amount of rent over the lease term, the guaranteed amount is considered to be an "in-substance fixed" lease payment and included in the initial calculation of the lease liability. Payments which are "in-substance fixed" are charged against the lease liability.

Lease liability and ROU asset have been separately presented in the Restated Consolidated Balance Sheet and lease payments have been classified as financing cash flows.

Group as a lessor

At the inception of the lease, we classify each of our leases as either an operating lease or a finance lease. We

recognize lease payments received under operating leases as income on a straight-line basis over the lease term. In case of a finance lease, finance income is recognized over the lease term based on a pattern reflecting a constant periodic rate of return on the lessor's net investment in the lease. When we are an intermediate lessor we account for our interests in the head lease and the sub-lease separately. We assess the lease classification of a sub-lease with reference to the ROU asset arising from the head lease, not with reference to the underlying asset. If a head lease is a short-term lease to which we apply the exemption described above, then we classify the sub-lease as an operating lease.

If an arrangement contains lease and non-lease components, we apply Ind AS 115 "Revenue from contracts with customers" to allocate the consideration in the contract.

Cash and Cash Equivalents

Cash and cash equivalents comprises cash at banks and on hand, cheques on hand and short-term, deposits with an original maturity of three months or less, which are subject to an insignificant risk of changes in value.

Borrowing Costs

Borrowing costs are interest and other costs (including exchange differences arising from foreign currency borrowings to the extent that they are regarded as an adjustment to interest costs) we incur in connection with the borrowing of funds. Borrowing costs directly attributable to acquisition and/or construction of an asset which necessarily take a substantial period of time to get ready for their intended use are capitalized as part of cost of that asset. Capitalization of borrowing costs is suspended in the period during which active development is delayed due to interruption, other than temporary interruption. Other borrowing costs are recognized as an expense in the Restated Consolidated Statement of Profit and Loss in the period in which they are incurred.

Contingent Liabilities

A contingent liability is a possible obligation that arises from past events whose existence will be confirmed by the occurrence or non-occurrence of one or more uncertain future events beyond our control or a present obligation that is not recognized because it is not probable that an outflow of resources will be required to settle the obligation, or a present obligation whose amount cannot be estimated reliably. We do not recognize a contingent liability but discloses its existence in the Restated Consolidated Financial Information.

Income Taxes

Income tax comprises current and deferred tax credit. It is recognized in profit or loss except to the extent that it relates to an item recognized directly in equity or in other comprehensive income.

Current tax

Current tax comprises the expected tax payable or receivable on the taxable income or loss for the year and any adjustment to the tax payable or receivable in respect of previous years. The amount of current tax reflects the best estimate of the tax amount expected to be paid or received after considering the uncertainty, if any, related to income taxes. It is measured using tax rates (and tax laws) enacted or substantively enacted by the reporting date. Current tax assets and current tax liabilities are offset only if there is a legally enforceable right to set off the recognized amounts, and it is intended to realize the asset and settle the liability on a net basis or simultaneously.

Deferred tax credit

Deferred tax credit is recognized in respect of temporary differences between the carrying amounts of assets and liabilities for financial reporting purposes and the corresponding amounts used for taxation purposes. Deferred tax credit is also recognized in respect of carried forward tax losses and tax credits.

Deferred tax credit is not recognized for (i) temporary differences arising on the initial recognition of assets or liabilities in a transaction that is not a business combination and that affects neither accounting nor taxable profit or loss at the time of the transaction, and (ii) taxable temporary differences arising on the initial recognition of goodwill.

Deferred tax assets are recognized to the extent that it is probable that future taxable profits will be available against which they can be used. The existence of unused tax losses is strong evidence that future taxable profit may not be available. Therefore, in case of a history of recent losses, we recognize a deferred tax asset only to the extent that it has sufficient taxable temporary differences or there is convincing other evidence that sufficient taxable profit will be available against which such deferred tax asset can be realized. Deferred tax assets, unrecognized or recognized, are reviewed at each reporting date and are recognized/reduced to the extent that it is probable/no longer probable, respectively, that the related tax benefit will be realized.

Deferred tax credit is measured at the tax rates that are expected to apply to the period when the asset is realized or the liability is settled, based on the laws that have been enacted or substantively enacted by the reporting date. The measurement of deferred tax credit reflects the tax consequences that would follow from the manner in which we expect, at the reporting date, to recover or settle the carrying amount of our assets and liabilities.

Deferred tax assets and liabilities are offset if there is a legally enforceable right to offset current tax liabilities and assets and we intend to settle current tax liabilities and assets on a net basis or such tax assets and liabilities will be realized simultaneously.

Measurement of earnings before finance costs, depreciation and amortisation and tax ("EBITDA")

We have elected to present EBITDA as a separate line item on the face of the Restated Consolidated Statement of Profit and Loss. We measure EBITDA on the face of profit/(loss) from continuing operations. In the measurement, we do not include finance costs, depreciation and amortisation expense, exceptional items and tax expense.

Exceptional items

On certain occasions, the size, type or incidence of an item of income or expense, pertaining to our ordinary activities is such that its disclosure improves the understanding of our performance. Such income or expense is classified as an exceptional item and accordingly, disclosed in the Restated Consolidated Financial Information.

Key Components of our Statement of Profit and Loss

The following descriptions set forth information with respect to the key components of our statement of profit and loss.

Total Income

Total Income consists of revenue from operations and other income.

Revenue from operations. Revenue from operations comprises revenue from sale of services at our hotels and other operating revenues.

- Revenue from sale of services comprises (i) room revenue, which relates to income received from occupied rooms at our hotels, (ii) food and beverage revenue, which relates to income from the sale of food and beverages, sale of liquor and wine, rental of meeting and banquet spaces, rental of equipment for events, room services and in-room mini bars, and (iii) recreation and other services, which relates to income from customer services, including transport car hire, telecom and internet, laundry, spa and wellness, and business center usage.
- Other operating revenues comprise revenue from property management (i.e., income from common area maintenance charges that we charge our tenants at the commercial block of our Sheraton Hyderabad hotel) and space rentals (i.e., income from rent received for usage of commercial spaces within our hotel assets including offices, retail and other ancillary facilities).

Other income. The largest components of other income include (i) interest income from bank deposits at amortised cost, (ii) net gain on fair valuation of equity component of convertible payment-in-kind obligation, which relates to our NCDs (secured), (iii) gain on modification of financial liabilities, which relates to income from discounting of non-current trade payables, and (iv) provisions/liabilities no longer required written back.

Expenses

Expenses consist of costs of materials consumed, employee benefits expense, other expenses, finance costs and depreciation and amortisation expense.

Cost of materials consumed. Costs of materials consumed comprises costs from consumption of all food and beverage items (including alcoholic and non-alcoholic beverages, banquet costs, room service and restaurants), groceries and food staples at our hotels.

Employee benefits expense. Employee benefits expense comprises salaries, wages and bonus, staff welfare expenses, contribution to the provident fund and other funds, compensated absences, gratuity expenses, and share based payments.

Other expenses. The largest components of other expenses include expenses for power, fuel and water, management and incentive fees (which are payable to our hotel operators), commission (which relates to commission paid to online travel aggregators ("**OTAs**") and credit card service providers), repair and maintenance of building, machinery and others, consumption of stores and supplies, advertisement and business promotion, contractual labor, legal and professional fees, rates and taxes, travelling and conveyance, and rent.

Finance costs. Finance costs primarily comprise interest expense on loans from banks and financial institutions, interest expense on NCDs (unsecured), interest expense on FCCDs, interest expense on optionally convertible debentures ("**OCDs**"), interest expense on lease liabilities, and other finance costs. Other finance costs primary relate to loan-related fees and expenses and bank charges.

Depreciation and amortisation expense. Depreciation and amortisation expense comprises depreciation of property, plant and equipment, depreciation on investment property, amortisation of right-of-use assets (such as our hotels for which we have leasehold rights) and amortisation of other intangible assets (such as software and licenses).

Tax expense/(benefit)

Tax expense/(benefit) consists of current tax and deferred tax credit.

Our Results of Operations

The following table sets forth select financial data from our Restated Consolidated Statement of Profit and Loss for the Financial Years 2023, 2022 and 2021, the components of which are also expressed as a percentage of Total Income for such years:

	For the Financial Year						
	2023		20)22	2	2021	
	(₹ in million)	(% of Total Income)	(₹ in million)	(% of Total Income)	(₹ in million)	(% of Total Income)	
Income:							
Revenue from operations	7,385.70	97.00%	3,227.43	96.89%	1,695.80	94.61%	
Other income	228.50	3.00%	103.61	3.11%	96.70	5.39%	
Total Income	7,614.20	100.00%	3,331.04	100.00%	1,792.50	100.00%	
Expenses:							
Cost of materials consumed (A)	579.65	7.61%	327.68	9.84%	185.52	10.35%	
Employee benefits expense (B)	1,229.79	16.15%	905.45	27.18%	865.40	48.28%	
Other expenses (C)	3,198.81	42.01%	1,879.98	56.44%	1,338.72	74.68%	
Total (A+B+C)	5,008.25	65.78%	3,113.11	93.46%	2,389.64	133.31%	
Restated earnings/(loss) before finance cost, depreciation and amortisation, exceptional items and tax	2,605.95	34.22%	217.93	6.54%	(597.14)	(33.31)%	
Finance costs	5,220.60	68.56%	3,460.09	103.87%	3,087.29	172.23%	
Depreciation and amortisation expense	962.77	12.64%	1,006.03	30.20%	1,117.95	62.37%	
Restated loss before exceptional items and tax	(3,577.42)	(46.98)%	(4,248.19)	(127.53)%	(4,802.38)	(267.91)%	

	For the Financial Year					
	2023		20)22	2021	
	(₹ in million)	(% of Total Income)	(₹ in million)	(% of Total Income)	(₹ in million)	(% of Total Income)
Exceptional items (gain)/loss	(191.84)	(2.52)%	184.06	5.53%	12.62	0.70%
Restated loss before tax	(3,385.58)	(44.46)%	(4,432.25)	(133.06)%	(4,815.00)	(268.62)%
Tax expense/(benefit):						
Current tax	0.28	0.00%	0.28	0.01%	(21.55)	(1.20)%
Deferred tax credit	_	_	_	_	(16.18)	(0.90)%
Tax expense/(benefit)	0.28	0.00%	0.28	0.01%	(37.73)	(2.10)%
Restated loss for the year	(3,385.86)	(44.47)%	(4,432.53)	(133.07)%	(4,777.27)	(266.52)%

*Certain figures contained in the above table have been subject to rounding-off adjustments. All decimals have been rounded off to two decimal points.

Financial Year 2023 compared to Financial Year 2022

Our results of operations for the Financial Year 2023 compared to the Financial Year 2022 were particularly affected by improved performance in our Average Occupancy levels and Average Room Rates due to the continued recovery of travel and tourism activity, driven by the continued easing of travel restrictions and resumption of general economic activity following the COVID-19 pandemic.

Total Income. Total Income increased significantly from ₹3,331.04 million for the Financial Year 2022 to ₹7,614.20 million for the Financial Year 2023 due to increases in revenue from operations and other income.

<u>Revenue from operations</u>. Revenue from operations increased significantly from ₹3,227.43 million for the Financial Year 2022 to ₹7,385.70 million for the Financial Year 2023 primarily due to:

- an increase in room revenue from ₹2,136.62 million for the Financial Year 2022 to ₹5,328.32 million for the Financial Year 2023, in line with increases in our Average Occupancy from 45.90% to 71.67% and in our Average Room Rate from ₹3,149 to ₹5,069 across our total portfolio of hotels; and
- an increase in food and beverage revenue from ₹949.67 million for the Financial Year 2022 to ₹1,820.38 million for the Financial Year 2023, primarily due to higher capacity utilization across our portfolio of hotels.

Other income. Other income increased significantly from ₹103.61 million for the Financial Year 2022 to ₹228.50 million for the Financial Year 2023, primarily due to increases in (i) net gain on fair valuation of equity component of convertible PIK obligation in relation to our non-convertible debentures (secured) from ₹28.80 million for the Financial Year 2022 to ₹68.44 million for the Financial Year 2023, which was mainly driven by the fair valuation of the convertible payment-in-kind obligation in relation to our non-convertible debentures (secured), (ii) interest income from bank deposits at amortised cost from ₹18.12 million for the Financial Year 2022 to ₹52.19 million for the Financial Year 2023, which was mainly driven by an increase in our bank deposits, (iii) provisions/liabilities no longer required written back from ₹1.60 million for the Financial Year 2022 to ₹30.72 million for the Financial Year 2023, due to outstanding provisions no longer required, which related to provisions on trade payables that were not required due to the lack of vendor communication, as well as write-back of trade receivables provisions due to change in the credit profile of the relevant receivable account during the Financial Year 2023, and (iv) gain on modification of financial liabilities from ₹9.37 million for the Financial Year 2022 to ₹37.15 million for the Financial Year 2023, which was mainly driven by an increase in discounting of non-current trade payables that were based on a structured payment plan. This was partially offset by a decrease in COVID-19 related rent concessions from ₹11.95 million for the Financial Year 2022 to ₹1.98 million for the Financial Year 2023.

Expenses. Cost of materials consumed, employee benefits expense and other expenses combined increased by 60.88% from ₹3,113.11 million for the Financial Year 2022 to ₹5,008.25 million for the Financial Year 2023.

<u>Cost of materials consumed</u>. Cost of materials consumed increased by 76.90% from ₹327.68 million for the Financial Year 2022 to ₹579.65 million for the Financial Year 2023, in line with the increase in food and beverage revenue.

<u>Employee benefits expense</u>. Employee benefits expense increased by 35.82% from ₹905.45 million for the Financial Year 2022 to ₹1,229.79 million for the Financial Year 2023, primarily due to increases in (i) salaries, wages and bonus from ₹760.74 million for the Financial Year 2022 to ₹983.01 million for the Financial Year

2023, and (ii) staff welfare expenses from ₹86.28 million for the Financial Year 2022 to ₹118.54 million for the Financial Year 2023, which were driven by compensation increments given to employees as well as an increase in our total number of employees. Despite such increases, employee benefits expense represented 27.18% of our Total Income for the Financial Year 2022 as compared to 16.15% of our Total Income for the Financial Year 2022 as of March 31, 2022 as compared to 1,958 permanent employees as of March 31, 2023 (excluding corporate office employees).

Other expenses. Other expenses increased by 70.15% from ₹1,879.98 million for the Financial Year 2022 to ₹3,198.81 million for the Financial Year 2023, primarily due to increases in expenses for (i) management and incentive fees from ₹89.09 million for the Financial Year 2022 to ₹356.08 million for the Financial Year 2023, (ii) commission from ₹144.76 million for the Financial Year 2022 to ₹317.78 million for the Financial Year 2023, (iii) power, fuel and water from ₹414.86 million for the Financial Year 2022 to ₹572.25 million for the Financial Year 2023, (iv) advertisement and business promotion expense from ₹99.85 million for the Financial Year 2022 to ₹236.83 million for the Financial Year 2023. (v) contractual labor from ₹116.18 million for the Financial Year 2022 to ₹221.97 million for the Financial Year 2023, (vi) consumption of stores and supplies from ₹184.24 million for the Financial Year 2022 to ₹287.89 million for the Financial Year 2023, (vii) repair and maintenance of building, machinery and others from ₹212.09 million for the Financial Year 2022 to ₹294.98 million for the Financial Year 2023, and (viii) travelling and conveyance from ₹57.49 million for the Financial Year 2022 to ₹136.86 million for the Financial Year 2023, which were mainly driven by the increase in Average Occupancy levels at our hotels. The increase in other expenses was also partially due to an increase in expenses for rent from ₹45.08 million for the Financial Year 2022 to ₹113.65 million for the Financial Year 2023, which was primarily due to the corresponding increase in revenues from our leasehold properties, most of which are on variable lease agreements pursuant to which we pay a lease expense calculated as a percentage of revenue from the property for the relevant period. Despite such increases, other expenses represented 56.44% of our Total Income for the Financial Year 2022 as compared to 42.01% of our Total Income for the Financial Year 2023.

<u>Finance costs</u>. Finance costs increased by 50.88% from ₹3,460.09 million for the Financial Year 2022 to ₹5,220.60 million for the Financial Year 2023, primarily due to an increase in interest expense on non-convertible debentures carried at amortised cost from ₹807.59 million for the Financial Year 2022 to ₹3,140.16 million for the Financial Year 2023, which was mainly driven by (i) the change in the fair valuation of the convertible payment-in-kind obligation in relation to our non-convertible debentures issued to Sarvara Investment Fund, and (ii) the annual impact of certain of our high cost unsecured non-convertible debentures, which are non-coupon bearing. This was partially offset by a decrease in interest expense on loans from banks and financial institutions at amortised cost from ₹2,423.70 million for the Financial Year 2022 to ₹2,065.75 million for the Financial Year 2023, which was mainly driven by the refinancing of loans at a lower cost of debt and lower share of loans from banks and financial institutions in the Financial Year 2023 as compared to the Financial Year 2022.

<u>Depreciation and amortisation expense</u>. Depreciation and amortisation expense decreased by 4.30% from ₹1,006.03 million for the Financial Year 2022 to ₹962.77 million for the Financial Year 2023, primarily due to a decrease in depreciation of property, plant and equipment from ₹942.04 million for the Financial Year 2022 to ₹894.07 million for the Financial Year 2023, which was mainly on account of the end of the useful life of certain fixed assets, as well as depreciation recorded during the Financial Year 2022 in relation to Fairfield by Marriott OMR Chennai, which we sold on February 8, 2023 and was classified as an asset held for sale in March 2022.

Exceptional items (gain)/loss. We had exceptional items loss of ₹184.06 million for the Financial Year 2022, primarily on account of loss on reclassification of asset held for sale of ₹186.40 million, which related to reclassification of our Fairfield by Marriott OMR Chennai hotel (which we sold on February 8, 2023); partially offset by gain on lease assets of ₹2.34 million, which related to gain from revaluation of a leasehold asset pursuant to the termination of the lease for Holiday Inn Express Mumbai Goregaon. We had exceptional items gain of ₹191.84 million for the Financial Year 2023, primarily on account of (i) net gain on sale of property, plant and equipment and other intangible assets amounting to ₹126.77 million, which related to the sales of Four Points by Sheraton Ahmedabad and Fairfield by Marriott OMR Chennai on February 2, 2023 and February 8, 2023, respectively, and (ii) reversal of provision for impairment in value of property, plant and equipment and other intangible assets of provision for impairment in value of property, plant and equipment and other intangible assets of Four Points by Sheraton Ahmedabad; partially offset by initial public offering (IPO) related costs of ₹22.40 million, which related to costs incurred in connection with the preparation of this Offer.

Tax expense/(benefit). We had tax expense of ₹0.28 million for each of the Financial Years 2022 and 2023, comprising entirely of current tax expense.

Restated loss for the year. As a result of the foregoing, our restated loss for the year decreased by 23.61% from ₹4,432.53 million for the Financial Year 2022 to ₹3,385.86 million for the Financial Year 2023.

Financial Year 2022 compared to Financial Year 2021

Our results of operations for the Financial Year 2022 compared to the Financial Year 2021 were particularly affected by improved performance in our Average Occupancy levels and Average Room Rates due to recovery of travel and tourism activity, in line with the stabilization of the COVID-19 pandemic and India's COVID-19 vaccination drive.

Total Income. Total Income increased by 85.83% from ₹1,792.50 million for the Financial Year 2021 to ₹3,331.04 million for the Financial Year 2022 due to increases in revenue from operations and other income.

<u>Revenue from operations</u>. Revenue from operations increased by 90.32% from ₹1,695.80 million for the Financial Year 2021 to ₹3,227.43 million for the Financial Year 2022 primarily due to:

- an increase in room revenue from ₹1,084.27 million for the Financial Year 2021 to ₹2,136.62 million for the Financial Year 2022, in line with increases in our Average Occupancy from 27.96% to 45.90% and in our Average Room Rate from ₹2,624 to ₹3,149 across our total portfolio of hotels; and
- an increase in food and beverage revenue from ₹509.93 million for the Financial Year 2021 to ₹949.67 million for the Financial Year 2022, primarily due to higher capacity utilization across our portfolio of hotels.

<u>Other income</u>. Other income increased by 7.15% from ₹96.70 million for the Financial Year 2021 to ₹103.61 million for the Financial Year 2022, primarily due to (i) net gain on fair valuation of equity component of convertible PIK obligation in relation to our non-convertible debentures (secured) of ₹28.80 million recorded in the Financial Year 2022, while no such income was recorded in the Financial Year 2021, and (ii) gain on modification of financial liabilities of ₹9.37 million recorded in the Financial Year 2022, which related to income from discounting of non-current trade payables, while no such income was recorded in the Financial Year 2021. This was partially offset by decreases in provisions/liabilities no longer required written back, interest income from bank deposits at amortised cost, interest on income tax refund and interest on advance recoverable.

Expenses. Cost of materials consumed, employee benefits expense and other expenses combined increased by 30.28% from ₹2,389.64 million for the Financial Year 2021 to ₹3,113.11 million for the Financial Year 2022, primarily due to increases in costs of materials consumed and other expenses.

<u>Cost of materials consumed</u>. Cost of materials consumed increased by 76.63% from ₹185.52 million for the Financial Year 2021 to ₹327.68 million for the Financial Year 2022, in line with the increase in food and beverage revenue.

Employee benefits expense. Employee benefits expense increased by 4.63% from ₹865.40 million for the Financial Year 2021 to ₹905.45 million for the Financial Year 2022, primarily due to increases in (i) staff welfare expenses from ₹62.82 million for the Financial Year 2021 to ₹86.28 million for the Financial Year 2022, and (ii) salaries, wages and bonus from ₹750.36 million for the Financial Year 2021 to ₹760.74 million for the Financial Year 2022, which were driven by compensation increments given to employees as well as a slight increase in our total number of employees. Despite such increases, employee benefits expense represented 48.28% of our Total Income for the Financial Year 2021 as compared to 27.18% of our Total Income for the Financial Year 2022. We had 1,641 permanent employees as of March 31, 2021 as compared to 1,644 permanent employees as of March 31, 2022 (excluding corporate office employees).

<u>Other expenses</u>. Other expenses increased by 40.43% from ₹1,338.72 million for the Financial Year 2021 to ₹1,879.98 million for the Financial Year 2022, primarily due to increases in expenses for (i) power, fuel and water from ₹313.06 million for the Financial Year 2021 to ₹414.86 million for the Financial Year 2022, (ii) consumption of stores and supplies from ₹89.94 million for the Financial Year 2021 to ₹184.24 million for the Financial Year 2022, (iii) commission from ₹72.48 million for the Financial Year 2021 to ₹144.76 million for the Financial Year 2022, (iv) contractual labor from ₹58.72 million for the Financial Year 2021 to ₹16.18 million for the Financial Year 2022, and (v) management and incentive fees from ₹46.77 million for the Financial Year 2021 to ₹189.09 million for the Financial Year 2022, which were mainly driven by the increase in Average Occupancy levels at

our hotels. Despite such increases, other expenses represented 74.68% of our Total Income for the Financial Year 2021 as compared to 56.44% of our Total Income for the Financial Year 2022.

<u>Finance costs</u>. Finance costs increased by 12.08% from ₹3,087.29 million for the Financial Year 2021 to ₹3,460.09 million for the Financial Year 2022, primarily due to an increase in interest expense on non-convertible debentures carried at amortised cost from ₹9.53 million for the Financial Year 2021 to ₹807.59 million for the Financial Year 2022, which was mainly driven by our issuance of new non-convertible debentures (unsecured) at higher interest rates. This was partially offset by a decrease in interest expense on FCCDs at amortised cost from ₹484.95 million for the Financial Year 2021 to ₹(42.67) million for the Financial Year 2022, mainly driven by the impact of fair valuation of FCCDs.

<u>Depreciation and amortisation expense</u>. Depreciation and amortisation expense decreased by 10.01% from \exists 1,117.95 million for the Financial Year 2021 to \exists 1,006.03 million for the Financial Year 2022, primarily due to a decrease in depreciation of property, plant and equipment from \exists 1,052.44 million for the Financial Year 2021 to \exists 942.04 million for the Financial Year 2022, which was mainly on account of the end of the useful life of certain fixed assets.

Exceptional items loss. We had exceptional items loss of ₹12.62 million for the Financial Year 2021, on account of capital work-in-progress ("**CWIP**") written off, which related to a discontinued plan for the construction of a new hotel property. We had exceptional items loss of ₹184.06 million for the Financial Year 2022, primarily on account of loss on reclassification of asset held for sale of ₹186.40 million, which related to reclassification of our Fairfield by Marriott OMR Chennai hotel (which we sold on February 8, 2023); partially offset by gain on lease assets of ₹2.34 million.

Tax expense/(benefit). We had tax income of ₹37.73 million for the Financial Year 2021, comprising current tax credit of ₹21.55 million and deferred tax credit of ₹16.18 million. We had tax expense of ₹0.28 million for the Financial Year 2022 comprising current tax expense.

Restated loss for the year. As a result of the foregoing, our restated loss for the year decreased by 7.22% from ₹4,777.27 million for the Financial Year 2021 to ₹4,432.53 million for the Financial Year 2022.

Liquidity and Capital Resources

Our principal sources of liquidity include cash generated from operations, primary equity capital raised from our shareholders and cash from borrowings, including term loans and working capital facilities. We typically invest our surplus cash in fixed deposits with banks and financial institutions and units of liquid mutual funds. As of March 31, 2023, we had an aggregate of cash and cash equivalents, bank balances other than cash and cash equivalents and bank deposits of ₹1,731.30 million. Our financing requirements are primarily for working capital and investments in our business such as capital expenditures to expand and upgrade our portfolio of hotels. We expect that our cash flows from operations and borrowings, together with the net proceeds from the Fresh Issue, will be sufficient to fund our currently expected capital expenditures, operating expenses and cash requirements for the next 12 months.

Cash Flows

The following table summarizes our cash flows data for the years indicated:
For the Financi

	For the Financial Year			
	2023	2022	2021	
	(₹	• in million)		
Net cash generated from operating activities	2,174.46	263.10	216.53	
Net cash generated from/(used in) investing activities	683.93	(25.36)	422.89	
Net cash (used in)/generated from financing activities	(3,186.88)	(174.44)	64.65	
Net (decrease)/increase in cash and cash equivalents	(328.49)	63.30	704.07	

Net cash generated from operating activities

Financial Year 2023

Net cash generated from operating activities was ₹2,174.46 million for the Financial Year 2023. We had restated loss before tax of ₹3,385.58 million for the Financial Year 2023, which was primarily adjusted for finance costs

of ₹5,220.60 million, depreciation and amortisation expense of ₹962.77 million and gain on disposal of property, plant and equipment (net) of ₹126.77 million. This was further adjusted for working capital changes, which primarily consisted of an increase in trade receivables of ₹295.54 million, an increase in other assets of ₹112.98 million, an increase in trade payables of ₹116.64 million and an increase in other financial liabilities of 34.46 million. As a result, cash generated from operations for the Financial Year 2023 was ₹2,182.33 million before adjusting for income taxes paid (net) of ₹7.87 million.

Financial Year 2022

Net cash generated from operating activities was ₹263.10 million for the Financial Year 2022. We had restated loss before tax of ₹4,432.25 million for the Financial Year 2022, which was primarily adjusted for finance costs of ₹3,460.09 million, depreciation and amortisation expense of ₹1,006.03 million and loss on reclassification of asset held for sale of ₹186.40 million. This was further adjusted for working capital changes, which primarily consisted of an increase in trade payables of ₹296.81 million, an increase in trade receivables of ₹70.08 million. As a result, cash generated from operations for the Financial Year 2022 was ₹298.18 million before adjusting for income taxes paid (net) of ₹35.08 million.

Financial Year 2021

Net cash generated from operating activities was ₹216.53 million for the Financial Year 2021. We had restated loss before tax of ₹4,815.00 million for the Financial Year 2021, which was primarily adjusted for finance costs of ₹3,087.29 million, depreciation and amortisation expense of ₹1,117.95 million and interest income of ₹42.07 million. This was further adjusted for working capital changes, which primarily consisted of an increase in trade payables of ₹329.98 million, a decrease in trade receivables of ₹154.13 million, an increase in other liabilities of ₹115.57 million and a decrease in other financial assets of ₹72.51 million. As a result, cash generated from operations for the Financial Year 2021 was ₹83.03 million before adjusting for income taxes refunded (net) of ₹133.50 million.

Net cash generated from/(used in) investing activities

Financial Year 2023

Net cash generated from investing activities was ₹683.93 million for the Financial Year 2023. This was primarily due to bank deposits matured of ₹9,130.20 million and proceeds from sale of property, plant and equipment of ₹942.59 million, partially offset by bank deposits made of ₹9,366.54 million.

Financial Year 2022

Net cash used in investing activities was ₹25.36 million for the Financial Year 2022. This was primarily due to bank deposits made of ₹3,082.78 million, partially offset by bank deposits matured of ₹3,019.23 million.

Financial Year 2021

Net cash generated from investing activities was ₹422.89 million for the Financial Year 2021. This was primarily due to bank deposits matured of ₹1,887.98 million, partially offset by bank deposits made of ₹1,520.71 million.

Net cash (used in)/generated from financing activities

Financial Year 2023

Net cash used in financing activities was ₹3,186.88 million for the Financial Year 2023. This was primarily due to repayment of long term borrowings of ₹10,539.41 million and finance costs paid of ₹3,347.90 million, partially offset by proceeds from long term borrowings of ₹10,177.99 million and proceeds from current borrowings – net of ₹619.90 million.

Financial Year 2022

Net cash used in financing activities was ₹174.44 million for the Financial Year 2022. This was primarily due to repayment of long term borrowings of ₹8,284.25 million and finance costs paid of ₹3,467.37 million, partially

offset by proceeds from long term borrowings of ₹11,510.99 million and proceeds from current borrowings – net of ₹155.53 million.

Financial Year 2021

Net cash generated from financing activities was ₹64.65 million for the Financial Year 2021. This was primarily due to proceeds from long term borrowings of ₹3,815.49 million, partially offset by repayment of long term borrowings of ₹2,137.94 million, finance costs paid of ₹1,374.60 million and repayment of current borrowings – net of ₹156.42 million.

Capital Expenditures

Our historical capital expenditures have primarily related to additions to property, plant and equipment, including for the purchase of buildings, plant and machinery, furniture and fixtures, and computers and accessories. For the Financial Years 2023, 2022 and 2021, we made additions to property, plant and equipment amounting to ₹59.90 million, ₹8.57 million and ₹1.63 million, respectively.

We expect to incur capital expenditures of up to $\gtrless4,610.00$ million between the Financial Years 2024 and 2027 in connection with the renovation, rebranding and expansion projects set forth in the table below, which we expect to finance utilizing cash flows from operations and borrowings.

Project	Estimated range of capital expenditure as of March 31, 2023 (₹ in million)
Renovation and rebranding of Hyatt Regency Pune into a Luxury brand hotel under Hyatt's management	298.00 - 403.00
Completion of under-development Holiday Inn Express in Rajarhat, Kolkata, West Bengal	228.00 - 252.00
Renovation, re-branding and/or expansion of existing facilities	984.00 - 1,193.00
ACIC Portfolio projects:	
Renovation and rebranding of Four Points by Sheraton Pune into an Upper Upscale and Upscale hotel	₹213.00 – ₹288.00
Development of an Upper Mid-scale hotel in Navi Mumbai, Maharashtra	$2,\!276.00 - 2,\!474.00$

For further details on the abovementioned projects, see "Business – Our Strategies – Complete Development of Identified Opportunities that are Currently Under Development" and "Business – Our Strategies – Integrate ACIC Portfolio to Improve Financial Performance" on pages 201 and 201, respectively.

Financial Indebtedness

As of June 30, 2023, we had outstanding borrowings (comprising current and non-current borrowings, current portion of non-current borrowings as well as interest accrued on borrowings) of ₹28,124.86 million on a consolidated basis (excluding the indebtedness of the ACIC SPVs), which primarily consisted of term loans and working capital facilities, certain FCCDs (all of which were converted into one Equity Share on August 31, 2023), and unsecured NCDs. For further details on our indebtedness, see "*Financial Indebtedness*" beginning on page 463. See also "*Risk Factors – Internal Risk Factors – Our indebtedness and the conditions and restrictions imposed by our financing arrangements may limit our ability to grow our business.*" on page 34.

In the past three Financial Years, and as of the date of this Red Herring Prospectus, we were not in compliance with certain financial covenants under several financing agreements. For further details, see "*Risk Factors – Internal Risk Factors – We were not in compliance with certain covenants under certain of our financing agreements in the past, and in case of any breach of covenants in the future, such non-compliance, if not waived, could adversely affect our business, results of operations and financial condition.*" on page 32.

Capital and Other Commitments

As of March 31, 2023, we did not have any contracts remaining to be executed on capital account and not provided for.

The following table sets forth a summary of the maturity profile of our contractual obligations as of March 31, 2023:

			Contractua	l cash flows		
	Carrying amount	Total	Less than 1 year	1 – 2 years	2 – 5 years	More than 5 years
			(₹ in n	nillion)		
Non-derivative financial liabilities:						
Non-current borrowings	20,552.81	20.737.50	_	2,574.33	6,137.03	12,026.14
Lease liabilities	540.57	1,213.74	95.57	92.61	201.35	824.21
Non-current trade payables	13.64	13.72	-	13.72	_	_
Other non-current financial liabilities	40.99	40.99	_	39.88	1.11	_
Current borrowings*	6,346.95	6,203.59	6,203.59	-	_	_
Trade payables	1,399.83	1,399.83	1,399.83	_	_	_
Other current financial liabilities	1,107.26	1,107.26	1,107.26	_		_
Total	30,002.05	30,716.63	8,806.25	2,720.54	6,339.49	12,850.35

*Carrying amount of borrowings includes FCCDs which comprises the present value of IFC CCD conversion shares value and present value of interest accrued.

Contingent Liabilities

The following table sets forth a breakdown of our contingent liabilities as at March 31, 2023:

		Amount paid
	Total demand	under protest
	(₹ in m	uillion)
Income Tax Act, 1961	113.52	22.42
Finance Act, 1994 (Service Tax)	90.72	_
Goods and Service Tax Act, 2017	26.50	_
Other matters	45.00	-
Total	275.74	22.42

Off-Balance Sheet Commitments and Arrangements

As of the date of this Red Herring Prospectus, we do not have any off-balance sheet arrangements, derivative instruments, swap transactions or relationships with affiliates or other unconsolidated entities or financial partnerships that would have been established for the purpose of facilitating off-balance sheet arrangements.

Quantitative and Qualitative Analysis of Market and Other Risks

We are exposed to various types of financial risks during the normal course of business, such as market risk (including foreign exchange risk and interest rate risk), credit risk and liquidity risk.

Our risk management policies are established to identify and analyze the risks we face, to set appropriate risk limits and controls, and to monitor risks and adherence to limits in order to minimize the financial impact of such risks. Our risk management policies and systems are reviewed regularly to reflect changes in market conditions and our activities.

Credit Risk

Credit risk is the risk of financial loss to us if a customer or counterparty to a financial instrument fails to meet its contractual obligations. The carrying amount of financial assets represent the maximum credit risk exposure. We have credit policies in place and the exposures to these credit risks are monitored on an ongoing basis. To cater to the credit risk for balances with banks/financial institutions, only high rated banks/institutions are accepted.

We have given security deposits to government departments and to vendors for securing services from them and rental deposits for employee accommodations. We have other receivable balances outstanding as at year end from vendors for cost reimbursement and have loan balance outstanding as at year end from Key Managerial Personnel. Further, we have recognized government grant recoverable in respect of export incentives. In respect of credit exposures from trade receivables/unbilled revenue/lease receivable, we have policies in place to ensure that sales on credit without collateral are made principally to travel agents and corporate companies with an appropriate credit history. Sales to other customers are made in cash or by credit cards.

We establish an allowance for impairment that represents our expected credit losses in respect of trade receivables. The management uses a simplified approach for the purpose of computation of expected credit loss for trade receivables. In monitoring customer credit risk, customers are grouped according to their credit characteristics, including whether they are an individual or legal entity, their geographical location, industry and existence of previous financial difficulties, if any.

Liquidity Risk

Liquidity risk is the risk that we will not be able to settle or meet our obligations on time or at reasonable price. Our approach to managing liquidity is to ensure, as far as possible, that we will have sufficient liquidity to meet our liabilities when they are due, under both normal and stressed conditions. The ultimate responsibility for liquidity risk management rests with our Board of Directors, which has established an appropriate liquidity risk management framework for the management of our short-term, medium term and long-term funding and liquidity management requirements.

Foreign Currency Risk

Foreign currency risk is the risk that the fair value or future cash flows of a financial instrument will fluctuate because of changes in foreign exchange rates. Our exposure to foreign currency risk is on account of payables on account of import of capital goods such as televisions, kitchen appliances, mini-bars and chimneys, management fees payable and other expenditure in currencies other than our functional currency.

Interest Rate Risk

Interest rate risk is the risk that the fair value or future cash flows of a financial instrument will fluctuate because of changes in market interest rates. Our exposure to the risk of changes in market interest rates relates primarily to our borrowings with floating interest rates. We evaluate the interest rates in the market on a regular basis to explore the option of refinancing of our borrowings. Our current borrowings (except vehicle loans) are linked to floating interest rates, thereby resulting in the adjustments of our borrowing costs in line with the market interest. For further details on our interest rate risk exposure, see "*Financial Statements – Annexure VII – Note 45: Financial instruments – Fair values and risk management*" on page 395.

Unusual or Infrequent Events or Transactions

Except as described in this Red Herring Prospectus, to our knowledge, there have been no unusual or infrequent events or transactions that have in the past or may in the future affect our business operations or future financial performance.

Known Trends or Uncertainties

Our business has been subject, and we expect it to continue to be subject, to significant economic changes arising from the trends identified above in "- Significant Factors Affecting Our Results of Operations" and the uncertainties described in "Risk Factors" beginning on pages 435 and 32, respectively. Except as disclosed in this Red Herring Prospectus, there are no known trends or uncertainties that have or had or are expected to have a material adverse impact on revenues or income of our Company from continuing operations.

Significant Economic Changes

Our business has been subject, and we expect it to continue to be subject, to significant economic changes that materially affect or are likely to affect income from continuing operations. See "*Risk Factors*" and "-*Significant Factors Affecting our Results of Operations*" on pages 32 and 435, respectively.

Future Relationship between Cost and Revenue

Other than as described in "*Risk Factors*", "*Our Business*" and above in "– *Significant Factors Affecting Our Results of Operations*" beginning on pages 32, 186 and 435, respectively, to our knowledge there are no known factors that may adversely affect our business prospects, results of operations and financial condition.

New Products or Business Segments

Except as disclosed in this Red Herring Prospectus, including as described in "*Our Business*" on page 186, there are no new products or business segments that have or are expected to have a material impact on our business prospects, results of operations or financial condition.

Supplier or Customer Concentration

We do not have any material dependence on a single or few suppliers. We have a wide customer base and do not have any material dependence on any particular customer.

Competitive Conditions

We operate in a highly competitive industry and we expect competition from existing and new competitors to intensify. For details, please refer to the discussions of our industry and competition in the sections "*Risk Factors*", "*Our Business*" and "*Industry Overview*" and on pages 32, 186 and 166, respectively.

Seasonality

The hospitality industry in India is subject to seasonal variations. The periods during which our hotels experience higher revenues vary from property to property, depending principally upon location and the guests served. Our revenues are generally higher during the second half of each Financial Year. Seasonality affects leisure travel, including weddings, as well as inbound foreign leisure travel, such that demand is relatively stronger during the October to March period. However, business travel is generally more consistent throughout the year. Seasonality can be expected to cause quarterly fluctuations in our revenue, profit margins and earnings. See also "– Significant Factors Affecting Our Results of Operations – Changes in Consumer Demand due to Seasonality and Macroeconomic Conditions" above on page 437.

Recent Accounting Pronouncements

As of the date of this Red Herring Prospectus, there are no recent accounting pronouncements, which would have a material effect on our results of operations or financial condition.

Significant Developments Occurring after March 31, 2023

Except as disclosed below and in this Red Herring Prospectus, no circumstances have arisen since March 31, 2023, the date of the last financial statements included in this Red Herring Prospectus, which materially and adversely affect or are likely to affect our operations or profitability, or the value of our assets or our ability to pay our liabilities within the next 12 months:

- Our Company, the ACIC SPVs and Asiya Capital executed a share subscription and purchase agreement dated March 30, 2023, pursuant to which our Company has, as consideration for securities of the ACIC SPVs held by Asiya Capital transferred to our Company on August 10, 2023, issued 37,462,680 Equity Shares to Asiya Capital, on August 10, 2023. For details, see "History and Certain Corporate Matters – Details regarding material acquisitions or divestments of business/undertakings, mergers, amalgamation, any revaluation of assets, etc. – Acquisition of the ACIC SPVs" on page 230.
- 2. Our outstanding borrowings as of June 30, 2023 included accrued interest of ₹1,428.98 million on 1,260,000 FCCDs. All the outstanding FCCDs were converted into one Equity Share on August 31, 2023 and we propose to utilize a portion of the Net Proceeds to repay the interest accrued on the FCCDs.

CAPITALISATION STATEMENT

The following table sets forth our Company's capitalization as at March 31, 2023, on the basis of our Restated Consolidated Financial Information, and as adjusted for the Offer. This table should be read in conjunction with the sections titled "*Management's Discussion and Analysis of Financial Condition and Results of Operations*", "*Financial Statements*" and "*Risk Factors*" on pages 434, 267 and 32, respectively.

		(₹ in million)
Particulars	Pre- Offer as at	As adjusted for the proposed Offer *
	March 31, 2023	
Total borrowings (A+B+C)	27,875.40	[•]
A. Current financial liabilities - borrowings*	6,346.95	[•]
B. Interest accrued on borrowings	975.64	[•]
C. Non-current financial liabilities - borrowings	20,552.81	[•]
Total equity	(8,076.46)	[•]
Equity share capital	85.33	[•]
Other equity	(8,161.79)	[•]
Ratio: Non-current financial liabilities - borrowings	(2.54)	[•]
/ Total equity	(2.45)	
Ratio: Total borrowings/ Total equity	(3.45)	[•]

* To be updated upon finalization of the Offer Price.

Notes:

Subsequent to March 31, 2023:

- (1) Our Company has acquired 962 keys across six operating hotels and a parcel of land for the development of a hotel in Navi Mumbai, Maharashtra from Asiya Capital completed on August 10, 2023, pursuant to the share subscription and purchase agreement dated March 30, 2023 with Asiya Capital and the ACIC SPVs.
- (2) The carrying value of FCCDs of face value INR 1000 each issued to IFC have been converted into 1 equity share on August 31, 2023.

FINANCIAL INDEBTEDNESS

As on June 30, 2023, we had outstanding borrowings (including current and non-current borrowings) of \gtrless 31,183.65 million on a consolidated basis (including the ACIC SPVs). For details regarding the borrowing powers of our Board, see "*Our Management – Borrowing Powers*" on page 254. The details of our borrowings are set forth below:

	(₹ in million)
Category of Borrowing	Outstanding amount as on June 30, 2023*
Secured	
Term loans	21,939.47
Overdraft	905.59
Working capital facilities	15.07
Working capital term loan under Emergency Credit Line Guarantee Scheme (" ECLGS ")	4,568.65
Vehicle loans	8.68
Unsecured	
<i>Optionally convertible redeemable debentures</i> ⁽¹⁾	304.00
Fully compulsorily convertible debentures ⁽²⁾	1,428.98
Non-convertible debentures ⁽³⁾	1,965.71
Short term borrowings	47.50
Total ⁽⁴⁾⁽⁵⁾	31,183.65

⁽¹⁾ The optionally convertible redeemable debentures were issued by Ascent, our Subsidiary and may be converted into equity shares of Ascent. For details, see "- Key terms of our unsecured borrowings" below.

⁽²⁾ The fully compulsorily convertible debentures comprise of the FCCDs, which were issued by our Company to IFC. For details, see "- **Key terms of our unsecured borrowings**" below. An aggregate of 1,260,000 FCCDs were converted into one (1) Equity Share in aggregate on August 30, 2023, in accordance with Regulation 5(2) of the SEBI ICDR Regulations and the amount included herein is basis the outstanding accrued interest on the FCCDs as on June 30, 2023. For details, see "- **Key terms of our unsecured borrowings**" below.

⁽³⁾ The non-convertible debentures comprise of the NCDs which were issued by our Company to IFC, Mercer Investments (Singapore) Pte. Ltd. and GTI Capital Epsilon Pvt Ltd. For details, see "- Key terms of our unsecured borrowings" below.

⁽⁴⁾ Excludes the fully compulsorily convertible debentures and inter-company loans between the ACIC SPVs, all of which are 100% owned by our Company through its ownership of the ACIC SPVs.

⁽⁵⁾The amount included herein comprises of the total borrowings of our Company and its Subsidiaries (excluding the ACIC SPVs) aggregating to ₹28,124.86 million and the total borrowings of the ACIC SPVs aggregating to ₹3,058.79 million, each as on June 30, 2023. *Amount due as per confirmations/agreements (excluding IND AS adjustments) and inclusive of interest accrued.

Note: In addition to the borrowings specified in the table above, we also have certain sanctioned bank guarantees amounting to \notin 151.80 million, as on June 30, 2023.

(**x** ' '11')

For SAMHI Hotels Limited (excluding ACIC Portfolio)

Financial Indebtedness as on March 31, 2023

Entity	Lenders	Nature of Loan	Date of Sanctio letter	on Opening Balance April 2022	Addition *	Repaid	(₹ in million) Closing Balance March 23 [§]
	IndusInd			1,582.02			
	Bank				-	28.65	1,553.37
Company	Limited	Term Loan	April 22, 2019				
	IndusInd			4.83			-
	Bank				-	4.83	
	Limited	Overdraft	April 22, 2019				
	Standard			310.00	-		
	Chartered					310.00	-
	Bank	ECLGS 2.0	March 22, 2021				
	IndusInd						
	Bank			468.05	-	122.10	345.95
	Limited	ECLGS 2.0	January 14, 202	1			
	BMW India						
	Financial			3.95	-	3.95	-
	Services						
	Private	Vehicle	December 2	29,			
	Limited	Loan	2018				
	BMW India			-			
	Financial	Vehicle		22,	9.00	0.18	8.82
	Services	Loan	2022				

Entity	Lenders	Nature of Loan	Date of Sanction letter	Opening Balance April 2022	Addition *	Repaid	Closing Balance March 23 [§]
	Private Limited						
	Internationa l Finance Corporation (IFC)	Compulsoril y Convertible Debentures (CCDs)	August 12, 2014	2,366.88	255.22	-	2,622.10
	Mercer Investments (Singapore) Pte Limited	Non Convertible Debentures (NCDs)	March 10, 2021	951.89	289.01	-	1,240.90
	GTI Capital Epsilon Pvt Ltd	Non Convertible Debentures (NCDs)	March 10, 2021	202.49	31.69	-	234.18
	Internationa 1 Finance Corporation (IFC)	Non Convertible Debentures (NCDs)	September 29, 2021	262.87	93.90	-	356.77
	Amit Jain	Optionally Convertible Debentures	April 14, 2021	3.04	0.63	3.67	-
	Arti Jakhanwala	Optionally Convertible Debentures	April 14, 2021	11.55	1.73	13.28	-
	Anju Awtaney	Optionally Convertible Debentures	April 14, 2021 And June 9, 2021	44.42	9.24	53.66	-
	Thadani ventures LLP	Optionally Convertible Debentures	April 29, 2021	34.35	7.21	41.56	-
	Piramal Capital & Housing Finance Ltd	Term Loan	March 15, 2022	200.07	574.08	7.50	766.65
	DBS Bank India Limited	Term Loan	February 11, 2022	158.50	-	158.50	-
	DBS Bank India Limited	Term Loan	February 11, 2022	249.39	-	-	249.39
	IndusInd Bank Limited	ECLGS 3.0	August 23, 2021	488.40	-	-	488.40
	STCI Finance Limited	Term Loan	March 20, 2023	-	555.88	-	555.88
	Induslnd Bank Limited	ECLGS 3.0 Extension	August 19, 2022	-	401.70	-	401.70
SAMHI Gurgaon	Induslnd Bank Limited	Term Loan	July 21, 2018	1,027.34	-	100.00	927.34
	IndusInd Bank Limited	Overdraft	July 21, 2018	87.84	-	87.84	-
	IndusInd Bank Limited	ECLGS 2.0	December 21, 2020	221.08	-	58.96	162.12
	IndusInd Bank Limited	ECLGS 3.0	August 24, 2021	235.80	-	-	235.80

Entity	Lenders	Nature of Loan	Date of Sanction letter	Opening Balance April 2022	Addition *	Repaid	Closing Balance March 23 [§]
	Induslnd Bank Limited	ECLGS 3.0 Extension	September 22, 2022	-	126.80	-	126.80
SAMHI Ahmedaba d	Standard Chartered Bank	Term Loan	December 20, 2017	390.64	-	350.53	40.11
	Standard Chartered Bank	Overdraft	December 20, 2017	52.33	-	37.98	14.35
	Piramal Enterprises Limited (earlier known as PHL Finvest Private Limited)	Term Loan	May 18, 2018	3,048.24	66.87	454.58	2,660.53
	Standard Chartered Bank	ECLGS 2.0	March 25, 2021	115.40	-	105.96	9.44
	Standard Chartered Bank	ECLGS 3.0	December 28, 2021	115.46	-	102.69	12.77
	Piramal Enterprises Limited (earlier known as PHL Finvest Private Limited)	ECLGS 2.0	February 25, 2021	493.29	-	122.19	371.10
	Piramal Enterprises Limited (earlier known as PHL Finvest Private Limited)	ECLGS 3.0	March 28, 2022	-	176.12	-	176.12
SAMHI JV	Sarvara Investment Fund**	Non Convertible Debentures (NCDs)	January 19, 2022	4,250.52	643.34	4,893.86	-
	Citibank,	Term Loan	February 21, 2023	-	2,742.17	-	2,742.17
	N.A. Citibank,	Overdraft	February 21, 2023	-	371.79	-	371.79
	N.A. Citicorp Finance (India) Limited	Term Loan	February 21, 2023	-	1,225.00	-	1,225.00
Barque	Sarvara Investment Fund**	Non Convertible Debentures (NCDs)	October 22, 2021	3,087.28	397.91	3,485.19	-
Surque	Citibank, N.A.	Term Loan	February 21, 2023	-	2,238.03	-	2,238.03
	Citibank, N.A.	Overdraft	February 21, 2023	-	370.42	-	370.42

Entity	Lenders	Nature of Loan	Date of Sanction letter	Opening Balance April 2022	Addition *	Repaid	Closing Balance March 23 [§]
	Citicorp Finance (India) Limited	Term Loan	February 21, 2023	-	520.00	-	520.00
Caspia	Standard Chartered Bank	Term Loan	May 23, 2017	823.03	-	68.78	754.25
	HDFC Bank Limited	Term Loan	September 21, 2017	616.54	-	25.45	591.09
	HDFC Bank Limited	Overdraft	September 21, 2017	0.00	16.82	-	16.82
	State Bank of India	Term Loan	July 7, 2017	555.89	-	24.00	531.89
	Standard Chartered Bank	ECLGS 2.0	March 25, 2021	170.00	-	42.42	127.58
	HDFC Bank Limited	ECLGS 2.0	December 24, 2020	120.24	-	29.11	91.13
	State Bank of India	ECLGS 2.0	February 2, 2021	104.44	-	27.85	76.59
	Standard Chartered Bank	ECLGS 3.0	December 28, 2021	170.04	-	-	170.04
	HDFC Bank Limited	ECLGS 3.0	September 14, 2021	123.57	-	0.77	122.80
	State Bank of India	ECLGS 3.0	September 3, 2021	111.40	-	-	111.40
	State Bank of India	ECLGS 3.0 Extension	August 17, 2022	-	68.50	-	68.50
Ascent	Housing Developme nt Finance Corporation Limited	Term Loan	February 5, 2016	1,253.54	-	119.37	1,134.17
	Piramal Enterprises Limited (earlier known as PHL Finvest Private Limited)	Term Loan	May 18, 2018	1,477.06	34.78	19.93	1,491.91
	Vascon Engineers Limited	Optionally convertible redeemable debentures (OCRD)	March 23, 2016 and March 29, 2016	304.00	-	-	304.00
		ECLGS 2.0	February 25, 2021	354.58	-	84.79	269.79
	Piramal Enterprises Limited (earlier known as PHL	ECLGS 2.0	January 21, 2022	237.99	-	59.00	178.99

Entity	Lenders	Nature of Loan	Date of Sanction letter	Opening Balance April 2022	Addition *	Repaid	Closing Balance March 23 [§]
	Finvest Private Limited)						
	Housing Developme nt Finance Corporation Limited	ECLGS 3.0	January 29, 2022	370.00	-	7.71	362.29
	DBS Bank India Limited	ECLGS 2.0	March 25, 2021	102.13	-	21.25	80.88
	Housing Developme nt Finance Corporation Limited	ECLGS 3.0 Extension	August 8, 2022	-	226.00	-	226.00
	Piramal Enterprises Limited (earlier known as PHL Finvest Private Limited)	ECLGS 3.0	April 29, 2022	-	199.73	-	199.73
Argon	Standard Chartered Bank	ECLGS 2.0	March 22, 2021	70.00	-	70.00	-
	Standard Chartered Bank	Term Loan	February 18, 2021	1,120.00	-	1,120.00	-
	Citibank, N.A.	Term Loan	February 21, 2023	-	1,085.83	-	1,085.83
	Citibank, N.A.	Overdraft	February 21, 2023	-	157.91	-	157.91
	Citicorp Finance (India) Limited	Term Loan	February 21, 2023	-	55.00	-	55.00
	Total			28,552.37	12,952.31	12,268.09	29,236.59

* Addition includes accrued interest for the period, and drawdown during the period ** NCD's issued to Sarvara Investement Fund partly paid through equity shares of SAMHI Hotels Limited in SAMHI JV & Barque. \$Closing balance due as per confirmations/agreements/statements (excluding IND AS adjustments) and inclusive of

interest accrued

Financial Indebtedness as on 31 March, 2022

(₹ in million)

Entity	Lenders	Nature of Loan	Date of Sanction letter	Opening Balance April 2021	Addition *	Repaid	Closing Balance March 2022 [§]
Company	Induslnd Bank Limited	Term Loan	April 22, 2019	1,601.12	-	19.10	1,582.02
<u>company</u>	IndusInd Bank Limited	Overdraft	April 22, 2019	6.67	-	1.84	4.83
	PHL Fininvest Private Limited	Term Loan	May 18, 2018	1,034.87	45.55	1,080.4 2	-
	Piramal Capital & Housing Finance Ltd	Term Loan	July 14, 2021	-	896.01	896.01	-
	Standard Chartered Bank	ECLGS 2.0	March 22, 2021	310.00	-	- 20.35	310.00
	IndusInd Bank Limited	ECLGS 2.0	January 14, 2021	488.40	-	20.35	468.05
	BMW India Financial Services Private Limited	Vehicle Loan	December 29 2018	8.22	-	4.26	3.96
	Internationa l Finance Corporation (IFC)	Compulsoril y Convertible Debentures (CCDs)	August 12, 2014	2,155.63	211.24	-	2,366.87
	Mercer Investments (Singapore) Pte Limited	Non Convertible Debentures (NCDs)	March 10, 2021	726.71	225.18	-	951.89
	GTI Capital Epsilon Pvt Ltd	Non Convertible Debentures (NCDs)	March 10, 2021	151.52	50.97	-	202.49
	Internationa l Finance Corporation (IFC)	Non Convertible Debentures (NCDs)	September 29, 2021	-	262.87	-	262.87
	Amit Jain	Optionally Convertible Debentures	April 14, 2021	-	3.04	-	3.04
	Arti Jakhanwala	Optionally Convertible Debentures	April 14, 2021	-	11.55	-	11.55
	Anju	Optionally Convertible	April 14,2021 and June 9, 2021	-	44.42	-	44.42
	Awtaney Thadani ventures LLP	Debentures Optionally Convertible Debentures	April 29, 2021	-	34.35	-	34.35
	Piramal Capital & Housing Finance Ltd	Term Loan	March 15, 2022	-	200.07	-	200.07
	DBS Bank India Limited	Term Loan	February 11, 2022	-	158.50	-	158.50

Entity	Lenders	Nature of Loan	Date of Sanction letter	Opening Balance April 2021	Addition *	Repaid	Closing Balance March 2022 [§]
	DBS Bank India Limited	Term Loan	February 11, 2022	-	249.39	-	249.39
	Induslnd Bank Limited	ECLGS 3.0	August 23, 2021	-	488.40	-	488.40
SAMHI Gurgaon	Induslnd Bank Limited	Term Loan	July 21, 2018	1,108.74	-	81.40	1,027.34
	Induslnd Bank Limited	Overdraft	July 21, 2018	88.09	-	0.26	87.83
	Induslnd Bank Limited	ECLGS 2.0	December 21, 2020	235.82	-	14.74	221.08
	IndusInd Bank Limited	ECLGS 3.0	August 24, 2021	-	235.80	-	235.80
SAMHI Ahmedaba d	Standard Chartered Bank	Term Loan	December 20, 2017	417.90	-	27.25	390.65
u	Standard Chartered Bank	Overdraft	December 20, 2017	49.77	2.56	-	52.33
	Piramal Enterprises Limited (earlier known as PHL Finvest Private Limited)	Term Loan	May 18, 2018	2,965.67	107.42	24.86	3,048.23
	Standard Chartered Bank	ECLGS 2.0	March 25, 2021	115.40	-	-	115.40
	Standard Chartered Bank	ECLGS 3.0	December 28, 2021	-	115.46	-	115.46
	Piramal Enterprises Limited (earlier known as PHL Finvest Private Limited)	ECLGS 2.0	February 25, 2021	46.00	447.29	-	493.29
SAMHI JV	Piramal Enterprises Limited (earlier known as PHL Finvest Private Limited)	Term Loan	May 18, 2018	2,534.53	65.56	2,600.0 9	-
J V	Piramal Enterprises Limited (earlier	ECLGS 2.0	February 25, 2021	40.34	343.00	383.34	-

Entity	Lenders	Nature of Loan	Date of Sanction letter	Opening Balance April 2021	Addition *	Repaid	Closing Balance March 2022 [§]
	known as PHL Finvest Private Limited)						
	Sarvara Investment Fund	Non Convertible Debentures (NCDs)	January 19, 2022	-	4,250.52	-	4,250.52
Barque	IL & FS Financial Services Private Limited	Term Loan	March 22, 2018	2,750.00	24.10	2,774.1 0	-
Daique	Sarvara Investment Fund	Non Convertible Debentures (NCDs)	October 22, 2021	-	3,087.28	-	3,087.28
Caspia	Standard Chartered Bank	Term Loan	May 23, 2017	878.83	-	55.80	823.03
	HDFC Bank Limited	Term Loan	September 21, 2017	633.09	-	16.55	616.54
	HDFC Bank Limited	Overdraft	September 21, 2017	1.86	-	1.86	-
	State Bank of India	Term Loan	July 7, 2017	582.94	-	27.05	555.89
	Standard Chartered Bank	ECLGS 2.0	March 25, 2021	170.00	-	-	170.00
	HDFC Bank Limited	ECLGS 2.0	December 24, 2020	122.80	-	2.56	120.24
	State Bank of India	ECLGS 2.0	February 2, 2021	111.40	-	6.96	104.44
	Standard Chartered Bank	ECLGS 3.0	December 28, 2021	-	170.04	-	170.04
	HDFC Bank Limited	ECLGS 3.0	September 14, 2021	-	123.57	-	123.57
	State Bank of India	ECLGS 3.0	September 3, 2021	-	111.40	-	111.40
Ascent	Housing Developme nt Finance Corporation Limited	Term Loan	February 5, 2016	1,358.00	-	104.45	1,253.55
	Housing Developme nt Finance Corporation Limited	Bullet Loan	February 5, 2016	574.34	24.20	598.54	-
	DBS Bank India Limited	Bullet Loan	February 5, 2016	pruary 5, 2016 564.08 43.81 607.8	607.89	-	
	Piramal Enterprises Limited	Term Loan	May 18, 2018	1,431.23	55.80	9.96	1,477.07

Entity	Lenders	Nature of Loan	Date of Sanction letter	Opening Balance April 2021	Addition *	Repaid	Closing Balance March 2022 ⁸
	(earlier known as PHL Finvest Private Limited)						
	Vascon Engineers Limited	Optionally convertible redeemable debentures (OCRD)	March 23, 2016 and March 29,2016	304.00	-	-	304.00
	Housing Developme nt Finance Corporation Limited	ECLGS 2.0	February 25, 2021	120.00	250.00	15.42	354.58
	Piramal Enterprises Limited (earlier known as PHL Finvest Private Limited)	ECLGS 2.0	January 21, 2022	22.71	215.28	-	237.99
	Housing Developme nt Finance Corporation Limited	ECLGS 3.0	January 29, 2022	-	370.00	-	370.00
	DBS Bank India Limited	ECLGS 2.0	March 25, 2021	-	102.13	-	102.13
Argon	Standard Chartered Bank	ECLGS 2.0	March 22, 2021	70.00	-	-	70.00
	Standard Chartered Bank	Term Loan	February 18, 2021	1,120.00	-	-	1,120.00
	Total			24,900.6 8	13,026.7 6	9,375.0 6	28,552.3 8

* Addition includes accrued interest for the period, and drawdown during the period \$ Closing balance as per confirmations/agreements/statements (excluding IND AS adjustments) and inclusive of interest accrued

Borrower	Lenders	Nature of Loan	Date of Sanction letter	Opening Balance April 2020	Additio n *	Repaid	(₹ in million) Closing Balance March 2021 [§]
Company	Induslnd Bank Limited	Term Loan	April 22, 2019	1,540.35	66.49	5.73	1,601.11
	Induslnd Bank Limited	Overdraft	April 22, 2019	22.77	-	16.10	6.67

Financial Indebtedness as on March 31, 2021

Borrower	Lenders	Nature of Loan	Date of Sanction letter	Opening Balance April 2020	Additio n *	Repaid	Closing Balance March 2021 [§]
	Standard Chartered Bank	Term Loan	August 17, 2017	1,566.19	82.40	1,648.59	-
	PHL Fininvest Private Limited	Term Loan	May 18, 2018	895.48	139.39	-	1,034.87
	Standard Chartered Bank	ECLGS 2.0	March 22, 2021	-	310.00	-	310.00
	Induslnd Bank Limited	ECLGS 2.0	January 14, 2021	-	488.40	-	488.40
	BMW India Financial Services Private Limited	Vehicle Loan	December 29, 2018	9.29	-	1.08	8.21
	International Finance Corporation (IFC)	Compulsoril y Convertible Debentures (CCDs)	August 12, 2014	1,982.38	173.26	-	2,155.64
	Mercer Investments (Singapore) Pte Limited	Non Convertible Debentures (NCDs)	March 10, 2021	-	726.71	-	726.71
	GTI Capital Epsilon Pvt Ltd	Non Convertible Debentures (NCDs)	March 10, 2021	-	151.52	-	151.52
SAMHI Gurgaon	IndusInd Bank Limited	Term Loan	July 21, 2018	1,101.31	45.03	37.60	1,108.74
	IndusInd Bank Limited	Overdraft	July 21, 2018	90.67	-	2.58	88.09
	IndusInd Bank Limited	ECLGS 2.0	December 21, 2020	-	235.82	-	235.82
SAMHI Ahmedabad	Standard Chartered Bank	Term Loan	December 20, 2017	412.27	19.01	13.38	417.90
- Innieduoud	Standard Chartered Bank	Overdraft	December 20, 2017	161.03	82.52	193.78	49.77
	Piramal Enterprises Limited (earlier known as PHL Finvest Private Limited)	Term Loan	May 18, 2018	2,705.02	260.65	-	2,965.67
	Standard Chartered Bank	ECLGS 2.0	March 25, 2021	-	115.40	-	115.40
	Piramal Piramal Enterprises Limited (earlier known as	ECLGS 2.0	February 25, 2021	-	46.00	-	46.00

Borrower	Lenders	Nature of Loan	Date of Sanction letter	Opening Balance April 2020	Additio n *	Repaid	Closing Balance March 2021 [§]
	PHL Finvest Private Limited)						
SAMHI JV	Piramal Enterprises Limited (earlier known as PHL Finvest Private Limited)	Term Loan	May 18, 2018	2,314.29	220.23	-	2,534.52
	Piramal Enterprises Limited (earlier known as PHL Finvest Private Limited)	ECLGS 2.0	February 25, 2021	-	40.34	-	40.34
D	IL & FS Financial Services Private	Term Loan	March 22, 2018	2,772.91	-	22.91	2,750.00
Barque	Limited						
Caspia	Standard Chartered Bank	Term Loan	May 23, 2017	860.72	41.65	23.54	878.83
0.000	HDFC Bank Limited	Term Loan	September 21, 2017	601.92	33.77	2.59	633.10
	HDFC Bank Limited	Overdraft	September 21, 2017	18.02	-	16.16	1.86
	State Bank of India	Term Loan	July 7, 2017	550.08	34.96	2.10	582.94
	State Bank of India	Overdraft	July 7, 2017	10.30	-	10.30	-
	Standard Chartered Bank	ECLGS 2.0	March 25, 2021	-	170.00	-	170.00
	HDFC Bank Limited	ECLGS 2.0	December 24, 2020	-	122.80	-	122.80
	State Bank of India	ECLGS 2.0	February 2, 2021	-	111.40	-	111.40
Ascent	Housing Developmen t Finance Corporation Limited	Term Loan	February 5, 2016	1,358.66	44.10	44.77	1,357.99
Ascent	Housing Developmen t Finance Corporation Limited	Bullet Loan	February 5, 2016	546.99	27.34	-	574.33
	DBS Bank India Limited	Bullet Loan	February 5, 2016	516.53	47.55	-	564.08
	Piramal Enterprises Limited (earlier	Term Loan	May 18, 2018	1,309.02	122.21	-	1,431.23

Borrower	Lenders	Nature of Loan	Date of Sanction letter	Opening Balance April 2020	Additio n *	Repaid	Closing Balance March 2021 [§]
	known as PHL Finvest Private Limited)						
	Vascon Engineers Limited	Optionally convertible redeemable debentures (OCRD)	March 23, 2016/ March 29, 2016	304.00	-	-	304.00
	Housing Developmen t Finance Corporation Limited	ECLGS 2.0	February 25, 2021	-	120.00	-	120.00
	Piramal Enterprises Limited (earlier known as PHL Finvest Private Limited)	ECLGS 2.0	January 21, 2022	-	22.71	-	22.71
Argon	Standard Chartered Bank	Term Loan	September 13, 2017	353.66	-	353.66	-
	Standard Chartered Bank	ECLGS 2.0	March 22, 2021	-	70.00	-	70.00
	Standard Chartered Bank	Term Loan	February 18, 2021	-	1,120.00	-	1,120.00
	Total			22,003.8 6	5,291.66	2,394.87	24,900.65

* Addition includes accrued interest for the period, drawdown during the period and interest on secured loan for the period 1 March 2020 to 31 August 2020 which is capitalised with reference to RBI circular DOR.No.BP.BC.47/21.04.048/2019-20 dated 27 March 2020 and DOR.No.BP.BC.71/21.04.048/2019-20 dated 23 May 2020

\$Closing balance as per confirmations/agreements/statements (excluding IND AS adjustments) and inclusive of interest accrued

For ACIC Portfolio

Financial Indebtedness as on March 31, 2023

Financial Indebi	edness as on March	51, 2025					
						(₹ iı	n million)
Entity	Lenders	Nature of Loan	Date of Sanction letter	Opening Balance April 2022	Additio n*	Repai d	Closi ng Bala nce Marc h 2023 [§]
Duet India Hotels (Jaipur) Private Limited	L&T Finance Limited	Term Loan	June 26, 2018	308.07	-	308.07	-
Duet India Hotels (Jaipur) Private Limited	L&T Finance Limited	ECLGS	October 25, 2021	10.50	-	10.50	-
Duet India Hotels (Jaipur) Private Limited	IndusInd Bank Limited	Term Loan 1	December 27, 2022	-	285.50	-	285.5 0

Entity	Lenders	Nature of Loan	Date of Sanction letter	Opening Balance April 2022	Additio n*	Repai d	Closi ng Bala nce Marc h 2023 ^s
Duet India Hotels (Jaipur) Private Limited	IndusInd Bank Limited	Term Loan 2	December 27, 2022	-	22.56	-	22.56
Duet India Hotels (Jaipur) Private Limited	IndusInd Bank Limited	ECLGS	December 27, 2022	-	10.50	-	10.50
Duet India Hotels (Jaipur) Private Limited	IndusInd Bank Limited	Overdraft	December 27, 2022	-	9.85	-	9.85
Duet India Hotels (Pune) Private Limited	L&T Finance Limited	Term Loan	June 26, 2018	843.63	-	843.63	-
Duet India Hotels (Pune) Private Limited	L&T Finance Limited	Working Capital	June 26, 2018	-	-	-	-
Duet India Hotels (Pune) Private Limited	L&T Finance Limited	ECLGS	October 25, 2021	64.40	-	64.40	-
Duet India Hotels (Pune) Private Limited	IndusInd Bank Limited	Term Loan 1	December 27, 2022	-	791.60	-	791.6 0
Duet India Hotels (Pune) Private Limited	IndusInd Bank Limited	Term Loan 2	December 27, 2022	-	51.99	-	51.99
Duet India Hotels (Pune) Private Limited	IndusInd Bank Limited	ECLGS	December 27, 2022	-	64.40	-	64.40
Duet India Hotels (Pune) Private Limited	IndusInd Bank Limited	Overdraft	December 27, 2022	-	25.76	-	25.76
Duet India Hotels (Pune) Private Limited	Ramprastha Sare Reality P L	Short Term Borrowings	Decemb er 28, 2015	-	17.50	-	17.50
Duet India Hotels (Ahmedabad) Private Limited	L&T Finance Limited	Term Loan	June 26, 2018	394.72	-	394.72	-
Duet India Hotels (Ahmedabad) Private Limited	L&T Finance Limited	ECLGS	October 25, 2021	13.60	-	13.60	-
Duet India Hotels (Ahmedabad) Private Limited	IndusInd Bank Limited	Term Loan 1	December 27, 2022	-	365.78		365.7 8
Duet India Hotels (Ahmedabad) Private Limited	IndusInd Bank Limited	Term Loan 2	December 27, 2022	-	28.90		28.90
Duet India Hotels (Ahmedabad) Private Limited	IndusInd Bank Limited	ECLGS	December 27, 2022	-	13.60	-	13.60
Duet India Hotels (Ahmedabad) Private Limited	IndusInd Bank Limited	Overdraft	December 27, 2022	-	9.97		9.97
Duet India Hotels (Chennai) Private Limited	L&T Finance Limited	Term Loan	June 26, 2018	306.79	-	306.79	-

Entity	Lenders	Nature of Loan	Date of Sanction letter	Opening Balance April 2022	Additio n*	Repai d	Closi ng Bala nce Marc h 2023 [§]
Duet India Hotels (Chennai) Private Limited	L&T Finance Limited	ECLGS	October 25, 2021	17.10	-	17.10	-
Duet India Hotels (Chennai) Private Limited	IndusInd Bank Limited	Term Loan 1	December 27, 2022	-	284.30		284.3 0
Duet India Hotels (Chennai) Private Limited	IndusInd Bank Limited	Term Loan 2	December 27, 2022	-	22.46		22.46
Duet India Hotels (Chennai) Private Limited	IndusInd Bank Limited	ECLGS	December 27, 2022	-	17.10		17.10
Duet India Hotels (Chennai) Private Limited	IndusInd Bank Limited	Overdraft	December 27, 2022	-	7.48		7.48
Duet India Hotels (Hyderabad) Private Limited	L&T Finance Limited	Term Loan	June 26, 2018	513.63	-	513.63	-
Duet India Hotels (Hyderabad) Private Limited	L&T Finance Limited	ECLGS	October 25, 2021	22.10	-	22.10	-
Duet India Hotels (Hyderabad) Private Limited	IndusInd Bank Limited	Term Loan 1	December 27, 2022	-	475.96		475.9 6
Duet India Hotels (Hyderabad) Private Limited	IndusInd Bank Limited	Term Loan 2	December 27, 2022	-	37.67		37.67
Duet India Hotels (Hyderabad) Private Limited	IndusInd Bank Limited	ECLGS	December 27, 2022	-	22.10		22.10
Duet India Hotels (Hyderabad) Private Limited	IndusInd Bank Limited	Overdraft	December 27, 2022	-	24.66		24.66
Duet India Hotels (Hyderabad) Private Limited	Ramprastha Sare Reality P L	Short Term Borrowings	Decemb er 28, 2015	-	30.00		30.00
Duet India Hotels (Chennai OMR) Private Limited	L&T Finance Limited	Term Loan	June 26, 2018	478.62	-	478.62	-
Duet India Hotels (Chennai OMR) Private Limited	L&T Finance Limited	ECLGS	October 25, 2021	19.60	-	19.60	-
Duet India Hotels (Chennai OMR) Private Limited	IndusInd Bank Limited	Term Loan 1	December 27, 2022	-	443.45		443.4 5
Duet India Hotels (Chennai OMR) Private Limited	IndusInd Bank Limited	Term Loan 2	December 27, 2022	-	35.17		35.17
Duet India Hotels (Chennai OMR) Private Limited	IndusInd Bank Limited	ECLGS	December 27, 2022	-	19.60		19.60
Duet India Hotels (Chennai OMR) Private Limited	IndusInd Bank Limited	Overdraft	December 27, 2022	-	9.98		9.98
	Total			2,992.76	3,127.84	2,992.7 6	3,127 .84

Entity Lenders Nature of Date of Sanction Opening Additio Repai E Loan letter April 2022 n* d M
--

* Addition includes accrued interest for the period, drawdown during the period

^{\$}Closing balance as per confirmations/agreements/statements (excluding IND AS adjustments) and inclusive of interest accrued

Excludes the fully compulsorily convertible debentures and inter-company loans between the ACIC SPVs

Financial Indebtedness as on March 31, 2022

						(₹ in million)		
Entity	Lenders	Nature of Loan	Date of Sanction letter	Opening Balance April21	Add itio n*	Re pa id	Closing Balance March22 §	
Duet India Hotels (Jaipur)	L&T Finance	Term	June 26,	303.79	4.28	-	308.07	
Private Limited	Limited	Loan	2018					
Duet India Hotels (Jaipur)	L&T Finance	ECLGS	October 25,	-	10.5	-	10.50	
Private Limited	Limited		2021		0			
Duet India Hotels (Pune)	L&T Finance	Term	June 26,	785.85	57.7	-	843.63	
Private Limited	Limited	Loan	2018		8			
Duet India Hotels (Pune)	L&T Finance	ECLGS	October 25,	-	64.4	-	64.40	
Private Limited	Limited		2021		0			
Duet India Hotels	L&T Finance	Term	June 26,	389.22	5.49	-	394.71	
(Ahmedabad) Private Limited	Limited	Loan	2018					
Duet India Hotels	L&T Finance	ECLGS	October 25,	-	13.6	-	13.60	
(Ahmedabad) Private Limited	Limited		2021		0			
Duet India Hotels (Chennai)	L&T Finance	Term	June 26,	302.53	4.27	-	306.80	
Private Limited	Limited	Loan	2018					
Duet India Hotels (Chennai)	L&T Finance	ECLGS	October 25,	-	17.1	-	17.10	
Private Limited	Limited		2021		0			
Duet India Hotels (Hyderabad) Private Limited	L&T Finance Limited	Term Loan	June 26, 2018	506.47	7.15	-	513.62	
Duet India Hotels (Hyderabad)	L&T Finance	ECLGS	October 25,	_	22.1	-	22.10	
Private Limited	Limited		2021		0			
Duet India Hotels (Chennai	L&T Finance	Term	June 26,	471.94	6.68	_	478.62	
OMR) Private Limited	Limited	Loan	2018					
Duet India Hotels (Chennai OMR) Private Limited	L&T Finance Limited	ECLGS	October 25, 2021	-	19.6 0	-	19.60	
Sinty Thrue Ennice	Total		2021	2,759.80	232. 95	-	2,992.75	

* Addition includes accrued interest for the period, and drawdown during the period

[§]Closing balance as per confirmations/agreements/statements (excluding IND AS adjustments) and inclusive of interest accrued

Excludes the fully compulsorily convertible debentures and inter-company loans between the ACIC SPVs

Financial Indebtedness as on March 31, 2021

Entity	Lenders	Nature of Loan	Date of Sanction letter	Opening Balance April 2020	Addition *	Repaid #	₹ in million Closing Balance March 2021 [§]
Duet India Hotels (Jaipur) Private Limited	L&T Finance Limited	Term Loan	June 26, 2018	353.84	28.64	78.69	303.79
Duet India Hotels (Pune) Private Limited	L&T Finance Limited	Term Loan	June 26, 2018	815.96	184.76	214.87	785.8
Duet India Hotels (Pune) Private Limited	L&T Finance Limited	Working Capital	June 26, 2018	50.00	-	50.00	
Duet India Hotels (Pune) Private Limited	Ramprastha Sare Reality P L	Short Term Borrowin gs	December 28, 2015	17.50	-	17.50	
Duet India Hotels (Ahmedabad) Private Limited	L&T Finance Limited	Term Loan	June 26, 2018	453.95	36.74	101.47	389.22
Duet India Hotels (Chennai) Private Limited	L&T Finance Limited	Term Loan	June 26, 2018	352.37	28.52	78.36	302.53
Duet India Hotels (Hyderabad) Private Limited	L&T Finance Limited	Term Loan	June 26, 2018	590.88	47.82	132.23	506.47
Duet India Hotels (Hyderabad) Private Limited	Ramprastha Sare Reality P L	Short Term Borrowin gs	December 28, 2015	30.00	-	30.00	
Duet India Hotels (Chennai OMR) Private Limited	L&T Finance Limited	Term Loan	June 26, 2018	551.61	44.65	124.32	471.94
	Total			3,216.11	371.13	827.44	2,759.80
* Addition includes accru period March 1, 2020 to 4 DOR.No.BP.BC.47/21.04 2020	August 31, 2020 w	hich is capita	lised with refe	rence to RBI o	circular		

^{\$} Closing balance as per	
confirmations/agreements/statements (excluding IND	
AS adjustments) and inclusive of interest accrued	
Excludes the fully compulsorily convertible debentures	
and inter-company loans between the ACIC SPVs	

In relation to the Offer, our Company and our Subsidiaries have obtained the necessary consents from the lenders and issued the necessary intimations required under the relevant loan documentation, for undertaking activities in relation to the Offer and in connection thereto.

Name of the lenders (including ACIC SPVs): IndusInd Bank Limited, Piramal Enterprises Limited, DBS Bank India Limited, Mercer Investments (Singapore) Pte Limited, GTI Capital Epsilon Pvt Ltd, International Finance Corporation, BMW India Financial Services Private Limited, Standard Chartered Bank, Housing Development Finance Corporation Limited, HDFC Bank Limited, Vascon Engineers Limited, State Bank of India, Citibank, N.A., Citicorp Finance (India) Limited, Aditya Birla Finance Limited and STCI Finance Limited.

Key terms of our secured borrowings

The details provided below are indicative and there may be additional terms, conditions and requirements under the various borrowing arrangements entered into by us.

a. Tenor and interest rate: The tenor of the term loan facilities availed by us typically ranges from 2 years to 15 years. Except for certain vehicle loans, fully compulsory convertible debentures, and non-convertible debentures (unsecured), which have fixed rates of interest, all our loan facilities have floating rates of interest which vary between 7.90% p.a. and 15.75% p.a.

Further, in relation the loan facilities availed by the ACIC SPVs, the tenor of the term loans and ECLGS facilities is 40 quarterly payments ending in and /or on September 2030 and 48 months from December 2023(except for Duet India Hotels (Pune) Private Limited, which is 48 months from November 2023), respectively. Further, interest rate of term loans is 8.04% - 9.10% p.a. which will be reset by IndusInd Bank at an interval of three months while the interest rate of ECLGS facilities is 9.25% p.a. which is linked to EBLR.

- *b. Security*: Our borrowings are typically secured by:
 - (i) existing and future charge on the immovable properties of the hotels of our Company or Subsidiaries, as applicable;
 - (ii) charge on current assets, existing and future, and entire moveable and/or fixed assets of the hotels of our Company or Subsidiaries, as applicable;
 - (iii) charge on the operating cash flows, receivables, bank accounts, etc. from the hotels of our Company or Subsidiaries, as applicable;
 - (iv) mortgage (including through the deposit of title deeds) on the hotel property and land (whether owned or leased) and on the development rights thereto, of our Company or Subsidiaries, as applicable; and
 - (v) hypothecation of all moveable fixed assets pertaining to our hotels, both present and future.

Further, as part of security for certain borrowings availed by our Subsidiaries, Ascent, Caspia, Argon, Barque and SAMHI JV, our Company has pledged its shareholding, wholly or partially, in such Subsidiaries. For details, see "*Risk Factors – Internal Risk Factors – We have pledged equity shares of certain of our Subsidiaries in favor of certain lenders and if events of default arise under the relevant share pledge agreements, such lenders could exercise their rights under the agreements, adversely affecting our business, results of operations, cash flows and prospects*" on page 48. Our Company has provided a corporate guarantee for the loan facilities availed by our Subsidiaries, Argon, Barque, SAMHI JV and SAMHI Ahmedabad.

- *c. Restrictive covenants*: Our Company and our Subsidiaries, under the borrowing arrangements entered into by them respectively, require the relevant lender's prior written consent and/or are required to intimate the relevant lender, as applicable, for carrying out certain actions, including:
 - (i) reduction or change in the Company's shareholding in the Subsidiary, as applicable;
 - (ii) change in shareholding pattern/control, ownership or management control, as applicable;
 - (iii) change in the composition of the board of directors;
 - (iv) cessation of Ashish Jakhanwala from the position of Managing Director and Chief Executive Officer of the Company;
 - (v) formulation or entering into any scheme of amalgamation, reconstruction, demerger, merger, consolidation or compromise;
 - (vi) change in the business and operations;
 - (vii) changing or altering the capital structure;
 - (viii) declaration or payment of dividend;
 - (ix) raising of new loans; and
 - (x) making any amendments to the memorandum and articles of our Company or Subsidiary, as applicable.
- *d.* Events of Default: Our borrowing arrangements typically contain standard events of default, including:
 - (i) non-payment or default in payment of any amounts due under the loan facilities;
 - (ii) breach of any covenants, conditions, representations or warranties;
 - (iii) cross default under any arrangement for the facilities extended by any other lender;
 - (iv) initiation of corporate actions or proceedings relating to winding up, dissolution, reorganization or appointment of liquidator, receivers or administrators or litigation causing material adverse effect to the lender;

- (v) failure to create and/or perfect the security within the time period specified in the facility agreement; and
- (vi) cessation or threat to cease carrying on the business.
- e. Consequence of Events of Default: Upon the occurrence of an event of default under our borrowing arrangements, our lenders are entitled to, among other things:
 - (i) appoint nominee directors or observers on the board of our Company or Subsidiary, as applicable;
 - (ii) levy a penalty/default interest;
 - (iii) cancel our facility;
 - (iv) accelerate our facility;
 - (v) enforce security interest, and enter upon or take possession of the properties on which security interest is created; and
 - (vi) take any legal action for recovery of the outstanding amounts in accordance with the transaction documents and/or applicable law.

Key terms of our unsecured borrowings

- 1. Pursuant to the terms of the Subscription Agreement dated August 12, 2014 entered between our Company, IFC, Blue Chandra, GTI and others (the "Subscription Agreement"), our Company issued 1,260,000 FCCDs to IFC. On August 31, 2023, 1,260,000 FCCDs were converted into one (1) Equity Share in aggregate, in accordance with the agreement between parties and in compliance with Regulation 5(2) of the SEBI ICDR Regulations and the accrued interest on the FCCDs is proposed to be paid from a portion of the Net Proceeds of the Offer. The FCCDs bear an interest rate of 8.5% per annum which increased to 10% per annum from September 23, 2021, and an additional interest of 2% per annum upon default. These FCCDs were mandatorily convertible into equity shares after 10 years from the date of their subscription ("Maturity Date"). The FCCDs were convertible into equity shares of the Company at the option of the holder in accordance with the terms of the FCCDs and any FCCDs that were not so converted were required to be compulsorily converted, immediately prior to a liquidity event (including an initial public offering) as specified under the terms of the FCCDs, or the Maturity Date, whichever is earlier.
- 2. Our Company has issued 720 NCDs to Mercer Investments (Singapore) Pte. Ltd. on March 16, 2021 and 150 NCDs to GTI Capital Epsilon Pvt Ltd on March 16, 2021 at an issue price of ₹ 1,000,000 each, in accordance with the terms of a debenture trust deed dated March 10, 2021 ("Debenture Trust Deed 1"), and 225 NCDs to IFC on October 10, 2021 at an issue price of ₹ 1,000,000 each, in accordance with the terms of a debenture trust deed dated September 29, 2021 ("Debenture Trust Deed 2", and collectively with the Debenture Trust Deed 1, the Debenture Trust Deeds). As per the terms of the Debenture Trust Deeds, while the NCDs initially carried an interest rate of 25.00% per annum, their effective rate of interest is currently 35.72% for Mercer Investments (Singapore) Pte. Ltd. and IFC and 26.26% for GTI Capital Epsilon Pvt Ltd. Further, if our Company fails to pay any amount payable by it under a Debenture Trust Deeds on its due date, then default interest shall accrue at a rate of 3% p.a., above the interest, from the due date up to the date of actual payment. The debenture trustee appointed pursuant to the Debenture Trust Deeds may appoint and pay any person to act as a custodian or nominee on any terms as it may determine.

The Debenture Trust Deeds provide that our Company shall redeem the NCDs in full, upon payment of all amounts due and payable on the final maturity date i.e., the date falling 36 months from the deemed date of allotment or an extended date as may be mutually agreed between the relevant NCD holders and the Company, not exceeding 48 months from the deemed date of allotment. Further, it prescribes certain mandatory redemption events requiring our Company to immediately redeem the NCDs, such as on the occurrence of an equity infusion into our Company either through a private placement or an initial public offering, change of control of our Company, sale or any other disposal of our material assets etc.

Our Company proposes to redeem the NCDs from the Net Proceeds. For details, see "Objects of the Offer – Repayment/ prepayment/ redemption, in full or in part, of certain borrowings availed of by our Company and our Subsidiaries, including payment of the interest accrued thereon" on page 118.

The Debenture Trust Deeds prescribed certain conditions precedent for the issuance of the NCDs requiring the Company to provide, amongst others, (i) copies of its incorporation documents; (ii)relevant resolutions such as approving the terms of the NCDs; (iii) consents of the shareholders, as may be applicable; (iv) certain certifications regarding the use of proceeds of the NCDs, occurrence of any material adverse effect, solvency

etc.; (v) legal opinion as to matters of India law in a form satisfactory to the NCDs holder; and (vi) evidence of entering into agreements with the depository and registrar for issuance of NCDs, approval from the existing creditors, issuance of the offer letter in Form PAS 4.

3. Ascent, our Subsidiary has issued 6,726,394 optionally convertible redeemable debentures ("OCRDs") to Vascon Engineers Private Limited on March 23, 2016 (5,896,566 OCRDs) and March 29, 2016 (829,828 OCRDs) at an issue price of ₹45.23 each in accordance with the terms of a subscription cum shareholders' agreement dated February 8, 2016 ("SSA"). The OCRDs do not carry any interest or coupon payment. The SSA provides that the OCRDS shall be converted into equity shares, (i) prior to April 1, 2036 upon transfer of shares of Ascent by our Company provided that Vascon has exercised its tag-along rights in accordance with the SSA; (ii) prior to March 31, 2021, at the option of Vascon, upon transfer of shares of Ascent by our Company, in case Vascon has not exercised its tag-along rights in accordance with the SSA; or (iii) at any time after April 1, 2021 at the option of Vascon. Further, in case Vascon continues to hold the OCRDs on April 1, 2036, these shall be redeemed for an amount determined on the basis of certain conditions provided under the SSA in relation to its EBITDA.

The SSA prescribed certain conditions precedent for the issuance of the OCRDs including that, (i) Ascent carry out the relevant corporate procedures required for the issuance of the OCRDs to Vascon including obtaining approval from its board of directors and shareholders; (ii) each of the representations and warranties given by Ascent and our Company are true and complete on the prescribed dates; (iii) Vascon shall have received the offer letter in Form PAS 4; (iv) our Company shall have acquired all the equity shares of Ascent held by Adarsh Kumar Jatia, Bridgestone Developers Private Limited and investing a certain amount, as prescribed under the SSA, by way of its subscription to the equity shares of Ascent; and (v) Ascent having obtained no objection from its existing lenders.

Instance of past default: There has not been any default by the Company or its Subsidiaries in meeting their payment obligations in Fiscals 2023, 2022 and 2021, apart from an instance in Fiscal 2021 when there was a minor delay of five days in making payment by certain ACIC SPVs.

For further details of financial and other covenants required to be complied with in relation to our borrowings, see "Risk Factors – Internal Risk Factors – Risks Related to Our Business – We were not in compliance with certain covenants under certain of our financing agreements in the past, and in case of any breach of covenants in the future, such non-compliance, if not waived, could adversely affect our business, results of operations and financial condition." and "Risk Factors – Internal Risk Factors – Risks Related to Our Business – Many of our financing agreements entail interest at variable rates and any increases in interest rates may adversely affect our results of operations" on pages 32 and 63, respectively.

SECTION VI – LEGAL AND OTHER INFORMATION

OUTSTANDING LITIGATION AND MATERIAL DEVELOPMENTS

Except as disclosed in this section, there are no outstanding (i) criminal proceedings; (ii) actions taken by regulatory or statutory authorities; (iii) claims related to direct and indirect taxes (disclosed in a consolidated manner giving the total number of claims and the total amount involved); (iv) other pending litigations as determined to be material pursuant to the Materiality Policy in accordance with the SEBI ICDR Regulations in each case involving our Company, Subsidiaries and our Directors (the "Relevant Parties").

Pursuant to the Materiality Policy adopted by our Board of Directors on March 27, 2023 for the purposes of (iv) above, any pending litigation involving the Relevant Parties, has been considered 'material' and accordingly disclosed in this Red Herring Prospectus where:

- (i) the monetary claim/dispute amount made by or against the Relevant Parties in any such pending litigation is equivalent to or above ₹ 10.00 million; and
- (ii) where the monetary impact is not quantifiable or the amount involved may not exceed the materiality threshold set out under (i) above, but an outcome in any such litigation would materially and adversely affect our Company's business, operations, cash flows, financial position or reputation, on a consolidated basis.

Except as stated in this section, there are no outstanding material dues to creditors of our Company. In terms of the Materiality Policy, outstanding dues to any creditor of our Company having monetary value exceeding ₹ 70.67 million, which is 5% of the consolidated trade payables of our Company as of March 31, 2023 as per the Restated Consolidated Financial Information shall be considered as 'material'. Further, for outstanding dues to any party, which is a micro, small or a medium enterprise ("**MSME**"), the disclosure will be based on information available with our Company regarding status of the creditor as defined under section 2 of the Micro, Small and Medium Enterprises Development Act, 2006, as amended, as has been relied upon by the Statutory Auditors.

It is clarified that for the purpose of the Materiality Policy, pre-litigation notices received by the Relevant Parties from third parties (excluding governmental/statutory/regulatory/ judicial authorities or notices threatening criminal action) shall, in any event, not be considered as litigation until such time that Relevant Parties are impleaded as defendants in litigation proceedings before any judicial forum.

There is no outstanding litigation involving our Group Company which has a material impact on our Company.

Terms defined in a particular litigation disclosure pertain to that litigation only. Unless stated to the contrary, the information provided below is as of date of this Red Herring Prospectus.

I. LITIGATION INVOLVING OUR COMPANY

A. Litigation filed against our Company

Outstanding actions by regulatory and statutory authorities

(i) The Bruhath Bangalore Mahanagara Palike issued a notice dated January 8, 2019 and November 10, 2022 to our property on which our Company's hotel in Bangalore, Rajajinagar is currently situated thereby directing our Company to pay the property tax due on the aforesaid property amounting to ₹ 5.56 million.

B. Litigation filed by our Company

Material civil proceedings

The District Registrar, Rajajinagar (the "**District Registrar**") had passed an order dated July 17, 2012 ("**Order I**") revaluing the property on which our Company's hotel in Bangalore, Rajajinagar is currently situated (the "**Property**") and directing our Company to pay the deficient stamp duty (based on their revaluation of the Property) in order to register the sale deed for the Property. Our Company, paid the increased differential amount of stamp duty amounting to $\gtrless 12.11$ million under protest and simultaneously filed an appeal dated September 21, 2012 (the "**Appeal**") in the Court of the Regional Commissioner, Bangalore Division (the "**Court of the Regional Commissioner**"), seeking that Order I be set aside and the amount paid under protest be refunded, on the grounds, among others, that (i) the District Registrar

erroneously revalued the Property on the basis that it was a 'commercial apartment' (and not a 'hotel building'); and (ii) no inspection was conducted on the Property to ascertain its true nature. Subsequently, in 2015, our Company filed an application before the Court of the Regional Commissioner to amend the Appeal and sought a refund of ₹ 10.35 million (the "Amendment Application"). The Court of the Regional Commissioner rejected the Amendment Application on the ground that there had been a delay of more than a year in requesting for the amendment to the Appeal by an order dated July 25, 2016 ("Order II"). The Court of the Regional Commissioner heard the matter on December 1, 2020 and the same was remanded back to the District Registrar asking to clarify the Order I. The matter is currently pending.

C. Tax proceedings involving our Company

Particulars	Number of cases	Aggregate amount involved to the extent ascertainable (in ₹ million)
Direct Tax	3	N.A.
Indirect Tax	1	N.A.
Total	4	N.A.

II. LITIGATION INVOLVING OUR SUBSIDIARIES

1. Argon Hotels Private Limited ("Argon")

A. Material civil litigation against Argon

Gaurav Monga, a former employee of Argon filed a civil suit on October 22, 2016 in the High Court of Delhi for damages against the erstwhile Premier Inn India Private Limited, *i.e.*, Argon, and certain other persons (together, the "**Respondents**") seeking damages amounting to \gtrless 45 million as compensation for an alleged misrepresentation by the Respondents to employ him with Premier Inn India Private Limited and subsequently, the alleged wrongful termination of his employment. The High Court of Delhi (single judge bench) rejected the suit by a judgment dated January 6, 2017. Gaurav Monga filed an appeal dated March 18, 2017 in the High Court of Delhi (division bench) against the afore-mentioned judgment and sought that the judgment be set aside on the grounds, among others, that (i) his suit had been erroneously dismissed even before being registered as a duly instituted suit, and (ii) since it involved complicated questions of law, it necessitated adjudication, and (iii) could not have been dismissed without issuing summons to the Respondents. The matter is currently pending before the High Court of Delhi (division bench).

2. Ascent Hotels Private Limited ("Ascent")

A. Criminal proceedings against Ascent

Novex Communication Private Limited filed a complaint under section 156(3) of the Code of Criminal Procedure and certain provisions of the Copyright Act, 1957 and the Indian Penal Code, 1860 before the Court of Judicial Magistrate First Class, Pune, alleging that Ascent had on certain occasions played songs in their Hyatt Regency Pune hotel without the requisite permissions or licenses and sought that an appropriate criminal case be registered against Ascent. The Court of Judicial Magistrate First Class, Pune *vide* order dated May 26, 2022 declined to pass an order for investigation under section 156(3) of the Code of Criminal Procedure, 1973 and to resort the protection envisaged under section 200 of the Code of Criminal Procedure, 1973. The matter is currently pending.

B. Material civil litigation against Ascent

Jolly Steel Industries Private Limited (the "**Plaintiff**") filed a civil suit in the Court of Civil Judge, Senior Division, Pune against Vascon Engineers Private Limited ("**Vascon**") and Ascent (together, the "**Defendants**") in relation to the title of a portion of the land that was allegedly owned by the Plaintiff, seeking an order of injunction against the Defendants on the grounds, among others, that Vascon encroached upon this portion of the Plaintiff's land. The Plaintiff has impleaded Ascent as a party to this dispute as it is not a party to the sale deed executed between Ascent and Vascon and has accordingly stated in the plaint that it is not in a position to ascertain whether the allegedly encroached portion is a part of the property sold to Ascent by Vascon. Ascent in its reply dated January 27, 2014 stated, among other things, that it has no connection with the alleged encroachment because the Plaintiff's allegations are related to transactions that transpired between the Plaintiff and Vascon, which Ascent was never a direct or indirect party to, and that accordingly the suit of the Plaintiff is hit by the principle of "misjoinder of a party" since Ascent was never a necessary party to the suit. Subsequently, the 2nd Additional Judge of the Small Causes Court, Pune passed an order on December 7, 2018 directing the Plaintiff to file this suit in a court having proper jurisdiction because the civil court did not have jurisdiction over a commercial dispute (the "**Order**"). The Plaintiff filed an appeal against the Order in the High Court of Bombay seeking a stay against the Order, wherein a stay was granted on February 27, 2019 until the date of next hearing. The High Court of Bombay *vide* order dated September 29, 2021 has awarded the Defendants a last chance to submit the copies of the memo for issuing admit notice. The matter is currently pending.

3. Barque Hotels Private Limited ("Barque")

A. Pending action by statutory or regulatory authorities against Barque

- (i) The Karnataka Industrial Areas Development Board ("KIADB") issued three notices for acquisition of land parcels belonging to Barque measuring 695 square metres, 8.60 square metres and 8 square metres, dated June 6, 2016, April 20, 2018 and July 10, 2018, respectively, for purposes of development of the second phase of the Bengaluru Metro Rail Project. These land parcels form part of a larger property in relation to which there is a pending dispute. In relation to the land parcels measuring 8.60 square metres and 8 square metres, an amount of ₹ 208,145 and ₹ 182,170, respectively, has been deposited with the City Civil Court, Bengaluru and for further details about the dispute pending in relation to the land parcel measuring 695 square metres, see "- Material civil litigation by Barque" below.
- (ii) The Municipal Corporation, Gurugram ("MCG") issued a show cause notice dated October 24, 2019 ("SCN") to Holiday Inn Express, Gurugram ("HIEX Gurugram"), alleging that the advertisement displayed at the property was installed without the permission of MCG and that accordingly the advertisement had been removed by MCG since such advertisement was in violation of the Haryana Municipal Corporation Advertisement Bye-Laws, 2018. The hotel was also directed to submit an application seeking approval for the advertisement. Barque replied to the SCN through its letter dated December 5, 2019 stating that the said advertisements were in relation to certain directional signage installed outside the hotel premises and that the hotel has now applied for the approval of the MCG to display the aforementioned signage.
- (iii) The Deputy Commissioner of Income Tax, Delhi issued a show cause notice under section 2(35) of the Income Tax Act, 1961 dated October 19, 2022 (for Fiscal 2021) and December 6, 2022 (for Fiscal 2022) to the persons who were directors of Barque in the abovementioned years, to determine "principal officers" during the relevant period since Barque did not deposit the tax deducted at source within the prescribed timelines. Barque, *vide* reply dated November 18, 2022 (for Fiscal 2021), submitted that it is not fit for initiation of prosecution since there was a "reasonable cause" for the delay i.e., COVID -19 wherein hospitality business was one of the worst affected sectors. Also, Barque had already deposited the tax deducted at source *suo moto* along with applicable interest.

B. Material civil litigation by Barque

Barque filed an application in the Court of the Principal Civil Judge, Bangalore Rural District on August 18, 2015 requesting for a permanent injunction against Mahesh and anyone acting on his behalf or claiming through him (together, the "**Defendants**") from interfering with Barque's peaceful possession of the property situated at Beratena Agrah Ara Village, Begur Hobli, Bangalore South Taluk (the "**Property**") on the grounds, among others, that the Defendants were trying to forcibly dispossess Barque by claiming title to the Property and that there existed a constant threat of interference from the Defendants in peaceful enjoyment of the Property. The Principal Civil Judge, Bangalore Rural District passed a judgment and decree of temporary injunction restraining the Defendants from interfering with the Property dated August 20, 2015. While the dispute between Barque and the Defendants was pending, a certain portion of the Property admeasuring 695 square metres was acquired by the Karnataka Industrial Areas Development Board ("**KIADB**") for the purposes of development of the second phase of the Bengaluru Metro Rail Project. For details of the notice issued by the KIADB, see "- *Pending action by statutory or regulatory authorities against Barque*" above.

Pending this dispute, Mahesh had also sold a part of the Property in favour of third parties on September 7, 2016. These third parties, represented by R. Ramesh (the "**Third Parties**"), filed an application on November 29, 2017 in the Court of the Principal Civil Judge, Junior Division (III Additional), Bangalore Rural District (the "**Principal Civil Judge**") seeking that they be impleaded as defendants in the ongoing dispute between our Company and the Defendants on the grounds that they were just and necessary parties

as they held ownership rights to a part of the Property. The Principal Civil Judge rejected this impleading application by its order dated June 21, 2019 on the grounds, among others, that the Third Parties were not necessary parties as the property that they held ownership rights to was distinct from the impugned Property. These Third Parties have parallelly also filed objection statements before the Special Land Acquisition Officer, KIADB claiming that since the property acquired by KIADB includes their property as well, they must be paid compensation in lieu of the acquisition. Since this dispute was pending in respect of the Property and it was difficult to conclusively determine the rights of each party, the KIADB passed a general award dated August 30, 2017 for fixing the compensation at ₹ 10.93 million, including income tax, and directing the Bangalore Metro Rail Corporation Limited ("BMRCL") to deposit the said amount with the Court. Subsequently, the Third Parties have filed an application in the Court of the Civil Judge, Bangalore, Rural District on October 15, 2018 against Barque, seeking a permanent injunction against Barque in relation to possession of the Property ("Permanent Injunction Application"). Barque in its reply dated June 1, 2019 has stated, among other things, that the Third Parties have failed to prove absolute title over the Property and further that their application is not maintainable since they are claiming title to land which is completely different from the Property (which is owned by Barque). Subsequently, the Court of Principal Civil Judge, Bangalore, Rural District by way of an order of temporary injunction dated January 25, 2022, restrained the Third Parties from interfering with the Property.

On January 29, 2022, the Court of Second Additional City Civil and Session Judge, Bangalore, dismissed the Permanent Injunction Application. Subsequently, the Third Parties filed a writ petition before the High Court of Karnataka at Bengaluru (the "Court") seeking, among other things, that the order dated January 29, 2022 be quashed. The Court pursuant to an order dated June 20, 2022, dismissed the writ petition on the grounds that there was a lack of documentary evidence to support the claim that the Third Parties are entitled to receive the compensation. Separately, Barque filed a writ petition dated March 7, 2022 before the Court seeking that the award of the KIADB dated August 30, 2017 be quashed. The Court by its order dated June 27, 2022 quashed the award of the KIADB dated August 30, 2017, and directed the KIADB to pay a compensation of ₹ 29.84 million to Barque under Section 29(2) of the Karnataka Industrial Areas Development Act, 1966. The Third Parties had subsequently filed an application dated November 9, 2022 before the Court of the Principal Senior Civil Judge, Bangalore Rural District for seeking temporary injunction restraining Barque from interfering with Property in dispute, against which the Senior Civil Judge (VII Additional), Bengaluru Rural District granted an ex-parte temporary injunction vide order dated December 13, 2022 in favour of the Third Parties. Thereafter, Barque filed an appeal on April 21, 2023, against the order dated December 13, 2022 as well as a contempt application dated May 24, 2023 stating that KIADB failed to pay the compensation of ₹ 29.84 million to Barque, directed by the Court. The matter is currently pending.

4. <u>SAMHI Hotels Gurgaon Private Limited ("SAMHI Gurgaon")</u>

A. Criminal proceedings against SAMHI Gurgaon (and employees thereof)

A first information report dated August 2, 2018 was registered under Section 14 of the Foreigner's Act, 1946 against an employee of our hotel (the "Accused"), on the grounds that the hotel failed to file an arrival report for a foreign national within 24 hours of his arrival. As a result of this the Accused was arrested and remanded to judicial custody for fourteen days. The Accused filed an application for bail dated August 3, 2018 in the Court of the Civil Judge (Junior Division) cum Judicial Magistrate, Gurugram (the "Court"), which was allowed on the grounds that the arrival report had been filed on August 3, 2018. The investigating agency filed a final report dated August 26, 2018 against the Accused in the matter however, no formal order has been passed by the Court. As a result, the Accused has filed an application dated December 15, 2018 in the Court seeking discharge from the aforementioned offence on the grounds, among others, that there is lack of legitimate evidence to establish the offence and the intention on the part of the Accused to commit this offence is not established.

The Judicial Magistrate First Class, Gurugram on March 10, 2022 dismissed the application filed by the Accused for discharge under Section 239 of Code of Criminal Procedure,1973 and issued a charge sheet against the Accused for the offences under Section 14 of the Foreigner's Act, 1946. However, since the Accused pleaded not guilty and claimed trial. Subsequently, the Accused filed a revision petition on May 27, 2022 before the Court of the District And Sessions Judge, Gurugram, Haryana seeking that the order dated March 10, 2022 be set aside and that the case papers and records from the first information report dated August 2, 2018 be reviewed again.

5. <u>SAMHI Hotels Ahmedabad Private Limited ("SAMHI Ahmedabad")</u>

A. Pending action by statutory or regulatory authorities against SAMHI Ahmedabad

The Commissioner of Income Tax, Chandigarh issued a show cause notice under section 279(1) of the Income Tax Act, 1961 dated April 6, 2023 (for Fiscal 2021) to the persons who were directors of SAMHI Ahmedabad in the abovementioned years, to determine "principal officers" during the relevant period since SAMHI Ahmedabad did not deposit the tax deducted at source within the prescribed timelines. SAMHI Ahmedabad, vide reply dated April 25, 2023, submitted that it is not fit for initiation of prosecution since there was a "reasonable cause" for the delay i.e., COVID -19 wherein hospitality business was one of the worst affected sectors. Further, SAMHI Ahmedabad had already deposited the tax deducted at source suo moto along with applicable interest.

6. Duet India Hotels (Chennai) Private Limited ("DUET Chennai")

A. Material civil litigation against DUET Chennai

DUET Chennai received demand letters dated October 17, 2019, and October 26, 2019 for ₹ 6.79 million and interest, as applicable, from Ascentis India Projects Private Limited ("Ascentis"), pursuant to the agreements entered between DUET Chennai and Ascentis, whereunder Ascentis agreed to provide design and build services to DUET Chennai in order to rebrand their hotel in accordance with certain international technical standards, as outlined under the agreement. DUET Chennai vide its response dated October 18, 2019 disputed the invoices raised by Ascentis on several grounds, including a discrepancy between the estimated budget submitted by Ascentis prior to the commencement of the work and the actual expenditure incurred for carrying out the services. Further to subsequent correspondences between Ascentis and DUET Chennai, Ascentis issued a legal notice dated September 16, 2020 invoking arbitration under the said agreements. Further to disagreement regarding the appointment of an arbitrator, Ascentis filed a petition under Section 11 of the Arbitration and Conciliation Act, 1996 ("Arbitration Act") before the High Court of Delhi seeking appointment of an arbitrator to adjudicate the dispute between the parties. The High Court of Delhi vide order dated January 22, 2021 appointed a common sole arbitrator to adjudicate this dispute and certain other disputes between Ascentis and DUET Chennai OMR, DUET Hyderabad and DUET Ahmedabad. DUET Chennai filed a statement of defence cum counter-claim dated August 4, 2021, raising a counter-claim of ₹ 41.86 million alleging mala fide intentions to extort excess amount from DUET Chennai and various deficiencies in the services rendered by Ascentis. Additionally, DUET Chennai filed an application dated September 3, 2021 under Section 17 of the Arbitration Act before the sole arbitrator seeking certain interim reliefs, including submission of a bank guarantee of ₹ 41.86 million by Ascentis. The matter is currently pending.

B. Duet India Hotels (Chennai OMR) Private Limited ("DUET Chennai OMR")

A. Material civil litigation against DUET Chennai OMR

DUET Chennai OMR received demand letters dated October 17, 2019, and October 26, 2019 for ₹ 7.68 million and interest, as applicable, from Ascentis, pursuant to the agreements entered between DUET Chennai OMR and Ascentis, whereunder Ascentis agreed to provide design and build services to DUET Chennai OMR in order to rebrand their hotel in accordance with certain international technical standards, as outlined under the agreement. DUET Chennai OMR vide its response dated October 18, 2019 disputed the invoices raised by Ascentis on several grounds, including a discrepancy between the estimated budget submitted by Ascentis prior to the commencement of the work and actual expenditure incurred for carrying out the services. Further to subsequent correspondences between Ascentis and DUET Chennai OMR, Ascentis issued a legal notice dated September 16, 2020 invoking arbitration under the said agreements. Further to disagreement regarding the appointment of an arbitrator, Ascentis filed a petition under Section 11 of the Arbitration Act before the High Court of Delhi seeking appointment of an arbitrator to adjudicate the dispute between the parties. The High Court of Delhi vide order dated January 22, 2021 appointed a common sole arbitrator to adjudicate this dispute and certain other disputes between Ascentis and DUET Chennai, DUET Hyderabad and DUET Ahmedabad. DUET Chennai filed a statement of defence cum counter-claim dated August 4, 2021, raising a counter-claim of ₹ 33.03 million alleging mala fide intentions to extort excess amount from DUET Chennai OMR and various deficiencies in the services rendered by Ascentis. Additionally, DUET Chennai OMR filed an application dated September 3, 2021 under Section 17 of the Arbitration Act before the sole arbitrator seeking certain interim reliefs, including submission of a bank guarantee of ₹ 33.03 million by Ascentis. The matter is currently pending.

C. <u>Duet India Hotels (Hyderabad) Private Limited ("DUET Hyderabad")</u>

A. Material civil litigation against DUET Hyderabad

- DUET Hyderabad received demand letters dated October 17, 2019, and October 26, 2019 for ₹ 8.22 million (i) and interest, as applicable, from Ascentis, pursuant to the agreements entered between DUET Hyderabad and Ascentis, whereunder Ascentis agreed to provide design and build services to DUET Hyderabad in order to rebrand their hotel in accordance with certain international technical standards, as outlined under the agreement. DUET Hyderabad vide its response dated October 30, 2019 disputed the invoices raised by Ascentis on several grounds, including a discrepancy between the estimated budget submitted by Ascentis prior to the commencement of the work and the actual expenditure incurred. Further to subsequent correspondences between Ascentis and DUET Hyderabad, Ascentis issued a legal notice dated September 2, 2020 invoking arbitration under the said agreements. Further to disagreement regarding the appointment of an arbitrator. Ascentis filed a petition under Section 11 of the Arbitration Act before the High Court of Delhi seeking appointment of an arbitrator to adjudicate the dispute between the parties. The High Court of Delhi vide order dated January 22, 2021 appointed a common sole arbitrator to adjudicate this dispute and the disputes between Ascentis and DUET Chennai, DUET Chennai OMR and DUET Ahmedabad. DUET Hyderabad filed a statement of defence cum counter-claim dated August 4, 2021, raising a counterclaim of $\overline{\xi}$ 42.44 million alleging *mala fide* intentions to extort excess amount from DUET Hyderabad and various deficiencies in the service rendered by Ascentis Additionally, DUET Hyderabad filed an application dated September 3, 2021 under Section 17 of the Arbitration Act before the sole arbitrator seeking certain interim reliefs including submission of a bank guarantee of ₹ 42.44 million by Ascentis. The matter is currently pending.
- (ii) DUET Hyderabad received demand letters dated May 31, 2021 from the resolution professional appointed by the National Company Law Tribunal, Delhi for M/s SARE Gurugram Private Limited for ₹ 30.00 million alleging that it is indebted to pay such amount to M/s SARE Gurugram Limited. DUET Hyderabad vide its response dated August 3, 2021 has objected such demand.
- D. <u>Duet India Hotels (Ahmedabad) Private Limited ("DUET Ahmedabad")</u>

A. Material civil litigation against DUET Ahmedabad

DUET Ahmedabad received demand letters dated October 17, 2019, and October 26, 2019 for ₹ 1.24 million, from Ascentis, pursuant to the agreements entered between DUET Ahmedabad and Ascentis, whereunder Ascentis agreed to provide design and build services to DUET Ahmedabad in order to rebrand their hotel in accordance with certain international technical standards, as outlined in the agreement. DUET Ahmedabad vide its response dated October 30, 2019 disputed the invoices raised by Ascentis on several grounds, including a discrepancy between the estimated budget submitted by Ascentis prior to the commencement of the work and the actual expenditure incurred for carrying out the services. Further to subsequent correspondences between Ascentis and DUET Ahmedabad, Ascentis issued a legal notice dated September 16, 2020 invoking arbitration under the said agreements. Further to disagreement regarding the appointment of an arbitrator, Ascentis filed a petition under Section 11 of the Arbitration Act before the High Court of Delhi seeking appointment of an arbitrator to adjudicate the dispute between the parties. The High Court of Delhi vide order dated January 22, 2021 appointed a common sole arbitrator to adjudicate this dispute and certain other disputes between Ascentis and DUET Chennai, DUET Chennai OMR and DUET Hyderabad. DUET Ahmedabad filed a statement of defence cum counter-claim dated August 4, 2021, raising a counter-claim of ₹ 34.94 million alleging mala fide intentions to extort excess amount from DUET Ahmedabad and various deficiencies in the service rendered by Ascentis Additionally, DUET Ahmedabad filed an application dated September 3, 2021 under Section 17 of the Arbitration Act before the sole arbitrator seeking certain interim reliefs including submission of a bank guarantee of ₹ 34.94 million by Ascentis. The matter is currently pending.

E. DUET India Hotels (Jaipur) Private Limited ("DUET Jaipur")

A. Material civil litigation against DUET Jaipur

Mr. Rajesh Rathi ("**Plaintiff**"), chief executive officer of the MGD Electronics Private Limited ("**MGD Group**"), filed a civil suit dated October 29, 2015 against Starwood Hotels & Resorts Worldwide ("**Starwood**"), in the court of 5th Additional Senior Civil Judge at Gandhinagar. The Plaintiff alleged that since he was a member of the starwood preferred guest programme, Starwood had always offered complimentary services of accommodation and meals to his chauffer as a representative of MGD, prior to

February 2014, pursuant to the terms agreed upon by Starwood and him. However, he claimed that Starwood had stopped offering such services from February 2014 onwards, allegedly in violation of the terms of their agreement. The Plaintiff issued a complaint to Starwood in this regard *vide* his email dated March 11, 2014. Starwood responded to such email *vide* an email dated April 18, 2014, wherein it was alleged that the Plaintiff was trying to wrongfully gain starwood preferred guest points by asking the management to show him as a co-sharer of the rooms occupied by his relatives on various occasions. The Plaintiff denied the said allegation and claimed that the email was defamatory, seeking damages of USD 4 million (amounting to ₹ 264 million at per a conversion rate of INR 66/USD, as per the plaint). The High Court of Gujarat has listed the next hearing in the matter for May 01, 2023. The matter is currently pending.

F. Duet India Hotels (Pune) Private Limited ("DUET Pune")

A. Pending action by statutory or regulatory authorities against DUET Pune

One of the employees working at Four Points by Sheraton, Pune, along with six other workers filed a suit before Industrial Tribunal Maharashtra at Pune, against DUET Pune on March 8, 2023 under Section 10 (4A) of the Industrial Disputes Act, 1947 ("**the Act**") for dismissing all the seven workers without any prior written notice in violation of Section 25F of the Act. DUET Pune filed a reply denying the allegations on and stating that they have followed the due process and all the workers were given wages in lieu of notice, compensation and their other legal dues. The matter is currently pending.

B. Material civil litigation against DUET Pune

- (i) DUET Pune sent a notice dated August 3, 2018 to Allied Multivision Private Limited ("Allied") forfeiting an advance amount of ₹ 43 million paid by Allied on account of expiry of the term sheet entered between DUET Pune and Allied for acquisition of a hotel asset owned by DUET Pune located in Indore, subject to the conditions agreed upon therein. Allied, in its response dated August 10, 2018, alleged that certain structural deficiencies in the acquisition target were concealed and accordingly sought refund of the said advance amount along with certain other expenditures incurred by it. Further to the subsequent correspondence between the parties and disagreement regarding the appointment of an arbitrator, Allied filed a petition before the High Court of Delhi dated December 21, 2020 under Section 11 of the Arbitration Act invoking arbitration under the said term sheet and seeking the appointment of an arbitrator for adjudication of the disputes between DUET Pune and Allied. The High Court of Delhi vide order dated April 16, 2021 appointed a sole arbitrator for this dispute. DUET Pune filed a statement of defence cum counter-claim dated November 11, 2021, raising a counter-claim of ₹ 291.02 million alleging mala fide intentions to delay the proposed acquisition and on account of, *inter alia*, loss of the opportunity cost and damages caused due to publishing of the frivolous public notices against DUET Pune. The parties have entered into a settlement agreement dated June 29, 2023.
- (iii) DUET Pune received demand letters dated May 31, 2021 from the resolution professional appointed by the National Company Law Tribunal, Delhi for M/s SARE Gurugram Private Limited for ₹ 17.50 million alleging that it is indebted to pay such amount to M/s SARE Gurugram Limited. DUET Pune vide its response dated August 3, 2021 has objected such demand.

C. Criminal proceedings by DUET Pune

A first information report dated October 2, 2020 was registered under section 34, 406 and 420 of the Indian Penal Code, 1960 by DUET Pune on the grounds that two women, Rupali Venkatesh Tamse and Madhuri Venkatesh Tamse stayed in their hotel Four Points by Sheraton, Pune for two months and did not clear the bills of an aggregate amount of ₹ 0.36 million.

G. <u>DUET India Hotels (Navi Mumbai) Private Limited ("DUET Navi Mumbai")</u>

A. Pending action by statutory or regulatory authorities against DUET Navi Mumbai

The MIDC issued a show cause notice dated June 22, 2023 to DUET Navi Mumbai regarding its failure to complete the construction and obtain a building completion certificate for the development on the parcel of land in Navi Mumbai, Maharashtra within the prescribed time granted by the MIDC and accordingly required DUET Mumbai to show cause as to why further action should not be undertaken. DUET Navi Mumbai submitted its response dated July 4, 2023, wherein it has specified the extensions of the prescribed time for completing the said development granted by the MIDC as per the understanding of DUET Navi

Mumbai, the reasons for the delay in undertaking the development including the COVID- 19 pandemic and requesting the MIDC to grant an extension for completing the development on the said land parcel.

Tax Proceedings involving the Subsidiaries

As on the date of this Red Herring Prospectus, except as disclosed below, the Subsidiaries are not involved in any tax proceedings:

Particulars	Number of cases	Aggregate amount involved to the extent ascertainable (<i>in ₹ million</i>)
Argon		· · · · ·
- Direct tax	1	76.81
- Indirect tax	1	N.A
Total	2	76.81
Barque		
- Direct tax	4	1.12
- Indirect tax	-	N.A
Total	4	1.12
Caspia		
- Direct tax	3	22.99
- Indirect tax	1	11.27
Total	4	34.26
SAMHI Ahmedabad		0.120
- Direct tax	2	N.A.
- Indirect tax	1	N.A.
Total	3	N.A.
SAMHI Gurgaon	5	11.71.
- Direct tax	1	N.A.
- Indirect tax	-	N.A.
Total	1	- N.A.
SAMHI JV	1	N.A.
		NT A
- Direct tax	2	N.A.
- Indirect tax	1	90.93
Total	3	90.93
Paulmech	1	10.70
- Direct tax	1	13.72
- Indirect tax		-
Total	1	13.72
DUET Chennai OMR		
- Direct tax	2	0.02
- Indirect tax	2	51.03
Total	4	51.05
DUET Hyderabad		
- Direct tax	2	17.71
- Indirect tax	-	-
Total	2	17.71
DUET Jaipur		
- Direct tax	1	9.00
- Indirect tax	1	0.22
Total	2	9.22
DUET Pune		
- Direct tax	4	26.24*
- Indirect tax	6	38.13
Total	10	64.37
DUET Navi Mumbai	10	
- Direct tax	7	0.52
- Indirect tax	-	
Total	7	0.52
Total	43	359.71
IUtai	43	557.71

* Net off adjustment of refund of $\overline{\mathbf{x}}$ 6.49 million for A.Y 2013-14 with the demand of A.Y. 2012-13 by the department and excluding interest of $\overline{\mathbf{x}}$ 1.96 million which is presently not final as appellate proceeding is in process.

III. LITIGATION INVOLVING OUR DIRECTORS

Nil

Outstanding dues to creditors

In accordance with the Materiality Policy, creditors to whom ₹70.67, which is 5% of the total trade payables of our Company as of the end of the most recent period covered in the Financial Information, i.e., as of March 31, 2023, were considered 'material' creditors.

Based on the above, the details of outstanding dues (trade payables) owed to MSME (as defined under section 2 of the Micro, Small and Medium Enterprises Development Act, 2006), material creditors and other creditors, as at March 31, 2023, are set out below:

Type of creditors	Number of creditors	Amount involved (in ₹ million)
Material creditors	2	316.15
Micro, Small and Medium Enterprises	345	73.74
Other creditors	2,538	1,023.58
Total	2,885	1,413.47

The details pertaining to outstanding dues to the material creditors along with names and amounts involved for each such material creditor are available on the website at http://www.samhi.co.in/pdf/material-creditors.pdf.

Material Developments since the date of the last balance sheet

Except as stated in "*Management's Discussion And Analysis of Financial Condition and Results of Operations*" on page 434, there have not arisen, since the date of the last financial statements disclosed in this Red Herring Prospectus, any circumstances, which materially and adversely affect, or are likely to affect our profitability taken as a whole, or the value of our consolidated assets or our ability to pay our liabilities within the next 12 months.

GOVERNMENT AND OTHER APPROVALS

Our Company can undertake the Offer, and our Company, Subsidiaries and the ACIC SPVs can undertake their respective business and operations, including on the basis of the list of material approvals provided below, and other than as stated below, no further material approvals from any regulatory authority are required to undertake the Offer or continue such business and operations. Unless otherwise stated, these approvals are valid as of the date of this Red Herring Prospectus. For further details in connection with the regulatory and legal framework within which we operate, see the section titled "**Key Regulations and Policies in India**" on page 220.

I. General Details

A. Incorporation details of our Company

- (i) Certificate of incorporation dated December 28, 2010, issued to our Company by the RoC in the name of 'SAMHI Hotels Private Limited'.
- (ii) Fresh certificate of incorporation dated August 16, 2019 issued by the RoC pursuant to the conversion of our Company to a public limited company and consequential change in our name from 'SAMHI Hotels Private Limited' to 'SAMHI Hotels Limited'.

B. Offer related approvals

For details of corporate and other approvals in relation to the Issue, see "*Other Regulatory and Statutory Disclosures – Authority for the Offer – Corporate Approvals*" on page 499.

C. Tax related approvals

- (i) The permanent account number of our Company is AAPCS1691D.
- (ii) The tax deduction account number of our Company is DELS43141A.
- (iii) The import export code for our Company is 0511046413.
- (iv) The goods and services tax identification number of our Company is 07AAPCS1691D1Z6.

D. Labour and employment related approvals

- (i) Under the provisions of the EPF Act, our Company has been allotted EPF code number DL/43679.
- (v) Under the ESI Act, our Company has been allotted the ESI registration numbers 53000351120001102 and 51530351120011102.

II. Key approvals in relation to our business and operations

We require various approvals to carry on our business and operations in India. Some of these may expire in the ordinary course of business and applications for renewal of these approvals are submitted in accordance with applicable procedures and requirements.

As on the date of this RHP, we have a portfolio of 31 operating hotels, which are owned or leased by us. We require various approvals, licenses and registrations under several central or state-level acts, rules and regulations to carry on our business and operations. These licenses differ on the basis of the location as well as the nature of operations carried out at such locations. Further, in certain instances where the hotel is leased by us, certain licenses and approvals are obtained and maintained by the lessor/developer of the property. Some of the approvals, licenses and registrations that we are required to obtain and maintain may expire in the ordinary course of business and applications for renewal of such approvals are submitted by us in accordance with applicable procedures and requirements.

An indicative list of the key approvals required by us for the business and operation of our owned or leased hotels is provided below ("**Key Approvals**"):

- 1. *Trade license from relevant municipal authorities:* We are required to obtain trade licenses from the respective municipal authorities of areas where our hotels are located, where local laws require such trade licenses to be obtained. Such licenses may be subject to renewal, as applicable.
- 2. *FSSAI registration:* We are required to obtain registration from the FSSAI, under the Food Safety and Standards Act, 2006 read with the Food Safety and Standard (Licensing and Registration of Food Business) Regulations, 2011, for sale, storage or distribution of food products. The registration may be subject to periodic renewals.
- 3. **Shops and establishments registrations:** In states where our hotels are located, registration under the respective shops and establishment acts of those states, wherever enacted or in force, is required. The terms of registration, renewal procedure and requirement for such registrations may differ under the respective state legislations. Further, such registrations may be subject to renewals under the respective state legislations.
- 4. *Liquor license under excise laws:* Under the scheme of excise laws, different state legislatures have enacted state legislations dealing with licenses for sale of alcohol. Any person selling alcohol, of various types and form, is required to obtain appropriate license under the state legislation. Such license is issued and classified based upon the nature and type of the alcohol. The categories of alcohol licenses may include Indian made foreign liquor, foreign liquor, country liquor, beer and wine, or a combination thereof. In states where we serve liquor at our hotels, we are required to obtain license to serve and store liquor under the respective legislation of the state.
- 5. *Environment related approvals:* We are required to obtain various environment related approvals and consents to operate under the Environment Protection Act, Air Act and Water Act ("Consent to Operate"), the EIA Notification and authorisation for collection, storage and disposal of hazardous waste under the Hazardous Waste Rules ("Authorisation") in respect of our hotels, wherever applicable.
- 6. *No objection certificates from fire department:* We are required to obtain a no objection certificate ("NOC") from the relevant fire department, as applicable in the concerned jurisdictions of our hotels, to continue operations of our hotels. The no objection certificates may be subject to renewal, as may be applicable.
- 7. **Building completion certificate/ occupation certificate:** We are required to obtain an occupation certificate from the relevant municipality, as applicable, in the concerned jurisdictions. An occupation certificate is typically issued after considering certain other compliances of the hotel buildings with, among others, approved plans, building standards, and fire safety standards.

In addition to the Key Approvals mentioned above, we are also required to obtain certain other approvals such as license under the Contract Labour (Regulation and Abolition) Act, 1970 to engage more than 20 contract labourers at our hotels, license under the Legal Metrology Act, 2009 – to ensure compliance with uniform standards of measurement and weight, licenses issued by relevant labour departments of states for operation of lifts, public performance licenses and registrations with the Indian Performing Rights Society Limited and Phonographic Performance Limited, as applicable and the respective department of tourism of the states where our hotels are situated.

In respect of hotels that are operational as of the date of this Red Herring Prospectus, we currently hold all such aforementioned Key Approvals as we are required to obtain, except the following, in respect of which we have made applications before relevant authorities to obtain the registrations or renewals of such Key Approvals that have expired:

SI. No.	Description	Registration / Renewal	Authority	Date of Application
1.	Hazardous Waste Authorisation	Application	Karnataka State Pollution Control Board	February 23, 2023

SAMHI Hotels Limited – Fairfield by Marriott Bengaluru Rajajinagar

SAMHI Hotels Limited- Fairfield by Marriott Bengaluru Whitefield

Sl.	Description	Registration /	Authority	Date of
No.		Renewal		Application
1.	Trade License	Renewal	Bruhat Bengaluru	February 14, 2023
			Mahanagar Palike	

SAMHI Hotels Limited – Caspia Delhi Shalimar Bagh

Sl. No.	Description	Registration / Renewal	Authority	Date of Application
1.	Hazardous Waste Authorisation	Renewal	Delhi Pollution Control Committee	March 22, 2023

Barque Hotels Private Limited- Holiday in Express, Ahmedabad

Sl. No.	Description	Registration / Renewal	Authority	Date of Application
1.	Health License	Renewal	Ahmedabad Municipal Corporation	April 6, 2023

Caspia Hotels Private Limited – Fairfield by Marriott Coimbatore

Sl. No.	Description	Registration / Renewal	Authority	Date of Application
1.	Liquor License	Renewal	Prohibition and Excise Department, Government of Tamil Nadu	February 23, 2022
2.	Consent to Operate	Renewal	Tamil Nadu Pollution Control Board	February 17, 2023

SAMHI Hotels Limited – Fairfield by Marriott Sriperumbudur

Sl. No.	Description	Registration / Renewal	Authority	Date of Application
1.	Consent to Operate – Air (Prevention and Control of Pollution) Act, 1981	Renewal	Tamil Nadu Pollution Control Board	March 3, 2023
2.	Consent to Operate – Water (Prevention and Control of Pollution) Act, 1974	Renewal	Tamil Nadu Pollution Control Board	March 3, 2023
3.	Liquor License	Renewal	Prohibition and Excise Department, Government of Tamil Nadu	March 23, 2022
4.	Hazardous Waste Authorisation	Registration	Tamil Nadu State Pollution Control Board	September 13, 2019

Ascent Hotels Private Limited – Hyatt Regency Pune

Sl. No.	Description	Registration / Renewal	Authority	Date of Application
1.	Consent to Operate	Renewal	Maharashtra Pollution Control	February 23,
			Board	2023.
2.	Hazardous Waste	Renewal	Maharashtra Pollution Control	February 23,
	Authorisation		Board	2023.

Barque Hotels Private Limited – Holiday Inn Express Pimpri

Sl. No.	Description	Registration / Renewal	Authority	Date of Application
1.	Trade License	Renewal	Pimpri Chinchwad Municipal Corporation	September 13, 2019

Barque Hotels Private Limited – Holiday Inn Express Hinjewadi

SI. No.	Description	Registration / Renewal	Authority	Date of Application
1.	Hazardous Waste Authorisation	Registration	SRO – Pune II, Maharashtra Pollution Control Board	November 12, 2021
2		D 1		NA 22 2022
2.	Consent To Operate	Renewal	SRO – Pune II, Maharashtra	May 23, 2023
			Pollution Control Board	

Barque Hotels Private Limited – Holiday Inn Express Chennai OMR

Sl. No.	Description	Registration / Renewal	Authority	Date of Application
1.	Hazardous Waste Authorisation	Renewal	Tamil Nadu Pollution Control Board	November 15, 2021
2.	Building License	Renewal	RDO Office, Chennai	February 21, 2023
3.	Consent to Operate – Air (Prevention and Control of Pollution) Act, 1981	Renewal	Tamil Nadu Pollution Control Board	March 21, 2023
4.	Consent to Operate – Water (Prevention and Control of Pollution) Act, 1974	Renewal	Tamil Nadu Pollution Control Board	March 21, 2023

Barque Hotels Private Limited – Holiday Inn Express Nashik

SI. No.	Description	Registration / Renewal	Authority	Date of Application
1.	Trade License	Renewal	Nashik Municipal Corporation	February 22, 2023

Barque Hotels Private Limited- Holiday Inn Express Benagluru Whitefield

Sl. No.	Description	Registration / Renewal	Authority	Date of Application
1.	Fire NOC	Renewal	Karnataka State Fire & Emergency Service	April 13, 2023

Barque Hotels Private Limited – Holiday Inn Express Bengaluru Yeshwanthpur

Sl. No.	Description	Registration / Renewal	Authority	Date of Application
1.	Trade License	Renewal	Bruhat Bengaluru Mahanagar Palike	April 19, 2023

Argon Hotels Private Limited - Fairfield by Marriott Goa

Sl. No.	Description	Registration / Renewal	Authority	Date of Application
1.	Trade License	Renewal	Village Panchayat of Anjuna Caisua	June 16, 2023

DUET Chennai OMR – Fairfield by Marriott Chennai OMR

Sl. No.	Description	Registration / Renewal	Authority	Date of Application
1.	Fire NOC	Renewal	Tamil Nadu Fire and Rescue Services	June 21, 2023
2.	Health Noc	Renewal	Public Health Department, Greater Chennai Corporation.,	June 26, 2023

DUET Jaipur- Four Points by Sheraton Jaipur

Sl. No.	Description	Registration / Renewal	Authority	Date of Application
1.	CTO under Air Act and Water Act	Renewal	Rajasthan Pollution Control Board	August 21, 2023

DUET Chennai – Fairfield by Marriott Chennai, Mahindra World City

Sl. No.	Description	Registration / Renewal	Authority	Date of Application
1.	СТО	Renewal	Tamil Nadu Pollution Control Board	August 16, 2023
2.	Excise License	Renewal	Prohibition and Excise Department	February 23, 2023

Licenses expiring within 3 months from the date of the RHP:

C		\$7.1*14		C (
S.	License	Validity		Current	
No.		Valid Till	Application Date	Status	
1.		SAMHI Hotels Limited – Caspia Delhi Shalimar Bagh			
	FSSAI	October 30, 2023	-	-	
2.	S	SAMHI Hotels (Ahmedabad) Private Limited - Sheraton, Hyderabad			
	Excise	September 30, 2023	-	-	
3.		Argon Hotels Private Limited - Fairfield by Marriott Goa			
	Fire NOC	October 3, 2023	-	-	
4.	Caspia Hotels Private Limited - Renaissance Ahmedabad				
	Fire NOC	October 16, 2023	-	-	
5.		Barque Hotels Private Limited – Holiday Inn Express Banjara Hills			
	FSSAI	September 21, 2023	-	-	
6.		Ascent Hotels Private Limited - Hyatt Regency Pune			
	Fire NOC	November 25, 2023	-	-	
7.]	Barque Hotels Private Limited - Holiday Inn Express Chennai OMR			
	FSSAI	November 22, 2023	-	-	
8.	Barque Hotels Private Limited - Holiday Inn Express Bengaluru Whitefield				
	FSSAI	October 10, 2023	-	-	
9.	DUET Pune- Four Points by Sheraton, Pune				
	Fire NOC	October 31, 2023	-	-	
10.		DUET Hyderabad- Fairfield by M	Iarriot		
	Excise License	September 30, 2023	-	-	

In the case of hotels that are under development as of the date of this Draft Red Herring Prospectus i.e., *Holiday Inn Express Kolkata New Town*, we require certain permits/ approvals/ licenses at various stages of construction, and until commencement of operations at such hotels. Key construction related approvals include:

- 1. *Environmental approvals, NOC from the Airports Authority of India, consent to establish and environment clearance, where applicable:* We are required to obtain various environment related approvals/ permits such as consent to establish under the Air Act and Water Act, environment clearances and NOC from various authorities such as the Airports Authority of India, and the central government, as applicable in the concerned jurisdictions. NOC is required under the Airports Authority of India Act, 1994, as amended, which prohibits construction of any building or erection, placement or raising any moveable or immoveable structure or fixture near any airport premises, except as permitted.
- 2. **Building completion certificate/ occupancy certificate from relevant municipal authorities:** We are either required to obtain a building completion certificate and/or an occupancy certificate from the relevant municipalities, as applicable, in the concerned jurisdictions. An occupancy certificate is typically issued after considering certain other compliances of the hotel building with, among others, approved plans, building standards, and fire safety standards.
- 3. *NOC from police and fire department:* We are required to obtain an NOC from the relevant police and fire department, as applicable in the concerned jurisdictions of our hotels, to commence operations at our hotels.

In respect of our hotel that is currently under development, we apply for and receive relevant approvals, depending upon the stage of its construction. As of the date of this Draft Red Herring Prospectus, in respect of our hotel *Holiday Inn Express Kolkata New Town*, we have obtained the consent to establish under the Air Act and the Water Act from the West Bengal Pollution Control Board.

III. Intellectual Property Approvals

We have registered trademarks under various classes, including under classes 43 and 35 with the Registrar of Trademarks under the Trade Marks Act, including SAMHI, and CASPIA HOTELS. Further, the ACIC SPVs have also made applications seeking registration of trademarks under various classes, such as for *Risk Factors – Internal Risk Factors – Risks Related to Our Business – Our inability to protect or use our*

intellectual property rights may adversely affect our business." on page 68.

OUR GROUP COMPANY

In terms of the SEBI ICDR Regulations, the term "group companies", includes (i) such companies (other than promoter(s) and subsidiary(ies)) with which there were related party transactions during the period for which financial information is disclosed, as covered under applicable accounting standards, and (ii) any other companies considered material by the board of directors of the relevant issuer company.

For the purpose of disclosure in this Red Herring Prospectus, the following shall be considered as Group Company of our Company: (i) such companies (other than any Subsidiaries) with which there were related party transactions, during the period for which financial information is disclosed in this Red Herring Prospectus, as covered under Ind AS 24; and (ii) any other companies as may be identified as material by our Board of Directors. In relation to (ii) above, in accordance with our Materiality Policy, a company shall be considered material and will be disclosed as a 'Group Company' in this Red Herring Prospectus if the shareholding of such company in our Company is more than 10% of our Company's share capital and the monetary value of our Company's transactions with such company in the Financial Year ended March 31, 2023 exceeds 10% of the total revenue of our Company as per the Restated Consolidated Financial Information for such period.

Based on the parameters mentioned above, as on the date of this Red Herring Prospectus, we have one Group Company, the details of which are set forth below.

S. No	Group Company	Registered office
1.	Blue Chandra Pte. Ltd.	61 Robinson Road, #16-02, 61 Robinson, Singapore 068 893

Blue Chandra is an affiliate company of Equity International, LLC ("EI"), a private equity firm that invests in real estate companies outside the United States, with a particular focus on emerging markets. Blue Chandra was incorporated on August 5, 2011 in Singapore and was set out as EI's Pan-Asian investment company to capitalize on long-term real estate related investment opportunities for EI's fifth investment fund (EI Fund V). Our Company is the sole investment made by Blue Chandra.

In accordance with the SEBI ICDR Regulations, information with respect to: (i) reserves (excluding revaluation reserve); (ii) sales; (iii) profit after tax; (iv) earnings per share; (v) diluted earnings per share; and (vi) net asset value, of Blue Chandra Pte. Ltd. for the preceding three years shall be hosted on the website of our Company at www.samhi.co.in.

Nature and extent of interests of our Group Company

As on the date of this Red Herring Prospectus, our Group Company does not have any interest in the promotion or formation of our Company. Our Group Company does not have any interest in any property acquired by our Company in the three years preceding the date of filing this Red Herring Prospectus or proposed to be acquired by it as on the date of this Red Herring Prospectus. Our Group Company may be deemed to be interested to the extent of its shareholding in the Company and benefits arising thereon. As on the date of this Red Herring Prospectus, it holds 37,641,140 ordinary shares in the Company.

Our Group Company does not have an interest in any transaction by our Company pertaining to acquisition of land, construction of building and supply of machinery.

Except as disclosed in "*Financial Statements – Annexure VII – Note 40 – Related party disclosures*" on page 379, our Group Company and our Subsidiaries do not have any business interest in our Company.

Related Business Transactions

Except as set forth in "*Financial Statements – Annexure VII – Note 40 – Related party disclosures*" on page 379, no other related business transactions have been entered into between our Group Company and our Company.

Common pursuits

There are no common pursuits between our Group Company and our Company.

Litigation

As on date of this Red Herring Prospectus, our Group Company is not a party to any pending litigation which will have a material impact on our Company.

OTHER REGULATORY AND STATUTORY DISCLOSURES

Authority for the Offer

Corporate Approvals

Our Board has authorized the Offer pursuant to its resolution dated March 9, 2023 and our Shareholders have authorized the Fresh Issue pursuant to a special resolution passed on March 11, 2023 under Section 62(1)(c) of the Companies Act 2013.

Our IPO Committee has taken on record the Offer for Sale by each of the Selling Shareholders pursuant to its resolution dated September 3, 2023.

Our Board has approved and adopted this Red Herring Prospectus pursuant to its resolution dated September 5, 2023.

Approvals from the Selling Shareholders

Each of the Selling Shareholders has, severally and not jointly, authorized its participation in relation to its respective portion of the Offered Shares as part of the Offer for Sale, as set out below:

S. No.	Name of Selling Shareholder	Date of resolution by board or committee of directors/authorization letter	Consent Letter	Maximum number of Equity Shares offered for sale
1.	Blue Chandra Pte. Ltd.	August 25, 2023	August 30, 2023	8,428,510
2	Goldman Sachs Investments Holdings (Asia) Limited	August 29, 2023	August 31, 2023	4,931,490
3.	GTI Capital Alpha Pvt Ltd	February 21, 2023	September 1, 2023	140,000

Each of the Selling Shareholders, severally and not jointly, confirms that it has held its respective portion of the Offered Shares, for a period of at least one year prior to the filing of the Draft Red Herring Prospectus. Therefore, the Equity Shares that will be offered by it in the Offer for Sale are eligible to be offered for sale in the Offer in terms of Regulation 8 of the SEBI ICDR Regulations.

In-principle Listing Approvals

Our Company has received in-principle approvals from the BSE and the NSE for the listing of our Equity Shares pursuant to letters dated May 11, 2023 and May 12, 2023, respectively.

Prohibition by the Securities and Exchange Board of India ("SEBI"), the Reserve Bank of India ("RBI"), or Governmental Authorities

Our Company, our Directors, the persons in control of our Company and each of the Selling Shareholders are not prohibited from accessing the capital markets or debarred from buying, selling or dealing in securities under any order or direction passed by the SEBI or any securities market regulator in any other jurisdiction or any authority or court.

Compliance with the Companies (Significant Beneficial Owners) Rules, 2018

Our Company and each of the Selling Shareholders, severally and not jointly, confirms that it is in compliance with the Companies (Significant Beneficial Owners) Rules, 2018, as amended ("**SBO Rules**"), to the extent applicable to it in relation to its respective holding in the Company, as on the date of this Red Herring Prospectus.

Directors associated with the Securities Market

None of our Directors are associated with the securities market in any manner and no action has been initiated by SEBI against our Directors in the five years preceding the date of this Red Herring Prospectus.

Eligibility for the Offer

Our Company is eligible for the Offer in accordance with the Regulation 6(2) of the SEBI ICDR Regulations as described below:

"An issuer not satisfying the condition stipulated in sub-regulation (1) shall be eligible to make an initial public Offer only if the issue is made through the book-building process and the issuer undertakes to allot at least seventy five per cent. of the net Offer to qualified institutional buyers and to refund the full subscription money if it fails to do so."

We are an unlisted company that does not satisfy the conditions specified in Regulation 6(1)(a), 6(1)(b) and 6(1)(c) of the SEBI ICDR Regulations and are therefore required to meet the conditions detailed of Regulation 6(2) of the SEBI ICDR Regulations.

We are therefore required to allot not less than 75% of the Offer to QIBs to meet the conditions as detailed under Regulation 6(2) of the SEBI ICDR Regulations. Further, not more than 15% of the Offer shall be available for allocation to Non-Institutional Investors of which one-third of the Non-Institutional Portion shall be available for allocation to Bidders with an application size of more than ₹200,000 and up to ₹1,000,000 and two-thirds of the Non-Institutional Portion shall be available for allocation to Bidders with an application size of more than ₹1,000,000 provided that under-subscription in either of these two sub-categories of the Non-Institutional Portion may be allocated to Bidders in the other sub-category of Non-Institutional Portion in accordance with the SEBI ICDR Regulations, subject to valid Bids being received at or above the Offer Price. Further, not more than 10% of the Offer shall be available for allocation to RIIs in accordance with the SEBI ICDR Regulations, subject to valid Bids being received at or above the Offer Price. Further, not more than 10% of the Offer shall be available for allocation to RIIs in accordance with the SEBI ICDR Regulations, subject to valid Bids being received at or above the Offer Price. In the event we fail to do so, the full application monies shall be refunded to the Bidders, in accordance with the SEBI ICDR Regulations.

Further, in accordance with Regulation 49(1) of the SEBI ICDR Regulations, our Company shall ensure that the number of Allottees under the Offer shall be not less than 1,000, failing which, the entire application money will be refunded forthwith in accordance with SEBI ICDR Regulations and other applicable laws. In case of delay, if any, in refund within such timeline as prescribed under applicable laws, our Company shall be liable to pay interest on the application money in accordance with applicable laws.

If our Company does not Allot Equity Shares pursuant to the Offer within such timeline as prescribed by the SEBI from the Bid/Offer Closing Date, it shall repay without interest all monies received from bidders, failing which interest shall be due to be paid to the Bidders at the rate of 15% per annum for the delay period. Each of the Selling Shareholders shall, severally and not jointly, be liable to refund money raised in the Offer together with any interest in case of delays in making refunds as required under the applicable law only to the extent of its respective portion of Offered Shares. Provided that, no liability to make any payment of interest shall, accrue on any Selling Shareholder and such interest shall be borne by the Company unless any delay of the payments to be made hereunder, or any delay in obtaining listing and/or trading approvals or any approvals in relation to the Offer is solely and directly attributable to an act or omission of such Selling Shareholder.

Our Company is in compliance with the conditions specified in Regulation 7(1) of the SEBI ICDR Regulations, to the extent applicable, and will ensure compliance with the conditions specified in Regulation 7(2) of the SEBI ICDR Regulations, to the extent applicable.

Further, our Company confirms that it is not ineligible to make the Offer in terms of Regulation 5 of the SEBI ICDR Regulations, to the extent applicable. Our Company is in compliance with the conditions specified in Regulation 5 of the SEBI ICDR Regulations, as follows:

- (a) Neither our Company nor our Directors nor any of the Selling Shareholders are debarred from accessing the capital markets by the SEBI.
- (b) None of our Directors are promoters or directors of companies which are debarred from accessing the capital markets by the SEBI.
- (c) Neither our Company or any of our Directors is a Wilful Defaulter or declared as a 'fraudulent borrower' by the lending banks or financial institution or consortium, in terms of RBI master circular dated July 1, 2016.
- (d) None of our Directors is a fugitive economic offender.

(e) There are no outstanding warrants, options or rights to convert debentures, loans or other instruments convertible into, or which would entitle any person any option to receive Equity Shares, as on the date of this Red Herring Prospectus, except for options granted under the ESOP Scheme.

Each of the Selling Shareholders, severally and not jointly, confirm that the Equity Shares that will be offered by it in the Offer for Sale are eligible to be offered for sale in the Offer in compliance with Regulation 8 of the SEBI ICDR Regulations.

Further, in accordance with Regulation 8A of the SEBI ICDR Regulations; (i) the Offered Shares being offered for sale by each of the Selling Shareholders holding, individually or with persons acting in concert, more than 20% of pre-Offer shareholding of the Company (on a fully-diluted basis), shall not exceed more than 50% of its respective pre-Offer shareholding (on a fully-diluted basis) and (ii) the Offered Shares being offered for sale by each of the Selling Shareholders holding, individually or with persons acting in concert, less than 20% of pre-Offer shareholding of the Company (on a fully-diluted basis), shall not exceed more than 10% of pre-Offer shareholding of the Company (on a fully-diluted basis), shall not exceed more than 10% of the pre-Offer shareholding of the Company (on a fully-diluted basis).

DISCLAIMER CLAUSE OF THE Securities and Exchange Board of India

IT IS TO BE DISTINCTLY UNDERSTOOD THAT SUBMISSION OF THE DRAFT RED HERRING PROSPECTUS TO SEBI SHOULD NOT, IN ANY WAY, BE DEEMED OR CONSTRUED THAT THE SAME HAS BEEN CLEARED OR APPROVED BY SEBI. SEBI DOES NOT TAKE ANY RESPONSIBILITY EITHER FOR THE FINANCIAL SOUNDNESS OF ANY SCHEME OR THE PROJECT FOR WHICH THE OFFER IS PROPOSED TO BE MADE OR FOR THE CORRECTNESS OF THE STATEMENTS MADE OR OPINIONS EXPRESSED IN THE DRAFT RED HERRING PROSPECTUS. THE BRLMS, JM FINANCIAL LIMITED AND KOTAK MAHINDRA CAPITAL COMPANY LIMITED, HAVE CERTIFIED THAT THE DISCLOSURES MADE IN THE DRAFT RED HERRING PROSPECTUS ARE GENERALLY ADEQUATE AND ARE IN CONFORMITY WITH THE SECURITIES AND EXCHANGE BOARD OF INDIA (ISSUE OF CAPITAL AND DISCLOSURE REQUIREMENTS) REGULATIONS, 2018. THIS REQUIREMENT IS TO FACILITATE INVESTORS TO TAKE AN INFORMED DECISION FOR MAKING AN INVESTMENT IN THE PROPOSED OFFER.

IT SHOULD ALSO BE CLEARLY UNDERSTOOD THAT WHILE THE COMPANY IS PRIMARILY RESPONSIBLE FOR THE CORRECTNESS, ADEQUACY AND DISCLOSURE OF ALL RELEVANT INFORMATION IN THE DRAFT RED HERRING PROSPECTUS AND EACH OF THE SELLING SHAREHOLDERS, SEVERALLY AND NOT JOINTLY, WILL BE RESPONSIBLE FOR THE STATEMENTS CONFIRMED OR UNDERTAKEN BY IT IN THE DRAFT RED HERRING PROSPECTUS IN RELATION TO ITSELF AND ITS RESPECTIVE PORTION OF THE OFFERED SHARES, THE BRLMS ARE EXPECTED TO EXERCISE DUE DILIGENCE TO ENSURE THAT THE COMPANY DISCHARGES ITS RESPONSIBILITY ADEQUATELY IN THIS BEHALF AND TOWARDS THIS PURPOSE, THE BRLMS, JM FINANCIAL LIMITED AND KOTAK MAHINDRA CAPITAL COMPANY LIMITED HAVE FURNISHED TO SEBI, A DUE DILIGENCE CERTIFICATE DATED MARCH 31, 2023 IN THE FORMAT PRESCRIBED UNDER SCHEDULE V(A) OF THE SECURITIES AND EXCHANGE BOARD OF INDIA (ISSUE OF CAPITAL AND DISCLOSURE REQUIREMENTS) REGULATIONS, 2018.

THE FILING OF THE DRAFT RED HERRING PROSPECTUS DOES NOT, HOWEVER, ABSOLVE THE COMPANY FROM ANY LIABILITIES UNDER THE COMPANIES ACT 2013 OR FROM THE REQUIREMENT OF OBTAINING SUCH STATUTORY AND/OR OTHER CLEARANCES AS MAY BE REQUIRED FOR THE PURPOSE OF THE OFFER. SEBI FURTHER RESERVES THE RIGHT TO TAKE UP, AT ANY POINT OF TIME, WITH THE BRLMS, ANY IRREGULARITIES OR LAPSES IN THE DRAFT RED HERRING PROSPECTUS.

Disclaimer from our Company, our Directors, the Selling Shareholders and the BRLMs

Our Company, our Directors, the Selling Shareholders and the BRLMs accept no responsibility for statements made otherwise than in this Red Herring Prospectus or in the advertisements or any other material issued by or at our Company's instance and anyone placing reliance on any other source of information, or any website of any of our Subsidiaries (including www.caspiahotels.com), any affiliate of our Company, our Group Company, or any of the Selling Shareholders, would be doing so at his or her own risk. It is clarified that neither the Selling

Shareholders, nor its respective directors, affiliates, partners, trustees, associates and officers, accept and/or undertake any responsibility for any statements made or undertakings provided other than those made or undertaken by such Selling Shareholder in this Red Herring Prospectus in relation to itself and/or its respective portion of the Offered Shares.

The BRLMs accept no responsibility, save to the limited extent as provided in the Offer Agreement and the Underwriting Agreement to be entered into between the Underwriters, the Selling Shareholders and our Company.

All information shall be made available by our Company, each of the Selling Shareholders, severally and not jointly (with respect to itself and its respective portion of the Offered Shares) and the BRLMs to the public and investors at large and no selective or additional information would be available for a section of the investors in any manner whatsoever, including at road show presentations, in research or sales reports, at Bidding centres or elsewhere.

Bidders will be required to confirm and will be deemed to have represented to our Company, the Selling Shareholders Underwriters and its respective directors, partners, designated partners, trustees, officers, agents, affiliates, and representatives that they are eligible under all applicable laws, rules, regulations, guidelines and approvals to acquire the Equity Shares and will not issue, sell, pledge, or transfer the Equity Shares to any person who is not eligible under any applicable laws, rules, regulations, guidelines and approvals to acquire the Equity Shares. Our Company, the Selling Shareholders, Underwriters and their respective directors, partners, designated partners, trustees, officers, agents, affiliates, and representatives accept no responsibility or liability for advising any investor on whether such investor is eligible to acquire the Equity Shares.

The BRLMs and their respective associates and affiliates may engage in transactions with, and perform services for, our Company, our Subsidiaries, our Group Company, the Selling Shareholders and its respective affiliates or associates or third parties in the ordinary course of business and have engaged, or may in the future engage, in commercial banking and investment banking transactions with our Company, the Selling Shareholders and their respective affiliates or associates or third parties, for which they have received, and may in the future receive, compensation.

Disclaimer in respect of Jurisdiction

This Offer is being made in India to persons resident in India (including Indian nationals resident in India, who are competent to contract under the Indian Contract Act, 1872, as amended, Hindu Undivided Families ("HUFs"), companies, other corporate bodies and societies registered under the applicable laws in India and authorized to invest in equity shares, Indian Mutual Funds registered with the SEBI, Indian financial institutions, commercial banks, regional rural banks, co-operative banks (subject to permission from the RBI), systemically important nonbanking financial companies or trusts under the applicable trust laws, and who are authorized under their respective constitutions to hold and invest in equity shares, multilateral and bilateral development financial institutions, public financial institutions as specified under Section 2(72) of the Companies Act 2013, venture capital funds, state industrial development corporations, insurance companies registered with IRDAI, provident funds (subject to applicable law) and pension funds, National Investment Fund, insurance funds set up and managed by army, navy or air force of Union of India, insurance funds set up and managed by the Department of Posts, GoI, NBFC-SI and permitted non-residents including Eligible NRIs, Alternative Investment Funds ("AIFs"), Foreign Portfolio Investors registered with SEBI ("FPIs") and QIBs. This Red Herring Prospectus does not, however, constitute an offer to sell or an invitation to subscribe to Equity Shares offered hereby, in any jurisdiction to any person to whom it is unlawful to make an offer or invitation in such jurisdiction. Any person into whose possession this Red Herring Prospectus comes is required to inform himself or herself about, and to observe, any such restrictions. Any dispute arising out of this Offer will be subject to the jurisdiction of appropriate court(s) at Delhi, India only.

No action has been, or will be taken to permit a public offering in any jurisdiction where action would be required for that purpose, except that this Red Herring Prospectus will be filed with the RoC. Accordingly, the Equity Shares represented hereby may not be offered or sold, directly or indirectly, and this Red Herring Prospectus may not be distributed, in any jurisdiction, except in accordance with the legal requirements applicable in such jurisdiction. Neither the delivery of this Red Herring Prospectus, nor any Offer or sale hereunder, shall, under any circumstances, create any implication that there has been no change in our affairs or in the affairs of any of the Selling Shareholders from the date hereof or that the information contained herein is correct as of any time subsequent to this date. No person outside India is eligible to Bid for Equity Shares in the Offer unless that person has received the preliminary offering memorandum for the Offer, which contains the selling restrictions for the Offer outside India.

Eligibility and Transfer Restrictions

The Equity Shares offered in the Offer have not been and will not be registered under the U.S. Securities Act or any other applicable law of the United States and, unless so registered, may not be offered or sold within the United States, except pursuant to an exemption from, or in a transaction not subject to, the registration requirements of the U.S. Securities Act and applicable state securities laws. Accordingly, the Equity Shares are being offered and sold only outside the United States in offshore transactions in compliance with Regulation S under the U.S. Securities Act and the applicable laws of the jurisdiction where those offers and sales occur.

The Equity Shares have not been and will not be registered, listed or otherwise qualified in any other jurisdiction outside India and may not be offered or sold, and Bids may not be made by persons in any such jurisdiction, except in compliance with the applicable laws of such jurisdiction.

Until the expiry of 40 days after the commencement of the Offer, an offer or sale of Equity Shares within the United States by a dealer (whether or not it is participating in the Offer) may violate the registration requirements of the U.S. Securities Act.

The Equity Shares have not been recommended by any U.S. federal or state securities commission or regulatory authority. Furthermore, the foregoing authorities have not confirmed the accuracy or determined the adequacy of this Red Herring Prospectus or approved or disapproved the Equity Shares. Any representation to the contrary is a criminal offence in the United States. In making an investment decision, investors must rely on their own examination of our Company and the terms of the Offer, including the merits and risks involved.

Bidders are advised to ensure that any Bid from them does not exceed the investment limits or maximum number of Equity Shares that can be held by them under applicable law.

Further, each Bidder where required must agree in the Allotment Advice that such Bidder will not sell or transfer any Equity Shares or any economic interest therein, including any off-shore derivative instruments, such as participatory notes, issued against the Equity Shares or any similar security, other than in accordance with applicable laws.

Disclaimer Clause of the BSE Limited

As required, a copy of the Draft Red Herring Prospectus was submitted to the BSE. The disclaimer clause as intimated by BSE to us, post scrutiny of the Draft Red Herring Prospectus is as set forth below:

"BSE Limited ("the Exchange") has given its letter dated May 11, 2023, permission to this Company to use the Exchange's name in this offer document as one of the stock exchanges on which this company's securities are proposed to be listed. The Exchange has scrutinized this offer document for its limited internal purpose of deciding on the matter of granting the aforesaid permission to this Company. The Exchange does not in any manner:-

- *a)* warrant, certify or endorse the correctness or completeness of any of the contents of this offer document; or
- b) warrant that this Company's securities will be listed or will continue to be listed on the Exchange; or
- c) take any responsibility for the financial or other soundness of this Company, its promoters, its management or any scheme or project of this Company;

and it should not for any reason be deemed or construed that this offer document has been cleared or approved by the Exchange. Every person who desires to apply for or otherwise acquires any securities of this Company may do so pursuant to independent inquiry, investigation and analysis and shall not have any claim against the Exchange whatsoever by reason of any loss which may be suffered by such person consequent to or in connection with such subscription/acquisition whether by reason of anything stated or omitted to be stated herein or for any other reason whatsoever."

Disclaimer Clause of the National Stock Exchange of India Limited

As required, a copy of the Draft Red Herring Prospectus was submitted to the NSE. The disclaimer clause as intimated by the NSE to us, post scrutiny of the Draft Red Herring Prospectus is as set forth below:

"As required, a copy of this Offer Document has been submitted to National Stock Exchange of India Limited (hereinafter referred to as NSE). NSE has given vide its letter Ref.: NSE/LIST/2286 dated May 12, 2023, permission to the Issuer to use the Exchange's name in this Offer Document as one of the Stock Exchanges on which this Issuer's securities are proposed to be listed. The Exchange has scrutinized this draft offer document for its limited internal purpose of deciding on the matter of granting the aforesaid permission to this Issuer. It is to be distinctly understood that the aforesaid permission given by NSE should not in any way be deemed or construed that the offer document has been cleared or approved by NSE; nor does it in any manner warrant, certify or endorse the correctness or completeness of any of the contents of this offer document; nor does it warrant that this Issuer's securities will be listed or will continue to be listed on the Exchange; nor does it take any responsibility for the financial or other soundness of this Issuer, its promoters, its management or any scheme or project of this Issuer.

Every person who desires to apply for or otherwise acquire any securities of this Issuer may do so pursuant to independent inquiry, investigation and analysis and shall not have any claim against the Exchange whatsoever by reason of any loss which may be suffered by such person consequent to or in connection with such subscription /acquisition whether by reason of anything stated or omitted to be stated herein or any other reason whatsoever."

Listing

The Equity Shares issued through this Red Herring Prospectus are proposed to be listed on the BSE and NSE. Applications will be made to the Stock Exchanges for obtaining permission to deal in and for an official quotation of the Equity Shares being issued and allotted in the Offer and BSE is the Designated Stock Exchange, with which the Basis of Allotment will be finalized for the Offer.

If the permission to deal in and for an official quotation of the Equity Shares is not granted by the Stock Exchanges, our Company shall forthwith repay, without interest, all monies received from the applicants in pursuance of the Red Herring Prospectus in accordance with applicable law. Our Company shall ensure that all steps for the completion of the necessary formalities for listing and commencement of trading of Equity Shares at the Stock Exchanges are taken within such period as may be prescribed by the SEBI.

Consents

Consents in writing of: (a) each of the Selling Shareholders, our Directors, the Company Secretary and Compliance Officer, the legal counsels, the bankers to our Company, JLL, independent chartered accountant, the BRLMs, the Registrar to the Offer, in their respective capacities, have been obtained; and (b) the Syndicate Members, Bankers to the Offer /Escrow Bank, Public Offer Account Bank and Refund Bank, and the Monitoring Agency, in their respective capacities, have been obtained and filed along with a copy of the Red Herring Prospectus with the RoC as required under the Companies Act. Further, such consents as specified under (a) above, have not been withdrawn up to the date of this Red Herring Prospectus.

Our Company has received consent letter dated September 5, 2023 from our Statutory Auditors namely, B S R & Co. LLP, Chartered Accountants to include their name as required under Section 26(5) of the Companies Act 2013 read with SEBI ICDR Regulations in this Red Herring Prospectus as an "expert" as defined under Section 2(38) of the Companies Act 2013 to the extent and in their capacity as an Statutory Auditor and in respect of (i) the examination report dated September 1, 2023 on our Restated Consolidated Financial Information; and (ii) their report dated September 5, 2023 on the statement of possible special tax benefits in this Red Herring Prospectus and such consent has not been withdrawn as on the date of this Red Herring Prospectus. However, the term "expert" shall not be construed to mean an "expert" as defined under the U.S. Securities Act."; and (iii) their report dated September 1, 2023 on the Pro Forma Condensed Financial Information.

Additionally, our Company has also received, (i) a consent dated September 5, 2023 from Nangia & Co LLP, Chartered Accountants; and (ii) a consent dated March 31, 2023 from Lodha & Co, Chartered Accountants to include their respective names in this Red Herring Prospectus as required under the Companies Act 2013 and as an "expert" as defined under Section 2(38) read with Section 26(5) of the Companies Act 2013.

Particulars regarding Public or Rights Issues during the Last Five Years

There have been no public issues, including any rights issues to the public undertaken by our Company during the five years preceding the date of this Red Herring Prospectus.

Commission or Brokerage on Previous Issues in the Last Five Years

Since this is the initial public offering of the Equity Shares of our Company, no sum has been paid or has been payable as commission or brokerage for subscribing to or procuring or agreeing to procure public subscription for any of our Equity Shares in the five years preceding the date of this Red Herring Prospectus.

Capital Issues in the Preceding Three Years by our Company and listed group companies, Subsidiaries

Except as disclosed in "*Capital Structure*" on page 101, our Company and our Subsidiaries has not made any capital issues during the three years preceding the date of this Red Herring Prospectus.

As on the date of this Red Herring Prospectus, our Company does not have any listed Subsidiaries or Group Company.

Performance vis-à-vis Objects - Public/ rights issue of our Company

Our Company has not undertaken any public issues, including any rights issues to the public in the five years preceding the date of this Red Herring Prospectus.

Performance vis-à-vis Objects - Public/ rights issue of the listed Subsidiaries of our Company

None of our Subsidiaries are listed on any stock exchange.

Price information of past issues handled by the BRLMs

JM Financial Limited

Price information of past issues (during the current Financial Year and two Financial Years preceding the current Financial Year) handled by JM Financial Limited

S. No.	Issue name	Issue size (₹ million)	Issue price (₹)	Listing date	Opening price on listing date (in ₹)	+/- % change in closing price, [+/- % change in closing benchmark]- 30 th calendar days from listing	+/- % change in closing price, [+/- % change in closing benchmark]- 90 th calendar days from listing	+/- % change in closing price, [+/- % change in closing benchmark]- 180 th calendar days from listing
1.	TVS Supply Chain Solutions Limited*	8,800.00	197.00	August 23, 2023	207.50	Not Applicable	Not Applicable	Not Applicable
2.	Cyient DLM Limited*	5,920.00	265.00	July 10, 2023	403.00	86.79% [1.11%]	Not Applicable	Not Applicable
3.	Ideaforge Technology Limited*	5,672.45	672.00	July 7, 2023	1,300.00	64.59% [0.96%]	Not Applicable	Not Applicable
4.	Avalon Technologies Limited*	8,650.00	436.00	April 18, 2023	436.00	-10.09% [2.95%]	59.45% [10.78%]	Not Applicable
5.	Elin Electronics Limited [#]	4,750.00	247.00	December 30, 2022	243.00	-15.55% [-2.48%]	-52.06% [-4.73%]	-29.35% [4.23%]
6.	Uniparts India Limited [#]	8,356.08	577.00	December 12, 2022	575.00	-5.11% [-3.24%]	-7.38% [-4.82%]	-0.60% [0.80%]
7.	Archean Chemical Industries Limited*	14,623.05	407.00	November 21, 2022	450.00	25.42% [1.24%]	56.87% [-1.19%]	32.68% [0.24%]
8.	Bikaji Foods International Limited ^{#7}	8,808.45	300.00	November 16, 2022	321.15	28.65% [-0.29%]	26.95% [-2.50%]	24.23% [0.08%]
9.	Global Health Limited*	22,055.70	336.00	November 16, 2022	401.00	33.23% [0.03%]	35.94% [-3.47%]	61.67% [-0.52%]
10.	Fusion Micro Finance Limited*	11,039.93	368.00	November 15, 2022	359.50	9.86% [1.40%]	12.84% [-2.97%]	25.52% [-0.48%]

Source: www.nseindia.com and www.bseindia.com

[#] BSE as Designated Stock Exchange

* NSE as Designated Stock Exchange

Notes:

- 1. Opening price information as disclosed on the website of the Designated Stock Exchange.
- 2. Change in closing price over the issue/offer price as disclosed on Designated Stock Exchange.
- 3. For change in closing price over the closing price as on the listing date, the CNX NIFTY or S&P BSE SENSEX is considered as the Benchmark Index as per the Designated Stock Exchange disclosed by the respective Issuer at the time of the issue, as applicable.
- 4. In case of reporting dates falling on a trading holiday, values for the trading day immediately preceding the trading holiday have been considered.
- 30th calendar day has been taken as listing date plus 29 calendar days; 90th calendar day has been taken as listing date plus 89 calendar days; 180th calendar day has been taken a listing date plus 179 calendar days.
- 6. Restricted to last 10 issues.
- 7. A discount of Rs. 15 per Equity Share was offered to Eligible Employees bidding in the Employee Reservation Portion.
- 8. Not Applicable Period not completed.
- 2. Summary statement of price information of past issues (during the current Financial Year and two Financial Years preceding the current Financial Year) handled by JM Financial Limited

Total		Total amount of	disc	. of IPOs tra ount - 30th d days from lis	calendar	prer	. of IPOs tr nium - 30th days from 1	ı calendar	disco	of IPOs trad unt - 180th c lays from list	alendar	prem	. of IPOs tra iium - 180th days from lis	calendar
Financial Year	no. of IPOs	funds raised (₹ million)	Ove r 50 %	Between 25-50%	Less than 25%	Ove r 50%	Between 25-50%	Less than 25%	Over 50%	Between 25-50%	Less than 25%	Over 50%	Between 25-50%	Less than 25%
2023-2024	4	29,042.45	-	-	1	2	-	-	-	-	-	-	-	-
2022-2023	11	3,16,770.5 3	-	1	3	-	5	2	-	2	2	2	3	2
2021-2022	17	2,89,814.0 6	-	1	2	5	5	4	1	2	3	4	3	4

Notes:

1. The information is as on the date of this Red Herring Prospectus.

2. The information for each of the financial years is based on issues listed during such financial year.

Kotak Mahindra Capital Company Limited

1. Price information of past issues (during the current Financial Year and two Financial Years preceding the current Financial Year) handled by Kotak Mahindra Capital Company Limited

S. No.	Issue name	Issue size (₹ million)	Issue price (₹)	Listing date	Opening price on listing date (in ₹)	+/- % change in closing price, [+/- % change in closing benchmark]- 30 th calendar days from listing	+/- % change in closing price, [+/- % change in closing benchmark]- 90 th calendar days from listing	+/- % change in closing price, [+/- % change in closing benchmark]- 180 th calendar days from listing
1.	Concord Biotech Limited	15,505.21	741 ¹	August 18, 2023	900.05	Not Applicable	Not Applicable	Not Applicable
2.	SBFC Finance Limited	10,250.00	57 ²	August 16, 2023	82.00	Not Applicable	Not Applicable	Not Applicable
3.	Utkarsh Small Finance Bank Limited	5,000.00	25	July 21, 2023	40.00	+92.80%, [-2.20%]	Not Applicable	Not Applicable
4.	Mankind Pharma Limited	43,263.55	1,080	May 09, 2023	1,300.00	+37.61%, [+2.52%]	+74.13%, [+6.85%]	Not Applicable
5.	KFin Technologies Limited	15,000.00	366	December 29, 2022	367.00	-13.55%, [-3.22%]	-24.56%, [-6.81%]	-4.48%, [+2.75%]
6.	Sula Vineyards Limited	9,603.49	357	December 22, 2022	361.00	+18.59%, [-0.55%]	-4.87%, [-5.63%]	+27.87%, [+3.46%]
7.	Five-Star Business Finance Limited	15,934.49	474	November 21, 2022	468.80	+29.72%, [+1.24%]	+19.20%, [-1.19%]	+11.72%, [+0.24%]
8.	Bikaji Foods International Limited	8,808.45	300 ³	November 16, 2022	321.15	+28.65%, [-0.29%]	+44.58%, [-2.00%]	+24.17%, [+0.08%]
9.	Global Health Limited	22,055.70	336	November 16, 2022	401.00	+33.23%, [+0.03%]	+35.94%, [-3.47%]	+61.67%, [-0.52%]
10.	Aether Industries Limited	8,080.44	642	June 03, 2022	706.15	+21.00%, [-5.13%]	+34.54%, [+6.76%]	+40.15%, [+12.40%]

Source: www.nseindia.com; www.bseindia.com

Notes:

1. In Concord Biotech Limited, the issue price to eligible employees was \mathfrak{F} 671 after a discount of \mathfrak{F} 70 per equity share

2. In SBFC Finance Limited, the issue price to eligible employees was \notin 55 after a discount of \notin 2 per equity share

- 3. In Bikaji Foods International Limited, the issue price to eligible employees was ₹ 285 after a discount of ₹ 15 per equity share
- 4. In the event any day falls on a holiday, the price/index of the immediately preceding trading day has been considered.
- 5. The 30th, 90th, 180th calendar days from listed day have been taken as listing day plus 29, 89 and 179 calendar days.
- 6. Designated Stock Exchange as disclosed by the respective Issuer at the time of the issue has been considered for disclosing the price information.
- 7. Restricted to last 10 equity initial public issues.
- 2. Summary statement of price information of past issues (during the current Financial Year and two Financial Years preceding the current Financial Year) handled by Kotak Mahindra Capital Company Limited

Financi	Total	Total amount of	No. of IPC discount - of days fr		calendar	pren	. of IPOs tra nium - 30th days from li	calendar	discou	of IPOs trad nt - 180th d iys from lis	alendar	premi	of IPOs trac um - 180th c ays from lis	calendar
al Year	no. of IPOs	funds raised (₹ million)	Ov er 50 %	Betwee n 25- 50%	Less than 25%	Ov er 50 %	Betwee n 25- 50%	Less than 25%	Over 50%	Betwee n 25- 50%	Less than 25%	Over 50%	Betwee n 25- 50%	Less than 25%
2023-24	4	74,018.76	-	-	-	-	1	-	-	-	-	-	-	-
2022-23	10	367,209.37	-	1	2	-	3	4	-	2	1	2	3	2
2021-22	19	624,047.99	-	-	5	5	5	4	1	4	2	8	2	2

Notes:

The information is as on the date of this Red Herring Prospectus.

The information for each of the financial years is based on issues listed during such financial year.

Stock Market Data of the Equity Shares

This being the initial public offering of the Equity Shares of our Company, the Equity Shares are not listed on any stock exchange as on the date of this Red Herring Prospectus, and accordingly, no stock market data is available for the Equity Shares.

Mechanism for Redressal of Investor Grievances

SEBI, by way of its circular dated March 16, 2021 as amended by its circulars dated June 2, 2021 and April 20, 2022 ("March 2021 Circular"), has identified the need to put in place measures, in order to manage and handle investor issues arising out of the UPI Mechanism inter alia in relation to delay in receipt of mandates by Bidders for blocking of funds due to systemic issues faced by Designated Intermediaries/SCSBs and failure to unblock funds in cases of partial allotment/non allotment within prescribed timelines and procedures. In the March 2021 Circular, SEBI has prescribed certain mechanisms to ensure proper management of investor issues arising out of the UPI Mechanism, including: (i) identification of a nodal officer by SCSBs for the UPI Mechanism; (ii) delivery of SMS alerts by SCSBs for blocking and unblocking of UPI Mandate Requests; (iii) hosting of a web portal by the Sponsor Bank(s) containing statistical details of mandate blocks/unblocks; (iv) limiting the facility of reinitiating UPI Bids to Syndicate Members to once per Bid; and (v) mandating SCSBs to ensure that the unblock process for non-allotted/partially allotted applications is completed by the closing hours of one Working Day subsequent to the finalisation of the Basis of Allotment. Further, in terms of SEBI master circular no. SEBI/HO/CFD/PoD-2/P/CIR/2023/00094 dated June 21, 2023, any ASBA Bidder whose Bid has not been considered for Allotment, due to failure on the part of any SCSB, shall have the option to seek redressal of the same by the concerned SCSB within three months of the date of listing of the Equity Shares. SCSBs are required to resolve these complaints within 15 days, failing which the concerned SCSB would have to pay interest at the rate of 15% per annum for any delay beyond this period of 15 days. The processing fees for applications made by UPI Bidders using the UPI Mechanism may be released to the remitter banks (SCSBs) only after such banks provide a written confirmation on compliance with SEBI circular no. SEBI/HO/CFD/DIL2/P/CIR/2021/570 dated June 2, 2021 read with SEBI circular no. SEBI/HO/CFD/DIL2/CIR/P/2021/2480/1/M dated March 16, 2021 and SEBI circular no. SEBI/HO/CFD/DIL2/CIR/P/2022/51 dated April 20, 2022.

Separately, pursuant to the March 2021 Circular, the following compensation mechanism shall be applicable for investor grievances in relation to Bids made through the UPI Mechanism, for which the relevant SCSBs shall be liable to compensate the investor:

Scenario	Compensation amount	Compensation period
Delayed unblock for cancelled /	₹100 per day or 15% per annum of the	From the date on which the request for
withdrawn / deleted applications	Bid Amount, whichever is higher	cancellation / withdrawal / deletion is
		placed on the bidding platform of the

Scenario	Compensation amount	Compensation period
		Stock Exchanges till the date of actual unblock
Blocking of multiple amounts for the same Bid made through the UPI Mechanism	 Instantly revoke the blocked funds other than the original application amount and ₹100 per day or 15% per annum of the total cumulative blocked amount except the original Bid Amount, whichever is higher 	From the date on which multiple amounts were blocked till the date of actual unblock
Blocking more amount than the Bid Amount	 Instantly revoke the difference amount, i.e., the blocked amount less the Bid Amount and ₹100 per day or 15% per annum of the difference amount, whichever is higher 	From the date on which the funds to the excess of the Bid Amount were blocked till the date of actual unblock
Delayed unblock for non – Allotted/ partially Allotted applications	₹100 per day or 15% per annum of the Bid Amount, whichever is higher	From the Working Day subsequent to the finalisation of the Basis of Allotment till the date of actual unblock

Further, in the event there are any delays in resolving the investor grievance beyond the date of receipt of the complaint from the investor, for each day delayed, the post-Offer BRLM shall be liable to compensate the investor $\gtrless100$ per day or 15% per annum of the Bid Amount, whichever is higher. The compensation shall be payable for the period ranging from the day on which the investor grievance is received till the date of actual unblock.

The Registrar Agreement provides for retention of records with the Registrar to the Offer for a period of at least eight years from the date of listing and commencement of trading of the Equity Shares pursuant to the Offer, or such other period as may be prescribed under applicable law to enable the investors to approach the Registrar to the Offer for redressal of their grievances.

All grievances in relation to the Bidding process, other than of Anchor Investors, may be addressed to the Registrar to the Offer with a copy to the relevant Designated Intermediary to whom the Bid cum Application Form was submitted. The Bidder should give full details such as name of the sole or First Bidder, Bid cum Application Form number, Bidder DP ID, Client ID, UPI ID, PAN, date of the submission of Bid cum Application Form, address of the Bidder, number of the Equity Shares applied for and the name and address of the Designated Intermediary where the Bid cum Application Form was submitted by the Bidder. Further, the Bidder shall also enclose a copy of the Acknowledgment Slip duly received from the concerned Designated Intermediary in addition to the information mentioned hereinabove.

All grievances of the Anchor Investors may be addressed to the Registrar to the Offer, giving full details such as the name of the sole or First Bidder, Bid cum Application Form number, Bidders' DP ID, Client ID, PAN, date of the Bid cum Application Form, address of the Bidder, number of the Equity Shares applied for, Bid Amount paid on submission of the Bid cum Application Form and the name and address of the BRLMs with whom the Bid cum Application Form was submitted by the Anchor Investor.

For helpline details of the Book Running Lead Managers pursuant to March 2021 Circular, see "General Information – Book Running Lead Managers" on page 93.

Further, the Bidder shall also enclose a copy of the Acknowledgment Slip duly received from the concerned Designated Intermediary in addition to the information mentioned hereinabove.

The Registrar to the Offer shall obtain the required information from the SCSBs for addressing any clarifications or grievances of ASBA Bidders.

Our Company, the Selling Shareholders, the BRLMs and the Registrar to the Offer accept no responsibility for errors, omissions, commission or any acts of the Designated Intermediaries including any defaults in complying with their obligations under applicable SEBI ICDR Regulations.

Disposal of Investor Grievances by our Company

Our Company estimates that the average time required by our Company and/or the Registrar to the Offer for the redressal of routine investor grievances shall be seven Working Days from the date of receipt of the complaint. In

case of non-routine complaints and complaints where external agencies are involved, our Company will seek to redress these complaints as expeditiously as possible.

Our Company has appointed Mr. Sanjay Jain, Company Secretary as the Compliance Officer and he may be contacted in case of any pre- Offer or post- Offer related problems, at the address set forth hereunder.

Sanjay Jain 14th floor, Building 10C Cyber City, Phase II Gurugram 122 002, Haryana India Telephone: +91 124 4910100 E-mail: compliance@samhi.co.in

Each of the Selling Shareholders have severally and not jointly authorized the Compliance Officer of our Company and the Registrar to the Offer to redress any complaints received from Bidders in respect of its respective portion of the Offered Shares.

Our Company has obtained authentication on the SCORES in terms of the SEBI master circular bearing number SEBI/HO/OIAE/IGRD/P/CIR/2022/0150 dated November 7, 2022 in relation to redressal of investor grievances through SCORES.

Further, our Board has constituted a Stakeholders' Relationship Committee comprising our Directors, Michael Peter Schulhof, Michael David Holland and Aditya Jain which is responsible for redressal of grievances of the security holders of our Company. For more information, see "*Our Management*" beginning on page 247.

Our Company has not received any investor grievances during the three years preceding the date of this Red Herring Prospectus and as on date, there are no investor complaints pending.

Exemption from complying with any provisions of securities laws, if any, granted by SEBI

Our Company has not sought any exemption from complying with any provisions of securities laws, as on the date of this Red Herring Prospectus.

SECTION VII – OFFER RELATED INFORMATION

TERMS OF THE OFFER

The Equity Shares offered and Allotted in the Offer will be subject to the provisions of the Companies Act 2013, the SEBI ICDR Regulations, the SCRA, the SCRR, the Memorandum of Association, the Articles of Association, the SEBI Listing Regulations, the terms of this Red Herring Prospectus and the Prospectus, the Bid-cum-Application Form, the Revision Form, the CAN/Allotment Advice, the abridged prospectus and other terms and conditions as may be incorporated in the Allotment Advice and other documents and certificates that may be executed in respect of the Offer. The Equity Shares will also be subject to all applicable laws, guidelines, rules, notifications and regulations relating to issue and listing and trading of securities, issued from time to time, by the SEBI, GoI, Stock Exchanges, the RoC, the RBI and/or other authorities to the extent applicable or such other conditions as maybe prescribed by such governmental and/or regulatory authority while granting approval for the Offer.

The Offer

The Offer comprises a Fresh Issue by our Company and an Offer for Sale by the Selling Shareholders. For details in relation to the sharing of Offer expenses, see "*Objects of the Offer*" beginning on page 117.

Ranking of Equity Shares

The Equity Shares being offered and transferred in the Offer will be subject to the provisions of the Companies Act 2013, SEBI ICDR Regulations, SEBI Listing Regulations, SCRA, SCRR, the Memorandum of Association and the Articles of Association and will rank *pari passu* in all respects with the existing Equity Shares of our Company, including in respect of dividends and other corporate benefits, if any, declared by our Company. For more information, see "*Main Provisions of the Articles of Association*" beginning on page 539.

Mode of Payment of Dividend

Our Company will pay dividend, if declared, to our equity shareholders, as per the provisions of the Companies Act 2013, the SEBI Listing Regulations, the Memorandum of Association and the Articles of Association, and any guidelines or directives that may be issued by the GoI in this respect. Any dividends declared after the date of Allotment (including pursuant to the transfer of Equity Shares from the Offer for Sale) in this Offer will be received by the Allottees in accordance with applicable law. For more information, see "*Dividend Policy*" and "*Main Provisions of the Articles of Association*" on pages 266 and 539, respectively.

Face Value, Floor Price, Offer Price and Price Band

The face value of each Equity Share is $\gtrless1$ and the Offer Price is $\gtrless[\bullet]$. At any given point of time there will be only one denomination for the Equity Shares. The Floor Price of the Equity Shares is $\gtrless[\bullet]$ and the Cap Price of the Equity Shares is $\gtrless[\bullet]$, being the Price Band. The Anchor Investor Offer Price is $\gtrless[\bullet]$ per Equity Share.

The Price Band and minimum Bid Lot will be decided by our Company, Blue Chandra and GSA, in consultation with the BRLMs, and shall be published at least two Working Days prior to the Bid/Offer Opening Date, in all editions of Financial Express (a widely circulated English national daily newspaper) and all editions of Jansatta (a widely circulated Hindi national daily newspaper, Hindi also being the regional language of New Delhi, where our Registered Office is located), and shall be made available to the Stock Exchanges for the purpose of uploading on their websites. The Price Band, along with the relevant financial ratios calculated at the Floor Price and at the Cap Price shall be pre-filled in the Bid-cum-Application Forms available at the website of the Stock Exchanges.

Rights of the Equity Shareholders

Subject to applicable law and our Articles of Association, the equity Shareholders will have the following rights:

- Right to receive dividend, if declared;
- Right to attend general meetings and exercise voting powers, unless prohibited by law;
- Right to vote on a poll either in person or by proxy or e-voting in accordance with the provisions of
- the Companies Act;

- Right to receive offers for rights shares and be allotted bonus shares, if announced;
- Right to receive any surplus on liquidation subject to any statutory and preferential claims being satisfied;
- Right of free transferability of their Equity Shares, subject to applicable foreign exchange regulations and other applicable law; and
- Such other rights as may be available to a shareholder of a listed public company under the Companies Act 2013, the terms of the SEBI Listing Regulations and our Memorandum of Association and Articles of Association and other applicable laws.

For a detailed description of the main provisions of our Articles of Association relating to voting rights, dividend, forfeiture, lien, transfer, transmission, consolidation and splitting, see "*Main Provisions of the Articles of Association*" beginning on page 539.

Market Lot and Trading Lot

In terms of Section 29 of the Companies Act 2013 and the SEBI ICDR Regulations, the Equity Shares shall be Allotted only in dematerialized form. As per the SEBI ICDR Regulations, the trading of the Equity Shares shall only be in dematerialised form.

Since trading of our Equity Shares is in dematerialized form, the tradable lot is one Equity Share. Allotment in the Offer will be only in electronic form in multiples of $[\bullet]$ Equity Shares, subject to a minimum Allotment of $[\bullet]$ Equity Shares. For the method of Basis of Allotment, see "*Offer Procedure*" beginning on page 519.

Joint Holders

Where two or more persons are registered as the holders of any Equity Shares, they will be deemed to hold such Equity Shares as joint-tenants with benefits of survivorship.

Nomination Facility

In accordance with Section 72 of the Companies Act 2013, read with Companies (Share Capital and Debentures) Rules, 2014, the sole or first Bidder, with other joint Bidders, may nominate any one person in whom, in the event of the death of sole Bidder or in case of joint Bidders, death of all the Bidders, as the case may be, the Equity Shares Allotted, if any, will vest. A nominee entitled to the Equity Shares by reason of the death of the original holder(s), will, in accordance with Section 72 of the Companies Act 2013, be entitled to the same benefits to which he or she will be entitled if he or she were the registered holder of the Equity Shares. Where the nominee is a minor, the holder(s) may make a nomination to appoint, in the prescribed manner, any person to become entitled to Equity Share(s) in the event of the holder's death during minority. A nomination shall stand rescinded upon a sale, transfer or alienation of Equity Share(s) by the person nominating. A nomination may be cancelled, or varied by nominating any other person in place of the present nominee, by the holder of the Equity Shares who has made the nomination, by giving a notice of such cancellation or variation to our Company in the prescribed form. A buyer will be entitled to make a fresh nomination in the manner prescribed. Fresh nomination can be made only on the prescribed form available on request at our Registered Office or to the registrar and transfer agent of our Company.

Further, any person who becomes a nominee by virtue of Section 72 of the Companies Act 2013, will, on the production of such evidence as may be required by the Board, elect either:

- to register himself or herself as holder of Equity Shares; or
- to make such transfer of the Equity Shares, as the deceased holder could have made.

Further, our Board may at any time give notice requiring any nominee to choose either to be registered himself or herself or to transfer the Equity Shares, and if the notice is not complied with within a period of 90 days, the Board may thereafter withhold payment of all dividend, interests, bonuses or other monies payable in respect of the Equity Shares, until the requirements of the notice have been complied with.

Since the Allotment of Equity Shares in the Offer will be made only in dematerialized form, there is no need to make a separate nomination with our Company. Nominations registered with the respective Depository Participant of the Bidder will prevail. If Bidders want to change their nomination, they are advised to inform their respective Depository Participant.

Bid/ Offer Period

BID/ OFFER OPENS ON	SEPTEMBER 14, 2023
BID/OFFER CLOSES ON [#]	SEPTEMBER 18, 2023

UPI mandate end time and date shall be at 5:00 PM on Bid/Offer Closing Date.

An indicative timetable in respect of the Offer is set out below:

Event	Indicative Date
BID/OFFER CLOSING DATE	SEPTEMBER 18, 2023
FINALISATION OF BASIS OF ALLOTMENT WITH	On or about SEPTEMBER 22, 2023
THE DESIGNATED STOCK EXCHANGE	
INITIATION OF REFUNDS FOR ANCHOR	On or about SEPTEMBER 25, 2023
INVESTORS/ UNBLOCKING OF FUNDS FROM ASBA	
ACCOUNT*	
CREDIT OF EQUITY SHARES TO DEPOSITORY	On or about SEPTEMBER 26, 2023
ACCOUNTS	
COMMENCEMENT OF TRADING OF THE EQUITY	On or about SEPTEMBER 27, 2023
SHARES ON THE STOCK EXCHANGE	

In case of any delay in unblocking of amounts in the ASBA Accounts (including amounts blocked through the UPI Mechanism) exceeding four Working Days from the Bid/Offer Closing Date for cancelled / withdrawn / deleted ASBA Forms, the Bidder shall be compensated at a uniform rate of ₹100 per day or 15% per annum of the Bid Amount, whichever is higher from the date on which the request for cancellation/ withdrawal/ deletion is placed in the Stock Exchanges bidding platform until the date on which the amounts are unblocked (ii) any blocking of multiple amounts for the same ASBA Form (for amounts blocked through the UPI Mechanism), the Bidder shall be compensated at a uniform rate $\gtrless 100$ per day or 15% per annum of the total cumulative blocked amount except the original application amount, whichever is higher from the date on which such multiple amounts were blocked till the date of actual unblock; (iii) any blocking of amounts more than the Bid Amount, the Bidder shall be compensated at a uniform rate of ₹100 per day or 15% per annum of the difference in amount, whichever is higher from the date on which such excess amounts were blocked till the date of actual unblock; (iv) any delay in unblocking of non-allotted/ partially allotted Bids, exceeding four Working Days from the Bid/Offer Closing Date, the Bidder shall be compensated at a uniform rate of ₹100 per day or 15% per annum of the Bid Amount, whichever is higher for the entire duration of delay exceeding four Working Days from the Bid/Offer Closing Date by the SCSB responsible for causing such delay in unblocking. The BRLMs shall, in their sole discretion, identify and fix the liability on such intermediary or entity responsible for such delay in unblocking. The Bidder shall be compensated in the manner specified in the SEBI circular no. SEBI/HO/CFD/DIL1/CIR/P/2021/47 dated March 31, 2021, SEBI circular no. SEBI/HO/CFD/DIL2/CIR/P/2021/2480/1/M dated March 16, 2021, as amended pursuant to SEBI circular no. SEBI/HO/CFD/DIL2/P/CIR/2021/570 dated June 2, 2021, dated SEBI circular SEBI/HO/CFD/DIL2/CIR/P/2022/51 April 20, 2022. SEBI Circular no. No: SEBI/HO/MIRSD/MIRSD RTAMB/P/CIR/2022/76 dated May 30, 2022, and SEBI master circular no. SEBI/HO/CFD/PoD-2/P/CIR/2023/00094 dated June 21, 2023, which for the avoidance of doubt, shall be deemed to be incorporated in the deemed agreement of the Company with the SCSBs, to the extent applicable.

The processing fees for applications made by UPI Bidders using the UPI Mechanism may be released to the remitter banks (SCSBs) only after such banks provide a written confirmation on compliance with SEBI circular no. SEBI/HO/CFD/DIL2/P/CIR/2021/570 dated June 2021 read with SEBI circular 2. no. SEBI/HO/CFD/DIL2/CIR/P/2021/2480/1/M dated March 16, 2021 and SEBI circular no. SEBI/HO/CFD/DIL2/CIR/P/2022/51 dated April 20, 2022.

This timetable, other than the Bid/Offer Closing Date, is indicative in nature and does not constitute any obligation or liability on our Company, any of the Selling Shareholders or the members of the Syndicate. While our Company will use best efforts to ensure that listing and trading of our Equity Shares on the Stock Exchanges commences within such period as may be prescribed by SEBI, the timetable may be subject to change for various reasons, including extension of Bid/Offer Period by our Company, due to revision of the Price Band, any delays in receipt of final listing and trading approvals from the Stock Exchanges, delay in receipt of final certificates from SCSBs, etc. The commencement of trading of the Equity Shares will be entirely at the discretion of the Stock Exchanges in accordance with applicable law.

In terms of the UPI Circulars, in relation to the Offer, the BRLMs will be required to submit reports of compliance with timelines and activities prescribed by SEBI in connection with the allotment and listing procedure within six Working Days from the Bid/Offer Closing Date, identifying non-adherence to timelines and processes and an analysis of entities responsible for the delay and the reasons associated with it.

SEBI is in the process of streamlining and reducing the post issue timeline for IPOs. Any circulars or notifications from SEBI after the date of this Red Herring Prospectus may result in changes to the above

mentioned timelines. Further, the Offer procedure is subject to change basis any revised SEBI circulars to this effect.

Submission of Bids (other than Bids from Anchor Investors):

Bid/Offer Period (except the Bid/Offer Closing Date)								
Submission and Revision in Bids Only between 10.00 a.m. and 5.00 p.m. (Indian Standard Time ("IST")								
Bid/Offer Closing Date*	Bid/Offer Closing Date*							
Submission and Revision in Bids	Only between 10.00 a.m. and 3.00 p.m. IST							
* UPI mandate end time and date shall be at 5:00 PM on Bid/Offer Closing Date.								

On the Bid/Offer Closing Date (which for QIBs may be a day prior to the Bid/ Offer Closing Date for non-QIBs), the Bids shall be uploaded until:

- (i) 4.00 p.m. IST in case of Bids by QIBs and Non-Institutional Investors, and
- (ii) until 5.00 p.m. IST or such extended time as permitted by the Stock Exchanges, in case of Bids by Retail Individual Investors.

On Bid/ Offer Closing Date, extension of time may be granted by Stock Exchanges only for uploading Bids received by Retail Individual Investors after taking into account the total number of Bids received up to closure of timings for acceptance of Bid cum Application Forms as stated herein and as reported by the BRLMs to the Stock Exchanges.

The Registrar to the Offer shall submit the details of cancelled/ withdrawn/ deleted applications to the SCSBs on a daily basis within 60 minutes of the bid closure time from the Bid/ Offer Opening Date till the Bid/ Offer Closing Date by obtaining such information from the Stock Exchanges. The SCSBs shall unblock such applications by the closing hours of the Working Day.

To avoid duplication, the facility of re-initiation provided to Syndicate Members shall preferably be allowed only once per bid/batch and as deemed fit by the Stock Exchanges, after closure of the time for uploading Bids.

It is clarified that Bids not uploaded on the electronic bidding system or in respect of which the full Bid Amount is not blocked by SCSBs, or not blocked under the UPI Mechanism in the relevant ASBA Account, as the case may be, would be rejected.

Due to limitation of time available for uploading Bids on the Bid/ Offer Closing Date, Bidders are advised to submit Bids one day prior to the Bid/ Offer Closing Date. Bidders are cautioned that if a large number of Bids are received on the Bid/ Offer Closing Date, as is typically experienced in public issues, which may lead to some Bids not being uploaded due to lack of sufficient time to upload, such Bids that cannot be uploaded on the electronic bidding system will not be considered for allocation in the Offer. It is clarified that Bids not uploaded on the electronic bidding system or in respect of which the full Bid Amount is not blocked by the SCSBs would be rejected. Bids will be accepted only on Working Days. Investors may please note that as per letters dated July 3, 2006 and July 6, 2006, issued by the BSE and NSE respectively, Bids and any revisions in Bids shall not be accepted on Saturdays and public holidays as declared by the Stock Exchanges. The Designated Intermediaries shall modify select fields uploaded in the Stock Exchange Platform during the Bid/Offer Period till 5.00 pm on the Bid/Offer Closing Date after which the Stock Exchange(s) send the bid information to the Registrar to the Offer for further processing.

Our Company, Blue Chandra and GSA, in consultation with the BRLMs, reserves the right to revise the Price Band during the Bid/Offer Period, in accordance with the SEBI ICDR Regulations. The revision in the Price Band shall not exceed 20% on either side, i.e. the Floor Price may move up or down to the extent of 20% of the Floor Price and the Cap Price will be revised accordingly, but the Floor Price shall not be less than the face value of the Equity Shares. In all circumstances, the Cap Price shall be at least 105% of the Floor Price.

In case of revision in the Price Band, the Bid/ Offer Period will be extended for at least three additional Working Days after revision of Price Band subject to the Bid/ Offer Period not exceeding 10 Working Days. Any revision in the Price Band and the revised Bid/ Offer Period, if applicable, will be widely disseminated by notification to the Stock Exchanges by issuing a press release and by indicating the change on the websites of the BRLMs and terminals of the Syndicate Members and will also intimated to SCSBs, the

Registered Brokers, RTAs and CDPs. However, in case of revision in the Price Band, the Bid Lot shall remain the same.

In case of discrepancy in data entered in the electronic book vis-à-vis data contained in the Bid-cum-Application Form for a particular Bidder, the details as per the Bid file received from the Stock Exchanges shall be taken as the final data for the purpose of Allotment.

Minimum Subscription

If our Company does not receive the minimum subscription in the Offer as specified under Rule 19(2)(b) of the SCRR including through devolvement of underwriters, as applicable, within 60 days from the date of Bid/ Offer Closing Date; or the minimum subscription of 90% of the Fresh Issue on the Bid/ Offer Closing Date; or our Company does not receive the level of subscription required to ensure that no Shareholder holds more than 24.9% of the post-Offer equity share capital of our Company; or subscription level falls below aforementioned minimum subscription after the Bid/ Offer Closing Date due to withdrawal of Bids; or after technical rejections or any other reason; or if the listing or trading permission is not obtained from the Stock Exchanges for the Equity Shares so offered under the offer document, our Company shall forthwith refund the entire subscription amount received, in accordance with applicable law. In terms of the SEBI circular SEBI/HO/CFD/DIL1/CIR/P/2021/47 dated March 31, 2021 and the SEBI master circular no. SEBI/HO/CFD/PoD-2/P/CIR/2023/00094 dated June 21, 2023, our Company shall within four days from the closure of the Offer, refund the subscription amount received in case of non-receipt of minimum subscription or in case our Company fails to obtain listing or trading permission from the Stock Exchanges for the Equity Shares. If there is a delay beyond the prescribed time, our Company shall pay interest prescribed under the applicable law.

In the event of under subscription in the Offer, subject to receiving minimum subscription for 90% or \gtrless 900 crores, whichever is higher, of the Fresh Issue and compliance with Rule 19(2)(b) of the Securities Contracts (Regulation) Rules, 1957, the Equity Shares will be Allotted in the following order:

- (a) such number of Equity Shares will be first Allotted by the Company such that 90% or ₹ 900 crores, whichever is higher, of the Fresh Issue portion is subscribed; and
- (b) next, if there remain any balance valid Bids in the Offer, the Allotment for the balance valid Bids will be made: (a) first towards Equity Shares offered by the Selling Shareholders in proportion to the Offered Shares being offered by the Selling Shareholders; (b) only after the sale of all of the Offered Shares, towards the balance Fresh Issue.

Further, in terms of Regulation 49(1) of the SEBI ICDR Regulations, our Company shall ensure that the number of Bidders to whom the Equity Shares will be Allotted will be not less than 1,000.

New Financial Instruments

Our Company is not issuing any new financial instruments through this Offer.

Arrangement for Disposal of Odd Lots

Since our Equity Shares will be traded in dematerialised form only and the market lot for our Equity Shares will be one Equity Share, no arrangements for disposal of odd lots are required.

Restriction, if any on Transfer of Shares and Transmission of Equity Shares

Except for lock-in of the pre-Offer capital of our Company and the Anchor Investor lock-in in the Offer as detailed in "*Capital Structure*" beginning on page 101, and except as provided in the Articles of Association as detailed in "*Main Provisions of the Articles of Association*" beginning on page 539, there are no restrictions on transfers and transmission of Equity Shares and on their consolidation/ splitting.

Withdrawal of the Offer

The Offer shall be withdrawn in the event that (i) 90% of the Fresh Issue portion of the Offer is not subscribed; or (ii) any shareholder's post-Offer shareholding in our Company is more than 24.9%. Our Company and the Selling Shareholders, in consultation with the BRLMs reserves the right to not proceed with the Offer, in whole or in part thereof, at any time after the Bid/Offer Opening Date but before Allotment. In the event that the

Bid/Offer Opening Date has occurred, but the commencement of listing and trading of our Equity Shares on the Stock Exchanges has not occurred by such date as has been contractually agreed between our Company and each of the Selling Shareholders, the Selling Shareholders reserve the right to not proceed with the Offer for Sale.

In the event of a withdrawal of the Offer after the Bid/Offer Opening Date, our Company will issue a public notice within two days from the Bid/Offer Closing Date or such time as may be prescribed by SEBI, providing reasons for not proceeding with the Offer. The BRLMs, through the Registrar to the Offer, will instruct the SCSBs or the Sponsor Bank(s), as the case may be, to unblock the ASBA Accounts within one Working Day from the day of receipt of such instruction. The notice of withdrawal will be issued in the same newspapers where the pre-Offer advertisements have appeared and the Stock Exchanges will also be informed promptly.

If the Company and the Selling Shareholders, in consultation with the BRLMs withdraws the Offer after the Bid/ Offer Closing Date and thereafter determine that they will proceed with a public offering of Equity Shares, a fresh draft red herring prospectus will be filed and/or submitted with SEBI and the Stock Exchanges by the Company.

Notwithstanding the foregoing, the Offer is also subject to obtaining (i) final listing and trading approvals of the Stock Exchanges, which our Company will apply for only after Allotment and within such time period as prescribed under Applicable Law; and (ii) final approval of the RoC after the Prospectus is filed with the RoC.

OFFER STRUCTURE

Offer of $[\bullet]$ Equity Shares for cash at price of \mathfrak{F} $[\bullet]$ per Equity Share (including a premium of \mathfrak{F} $[\bullet]$ per Equity Share) aggregating to \mathfrak{F} $[\bullet]$ million comprising of a Fresh Issue of $[\bullet]$ Equity Shares aggregating up to \mathfrak{F} 12,000 million by our Company and an Offer of Sale of up to 13,500,000 Equity Shares by the Selling Shareholders, aggregating to \mathfrak{F} $[\bullet]$ million (comprising up to 8,428,510 Equity Shares aggregating to \mathfrak{F} $[\bullet]$ million by Blue Chandra, up to 4,931,490 Equity Shares aggregating to \mathfrak{F} $[\bullet]$ million by GTI). The Offer shall constitute $[\bullet]$ % of the post-Offer paid-up Equity Share capital of our Company.

In terms of Rule 19(2)(b) of the SCRR, the Offer is being made through the Book Building Process, in compliance with Regulation 31 of the SEBI ICDR Regulations.

Particulars	QIBs ⁽¹⁾	Non-Institutional Investors	Retail Individual Investors
Number of Equity Shares available for allocation ^{*(2)}	Not less than [●] Equity Shares	Not more than [•] Equity Shares or Offer less allocation to QIBs and Retail Individual Investors	Not more than [•] Equity Shares or Offer less allocation to QIBs and Non-Institutional Investors
Percentage of Offer size available for allocation	Not less than 75% of the Offer size shall Allotted to QIBs. 5% of the Net QIB Portion will be available for allocation proportionately to Mutual Funds only. Mutual Funds participating in the Mutual Fund Portion will also be eligible for allocation in the remaining balance QIB Portion. The unsubscribed portion in the Mutual Fund Portion will be available for allocation to other QIBs	Not more than 15% of the Offer or the Offer less allocation to QIBs and Retail Individual Investors	Not more than 10% of the Offer less allocation to QIBs and Non Institutional Investors
Basis of Allotment if respective portion is oversubscribed*	Proportionate as follows (excluding the Anchor Investor Portion): (a) At least [•] Equity Shares shall be available for allocation on a proportionate basis to Mutual Funds only; and (b) [•] Equity Shares shall be available for allocation on a proportionate basis to all QIBs, including Mutual Funds receiving allocation as per (a) above Up to 60% of the QIB Portion Equity Shares may be allocated on a discretionary basis to Anchor Investors of which one-third shall be available for allocation to Mutual Funds only, subject to valid Bid being received from Mutual Funds at or above the Anchor Investors Allocation Price.	The Equity Shares available for allocation to Bidders in the Non-Institutional Portion shall be subject to the following: One-third of the Non- Institutional Portion shall be available for allocation to Bidders with an application size more than ₹200,000 up to ₹1,000,000; and Two-third of the Non- Institutional Portion shall be available for allocation to Bidders with an application size of more than ₹1,000,000. Provided that the unsubscribed portion in either of these two sub-categories of Non-Institutional Portion may be allocated to the Bidders in the other sub-category of Non-Institutional Portion in accordance with SEBI ICDR Regulations. The Allotment to each Non- Institutional Investor shall not be less than the minimum application size, subject to	Allotment to each Retail Individual Investor shall not be less than the minimum Bid Lot, subject to availability of Equity Shares in the Retail Portion and the remaining available Equity Shares if any, shall be allotted on a proportionate basis. For details, see " <i>Offer Procedure</i> " beginning on page 519.

Particulars	QIBs ⁽¹⁾	Non-Institutional Investors	Retail Individual Investors
		availability in the Non- Institutional Portion, and the remainder, if any, shall be allotted on a proportionate basis in accordance with the conditions specified in the SEBI ICDR Regulations	
Mode of Bidding^	Through ASBA process only except for Anchor Investors (excluding the UPI Mechanism)	Through ASBA process only (including the UPI Mechanism for an application size of up to ₹500,000)	Through ASBA process only (including the UPI Mechanism)
Minimum Bid	Such number of Equity Shares in multiples of [●] Equity Shares so that the Bid Amount exceeds ₹ 200,000	Such number of Equity Shares in multiples of [●] Equity Shares so that the Bid Amount exceeds ₹ 200,000	 [•] Equity Shares and in multiples of [•] Equity Shares thereafter
Maximum Bid	Such number of Equity Shares in multiples of $[\bullet]$ Equity Shares so that the Bid does not exceed the Offer, subject to applicable limits	Such number of Equity Shares in multiples of [•] Equity Shares so that the Bid does not exceed the Offer (excluding the QIB Portion), subject to applicable limits	Such number of Equity Shares in multiples of [●] Equity Shares so that the Bid Amount does not exceed ₹ 200,000
Mode of Allotment		Compulsorily in dematerialize	ed form
Bid Lot	[•] Equity	Shares and in multiples of $[\bullet]$ Ec	uity Shares thereafter
Allotment Lot		nultiples of [•] Equity Shares reafter	 [•] Equity Shares and in multiples of [•] Equity Shares thereafter subject to availability in the Retail Portion
Who can Apply ⁽³⁾⁽⁵⁾⁽⁶⁾	Public financial institutions as specified in Section 2(72) of the Companies Act, scheduled commercial banks, multilateral and bilateral development financial institutions, mutual funds registered with SEBI, FPIs other than individuals, corporate bodies and family offices, VCFs, AIFs, FVCIs, state industrial development corporation, insurance company registered with IRDAI, provident funds with minimum corpus of ₹250 million, pension funds with minimum corpus of $₹250$ million, National Investment Fund set up by the GoI, insurance funds set up and managed by army, navy or	Resident Indian individuals, Eligible NRIs, HUFs (in the name of the karta), companies, corporate bodies, scientific institutions, societies, trusts and FPIs who are individuals, corporate bodies and family offices which are re-categorised as category II FPI (as defined in the SEBI FPI Regulations) and registered with SEBI	Resident Indian individuals, Eligible NRIs and HUFs (in the name of the Karta)

Particulars	QIBs ⁽¹⁾	Non-Institutional Investors	Retail Individual Investors
Terms of Payment	<i>In case of Anchor Inves</i> of submission of their B	stors: Full Bid Amount shall be payabl bids ⁽⁴⁾	e by the Anchor Investors at the time
	In case of all other Bid	ders: Full Bid Amount shall be blocke	ed by the SCSBs in the bank account o

In case of all other Bidders: Full Bid Amount shall be blocked by the SCSBs in the bank account o the Bidders, or by the Sponsor Bank(s) through the UPI Mechanism (other than Anchor Investors) tha is specified in the ASBA Form at the time of the submission of the ASBA Form

*Assuming full subscription in the Offer.

[^]SEBI vide its circular no. SEBI/HO/CFD/DIL2/P/CIR/2022/75 dated May 30, 2022, has mandated that ASBA applications in public issues shall be processed only after the application monies are blocked in the bank accounts of the investors. Accordingly, Stock Exchanges shall, for all categories of investors viz. QIBs, NIIs and RIIs and also for all modes through which the applications are processed, accept the ASBA applications in their electronic book building platform only with a mandatory confirmation on the application monies blocked.

- (1) Our Company, Blue Chandra and GSA, may, in consultation with the BRLMs, allocate up to 60% of the QIB Portion to Anchor Investors on a discretionary basis, in accordance with the SEBI ICDR Regulations. One-third of the Anchor Investor Portion shall be reserved for domestic Mutual Funds, subject to valid Bids being received from domestic Mutual Funds at or above the Anchor Investor Allocation Price. For details, see "Offer Procedure" beginning on page 519.
- (2) Subject to valid Bids being received at or above the Offer Price. This Offer is made in accordance with the Rule 19(2)(b) of the SCRR and is being made through the Book Building Process, in compliance with Regulation 6(2) of the SEBI ICDR Regulations.
- (3) In case of joint Bids, the Bid cum Application Form should contain only the name of the First Bidder whose name should also appear as the first holder of the beneficiary account held in joint names. The signature of only such First Bidder would be required in the Bid cum Application Form and such First Bidder would be deemed to have signed on behalf of the joint holders. Bidders will be required to confirm and will be deemed to have represented to our Bank, the Underwriters, their respective directors, officers, agents, affiliates and representatives that they are eligible under applicable law, rules, regulations, guidelines and approvals to acquire the Equity Shares.
- (4) Full Bid Amount shall be payable by the Anchor Investors at the time of submission of the Anchor Investor Application Forms, provided that any difference between the price at which Equity Shares are allocated to the Anchor Investors and the Anchor Investor Offer Price, shall be payable by the Anchor Investor Pay-in Date as mentioned in the CAN.
- (5) Bids by FPIs with certain structures as described under "Offer Procedure Bids by FPIs" on page 524 and having the same PAN may be collated and identified as a single Bid in the Bidding process. The Equity Shares Allocated and Allotted to such successful Bidders (with the same PAN) may be proportionately distributed.
- (6) Bidders will be required to confirm and will be deemed to have represented to our Company, the Selling Shareholders, the Underwriters, their respective directors, officers, agents, affiliates and representatives that they are eligible under applicable law, rules, regulations, guidelines and approvals to acquire the Equity Shares.

Subject to valid Bids being received at or above the Offer Price, under-subscription, if any, in the Non-Institutional Portion or the Retail Portion would be allowed to be met with spill-over from other categories or a combination of categories at the discretion of our Company, Blue Chandra and GSA, in consultation with the BRLMs and the Designated Stock Exchange. However, under-subscription, if any, in the QIB Portion will not be allowed to be met with spill-over from other categories or a combination of categories. For further details, see "*Terms of the Offer*" beginning on page 510.

OFFER PROCEDURE

All Bidders should read the General Information Document for investing in public issues, which highlights the key rules, processes and procedures applicable to public issues in general in accordance with the provisions of the Companies Act, the SCRA, the SCRR and the SEBI ICDR Regulations which is part of the abridged prospectus accompanying the Bid cum Application Form. The General Information Document is available on the websites of the Stock Exchanges and the BRLMs. Please refer to the relevant provisions of the General Information Document which are applicable to the Offer.

Additionally, all Bidders may refer to the General Information Document for information in relation to (i) category of investors eligible to participate in the Offer; (ii) maximum and minimum Bid size; (iii) price discovery and allocation; (iv) payment instructions for ASBA Bidders; (v) issuance of Confirmation of Allocation Note ("CAN") and Allotment in the Offer; (vi) general instructions (limited to instructions for completing the Bid cum Application Form); (vii) designated date; (viii) disposal of applications; (ix) submission of Bid cum Application Form; (x) other instructions (limited to joint bids in cases of individual, multiple bids and instances when an application would be rejected on technical grounds); (xi) applicable provisions of Companies Act, 2013 relating to punishment for fictitious applications; (xii) mode of making refunds; and (xiii) interest in case of delay in Allotment or refund.

SEBI through its circular (SEBI/HO/CFD/DIL2/CIR/P/2018/138) dated November 1, 2018 as amended from time to time, including pursuant to circular (SEBI/HO/CFD/DIL2/CIR/P/2019/50) dated April 3, 2019 ("UPI **Circular**") has proposed to introduce an alternate payment mechanism using Unified Payments Interface ("UPI") and consequent reduction in timelines for listing in a phased manner. UPI has been introduced in a phased manner as a payment mechanism in addition to ASBA for applications by Retail Individual Investors through intermediaries from January 1, 2019. The UPI Mechanism for Retail Individual Investors applying through Designated Intermediaries, in phase I, was effective along with the prior process and existing timeline of T+6 days ("UPI Phase I"), until June 30, 2019. Subsequently, for applications by Retail Individual Investors through Designated Intermediaries, the process of physical movement of forms from Designated Intermediaries to SCSBs for blocking of funds has been discontinued and only the UPI Mechanism with existing timeline of T+6days is applicable for a period of three months or launch of five main board public issues, whichever is later ("UPI Phase II"), with effect from July 1, 2019, by SEBI circular (SEBI/HO/CFD/DIL2/CIR/P/2019/76) dated June 28, 2019, read with circular (SEBI/HO/CFD/DIL2/CIR/P/2019/85) dated July 26, 2019. Further, as per the SEBI circular (SEBI/HO/CFD/DCR2/CIR/P/2019/133) dated November 8. 2019, the UPI Phase II had been extended until March 31, 2020. However, due to the outbreak of COVID-19 pandemic, UPI Phase II has been further extended by SEBI until further notice, by its circular (SEBI/HO/CFD/DIL2/CIR/P/2020/50) dated March 30. 2020. The final reduced timeline of T+3 days may be made effective using the UPI Mechanism for applications by Retail Individual Investors ("UPI Phase III"), as may be prescribed by SEBI. Subsequently, pursuant to press release bearing number 12/2023 and SEBI circular no. SEBI/HO/CFD/TPD1/CIR/P/2023/140 dated August 9, 2023, the revised timeline of T+3 days shall be made applicable in two phases i.e. (i) voluntary for all public issues opening on or after September 1, 2023; and (ii) mandatory on or after December 1, 2023 ("T+3 Press Release"). Accordingly, the Offer will be undertaken pursuant to the processes and procedures under UPI Phase II, subject to any circulars, clarification or notification issued by the SEBI pursuant to the T+3 Press Release.

Accordingly, the Offer will be undertaken pursuant to the processes and procedures under UPI Phase II, subject to any circulars, clarification or notification issued by the SEBI from time to time. Furthermore, pursuant to SEBI circular no. SEBI/HO/CFD/DIL2/P/CIR/P/2022/45 dated April 5, 2022, all individual bidders in initial public offerings (opening on or after May 1, 2022) whose application sizes are up to \gtrless 500,000 shall use the UPI Mechanism. Subsequently, pursuant to SEBI circular no. SEBI/HO/CFD/DIL2/P/CIR/P/2022/45 dated April 5, 2022, applications made using the ASBA facility in initial public offerings shall be processed only after application monies are blocked in the bank accounts of investors (all categories).

Further, SEBI vide its circular no. SEBI/HO/CFD/DIL2/CIR/P/2021/2480/1/M dated March 16, 2021 read with circular no. SEBI/HO/CFD/DIL2/P/CIR/2021/570 dated June 2, 2021 and SEBI circular no. SEBI/HO/CFD/DIL2/CIR/P/2022/51 dated April 20, 2022 has introduced certain additional measures for streamlining the process of initial public offers and redressing investor grievances.

In case of any delay in unblocking of amounts in the ASBA Accounts (including amounts blocked through the UPI Mechanism) exceeding four Working Days from the Bid/ Offer Closing Date, in accordance with the SEBI master circular no. SEBI/HO/CFD/PoD-2/P/CIR/2023/00094 dated June 21, 2023, the Bidder shall be compensated at a uniform rate of ₹100 per day for the entire duration of delay exceeding four Working Days from the Bid/ Offer Closing Date by the intermediary responsible for causing such delay in unblocking. The BRLMs shall, in their

sole discretion, identify and fix the liability on such intermediary or entity responsible for such delay in unblocking. Further, SEBI vide its circular no. SEBI/HO/CFD/DIL1/CIR/P/2021/47 dated March 31, 2021 and as amended pursuant to SEBI master circular no. SEBI/HO/CFD/PoD-2/P/CIR/2023/00094 dated June 21, 2023,, has reduced the timelines for refund of Application money to four days.

Our Company, each of the Selling Shareholders and the Syndicate do not accept any responsibility and are not liable for any amendment, modification or change in the applicable law which may occur after the date of this Red Herring Prospectus. Bidders are advised to make their independent investigations and ensure that their Bids are submitted in accordance with applicable laws and do not exceed the investment limits or maximum number of Equity Shares that can be held by them under applicable law or as specified in the Draft Red Herring Prospectus and the Prospectus.

Book Building Procedure

The Offer is being made through the Book Building Process in terms of Rule 19(2)(b) of the SCRR read with Regulation 31 of the SEBI ICDR Regulations and in compliance with Regulation 6(2) of the SEBI ICDR Regulations, wherein at least 75% of the Offer shall be Allotted to QIBs on a proportionate basis, provided that our Company, Blue Chandra and GSA, in consultation with the BRLMs may allocate up to 60% of the QIB Portion to Anchor Investors on a discretionary basis, of which one-third shall be reserved for domestic Mutual Funds, subject to valid Bids being received from them at or above the price at which allocation is made to Anchor Investors. In case of under-subscription or non-allocation in the Anchor Investor Portion, the remaining Equity Shares will be added back to the QIB Portion (other than Anchor Investor Portion). Further, 5% of the QIB Portion (excluding the Anchor Investor Portion) shall be available for allocation on a proportionate basis to Mutual Funds only, and the remainder of the QIB Portion shall be available for allocation on a proportionate basis to all QIBs (other than Anchor Investors), including Mutual Funds, subject to valid Bids being received at or above the Offer Price. If at least 75% of the Offer cannot be Allotted to OIBs, then the entire application money shall be refunded forthwith. Further, not more than 15% of the Net Offer shall be available for allocation to Non-Institutional Investors of which one-third of the Non-Institutional Portion shall be available for allocation to Bidders with an application size of more than ₹200,000 and up to ₹1,000,000 and two-thirds of the Non-Institutional Portion shall be available for allocation to Bidders with an application size of more than ₹1,000,000 provided that undersubscription in either of these two sub-categories of Non-Institutional Portion may be allocated to Bidders in the other sub-category of Non-Institutional Portion in accordance with the SEBI ICDR Regulations, subject to valid Bids being received at or above the Offer Price, Further, not more than 10% of the Offer shall be available for allocation to Retail Individual Investors in accordance with the SEBI ICDR Regulations, subject to valid Bids being received at or above the Offer Price.

Subject to valid Bids being received at or above the Offer Price, under-subscription, if any, in any category, except the QIB Portion, would be allowed to be met with spill-over from any other category or categories, as applicable, at the discretion of our Company, Blue Chandra and GSA, in consultation with the BRLMs and the Designated Stock Exchange, subject to applicable laws. However, under-subscription, if any, in the QIB Portion, would not be allowed to be met with spill-over from any other category or a combination of categories.

The Equity Shares, on Allotment, shall be traded only in the dematerialized segment of the Stock Exchanges.

Investors should note that the Equity Shares will be Allotted to all successful Bidders only in dematerialized form. The Bid cum Application Forms which do not have the details of the Bidders' depository account, including DP ID, Client ID and PAN, and UPI ID, as applicable (for UPI Bidders Bidding through the UPI Mechanism), shall be treated as incomplete and will be rejected. Bidders will not have the option of being Allotted Equity Shares in physical form.

Phased implementation of Unified Payments Interface

SEBI has issued the UPI Circulars in relation to streamlining the process of public issue of *inter alia* equity shares. Pursuant to the UPI Circulars, the UPI Mechanism has been introduced in a phased manner as a payment mechanism (in addition to mechanism of blocking funds in the account maintained with SCSBs under ASBA) for applications by RIIs through Designated Intermediaries with the objective to reduce the time duration from public issue closure to listing from six Working Days up to three Working Days. Considering the time required for making necessary changes to the systems and to ensure complete and smooth transition to the UPI payment mechanism, the UPI Circulars have introduced the UPI Mechanism in three phases in the following manner:

Phase I: This phase was applicable from January 1, 2019 until March 31, 2019 or floating of five main board public issues, whichever was later. Subsequently, the timeline for implementation of Phase I was extended till June 30, 2019. Under this phase, an RII had the option to submit the ASBA Form with any of the Designated Intermediary and use his/her UPI ID for the purpose of blocking of funds. The time duration from public issue closure to listing continued to be six Working Days.

Phase II: This phase has become applicable from July 1, 2019 and was to initially continue for a period of three months or floating of five main board public issues, whichever is later. SEBI vide its circular no. SEBI/HO/CFD/DCR2/CIR/P/2019/133 dated November 8, 2019 has decided to extend the timeline for implementation of UPI Phase II until March 31, 2020. Subsequently, SEBI vide its circular no. SEBI/HO/CFD/DIL2/CIR/P/2020/50 dated March 30, 2020 extended the timeline for implementation of UPI Phase II till further notice. Under this phase, submission of the ASBA Form by RIIs through Designated Intermediaries (other than SCSBs) to SCSBs for blocking of funds has been discontinued and replaced by the UPI Mechanism. However, the time duration from public issue closure to listing continues to be six Working Days during this phase.

Phase III: Phase III shall commence voluntarily for all public issues opening on or after September 1, 2023 and shall be mandatory for all public issue opening on or after December 1, 2023. In this phase, the time duration from public issue closure to listing is proposed to be reduced to three Working Days. Accordingly, upon commencement of Phase III, the reduced time duration shall be applicable for the Offer.

The Offer will be made under UPI Phase II of the UPI Circulars, unless UPI Phase III of the UPI Circulars becomes effective and applicable on or prior to the Bid/ Offer Opening Date.

All SCSBs offering the facility of making application in public issues shall also provide facility to make application using UPI. Our Company will be required to appoint one of the SCSBs as a sponsor bank to act as a conduit between the Stock Exchanges and NPCI in order to facilitate collection of requests and/or payment instructions of the UPI Bidders using the UPI.

Pursuant to the UPI Circulars, SEBI has set out specific requirements for redressal of investor grievances for applications that have been made through the UPI Mechanism. The requirements of the UPI Circular include, appointment of a nodal officer by the SCSB and submission of their details to SEBI, the requirement for SCSBs to send SMS alerts for the blocking and unblocking of UPI mandates, the requirement for the Registrar to submit details of cancelled, withdrawn or deleted applications, and the requirement for the bank accounts of unsuccessful Bidders to be unblocked no later than one Working Day from the date on which the Basis of Allotment is finalised. Failure to unblock the accounts within the timeline would result in the SCSBs being penalised under the relevant securities law. Additionally, if there is any delay in the redressal of investors' complaints, the relevant SCSB as well as the post – Offer BRLM will be required to compensate the concerned investor.

For further details, refer to the General Information Document available on the websites of the Stock Exchanges and the Book Running Lead Managers.

Bid cum Application Form

Copies of the Bid cum Application Form (other than for Anchor Investors) and the abridged prospectus will be available with the Designated Intermediaries at relevant Bidding Centers and at our Registered Office. The Bid cum Application Forms will also be available for download on the websites of the NSE (www.nseindia.com) and the BSE (www.bseindia.com) at least one day prior to the Bid/ Offer Opening Date.

For Anchor Investors, the Anchor Investor Application Forms will be available with the BRLMs.

UPI Bidders Bidding using the UPI Mechanism must provide the valid UPI ID in the relevant space provided in the Bid cum Application Form and the Bid cum Application Forms that do not contain the UPI ID are liable to be rejected. Applications made by the UPI Bidders using third party bank account or using third party linked bank account UPI ID are liable for rejection.

All Bidders (other than Anchor Investors) shall mandatorily participate in the Offer only through the ASBA process, which shall include the UPI Mechanism in the case of UPI Bidders.

ASBA Bidders must provide either (i) the bank account details and authorisation to block funds in the ASBA Form, or (ii) the UPI ID, as applicable, in the relevant space provided in the ASBA Form. The ASBA Forms that

do not contain such details are liable to be rejected. Applications made by the RIIs using third party bank account or using third party linked bank account UPI ID are liable for rejection. Anchor Investors are not permitted to participate in the Offer through the ASBA process. ASBA Bidders shall ensure that the Bids are made on ASBA Forms bearing the stamp of the relevant Designated Intermediary, submitted at the relevant Bidding Centres only (except in case of electronic ASBA Forms) and the ASBA Forms not bearing such specified stamp are liable to be rejected. Since the Offer is made under Phase II of the UPI Circulars, ASBA Bidders may submit the ASBA Form in the manner below:

- RIIs (other than the RIIs using UPI Mechanism) may submit their ASBA Forms with SCSBs (physically or online, as applicable), or online using the facility of linked online trading, demat and bank account (3 in 1 type accounts), provided by certain brokers.
- (ii) UPI Bidders using the UPI Mechanism may submit their ASBA Forms with the Syndicate, sub-syndicate members, Registered Brokers, RTAs or CDPs, or online using the facility of linked online trading, demat and bank account (3 in 1 type accounts), provided by certain brokers.
- (iii) QIBs and NIIs may submit their ASBA Forms with SCSBs, Syndicate, sub-syndicate members, Registered Brokers, RTAs or CDPs.

ASBA Bidders, including UPI Bidders, are also required to ensure that the ASBA Account has sufficient credit balance as an amount equivalent to the full Bid Amount which can be blocked by the SCSB.

Further, Bidders shall ensure that the Bids are submitted at the Bidding Centres only on Bid cum Application Forms bearing the stamp of a Designated Intermediary (except in case of electronic Bid-cum-Application Forms) and Bid cum Application Forms not bearing such specified stamp maybe liable for rejection. Bidders, using the ASBA process to participate in the Offer, must ensure that the ASBA Account has sufficient credit balance such that an amount equivalent to the full Bid Amount can be blocked therein.

The prescribed colour of the Bid cum Application Forms for various categories is as follows:

Category	Colour of Bid cum Application Form*
Resident Indians including resident QIBs, Non-Institutional Investors, Retail Individual Investors and Eligible NRIs applying on a non-repatriation basis^	White
Non-Residents including FPIs, Eligible NRIs applying on a repatriation basis, FVCIs and registered bilateral and multilateral institutions	Blue
Anchor Investors**	White

* Excluding electronic Bid cum Application Forms

^Electronic Bid cum Application forms will also be available for download on the website of the NSE (www.nseindia.com) and the BSE (www.bseindia.com).

**Bid cum Application Forms for Anchor Investors will be made available with the BRLMs.

In case of ASBA forms, the relevant Designated Intermediaries shall upload the relevant bid details (including UPI ID in case of ASBA Forms under the UPI Mechanism) in the electronic bidding system of the Stock Exchanges. For UPI Bidders using the UPI Mechanism, the Stock Exchanges shall share the Bid details (including UPI ID) with the Sponsor Bank(s) on a continuous basis to enable the Sponsor Bank(s) to initiate UPI Mandate Request to UPI Bidders for blocking of funds. For ASBA Forms (other than UPI Bidders) Designated Intermediaries (other than SCSBs) shall submit/ deliver the ASBA Forms to the respective SCSB where the Bidder has an ASBA bank account and shall not submit it to any non-SCSB bank or any Escrow Bank. Stock Exchanges shall validate the electronic bids with the records of the CDP for DP ID / Client ID and PAN, on a real time basis and bring inconsistencies to the notice of the relevant Designated Intermediaries, for rectification and resubmission within the time specified by Stock Exchanges. Stock Exchanges shall allow modification of either DP ID / Client ID or PAN ID, bank code and location code in the Bid details already uploaded.

For UPI Bidders using UPI Mechanism, the Stock Exchanges shall share the Bid details (including UPI ID) with the Sponsor Bank(s) on a continuous basis through API integration to enable the Sponsor Bank(s) to initiate UPI Mandate Request to the UPI Bidders, for blocking of funds. The Sponsor Bank(s) shall initiate request for blocking of funds through NPCI to the UPI Bidders, who shall accept the UPI Mandate Request for blocking of funds on their respective mobile applications associated with UPI ID linked bank account. The NPCI shall maintain an audit trail for every Bid entered in the Stock Exchanges bidding platform, and the liability to compensate UPI Bidders in case of failed transactions shall be with the concerned entity (i.e. the Sponsor Bank, NPCI or the issuer bank) at whose end the lifecycle of the transaction has come to a halt. The NPCI shall share the audit trail of all disputed transactions/ investor complaints to the Sponsor Bank(s) and the issuer bank. The Sponsor Bank(s) and the Bankers to the Offer shall provide the audit trail to the BRLMs for analysing the same and fixing liability. For ensuring timely information to investors, SCSBs shall send SMS alerts for mandate block and unblock including details specified in SEBI circular no. SEBI/HO/CFD/DIL2/CIR/P/2021/2480/1/M dated March 16, 2021 as amended pursuant to SEBI circular no. SEBI/HO/CFD/DIL2/P/CIR/2021/570 dated June 2, 2021 and SEBI circular no. SEBI/HO/CFD/DIL2/P/CIR/2021/570 dated June 2, 2021 and SEBI circular no. SEBI/HO/CFD/DIL2/CIR/P/2022. For all pending UPI Mandate Requests, the Sponsor Bank(s) shall initiate requests for blocking of funds in the ASBA Accounts of relevant Bidders with a confirmation cut-off time of 5:00 p.m. on the Bid/ Offer Closing Date ("**Cut-Off Time**"). Accordingly, UPI Bidders Bidding using through the UPI Mechanism should accept UPI Mandate Requests for blocking off funds prior to the Cut-Off Time and all pending UPI Mandate Requests at the Cut-Off Time shall lapse.

The Sponsor Bank(s) will undertake a reconciliation of Bid responses received from Stock Exchanges and sent to NPCI and will also ensure that all the responses received from NPCI are sent to the Stock Exchanges platform with detailed error code and description, if any. Further, the Sponsor Bank(s) will undertake reconciliation of all Bid requests and responses throughout their lifecycle on daily basis and share reports with the BRLMs in the format and within the timelines as specified under the UPI Circulars. Sponsor Bank(s) and issuer banks shall download UPI settlement files and raw data files from the NPCI portal after every settlement cycle and do a three-way reconciliation with UPI switch data, CBS data and UPI raw data. NPCI is to coordinate with issuer banks and the Sponsor Bank(s) on a continuous basis.

The Sponsor Bank(s) shall host a web portal for intermediaries (closed user group) from the date of Bid/ Offer Opening Date till the date of listing of the Equity Shares with details of statistics of mandate blocks/unblocks, performance of apps and UPI handles, down-time/network latency (if any) across intermediaries and any such processes having an impact/bearing on the Offer Bidding process.

The Equity Shares offered in the Offer have not been and will not be registered under the U.S. Securities Act or any state securities laws in the United States and, unless so registered, may not be offered or sold within the United States, except pursuant to an exemption from, or in a transaction not subject to, the registration requirements of the U.S. Securities Act and applicable state securities laws. Accordingly, the Equity Shares are only being offered and sold only outside the United States in offshore transactions in compliance with Regulation S under the U.S. Securities Act and the applicable laws of the jurisdiction where those offers and sales occur.

The Equity Shares have not been and will not be registered, listed or otherwise qualified in any other jurisdiction outside India and may not be offered or sold, and Bids may not be made by persons in any such jurisdiction, except in compliance with the applicable laws of such jurisdiction.

Participation by associates and affiliates of the BRLMs and the Syndicate Members and the persons related to BRLMs and the Syndicate Members

The BRLMs and the Syndicate Members shall not be allowed to purchase the Equity Shares in any manner, except towards fulfilling their underwriting obligations. However, the respective associates and affiliates of the BRLMs and the Syndicate Members may purchase Equity Shares in the Offer, either in the QIB Portion or in the Non-Institutional Portion as may be applicable to such Bidders, where the allocation is on a proportionate basis and such subscription may be on their own account or on behalf of their clients. All categories of investors, including respective associates or affiliates of the BRLMs and Syndicate Members, shall be treated equally for the purpose of allocation to be made on a proportionate basis.

Except for Mutual Funds, AIFs or FPIs sponsored by entities which are associates of the BRLMs or insurance companies promoted by entities which are associates of the BRLMs, no BRLM or its respective associates can apply in the Offer under the Anchor Investor Portion. For details, see "- *Bids by Anchor Investors*" on page 528.

Bids by Mutual Funds

With respect to Bids by Mutual Funds, a certified copy of their SEBI registration certificate must be lodged with the Bid cum Application Form. Failing this, the Company reserves the right to reject any Bid without assigning any reason therefor. Bids made by asset management companies or custodians of Mutual Funds shall specifically state names of the concerned schemes for which such Bids are made.

In case of a Mutual Fund, a separate Bid may be made in respect of each scheme of a Mutual Fund registered with the SEBI and such Bids in respect of more than one scheme of a Mutual Fund will not be treated as multiple Bids, provided that such Bids clearly indicate the scheme for which the Bid is submitted.

No Mutual Fund scheme shall invest more than 10% of its net asset value in equity shares or equity related instruments of any single company provided that the limit of 10% shall not be applicable for investments in case of index funds or sector or industry specific scheme. No Mutual Fund under all its schemes should own more than 10% of any company's paid-up share capital carrying voting rights.

Bids by Eligible NRIs

Eligible NRIs may obtain copies of Bid cum Application Form from the offices of the Designated Intermediaries. Only Bids accompanied by payment in Indian Rupees or freely convertible foreign exchange will be considered for Allotment. Eligible NRIs applying on a repatriation basis should authorise their SCSBs or confirm or accept the UPI Mandate Request (in case of UPI Bidders) to block their Non-Resident External ("NRE") accounts (including UPI ID, if activated), or Foreign Currency Non-Resident ("FCNR") accounts, and Eligible NRIs bidding on a non-repatriation basis should authorise their SCSBs or confirm or accept the UPI Mandate Request (in case of UPI Bidders) to block their Non-Resident Ordinary ("NRO") accounts for the full Bid amount, at the time of submission of the Bid cum Application Form. NRIs applying in the Offer through the UPI Mechanism are advised to enquire with the relevant bank, whether their account is UPI linked, prior to submitting a Bid cum Application Form.

Eligible NRIs Bidding on a repatriation basis are advised to use the Bid cum Application Form meant for Non-Residents (White in colour).

Eligible NRIs Bidding on non-repatriation basis are advised to use the Bid cum Application Form for residents (Blue in colour).

Our Company has, pursuant to a Board resolution dated August 22, 2019 and resolution of the shareholders of our Company dated August 27, 2019, increased the aggregate limit for investments by NRIs to 24% of our paid-up equity share capital.

Bids by HUFs

Hindu Undivided Families or HUFs, should be made in the individual name of the Karta. The Bidder/Applicant should specify that the Bid is being made in the name of the HUF in the Bid cum Application Form/Application Form as follows: "Name of sole or first Bidder/Applicant: XYZ Hindu Undivided Family applying through XYZ, where XYZ is the name of the Karta". Bids/Applications by HUFs will be considered at par with Bids/Applications from individuals.

Bids by FPIs

In terms of the Securities and Exchange Board of India (Foreign Portfolio Investor) Regulations 2019 ("**SEBI FPI Regulations**"), investment in the Equity Shares by a single FPI or an investor group (which means multiple entities registered as foreign portfolio investors and directly and indirectly having common ownership of more than 50% or common control) shall be below 10% of our post- Offer Equity Share capital. Further, in terms of the FEMA Rules the total holding by each FPI or an investor group, cannot exceed 10% of the total paid-up equity capital of our Company on a fully diluted basis and the aggregate holdings of all the FPIs shall not exceed 24 % of paid-up equity capital on a fully diluted basis.

In case of Bids made by FPIs, a certified copy of the certificate of registration issued under the SEBI FPI Regulations is required to be attached to the Bid cum Application Form, failing which our Company reserves the right to reject any Bid without assigning any reason. FPIs who wish to participate in the Offer are advised to use the Bid cum Application Form for Non-Residents (blue in colour).

In terms of applicable FEMA Rules and the SEBI FPI Regulations, investments by FPIs in the capital of an Indian company is subject to certain limits, i.e. the individual holding of an FPI (including its investor group) is restricted to below 10% of the total paid-up equity capital of the company on a fully diluted basis. In case the total holding of an FPI or investor group increases beyond 10% of the total paid-up equity capital of our Company on a fully diluted basis or 10% or more of the paid-up value of any series of debentures or preference shares or share warrants

that may be issued by our Company, the total investment made by the FPI or investor group will be re-classified as FDI subject to the conditions as specified by SEBI and the RBI in this regard and our Company and the investor will be required to comply with applicable reporting requirements. Further, the total holdings of all FPIs put together, with effect from April 1, 2020, can be up to the sectoral cap applicable to the sector in which our Company operates (i.e. 100%). The aggregate limit may be decreased below the sectoral cap to a threshold limit of 24% or 49% or 74% as deemed fit by way of a resolution passed by our Board followed by a special resolution passed by the Shareholders of our Company. In terms of the FEMA Rules, for calculating the aggregate holding of FPIs in a company, holding of all registered FPIs shall be included. Bids by FPIs which utilise the multi investment manager structure, submitted with the same PAN but with different beneficiary account numbers, Client IDs and DP IDs may not be treated as multiple Bids.

To ensure compliance with the above requirement, SEBI, pursuant to its circular dated July 13, 2018, has directed that at the time of finalisation of the Basis of Allotment, the Registrar shall (i) use the PAN issued by the Income Tax Department of India for checking compliance for a single FPI; and (ii) obtain validation from Depositories for the FPIs who have invested in the Offer to ensure there is no breach of the investment limit, within the timelines for issue procedure, as prescribed by SEBI from time to time.

Subject to compliance with all applicable Indian laws, rules, regulations, guidelines and approvals in terms of Regulation 22 of the SEBI FPI Regulations, an FPI, may issue, subscribe to or otherwise deal in offshore derivative instruments (as defined under the SEBI FPI Regulations as any instrument, by whatever name called, which is issued overseas by a FPI against securities held by it in India, as its underlying) directly or indirectly, only in the event (i) such offshore derivative instruments are issued only by persons registered as Category I FPIs; (ii) such offshore derivative instruments are issued only to persons eligible for registration as Category I FPIs; (iii) such offshore derivative instruments are issued after compliance with 'know your client' norms; and (iv) such other conditions as may be specified by SEBI from time to time.

An FPI issuing offshore derivative instruments is also required to ensure that any transfer of offshore derivative instruments issued by, or on behalf of it subject to, inter alia, the following conditions:

- 1. such offshore derivative instruments are transferred to persons subject to fulfilment of SEBI FPI Regulations; and
- 2. prior consent of the FPI is obtained for such transfer, except when the persons to whom the offshore derivative instruments are to be transferred are pre-approved by the FPI.

The FPIs who wish to participate in the Offer are advised to use the Bid cum Application Form for non-residents.

Bids received from FPIs bearing the same PAN shall be treated as multiple Bids and are liable to be rejected, except for Bids from FPIs that utilize the multiple investment manager structure in accordance with the operational guidelines for FPIs and designated Depository Participants issued to facilitate implementation of SEBI FPI Regulations (such structure referred to as "**MIM Structure**"), provided such Bids have been made with different beneficiary account numbers, Client IDs and DP IDs.

Accordingly, it should be noted that multiple Bids received from FPIs, who do not utilize the MIM Structure, and bear the same PAN, are liable to be rejected. In order to ensure valid Bids, FPIs making multiple Bids using the same PAN, and with different beneficiary account numbers, Client IDs and DP IDs, are required to provide a confirmation in the Bid cum Application Forms that the relevant FPIs making multiple Bids utilize the MIM Structure. In the absence of such confirmation from the relevant FPIs, such multiple Bids shall be rejected.

Further, in the following cases, Bids by FPIs shall not be treated as multiple Bids:

- FPIs which utilise the MIM structure, indicating the name of their respective investment managers in such confirmation;
- Offshore derivative instruments which have obtained separate FPI registration for ODI and proprietary derivative investments;
- Sub funds or separate class of investors with segregated portfolio who obtain separate FPI registration;
- FPI registrations granted at investment strategy level/sub fund level where a collective investment scheme or fund has multiple investment strategies/sub-funds with identifiable differences and managed by a single investment manager;
- Multiple branches in different jurisdictions of foreign bank registered as FPIs;
- Government and Government related investors registered as Category I FPIs; and

• Entities registered as collective investment scheme having multiple share classes.

The Bids belonging to any of the above mentioned seven structures and having same PAN may be collated and identified as a single Bid in the Bidding process. The Equity Shares allotted in the Bid may be proportionately distributed to the applicant FPIs (with same PAN). In order to ensure valid Bids, FPIs making multiple Bids using the same PAN, and with different beneficiary account numbers, Client IDs and DP IDs, are required to provide a confirmation along with each of their Bid cum Application Forms that the relevant FPIs making multiple Bids utilize any of the above-mentioned structures and indicate the name of their respective investment managers in such confirmation. In the absence of such confirmation from the relevant FPIs, such multiple Bids shall be rejected.

Bids by SEBI registered Alternative Investment Funds, Venture Capital Funds and Foreign Venture Capital Investors

The Securities and Exchange Board of India (Alternative Investment Funds) Regulations, 2012, as amended (the "SEBI AIF Regulations") prescribe, amongst others, the investment restrictions on AIFs. Post the repeal of the Securities and Exchange Board of India (Venture Capital Funds) Regulations, 1996, the venture capital funds which have not re-registered as an AIF under the SEBI AIF Regulations shall continue to be regulated by the SEBI (Venture Capital Funds) Regulations, 1996 until the existing fund or scheme managed by the fund is wound up and such fund shall not launch any new scheme after the notification of the SEBI AIF Regulations. The Securities and Exchange Board of India (Foreign Venture Capital Investors) Regulations, 2000, as amended ("SEBI FVCI Regulations") prescribe the investment restrictions on FVCIs.

The category I and II AIFs cannot invest more than 25% of their investible funds in one investee company. A category III AIF cannot invest more than 10% of its investible funds in one investee company. A VCF registered as a category I AIF, cannot invest more than one-third of its investible funds, in the aggregate, in certain specified instruments, including by way of subscription to an initial public offering of a venture capital undertaking. An FVCI can invest only up to 33.33% of its investible funds, in the aggregate, in certain specified instruments, which includes subscription to an initial public offering of a venture capital undertaking or an investee company (as defined under the SEBI AIF Regulations).

All non-resident investors should note that refunds (in case of Anchor Investors), dividends and other distributions, if any, will be payable in Indian Rupees only and net of bank charges and commission.

Our Company, the Selling Shareholders or the BRLMs will not be responsible for loss, if any, incurred by the Bidder on account of conversion of foreign currency.

Participation of AIFs, VCFs and FVCIs shall also be subject to the FEMA Rules.

Bids by limited liability partnerships

In case of Bids made by limited liability partnerships registered under the Limited Liability Partnership Act, 2008, a certified copy of certificate of registration issued under the Limited Liability Partnership Act, 2008, must be attached to the Bid cum Application Form. Failing this, our Company reserves the right to reject any Bid without assigning any reason thereof.

Bids by banking companies

In case of Bids made by banking companies registered with RBI, certified copies of: (i) the certificate of registration issued by RBI, and (ii) the approval of such banking company's investment committee are required to be attached to the Bid cum Application Form, failing which our Company reserves the right to reject any Bid without assigning any reason therefor.

The investment limit for banking companies in non-financial services companies as per the Banking Regulation Act, 1949 (the "**Banking Regulation Act**"), and Master Direction – Reserve Bank of India (Financial Services provided by Banks) Directions, 2016 is 10% of the paid-up share capital of the investee company or 10% of the bank's own paid-up share capital and reserves, whichever is less. Further, the aggregate investment in subsidiaries and other entities engaged in financial and non-financial services company cannot exceed 20% of the bank's paid-up share capital and reserves. A banking company may hold up to 30% of the paid-up share capital of the investee company with the prior approval of the RBI, provided that the investee company is engaged in non-financial

activities in which banking companies are permitted to engage under the Banking Regulation Act or the additional acquisition is through restructuring of debt/corporate debt restructuring/strategic debt restructuring, or to protect the bank's interest on loans/investments made to a company.

Bids by SCSBs

SCSBs participating in the Offer are required to comply with the terms of the circulars dated September 13, 2012 and January 2, 2013 issued by the SEBI. Such SCSBs are required to ensure that for making applications on their own account using ASBA, they should have a separate account in their own name with any other SEBI registered SCSBs. Further, such account shall be used solely for the purpose of making application in public issues and clear demarcated funds should be available in such account for such Bids.

Bids by insurance companies

In case of Bids made by insurance companies registered with the IRDAI, a certified copy of certificate of registration issued by IRDA must be attached to the Bid cum Application Form. Failing this, the Company reserves the right to reject any Bid without assigning any reason thereof.

The exposure norms for insurers, prescribed under the Insurance Regulatory and Development Authority of India (Investment) Regulations, 2016, as amended, are broadly set forth below:

- (a) equity shares of a company: the lower of 10%^{*} of the outstanding equity shares (face value) or 10% of the respective fund in case of life insurer or 10% of investment assets in case of general insurer or reinsurer or health insurer;
- (b) the entire group of the investee company: not more than 15% of the respective fund in case of a life insurer or 15% of investment assets in case of a general insurer or reinsurer or health insurer or 15% of the investment assets in all companies belonging to the group, whichever is lower; and
- (c) the industry sector in which the investee company operates: not more than 15% of the fund of a life insurer or a general insurer or a reinsurer or health insurer or 15% of the investment asset, whichever is lower.

The maximum exposure limit, in the case of an investment in equity shares, cannot exceed the lower of an amount of 10% of the investment assets of a life insurer or general insurer and the amount calculated under (a), (b) and (c) above, as the case may be.

*The above limit of 10% shall stand substituted as 15% of outstanding equity shares (face value) for insurance companies with investment assets of ₹2,500,000 million or more and 12% of outstanding equity shares (face value) for insurers with investment assets of ₹500,000 million or more but less than ₹2,500,000 million.

Insurance companies participating in the Offer shall comply with all applicable regulations, guidelines and circulars issued by IRDAI from time to time.

Bids by Systemically Important Non-Banking Financial Companies

In case of Bids made by NBFC-SI, a certified copy of the certificate of registration issued by the RBI, a certified copy of its last audited financial statements on a standalone basis and a net worth certificate from its statutory auditor(s), must be attached to the Bid-cum Application Form. Failing this, our Company reserves the right to reject any Bid, without assigning any reason thereof. NBFC-SI participating in the Offer shall comply with all applicable regulations, guidelines and circulars issued by RBI from time to time.

Bids under Power of Attorney

In case of Bids made pursuant to a power of attorney by limited companies, corporate bodies, registered societies, eligible FPIs, AIFs, Mutual Funds, insurance companies, NBFC-SI, insurance funds set up by the army, navy or air force of the India, insurance funds set up by the Department of Posts, India or the National Investment Fund and provident funds with a minimum corpus of ₹ 250 million (subject to applicable laws) and pension funds with a minimum corpus of ₹ 250 million, a certified copy of the power of attorney or the relevant resolution or authority, as the case may be, along with a certified copy of the memorandum of association and articles of association and/or bye laws must be lodged along with the Bid cum Application Form. Failing this, our Company reserves the right to accept or reject any Bid in whole or in part, in either case, without assigning any reason thereof.

Our Company, Blue Chandra and GSA, in consultation with the BRLMs, in their absolute discretion, reserve the right to relax the above condition of simultaneous lodging of the power of attorney along with the Bid cum Application Form, subject to such terms and conditions that our Company, Blue Chandra and GSA, in consultation with the BRLMs, may deem fit.

Bids by Anchor Investors

In accordance with the SEBI ICDR Regulations, in addition to details and conditions mentioned in this section, the key terms for participation by Anchor Investors are provided below:

- (a) Anchor Investor Application Forms will be made available for the Anchor Investor Portion at the offices of the BRLMs.
- (b) The Bid must be for a minimum of such number of Equity Shares so that the Bid Amount exceeds ₹100 million. A Bid cannot be submitted for over 60% of the QIB Portion. In case of a Mutual Fund, separate bids by individual schemes of a Mutual Fund will be aggregated to determine the minimum application size of ₹100 million.
- (c) One-third of the Anchor Investor Portion will be reserved for allocation to domestic Mutual Funds.
- (d) Bidding for Anchor Investors will open one Working Day before the Bid/ Offer Opening Date, and will be completed on the same day.
- (e) Our Company may finalise allocation to the Anchor Investors and the basis of such allocation will be on a discretionary basis by the Company, Blue Chandra and GSA, in consultation with the BRLMs, provided that the minimum number of Allottees in the Anchor Investor Portion will not be less than:
 - (a) maximum of two Anchor Investors, where allocation under the Anchor Investor Portion is up to ₹100 million;
 - (b) minimum of two and maximum of 15 Anchor Investors, where the allocation under the Anchor Investor Portion is more than ₹100 million but up to ₹2,500 million, subject to a minimum Allotment of ₹50 million per Anchor Investor; and
 - (c) in case of allocation above ₹2,500 million under the Anchor Investor Portion, a minimum of five such investors and a maximum of 15 Anchor Investors for allocation up to ₹2,500 million, and an additional 10 Anchor Investors for every additional ₹2,500 million, subject to minimum Allotment of ₹50 million per Anchor Investor.
- (f) Allocation to Anchor Investors will be completed on the Anchor Investor Bid/ Offer Period. The number of Equity Shares allocated to Anchor Investors and the price at which the allocation is made, will be made available in the public domain by the BRLMs before the Bid/Offer Opening Date, through intimation to the Stock Exchanges.
- (g) Anchor Investors cannot withdraw or lower the size of their Bids at any stage after submission of the Bid.
- (h) If the Offer Price is greater than the Anchor Investor Allocation Price, the additional amount being the difference between the Offer Price and the Anchor Investor Offer Price will be payable by the Anchor Investors on the Anchor Investor pay-in date specified in the CAN. If the Offer Price is lower than the Anchor Investor Offer Price, Allotment to successful Anchor Investors will be at the higher price.
- (i) 50% Equity Shares Allotted to Anchor Investors in the Anchor Investor Portion shall be locked-in for a period of 90 days from the date of Allotment and the remaining 50% shall be locked-in for a period of 30 days from the date of Allotment.
- (j) Neither the BRLMs nor any associate of the BRLMs (except Mutual Funds sponsored by entities which are associates of the BRLMs or insurance companies promoted by entities which are associate of BRLMs or AIFs sponsored by the entities which are associate of the BRLMs or FPIs, other than individuals, corporate bodies and family offices sponsored by the entities which are associate of the and BRLMs) shall apply in the Offer under the Anchor Investor Portion. Further, an Anchor Investor shall be deemed

to be an "associate of the BRLM" if: (i) either of them controls, directly or indirectly through its subsidiary or holding company, not less than 15% of the voting rights in the other; or (ii) either of them, directly or indirectly, by itself or in combination with other persons, exercises control over the other; or (iii) there is a common director, excluding nominee director, amongst the Anchor Investors and the BRLMs.

(k) Bids made by QIBs under both the Anchor Investor Portion and the QIB Portion will not be considered multiple Bids.

Bids by provident funds/pension funds

In case of Bids made by provident funds/pension funds, subject to applicable laws, with minimum corpus of ₹ 250 million, a certified copy of certificate from a chartered accountant certifying the corpus of the provident fund/ pension fund must be attached to the Bid cum Application Form. Failing this, our Company reserves the right to reject any Bid, without assigning any reason therefor.

The above information is given for the benefit of the Bidders. Our Company, each of the Selling Shareholders and the BRLMs are not liable for any amendments or modification or changes in applicable laws or regulations, which may occur after the date of this Red Herring Prospectus. Bidders are advised to make their independent investigations and ensure that any single Bid from them does not exceed the applicable investment limits or maximum number of the Equity Shares that can be held by them under applicable laws or regulation and as specified in this Red Herring Prospectus.

In accordance with RBI regulations, OCBs cannot participate in the Offer.

Pre- Offer Advertisement

Subject to Section 30 of the Companies Act 2013, our Company will, after filing the Red Herring Prospectus with the RoC, publish a pre-Offer advertisement, in the form prescribed by the SEBI ICDR Regulations, in all editions of Financial Express (a widely circulated English national daily newspaper) and all editions of Jansatta (a widely circulated Hindi national daily newspaper, Hindi also being the regional language in New Delhi where our Registered Office is located). Our Company shall, in the pre-Offer advertisement state the Bid/ Offer Opening Date, the Bid/ Offer Closing Date and the QIB Bid/ Offer Closing Date. This advertisement, subject to the provisions of Section 30 of the Companies Act 2013, shall be in the format prescribed in Part A of Schedule X of the SEBI ICDR Regulations.

Signing of Underwriting Agreement and filing of Prospectus with the RoC

Our Company and the Selling Shareholders intend to enter into an Underwriting Agreement with the Underwriters on or immediately after the determination of the Offer Price. After signing the Underwriting Agreement, the Company will file the Prospectus with the RoC. The Prospectus would have details of the Offer Price, Anchor Investor Offer Price, Offer size and underwriting arrangements and would be complete in all material respects.

Impersonation

Attention of the Bidders is specifically drawn to the provisions of sub-section (1) of Section 38 of the Companies Act 2013, which is reproduced below:

"Any person who -

- (a) makes or abets making of an application in a fictitious name to a company for acquiring, or subscribing for, its securities, or
- (b) makes or abets making of multiple applications to a company in different names or in different combinations of his name or surname for acquiring or subscribing for its securities; or
- (c) otherwise induces directly or indirectly a company to allot, or register any transfer of, securities to him, or to any other person in a fictitious name,

shall be liable for action under section 447."

The liability prescribed under Section 447 of the Companies Act, 2013, for fraud involving an amount of at least \mathbf{x}_1 million or 1% of the turnover of the Company, whichever is lower, includes imprisonment for a term which shall not be less than six months, and which may extend up to 10 years, and fine of an amount not less than the amount involved in the fraud, and which may extend up to three times such amount (provided that where the fraud involves public interest, the term of imprisonment shall not be less than three years.) Further, where the fraud involves an amount less than \mathbf{x}_1 million or 1% of the turnover of the company, whichever is lower, and does not involve public interest, any person guilty of such fraud shall be punishable with imprisonment for a term which may extend to \mathbf{x}_2 million or with both.

General Instructions

Please note that QIBs and Non-Institutional Investors are not permitted to withdraw their Bid(s) or lower the size of their Bid(s) (in terms of quantity of Equity Shares or the Bid Amount) at any stage. Retail Individual Investors can revise their Bid(s) during the Bid/ Offer Period and withdraw their Bid(s) until Bid/ Offer Closing Date. Anchor Investors are not allowed to withdraw or lower the size of their Bids after the Anchor Investor Bidding Date.

Do's:

- 1. Check if you are eligible to apply as per the terms of this Red Herring Prospectus and under applicable law, rules, regulations, guidelines and approvals;
- 2. Ensure that you have Bid within the Price Band;
- 3. Ensure that you have mentioned the correct ASBA Account number (other than the Anchor Investors) and PAN in the Bid cum Application Form and if you are a UPI Bidder ensure that you have mentioned the correct UPI ID (with maximum length of 45 characters including the handle), in the Bid cum Application Form
- 4. The ASBA Bidders shall use only their own bank account or only their own bank account linked UPI ID for the purposes of making Application in the Offer, which is UPI 2.0 certified by NPCI, before submitting the ASBA Form to any of the Designated Intermediaries;
- 5. UPI Bidders Bidding using the UPI Mechanism through the SCSBs and mobile applications shall ensure that the name of the bank appears in the list of SCSBs which are live on UPI, as displayed on the SEBI website. UPI Bidders shall ensure that the name of the app and the UPI handle which is used for making the application appears on the list displayed on the SEBI website. An application made using incorrect UPI handle or using a bank account of an SCSB or bank which is not mentioned on the SEBI website is liable to be rejected;
- 6. Read all the instructions carefully and complete the Bid cum Application Form in the prescribed form;
- 7. Ensure that the details about the PAN, DP ID, Client ID and UPI ID (where applicable) are correct and the Bidders depository account is active, as Allotment of the Equity Shares will be in dematerialized form only and that the name of the Bidder, the DP ID, Client ID, UPI ID (for UPI Bidders) and the PAN entered into the online IPO system of the Stock Exchanges by the relevant Designated Intermediary, as applicable, matches with the name, DP ID, Client ID, UPI ID (for UPI Bidders) and PAN available in the Depository database;
- 8. Ensure that your Bid cum Application Form bearing the stamp of a Designated Intermediary is submitted to the Designated Intermediary at the Bidding Centre within the prescribed time. UPI Bidders may submit their ASBA Forms with Syndicate Members, Registered Brokers, RTAs or CDPs and should ensure that the Bid cum Application Form contains the stamp of such Designated Intermediary;
- 9. In case of joint Bids, ensure that first Bidder is the ASBA Account holder (or the UPI-linked bank account holder, as the case may be) and the signature of the first Bidder is included in the Bid cum Application Form;
- 10. If the first Bidder is not the ASBA Account holder (or the UPI-linked bank account holder, as the case may be), ensure that the Bid cum Application Form is signed by the ASBA Account holder (or the UPI-linked

bank account holder, as the case may be). Bidders (except UPI Bidders) should ensure that they have an account with an SCSB and have mentioned the correct bank account number of that SCSB in the Bid cum Application Form. UPI Bidders should ensure that they have mentioned the correct UPI-linked bank account number and their correct UPI ID in the Bid cum Application Form;

- 11. All Bidders (other than Anchor Investors) should submit their Bids through the ASBA process only;
- 12. Ensure that the name(s) given in the Bid cum Application Form is/are exactly the same as the name(s) in which the beneficiary account is held with the Depository Participant. In case of joint Bids, the Bid cum Application Form should contain only the name of the First Bidder whose name should also appear as the first holder of the beneficiary account held in joint names;
- 13. Ensure that you request for and receive a stamped acknowledgement in the form of a counterfoil or by specifying the application number for all your Bid options as proof of registration of the Bid cum Application Form from the concerned Designated Intermediary;
- 14. Ensure that you have funds equal to the Bid Amount in the ASBA Account maintained with the SCSB before submitting the Bid cum Application Form under the ASBA process to any of the Designated Intermediaries;
- 15. Submit revised Bids to the same Designated Intermediary, through whom the original Bid was placed and obtain a revised acknowledgment;
- 16. Except for Bids (i) on behalf of the Central or State Governments and the officials appointed by the courts, who, in terms of a SEBI circular dated June 30, 2008, may be exempt from specifying their PAN for transacting in the securities market, (ii) Bids by persons resident in the state of Sikkim, who, in terms of a SEBI circular dated July 20, 2006, may be exempted from specifying their PAN for transacting in the securities market, and (iii) any other category of Bidders, including without limitation, multilateral/ bilateral institutions, which may be exempted from specifying their PAN for transacting in the securities market, all Bidders should mention their PAN allotted under the IT Act. The exemption for the Central or the State Government and officials appointed by the courts and for investors residing in the State of Sikkim is subject to (a) the Demographic Details received from the respective depositories confirming the exemption granted to the beneficiary owner by a suitable description in the PAN field and the beneficiary account remaining in "active status"; and (b) in the case of residents of Sikkim, the address as per the Demographic Details evidencing the same. All other applications in which PAN is not mentioned will be rejected;
- 17. Ensure that the Demographic Details are updated, true and correct in all respects;
- 18. Ensure that thumb impressions and signatures other than in the languages specified in the Eighth Schedule to the Constitution of India are attested by a Magistrate or a Notary Public or a Special Executive Magistrate under official seal;
- 19. Ensure that the category and the investor status is indicated in the Bid cum Application Form to ensure proper upload of your Bid in the electronic Bidding system of the Stock Exchanges;
- 20. Ensure that in case of Bids under power of attorney or by limited companies, corporates, trust etc., relevant documents, including a copy of the power of attorney, are submitted;
- 21. Ensure that Bids submitted by any person outside India should be in compliance with applicable foreign and Indian laws;
- 22. Bidders (except UPI Bidders) should instruct their respective banks to release the funds blocked in the ASBA Account under the ASBA process. UPI Bidders should ensure that they approve the UPI Mandate Request generated by the Sponsor Bank(s) to authorise blocking of funds equivalent to application amount and subsequent debit of funds in case of Allotment, in a timely manner;
- 23. Note that in case the DP ID, Client ID and the PAN mentioned in their Bid cum Application Form and entered into the online IPO system of the Stock Exchanges by the relevant Designated Intermediary, as the

case may be, do not match with the DP ID, Client ID and PAN available in the Depository database, then such Bids are liable to be rejected;

- 24. Ensure that while Bidding through a Designated Intermediary, the Bid cum Application Form (other than for Anchor Investors and Retail Individual Investors) is submitted to a Designated Intermediary in a Bidding Centre and that the SCSB where the ASBA Account, as specified in the ASBA Form, is maintained has named at least one branch at that location for the Designated Intermediary to deposit ASBA Forms (a list of such branches is available on the website of SEBI at http://www.sebi.gov.in);
- 25. Ensure that you have correctly signed the authorization /undertaking box in the Bid cum Application Form, or have otherwise provided an authorization to the SCSB or the Sponsor Bank, as applicable, via the electronic mode, for blocking funds in the ASBA Account equivalent to the Bid Amount mentioned in the Bid cum Application Form at the time of submission of the Bid. In case of UPI Bidders, ensure that you authorise the UPI Mandate Request raised by the Sponsor Bank(s) for blocking of funds equivalent to Bid Amount and subsequent debit of funds in case of Allotment;
- 26. UPI Bidders shall ensure that details of the Bid are reviewed and verified by opening the attachment in the UPI Mandate Request and then proceed to authorise the UPI Mandate Request using his/her UPI PIN. Upon the authorization of the mandate using his/her UPI PIN, a UPI Bidder may be deemed to have verified the attachment containing the application details of the UPI Bidder in the UPI Mandate Request and have agreed to block the entire Bid Amount and authorized the Sponsor Bank(s) to issue a request to block the Bid Amount mentioned in the Bid Cum Application Form in his/her ASBA Account;
- 27. UPI Bidders should mention valid UPI ID of only the Bidder (in case of single account) and of the first Bidder (in case of joint account) in the Bid cum Application Form;
- 28. UPI Bidders who have revised their Bids subsequent to making the initial Bid, should also approve the revised UPI Mandate Request generated by the Sponsor Bank(s) to authorise blocking of funds equivalent to the revised Bid Amount in his/her account and subsequent debit of funds in case of allotment in a timely manner;
- 29. Bids by Eligible NRIs, HUFs and any individuals, corporate bodies and family offices which are recategorised as Category II FPIs and registered with SEBI for a Bid Amount of less than ₹ 200,000 would be considered under the Retail Portion for the purposes of allocation and Bids for a Bid Amount exceeding ₹ 200,000 would be considered under the Non-Institutional Portion for allocation in the Offer; and
- 30. Ensure that Anchor Investors submit their Bid cum Application Forms only to the BRLMs.
- 31. Ensure that PAN is linked with Aadhaar and you are in compliance with Central Board of Direct Taxes notification dated February 13, 2020 and press release dated June 25, 2021.

Don'ts:

- 1. Do not Bid for lower than the minimum Bid size;
- 2. Do not Bid/revise Bid Amount to less than the Floor Price or higher than the Cap Price;
- 3. Do not Bid on another Bid cum Application Form after you have submitted a Bid to a Designated Intermediary;
- 4. Do not pay the Bid Amount in cash, by money order, cheques or demand drafts or by postal order or by stock invest;
- 5. Do not send Bid cum Application Forms by post; instead submit the same to the Designated Intermediary only;
- 6. Anchor Investors should not Bid through the ASBA process;
- 7. Do not submit the Bid cum Application Forms to any non-SCSB bank or to our Company or at a location other than the Bidding Centers;

- 8. Do not Bid on a physical Bid cum Application Form that does not have the stamp of the relevant Designated Intermediary;
- 9. Do not Bid at Cut-off Price (for Bids by QIBs and Non-Institutional Investors);
- 10. Do not fill up the Bid cum Application Form such that the Equity Shares Bid for exceeds the Offer / Offer size and/ or investment limit or maximum number of the Equity Shares that can be held under the applicable laws or regulations or maximum amount permissible under the applicable regulations or under the terms of the Red Herring Prospectus;
- 11. Do not submit your Bid after 3.00 pm on the Bid/ Offer Closing Date;
- 12. If you are a QIB, do not submit your Bid after 3.00 p.m. on the QIB Bid/ Offer Closing Date;
- 13. Do not Bid for a Bid Amount exceeding ₹ 200,000 (for Bids by Retail Individual Bidders);
- 14. Do not submit the General Index Register (GIR) number instead of the PAN;
- 15. Do not submit incorrect details of the DP ID, Client ID, PAN and UPI ID (where applicable) or provide details for a beneficiary account which is suspended or for which details cannot be verified by the Registrar to the Offer;
- 16. Do not submit the Bid without ensuring that funds equivalent to the entire Bid Amount are available for blocking in the relevant ASBA Account or in the case of UPI Bidders, in the UPI-linked bank account where funds for making the Bid are available;
- 17. Do not withdraw your Bid or lower the size of your Bid (in terms of quantity of the Equity Shares or the Bid Amount) at any stage, if you are a QIB or a Non-Institutional Investor;
- 18. Do not submit Bids on plain paper or on incomplete or illegible Bid cum Application Forms or on Bid cum Application Forms in a colour prescribed for another category of Bidder;
- 19. Do not link the UPI ID with a bank account maintained with a bank that is not UPI 2.0 certified by the NPCI in case of Bids submitted by UPI Bidders;
- 20. Do not submit a Bid in case you are not eligible to acquire Equity Shares under applicable law or your relevant constitutional documents or otherwise;
- 21. Do not Bid if you are not competent to contract under the Indian Contract Act, 1872 (other than minors having valid depository accounts as per Demographic Details provided by the depository);
- 22. Do not submit more than one Bid cum Application Form per ASBA Account;
- 23. Do not submit a Bid using UPI ID, if you are not a UPI Bidder;
- 24. Do not submit a Bid cum Application Form with third party UPI ID or using a third party bank account (in case of Bids submitted by UPI Bidders); and
- 25. Do not submit ASBA Bids to a Designated Intermediary at a Bidding Centre unless the SCSB where the ASBA Account is maintained, as specified in the Bid cum Application Form, has named at least one branch in the relevant Bidding Centre, for the Designated Intermediary to deposit ASBA Forms (a list of such branches is available on the website of SEBI at http://www.sebi.gov.in).

The Bid cum Application Form is liable to be rejected if the above instructions, as applicable, are not complied with.

For helpline details of the BRLMs pursuant to the SEBI/HO.CFD.DIL2/CIR/P/2021/2480/1/M dated March 16, 2021, see "*General Information – Book Running Lead Managers*" on page 93.

Further, in case of any pre- Offer or post Offer related issues regarding share certificates/demat credit/refund orders/unblocking etc., investors shall reach out the Company Secretary and Compliance Officer. For details of the Company Secretary and Compliance Officer, see "*General Information*" on page 92.

Names of entities responsible for finalising the basis of allotment in a fair and proper manner

The authorised employees of the Stock Exchanges, along with the BRLMs and the Registrar, shall ensure that the basis of allotment is finalised in a fair and proper manner in accordance with the procedure specified in SEBI ICDR Regulations.

Method of allotment as may be prescribed by SEBI from time to time

Our Company will not make any allotment in excess of the Equity Shares offered through the Offer through the offer document except in case of oversubscription for the purpose of rounding off to make allotment, in consultation with the Designated Stock Exchange. Further, upon oversubscription, an allotment of not more than 1% of the net Offer to public may be made for the purpose of making allotment in minimum lots.

The allotment of Equity Shares to Bidders other than to the Retail Individual Investors, Non-institutional Investors and Anchor Investors shall be on a proportionate basis within the respective investor categories and the number of securities allotted shall be rounded off to the nearest integer, subject to minimum allotment being equal to the minimum application size as determined and disclosed. Not less than 15% of the Offer shall be available for allocation to Non-Institutional Bidders. The Equity Shares available for allocation to Non-Institutional Bidders. The Equity Shares available for allocation to Non-Institutional Bidders shall be reserved for applicants with an application size of more than ₹ 200,000 and up to ₹ 10,000,000, and (ii) two-third of the portion available to Non-Institutional Bidders shall be reserved for applicants with an application size of more than ₹ 10,000,000, provided that the unsubscribed portion in either of the aforementioned sub-categories may be allocated to applicants in the other sub-category of Non-Institutional Bidders. The allotment to each Non-Institutional Bidder shall not be less than the minimum application size, subject to the availability of Equity Shares in the Non-Institutional Portion, and the remaining Equity Shares. The allotment of Equity Shares in Retail Individual Investor shall not be less than the minimum Bid lot, subject to the availability of shares in Retail Individual Investor portion, and the remaining available shares, if any, shall be allotted on a proportionate basis.

Payment into Escrow Account(s) for Anchor Investors

Our Company, Blue Chandra and GSA, in consultation with the BRLMs in their absolute discretion, will decide the list of Anchor Investors to whom the CAN will be sent, pursuant to which the details of the Equity Shares allocated to them in their respective names will be notified to such Anchor Investors. Anchor Investors are not permitted to Bid in the Offer through the ASBA process. Instead, Anchor Investors should transfer the Bid Amount (through direct credit, RTGS or NEFT). The payment instruments for payment into the Escrow Accounts should be drawn in favour of:

- (i) In case of resident Anchor Investors: "SAMHI Hotels IPO- Resident Anchor Investor Escrow Account"
- (ii) In case of non-resident Anchor Investors: "SAMHI Hotels IPO- Non-Resident Anchor Investor Escrow Account"

Anchor Investors should note that the escrow mechanism is not prescribed by SEBI and has been established as an arrangement between our Company, the Selling Shareholders, the Syndicate, the Bankers to the Offer and the Registrar to the Offer to facilitate collections from Anchor Investors.

Depository Arrangements

The Allotment of the Equity Shares in the Offer shall be only in a dematerialised form, (i.e., not in the form of physical certificates but be fungible and be represented by the statement issued through the electronic mode). In this context, tripartite agreements had been signed among the Company, the respective Depositories and the Registrar to the Offer:

• Agreement dated June 18, 2019 among NSDL, the Company and the Registrar to the Offer.

• Agreement dated June 14, 2019 among CDSL, the Company and Registrar to the Offer.

Undertakings by our Company

Our Company undertakes the following:

- (i) That the complaints received in respect of the Offer shall be attended to by our Company expeditiously and satisfactorily;
- (ii) If Allotment is not made within the prescribed time under applicable law, application monies will be refunded/unblocked in the ASBA Accounts within 15 days from the Bid/ Offer Closing Date or such other time as may be specified by SEBI, failing which our Company shall pay interest prescribed under the Companies Act, 2013 and the SEBI ICDR Regulations for the delayed period;
- (iii) That all steps will be taken for completion of the necessary formalities for listing and commencement of trading at all the Stock Exchanges where the Equity Shares are proposed to be listed within such timeline as may be prescribed by SEBI;
- (iv) That funds required for making refunds to unsuccessful applicants as per the mode(s) disclosed shall be made available to the Registrar to the Offer by the Company;
- (v) Where refunds (to the extent applicable) are made through electronic transfer of funds, a suitable communication shall be sent to the applicant within 15 days from the Bid/ Offer Closing Date, or such time period as specified by SEBI, giving details of the bank where refunds shall be credited along with amount and expected date of electronic credit of refund;
- (vi) That, except for any allotment of Equity Shares to employees of our Company pursuant to exercise of stock options granted under the ESOP Scheme; , no further issue of Equity Shares shall be made until the Equity Shares offered through the Red Herring Prospectus are listed or until the Bid monies are refunded/ unblocked in the ASBA Accounts on account of non-listing, under-subscription etc.;
- (vii) That if our Company or the Selling Shareholders do not proceed with the Offer after the Bid/ Offer Closing Date but prior to Allotment, the reason thereof shall be given as a public notice by our Company within two days of the Bid/ Offer Closing Date. The public notice shall be issued in the same newspapers where the pre- Offer advertisements were published. The Stock Exchanges on which the Equity Shares are proposed to be listed shall also be informed promptly;
- (viii) In the event that the Offer is withdrawn, our Company shall be required to file a fresh draft offer document with the SEBI, in the event our Company and/or the Selling Shareholders subsequently decides to proceed with the Offer;
- (ix) That the allotment of securities/refund confirmation to Eligible NRIs shall be dispatched within specified time;
- (x) That adequate arrangements shall be made to collect all Bid cum Application Forms; and
- (xi) That our Company shall not have recourse to the Net Proceeds until the final approval for listing and trading of the Equity Shares from all the Stock Exchanges where listing is sought has been received.

Undertakings by the Selling Shareholders

Each of the Selling Shareholders undertakes, severally and not jointly, in respect of itself as a Selling Shareholder and its respective portion of the Offered Shares that:

- (i) the Equity Shares offered for sale by it in the Offer are eligible for being offered in the Offer for Sale in terms of Regulation 8 of the SEBI ICDR Regulations;
- (ii) it is the legal and beneficial holder and holds clear and marketable title to its Offered Shares. Its respective portion of the Offered Shares are free and clear of any encumbrance;

- (iii) the Offered Shares are within the thresholds prescribed under Regulation 8A of the SEBI ICDR Regulations, to the extent applicable to it;
- (iv) it is not debarred or prohibited from accessing the capital markets or debarred from buying, selling or dealing in securities under any order or direction passed by the SEBI or any securities market regulator in any other jurisdiction or any governmental or regulatory authority or court;
- (v) it shall transfer its Offered Shares to an escrow demat account in accordance with the Share Escrow Agreement; and
- (vi) it shall not have recourse to its portion of the proceeds of the Offer for Sale until final listing and trading approvals are received from the Stock Exchanges in accordance with applicable law.

The decisions with respect to the Price Band, revision of the Price Band, the minimum Bid lot and Offer Price will be taken by our Company, Blue Chandra and GSA, in consultation with the BRLMs.

Only the statements and undertakings in relation to each of the Selling Shareholders and its respective portion of the Offered Shares which are confirmed or undertaken by it in this Red Herring Prospectus, shall be deemed to be "statements and undertakings made or confirmed" by such Selling Shareholder in this Red Herring Prospectus. No other statement in this Red Herring Prospectus will be deemed to be "made or confirmed" by a Selling Shareholder, even if such statement relates to such Selling Shareholder.

Utilisation of Offer Proceeds

Our Board certifies that:

- (i) all monies received out of the Offer shall be credited/transferred to a separate bank account other than the bank account referred to in sub-Section (3) of Section 40 of the Companies Act 2013;
- (ii) details of all monies utilised out of the Fresh Issue shall be disclosed, and continue to be disclosed till the time any part of the Offer proceeds remains unutilised, under an appropriate head in the balance sheet of our Company indicating the purpose for which such monies have been utilised; and
- (iii) details of all unutilised monies out of the Offer, if any shall be disclosed under an appropriate separate head in the balance sheet indicating the form in which such unutilised monies have been invested.

RESTRICTIONS ON FOREIGN OWNERSHIP OF INDIAN SECURITIES

Foreign investment in Indian securities is regulated through the Industrial Policy, 1991 of the Government of India and FEMA. While the Industrial Policy, 1991 prescribes the limits and the conditions subject to which foreign investment can be made in different sectors of the Indian economy, FEMA regulates the precise manner in which such investment may be made. Under the Industrial Policy, 1991 unless specifically restricted, foreign investment is freely permitted in all sectors of the Indian economy up to any extent and without any prior approvals, but the foreign investor is required to follow certain prescribed procedures for making such investment. The responsibility of granting approval for foreign investment under the FDI Policy and FEMA has been entrusted to the RBI and concerned ministries / departments.

The Government of India has from time to time made policy pronouncements on FDI through press notes and press releases. The Department for Promotion of Industry and Internal Trade, Ministry of Commerce and Industry, Government of India ("**DPIIT**") issued the Consolidated Foreign Direct Investment Policy dated October 15, 2020 with effect from October 15, 2020 (the "**FDI Policy**"), which consolidates and supersedes all previous press notes, press releases and clarifications on FDI issued by the DPIIT that were in force and effect prior to October 15, 2020. The FDI Policy will be valid until the DPIIT issues an updated circular. Up to 100% foreign investment under the automatic route is currently permitted for our Company.

The transfer of shares between an Indian resident and a non-resident does not require the prior approval of the RBI, provided that: (i) the activities of the investee company are under the automatic route under the FDI Policy and transfer does not attract the provisions of the Takeover Regulations; (ii) the non-resident shareholding is within the sectoral limits under the FDI policy; and (iii) the pricing is in accordance with the guidelines prescribed by the SEBI/RBI.

As per the FDI policy, FDI in companies engaged in hotels/ hospitality sector as well as those engaged in construction development of hotel projects, is permitted up to 100% of the paid up share capital of such company under the automatic route, subject to compliance with certain prescribed conditions.

Further, in accordance with Press Note No. 3 (2020 Series), dated April 17, 2020 issued by the DPIIT and the Foreign Exchange Management (Non-debt Instruments) Amendment Rules, 2020 which came into effect from April 22, 2020, any investment, subscription, purchase or sale of equity instruments by entities of a country which shares land border with India or where the beneficial owner of an investment into India is situated in or is a citizen of any such country ("Restricted Investors"), will require prior approval of the Government, as prescribed in the FDI Policy and the FEMA Rules. Further, in the event of transfer of ownership of any existing or future FDI in an entity in India, directly or indirectly, resulting in the beneficial ownership falling within the aforesaid restriction/ purview, such subsequent change in the beneficial ownership will also require approval of the Government. Furthermore, on April 22, 2020, the Ministry of Finance, Government of India has also made a similar amendment to the FEMA Rules. Pursuant to the Foreign Exchange Management (Non-debt Instruments) (Fourth Amendment) Rules, 2020, a multilateral bank or fund, of which India is a member, shall not be treated as an entity of a particular country nor shall any country be treated as the beneficial owner of the investments of such bank of fund in India. Each Bidder should seek independent legal advice about its ability to participate in the Offer. In the event such prior approval of the Government of India is required, and such approval has been obtained, the Bidder shall intimate our Company and the Registrar to the Offer in writing about such approval along with a copy thereof within the Bid/ Offer Period.

For details of the aggregate limit for investments by NRIs and FPIs in our Company, see "*Offer Procedure – Bids by Eligible NRIs*" and "*Offer Procedure – Bids by FPIs*" on pages 524 and 524, respectively.

As per the existing policy of the Government of India, OCBs cannot participate in this Offer.

The Equity Shares offered in the Offer have not been and will not be registered under the U.S. Securities Act or any other applicable law of the United States and, unless so registered, may not be offered or sold within the United States, except pursuant to an exemption from, or in a transaction not subject to, the registration requirements of the U.S. Securities Act and applicable state securities laws. Accordingly, the Equity Shares are being offered and sold only outside the United States in offshore transactions in compliance with Regulation S under the U.S. Securities Act and the applicable laws of the jurisdiction where those offers and sales occur.

The Equity Shares have not been and will not be registered, listed or otherwise qualified in any other jurisdiction outside India and may not be offered or sold, and Bids may not be made by persons in any such jurisdiction, except in compliance with the applicable laws of such jurisdiction.

For further details, see "Offer Procedure" beginning on page 519.

The above information is given for the benefit of the Bidders. Our Company, the Selling Shareholders and the BRLMs are not liable for any amendments or modification or changes in applicable laws or regulations, which may occur after the date of this Red Herring Prospectus. Bidders are advised to make their independent investigations and ensure that the number of Equity Shares Bid for do not exceed the applicable limits under laws or regulations.

SECTION VIII – MAIN PROVISIONS OF THE ARTICLES OF ASSOCIATION

Capitalised terms used in this section have the meaning that has been given to such terms in the Articles of Association of our Company. Pursuant to Schedule I of the Companies Act and the SEBI ICDR Regulations, the main provisions of the Articles of Association of our Company are detailed below. The Articles of Association of our Company do not comprise any material information that has not been included in this Red Herring Prospectus.

The Articles of Association of the Company comprise two parts, Part A and Part B. With effect from the date of filing the updated draft red herring prospectus of the Company with the SEBI, Part B shall automatically stand deleted, not have any force and be deemed to be removed from the Articles of Association and the provisions of the Part A shall automatically come in effect and be in force, without any further corporate or other action by the Company or its shareholders.

PART A OF THE ARTICLES OF ASSOCIATION

Applicability of Table F

Article I provides that the regulations contained in Table 'F' of Schedule I of Companies Act 2013 shall apply to the Company only so far as they are not inconsistent with any of the provisions contained in these Articles or modification thereof or are not expressly or by implication excluded from these Articles.

Share Capital and Variation of Rights

Article 3 provides that "The authorized Share Capital of the Company shall be as per Clause V of the Memorandum of Association with the power to increase or reduce such capital from time to time in accordance with the Articles and the legislative provisions for the time being in force in this regard and with the power also to divide the shares in the Share Capital for the time being into Equity Share Capital and Preference Share Capital, and to attach thereto respectively any preferential, qualified or special rights, privileges or conditions, in accordance with the provisions of the Act and these Articles."

Article 4 provides that "Subject to the provisions of the Act and these Articles, the Shares for the time being shall be under the control of the Board, which may issue, allot or otherwise dispose of the Shares or any of them to such persons, in such proportion, on such terms and conditions, either at a premium or at par or at a discount (subject to compliance with the provisions of the Act), at such time as it may from time to time deem fit, and with the sanction of the Company in a General Meeting, to give to any person or persons the option or right to call for any Shares, either at par or premium during such time and for such consideration as the Board deems fit, and may issue and allot Shares on payment in full or part of any property sold and transferred or for any services rendered to the Company in the conduct of its business. Any Shares so allotted may be issued as fully paid-up Shares and if so issued, shall be deemed to be fully paid-up Shares. Notwithstanding the foregoing, the option or right to call for Shares shall not be given to any person or persons without the sanction of the Company in a General Meeting."

Article 5 provides that "Subject to these Articles and the provisions of the Act, the Company may, from time to time, by ordinary resolution, increase the Share Capital by such sum, to be divided into Shares of such amount, as may be specified in the resolution."

Article 6 provides that "Subject to the provisions of the Act, the Company may from time to time by ordinary resolution, undertake any of the following:

- (i) consolidate and divide all or any of its Share Capital into Shares of larger amount than its existing Shares;
- (ii) convert all or any of its fully paid-up Shares into stock, and reconvert that stock into fully paid-up Shares of any denomination;
- (iii) sub-divide its Shares, or any of them, into Shares of smaller amount, such that the proportion between the amount paid and the amount, if any, unpaid on each reduced Share shall be the same as it was in case of the Share from which the reduced Share is derived; or
- (iv) cancel any Shares which, at the date of the passing of the resolution in that behalf, have not been taken or agreed to be taken by any Person, and diminish the amount of its Share Capital by the amount of

Shares so cancelled. A cancellation of Shares pursuant to this Article shall not be deemed to be a reduction of the Share Capital within the meaning of the Act."

Article 7 provides that "Subject to the provisions of these Articles, the Act, other applicable Law and subject to such other approvals, permissions or sanctions as may be necessary, the Company may issue any Shares with or without differential rights upon such terms and conditions and with such rights and privileges (including with regard to voting rights and dividend) as may be permitted by the Act or the applicable Law or guidelines issued by the statutory authorities and/or listing requirements and that the provisions of these Articles."

Article 8 provides that "Subject to the provisions of the Act, any preference Shares may be issued on the terms that they are, or at the option of the Company are, liable to be redeemed on such terms and in such manner as the Company before the issue of the Shares may, by special resolution determine.."

Article 9 provides that "The period of redemption of such preference Shares shall not exceed the maximum period for redemption provided under the Act.."

Article 10 provides that "Where at any time, it is proposed to increase its subscribed capital by the issue/allotment of further Shares either out of the unissued capital or increased Share Capital then, such further Shares may be offered to:

(i) Persons who, at the date of offer, are holders of equity Shares of the Company, in proportion, as nearly as circumstances admit, to the capital paid up on those Shares by sending a letter of offer subject to the following conditions: (a) the offer shall be made by notice specifying the number of Shares offered and limiting a time not being less than 15 (fifteen) days or such lesser number of days as may be prescribed under applicable Law and not exceeding 30 (thirty) days from the date of the offer within which the offer, if not accepted, will be deemed to have been declined; (b) the offer aforesaid shall be deemed to include a right exercisable by the Person concerned to renounce the Shares offered to him or any of them in favour of any other Person and the notice referred to in (i) shall contain a statement of this right, provided that the Board may decline, without assigning any reason therefore, to allot any Shares to any Person in whose favor any Member may renounce the Shares offered to him; and (c) after expiry of the time specified in the notice aforesaid, or on receipt of earlier intimation from the Person to whom such notice is given that he declines to accept the Shares offered, the Board may dispose of them in such manner which is not disadvantageous to the Members and the Company;

Nothing in sub-Article (i) (b) above shall be deemed to extend the time within which the offer should be accepted; or to authorize any Person to exercise the right of renunciation for a second time on the ground that the Person in whose favour the renunciation was first made has declined to take the Shares comprised in the renunciation.

- (ii) employees under a scheme of employees' stock option, subject to special resolution passed by the Company and subject to such conditions as may be prescribed under the Act and other applicable Laws; or
- (iii) any Persons, if authorized by a special resolution, whether or not those Persons include the Persons referred to in (i) or (ii) above, either for cash or for a consideration other than cash, subject to compliance with applicable Law."

Article 11 provides that "Nothing in Article 10 above shall apply to the increase of the subscribed capital of the Company caused by the exercise of an option as a term attached to the debentures issued or loan raised by the Company to convert such debentures or loans into Shares in the Company or to subscribe for Shares in the Company; provided that the terms of issue of such debentures or loan containing such an option have been approved before the issue of such debentures or the raising of loan by a special resolution adopted by the Company in a General Meeting."

Article 12 provides that "Save as otherwise provided in the Articles, the Company shall be entitled to treat the registered holder of any Share as the absolute owner thereof and accordingly shall not, except as ordered by a Court of competent jurisdiction, or as by Law required, be bound to recognize any equitable or other claim to or interest in such Shares on the part of any other Person."

Article 13 provides that "Any debentures, debenture-stock or other securities may be issued at a discount, premium or otherwise, if permissible under the Act, and may be issued on the condition that they shall be convertible into Shares of any denomination and with any privileges and conditions as to redemption, surrender, drawings, allotment of Shares, attending (but not voting) at General Meetings, appointment of Directors and otherwise. Debentures with the rights to conversion into or allotment of Shares shall not be issued except with the sanction of the Company in General Meeting by a special resolution and subject to the provisions of the Act."

Article 14 provides that "If at any time the Share Capital is divided into different classes of Shares, the rights attached to any class (unless otherwise provided by the terms of issue of the Shares of that class) may, subject to the provisions of the Act, and whether or not the Company is being wound up, be varied accordingly. To every such separate general meeting of the holders of the Shares of that class, the provisions of these Articles relating to General Meetings shall *mutatis mutandis* apply."

Article 15 provides that "The rights conferred upon the holders of the Shares of any class issued with preferred or other rights shall not, unless otherwise expressly provided by the terms of issue of the Shares of that class, be deemed to be varied by the creation or issue of further Shares ranking *pari passu* therewith."

Article 16 provides that "Subject to the provisions of the Act, the Company may issue bonus Shares to its Members out of (i) its free reserves; (ii) the securities premium account; or (iii) the capital redemption reserve account, in any manner as the Board may deem fit."

Article 17 provides that "Subject to the provisions of Sections 68 to 70 and other applicable provisions of the Act, the Company shall have the power to buy- back its own Shares or other securities, as it may consider necessary."

Article 18 provides that "Subject to the provisions of the Act, the Company shall have the power to make compromise or make arrangements with creditors and Members, consolidate, demerge, amalgamate or merge with other company or companies in accordance with the provisions of the Act and any other applicable Laws."

Article 19 provides that "Subject to the provisions of the Act, the Company may, from time to time, by special resolution reduce in any manner and with, and subject to, any incident authorised and consent required under applicable Law:

- (i) the Share Capital;
- (ii) any capital redemption reserve account; or
- (iii) any securities premium account."

Capitalisation of Profits

Article 20 provides that "The Company in General Meeting may, upon the recommendation of the Board, resolve:

- (i) that it is desirable to capitalize any part of the amount for the time being standing to the credit of any of the Company's reserve accounts, or to the credit of the profit and loss account or otherwise available for distribution; and
- (ii) that such sum be accordingly set free for distribution in the manner specified in Article 21 below amongst the members who would have been entitled thereto, if distributed by way of dividend and in the same proportions."

Article 21 provides that "The sum aforesaid shall not be paid in cash, but shall be applied, subject to the provision contained in Article 22 below, either in or towards:

- (i) paying of any amounts for the time being unpaid on any Shares held by such Members respectively; or
- (ii) paying up in full, un-issued Shares of the company to be allotted and distributed, credited as fully paid, to and amongst such Members in the proportions aforesaid; or
- (iii) partly in the way specified in Article 21 (i) and partly in that specified in Article 21 (ii);

- (iv) A securities premium account and a capital redemption reserve account may, for the purposes of this Article, only be applied in the paying up of un-issued Shares to be issued to Members of the Company as fully paid bonus Shares.
- (v) The Board shall give effect to the resolution passed by the Company in pursuance of this Article."

Article 22 provides that "Whenever such a resolution as aforesaid shall have been passed, the Board shall:

- (i) make all appropriations and applications of the undivided profits resolved to be capitalised thereby, and all allotments and issues of fully paid Shares, if any; and
- (ii) generally do all acts and things required to give effect thereto."

Commission

Article 25 provides that "The Company may exercise the powers of paying commissions conferred by sub-Section (6) of Section 40 or the Act (as amended from time to time), provided that the rate per cent or amount of the commission paid or agreed to be paid shall be disclosed in the manner required by that section and rules made thereunder."

Article 26 provides that "The rate or amount of the commission shall not exceed the rate or amount prescribed under the applicable rules."

Article 27 provides that "The commission may be satisfied by the payment of cash or the allotment of fully or partly paid Shares or partly in the one way and partly in the other."

Lien

Article 28 provides that "The Company shall have a first and paramount lien upon all the Shares/ debentures (other than fully paid up Shares/debentures) registered in the name of each Member (whether solely or jointly with others) to the extent of monies called or payable in respect thereof, and upon the proceeds of sale thereof for all moneys (whether presently payable or not) called or payable at a fixed time in respect of such Shares/debentures and no equitable interest in any Share shall be created except upon the footing and condition that this Article will have full effect. Such lien shall extend to all dividends and bonuses from time to time declared in respect of such Shares/debentures. Fully paid up Shares shall be free from all liens. Unless otherwise agreed, the registration of a transfer of Shares/debentures shall operate as a waiver of the Company's lien if any, on such Shares/debentures. The Board may at any time declare any Shares/debentures wholly or in part to be exempt from the provisions of this Article."

Article 29 provides that "Subject to the provisions of the Act, the Company may sell, in such manner as the Board thinks fit, any Shares on which the Company has a lien."

Article 30 provides that "A Member shall not exercise any voting rights in respect of the Shares in regard to which the Company has exercised the right of lien."

Calls on Shares

Article 31 provides that "Subject to the provisions of the Act, the Board may, from time to time, make calls upon the Members in respect of any money unpaid on their Shares (whether on account of the nominal value of the Shares or by way of premium) and not by the conditions of allotment thereof made payable at fixed times."

Article 32 provides that "Each Member shall, subject to receiving at least 14 (fourteen) days' notice specifying the time or times and place of payment, pay to the Company, at the time or times and place so specified, the amount called on his Shares."

Article 33 provides that "A call may be revoked or postponed at the discretion of the Board."

Article 34 provides that "A call shall be deemed to have been made at the time when the resolution of the Board authorising the call was passed and may be required to be paid by instalments."

Article 35 provides that "The joint-holders of a Share shall be jointly and severally liable to pay all calls in respect thereof."

Article 36 provides that "If a sum called in respect of a Share is not paid before or on the day appointed for payment thereof, the Person from whom the sum is due shall pay interest thereof from the day appointed for payment thereof to the time of actual payment at 10 % (ten per cent) per annum or at such lower rate, if any, as the Board may determine. The Board shall be at liberty to waive payment of any such interest wholly or in part."

Article 37 provides that "Any sum which by the terms of the issue of a Share becomes payable on allotment or at any fixed date, whether on account of the nominal value of the Share or by way of premium, shall, for the purposes of these Articles, be deemed to be a call duly made and payable on the date on which by the terms of issue, such sum becomes payable. In case of non-payment of such sum, all the relevant provisions of these Articles as to payment of interest and expenses, forfeiture or otherwise shall apply as if such sum had become payable by virtue of a call duly made and notified."

Article 38 provides that "The Board may, if it thinks fit, subject to the provisions of the Act, agree to and receive from any Member willing to advance the same, whole or any part of the moneys due upon the Shares held by him beyond the sums actually called for and upon the amount so paid or satisfied in advance, or so much thereof as from time to time exceeds the amount of the calls then made upon the Shares in respect of which such advance has been made, the Company may pay interest at such rate as determined by the Board and the Member paying such sum in advance agree upon, provided that money paid in advance of calls shall not confer a right to participate in profits or dividend. The Board may at any time repay the amount so advanced.

The Member shall not be entitled to any voting rights in respect of the moneys so paid by him until the same would, but for such payment, become presently payable.

The provisions of these Articles shall mutatis mutandis apply to any calls on debentures of the Company."

Transfer and Transmission of Shares

Article 48 provides that "The securities or other interest of any Member shall be freely transferable, provided that any contract or arrangement between 2 (two) or more Persons in respect of transfer of securities shall be enforceable as a contract. The instrument of transfer of any Share in the Company shall be duly executed by or on behalf of both the transferor and transferee. The transferor shall be deemed to remain a holder of the Share until the name of the transferee is entered in the register of Members in respect thereof. A common form of transfer shall be used in case of transfer of Shares. The instrument of transfer shall be in writing and all the provisions of Section 56 of the Act and of any statutory modification thereof for the time being shall be duly complied with in respect of all transfers of Shares and the registration thereof."

Article 49 provides that "Subject to the provisions of the Act, these Articles, any listing agreement entered into with any recognized stock exchange and any other applicable Law for the time being in force, the Board may, at their own absolute and uncontrolled discretion and by giving reasons, decline to register or acknowledge any transfer of Shares whether fully paid or not and the right of refusal, shall not be affected by the circumstances that the proposed transferee is already a Member of the Company but in such cases, the Directors shall within 1 (one) month from the date on which the instrument of transfer was lodged with the Company, send to the transferee and transferor notice of the refusal to register such transfer. Provided that registration of a transfer shall not be refused on the ground of the transferor being either alone or jointly with any other person or persons indebted to the Company on any account whatsoever, except where the Company has a lien on the Shares or other Securities, provided however, that the Board may decline to register or acknowledge any transfer, whether fully paid-up or not, if the transfer results in, or is perceived to or may result in, a contravention or violation of any foreign investment limit or restriction under applicable Law as applicable to the Company, and further, that the decision of the Board or any persons designated by the Board with respect to whether the transfer results in, or is perceived to or may result in, a contravention or violation of any foreign investment limit or restriction under Applicable Law as applicable to the Company shall be final and binding in all respects. Transfer of Shares/debentures in whatever lot shall not be refused."

Article 50 provides that "Save as otherwise provided in the Act or any applicable Law, no transfer of a Share shall be registered unless a proper instrument of transfer duly stamped and executed by or on behalf of the transferor and by or on behalf of the transferee has been delivered to the Company together with the certificate or certificates of Shares, and is no such certificate is in existence, then the letter of allotment of the Shares. Application for the

registration of the transfer of a Share may be made either by the transferor or by the transferee provided that where such application is made by the transferor, no registration shall, in the case of a partly paid Share be affected unless the Company gives notice of the application to the transferee in the manner prescribed under the Act, and subject to the provisions of these Articles, the Company shall, unless objection is made by the transferee, within 2 (two) weeks from the date of receipt of the notice, enter in the register the name of the transferee in the same manner and subject to the same conditions as if the application for registration of the transfere was made by the transferee. On giving not less than 7 (seven) days previous notice in accordance with the Act or any other time period as may be specified by Law, the registration of transfers may be suspended at such times and for such periods as the Board may from time to time determine, provided that such registration shall not be suspended for more than 30 (thirty) days at any one time or for more than 45 (forty five) days in the aggregate in any year."

Article 51 provides that "No fee shall be charged for registration of transfer, transmission, probate, succession certificate and letters of administration, certificate of death or marriage, power of attorney or similar other documents."

Article 52 provides that "On the death of a Member, the survivor or survivors where the Member was a joint holder of the Shares, and his nominee or nominees or legal representatives where he was a sole holder, shall be the only Person(s) recognised by the Company as having any title to his interest in the Shares. Nothing in these Articles shall release the estate of the deceased joint holder from any liability in respect of any Share which had been jointly held by him with other Persons."

Article 53 provides that "Any Person becoming entitled to a Share in consequence of the death or insolvency of a Member may, upon such evidence being produced as the Board may from time to time require, and subject as hereinafter provided, elect, either:

- (i) to be registered as holder of the Share; or
- (ii) to make such transfer of the Share as the deceased or insolvent Member could have made."

Article 54 provides that "The Board shall, in either case, have the same right to decline or suspend registration as it would have had, if the deceased or insolvent Member had transferred the Share before his death or insolvency."

Article 55 provides that "If the Person so becoming entitled shall elect to be registered as holder of the Shares, such person shall deliver or send to the Company a notice in writing signed by him stating that he so elects."

Article 56 provides that "If the Person aforesaid shall elect to transfer the Share, he shall testify his election by executing an instrument of transfer in accordance with the provisions of these Articles relating to transfer of Shares."

Article 57 provides that "All the limitations, restrictions and provisions contained in these Articles relating to the right to transfer and the registration of transfers of Shares shall be applicable to any such notice or transfer as aforesaid as if the death or insolvency of the Member had not occurred and the notice or transfer were a transfer signed by that Member."

Article 58 provides that "A Person becoming entitled to a Share by reason of the death or insolvency of the holder shall be entitled to the same dividends and other advantages to which he would be entitled if he were the registered holder of the Share, except that he shall not, before being registered as a Member in respect of the Share, be entitled in respect of it to exercise any right conferred by membership in relation to the General Meetings of the Company, provided that the Board may, at any time, give notice requiring any such Person to elect either to be registered himself or to transfer the Share, and if the notice is not complied with within 90 (ninety) days, the Board may thereafter withhold payment of all dividends, bonuses or other moneys payable in respect of the Share, until the requirements of the notice have been complied with."

Forfeiture of Shares

Article 59 provides that "If a Member fails to pay any call, or instalment of a call, on the day appointed for payment thereof, the Board may, at any time thereafter during such time as any part of the call or instalment remains unpaid, serve a notice on him requiring payment of so much of the call or instalment as is unpaid, together with any interest which may have accrued."

Article 60 provides that "The notice issued under Article 59 shall:

- (i) name a further day (not being earlier than the expiry of 14 (fourteen) days from the date of service of the notice) on or before which the payment required by the notice is to be made; and
- (ii) state that, in the event of non-payment on or before the day so named, the Shares in respect of which the call was made will be liable to be forfeited."

Article 61 provides that "If the requirement of any such notice as aforesaid is not complied with, any Share in respect of which the notice has been given may, at any time thereafter, before the payment required by the notice has been made, be forfeited by a resolution of the Board to that effect."

Article 62 provides that "A forfeited Share may be sold or otherwise disposed of on such terms and in such manner as the Board thinks fit."

Article 63 provides that "At any time before a sale or disposal as aforesaid, the Board may cancel the forfeiture on such terms as it thinks fit."

Article 64 provides that "A Person whose Shares have been forfeited shall cease to be a Member in respect of the forfeited Shares, but shall, notwithstanding the forfeiture, remain liable to pay to the Company all monies which, at the date of forfeiture, were presently payable by the Person to the Company in respect of the Shares." Article 65 provides that "The liability of such Person shall cease if and when the Company shall have received payment in full of all such monies in respect of the Shares."

Article 66 provides that "A duly verified declaration in writing that the declarant is a Director, the manager or the secretary of the Company, and that a Share in the Company has been duly forfeited on a date stated in the declaration, shall be conclusive evidence of the facts therein stated as against all Person claiming to be entitled to the Share."

Article 67 provides that "The Company may receive the consideration, if any, given for the Share on any sale or disposal thereof and may execute a transfer of the Share in favour of the Person to whom the Share is sold or otherwise disposed of."

Article 68 provides that "The transferee shall there upon be registered as the holder of the Share."

Article 69 provides that "The transferee shall not be bound to ascertain or confirm the application of the purchase money, if any, nor shall his title to the Share be affected by any irregularity to invalidity in the proceedings in reference to the forfeiture, sale or disposal of the Share."

Article 70 provides that "The provision of these Articles as to forfeiture shall apply in the case of non-payment of any sum which, by the terms of issue of a Share, become payable at a fixed time, whether on account of the nominal value of the Share or by way of premium, as the same had been payable by virtue of a call duly made and notified."

Shareholders' Meetings

Article 76 provides that "An annual General Meeting shall be held each year within the period specified by the Law. Not more than 15 (fifteen) months shall elapse between the date of one annual General Meeting of the Company and that of the next. Nothing contained in the foregoing provisions shall be taken as affecting the right conferred upon the Registrar under the provisions of Section 96 of the Act to extend the time within which any annual General Meeting may be held. Every annual General Meeting shall be called during business hours on a day that is not a national holiday, and shall be held either at the registered office or at some other place within the city in which the registered office of the Company is situate, as the Board may determine."

Article 78(i) provides that "The Board may, whenever it thinks fit, call an extraordinary General Meeting."

Proceedings at Shareholders' Meetings

Article 79 provides that "No business shall be transacted at any General Meeting, unless a quorum of Members is present at the time when the meeting proceeds to transact business."

Article 80 provides that "Save as otherwise provided herein, the quorum for the General Meetings shall be as provided in Section 103 of the Act."

Article 85 provides that "The Chairman may, with the consent of Members at any meeting at which a quorum is present, and shall, if so directed at the meeting, adjourn the meeting, from time to time and from place to place."

Article 90 provides that "Directors may attend and speak at General Meetings, whether or not they are shareholders."

Article 92 provides that "The Chairman, if any, of the Board shall preside as Chairman at every General Meeting of the Company."

Article 93 provides that "If there is no such Chairman or if he is not present within 15 (fifteen minutes) after the time appointed for holding the General Meeting or is unwilling to act as the Chairman of the General Meeting, the Directors present shall elect one of their members to be the Chairman of the General Meeting."

Article 94 provides that "If at any General Meeting no Director is willing to act as the Chairman or if no Director is present within 15 (fifteen) minutes after the time appointed for holding the General Meeting, the Members present shall choose one of their Members to be the Chairman of the General Meeting."

Votes of Members

Article 95 provides that "Subject to any rights or restrictions for the time being attached to any class or classes of Shares:

- (i) on a show of hands, every Member present in Person shall have 1 (one) vote; and
- (ii) on a poll, the voting rights of Members shall be in proportion to their share in the paid-up Share Capital."

Article 96 provides that "The Chairman shall not have a second or casting vote in the event of an equality of votes at General Meetings of the Company."

Article 98 provides that "Any business other than that upon which a poll has been demanded may be proceeded with, pending the taking of the poll."

Article 99 provides that "A Member may exercise his vote at a meeting by electronic means in accordance with Section 108 of the Act and shall vote only once."

Article 102 provides that "No Member shall be entitled to exercise any voting rights either personally or by proxy at any General Meeting or meeting of a class of Shareholders either upon a show of hands or upon a poll in respect of any Shares registered in his/her name on which any calls or other sums presently payable by him in respect of Shares in the Company have not been paid."

Proxy

Article 105 provides that "Subject to the provisions of the Act and these Articles, any Member of the Company entitled to attend and vote at a General Meeting of the Company shall be entitled to appoint a proxy to attend and vote instead of himself and the proxy so appointed shall have no right to speak at the meeting."

Article 106 provides that "The proxy shall not be entitled to vote except on a poll."

Article 107 provides that "The instrument appointing a proxy and the power of attorney or other authority, if any, under which it is signed or a notarised copy of that power or authority, shall be deposited at the registered office not less than 48 (forty eight) hours before the time for holding the meeting or adjourned meeting at which the Person named in the instrument proposes to vote; or in the case of a poll, not less than 24 (twenty four) hours before the time appointed for the taking of the poll; and in default the instrument of proxy shall not be treated as valid."

Article 108 provides that "An instrument appointing a proxy shall be in the form as prescribed under the Act and the rules framed thereunder."

Directors

Article 110 provides that "The business of the Company shall be managed by the Directors who may pay all expenses incurred in setting up and registering the Company and may exercise all such powers of the Company as are not restricted by the Act or by these Articles."

Article 111 provides that "Subject to the provisions of the Act, the number of Directors shall not be less than 3 (three) and more than 15 (fifteen), provided that the Company may appoint more than 15 (fifteen) directors after passing a special resolution. At least one Director shall reside in India for a total period of not less than 182 (one hundred and eighty-two) days in each financial year."

Article 113 provides that "Subject to the provisions of the Act, the Board shall have the power to determine the Directors whose period of office is or is not liable to determination by retirement of directors by rotation. Any Director duly appointed by the Company for a fixed term (including the Independent Directors and the Managing Director) shall not be liable to retire by rotation."

Article 115 provides that "Subject to the provisions of the Act, each Director shall be paid sitting fees for each meeting of the Board or a Committee thereof attended by him, subject to the ceiling prescribed under the Act."

Article 116 provides that "The Directors shall also be paid travelling and other expenses for attending and returning from meeting of the Board of Directors (including hotel expenses) and any other expenses properly incurred by them in connection with the business of the Company. The Directors may also be remunerated for any extra services done by them outside their ordinary duties as Directors, subject to the provisions of Section 197 of the Act."

Article 117 provides that "Subject to the applicable provisions of the Act, if any Director, being willing shall be called upon to perform extra services for the purposes of the Company, the Company shall remunerate such Director by such fixed sum or percentage of profits or otherwise as may be determined by the Directors and such remuneration may be either in addition to or in substitution for his remuneration provided above."

Article 118 provides that "Subject to the provisions of Section 197 and the other applicable provisions of the Act, the remuneration of Directors may be fixed at a particular sum or a percentage of the net profits or partly by one way and partly by the other."

Article 119 provides that "In the event that a Director is absent for a continuous period of not less than 3 (three) months from India (an "Original Director"), subject to these Articles, the Board may appoint another Director (an "Alternate Director"), not being a person holding any alternate directorship for any other Director or holding directorship in the Company, for and in place of the Original Director. The Alternate Director shall be entitled to receive notice of all meetings and to attend and vote at such meetings in place of the Original Director and generally to perform all functions of the Original Director unless such Person is qualified to be appointed as an Independent Director of the Company. Any Person so appointed as Alternate Director shall not hold office for a period longer than that permissible to the Original Director and shall vacate the office if and when the Original Director returns to India."

Article 120 provides that "The office of a Director shall automatically become vacant, if he is disqualified under any of the provisions of the Act. Further, subject to the provisions of the Act, a Director may resign from his office at any time by giving a notice in writing to the Company and the Board shall on receipt of such notice take note of the same and the Company shall intimate the Registrar and also place the fact of such resignation in the report of Directors laid in the immediately following General Meeting. Such Director may also forward a copy of his resignation along with detailed reasons for the resignation to the Registrar within 30 (thirty) days of resignation. The resignation of a Director shall take effect from the date on which the notice is received by the Company or the date, if any, specified by the Director in the notice, whichever is later."

Article 121 provides that "At any annual General Meeting at which a Director retires, the Company may fill up the vacancy by appointing the retiring Director who is eligible for re-election or some other Person if a notice for the said purpose has been left at the office of the Company in accordance with the provisions of the Act."

Article 124 provides that "Subject to the provisions of the Act, the Directors shall have the power, at any time and from time to time to appoint any Persons as Additional Director in addition to the existing Directors so that the total number of Directors shall not at any time exceed the number fixed for Directors in these Articles. Any Director so appointed shall hold office only until the next following annual General Meeting or the last date on which the annual General Meeting should have been held, whichever is earlier, but shall be eligible for re-appointment as Director."

Article 126 provides that "If the office of any Director appointed by the Company in General Meeting, is vacated before his term of office expires in the normal course, the resulting casual vacancy may be filled up by the Board at a meeting of the Board but any Person so appointed shall retain his office so long only as the vacating Director would have retained the same if such vacancy had not occurred."

Article 127 provides that "In the event of the Company borrowing any money from any financial corporation or institution or government or any government body or a collaborator, bank, Person or Persons or from any other source, while any money remains due to them or any of them the lender concerned may have and may exercise the right and power to appoint, from time to time, any Person or Persons to be a Director or Directors of the Company and the Directors so appointed, shall not be liable to retire by rotation, subject however, to the limits prescribed by the Act. Any Person so appointed may at any time be removed from the office by the appointing authority who may from the time of such removal or in case of death or resignation of Person, appoint any other or others in his place. Any such appointment or removal shall be in writing, signed by the appointee and served on the Company. Such Director need not hold any qualification shares."

Article 127B provides that "The Company may take and maintain any insurance as the Board may think fit on behalf of its present and/or former Directors and key managerial personnel for indemnifying all or any of them against any liability for any acts in relation to the Company for which they may be liable but have acted honestly or reasonably."

Managing Director or Whole Time Director

Article 128 provides that "The Board may, from time to time, subject to Section 196 and other applicable provisions of the Act, appoint one or more of their body to the office of the managing director or whole time Director for such period and on such remuneration and other terms, as they think fit and subject to the terms of any agreement entered into in any particular case, may revoke such appointment."

Article 129 provides that "Subject to the provisions of any contract between him and the Company, the managing director/ whole-time director, shall be subject to the same provisions as to resignation and removal as the other Directors and his appointment shall automatically terminate if he ceases to be a Director."

Article 130 provides that "Subject to the provisions of the Act, a managing director or whole time director may be paid such remuneration (whether by way of salary, commission or participation in profits or partly in one way and party in other) as the Board may determine."

Meetings of the Board

Article 132 provides that "The Board may meet for the conduct of business, adjourn and otherwise regulate its meetings, as it thinks fit."

Article 134 provides that "Subject to the provisions the Act, the Board shall meet at least 4 (four) times in a year in such a manner that not more than 120 (one hundred and twenty) days shall intervene between 2 (two) consecutive meetings of the Board."

Article 135 provides that "The quorum for the meeting of the Board shall be one third of its total strength or 2 (two) directors, whichever is higher, and the participation of the directors by video conferencing or by other audio visual means shall also be counted for the purpose of quorum. Provided that where at any time the number of interested Directors is equal to or exceeds two-thirds of the total strength of the Board, the number of remaining Directors, that is to say the number of Directors who are not interested and present at the meeting being not less than 2 (two), shall be the quorum during such time."

Article 136 provides that "The continuing Directors may act notwithstanding any vacancy in the Board; but if and so long as their number is reduced below the quorum fixed by the Act for a meeting of the Board, the continuing

Directors or Director may act for the purpose of increasing the number of Directors to that fixed for the quorum, or of summoning a General Meeting of the Company, but for no other purpose."

Article 140 provides that "The Board may elect a Chairman for its meetings and determine the period for which he is to hold office. If no such Chairman is elected, or if at any meeting the Chairman is not present within 5 (five) minutes after the time appointed for holding the meeting, the Directors present may choose one of their number to be Chairman of the meeting."

Article 141 provides that "In case of equality of votes, the Chairman of the Board shall have a second or casting vote at Board meetings of the Company."

Article 142 provides that "The Board may, subject to the provisions of the Act, delegate any of its powers to committees consisting of such Member or Members of its body as it thinks fit."

Article 143 provides that "Any committee so formed shall, in the exercise of the powers so delegated, conform to any regulations that may be imposed on it by the Board."

Article 144 provides that "A committee may elect a Chairman of its meetings and may also determine the period for which he is to hold office. If no such Chairman is elected, or if at any meeting the Chairman is not present within 5 (five) minutes after the time appointed for holding the meeting, the Members present may choose one of their Members to be Chairman of the meeting."

Article 148 provides that "All acts done in any meeting of the Board or of a committee thereof or by any Person acting as a Director shall, notwithstanding that it may be afterwards discovered that his appointment was invalid by reason of any defect for disqualification or had terminated by virtue of any provisions contained in the Act, or in these Articles, be as valid as if every such Director or such Person had been duly appointed and was qualified to be a Director."

Powers of the Directors

Article 150 provides that "The Directors shall have powers for the engagement and dismissal of managers, engineers, clerks and assistants and shall have power of general directions, management and superintendence of the business of the Company with full power or do all such acts, matters and things deemed necessary, proper or expedient for carrying on the business of the Company and to make and sign all such contracts, and other government papers and instruments that shall be necessary, proper or expedient, for the authority and direction of the Company except only such of them as by the Act or by these presents are expressly directed to be exercised by the Members in the General Meeting."

Article 151 provides that "Subject to Section 179 of the Act, the Directors shall have the right to delegate any of their powers to such managers, agents or other Persons as they may deem fit and may at their own discretion revoke such powers."

Article 152 provides that "The Board of Directors shall, or shall authorize Persons in their behalf, to make necessary filings with governmental authorities in accordance with the Act and other applicable Law, as may be required from time to time."

Article 153 provides that "Subject to the provisions of the Act and these Articles, the Board shall be entitled to exercise all such powers, and to do all such acts and things as the Company is authorized to exercise and do; provided that the Board shall not exercise any power or do any act or thing which is directed or required, whether by the Act, or any other statute or by the Memorandum of Association or by these Articles or otherwise, to be exercised or done by the Company in a General Meeting; provided further that in exercising any such power or doing any such act or thing, the Board shall be subject to the provisions in that behalf contained in the Act or any other statute or in the Memorandum of Association of the Company or in these Articles, or in any regulations not inconsistent therewith and duly made thereunder, including regulations made by the Company in General Meeting, but no regulation made by the Company in General meeting shall invalidate any prior act of the Board which would have been valid if that regulation had not been made."

Article 154 provides that "Subject to the provisions of the Act and the and any other applicable Law for the time being in force, the Directors shall have the power, from time to time and at their discretion, to borrow, raise or secure the payment of any sum of money for and on behalf of the Company in such manner and upon such terms

and conditions in all respects as they think fit and through the issue of debentures or bonds of the Company or by mortgage or charge upon all or any of the properties of the Company both present and future including its uncalled capital then available."

Article 155 provides that "The Directors shall have the power to open bank accounts, to sign cheques on behalf of the Company and to operate all banking accounts of the Company and to receive payments, make endorsements, draw and accept negotiable instruments, hundies and bills or may authorise any other Person or Persons to exercise such powers."

Borrowing Powers

Article 156 provides that "Subject to the provisions of the Act, the Board may from time to time, at their discretion raise or borrow or secure the payment of any sum or sums of money for and on behalf of the Company. Any such money may be raised or the payment or repayment thereof may be secured in such manner and upon such terms and conditions in all respect as the Board may think fit by promissory notes or by opening loan or current accounts or by receiving deposits and advances at interest with or without security or otherwise and in particular by the issue of bonds, perpetual or redeemable debentures of the Company charged upon all or any part of the property of the Company (both present and future) including its uncalled capital for the time being or by mortgaging or charging or pledging any lands, buildings, machinery, plant, goods or other property and securities of the Company or by other means as the Board deems expedient."

Article 157 provides that "The Board of Directors shall not except with the consent of the Company by way of a special resolution, borrow moneys where the moneys to be borrowed together with the moneys already borrowed by the Company (apart from temporary loans obtained from the Company's bankers in the ordinary course of business) exceeds the aggregate of paid-up share capital, free reserves and securities premium of the Company."

Dividends and Reserves

Article 158 provides that "The Company in a General Meeting may declare dividends, but no dividend shall exceed the amount recommended by the Board."

Article 159 provides that "Subject to the provisions of the Act, the Board may from time to time pay to the Members such interim dividends as appear to it to be justified by the profits of the Company."

Article 160 provides that "The Board may, before recommending any dividend, set aside out of the profits of the Company such sums as it thinks fit as a reserve or reserves which shall, at the discretion of the Board, be applicable for any purpose to which the profits of the Company may be properly applied, including provision for meeting contingencies or for equalising dividends; and pending such application, may, at the like discretion, either be employed in the business of the Company or be invested in such investments (other than shares of the Company) as the Board may, from time to time, think fit. The Board may also carry forward any profits which it may consider necessary not to divide, without setting them aside as a reserve."

Article 161 provides that "Subject to the rights of Persons, if any, entitled to Shares with special rights as to dividends, all dividends shall be declared and paid according to the amounts paid or credited as paid on the Shares in respect whereof the dividend is paid, but if and so long as nothing is paid upon any of the Shares in the Company, dividends may be declared and paid according to the amounts of the Shares."

Article 163 provides that "All dividends shall be apportioned and paid proportionately to the amounts, paid or credited as paid on the Shares during any portion or portions of the period in respect of which the dividend is paid, but if any Share is issued on terms providing that it shall rank for dividend as from a particular date such Share shall rank for dividend accordingly."

Article 164 provides that "The Board may deduct from any dividend payable to any Member all sums of money, if any, presently payable by him to the Company on account of calls or otherwise in relation to the Shares."

Article 165 provides that "Any dividend, interest or other monies payable in cash in respect of Shares may be paid by electronic mode or by cheque, demand draft or warrant sent through the post directed to the registered address of the holder or, in the case of joint holders, to the registered address of that one of the joint holders who is first named on the register of Members of the Company, or to such Person and to such address as the holder or joint holders may in writing direct." Article 169 provides that "No dividend shall bear interest against the Company."

Article 170 provides that "The Company shall comply with the provisions of the Act in respect of any dividend remaining unpaid or unclaimed with the Company. Where the Company has declared a dividend but which has not been paid or claimed within 30 (thirty) days from the date of the declaration, the Company shall within 7 (seven) days from the date of expiry of the 30 (thirty) day period, transfer the total amount of dividend which remains so unpaid or unclaimed to a special account to be opened by the Company in that behalf in any scheduled bank, to be called "Unpaid Dividend of SAMHI Hotels Limited". Any money transferred to the unpaid dividend account of the Company which remains unpaid or unclaimed for a period of 7 (seven) years from the date of such transfer, shall be transferred by the Company to the Investor Education and Protection Fund established under the Act. No unclaimed or unpaid dividend shall be forfeited by the Board until the claim becomes barred by Law."

Winding up

Article 173 provides that "The Company may be wound up in accordance with the Act and the Insolvency and Bankruptcy Code, 2016 (to the extent applicable)."

Audit

Article 175 provides that "Subject to the provisions of the Act, the Company shall appoint an auditor at an annual General Meeting to hold office from the conclusion of that annual General Meeting until the conclusion of the sixth annual General Meeting from such annual General Meeting, and every auditor so appointed shall be informed of his appointment within 15 days."

PART B OF THE ARTICLES OF ASSOCIATION

Part B of the Articles of Association provide for, among other things, the rights of certain shareholders pursuant to the Shareholders' Agreement. For more details on the Shareholders' Agreement, see "*History and Certain Corporate Matters – Shareholders' agreements*" on page 230.

SECTION IX – OTHER INFORMATION

MATERIAL CONTRACTS AND DOCUMENTS FOR INSPECTION

The copies of the following documents and contracts which have been entered or are to be entered into by our Company (not being contracts entered into in the ordinary course of business carried on by our Company) which are or may be deemed material will be attached to the copy of this Red Herring Prospectus and filed with the RoC. Copies of the contracts and documents for inspection referred to hereunder, may be inspected at our Registered Office, from 10.00 am to 5.00 pm on all Working Days and will also be available on the website of our Company at http://www.samhi.co.in/pdf/Contracts-&-Documents.pdf from the date of the Red Herring Prospectus until the Bid/ Offer Closing Date, except for such contracts and documents that will be entered into or executed subsequent to the completion of the Bid/ Offer Closing Date.

Any of the contracts or documents mentioned in this Red Herring Prospectus may be amended or modified at any time if so required in the interest of our Company or if required by other parties, without reference to the Shareholders, subject to compliance of the provisions contained in the Companies Act and other applicable law.

Material Contracts to the Offer

- 1. Offer Agreement dated March 31, 2023 entered into among our Company, the Selling Shareholders and the BRLMs, and an amendment to the Offer Agreement dated September 2, 2023.
- 2. Registrar Agreement dated March 29, 2023 entered into among our Company, the Selling Shareholders and the Registrar to the Offer.
- 3. Monitoring Agency Agreement dated September 4, 2023 entered into between our Company and the Monitoring Agency.
- 4. Share Escrow Agreement dated September 2, 2023 entered into among our Company, the Selling Shareholders, and the Share Escrow Agent.
- 5. Escrow and Sponsor Bank Agreement dated September 5, 2023 entered into among our Company, the Selling Shareholders, the BRLMs, the Banker(s) to the Offer, and the Registrar to the Offer.
- 6. Syndicate Agreement dated September 5, 2023 entered into among our Company, the Selling Shareholders, the BRLMs and Syndicate Members.
- 7. Underwriting Agreement dated [•] entered into among our Company, the Selling Shareholders, Registrar to the Offer and the Underwriters.

Other Material Contracts in relation to our Company

- 1. Amended and Restated Shareholders' Agreement dated December 11, 2015 executed by and amongst Ashish Jakhanwala, Manav Thadani, Blue Chandra, GTI, Shree Naman Developers Private Limited, Thadani Hospitality LLP, IFC, GSA and our Company ("SHA Parties") and Ray Ltd., as amended by the First Amendment Agreement dated September 30, 2021 and Amendment No.2 to the Amended and Restated Shareholders' Agreement dated March 31, 2023, each executed by and amongst the SHA Parties, Cerberus and Big Blue Ventures (formerly known as Inblue Holdings Limited).
- 2. Waiver Letter dated March 31, 2023 executed by and amongst Ashish Jakhanwala, Manav Thadani, Blue Chandra, GTI, Shree Naman Developers Private Limited, Thadani Hospitality LLP, Big Blue Ventures (formerly known as Inblue Holdings Limited), IFC, GSA, Cerberus and our Company.
- 3. Share subscription and purchase agreement dated March 30, 2023 executed among our Company, ACIC SPVs and Asiya Capital.
- 4. Policy rights agreement dated March 30, 2023 executed by our Company and IFC.

Material Documents

- 1. Certified copies of our Memorandum of Association and Articles of Association, as amended until date.
- 2. Certificate of incorporation dated December 28, 2010 and fresh certificate of incorporation dated August 16, 2019 consequent upon conversion into a public limited company.
- 3. Resolution of the Board dated March 9, 2023 in relation to the Offer and other related matters.
- 4. Resolution dated March 11, 2023 of the Shareholders of our Company in relation to the Fresh Issue and other related matters.
- 5. Consent letters, from Blue Chandra, GSA and GTI, consenting to the inclusion of their respective portions of the Offered Shares.
- 6. Resolution of the board of directors of each of Blue Chandra, GTI and GSA authorizing the inclusion of their respective portions of the Offered Shares.
- 7. Resolution of the IPO Committee dated September 3, 2023 taking on record the approval for the Offer for Sale by each of the Selling Shareholders.
- 8. Resolution of the Board dated March 27, 2023 and our IPO Committee dated March 31, 2023 approving and adopting the Draft Red Herring Prospectus.
- 9. Resolution of the Board dated September 5, 2023 approving and adopting this Red Herring Prospectus.
- 10. Copies of our annual reports for the preceding three Fiscals.
- 11. Resolution dated September 5, 2023 passed by the Audit Committee approving the KPIs.
- 12. The examination report dated September 1, 2023 of our Statutory Auditors, B S R & Co. LLP, Chartered Accountants, on our Restated Consolidated Financial Information.
- 13. Consent letter dated September 5, 2023 from our Statutory Auditors namely, B S R & Co. LLP, Chartered Accountants to include their name as required under Section 26(5) of the Companies Act 2013 read with SEBI ICDR Regulations in this Red Herring Prospectus as an "expert" as defined under Section 2(38) of the Companies Act 2013 to the extent and in their capacity as an Statutory Auditor and in respect of (i) the examination report dated September 1, 2023 on our Restated Consolidated Financial Information; and (ii) their report dated September 5, 2023 on the statement of possible special tax benefits in this Red Herring Prospectus and such consent has not been withdrawn as on the date of this Red Herring Prospectus. However, the term "expert" shall not be construed to mean an "expert" as defined under the U.S. Securities Act."; and (iii) their report dated September 1, 2023 on the Pro Forma Condensed Financial Information.
- 14. The report dated September 1, 2023 of the Statutory Auditors on the Pro Forma Condensed Financial Statements.
- 15. Consent dated September 5, 2023 from Nangia & Co. LLP, Chartered Accountants to include their name in this Red Herring Prospectus as required under the Companies Act 2013 and as an "expert" as defined under Section 2(38) read with Section 26(5) of the Companies Act 2013.
- Consent dated March 31, 2023 from Lodha & Co, Chartered Accountants to include their name in this Red Herring Prospectus as required under the Companies Act 2013 and as an "expert" as defined under Section 2(38) read with Section 26(5) of the Companies Act 2013.
- 17. Certificate dated September 5, 2023, from Nangia & Co. LLP, Chartered Accountants, certifying the KPIs of our Company.
- 18. Valuation reports in relation to each of the ACIC SPVs dated August 9, 2023.

- 19. Valuation reports in relation to each of the ACIC SPVs dated March 27, 2023.
- 20. Consents of bankers to our Company, the BRLMs, Registrar to the Offer, legal counsels, Directors of our Company, Company Secretary and Compliance Officer and Chief Financial Officer, to act in their respective capacities.
- 21. Waiver letters obtained from lenders pursuant to our financing agreements for the purposes of the Offer.
- 22. Employment agreement of Ashish Jakhanwala dated January 28, 2016, as amended and restated on September 11, 2019 and March 27, 2023.
- 23. In-principle listing approvals dated May 11, 2023 and May 12, 2023 from BSE and NSE, respectively.
- 24. Tripartite Agreement dated June 18, 2019, among our Company, National Securities Depository Limited and the Registrar to the Offer.
- 25. Tripartite Agreement dated June 14, 2019, among our Company, CDSL and the Registrar to the Offer.
- 26. Due diligence certificate to SEBI from the BRLMs dated March 31, 2023.
- 27. Industry report titled "*Indian Hospitality Industry Overview*" dated June 30, 2023 prepared by JLL, and the consent letter from JLL dated August 30, 2023.
- 28. SEBI interim observation letter with reference number SEBI/HO/CFD/RAC-DIL2/P/OW/2023/17376/1 dated April 28, 2023.
- 29. SEBI final observation letter with reference number SEBI/HO/CFD/RAC-DIL2/P/OW/2023/35326/1 dated August 31, 2023.

I hereby certify and declare that all relevant provisions of the Companies Act and the rules, regulations and guidelines issued by the Government of India, or the rules, regulations or guidelines issued by the SEBI established under Section 3 of the Securities and Exchange Board of India Act, 1992, as the case may be, have been complied with, and no statement made in this Red Herring Prospectus is contrary to the provisions of the Companies Act, the Securities Contracts (Regulation) Act, 1956, the Securities Contract (Regulation) Rules, 1957 and the Securities and Exchange Board of India Act, 1992, each as amended, or the rules, regulations or guidelines issued thereunder, as the case may be. I further certify that all the disclosures made in this Red Herring Prospectus are true and correct.

SIGNED BY THE DIRECTORS OF OUR COMPANY

Ashish Jakhanwala (Chairman, Managing Director and Chief Executive Officer)

Place: Mumbai, Maharashtra

I hereby certify and declare that all relevant provisions of the Companies Act and the rules, regulations and guidelines issued by the Government of India, or the rules, regulations or guidelines issued by the SEBI established under Section 3 of the Securities and Exchange Board of India Act, 1992, as the case may be, have been complied with, and no statement made in this Red Herring Prospectus is contrary to the provisions of the Companies Act, the Securities Contracts (Regulation) Act, 1956, the Securities Contract (Regulation) Rules, 1957 and the Securities and Exchange Board of India Act, 1992, each as amended, or the rules, regulations or guidelines issued thereunder, as the case may be. I further certify that all the disclosures made in this Red Herring Prospectus are true and correct.

SIGNED BY THE DIRECTORS OF OUR COMPANY

Manav Thadani (Non-executive Director)

Place: Bali, Indonesia

I hereby certify and declare that all relevant provisions of the Companies Act and the rules, regulations and guidelines issued by the Government of India, or the rules, regulations or guidelines issued by the SEBI established under Section 3 of the Securities and Exchange Board of India Act, 1992, as the case may be, have been complied with, and no statement made in this Red Herring Prospectus is contrary to the provisions of the Companies Act, the Securities Contracts (Regulation) Act, 1956, the Securities Contract (Regulation) Rules, 1957 and the Securities and Exchange Board of India Act, 1992, each as amended, or the rules, regulations or guidelines issued thereunder, as the case may be. I further certify that all the disclosures made in this Red Herring Prospectus are true and correct.

SIGNED BY THE DIRECTORS OF OUR COMPANY

Michael Peter Schulhof (Non-executive Director)

Place: New York, United States of America

I hereby certify and declare that all relevant provisions of the Companies Act and the rules, regulations and guidelines issued by the Government of India, or the rules, regulations or guidelines issued by the SEBI established under Section 3 of the Securities and Exchange Board of India Act, 1992, as the case may be, have been complied with, and no statement made in this Red Herring Prospectus is contrary to the provisions of the Companies Act, the Securities Contracts (Regulation) Act, 1956, the Securities Contract (Regulation) Rules, 1957 and the Securities and Exchange Board of India Act, 1992, each as amended, or the rules, regulations or guidelines issued thereunder, as the case may be. I further certify that all the disclosures made in this Red Herring Prospectus are true and correct.

SIGNED BY THE DIRECTORS OF OUR COMPANY

Ajish Abraham Jacob (Non-executive Director)

Place: Kozhencherry, Kerela

I hereby certify and declare that all relevant provisions of the Companies Act and the rules, regulations and guidelines issued by the Government of India, or the rules, regulations or guidelines issued by the SEBI established under Section 3 of the Securities and Exchange Board of India Act, 1992, as the case may be, have been complied with, and no statement made in this Red Herring Prospectus is contrary to the provisions of the Companies Act, the Securities Contracts (Regulation) Act, 1956, the Securities Contract (Regulation) Rules, 1957 and the Securities and Exchange Board of India Act, 1992, each as amended, or the rules, regulations or guidelines issued thereunder, as the case may be. I further certify that all the disclosures made in this Red Herring Prospectus are true and correct.

SIGNED BY THE DIRECTORS OF OUR COMPANY

Aditya Jain (Independent Director)

Place: Singapore

I hereby certify and declare that all relevant provisions of the Companies Act and the rules, regulations and guidelines issued by the Government of India, or the rules, regulations or guidelines issued by the SEBI established under Section 3 of the Securities and Exchange Board of India Act, 1992, as the case may be, have been complied with, and no statement made in this Red Herring Prospectus is contrary to the provisions of the Companies Act, the Securities Contracts (Regulation) Act, 1956, the Securities Contract (Regulation) Rules, 1957 and the Securities and Exchange Board of India Act, 1992, each as amended, or the rules, regulations or guidelines issued thereunder, as the case may be. I further certify that all the disclosures made in this Red Herring Prospectus are true and correct.

SIGNED BY THE DIRECTORS OF OUR COMPANY

Archana Capoor (Independent Director)

Place: New Delhi

I hereby certify and declare that all relevant provisions of the Companies Act and the rules, regulations and guidelines issued by the Government of India, or the rules, regulations or guidelines issued by the SEBI established under Section 3 of the Securities and Exchange Board of India Act, 1992, as the case may be, have been complied with, and no statement made in this Red Herring Prospectus is contrary to the provisions of the Companies Act, the Securities Contracts (Regulation) Act, 1956, the Securities Contract (Regulation) Rules, 1957 and the Securities and Exchange Board of India Act, 1992, each as amended, or the rules, regulations or guidelines issued thereunder, as the case may be. I further certify that all the disclosures made in this Red Herring Prospectus are true and correct.

SIGNED BY THE DIRECTORS OF OUR COMPANY

Krishan Dhawan (Independent Director)

Place: Mukteshwar, Uttarakhand

I hereby certify and declare that all relevant provisions of the Companies Act and the rules, regulations and guidelines issued by the Government of India, or the rules, regulations or guidelines issued by the SEBI established under Section 3 of the Securities and Exchange Board of India Act, 1992, as the case may be, have been complied with, and no statement made in this Red Herring Prospectus is contrary to the provisions of the Companies Act, the Securities Contracts (Regulation) Act, 1956, the Securities Contract (Regulation) Rules, 1957 and the Securities and Exchange Board of India Act, 1992, each as amended, or the rules, regulations or guidelines issued thereunder, as the case may be. I further certify that all the disclosures made in this Red Herring Prospectus are true and correct.

SIGNED BY THE DIRECTORS OF OUR COMPANY

Michael Holland (Independent Director)

Place: Mumbai, Maharashtra

I hereby certify and declare that all relevant provisions of the Companies Act and the rules, regulations and guidelines issued by the Government of India, or the rules, regulations or guidelines issued by the SEBI established under Section 3 of the Securities and Exchange Board of India Act, 1992, as the case may be, have been complied with, and no statement made in this Red Herring Prospectus is contrary to the provisions of the Companies Act, the Securities Contracts (Regulation) Act, 1956, the Securities Contract (Regulation) Rules, 1957 and the Securities and Exchange Board of India Act, 1992, each as amended, or the rules, regulations or guidelines issued thereunder, as the case may be. I further certify that all the disclosures made in this Red Herring Prospectus are true and correct.

SIGNED BY THE CHIEF FINANCIAL OFFICER OF OUR COMPANY

Rajat Mehra

Place: Noida, Uttar Pradesh

DECLARATION BY BLUE CHANDRA PTE. LTD.

Blue Chandra Pte. Ltd. hereby confirms that all statements and undertakings made or confirmed by it in this Red Herring Prospectus about or in relation to itself as a Selling Shareholder and the Equity Shares offered by it through the Offer for Sale, are true and correct. Blue Chandra Pte. Ltd. assumes no responsibility for any other statements, including, any of the statements made by or relating to the Company or any other Selling Shareholder or any other person(s) in this Red Herring Prospectus.

For and on behalf of Blue Chandra Pte. Ltd.

Name: Anil S/O Ponnampalam

Authorised Signatory

Place: Singapore

DECLARATION BY GOLDMAN SACHS INVESTMENTS HOLDINGS (ASIA) LIMITED

Goldman Sachs Investments Holdings (Asia) Limited hereby confirms that all statements and undertakings made or confirmed by it in this Red Herring Prospectus about or in relation to itself as a Selling Shareholder and the Equity Shares offered by it through the Offer for Sale, are true and correct. Goldman Sachs Investments Holdings (Asia) Limited assumes no responsibility for any other statements, including, any of the statements made by or relating to the Company or any other Selling Shareholder or any other person(s) in this Red Herring Prospectus.

For and on behalf of Goldman Sachs Investments Holdings (Asia) Limited

Name: Oliver Bingham

Authorised Signatory

Place: London

DECLARATION BY GTI CAPITAL ALPHA PVT LTD

GTI Capital Alpha Pvt Ltd hereby confirms that all statements and undertakings made or confirmed by it in this Red Herring Prospectus about or in relation to itself as a Selling Shareholder and the Equity Shares offered by it through the Offer for Sale, are true and correct. GTI Capital Alpha Pvt Ltd assumes no responsibility for any other statements, including, any of the statements made by or relating to the Company or any other Selling Shareholder or any other person(s) in this Red Herring Prospectus.

For and on behalf of GTI Capital Alpha Pvt Ltd

Name: Jihane Muhamodsaroar

Authorised Signatory

Place: Mauritius