

Our Company was incorporated as 'Malpani Securities Private Limited', a private limited company under the provisions of the Companies Act, 1956, pursuant to a certificate of incorporation dated October 27, 1994, issued by the RoC, NCT of Delhi and Haryana. Subsequently, the name of our Company was changed to 'Shivshakti Financial Services Private Limited' pursuant to a fresh certificate of incorporation dated January 13, 2010. The of name of our Company was changed to 'IVL Finance Limited' pursuant to a fresh certificate of incorporation dated Salamaged to 'IVL Finance Limited' pursuant to a fresh certificate of incorporation dated September 18, 2018, the name of our Company was changed to 'Indiabulis Consumer Finance Limited'. Thereafter, the name of our Company was changed to 'Indiabulis Consumer Finance Limited'. Thereafter, the name of our Company was changed to 'Dhani Loans and Services Limited' and a fresh certificate of incorporation, consequent upon change of name was issued by the RoC on July 7, 2020. The CIN of our Company is U74899DL1994PLC062407. The PAN of our Company is AAACM0725H. Our Company is registered as a Non-Banking Financial Company under section 45-IA of the Reserve Bank of India Act, 1934 and have been issued a Certificate of Registration Number B-14.00909 in pursuance of the same. For further details regarding changes to the name and registered office of our Company, please see "History and other Corporate Matters" on page 144.

Registered Office: M-62 & 63, First Floor, Connaught Place, New Delhi – 110 001, India. Telephone No.: +91 11 4353 2950 Facsimile No.: +91 11 4353 2947

Corporate Office(s): Indiabulls House, One International Centre, Senapati Bapat Marg, Elphinstone Road, Mumbai – 400 013 Telephone No.: +91 22 6189 1000, +91 22 6184 6344, Facsimile No.: +91 22 6189 1421 Indiabulls House, 448-451, Udyog Vihar, Phase V, Gurugram- 122 016, Telephone No.: +91 124 668 5899, Facsimile No.: +91 124 668 1240

Website: www.dhaniloansandservices.com Email: ncdsupport@dhani.com

Company Secretary and Compliance Officer: Mr. Manish Rustagi; Telephone No.: +91 12 4668 5899; Facsimile No.: +91 12 4668 1240; E-mail: mrustagi@dhani.com Chief Financial Officer: Mr. Rajeev Lochan Agrawal; Telephone No.: +91 124 668 5900; Facsimile No.: +91 124 668 1240; E-mail: rajagrawal@dhani.com

Statutory Auditors: Hem Sandeep & Co., Chartered Accountants; Address: D 118, Saket, New Delhi, 110 017; Telephone No.: +91 11 4052 4636

Email: ajay.sardana@hemsandeep.com; Contact Person: Ajay Sardana; For further details regarding our Statutory Auditor, refer to the section "General Information" on page 66
PUBLIC ISSUE BY DHANI LOANS AND SERVICES LIMITED, ("COMPANY" OR "ISSUER") OF SECURED REDEEMABLE NON-CONVERTIBLE DEBENTURES OF FACE VALUE OF ₹1,000 EACH ("CONTAIN") AT PAR, AGGREGATING UP TO ₹1,000 MILLION, "BASE ISSUE") WHAN OPTION TO RETAIN OVERSUBJEANABLE NON-CONVERTIBLE DEBENTURES OF FACE VALUE OF ₹1,000 MILLION, AGGREGATING UP TO ₹2,000 MILLION, "GENERAL SSUE"). THE ISSUE IS BEING MADE PURSUANT TO THE PROVISIONS OF SECURITIES AND EXCHANGE BOARD OF INDIA (ISSUE AND LISTING OF NON-CONVERTIBLE SECURITIES) REGULATIONS, 2021 (THE "SEBI NCS REGULATIONS"), THE COMPANIES ACT, 2013 AND RULES MADE THEREUNDER AS AMENDED AND TO THE EXTENT NOTIFIED.

OUR PROMOTER

Our promoter is Dhani Services Limited (formerly Indiabulls Ventures Limited); Telephone: 011-4353 2950; Email: support@dhani.com . For further details refer to the section "Our Promoter" on page 174. GENERAL RISKS

Investment in debt securities involve a degree of risk and investors should not invest any funds in such securities unless they can afford to take the risk attached to such investments. Investors are advised to take an informed decision and to read the risk factors carefully before investing in this offering. For taking an investment decision, investors must rely on their examination of the issue including the risks involved in it. Specific attention of investors is invited to statement of risk factors contained under "Risk Factors" and "Material Developments" on page 19 and 194 respectively. These risks are not, and are not intended to be, a complete list of all risks and considerations relevant to the debt securities or investor's decision to purchase such securities. This Draft Prospectus has not been and will not be approved by any regulatory authority in India, including the Securities and Exchange Board of India ("**SEBI**"), the Reserve Bank of India ("**RBI**"), the RoC or any stock exchange in India nor do they guarantee the accuracy or adequacy of this document.

ISSUER'S ABSOLUTE RESPONSIBILITY

The Issuer, having made all reasonable inquiries, accepts responsibility for, and confirms that this Draft Prospectus read together with the Prospectus for the Issue does contain and will contain all information with regard to the Issue which is material in the context of the Issue. The information contained in this Draft Prospectus read together with Prospectus is true and correct in all material respects and is not misleading in any material respect, that the opinions and intentions expressed herein are honestly held and that there are no other facts, the omission of which makes this Draft Prospectus as a whole or any of such information or the any inactiant lespect, that the Opinions and including expression of any such opinions or intentions misleading in any material respect. The Issue is not underwritten.

COUPON RATE, COUPON PAYMENT FREQUENCY, REDEMPTION DATE, REDEMPTION AMOUNT & ELIGIBLE INVESTORS

For the details relating to Coupon Rate, Coupon Payment Frequency, Redemption Date and Redemption Amount of the NCDs, please see "Terms of the Issue" on page 252. For details relating to Eligible Investors please see "Issue Related Information" on page 247.

CREDIT RATINGS

The NCDs proposed to be issued under this Issue have been rated IVR AA/ Stable Outlook (pronounced as IVR Double A with stable outlook), for an amount of ₹ 10,000 million by Infomerics Valuation and Rating Private Limited vide letter dated March 10, 2021, further revalidated vide letters dated May 22, 2021 and November 23, 2021, December 16, 2021 and March 17, 2022 and instruments with this rating are considered to offer high degree of safety regarding timely servicing of financial obligations and carry very low credit risk. For the rationale and press release for these ratings, see "General Information" and Annexure A of this Draft Prospectus. These ratings are not a recommendation to buy, sell or hold securities and investors should take their own decision. These ratings are subject to suspension, revision or withdrawal at any time by the assigning rating agencies and should be evaluated independently of any other ratings.

LISTING

The NCDs offered through this Draft Prospectus along with the Prospectus are proposed to be listed on the BSE Limited ("BSE") and the National Stock Exchange of India Limited ("NSE", and along with BSE are referred to as "Stock Exchanges"). Our Company has received an 'in-principle' approval from the BSE vide its letter no. [•] dated [•] and NSE vide its letter no. [•] dated [•]. For the purposes of the Issue, BSE shall be

PUBLIC COMMENTS

This Draft Prospectus dated March 30, 2022 has been filed with BSE and NSE, pursuant to the provisions of the SEBI NCS Regulations and is open for public comments for a period of seven Working Days (i.e. until 5 p.m.) from the date of filing of this Draft Prospectus with the Stock Exchanges. All comments on this Draft Prospectus are to be forwarded to the attention of the Compliance Officer of our Company. Comments may be sent through post or e-mail

LEAD MANAGERS TO THE ISSUE





EDELWEISS FINANCIAL SERVICES LIMITED

Edelweiss House, Off CST Road, Kalina, Mumbai - 400 098, Maharashtra, India

Telephone No.: +91 22 4086 3535 Facsimile No.: +91 22 4086 3610 Email: dlsl.ncd@edelweissfin.com Contact Person: Mr. Lokesh Singhi

TRUST INVESTMENT ADVISORS PRIVATE LIMITED

109/110, Balarama, Bandra Kurla Complex, Bandra East, Mumbai - 400 051 Maharashtra, India.

LIMITED

Telephone No.: +91 22 40845000 Facsimile No.: +91 22 40845066 Email: projectshubh2@trustgroup.in Contact Person: Ms. Hani Jalan



BEACON TRUSTEESHIP LIMITED**

4 C&D, Siddhivinayak Chambers, Opp. MIG Cricket Club, Gandhi Nagar, Bandra (East), Mumbai- 400 051

Telephone No: 022 2655 8759 Email: contact@beacontrustee.co.in

Investor Grievance Email: investorgrievances@beacontrustee.co.in

Website: www.beacontrustee.co.in Contact Person: Mr. Vitthal Nawandhar

KFIN TECHNOLOGIES LIMITED (formerly known as KFIN **Technologies Private Limited**) Selenium, Tower B, Plot No – 31 & 32, Financial District, Nanakramguda,

Serilingampally Hyderabad, Rangareddi – 500 032, Telangana, India Telephone No.: +91 40 6716 2222 Facsimile No.: +91 40 2343 1551

Email: dhaniloans.ncdipo@kfintech.com Investor Grievance Email: einward.ris@kfintech.com

Website: www.kfintech.com Contact Person: Mr. M Murali Krishna

ISSUE PROGRAMME*



INFOMERICS VALUATION AND RATING PRIVATE

104/106/108, 1st Floor, Golf Apartments, Sujan Singh Park,

Maharishi Ramanna Marg, New Delhi – 110 003 **Telephone No.:** 011 – 2460 1142 **Facsimile No.:** 011 – 2462 7549

Email: cs@infomerics.com Website: www.infomerics.com Contact Person: Archana Kumai

ISSUE OPENS ON: [•]

ISSUE CLOSES ON: [•]

*The Issue shall remain open for subscription on Working Days from 10 a.m. to 5 p.m. during the period indicated above, except that the Issue may close on such earlier date or extended date as may be decided by the Board of Directors of our Company or Bond Issue Committee thereof. In the event of an early closure or extension of the Issue, our Company shall ensure that notice of the same is provided to the prospective investors through an advertisement on or before such earlier or extended date of Issue closure in all the newspapers in which pre-issue advertisement and advertisement for opening or closure of the Issue have been given. Applications Forms for the Issue will be accepted only from 10:00 a.m. to 5:00 p.m. or such extended time as may be permitted by BSE and NSE, on Working Days, during the Issue Period. On the Issue Closing Date, the Application Forms will be accepted only between 10 a.m. to 3 p.m. (Indian Standard Time) and uploaded until 5 p.m. or such extended time as may be permitted by BSE and NSE. Further, pending mandate requests for bids placed on the last day of bidding will be validated by 5 p.m. (Indian Standard Time) on one Working Day post the Issue Closing Date. For further details please refer to the section titled "Issue Related Information" on page 247.

**Beacon Trusteeship Limited has by its letter dated March 29, 2022 has given its consent for its appointment as Debenture Trustee to the Issue and for its name to be included in Offer Document and in all the subsequent periodical communications sent to the holders of the Debentures issued pursuant to this Issue. For further details, please see Annexure B of this Draft Prospectus.

A copy of the Prospectus shall be filed with the RoC, in terms of Section 26 of the Companies Act, 2013 along with the requisite endorsed/certified copies of all requisite documents. For further details, please see "Material Contracts and Documents for Inspection" beginning on page 305.

TABLE OF CONTENTS

SECTION I-GENERAL	2
DEFINITIONS AND ABBREVIATIONS	2
CERTAIN CONVENTIONS, USE OF FINANCIAL, INDUSTRY AND MARKET DATA AND CURR	ENCY
OF PRESENTATION	14
FORWARD-LOOKING STATEMENTS	17
SECTION II-RISK FACTORS	19
SECTION III-INTRODUCTION	53
SUMMARY OF BUSINESS	53
GENERAL INFORMATION	66
CAPITAL STRUCTURE	76
OBJECTS OF THE ISSUE	84
STATEMENT OF TAX BENEFITS	88
SECTION IV-ABOUT OUR COMPANY	105
INDUSTRY OVERVIEW	105
OUR BUSINESS	119
HISTORY AND OTHER CORPORATE MATTERS	144
REGULATIONS AND POLICIES	148
OUR MANAGEMENT	164
OUR PROMOTER	174
SECTION V-FINANCIAL INFORMATION	193
FINANCIAL STATEMENTS	193
MATERIAL DEVELOPMENTS	194
FINANCIAL INDEBTEDNESS	195
SECTION VI – LEGAL AND OTHE INFORMATION	212
OUTSTANDING LITIGATIONS AND DEFAULTS	212
OTHER REGULATORY AND STATUTORY DISCLOSURES	221
SECTION VII- ISSUE RELATED INFORMATION	247
ISSUE STRUCTURE	247
TERMS OF THE ISSUE	252
ISSUE PROCEDURE	268
SECTION VIII- MAIN PROVISIONS OF ARTICLES OF ASSOCIATION OF OUR COMPANY.	299
SECTION IX- MATERIAL CONTRACTS AND DOCUMENTS FOR INSPECTION	305
DECLARATION	307
ANNEXURE A	308
ANNEYLIDE R	300

SECTION I-GENERAL

DEFINITIONS AND ABBREVIATIONS

Unless the context otherwise indicates, all references in this Draft Prospectus to "the Issuer", "our Company", "the Company" or "DLSL" are to Dhani Loans and Services Limited, a public limited company incorporated under the Companies Act, 1956, as amended and replaced from time to time, having its registered office at M-62 & 63, First Floor, Connaught Place, New Delhi – 110 001, India.

Unless the context otherwise indicates, all references in this Draft Prospectus to "we" or "us" or "our" are to our Company.

Unless the context otherwise indicates or implies, the following terms have the following meanings in this Draft Prospectus, and references to any legislation, act, regulation, rules, guidelines or policies shall be to such legislation, act, regulation, rules, guidelines or policies as amended from time to time.

Company related terms

Term	Description
₹/Rs./INR/Rupees/Indian	The lawful currency of the Republic of India
Rupees	
Articles/ Articles of	Articles of Association of our Company
Association/AoA	• •
Assets Liability	Assets Liability Management Committee of the Board of Directors
Management Committee	
Audit Committee	Audit committee of the Board of Directors
Board/Board of Directors	Board of Directors of our Company or a duly constituted committee thereof
Bond Issue Committee	The committee constituted and authorised by our Board of Directors to take
	necessary decisions with respect to the Issue by way of board resolution dated
	September 27, 2018 and December 4, 2018.
Chief Executive Officer	The chief executive officer of our Company, Mr. Pinank Jayant Shah
Corporate Office(s)	One International Centre (Formerly Indiabulls Finance Centre), Senapati Bapat
	Marg, Elphinstone Road, Mumbai – 400 013 and Indiabulls House, 448-451, Udyog
	Vihar, Phase V, Gurugram- 122 016
Corporate Social	Corporate Social Responsibility Committee of the Board of Directors
Responsibility	
Committee	
Director(s)	Director of our Company, unless otherwise specified
DSA	Direct Selling Agent
DSL	Dhani Services Limited (formerly Indiabulls Ventures Limited)
Equity Shares	Equity shares of our Company of face value of ₹ 10 each
Erstwhile Auditors	The erstwhile statutory auditors of our company, Walker Chandiok & Co LLP, Chartered Accountants
Group Companies	Includes such companies, other than Promoter(s), Subsidiary/Subsidiaries, with
	which there were related party transactions, during the period for which financial
	information is disclosed in this Draft Prospectus, as covered under the applicable
	accounting standards and also other companies as considered material by the Board
	of the Company
IDSL	Indiabulls Distribution Services Limited
IHFL	Indiabulls Housing Finance Limited
IIAL	Indiabulls Investment Advisors Limited
Independent Director	A Non-executive, independent Director as per the Companies Act, 2013 and the
T 1	SEBI Listing Regulations, who are currently on the Board of our Company
Integrated Risk Management Committee	Integrated Risk Management Committee of the Board of Directors
IT Strategy Committee	IT Strategy Committee of the Board of Directors
Key Managerial	The Key Managerial Personnel of the Company appointed in accordance with the
Personnel	provisions of SEBI ICDR Regulations and the Companies Act, 2013
Memorandum/	Memorandum of Association of our Company

Term	Description
Memorandum of	Description
Association/ MoA	
Nomination and	Nomination and Remuneration Committee of the Board of Directors
Remuneration Committee	
Non-Executive	Non- executive director of our Company, unless otherwise specified
Director(s)	r. 7,
Promoter	The promoter of our Company, being Dhani Services Limited (formerly Indiabulls Ventures Limited)
Promoter Group	Includes the Promoter and entities covered by the definition under regulation 2 of the SEBI ICDR Regulations
Preference Shares	0.001% compulsorily convertible preference shares of face value of ₹ 10 each
Reformatted Financial	Collectively, the Reformatted Consolidated Financial Information and the
Statements	Reformatted Standalone Financial Information of our Company as at and for the years ended March 31, 2021, March 31, 2020 and March 31, 2019.
Reformatted Standalone Financial Statements	The reformatted standalone financial statements of our Company as at and for the years ended March 31, 2021, March 31, 2020 and March 31, 2019, comprising the reformatted standalone statement of assets and liabilities, the reformatted standalone statement of profit and loss, the reformatted standalone statement of cash flow and
	the reformatted standalone statement of changes in equity and notes thereto, along with other explanatory information for the years then ended, derived from audited financial statements as at and for the year ended March 31, 2021, March 31, 2020 and March 31, 2019, prepared in accordance with Ind-AS.
	The audited standalone financial statements as at and for the year ended March 31, 2021, March 31, 2020 and March 31, 2019, prepared in accordance with the Indian Accounting Standards notified under Section 133 of the Companies Act, 2013, read with Companies (Indian Accounting Standards) Rules 2015 as amended and other accounting principles generally accepted in India, which were approved by our Board on June 18, 2021, June 25, 2020 and April 25, 2019, respectively, form the basis for such Reformatted Standalone Financial Information.
Reformatted Consolidated Financial Statements	The reformatted consolidated financial statements of the Group as at and for the years ended March 31, 2021, March 31, 2020 and March 31, 2019, comprising the reformatted consolidated statement of assets and liabilities, the reformatted consolidated statement of cash flow and the reformatted consolidated statement of changes in equity and notes thereto, along with other explanatory information for the years then ended derived from audited consolidated financial statements as at and for the year ended March 31, 2021, March 31, 2020 and March 31, 2019, prepared in accordance with Ind-AS. The audited consolidated financial statements as at and for the year ended March 31, 2021, March 31, 2020 and March 31, 2019, prepared in accordance with the Indian Accounting Standards notified under Section 133 of the Companies Act, 2013, read
	with Companies (Indian Accounting Standards) Rules 2015 as amended and other accounting principles generally accepted in India, which were approved by our Board on June 18, 2021, June 25, 2020 and April 25, 2019, respectively, form the basis for such Reformatted Consolidated Financial Information.
Registered Office	M-62 & 63, First Floor, Connaught Place, New Delhi – 110 001, India
RoC	Registrar of Companies, National Capital Territory of Delhi and Haryana
Stakeholders Relationship Committee	Stakeholders Relationship Committee of the Board of Directors
Statutory	The statutory auditors of our Company, being Hem Sandeep & Co., Chartered
Auditors/Auditors	Accountants
Subsidiaries	The subsidiaries of our Company in terms of Section 2(87) of the Companies Act, 2013, namely, 1. TranServ 2. IIAL 3. IDSL
	4. Indiabulls Alternate Investments Limited, as a subsidiary of IDSL

Term	Description
Tax Auditors	The tax auditors of our Company, Ajay Sardana Associates
TranServ	TranServ Limited (formerly TranServ Private Limited)
Unaudited Interim	The unaudited interim consolidated financial statements for the quarter and nine-
Consolidated Financial	month period ended December 31, 2021 prepared in accordance with Indian
Statements	Accounting Standard 34, (Ind AS 34) "Interim Financial Reporting" prescribed
	under Section 133 of the Companies Act, 2013 as amended, read with relevant rules
	issued thereunder and other accounting principles generally accepted in India.
Unaudited Interim	Collectively, the Unaudited Interim Consolidated Financial Statements and the
Financial Statements	Unaudited Interim Standalone Financial Statements for the quarter and nine-month
	period ended December 31, 2021.
Unaudited Interim	1
Standalone Financial	month period ended December 31, 2021 prepared in accordance with Indian
Statements	Accounting Standard 34, (Ind AS 34) "Interim Financial Reporting" prescribed
	under Section 133 of the Companies Act, 2013 as amended, read with relevant rules
	issued thereunder and other accounting principles generally accepted in India.
Whole-time Director	The whole-time Director on the Board of Directors our Company

Issue related terms

Term	Description
Abridged Prospectus	The memorandum containing the salient features of the Prospectus
Acknowledgement Slip	The slip or document issued by the Designated Intermediary to an Applicant as proof of registration of the Application Form
Allotment/ Allot/ Allotted	The issue and allotment of the NCDs to successful Applicants pursuant to the Issue
Allotment Advice	The communication sent to the Allottees conveying details of NCDs allotted to the Allottees in accordance with the Basis of Allotment
Allottee(s)	The successful Applicant to whom the NCDs are Allotted, either in full or part, pursuant to the Issue
Applicant/ Investor/ ASBA Applicant	A person who applies for the issuance and Allotment of NCDs pursuant to the terms of the Draft Prospectus and the Application Form
Application	An application to subscribe to the NCDs (whether physical or electronic) offered pursuant to the Issue by submission of a valid Application Form and payment of the Application Amount by any of the modes as prescribed under this Draft Prospectus
Application Amount	The aggregate value of the NCDs applied for as indicated in the Application Form for the Issue
Application Form/ ASBA Form	The form in terms of which the Applicant shall make an offer to subscribe to the NCDs through the ASBA process or through the UPI Mechanism and which will be considered as the Application for Allotment of NCDs in terms of this Draft Prospectus
"ASBA" or "Application Supported by Blocked Amount" or "ASBA Application"	An application (whether physical or electronic) to subscribe to the NCDs offered pursuant to the Issue by submission of a valid Application Form and authorising an SCSB to block the Application Amount in the ASBA Account or to block the Application Amount using the UPI Mechanism, where the Bid Amount will be blocked upon acceptance of UPI Mandate Request by retail individual investors which will be considered as the application for Allotment in terms of this Draft Prospectus
ASBA Account	A bank account maintained by an ASBA Bidder with an SCSB, as specified in the ASBA Form submitted by ASBA Applicants for blocking the Bid Amount mentioned in the ASBA Form and will include a bank account of a retail individual investor linked with UPI, for retail individual investors submitting application value upto ₹ 2,00,000, or any other investment limit, as applicable and prescribed by SEBI from time to time,
Banker(s) to the Issue	Collectively, the Public Issue Account Bank and the Refund Bank
Base Issue Size	₹1,000 million
Basis of Allotment	The basis on which NCDs will be allotted to successful applicants under the Issue and which is described in "Issue Procedure – Basis of Allotment" on page 292.

Description
Centres at which the Designated Intermediaries shall accept the Application Forms, i.e., Designated Branches of SCSB, Specified Locations for Members of the Syndicate, Broker Centres for Registered Brokers, Designated RTA Locations for RTAs and Designated CDP Locations for CDPs
Broker Centres notified by the Stock Exchanges where Applicants can submit the ASBA Forms (including ASBA Forms under UPI in case of UPI Investors) to a Registered Broker. The details of such Broker Centres, along with the names and contact details of the Trading Members are available on the respective websites of the Stock Exchanges at www.bseindia.com and www.nseindia.com
BSE Limited
 Public financial institutions, scheduled commercial banks, and Indian multilateral and bilateral development financial institutions which are authorised to invest in the NCDs; Provident funds and pension funds with minimum corpus of ₹ 250 million, and superannuation funds and gratuity funds, which are authorised to invest in the NCDs; Alternative Investment Funds subject to investment conditions applicable to them under the Securities and Exchange Board of India (Alternative Investment Funds) Regulations, 2012, as amended; Venture Capital Funds registered with SEBI;
 Insurance Companies registered with IRDA;
State industrial development corporations;
 Insurance funds set up and managed by the army, navy, or air force of the Union of India; Insurance funds set up and managed by the Department of Posts, the Union of India; National Investment Fund set up by resolution no. F. No. 2/3/2005-DDII dated November 23, 2005 of the Government of India published in the Gazette of India; Systemically important non-banking financial companies being non-banking financial companies registered with the Reserve Bank of India and having a net worth of more than ₹ 5,000 million as per its last audited financial statements; and Mutual Funds registered with SEBI
• Companies within the meaning of section 2(20) of the Companies Act, 2013;
 Statutory bodies/ corporations and societies registered under the applicable laws in India and authorised to invest in the NCDs; Co-operative banks and regional rural banks;
 Public/private charitable/ religious trusts which are authorised to invest in the NCDs; Scientific and/or industrial research organisations, which are authorized to invest in the NCDs;
 Partnership firms in the name of the partners; Limited liability partnerships formed and registered under the provisions of the Limited Liability Partnership Act, 2008 (No. 6 of 2009); Association of Persons; and
Any other incorporated and/ or unincorporated body of persons
High Net-worth individuals which include Resident Indian individuals or Hindu Undivided Families through the Karta applying for an amount aggregating to above ₹ 10 lakh across all series of NCDs in Issue
Resident Indian individuals or HUFs applying through the Karta, for NCDs for an amount
aggregating up to and including ₹10 Lakh, across all series of NCDs in the Issue and shall
include Retail Individual Investors, who have submitted bid for an amount not more than ₹ 2,00,000, or any other investment limit, as applicable and prescribed by SEBI from time to time, in any of the bidding options in the Issue (including HUFs applying through their
Karta and does not include NRIs) through UPI Mechanism Client identification number maintained with one of the Depositories in relation to the
demat account
The Lead Managers and Consortium Members/ Lead Brokers
The Lead Managers and Consortium Memoers/ Lead Dioxers

Term	Description
(each	
individually, a	
Member	
of the Consortium)	
Consortium	The agreement to be entered into between our Company and Consortium Members / Lead
Agreement / Lead	Brokers and as specified in the Prospectus
Broker Agreement Consortium	As an airiad in the Duagnostus
Members / Lead	As specified in the Prospectus
Brokers	
CDP/ Collecting	A depository participant, as defined under the Depositories Act, 1996, as amended, and
Depository	registered under Section 12(1A) of the SEBI Act and who is eligible to procure
Participant	Applications at the Designated CDP Locations in terms of the SEBI Operational Circular
Coupon/ Interest	The aggregate rate of interest payable in connection with the NCDs in accordance with
Rate	this Draft Prospectus and the Prospectus. For further details, see " <i>Issue Structure</i> " on page 247.
Credit Rating	For the present Issue, the credit rating agency, being Infomerics Valuation and Rating
Agency	Private Limited
CRISIL	CRISIL Limited
Debenture Trustee Agreement	The agreement dated March 29, 2022 entered into between the Debenture Trustee and our Company
Debenture Trust Deed	The trust deed to be entered into between the Debenture Trustee and our Company
Debenture Trustee/ Trustee	Debenture Trustee for the NCD Holders in this Issue being Beacon Trusteeship Limited
Deemed Date of	The date on which the Board of Directors or the Bond Issue Committee approves the
Allotment	Allotment of the NCDs for the Issue or such date as may be determined by the Board of
	Directors or the Bond Issue Committee and notified to the Designated Stock Exchange. The actual Allotment of NCDs may take place on a date other than the Deemed Date of
	Allotment. All benefits relating to the NCDs including interest on NCDs shall be available
	to the NCD Holders from the Deemed Date of Allotment
Demographic	The details of an Applicant, such as his address, bank account details, UPI ID, Permanent
Details	Account Number, Category for printing on refund orders, and occupation which are based
	on the details provided by the Applicant in the Application Form
Depositories Act	The Depositories Act, 1996, as amended
Depository(ies)	National Securities Depository Limited (NSDL) and /or Central Depository Services
DD / D :	(India) Limited (CDSL)
DP / Depository Participant	A depository participant as defined under the Depositories Act
Designated	Such branches of the SCSBs which shall collect the ASBA Applications and a list of which
Branches	is available on
	https://www.sebi.gov.in/sebiweb/other/OtherAction.do?doRecognised=yes or at such
	other website as may be prescribed by SEBI from time to time
Designated CDP	Such locations of the CDPs where Applicants can submit the Application Forms. The
Locations	details of such Designated CDP Locations, along with names and contact details of the Collecting Depository Participants eligible to accept Application Forms are available on
	the respective websites of the Stock Exchange (www.bseindia.com and
	www.nseindia.com) as updated from time to time
Designated Date	The date on which Registrar to the Issue issues instruction to SCSBs for transfer of funds
	from the ASBA Account to the Public Issue Account(s) or to the Refund Account, as
	appropriate, in terms of this Draft Prospectus and the Public Issue Account and Sponsor
	Bank Agreement following which the Board, shall Allot the NCDs to the successful
	Applicants
Designated	Collectively, the Lead Managers, the Consortium Members/Lead Brokers, agents, SCSBs,
Intermediary(ies)	Trading Members, CDPs and RTAs, who are authorised to collect Application Forms from the Applicants in the Issue
	the Applicants in the issue
	In relation to ASBA applicants submitted by Retail Individual Investors where the amount

Term	Description
	was blocked upon acceptance of UPI Mandate Request using the UPI Mechanism, Designated Intermediaries shall mean the CDPs, RTAs, Lead Managers, Consortium Members, Lead Brokers, Trading Members and Stock Exchange where applications have been submitted through the app/web interface as provided in the SEBI Operational Circular
Designated RTA Locations	Such locations of the RTAs where Applicants can submit the Application Forms to RTAs. The details of such Designated RTA Locations, along with names and contact details of the RTAs eligible to accept ASBA Forms and Application Forms submitted using the UPI Mechanism as a payment option for a maximum amount of ₹ 2,00,000, or any other investment limit, as applicable and prescribed by SEBI from time to time, are available on the website of the Stock Exchanges at https://www.bseindia.com/ and
Designated Stock	https://www.nseindia.com/, as updated from time to time BSE Limited
Exchange	
Direct Online Application	An online interface enabling direct applications through UPI by an app based/web interface, by investors to a public issue of debt securities with an online payment facility.
Draft Prospectus	This Draft Prospectus dated March 30, 2022 filed by our Company with the Designated Stock Exchange for receiving public comments in accordance with the provisions of the SEBI NCS Regulations and to SEBI for record purpose
Edelweiss	Edelweiss Financial Services Limited
Face Value	As specified in "Issue Structure" on page 247
Interest/ Coupon	As specified in "Issue Structure" on page 247
Payment Date	
Infomerics	Infomerics Valuation and Rating Private Limited
Issue	Public issue of NCDs by our Company aggregating up to ₹1,000 million with an option to retain oversubscription up to ₹1,000 million, aggregating to ₹2,000 million
Issue Agreement	Agreement dated March 30, 2022 between our Company and the Lead Managers
Issue Closing Date	
Issue Documents/ Transaction Documents	This Draft Prospectus and the Prospectus, read with any notices, corrigenda, addenda thereto, the Abridged Prospectus, the Issue Agreement, Registrar Agreement, Consortium/Lead Broker Agreement, Debenture Trustee Agreement, Public Issue Account and Sponsor Bank Agreement, Tripartite Agreements, Application Form and the Debenture Trust Deed and various other documents, if applicable, and various other documents/agreements/undertakings, entered or to be entered by our Company with Lead Managers and/or other intermediaries for the purpose of this Issue. For further details, see "Material Contracts and Documents for Inspection" on page 305.
Issue Opening Date	[•]
Issue Period	The period between the Issue Opening Date and the Issue Closing Date inclusive of both days during which prospective Applicants may submit their Application Forms
Lead Managers/ LMs	Edelweiss Financial Services Limited and Trust Investment Advisors Private Limited
Market Lot	One NCD
NCDs	Secured redeemable non-convertible debentures of face value of ₹ 1,000 each
NCD Holder/ Debenture Holder(s)/ Bond Holder(s)	Holder of secured redeemable non-convertible debentures of face value of ₹ 1,000 each
OCB or Overseas Corporate Body	A company, partnership, society or other corporate body owned directly or indirectly to the extent of at least 60% (sixty percent) by NRIs including overseas trusts, in which not less than 60% (sixty percent) of beneficial interest is irrevocably held by NRIs directly or indirectly and which was in existence on October 3, 2003 and immediately before such date had taken benefits under the general permission granted to OCBs under the FEMA. OCBs are not permitted to invest in the Issue
Offer Document	This Draft Prospectus and the Prospectus
Prospectus	The Prospectus to be filed with the RoC in accordance with the SEBI NCS Regulations, containing inter alia the Coupon Rate for the NCDs and certain other information
Public Issue Account	An account opened with the Banker(s) to the Issue to receive monies for allotment of NCDs from the ASBA Accounts on the Designated Date

Term	Description
Public Issue	As specified in the Prospectus
Account	
Bank	
Public Issue Account and	The agreement dated [●] entered into amongst our Company, the Registrar to the Issue, the Lead Manager, the Public Issue Account Bank, the Sponsor Bank for collection of the
Sponsor Bank	Application Amounts from ASBA Accounts under the UPI Mechanism and the Refund
Agreement	Bank for collection of the Application Amounts from ASBA Accounts and where
	applicable remitting refunds, if any, to such Applicants, on the terms and conditions thereof
Record Date	The record date for payment of interest in connection with the NCDs or repayment of principal in connection therewith shall be 15 days prior to the date on which interest is due
	and payable, and/or the date of redemption or such other date as may be determined by the
	Board of Directors or the Bond Issue Committee from time to time in accordance with the applicable law. Provided that trading in the NCDs shall remain suspended between the
	aforementioned Record Date in connection with redemption of NCDs and the date of
	redemption or as prescribed by the Stock Exchanges, as the case may be.
	In case Record Date falls on a day when Stock Exchanges are having a trading holiday, the immediate subsequent trading day will be deemed as the Record Date.
Recovery Expense Fund / REF	Our Company has already created a recovery expense fund in the manner as specified by SEBI in circular no. SEBI/HO/MIRSD/CRADT/CIR/P/2020/207 dated October 22, 2020
	as amended from time to time and Regulation 11 of the SEBI NCS Regulations with the
	Designated Stock Exchange and informed the Debenture Trustee regarding the creation of such fund. For further details please see " <i>Terms of the Issue</i> " on page 252
Redemption	The principal amount of the NCDs along with interest accrued on them, if any, as on the
Amount	Redemption Date. For further details please see "Terms of the Issue" on page 252
Redemption Date	The date on which our Company is liable to redeem the NCDs in full
Refund Account	Account opened with the Refund Bank from which refunds, if any, of the whole or any part of the Application Amount shall be made and as specified in this Draft Prospectus
Refund Bank(s)	As specified in the Prospectus
Register of	The Register of debenture holders maintained by the Issuer in accordance with the
Debenture Holders	provisions of the Companies Act, 2013
Registered Broker or Brokers	Stock brokers registered with SEBI under the Securities and Exchange Board of India (Stock Brokers) Regulations, 1992, as amended and the stock exchanges having
OI DIORCIS	nationwide terminals, other than the Members of the Consortium/Lead Broker and eligible
	to procure Applications from Applicants
Registrar to the	KFIN Technologies Limited (formerly known as KFin Technologies Private Limited)
Issue/ Registrar /	, , , , , , , , , , , , , , , , , , , ,
RTA / Share	
Transfer Agent	
Registrar	Agreement dated March 29, 2022 entered into between our Company and the Registrar to
Agreement	the Issue, in relation to the responsibilities and obligations of the Registrar to the Issue
C	pertaining to the Issue
Security	As specified under "Terms of the Issue" on page 252
Series Self-Certified	As specified in the Prospectus The banks which are registered with SERI under the Securities and Evchange Board of
Syndicate Banks or	The banks which are registered with SEBI under the Securities and Exchange Board of India (Bankers to an Issue) Regulations, 1994, as amended, and offer services in relation
SCSBs	to ASBA and UPI, a list of which is available on
20000	http://www.sebi.gov.in/sebi_data/attachdocs/1365051213899.html and
	https://sebi.gov.in/sebiweb/other/OtherAction.do?doRecognisedFpi=yes&intmId=40 for
	UPI, updated from time to time or at such other website as may be prescribed by SEBI
Specified	from time to time Bidding Centres at which the Designated Intermediaries shall accept the Application
Cities/Specified	Forms, i.e., Designated Branches of SCSB, Specified Locations for Consortium Members,
Locations	Broker Centres for Trading Members, Designated RTA Locations for RTAs and
	Designated CDP Locations for CDPs.
Sponsor Bank	A Banker to the Issue, registered with SEBI, which is appointed by the Issuer to act as a
	conduit between the Stock Exchanges and NPCI in order to push the mandate collect

Term	Description
	requests and / or payment instructions of the retail individual investors into the UPI for retail individual investors applying through the app/web interface of the Stock Exchange(s) with a facility to block funds through UPI Mechanism for application value upto ₹ 2,00,000, or any other investment limit, as applicable and prescribed by SEBI from time to time, and carry out any other responsibilities in terms of the SEBI Operational Circular
Stock Exchanges	BSE and NSE
Syndicate or Members of the Syndicate	Collectively, the Consortium Members/ Lead Brokers appointed in relation to the Issue
Syndicate ASBA Application Locations	ASBA Applications through the Lead Managers, Consortium Members/Lead Brokers or the Trading Members of the Stock Exchanges only in the Specified Cities
Syndicate ASBA	Applications through the Members of the Syndicate or the Designated Intermediaries
Syndicate SCSB Branches	In relation to ASBA Applications submitted to a Member of the Syndicate, such branches of the SCSBs at the Syndicate ASBA Application Locations named by the SCSBs to receive deposits of the Application Forms from the members of the Syndicate, and a list of which is available on http://www.sebi.gov.in/sebi_data/attachdocs/1365051213899.html or at such other website as may be prescribed by SEBI from time to time
Tier I capital	For Fiscal 2021: "Tier I Capital" means owned fund as reduced by investment in shares of other non-banking financial companies including housing finance companies and in shares, debentures, bonds, outstanding loans and advances including hire purchase and lease finance made to and deposits with subsidiaries and companies in the same group exceeding, in aggregate, ten per cent of the owned fund
	For Fiscal 2019 and 2020: "Tier-I capital" means owned fund as reduced by investment in shares of other housing finance companies and in shares, debenture, bonds, outstanding loans and advances including hire purchase and lease finance made to and deposits with subsidiaries and companies in the same group exceeding, in aggregate, ten percent of the owned fund For Fiscal 2021
Tier II capital	"Tier II Capital" means: (a) preference shares other than those which are compulsorily convertible into equity; (b) revaluation reserves at discounted rate of 55%; (c) General Provisions (including that for Standard Assets) and loss reserves to the extent these are not attributable to actual diminution in value or identifiable potential loss in any specific asset and are available to meet unexpected losses, to the extent of one and one fourth percent of risk weighted assets; (d) hybrid debt capital instruments; (e) subordinated debt; to the extent the aggregate does not exceed Tier I capital
	For Fiscal 2019 and 2020: "Tier II Capital" means: (a) preference shares other than those which are compulsorily convertible into equity; (b) revaluation reserves at discounted rate of 55%; (c) General Provisions (including that for Standard Assets) and loss reserves to the extent these are not attributable to actual diminution in value or identifiable potential loss in any specific asset and are available to meet unexpected losses, to the extent of one and one fourth percent of risk weighted assets; (d) hybrid debt capital instruments; (e) subordinated debt; and (f) perpetual debt instruments issued by a systemically important non- deposit taking non-banking financial company which is in excess of what qualifies for Tier I Capital, to the extent the aggregate does not exceed Tier I capital
Tenor	Tenor shall mean the tenor of the NCDs as specified in the Prospectus

Term	Description
Transaction	The acknowledgement slip or document issued by any of the Designated Intermediary to
Registration Slip or TRS	an Applicant upon demand as proof of registration of the Application Form
Trading Members	Intermediaries registered with a Broker under the SEBI (Stock Brokers) Regulations, 1992 and/or with the Stock Exchange under the applicable byelaws, rules, regulations, guidelines, circulars issued by Stock Exchange from time to time and duly registered with the Stock Exchange for collection and electronic upload of Application Forms on the electronic application platform provided by the Stock Exchange
Tripartite Agreements	Tripartite agreement dated April 11, 2018 among our Company, the Registrar and CDSL and tripartite agreement dated May 18, 2017 among our Company, the Registrar and NSDL
"UPI" or "UPI Mechanism"	Unified Payments Interface mechanism in accordance with SEBI Operational Circular, as amended from time to time, to block funds for application value upto ₹ 2,00,000, or any other investment limit, as applicable and prescribed by SEBI from time to time, submitted through intermediaries, namely the Registered Stock brokers, Registrar and Transfer Agent and Depository Participants
UPI ID	Identification created on the UPI for single-window mobile payment system developed by the National Payments Corporation of India
"UPI Mandate Request" or "Mandate Request"	A request initiated by the Sponsor Bank on the Retail Individual Investor to authorise blocking of funds in the relevant ASBA Account through the UPI mobile app/web interface (using UPI Mechanism) equivalent to the bid amount and subsequent debit of funds in case of allotment
Wilful Defaulter	Includes wilful defaulters as defined under Regulation 2 of the Securities and Exchange Board of India (Issue of Capital and Disclosure Requirements) Regulations, 2018
Working Day(s)	Working Day means all days on which commercial banks in Mumbai are open for business. In respect of announcement or bid/issue period, working day shall mean all days, excluding Saturdays, Sundays and public holidays, on which commercial banks in Mumbai are open for business. Further, in respect of the time period between the bid/issue closing date and the listing of the non-convertible securities on the stock exchanges, working day shall mean all trading days of the stock exchanges for non-convertible securities, excluding Saturdays, Sundays and bank holidays, as specified by SEBI.

Conventional and general terms or abbreviation

Term/Abbreviation	Description/ Full Form
AGM	Annual General Meeting
AIF	An alternative investment fund as defined in and registered with SEBI under the Securities and Exchange Board of India (Alternative Investment Funds)
	Regulations, 2012 as amended from time to time
AS	Accounting Standards issued by Institute of Chartered Accountants of India
ASBA	Application Supported by Blocked Amount
AUM	Asset Under Management
CAGR	Compounded Annual Growth Rate and is calculated by dividing the value at the end of the period in question by corresponding value at the beginning of that period, and raiding the result to the power of one divided by the period length, and subtracting one from the subsequent result
CDSL	Central Depository Services (India) Limited
CIN	Corporate Identification Number
Companies Act/ Act	The Companies Act, 1956 or the Companies Act 2013, to the extent notified by the Ministry of Corporate Affairs and in force as on the date, as the case may be, as amended and replaced from time to time
Companies Act, 1956	Companies Act, 1956, as amended and as applicable
Companies Act, 2013	The Companies Act, 2013, as amended
CRAR	Capital to Risk-Weighted Assets Ratio
CRPC	Code of Criminal Procedure, 1973, as amended
CSR	Corporate Social Responsibility
ECB	External Commercial Borrowings

Term/Abbreviation	Description/ Full Form
ECS	Electronic Clearing Scheme
Depositories Act	Depositories Act, 1996, as amended
Depository(ies)	CDSL and NSDL
DIN	Director Identification Number
DP/ Depository	Depository Participant as defined under the Depositories Act
Participant	2 opository Turtuo punto us definida unider tuto 2 opositorios 1100
DRR	Debenture Redemption Reserve
DT Circular	SEBI Circular no. SEBI/HO/MIRSD/CRADT/CIR/P/2020/218 dated November 3,
DI Circulai	2020 titled "Creation of Security in issuance of listed debt securities and 'due diligence' by debenture trustee(s)"
EGM	Extraordinary General Meeting
FCNR	Foreign Currency Non-Repatriable
FDI	Foreign Direct Investment
FDI Policy	The Government policy, rules and the regulations (including the applicable
•	provisions of the FEMA Non-Debt Rules) issued by the Government of India prevailing on that date in relation to foreign investments in our Company's sector of business as amended from time to time
FEMA	Foreign Exchange Management Act, 1999, as amended
Financial Year/ Fiscal/	Period of 12 months ended March 31 of that particular year and as at March 31 of
FY	that particular year
FIR	First Information Report
GDP	Gross Domestic Product
GoI or Government	Government of India
HNI	High Net worth Individual
HUF	Hindu Undivided Family
ICAI	Institute of Chartered Accountants of India
IFRS	International Financial Reporting Standards
Income Tax Act	Income Tax Act, 1961, as amended
Income Tax Rules	Income Tax Rules, 1962, as amended
India	Republic of India
IND AS / Ind AS	Indian accounting standards, as specified under Section 133 of the Companies Act, 2013, read with Rule 3 of the Companies (Indian Accounting Standard) Rules, 2015, as amended
Indian GAAP	Generally Accepted Accounting Principles followed in India, including the accounting standards specified under Section 133 of the Companies Act, 2013, read with Rule 3 of the Companies (Indian Accounting Standard) Rules, 2015, as amended
IPC	The Indian Penal Code, 1860, as amended
IRDA	Insurance Regulatory and Development Authority
IT	Information Technology
MCA	Ministry of Corporate Affairs, GoI
MoF	Ministry of Finance, GoI
NACH	National Automated Clearing House
NBFC	Non-Banking Financial Company, as defined under applicable RBI guidelines
NEFT	National Electronic Fund Transfer
Negotiable Instruments Act	Negotiable Instruments Act, 1881, as amended
NPA	Non-Performing Assets
NRI or "Non-Resident"	A person resident outside India, as defined under the FEMA
NSDL	National Securities Depository Limited
NSE	National Stock Exchange of India Limited
p.a.	Per annum
PAN	Permanent Account Number
PAT	Profit After Tax
PCG	Partial Credit Enhancement Guarantee
QIP	Qualified Institutions Placement
-	Reserve Bank of India

Term/Abbreviation	Description/ Full Form					
RBI Act	Reserve Bank of India Act, 1934, as amended					
RTGS	Real Time Gross Settlement					
SARFAESI Act	Securitisation & Reconstruction of Financial Assets and Enforcement of Security					
	Interest Act, 2002, as amended					
SEBI	Securities and Exchange Board of India					
SEBI Act	Securities and Exchange Board of India Act, 1992, as amended					
SEBI ICDR Regulations	Securities and Exchange Board of India (Issue of Capital and Disclosure					
	Requirements) Regulations, 2018, as amended					
SEBI Listing Regulations	Securities and Exchange Board of India (Listing Obligations and Disclosure					
	Requirements) Regulations, 2015, as amended					
SEBI NCS Regulations	Securities and Exchange Board of India (Issue and Listing of Non-Convertible					
	Securities) Regulations, 2021, as amended					
SEBI Operational	Circular no. SEBI/HO/DDHS/P/CIR/2021/613 dated August 10, 2021 issued by					
Circular	SEBI					
WCDL	Working Capital Demand Loan					

Business/ Industry related terms

Term/Abbreviation	Description/ Full Form					
Adjusted CRAR	Adjusted capital to risk (weighted) assets ratio (Considering nil risk weightage on					
	mutual fund investments)					
ASSOCHAM	The Associated Chambers of Commerce and Industry of India					
ALM	Asset Liability Management					
CAGR	Compounded Annual Growth Rate					
CIBIL	Credit Information Bureau (India) Limited					
CRISIL Report	NBFC Report 2021 dated October 2021 issued by CRISIL Limited in Mumbai					
ECB	External Commercial Borrowings					
ECL	Expected Credit Losses					
EMI	Equated monthly instalment					
FSI	Floor Space Index					
KYC	Know Your Customer					
LAP	Loan Against Property					
Loan Book/AUM	Aggregate of loan assets on the balance sheet of the Company / Loan book as per Reformatted Financial Statements under IND AS and excludes loan assets sold under direct assignment					
LTV	Loan-to-value ratio					
Net NPAs	Gross NPAs less provisions for NPAs					
PMLA	Prevention of Money Laundering Act, 2002, as amended					
ROE	Return on Equity					
SCB	Scheduled Commercial Bank					
Stage 1 Asset	Stage 1 Assets includes financial instruments that have not had a significant increase in credit risk since initial recognition or that have low credit risk at the reporting date as defined under IND AS					
Stage 1 Provision	Stage 1 provision are 12-month ECL on Stage 1 Assets resulting from default events that are possible within 12 months after the reporting date as defined under IND AS					
Stage 2 Asset	Stage 2 Assets includes financial instruments that have had a significant increase in credit risk since initial recognition but that do not have objective evidence of impairment as defined under IND AS					
Stage 2 Provision	Stage 2 provision are life time ECL resulting from all default events that are possible over the expected life of the Stage 2 Assets as defined under IND AS					
Stage 3 Asset	Stage 3 Assets includes financial assets that have objective evidence of impairment at the reporting date as defined under IND AS					
Stage 3 Provision	Stage 3 provision are life time ECL resulting from all default events that are possible over the expected life of the Stage 3 Assets as defined under IND AS					
Gross NPAs/GNPAs	Aggregate of receivable from financing business considered as non-performing assets (secured and unsecured which has been shown as part of short term loans and advances and long term loans and advances) and non performing quoted and					

Term/Abbreviation	Description/ Full Form				
	unquoted credit substitute forming part of stock in trade				
UIDAI	Unique Identification Authority of India				

Notwithstanding anything contained herein, capitalised terms that have been defined in "Capital Structure", "Regulations and Policies", "History and other Corporate Matters", "Statement of Tax Benefits", "Our Management", "Financial Statements", "Financial Indebtedness", "Outstanding Litigations and Defaults", "Issue Procedure" and "Main Provisions of the Articles of Association of our Company" on pages 76, 148, 144, 88, 164, 193, 195, 212, 268 and 299 respectively will have the meanings ascribed to them in such sections.

CERTAIN CONVENTIONS, USE OF FINANCIAL, INDUSTRY AND MARKET DATA AND CURRENCY OF PRESENTATION

Certain Conventions

All references in this Draft Prospectus to "India" are to the Republic of India and its territories and possessions and all references to the "Government", the "Central Government" or the "State Government" are to the Government of India, central or state, as applicable.

Unless stated otherwise, all references to page numbers in this Draft Prospectus are to the page numbers of this Draft Prospectus.

Presentation of Financial Information

Our Company's financial year commences on April 1 of the immediately preceding calendar year and ends on March 31 of that particular calendar year, so all references to a particular financial year or fiscal are to the 12 month period commencing on April 1 of the immediately preceding calendar year and ending on March 31 of that particular calendar year. Unless the context requires otherwise, all references to a year in this Draft Prospectus are to a calendar year and references to a Fiscal/FiscalYear are to the year ended on March 31 of that calendar year.

Our Company publishes its financial statements in Rupees. Our Company's financial statements as at and for the years ended March 31, 2021, March 31, 2020 and March 31, 2019 have been prepared in accordance Ind AS.

The Reformatted Financial Statements and the Unaudited Interim Financial Statements are included in this Draft Prospectus. The reports on the Reformatted Financial Statements and the Unaudited Interim Financial Statements, as issued by the Statutory Auditors, Hem Sandeep and Co., Chartered Accountants, of our Company, are included in this Draft Prospectus in "Financial Statements" on page 193.

Any discrepancies in the tables included herein between the amounts listed and the totals thereof are due to rounding off.

Unless stated otherwise, the financial data for (i) the nine-months period ended December 31, 2021 is derived from the nine-month Unaudited Interim Financial Statements included in this Draft Prospectus and (ii) the financial years ended on March 31, 2021, March 31, 2020 and March 31, 2019 is derived from the Reformatted Financial Statements included in this Draft Prospectus.

Unless stated otherwise and unless the context requires otherwise, the financial data used in this Draft Prospectus is on a consolidated basis.

Further, the Unaudited Interim Financial Statements for the quarter and nine-months period ended December 31, 2021, have been reviewed by our Statutory Auditor and they have issued a limited review report dated March 25, 2022 based on their review conducted in accordance with Standard on Review Engagement (SRE) 2410 issued by the ICAI. The Unaudited Interim Financial Statements are not indicative of full year results and are not comparable with annual financial information.

There are significant differences between Ind AS, Indian GAAP, US GAAP and IFRS. We urge you to consult your own advisors regarding such differences and their impact on our financial data. Accordingly, the degree to which the Reformatted Financial Statements included in this Draft Prospectus will provide meaningful information is entirely dependent on the reader's level of familiarity with Ind AS. Any reliance by persons not familiar with Indian accounting practices on the financial disclosures presented in this Draft Prospectus should accordingly be limited.

Non-GAAP Financial Measures

Net worth, Financial Assets (excluding cash and cash equivalents) and Investments, Non-Financial Assets (excluding property, plant and equipment and other intangible assets), Financial Liabilities (excluding debt securities, borrowing (other then debt securities and subordinated liabilities) and Total Debt/Total Equity (together, "Non-GAAP Financial Measures"), presented in this Draft Prospectus are supplemental measure of our performance and liquidity that is not required by, or presented in accordance with, Ind AS, Indian GAAP, IFRS or US GAAP. Further, these Non-GAAP Measures are not a measurement of our financial performance or liquidity under Ind AS, Indian GAAP, IFRS or US GAAP and should not be considered in isolation or construed as an

alternative to cash flows, profit/ (loss) for the years/ period or any other measure of financial performance or as an indicator of our operating performance, liquidity, profitability or cash flows generated by operating, investing or financing activities derived in accordance with Ind AS, Indian GAAP, IFRS or US GAAP. In addition, these non-GAAP measures are not standardised terms, hence a direct comparison of these Non-GAAP Measures between companies may not be possible. Other companies in financial services industry may calculate these Non-GAAP Measures differently from us, limiting its usefulness as a comparative measure. Although such Non-GAAP Measures are not a measure of performance calculated in accordance with applicable accounting standards, our Company's management believes that they are useful to an investor in evaluating us as they are widely used measures to evaluate a company's operating performance.

Currency and Unit of Presentation

In this Draft Prospectus, references to "₹", "Indian Rupees", "INR", "Rs." and "Rupees" are to the legal currency of India, references to "US\$", "USD", and "U.S. Dollars" are to the legal currency of the United States of America, as amended from time to time. Except as stated expressly, for the purposes of this Draft Prospectus, data will be given in ₹ in million.

Certain figures contained in this Draft Prospectus, including financial information, have been subject to rounding adjustments. Unless set out otherwise, all figures in decimals, including percentage figures, have been rounded off to two decimal points. In certain instances, (i) the sum or percentage change of such numbers may not conform exactly to the total figure given; and (ii) the sum of the numbers in a column or row in certain tables may not conform exactly to the total figure given for that column or row. Further, any figures sourced from third party industry sources may be rounded off to other than two decimal points to conform to their respective sources.

Industry and Market Data

Any industry and market data used in this Draft Prospectus consists of estimates based on data reports compiled by Government bodies, professional organisations and analysts, data from other external sources including CRISIL, available in the public domain and knowledge of the markets in which we compete. These publications generally state that the information contained therein has been obtained from publicly available documents from various sources believed to be reliable, but it has not been independently verified by us, its accuracy and completeness is not guaranteed, and its reliability cannot be assured. Although we believe that the industry and market data used in this Draft Prospectus is reliable, it has not been independently verified by us. The data used in these sources may have been reclassified by us for purposes of presentation. Data from these sources may also not be comparable. The extent to which the industry and market data presented in this Draft Prospectus is meaningful depends on the reader's familiarity with and understanding of the methodologies used in compiling such data. There are no standard data gathering methodologies in the industry in which we conduct our business and methodologies and assumptions may vary widely among different market and industry sources.

Given that we have compiled, extracted and reproduced data from external sources, including third parties, trade, industry or general publications, we accept responsibility for accurately reproducing such data. However, neither we nor the Lead Managers have independently verified this data and neither we nor the Lead Managers make any representation regarding the accuracy of such data. Similarly, while we believe our internal estimates to be reasonable, such estimates have not been verified by any independent sources and neither we nor the Lead Managers can assure potential investors as to their accuracy.

Exchange Rates

The exchange rates Rupees (₹) vis-a-vis of USD, as of December 31, 2021, March 31, 2021, 2020 and 2019 are provided below:

Currency	December 31, 2021	March 31, 2021	March 31, 2020	March 31, 2019	
1 USD	74.30	73.50	75.39	69.17	

Source: https://www.fbil.org.in/#/home and https://www.rbi.org.in/scripts/ReferenceRateArchive.aspx

In the event that March 31 of any of the respective years is a public holiday, the previous calendar day not being a public holiday has been considered.

The above exchange rates are for the purpose of information only and may not represent the rates used by the Company for purpose of preparation or presentation of its financial statements. The rates presented are not a guarantee that any person could have on the relevant date converted any amounts at such rates or at all.

FORWARD-LOOKING STATEMENTS

Certain statements contained in this Draft Prospectus that are not statements of historical fact constitute "forward-looking statements". Investors can generally identify forward-looking statements by terminology such as "aim", "anticipate", "believe", "continue", "could", "estimate", "expect", "intend", "may", "objective", "plan", "potential", "project", "pursue", "shall", "seek", "should", "will", "would", or other words or phrases of similar import. Similarly, statements that describe our strategies, objectives, plans or goals are also forward-looking statements. However, these are not the exclusive means of identifying forward-looking statements.

All statements regarding our expected financial conditions, results of operations, business plans and prospects are forward-looking statements. These forward-looking statements include statements as to our business strategy, planned projects, revenue and profitability, new business and other matters discussed in this Draft Prospectus that are not historical facts. These forward-looking statements contained in this Draft Prospectus (whether made by our Company or any third party), are predictions and involve known and unknown risks, uncertainties, assumptions and other factors that may cause the actual results, performance or achievements of our Company to be materially different from any future results, performance or achievements expressed or implied by such forward-looking statements or other projections. All forward-looking statements are subject to risks, uncertainties and assumptions about us that could cause actual results to differ materially from those contemplated by the relevant forward-looking statement. Important factors that could cause actual results to differ materially from our expectations include, among others:

- the impact of COVID-19 pandemic on the economy, our business and operations;
- our ability to manage our credit quality;
- interest rates and inflation in India;
- volatility in interest rates for our lending and investment operations as well as the rates at which our Company borrows from banks/financial institution;
- general, political, economic, social and business conditions in Indian and other global markets;
- our ability to successfully implement our strategy, growth and expansion plans;
- competition from our existing as well as new competitors;
- change in the government regulations and/or directions issued by the RBI in connection with NBFCs;
- availability of adequate debt and equity financing at commercially acceptable terms;
- performance of the Indian debt and equity markets;
- our ability to comply with certain specific conditions prescribed by the GoI in relation to our business changes in laws and regulations applicable to companies in India, including foreign exchange control regulations in India; and
- other factors discussed in this Draft Prospectus, including under the chapter "Risk Factors" on page 19.

All forward-looking statements are subject to risks, uncertainties and assumptions about our Company that could cause actual results and valuations to differ materially from those contemplated by the relevant statement. Additional factors that could cause actual results, performance or achievements to differ materially include, but are not limited to, those discussed in "Our Business" "Industry Overview" and "Outstanding Litigations and Defaults" on pages 119, 105 and 212 respectively.

The forward-looking statements contained in this Draft Prospectus are based on the beliefs of management, as well as the assumptions made by, and information currently available to management. Although our Company believes that the expectations reflected in such forward-looking statements are reasonable as of the date of this Draft Prospectus, our Company cannot assure investors that such expectations will prove to be correct. Given these uncertainties, investors are cautioned not to place undue reliance on such forward-looking statements. If any of these risks and uncertainties materialise, or if any of our underlying assumptions prove to be incorrect, our actual results of operations or financial condition could differ materially from that described herein as anticipated, believed, estimated or expected. All subsequent forward-looking statements attributable to us are expressly qualified in their entirety by reference to these cautionary statements.

Neither the Lead Managers, our Company, its Directors and its officers, nor any of their respective affiliates or associates have any obligation to update or otherwise revise any statements reflecting circumstances arising after the date hereof or to reflect the occurrence of underlying events, even if the underlying assumptions do not come to fruition. In accordance with the SEBI NCS Regulations, our Company and the Lead Managers will ensure that investors in India are informed of material developments between the date of filing this Draft Prospectus, the date of filing the Prospectus with the RoC, the date of the Allotment and the date of obtaining listing and trading approval for the NCDs.

SECTION II-RISK FACTORS

Prospective investors should carefully consider all the information in this Draft Prospectus, including the risks and uncertainties described below, and under the section "Our Business" on page 119 and under "Financial Statements" on page 193, before making an investment in the NCDs. The risks and uncertainties described in this section are not the only risks that we currently face. Additional risks and uncertainties not known to us or that we currently believe to be immaterial may also have an adverse effect on our business prospects, results of operations, cash flows and financial condition. The following risk factors are determined on the basis of their materiality. In determining the materiality of risk factors, we have considered risks which may not be material individually but may be material when considered collectively, which may have a qualitative impact though not quantitative, which may not be material at present but may have a material impact in the future. Additional risks, which are currently unknown, if materializes, may in the future have a material adverse effect on our business, financial condition and results of operations. If any of the following or any other risks actually occur, our business prospects, results of operations, cash flows and financial condition could be adversely affected and the price of and the value of your investment in the NCDs could decline and you may lose all or part of your redemption amounts and/or interest amounts. You should consult your own tax, financial and legal advisors about the particular consequences of an investment in the NCDs.

The financial and other related implications of risks concerned, wherever quantifiable, have been disclosed below. However, there are certain risk factors where the effect is not quantifiable and hence has not been disclosed in the below risk factors. The numbering of risk factors has been done to facilitate ease of reading and reference and does not in any manner indicate the importance of one risk factor over another.

In this section, unless the context otherwise requires, a reference to "our Company", is a reference to Dhani Loans and Services Limited. Unless otherwise specifically stated in this section, financial information included in this section have been derived from our Reformatted Financial Statements.

Investors are advised to read the following risk factors carefully before making an investment in the NCDs offered in this Issue. You must rely on your examination of our Company and this Issue, including the risks and uncertainties involved.

A. Risk Factors Relating to our Company

1. Outbreak of the novel coronavirus could have a significant effect on our results of operations and could negatively impact our business, revenues, financial condition and result of operations.

The World Health Organization declared the 2019 novel coronavirus ("COVID-19") outbreak a Public Health Emergency of International Concern on January 30, 2020, and a pandemic on March 11, 2020. On March 14, 2020, India declared COVID -19 as a "notified disaster" and imposed a nationwide lockdown as announced on March 24, 2020. The rapid outbreak of the COVID-19 pandemic has severely impacted the physical and financial health of the people across the globe and our business could be materially and adversely affected by the outbreak of the present public health epidemics. To prevent the contagion in the country, multiple phases of nationwide lockdown were announced by the Government of India. A slowdown in global economic growth or in economic growth in India (including as a result of the COVID-19 pandemic) could exert downward pressure on the demand for our products and services, which could have an adverse effect on our business, cash flows, financial condition and results of operations. It is anticipated that these impacts will continue for some time. While progressive relaxations have been granted for movement of goods and people within the country, and for cautious re-opening of businesses and offices, nation-wide or regional lockdowns may be re-introduced in the future. Further, while the Government has initiated vaccination drives for COVID-19 in a phased manner across various States, any delay or unfavourable outcome associated with such vaccines may have an adverse impact on the relaxations granted by the Government.

Amongst various measures announced to mitigate the economic impact from the COVID -19 pandemic, the Reserve Bank of India issued circulars dated March 27, 2020, April 17, 2020 and May 23, 2020 (the "RBI Circulars") allowing lending institutions to offer a moratorium to customers on payment of instalments falling due between March 1, 2020 and August 31, 2020. Our Company has reviewed these RBI Circulars and implemented certain policies and procedures in order to implement these measures to its customers. Given that the COVID-19 Pandemic and its impact remain a rapidly dynamic situation, the actual impact on our Company's loans and advances will depend on future developments, including, among

other things, any new information concerning the severity of the COVID -19 pandemic and any action to contain its spread or mitigate its impact. While, our Company continue to monitor the developments of the COVID-19 situation closely, assess and respond proactively to minimize any adverse impacts on the financial position, cash flows and operating results of our Company, it is possible that the Company's business, financial condition and results of operations could be adversely affected due to the COVID-19 pandemic. If the COVID-19 situation persists or worsens, it may adversely impact our Company's business and the financial condition. Additionally, on May 5, 2021 the RBI notified the "Resolution Framework – 2.0: Resolution of Covid-19 related stress of Individuals and Small Businesses" (the "Resolution Framework 2.0"), providing a window for lenders to implement resolution plans with the objective of alleviating the potential stress to individual borrowers and small businesses.

2. High levels of customer defaults and the resultant non-performing assets could adversely affect our Company's business, financial condition, results of operations and future financial performance.

Our Company's business comprises personal, business and other loans; and accordingly, our Company is subject to risks of customer default which includes default or delays in repayment of principal and/or interest on the loans our Company provides to its customers. Additionally, we offer unsecured loans targeted at a wide range of customers that meet our eligibility criteria. Defaults or delays in repayment of loans, particularly unsecured loans, could materially impact our business, financial condition and results of operations. Customers may default on their obligations as a result of various factors, including certain external factors, which may not be within our Company's control such as developments in the Indian economy and the real estate market, movements in global markets, changes in interest rates and changes in regulations. Any negative trends or financial difficulties affecting our Company's customers could increase the risk of their default. Customers could also be adversely affected by factors such as bankruptcy, lack of liquidity, lack of business and operational failure. If customers fail to repay loans in a timely manner or at all, our Company's financial condition and results of operations will be adversely impacted. To the extent our Company is not able to successfully manage the risks associated with lending to these customers, it may become difficult for our Company to make recoveries on these loans. In addition, our Company may experience higher delinquency rates due to prolonged adverse economic conditions or a sharp increase in interest rates. An increase in delinquency rates could result in a reduction in our Company's total revenue from its operations, while increasing costs as a result of the increased expenses required to service and collect delinquent loans, and make loan loss provisions as per applicable regulations. Our Company may also be required to make additional provisions in respect of loans to such customers in accordance with applicable regulations and, in certain cases, may be required to write-off such loans.

Our Company has in the past faced certain instances of customers defaulting and/or failing to repay dues in connection with loans or finance provided by our Company. Our Company had in certain instances initiated legal proceedings to recover the dues from its delinquent customers. For further details in relation to litigations, see "Outstanding Litigation and Defaults" on page 212. Customer defaults could also adversely affect our Company's levels of NPAs and provisions made for its NPAs, which could in turn adversely affect our Company's operations, cash flows and profitability. Our Company's gross NPAs as at March 31, 2019, March 31, 2020 and March 31, 2021 was ₹ 841.30 million, ₹ 909.50 million and ₹ 4,270.15 million, respectively. As at March 31, 2021, our gross NPAs as a percentage of our loan book was 10.26%, and as at March 31, 2020, and March 31, 2019, our gross NPAs as a percentage of our loan book was 1.93% and 0.79% respectively. As at March 31, 2021, our net NPAs (which reflect our gross NPAs less provisions for NPAs, except counter-cyclical provision) as a percentage of our loan book was 2.50%, and as at March 31, 2020 and March 31, 2019, our net NPAs (which reflect our gross NPAs less provisions for NPAs, except counter-cyclical provision) as a percentage of our loan book was 0.74% and 0.25%, respectively.

Moreover, as our Company's loan portfolio as per Ind AS matures, our Company may experience increased defaults in principal or interest repayments. Thus, if our Company is not able to control or reduce its level of NPAs, the overall quality of its loan portfolio as per Ind AS may deteriorate and its results of operations may be adversely affected. Our Company's Stage 3 Provision was ₹ 3,311.32 million as at March 31, 2021 and our Company's total provisions for its NPAs was ₹ 563.52 million in Fiscal 2020 and ₹ 578.16 million in Fiscal 2019, and its provisioning coverage ratio (i.e., Stage 3 Assets for which Stage 3 Provision had been created/ gross NPAs for which provisions had been created) was 77.55%, 61.96% and 68.72%, respectively, during these periods, which may not be comparable to that of other similar financial institutions. Moreover, there can be no assurance that there will be no further deterioration in our Company's provisioning coverage ratio or that the percentage of NPAs that our Company will be able to

recover will be similar to its past experience in recovering its NPAs. In the event of any further deterioration in the quality of our Company's loan portfolio as per Ind AS, there could be further adverse impact on its results of operations. Defaults for a period of more than 90 days result in such loans being classified as "non-performing". If our Company is unable to effectively monitor credit appraisal, portfolio monitoring and recovery processes and the related deterioration in the credit quality of its loan portfolio as per Ind AS, the proportion of NPAs in its loan portfolio as per Ind AS could increase, which may, in turn, have a material adverse effect on our Company's business, financial condition, results of operation and future financial performance.

Further, the RBI has issued circular RBI/2021-2022/125 titled "Prudential norms on Income Recognition, Asset Classification and Provisioning pertaining to Advances – Clarifications" dated November 12, 2021 ("Prudential Norms – Clarifications 2021"), which provides for more stringent classification and recognition of NPAs. Please note that we are currently evaluating and analysing the impact of the Prudential Norms - Clarifications 2021 on our Company; and in particular the effect on our daily NPA position and upgradation of our NPA accounts. As a result, upon applying the provisions of the Prudential Norms - Clarifications 2021, we cannot assure you that our Company will be able to maintain historic NPA positions, and our NPA position may significantly increase, which may in turn have a material adverse effect on our cash flows, profits, results of operations and financial condition.

3. We have recently forayed into new lines of business. We cannot assure you that we will be effective in implementing our strategies for such new lines of business.

We used to focus on providing unsecured and secured, personal and business loans. On a standalone basis, our loan book has decreased from ₹106,330.06 million as at March 31, 2019 and ₹41,603.77 million as at March 31, 2021. However, as on December 31, 2021, our loan book on a standalone basis has increased amounting to ₹42,541.19 million.

Upon commencement of our digital business operations through our mobile based application, "Dhani", the name of our Company was changed to 'Dhani Loans and Services Limited' and a fresh certificate of incorporation, consequent upon change of name was issued by the RoC on July 7, 2020.

We have since forayed into new lines of business and are now a subscription-based technology company, operating in the transaction finance that is targeted toward a large and underserved population in India, offering them convenient daily transaction capabilities, with credit limits determined by an algorithm, based on their credit history on the digital platform. Our technology platform simply provides subscribers with access to credit, allowing them to carry out financial and payment transactions through the Rupay interface.

We have limited experience in the subscription-based transaction finance business. Further, we have made significant investments in technology to enable us to undertake our transaction financing business. We cannot assure you that we will be able to successfully implement our strategy to focus on our transaction financing business. If we are unable to successfully manage, operate or grow our transaction financing business, our business, results of operations and cash flows will be adversely affected.

4. If we are unable to implement or sustain our growth strategy effectively it could adversely affect our business, results of operations and financial condition.

Our growth exposes us to a wide range of increased risks within India, including business risks, operational risks, fraud risks, regulatory and legal risks and the possibility that the quality of our AUM may decline. Moreover, our ability to sustain our rate of growth depends significantly upon our ability to manage key issues such as selecting and retaining key management personnel, maintaining effective risk management policies, continuing to offer products which are relevant to our target base of clients, developing managerial experience to address emerging challenges and ensuring a high standard of client service. Going forward, we may not have adequate processes and systems such as credit appraisal and risk management to sustain this growth.

Our results of operations depend on a number of internal and external factors, including demand for finance in India, competition, our ability to expand geographically and diversify our product offerings and also significantly on our net interest income. Further, we cannot assure you that we will not experience issues

such as capital constraints, difficulties in expanding our existing business and operations, and hiring and training of new personnel in order to manage and operate our expanded business.

Our business depends significantly on our marketing initiatives. There can be no assurance in relation to the impact of such initiatives and any failure to achieve the desired results may negatively impact our ability to leverage its brand value. There can also be no assurance that we would be able to continue such initiatives in the future in a similar manner and on commercially viable terms. Furthermore, any adverse publicity, about or loss of reputation of, our Company could negatively impact our results of operations.

If our Company grows its loan book too rapidly or fails to make proper assessments of credit risks associated with new borrowers or new businesses, a higher percentage of the Company's loans may become non-performing, which would have a negative impact on the quality of our Company's assets and its business, prospects, financial condition and results of operations.

Any or a combination of some or all of the above-mentioned factors may result in a failure to maintain the growth of our AUM which may in turn have a material adverse effect on our business, results of operations, financial condition and cash flows.

5. Our Company's reliance on any misleading or misrepresented information provided by potential customers or counterparties or an inaccurate credit appraisal by our Company's employees may affect its credit judgments, as well as the value of and title to the collateral, which may adversely affect its reputation, business and results of operations.

In deciding whether to extend credit or enter into other transactions with customers and counterparties, our Company may rely on information furnished to it by or on behalf of customers and counterparties, including financial statements and other financial information. Our Company may also rely on certain representations in relation to the accuracy and completeness of that information as well as independent valuation reports and title reports with respect to the collateral. In addition, our Company may rely on reports of the third parties. Our Company's financial condition and results of operations may be adversely affected by relying on such information from any third parties that may be materially misleading. Moreover, our Company has implemented Know Your Customer ("KYC") checklist and other measures to prevent money laundering. There can be no assurance that information furnished to our Company by potential customers and any analysis of such information, or the independent checks and searches will return accurate results, and our Company's reliance on such information may affect its judgement of the potential customers' credit worthiness, as well as the value of and title to the collateral, which may result in our Company having to bear the risk of loss associated with such misrepresentations. In the event of the ineffectiveness of these systems, our Company's reputation, business and results of operations may be adversely affected.

Further, the industry in which we operate is subject to identity theft issues, including, availing of loans by providing fraudulent credentials. We have also faced similar issues in the recent past. Our Company has taken certain additional measures, in order to address the losses and secure the customers from harm, to a reasonable extent. However, such incidents of identity theft are common in the NBFC industry and there can be no assurance that similar incidents will not take place in future. Such incidents can lead to adverse publicity and could erode customer trust and confidence in us, which may result in withdrawal of business by our existing customers and/or loss of new business from potential customers, which could adversely impact our business and financial results.

Our Company may also be affected by the failure of its employees to adhere to the internal procedures and an inaccurate appraisal of the credit or financial worth of its clients. Inaccurate appraisal of credit may allow a loan sanction which may eventually result in a bad debt on our Company's books of accounts. In the event our Company is unable to mitigate the risks that arise out of such lapses, our Company's business and results of operations may be adversely affected.

6. Non-renewal of subscriptions by our customers may adversely impact our business, results of operations and financial conditions.

We have recently forayed into the transaction finance business where we charge a subscription fee to our customers for lending undertaken through our mobile application digitally. As on date, we derive and may continue to derive in future a significant portion of our revenue from renewal of subscriptions by our customers and accordingly non-renewal of subscriptions by our customers may adversely impact our

business, results of operations and financial conditions. As at December 31, 2021, we have 2,423,727 customers who are on our One Freedom subscriber plan offers. Failure to retain such customers will result in a decrease in our revenues and could affect our growth strategies, our transaction finance business, our liquidity position which may in turn have a material adverse impact on our business, results of operations and cash flows.

7. We have incurred losses for the Fiscal 2021 and the nine months period ended December 31, 2021. Any losses in the future may have a significant adverse impact on our financial condition.

We reported a loss in Fiscal 2021 and for the nine months period ended December 31, 2021 and may incur additional losses in the future. Our consolidated loss for the year was ₹ 1,158.26 million for Fiscal 2021 and consolidated loss is ₹2,475.33 million in the nine months period ended December 31, 2021. We may incur losses after tax in the future. Our failure to generate profits may adversely affect our business, results of operations, financial condition and cash flows.

8. We have not entered into any formal arrangements with our Promoter for undertaking our business through the Dhani App.

Our Promoter, Dhani Services Limited, owns and operates the Dhani App through which it provides digital healthcare and digital transaction finance services. While Dhani Services Limited is the holding company that provides the application infrastructure, given that we are an NBFC, all lending activities are undertaken by us. However, we have not entered into any formal arrangement with Dhani Services Limited to undertake the digital transaction finance business through the Dhani App. Accordingly, we may not be able to seek any recourse from Dhani Services Limited if our ability to use the Dhani App is constrained in the future.

9. We, our Promoter, and certain of our Directors, Subsidiaries and Group Companies, are involved in certain legal and other proceedings and there can be no assurance that we, our Promoter, our Directors, Subsidiaries or Group Companies will be successful in any of these legal actions. In the event we are unsuccessful in litigating any of the disputes, our business and results of operations may be adversely affected.

We are involved, from time to time, in legal and regulatory proceedings that are incidental to our operations and these involve proceedings filed by and against our Company. We, our Promoter and certain of our Directors, Subsidiaries and Group Companies are involved in legal and regulatory proceedings which include, criminal proceedings, civil proceedings, arbitration cases, consumer proceedings, labour proceedings and cases filed by us under the Negotiable Instruments Act. These proceedings are pending at different levels of adjudication before various courts, forums, authorities, tribunals and appellate tribunals. A significant degree of judgment is required to assess our exposure in these proceedings and determine the appropriate level of provisions, if any. There can be no assurance on the outcome of the legal proceedings or that the provisions we make will be adequate to cover all losses we may incur in such proceedings, or that our actual liability will be as reflected in any provision that we have made in connection with any such legal proceedings. For a summary of certain material legal proceedings involving our Company, our Promoter and Directors, see "Outstanding Litigations and Defaults" on page 212.

We may be required to devote management and financial resources in the defense or prosecution of such legal proceedings. If a significant number of these disputes are determined against our Company and if our Company is required to pay all or a portion of the disputed amounts or if we are unable to recover amounts for which we have filed recovery proceedings, there could be a material and adverse impact on our reputation, business, financial condition and results of operations.

Consequent to inspection of the books of accounts and other statutory records of our Promoter from Fiscal 2015 to Fiscal 2017 by the Ministry of Corporate Affairs (MCA), our Promoter had earlier received preliminary observation letter dated April 5, 2019 ("Preliminary Findings Letter"), which was responded by our Promoter on May 6, 2019 ("Response to Preliminary Findings Letter"). Pursuant to the Preliminary Findings Letter and the Response to Preliminary Findings Letter, our Promoter and certain of its key managerial personnel ("KMPs") received Show Cause Notices ("SCNs") from the Registrar of Companies, National Capital Territory of Delhi & Haryana (RoC) for non-compliance of certain provisions/disclosure requirements, which were on account of clerical omissions of certain disclosures of technical nature. Our Promoter and its KMPs, have filed compounding applications/ petitions in response

to the SCNs received from RoC. As on the date of this Draft Prospectus, all such applications / petitions have been adjudicated and/or compounded and the compounding fees / penalties levied have been deposited with MCA by our Promoter and its KMPs.

10. Our inability to maintain relationship with our top 20 customers or any default and non-payment in future or credit losses of our single borrower or group exposure where we have a substantial exposure could materially and adversely affect our business, future financial performance and results of operations.

Our concentration of advances with our top 20 borrowers is 32.48% of our total advances as on March 31, 2021. Our business and results of operations would be adversely affected if we are unable to maintain or further develop relationships with our significant customers. Our business and results of operations would majorly depend upon the timely repayment of the interest and principal from these large borrowers. We cannot assure you that we will not experience any delay in servicing of the loan or that we will be able to recover the interest and the principal amount of the loan. Any such delay or default will adversely affect our income from operation and thereby our profitability. In case we are unable to recover the complete the loan disbursed or any part of thereof, and the collateral is also not sufficient to recover our loan, our financial conditions may be adversely affected. We are dedicated to earning and maintaining the trust and confidence of our customers, and we believe that the good reputation created thereby, and inherent in our brand name, is essential to our business. As such, any damage to our reputation could substantially impair our ability to maintain or grow our business. There can be no assurance that we will be able to maintain the historic levels of business from these customers or that we will be able to replace these customers in case we lose any of them. The loss of any significant customer could have a material adverse effect on our results of operations. Moreover, failure to maintain sufficient credit assessment policies, particularly for small and medium enterprise borrowers, could adversely affect our credit portfolio, which could have a material and adverse effect on our results of operations and/ or financial condition.

11. We are vulnerable to the volatility in interest rates and we may face interest rate and maturity mismatches between our assets and liabilities in the future which may cause liquidity issues.

Our operations are particularly vulnerable to volatility and mismatch in interest rates. Our net interest income and profitability directly depend on the difference between the average interest rate at which we lend and the average interest rate at which we borrow. The cost of our funding and the pricing of our loan products are determined by a number of factors, many of which are beyond our control, including the RBI's monetary policies, inflationary expectations, competition, domestic and international economic and political conditions and other factors. These factors could affect the interest rates charged on interestearning assets differently than the interest rates paid on interest bearing liabilities. While any reduction in our cost of funds may be passed on to our customers, we may not have the same flexibility in passing on any increase in our cost of funds to our customers, thereby affecting our net interest income. Similarly, competition pressures may require us to reduce our cost of lending to our customers without a proportionate reduction in our cost of borrowing from our lenders. Further, if we do not pass on the reduced interest rates to our borrowers, it may result in some of the borrowers prepaying the loan to take advantage of the reduced interest rate environment, thereby impacting our growth and profitability. If interest rates rise, some or all of our lenders may increase the interest rates at which we borrow resulting in an increase in our effective cost of funds. We may or may not be able to pass on the increased interest rates to our borrowers simultaneously with the increase in our borrowing rates, or at all, thereby affecting our net interest income. Further, an increase in interest rates may result in some of our borrowers prepaying their loans by arranging funds from other sources, thereby impacting our growth and profitability. Additionally, an increase in general interest rates in the economy could reduce the overall demand for finance and impact our growth. There can be no assurance that we will be able to adequately manage our interest rate risk in the future, and if we are unable to do so, this could have an adverse effect on our net interest income, which could in turn have a material adverse effect on our business, results of operations and financial condition. We may also face potential liquidity risks due to mismatch in the maturity of our assets and liabilities. As is typical for a company in the business of lending, a portion of our funding requirements is met through short and medium-term funding sources such as bank loans, non-convertible debentures, commercial paper, cash credit or overdraft facilities. Our inability to obtain additional credit facilities or renew our existing credit facilities for matching tenure of our liabilities in a timely and cost-effective manner or at all, may lead to mismatches between our assets and liabilities, which in turn may adversely affect our operations and financial performance.

12. Our indebtedness and conditions and restrictions imposed by our financing arrangements could adversely affect our ability to conduct our business and operations.

Our Company's outstanding borrowings (debt securities, borrowings (other than debt securities), subordinated liabilities and securitisation liabilities) were ₹17,357.94 million, as at December 31, 2021. We have entered into agreements with certain banks and financial institutions for short-term and long-term borrowings. Some of our agreements require us to take the consent from our lenders for undertaking various actions, including, for:

- entering into any schemes of mergers, amalgamations, compromise or reconstruction.
- enter into any borrowing arrangement with any bank, financial institution, company or person.
- changing our registered office.
- effecting any change in our ownership or control.
- effecting any change in our capital structure.
- any material changes in our management or business.
- any amendments to our Memorandum or Articles of Association.
- undertaking guarantee obligations on behalf of any third party.
- declare any dividends to our shareholders unless amounts owed to the lenders have been paid or satisfactory provisions made thereof.
- transfer or dispose of any of our undertakings.
- create or permit to subsist any security over any of its assets.
- entering into any agreements whereby our income or profits are or may be shared with any other person.
- · revaluing our assets; and
- entering into any long-term contracts that significantly affect us.

Our Company has applied to its lenders and received all required consents in relation to the Issue. Additionally, some of our loan agreements also require us to maintain certain periodic financial ratios. Some of our financing agreements also contain cross-default and cross-acceleration clauses, which are triggered in the event of default by our Company under the respective financing agreements. Also, our Company has certain loan facilities which the lenders can recall without any cause.

Our future borrowings may also contain similar restrictive provisions. In the event that we breach any financial or other covenants contained in any of our financing arrangements, commit default thereunder or in the event we had breached any terms in the past which are only identified in the future, we may be required to immediately repay our borrowings either in whole or in part, together with any related costs. We may be forced to sell some or all of the assets in our portfolio if we do not have sufficient cash or credit facilities to make repayments.

We cannot assure you that our business will generate sufficient cash to enable us to service our debt or to fund our other liquidity needs. In addition, we may need to refinance all or a portion of our debt on or before maturity. We cannot assure you that we will be able to refinance any of our debt on commercially reasonable terms or at all.

13. Our Company is subject to supervision and regulation by the RBI, as an NBFC-ND-SI, and other regulatory authorities and changes in the RBI's regulations and other regulations, and the regulation governing our Company or the industry in which our Company operates could adversely affect its business.

Our Company is regulated principally by the RBI and is subject to the RBI's guidelines on the regulation of the NBFC-ND-SIs, which includes, among other things, matters related to capital adequacy, exposure and other prudential norms. It also has reporting obligations to the RBI. The RBI also regulates the credit flow by banks to NBFC-ND-SIs and provides guidelines to commercial banks with respect to their investment and credit exposure norms for lending to the NBFC-ND-SIs. The RBIs regulation of NBFC-ND-SIs may change in the future which may require our Company to restructure its activities, incur additional costs or could otherwise adversely affect its business and financial performance. In order to provide enhanced control, existing rules and regulations have been modified, new rules and regulations have been enacted and reforms have been implemented. There can be no assurance that the RBI and/or the Government will not implement further regulations or policies, including legal interpretations of existing

regulations, relating to or affecting interest rates, taxation, inflation or exchange controls, or otherwise take action, that may have an adverse impact on NBFC-ND-SIs.

The RBI issued a circular bearing reference no. DoS.CO.ARG/SEC.01/08.91.001/2021-22 on April 27, 2021 which prescribes guidelines for the appointment of the statutory auditor firms for a continuous period of three years. In compliance with the same, the erstwhile auditors of our Company, having completed three years, had to discontinue their assignment and our Company has appointed new Statutory Auditors, and the period of transition for the same, could entail certain operational challenges.

Our Company is also subject to corporate, taxation and other laws in force in India. These regulations are subject to frequent amendments and are dependent on government policy and there can be no assurance that any changes in the laws and regulations relating to the Indian financial services sector will not adversely impact our Company's business and results of operations. As a result of high costs of compliance, our Company's profitability may be affected. Further, if our Company is unable to comply with such regulatory requirements, its business and results of operations may be materially and adversely affected.

14. Our Company's inability to comply with observations made by the RBI or any adverse action by the RBI may have a material adverse effect on its business, financial condition and results of operations.

Inspection by the RBI is a regular exercise and is carried out periodically by the RBI for all NBFCs registered with it under the RBI Act. Our Company, being an NBFC-ND-SI, is subject to periodic inspection by the RBI under the provisions of the RBI Act, 1934 (the "RBI Act"), pursuant to which the RBI inspects the books of accounts of our Company and other records for the purpose of verifying the correctness or completeness of any statement, information or particulars furnished to the RBI or for obtaining any information which our Company may have failed to furnish when being called upon to do so. Any adverse action taken by the RBI pursuant to such inspections, or non-compliance by our Company with the RBI's observations, could materially and adversely affect our Company's business and operations.

15. Our Company's inability to obtain, renew or maintain the statutory and regulatory permits and approvals which are required to operate its existing or future businesses may have a material adverse effect on its business, financial condition and results of operations.

NBFCs in India are subject to regulations and supervision by the RBI. In addition to the numerous conditions required for the registration as an NBFC with the RBI, our Company is also required to comply with certain other regulatory requirements for its business imposed by the RBI. In the future, there could be circumstances where our Company may be required to renew applicable permits and approvals, including its registration as an NBFC-ND-SI and obtain new permits and approvals for its current and any proposed operations or in the event of a change in applicable law and regulations. There can be no assurance that RBI or other relevant authorities will issue any such permits or approvals in the time-frame anticipated by our Company, or at all. Failure by our Company to renew, maintain or obtain the required permits or approvals may result in an interruption of its operations and may have a material adverse effect on its business, financial condition and results of operation.

In addition, our branches are required to be registered under the relevant shops and establishments laws of the states in which they are located. The shops and establishment laws regulate various employment conditions, including working hours, holidays and leave and overtime compensation. If we fail to obtain or retain any of these approvals or licenses, or renewals thereof, in a timely manner, or at all, our business may be adversely affected. If we fail to comply, or a regulator claims we have not complied, with any of these conditions, our certificate of registration may be suspended or cancelled, and we shall not be able to carry on such activities.

16. The Statutory Auditors' examination reports on the Reformatted Financial Statements and Unaudited Interim Financial Statements contain certain emphasis of matter.

The Statutory Auditors' limited review reports on the Unaudited Interim Financial Information contain certain emphasis of matter pertaining to the effects of the COVID-19 pandemic outbreak on our operations that are dependent on future developments, and the impact thereof on the impairment assessment of financial assets outstanding as at March 31, 2021 and December 31, 2021:

The limited review report dated March 25, 2022 on the unaudited interim standalone financial results information for the quarter and nine months period ended December 31, 2021 contained an Emphasis of Matter paragraph as follows:

We draw attention to Note 4 to the Statement, which describes the effects of uncertainties relating to the COVID – 19 pandemic outbreak on the Company's operations, that are dependent upon future developments, and the impact thereof on the Company's estimates of impairment of loans to customers outstanding as at December 31, 2021 and that such estimates may be affected by the severity and duration of the pandemic and the actual credit loss could be different than that estimated as of the date of these Unaudited financial results. Our conclusion is not modified in respect of this matter.

Other Matters:

The comparative financial information of the Company for the year ended March 31, 2021, included in the Statement, was audited by M/s Walker Chandiok & Co. LLP ("the Erstwhile Auditors") who expressed an unmodified opinion on those financial statements vide their report dated June 18, 2021. Our conclusion is not modified in respect of this matter. We have not audited or reviewed any financial statements of the Company as of or for any periods prior to March 31, 2021. Accordingly, we express no opinion on the financial position, profit and loss (including other comprehensive income) or cash flows of the Company as of and for any periods prior to March 31, 2021.

The figures for the quarter ended December 31, 2021 and December 31, 2020 are the balancing figures between reviewed figures in respect of the half year ended September 30, 2021 and September 30, 2020 and the reviewed figures for the year to date period ended December 31, 2021 and the un-audited figures for the year to date period ended December 31, 2020 respectively. The figures for the year-to-date period ended December 31, 2020, for the quarter ended December 31, 2020 have not been audited or reviewed by us and have been included in the Statement solely based on the information provided by the Management of the Company. Our conclusion is not modified in respect of this matter.

The limited review report dated March 25, 2022 on the unaudited interim consolidated financial information for the quarter and nine months period ended December 31, 2021 contained an Emphasis of Matter paragraph as follows:

We draw attention to Note 3(a) to the Statement, which describes the effects of uncertainties relating to the COVID – 19 pandemic outbreak on the Group's operations, that are dependent upon future developments, and the consequential impact thereof on the impairment assessment of financial assets outstanding as at December 31, 2021. Our conclusion is not modified in respect of this matter.

In respect of the subsidiary – Indiabulls Distribution Services Limited, as reported by the component auditor, we draw attention to Note 3(b) of the accompanying financial result which describes the effects of uncertainties relating to COVID-19 pandemic outbreak on the Company's operations, that are dependent upon future developments, and the impact thereof on the Company's estimates of impairment of certain financial assets as at December 31, 2021, and that such estimates may be affected by the severity and duration of the pandemic. Our opinion is not modified in respect of this matter.

In respect of the subsidiary – Indiabulls Investment Advisors Limited, as reported by the component auditor, we draw attention to Note 3(c) of the accompanying financial result which describes the effects of uncertainties relating to COVID – 19 pandemic outbreak on the Company's operations, that are dependent upon future developments, and the impact thereof on the Company's estimates of impairment of certain financial assets as at December 31, 2021, and that such estimates may be affected by the severity and duration of the pandemic. Our opinion is not modified in respect of this matter.

Other Matters:

We did not review the interim financial information of four subsidiaries included in the Statement, whose financial information reflects total revenue of Rs. 703.26 millions and Rs. 1,849.26 millions, total net profit/(loss) after tax of Rs. 105.05 millions and Rs. (374.93) millions and total comprehensive income/(loss) of Rs. 105.05 millions and Rs. (378.01) millions for the quarter and nine months period ended December 31, 2021 respectively, as considered in the Statement. These interim financial statements/

financial information have been reviewed by other auditors whose review reports have been furnished by the management, and our conclusion in so far as it relates to the amounts and disclosures included in respect of these subsidiaries is based solely on the review reports of such other auditors. Our conclusion is not modified in respect of this matter with respect to our reliance on the work done by and the reports of the other auditors.

The comparative financial information of the Group for the year ended March 31, 2021, included in the Statement, was audited by M/s Walker Chandiok & Co. LLP ("the Erstwhile Auditors") who expressed an unmodified opinion on those financial statements vide their report dated June 18, 2021. Our conclusion is not modified in respect of this matter. We have not audited or reviewed any financial statements of the Group as of or for any periods prior to March 31, 2021. Accordingly, we express no opinion on the financial position, profit and loss (including other comprehensive income) or cash flows of the Group as of and for any periods prior to March 31, 2021.

The figures for the quarter ended December 31, 2021 and December 31, 2020 are the balancing figures between reviewed figures in respect of the half year ended September 30, 2021 and September 30, 2020 and the reviewed figures for the year to date period ended December 31, 2021 and the un-audited figures for the year to date period ended December 31, 2020 respectively. The figures for the year-to-date period ended December 31, 2020 have not been audited or reviewed by us and have been included in the Statement solely based on the information provided by the Management of the Company. Our conclusion is not modified in respect of this matter.

The Erstwhile Auditor's report dated June 18, 2021, on the Previous Audited Standalone Financial Statements and the Previous Audited Consolidated Financial Statements of the Company for the financial year ended March 31, 2021, was unmodified and contained Emphasis of Matter paragraph as follows:

Previous Audited Standalone Financial Statements as of and for the year ended 31 March 2021:

"We draw attention to note 51 to the accompanying standalone financial statements, which describes the uncertainties relating to COVID-19 pandemic on the Company's operation that are dependent on the future developments and the management's evaluation of the impact on the impairment assessment of financial assets outstanding as at 31 March 2021."

Previous Audited Consolidated Financial Statements as of and for the year ended 31 March 2021:

"We draw attention to note 57 to the accompanying consolidated financial statements, which describes the uncertainties relating to COVID-19 pandemic on the Group's operation that are dependent on future developments and the management's evaluation of the impact on the impairment assessment of financial assets outstanding as at 31 March 2021."

The Erstwhile Auditor's report dated June 25, 2020 on the Previous Audited Standalone Financial Statements and the Previous Audited Consolidated Financial Statements of the Company for the financial year ended March 31, 2020 was unmodified and contained Emphasis of Matter paragraph as follows:

Previous Audited Standalone Financial Statements as of and for the year ended 31 March 2020:

Emphasis of matter

"We draw attention to note 55 to the accompanying standalone financial statements, which describes the uncertainties relating to the effects of COVID-19 pandemic outbreak on the Company's operations that are dependent on future developments, and the impact thereof on the impairment assessment of financial assets outstanding as at 31 March 2020."

Previous Audited Consolidated Financial Statements as of and for the year ended 31 March 2020:

Emphasis of matter

"We draw attention to note 58 to the accompanying consolidated financial statements, which describes the uncertainties relating to COVID-19 pandemic on the Group's operation that are dependent on future

developments and the the impact thereof on the impairment assessment of financial assets outstanding as at 31 March 2020."

For further details on the emphasis of matter, see the section "Financial Statements" on page 193.

17. Our Company may not be able to recover the full value of collateral or amounts which are sufficient to cover the outstanding amounts due under defaulted loans on a timely basis or at all and as a result, which could adversely affect its financial condition and results of operations.

Our Company's secured loan book on a standalone basis was ₹ 7,195.83 million, ₹ 11,932.40 million and was ₹49,608.34 million as at March 31, 2021, March 31, 2020 and March 31, 2019, respectively, which represented 17.30%, 25.34% and 46.66%, of the aggregate gross value of our Company's total loan book as at March 31, 2021, March 31, 2020 and March 31, 2019, respectively. Our Company's unsecured loan book on a standalone basis was ₹34,407.94 million, ₹35,160.07 million and ₹ 56,721.72 million as at March 31, 2021, March 31, 2020 and March 31, 2019, respectively, which represented 82.70%, 74.66% and 53.34% of the aggregate gross value of our Company's total loan book as at March 31, 2021, March 31, 2020 and March 2019, respectively. The value of collaterals is dependent on various factors, including (i) prevailing market conditions, (ii) the general economic and political conditions in India, (iii) growth of the stock markets and real estate sector in India and the areas in which our Company operates, and (iv) any change in statutory and/or regulatory requirements.

Delays in recovery, bankruptcy and foreclosure proceedings, defects in the title and delays in obtaining regulatory approvals for the enforcement of such collaterals may affect the valuation of the collateral. As a result, our Company may not be able to recover the full value of the collateral for the loans provided by it within the expected timeframe or at all. Further, legal proceedings may have to be initiated by our Company in order to recover overdue payments on loans, and as a consequence, the money and time spent on initiating legal proceedings may adversely affect our Company's cash flow.

The value of the security provided by the borrowers to our Company may be subject to a reduction in value on account of various reasons. While our Company's customers may provide alternative security to cover the shortfall, the realisable value of the security for the loans provided by our Company in the event of a liquidation may continue to be lower than the combined amount of the outstanding principal amount, interest and other amounts recoverable from the customers.

Any default in the repayment of the outstanding credit obligations by our Company's customers may expose it to losses. A failure or delay to recover the loan value from sale of collateral security could expose our Company to potential losses. Any such losses could adversely affect our Company's financial condition and results of operations. Furthermore, the process of litigation to enforce our Company's legal rights against defaulting customers in India is generally a slow and potentially expensive process. Accordingly, it may be difficult for our Company to recover amounts owed by defaulting customers in a timely manner or at all.

18. Our Company's business requires substantial capital and any disruption in the sources of its funding or an increase in its average cost of borrowings could have a material adverse effect on its liquidity and financial condition.

Our Company's liquidity and ongoing profitability are, to a large extent, dependent upon its timely access to, and the costs associated with, raising capital. Our Company's funding requirements have historically been met through a combination of borrowings such as term loans, working capital limits from banks, issuance of commercial papers and non-convertible debentures as well as equity capital raised from our Promoter or through private equity investment. Thus, our Company's business growth, liquidity and profitability depends and will continue to depend on its ability to access diversified, relatively stable and low-cost funding sources as well as our Company's financial performance, capital adequacy levels, credit ratings and relationships with lenders. Any adverse developments or changes in applicable laws and regulations which limit our Company's ability to raise funds through term loans, working capital limits from banks, issuance of commercial papers and non-convertible debentures as well as equity capital raised from our Promoter or through private equity investment can disrupt its sources of funding, and as a consequence, could have a material adverse effect on our Company's liquidity and financial condition.

Out of our Company's debt securities and borrowing other than debt securities, (including secured and unsecured debt) of ₹ 31,585.37 million as at March 31, 2021, an amount of ₹ 19,265.67 million will mature

during the current financial year, as per Ind AS. Our Company's debt securities and borrowing other than debt securities (including secured and unsecured debt) was ₹ 47,742.73 million as at March 31, 2020 and total outstanding borrowing (including secured and unsecured debt) ₹ 75,751.72 million as at March 31, 2019. In order to make these payments, our Company will either need to refinance this debt, which may prove to be difficult in the event of volatility in the credit markets, or alternatively, raise equity capital or generate sufficient revenue to retire the debt. There can be no assurance that our Company's business will generate sufficient cash to enable it to service its existing debt or to fund its other liquidity needs.

Our Company's ability to borrow funds and refinance existing debt may also be affected by a variety of factors, including liquidity in the credit markets, the strength of the lenders from which our Company borrows, the amount of eligible collateral and accounting changes that may impact calculations of covenants in our Company's financing agreements. An event of default, a significant negative ratings action by a rating agency, an adverse action by a regulatory authority or a general deterioration in prevailing economic conditions that constricts the availability of credit may increase our Company's cost of funds and make it difficult for our Company to access financing in a cost-effective manner. A disruption in sources of funds or increase in cost of funds as a result of any of these factors may have a material adverse effect on our Company's liquidity and financial condition.

19. Instability of global and Indian economies and banking sectors could affect the liquidity of our Company, which could have a material adverse effect on our Company's financial condition.

The credit markets in India have faced significant volatility, dislocation and liquidity constraints in the recent past. The instability in the Indian credit markets has in the past resulted from significant write downs of asset value of financial institutions including banks (primarily in the public sector), housing finance companies and non-banking financial companies. Additionally, restructuring of assets under the Insolvency and Bankruptcy Code, 2016, as amended, has also not yet resulted in significant recoveries by banks in India, amongst other lenders. Furthermore, there has been extreme volatility in the Indian equity markets and there was a sharp decline in the share prices of Indian finance companies including banks, housing finance companies and non-banking financial companies as a result of the COVID-19 pandemic in March 2020.

There can be no assurance that the current liquidity shortage in the Indian credit systems will materially improve in the near to medium term; and in some cases, at all. Additionally, if our Company were unable to rely on the capital markets as a source of funding, the scale and nature of its operation would be affected. If the measures adopted by the central government in conjunction with the RBI on November 19, 2018, in relation to easing of liquidity constraints, is not implemented or if other sources of short-term funding including funding from the capital markets are not available, at a commercially viable spread or at all, our Company's business, financial condition, results of operations, prospects and solvency, as well as the value of NCDs, could be materially adversely affected.

20. Our Company's indebtedness and the conditions and restrictions imposed by its financing arrangements could restrict its ability to conduct its business and operations in the manner our Company desires.

As at December 31, 2021 and March 31, 2021, our Company on a standalone basis had outstanding secured borrowings (comprising debt securities and borrowing other than debt securities), of \gtrless 17,357.94 million and \gtrless 31,585.37 million, respectively; and nil unsecured borrowings (comprising debt securities and borrowings other than debt securities), each as per Ind AS.

Our Company will continue to incur additional indebtedness in the future. Most of our Company's secured borrowings are secured by *pari passu* charge on loan assets, cash and cash equivalents and its business receivables.

Certain of our Company's financing agreements also include certain conditions and covenants that require it to maintain certain financial ratios, maintain certain credit ratings and obtain consents from lenders prior to carrying out certain activities and entering into certain transactions. Failure to meet these conditions or to obtain these consents could have significant consequences on our Company's business and operations. Under certain of our Company's financing agreements, our Company requires, but may be unable to obtain, consents from the relevant lenders for, among others, the following matters: to declare and/ or pay dividend to any of its shareholders whether equity or preference, during any financial year unless our Company has paid to the lender the dues payable by our Company in that year, to undertake or permit any merger,

amalgamation or compromise with its shareholders, creditors or effect any scheme of amalgamation or reconstruction or disposal of whole of the undertaking, to create or permit any charges or lien, or dispose of any encumbered assets, or to amend its Memorandum of Association and Articles of Association. These covenants vary depending on the requirements of the financial institution extending the loan and the conditions negotiated under each financing document. Such covenants may restrict or delay certain actions or initiatives that our Company may propose to take from time to time. For details relating to our Company's borrowings, please see "Financial Indebtedness" on page 195.

21. We are required to comply with various financial and other covenants under the loan agreements that we are a party to. If we are not in compliance with the covenants contained in such loan agreements, including obtaining the relevant consents from our lenders for the Issue, our lenders could accelerate their respective repayment schedules, and enforce their respective security interests, which would lead to an adverse effect on our business, results of operations and financial condition.

We are required to comply with various financial and other covenants under the loan agreements that we are a party to, including but not limited to, amongst other things, obtaining, wherever applicable, prior consents from our existing lenders for further borrowings, including undertaking this Issue, maintenance of financial ratios and for creation of encumbrances over certain of our assets. Our Company has obtained consents from its lenders for undertaking this Issue.

Undertaking the Issue without lender consents constitutes a default by our Company under the relevant financing documents and will entitle the relevant lenders to call a default against our Company and to enforce remedies under the terms of the financing documents, that include, amongst other things, acceleration of repayment of the amounts outstanding under the financing documents, enforcement of security interests created under the financing documents, and taking possession of the assets given as security pursuant to the financing documents. An event of default would affect our Company's ability to raise new funds or renew borrowings as needed to conduct our operations and pursue our growth initiatives. Further, such an event of default could also trigger a cross-default under certain other financing documents of our Company, or any other agreements or instruments of our Company containing a cross-default provision, which may have a material adverse effect on our Company's operations, financial position and credit rating.

Consequently, our Company may have to dedicate a substantial portion of its cash flow from operations to make payments under the financing documents, thereby reducing the availability of our Company's cash flow to meet its working capital requirements and use for other general corporate purposes. Further, we cannot assure you that our Company will have sufficient funds to meet its obligations with respect to the NCDs, including paying interest to the NCD holders or redeeming the NCDs in a timely manner. If the lenders of a material amount of the outstanding loans declare an event of default simultaneously, our Company may be unable to pay its debts as they fall due.

22. The financing industry is becoming increasingly competitive and our Company's growth will depend on its ability to compete effectively.

The sector in which our Company operates in is highly competitive and our Company faces significant competition from banks and other NBFCs. Many of its competitors are large institutions, which may have larger customer base, funding sources, branch networks and capital compared to our Company. Certain of our Company's competitors may be more flexible and better-positioned to take advantage of market opportunities. In particular, private banks in India and many of our Company's competitors may have operational advantages in terms of access to cost-effective sources of funding and in implementing new technologies and rationalising branches as well as the related operational costs. As a result of this increased competition, loans are becoming increasingly standardised and terms such as variable (or floating) rate interest options, lower processing fees and monthly reset periods are becoming increasingly common in the Indian financial sector. This competition is likely to intensify further as a result of regulatory changes and liberalisation. These competitive pressures affect the industry in which our Company operates in as a whole, and our Company's future success will depend, to a large extent, on its ability to respond in an effective and timely manner to these competitive pressures. There can be no assurance that our Company will be able to react effectively to these or other market developments or compete effectively with new and existing players in the increasingly competitive financial sector.

According to the CRISIL Report, NBFCs logged at a healthy pace of 14% CAGR over Fiscals 2016 to 2020. However, their book grew at a slower rate of 6% during Fiscal 2020 mainly due to the liquidity and funding shortages that started after the IL&FS default in mid of Fiscal 2019 and continued during Fiscal 2020. The NBFC segment almost spent about 12 – 15 months, post IL&FS default, setting the house in order. With the outbreak of Covid-19, the growth in the loan book slowed down to 4% in Fiscal 2021, while first quarter of Fiscal 2021, witnessed almost negligible disbursements.

23. Our Company may be exposed to fluctuations in the market values of its investment and other asset portfolio.

The financial markets' turmoil has adversely affected economic activity globally including India. Continued deterioration of the credit and capital markets may result in volatility of our Company's investment earnings and impairments to our Company's investment and asset portfolio. Further, the value of our Company's investments depends on several factors beyond its control, including the domestic and international economic and political scenario, inflationary expectations and the RBI's monetary policies. Any decline in the value of the investments could negatively impact our Company's financial condition.

24. Our Company's inability to implement its growth strategy effectively could adversely affect its business and financial results.

Our Company's growth strategy includes growing our Company's loan book and overall customer base. However, the loan book of our Company decreased by 60.87% from Fiscal 2019 to Fiscal 2021. There can be no assurance that our Company will be able to sustain its growth plan successfully or that our Company will be able to expand further or diversify its portfolio of products. Continuous expansion increases the challenges involved in financial management, recruitment, training and retaining high quality human resources, preserving our Company's culture, values and entrepreneurial environment as well as developing and improving our Company's internal administrative infrastructure. Our Company also faces a number of operational risks in executing its growth strategy.

Our Company's ability to grow also depends, to a large extent, upon its ability to recruit trained and efficient personnel, retain key managerial personnel, maintain effective risk management policies, continue to offer products which are relevant to its target base of clients, develop managerial experience to address emerging challenges and ensure a high standard of client service. Our Company will need to recruit new employees, who will have to be trained and integrated into our Company's operations. Our Company will also have to train existing employees to adhere properly to internal controls and risk management procedures. Failure to train our Company's employees properly may result in an increase in employee attrition rate, a need to hire additional employees, an erosion in the quality of customer service, a diversion of the management's resources, an increase in our Company's exposure to high-risk credit and an increase in costs for our Company. If our Company grows its loan book too rapidly or fails to make proper assessments of credit risks associated with new customers, a higher percentage of our Company's loans may become non-performing, which would have a negative impact on the quality of our Company's assets and its financial condition. Our Company's inability to manage such growth could disrupt its business prospects, impact its financial condition and adversely affect its results of operations.

25. Our Company's growth will depend on our Company's continued ability to access funds at competitive rates which is dependent on a number of factors including our Company's ability to maintain its credit ratings. Any further downgrade in our credit ratings may increase interest rates for refinancing our outstanding debt, which would increase our financing costs, and adversely affect our future issuances of debt and our ability to borrow on a competitive basis.

The cost and availability of capital is also dependent on our short-term and long-term credit ratings. We have obtained a long-term credit rating of "IVR AA/Stable Outlook" from Infomerics for our fund-based facilities. We have also received a rating of BWR AA/Stable from Brickwork Ratings for long term debt instruments/bank facilities & BWR A1+ for short term/ commercial papers. We have a long-term credit rating of "CARE A (CWD)" (under credit watch with developing implications) long-term debt instruments and bank facilities from CARE Ratings. The NCDs have been rated "IVR AA/Stable Outlook" by Infomerics.

As our Company is an NBFC-ND-SI in terms of applicable RBI regulations, its liquidity and ongoing profitability are primarily dependent upon its timely access to, and the costs associated with raising capital. Our Company's business is significantly dependent on funding from the debt capital markets and commercial borrowings. The demand for such funds is competitive and our Company's ability to obtain funds at competitive rates will depend on various factors including our Company's ability to maintain positive credit ratings. Ratings reflect a rating agency's opinion of our Company's financial strength, operating performance, strategic position and ability to meet its obligations. Thus, any further downgrade of our Company's credit ratings would increase borrowing costs and constrain its access to capital and debt markets. A reduction or withdrawal of the ratings may also adversely affect the market price and liquidity of the non-convertible debentures and our Company's ability to access the debt capital markets. As a result, this would negatively affect our Company's net interest margin and its business. In addition, any further downgrade of our Company's credit ratings could increase the possibility of additional terms and conditions being imposed on any additional financing or refinancing arrangements in the future. Any further downgrade of our Company's credit ratings could also accelerate the repayment of certain of our Company's borrowings in accordance with the applicable covenants of its borrowing arrangements. Any such adverse development could adversely affect our Company's business, financial condition and results of operations. Any further downgrade of our credit ratings would increase borrowing costs and constrain our access to capital and lending markets and, as a result, would negatively affect our business. In addition, further downgrades of our credit ratings could increase the possibility of additional terms and conditions being added to any new or replacement financing arrangements.

As an NBFC, our Company also faces certain restrictions on its ability to raise money from international markets which may further constrain its ability to raise funds at attractive rates. While our Company's borrowing costs have been competitive in the past due to its ability to raise debt products, credit rating and our Company's asset portfolio, our Company may not be able to offer similar competitive interest rates for its loans if our Company is unable to access funds at an effective cost that is comparable to or lower than its competitors. This may adversely impact our Company's business and results of operations.

26. Our Company has reduced its loan book substantially by resorting to direct assignments and securitization transactions.

As part of our means of raising and/or managing our funds, we assign or securitise a substantial portion of the receivables from our loan portfolio to banks and other institutions. Such assignment or securitisation transactions are conducted on the basis of our internal estimates of our funding requirements, which may vary from time to time. During Fiscal 2021, funds raised by way of direct assignment amounted to ₹ 3,671.10 million and pass through certificates amounted to nil, aggregating to ₹ 3,671.10 million. Further, as at March 31, 2021, direct assignments outstanding amounted to ₹ 28,209.43 million and pass through certificates amounted to ₹ 4,083.88 million, aggregating to a total of ₹ 32,293.31 million. Any change in statutory and/or regulatory requirements in relation to assignments or securitisations by financial institutions, including the requirements prescribed by RBI and the Government of India, could have an adverse impact on our assignment or securitisation transactions. The commercial viability of assignment and securitization transactions has been significantly affected by changes and developments relating to regulation governing such transactions. Such changes include (a) prohibition on carrying out securitization/ assignment transactions at rates lower than the prescribed base rate of the bank; (b) prohibition on NBFCs such as our Company from offering credit enhancements in any form and liquidity facilities in the case of loan transfers through direct assignment of cash flows; (c) minimum holding period or 'seasoning' and minimum retention requirements of assignment and securitization loans; and (d) securitization/ assignments shall be eligible for classification under priority sector only if the interest rate charged to the ultimate borrower by the originating entity does not exceed base rate of such bank plus 8% per annum.

Any adverse changes in the policy and/or regulations in connection with securitisation of assets by NBFCs and/or new circulars and/or directions issued by the RBI in this regard, affecting NBFCs or the purchasers of assets, would affect the securitisation market in general and our ability to securitise and/or assign our assets.

The aggregate credit enhancement amounts outstanding as of March 31, 2021 was ₹ 2,335.02 million. For such transactions, in the event that a relevant bank or institution does not realise the receivables due under such loan assets, such bank or institution would have recourse to such credit enhancement, which could have a material adverse effect on our results of operations, financial condition and/or cash flows. Further, under some of the assignment and pass-through certificate transactions that we undertake, we provide credit

support in the form of corporate guarantees or cash collateral. In the case of any increases in losses on such transactions, such guarantee may be called or the cash collateral may be enforced.

27. Any change in control of our Promoter or our Company or any other factor affecting the business and reputation of our Promoter may have a concurrent adverse effect on our Company's reputation, business and results of operations and may correspondingly adversely affect our goodwill, operations and profitability.

As on the date of this Draft Prospectus, our Promoter holds 100% of our paid-up share capital. Our Company is dependent on the goodwill and brand name of the Dhani. Our Company believes that this goodwill contributes significantly to its business. We operate in a competitive environment, and we believe that our brand recognition is a significant competitive advantage to us. There can be no assurance that the "Dhani" brand, which our Company believes is a well recognised brand in India, will not be adversely affected in the future by events or actions that are beyond our Company's control, including customer complaints, developments in other businesses that use this brand or adverse publicity from any other source.

If our Promoter ceases to exercise control over our Company as a result of any transfer of shares or otherwise, our ability to derive any benefit from the brand name "Dhani" and our goodwill as a part of the Dhani group of companies may be adversely affected, which in turn could adversely affect our business and results of operations.

In the event Dhani group is unable to maintain the quality of its services or its goodwill deteriorates, our Company's business and results of operations may be adversely affected. Any failure to retain our Company name may deprive us of the associated brand equity that we have developed which may have a material adverse effect on our business and results of operations.

Any disassociation of our Company from the Dhani group and/or our inability to have access to the infrastructure provided by other companies in the Dhani group could adversely affect our ability to attract customers and to expand our business, which in turn could adversely affect our goodwill, operations and profitability.

28. Our ability to borrow from various banks may be restricted on account of guidelines issued by the RBI imposing restrictions on banks in relation to their exposure to NBFCs which could have an impact on our business and could affect our growth, margins and business operations.

The RBI by way of its notification no. RBI/2019-20/60/DBR.No.BP.BC.18/21.01.003/2019-20 dated September 12, 2019 further amended the large exposures framework issued on December 1, 2016 ("Framework") governing exposures norms and concentration risks concerning banks and NBFCs. The current Framework restricts the banks' exposure to a single NBFC (excluding gold loan companies) to 20% of its eligible capital base, with consideration of more stringent exposure limits set down in respect of certain categories of NBFCs based on risk perception. Furthermore, banks' exposure to a group of connected NBFCs or group of connected counterparties having NBFCs in the group stands restricted to 25% of their tier I capital. This Framework, notwithstanding the percentage increase in previous years, currently limits a bank's exposure to NBFCs which consequently restricts our ability to borrow from banks.

This Framework could affect our business and any similar notifications released by the RBI in the future, which has a similar impact on our business could affect our growth, margins and business operations.

29. Our ability to raise foreign capital may be constrained by Indian law.

As an Indian company, we are subject to exchange controls that regulate borrowing in foreign currencies. Such regulatory restrictions limit our financing sources and hence could constrain our ability to obtain financing on competitive terms and refinance existing indebtedness. In addition, we cannot assure you that the required approvals will be granted without onerous conditions, or at all. Limitations on raising foreign debt may have an adverse effect on our business, results of operations and financial condition.

30. Our Company may face asset-liability mismatches which could affect its liquidity and consequently may adversely affect our Company's operations and profitability.

A significant portion of our Company's funding requirements is met through short-term and medium-term funding sources such as bank loans, working capital demand loans, cash credit, short term loans and commercial paper. However, a significant portion of our Company's assets (such as loans to its customers) have maturities with longer terms than its borrowings. Our Company may face potential liquidity risks due to varying periods over which our Company's assets and liabilities mature. Moreover, raising long-term borrowings in India has historically been challenging. Our Company's inability to obtain additional credit facilities or renew its existing credit facilities in a timely and cost-effective manner to meet its maturing liabilities, or at all, may lead to gaps and mismatches between its assets and liabilities, which in turn may adversely affect our Company's liquidity position, and in turn, its operations and financial performance.

We regularly monitor our funding levels to ensure we are able to satisfy the requirement for loan disbursements and maturity of our liabilities. As is typical for NBFCs, we maintain diverse sources of funding and liquid assets to facilitate flexibility in meeting our liquidity requirements. Liquidity is provided principally by long-term borrowings from banks and mutual funds, short and long-term general financing through the domestic debt markets and retained earnings, proceeds from securitization and equity issuances.

Our liquidity position may be adversely affected and we may be required to pay higher interest rates in order to meet our liquidity requirements in the future, which could have a material adverse effect on our business and financial results.

In accordance with the RBI guidelines for Assets Liability Management System in NBFC, the maturity pattern of Assets and Liabilities has been estimated based on the behavioural pattern of assets and liabilities on the basis of past data available with the Company.

The following table describes the ALM of our Company as on December 31, 2021:

(₹ in million)

								(munon
Particulars	1 to 30/31 days (one month	Over 1 month to 2 months	Over 2 months to 3 months	Over 3 month s to 6 month s	Over 6 mont hs to 1 year	Over 1 year to 3 years	Over 3 to 5 years	Over 5 years	Total
Deposits	-	-	-	-	-	-	-	-	-
Advances	4,948. 92	4,845.8 2	3,031.2	4,021.0	7,423 .38	9,471 .93	6,186 .15	1,313 .18	41,24 1.62
Investments	31.39	-	-	-	999.9 8	-	1,750 .00	9,312 .95	12,09 4.32
Foreign Currency assets	-	-	-	-	-	-	-	-	-
Borrowings (including liabilities against securitized assets)	2,112. 00	140.59	389.57	3,233.1	6,828 .34	4,255 .26	399.0 7	-	17,35 7.94
Foreign Currency liabilities	-	-	-	-	-	-	-	-	-

31. Our Company's inability to recover the amounts due from customers to whom it has provided unsecured loans in a timely manner, or at all, and its customer's failure to comply with applicable statutory or regulatory requirements in relation to such loans could adversely affect our Company's operations and profitability.

Our Company's loan book, as on March 31, 2021, includes secured and unsecured loans which constitutes 17.30% and 82.70%, respectively, of our Company's loan book. Since these loans are unsecured, in the event of defaults by such customers, our Company's ability to realise the amounts due to it from the loans would be restricted to initiating legal proceedings for recovery as our Company will not have the benefit of enforcing any security interest. There can be no guarantee as to the length of time it could take to conclude such legal proceedings or for the legal proceedings to result in a favourable decision for our Company. Furthermore, our Company's structured collateralised credit products generally do not contain restrictions on the purpose for which the loans are given. As a result, its customer may utilise such loans for various purposes which are often incapable of being monitored on a regular basis, or at all.

32. A decline in our Company's capital adequacy ratio could restrict its future business growth.

Our Company's capital adequacy ratio computed on the basis of the applicable RBI norms was 58.24%, 58.92% and 37.70%, as at March 31, 2021, March 31, 2020 and March 31, 2019, respectively, with Tier I Capital comprising 58.24%, 52.66% and 37.12%, as at March 31, 2021, March 31, 2020 and March 31, 2019, respectively. The Tier II Capital comprises of 0.00%, 6.27% and 0.58% as at March 31, 2021, March 31, 2020 and March 31, 2019. If our Company continues to grow its loan portfolio and asset base, it will be required to raise additional Tier I and Tier II Capital in order to continue to meet applicable capital adequacy ratios with respect to its business. There can be no assurance that our Company will be able to raise adequate additional capital in the future on terms favourable to our Company, in a timely manner, or at all and this may adversely affect the growth of our Company's business.

33. Our Company's obligation to employees' defined benefit plan is not limited to the amount that it agrees to contribute to the fund as the liability of gratuity is recognized on the basis of actuarial valuation.

Our Company has a defined benefit gratuity plan. Every employee is entitled to gratuity as per the provisions of the Payment of Gratuity Act, 1972. The liability of gratuity is recognized on the basis of actuarial valuation. The liability of the plan will increase with actual salary increases of employees as it will increase the rate assumption in future valuations. Reduction in discount rate in subsequent valuations can also increase the plan's liability. If the plan is funded, then assets liabilities mismatch and actual investment return on assets lower than the discount rate assumed at the last valuation date can impact the liability. Actual deaths & disability cases proving lower or higher than assumed in the valuation and actual withdrawals proving higher or lower than assumed withdrawals and change of withdrawal rates at subsequent valuations can impact plan's liability.

34. We introduce new products for our customers and there is no assurance that our new products will be profitable in the future.

We introduce new products and services in our existing lines of business. We may incur costs to expand our range of products and services and cannot guarantee that such new products and services will be successful once offered, whether due to factors within or outside of our control, such as general economic conditions, a failure to understand customer demand and market requirements or a failure to understand the regulatory and statutory requirements for such products or management focus on these new products. If we fail to develop and launch these products and services successfully, we may lose a part or all of the costs incurred in development and promotion or discontinue these products and services entirely, which could in turn adversely affect our business and results of operations.

35. The new bankruptcy code in India may affect our rights to recover loans from borrowers.

The Insolvency and Bankruptcy Code, 2016, as amended from time to time ("Bankruptcy Code") was notified on August 5, 2016. The Bankruptcy Code offers a uniform and comprehensive insolvency legislation encompassing all companies, partnerships and individuals (other than financial firms). It allows creditors to assess the viability of a debtor as a business decision and agree upon a plan for its revival or a speedy liquidation. The Bankruptcy Code creates a new institutional framework, consisting of a regulator,

insolvency professionals, information utilities and adjudicatory mechanisms, which will facilitate a formal and time-bound insolvency resolution and liquidation process.

In case insolvency proceedings are initiated against a debtor to our Company, we may not have complete control over the recovery of amounts due to us. Under the Bankruptcy Code, upon invocation of an insolvency resolution process, a committee of creditors is constituted by the interim resolution professional, wherein each financial creditor is given a voting share proportionate to the debts owed to it. Any decision of the committee of creditors must be taken by a vote of not less than 66% of the voting share of all financial creditors. Any resolution plan approved by committee of creditors is binding upon all creditors, even if they vote against it.

In case a liquidation process is opted for, the Bankruptcy Code provides for a fixed order of priority in which proceeds from the sale of the debtor's assets are to be distributed. Before sale proceeds are distributed to a secured creditor, they are to be distributed for the costs of the insolvency resolution and liquidation processes, debts owed to workmen and other employees, and debts owed to unsecured credits. Further, under this process, dues owed to the Central and State Governments rank at par with those owed to secured creditors. Moreover, other secured creditors may decide to opt out of the process, in which case they are permitted to realise their security interests in priority.

Accordingly, if the provisions of the Bankruptcy Code are invoked against any of the borrowers of our Company, it may affect our Company's ability to recover our loans from the borrowers and enforcement of our Company's rights will be subject to the Bankruptcy Code.

Further, the GoI vide notification dated March 24, 2020 ("Notification") has amended section 4 of the Bankruptcy Code due the lingering impact of the COVID-19 pandemic. Pursuant to the said Notification, Government has increased the minimum amount of default under the insolvency matters from \$1,00,000 to \$1,00,00,000. Therefore, the ability of our Company to initiate insolvency proceedings against the defaulters where the amount of default in an insolvency matter is less the \$1,00,00,000 may impact the recovery of outstanding loans and profitability of our Company.

36. Our Company's success depends, to a large extent, upon its management team and key personnel and its ability to attract, train and retain such persons. Our Company's inability to attract and retain talented professionals or the loss of key management personnel may have an adverse impact on its business and future financial performance.

Our Company's ability to sustain the rate of growth depends significantly on selecting and retaining key managerial personnel, developing managerial experience to address emerging challenges and ensuring a high standard of client service. Our Company faces a continuing challenge to recruit, adequately compensate and retain a sufficient number of suitably skilled personnel, knowledgeable in sectors to which it lends. There is significant competition in India for such personnel, which has increased in recent years as a significant number of banks, NBFCs have recently commenced operations. If our Company is unable to hire additional qualified personnel or to retain them, our Company's ability to expand its business may be impaired. Our Company will need to recruit new employees who will have to be trained and integrated within our Company's operations. In addition, our Company will have to train existing employees to adhere to internal controls and risk management procedures. Failure to train and motivate its employees properly may result in an increase in employee attrition rate, a requirement to hire additional employees, an erosion of the quality of customer service, a diversion in the management's resources, an increase in its exposure to high-risk credit and an increase in costs for our Company. Hiring and retaining qualified and skilled managers are critical to our Company's future as its business model depends on its credit-appraisal and asset valuation mechanism which are personnel-driven. Moreover, competition for experienced employees can be intense, and has intensified in the recent financial periods. While our Company has an incentive structure, our Company's inability to attract and retain talented professionals or the loss of key management personnel may have an adverse impact on our Company's business and future financial performance.

37. A failure or inadequacy or security breach in our Company's information technology and telecommunication systems or its inability to adapt to rapid technological changes may adversely affect its business, results of operation and financial condition.

Our Company's ability to operate and remain competitive depends in part on its ability to maintain and upgrade its information technology systems and infrastructure on a timely and cost-effective basis,

including its ability to process a large number of transactions on a daily basis. Our Company's operations also rely on the secure processing, storage and transmission of confidential and other information in its computer systems and networks. Our Company's financial, accounting or other data processing systems and management information systems or its corporate website may fail to operate adequately or become disabled as a result of events that may be beyond its control, including a disruption of electrical or communications services. Further, the information available to and received by our Company's management through its existing systems may not be timely and sufficient to manage risks or to plan for and respond to changes in market conditions and other developments in its operations. If any of these systems are disabled or if there are other shortcomings or failures in our Company's internal processes or systems, it may disrupt our Company's business or impact its operational efficiencies and render it liable to regulatory intervention or damage to its reputation. The occurrence of any such events may adversely affect our Company's business, results of operations and financial condition.

Our Company is dependent on various external vendors for the implementation of certain elements of its operations, including implementing information technology infrastructure and hardware, industry standard commercial off-the-shelf products, networking and back-up support for disaster recovery. Our Company is, therefore, exposed to the risk that external vendors or service providers may be unable to fulfil their contractual obligations to it (or will be subject to the risk of fraud or operational errors by their respective employees) and the risk that their (or their vendors') business continuity and data security systems prove to be inadequate or fail to perform. Failure to perform any of these functions by our Company's external vendors or service providers could materially and adversely affect its business, results of operations and cash flows.

In addition, the future success of our Company's business will depend in part on its ability to respond to technological advances and to emerging financing industry standards and practices on a cost-effective and timely basis. The development and implementation of such technology entails significant technical and business risks. There can be no assurance that our Company will successfully implement new technologies effectively or adapt its technology and systems to meet customer requirements or emerging industry standards. If our Company is unable, for technical, legal, financial or other reasons, to adapt in a timely manner to changing market conditions, customer requirements or technological changes, its financial condition could be adversely affected. Any technical failures associated with its information technology systems or network infrastructure, including those caused by power failures and other unauthorised tampering, may cause interruptions or delays in our Company's ability to provide services to its customers on a timely basis or at all, and may also result in added costs to address such system failures and/or security breaches, and for information retrieval and verification.

38. Our Company is exposed to operational risks, including employee negligence, petty theft, burglary and embezzlement and fraud by employees, agents, customers or third parties, which could harm our Company's results of operations and financial position.

Our Company is exposed to many types of operational risks. Operational risks can result from a variety of factors, including failure to obtain proper internal authorisations, improperly documented transactions, failure of operational and information security procedures, computer systems, software or equipment, fraud, inadequate training and employee and third-party outsourced contractor errors. Our Company attempts to mitigate operational risk by maintaining a comprehensive system of internal and external controls, establishing systems and procedures to monitor transactions, maintaining key back-up procedures, undertaking regular contingency planning and providing employees and marketing partners with continuous training. Any failure to mitigate such risks may adversely affect our Company's business and results of operations.

In addition, some of our Company's transactions expose it to the risk of misappropriation or unauthorised transactions by its employees and fraud by its employees, agents, customers or third parties. Our Company's insurance policies, security systems and measures undertaken to detect and prevent these risks may not be sufficient to prevent or deter such activities in all cases which may adversely affect our Company's operations and profitability. Furthermore, our Company may be subject to regulatory or other proceedings in connection with any unauthorised transaction, fraud or misappropriation by its representatives, marketing partners, outsourced contractors and employees which could adversely affect its goodwill. In addition, some of our Company's collaterals which were provided for the loans may not be adequately insured and this may expose our Company to a loss of value for the collateral. As a result, our

Company may not be able to recover the full value of the collateral. Any loss of value of the collateral may have a material adverse effect on our Company's profitability and business operations.

39. Our Company's insurance coverage may not adequately protect our Company against losses which could adversely affect our Company's business, financial condition and results of operations.

Our Company maintains insurance coverage that our Company believes is adequate for its operations. Our Company's insurance policies, however, may not provide adequate coverage in certain circumstances and are subject to certain deductibles, exclusions and limits on coverage. However, our Company cannot assure you that the terms of its insurance policies will be adequate to cover any damage or loss suffered by our Company or that such coverage will continue to be available on reasonable terms or will be available in sufficient amounts to cover one or more large claims, or that the insurer will not disclaim coverage as to any future claim. Any successful assertion of one or more large claims against our Company that exceeds our Company's available insurance coverage or changes in our Company's insurance policies, including any increase in premium or any imposition of larger deductibles or co-insurance requirements could adversely affect our Company's business, financial condition and results of operations.

40. We do not own a majority of our branch offices including our registered office and corporate offices. Any termination or failure on our part to renew our lease/rent Agreements in a favourable, timely manner, or at all, could adversely affect our business and results of operations. Moreover, many of the lease/rent agreements entered into by our Company may not be duly registered or adequately stamped.

Most of our branch offices including our registered office and corporate offices are located on leased/rented premises. Some of the lease/rent agreements may have expired and we maybe currently involved in negotiations for the renewal of these lease/rent agreements. If these lease/rent agreements are not renewed or renewed on terms unfavourable to us, we may suffer a disruption in our operations or increased costs, or both, which may affect our business and results of operations.

Further, most of our lease/rent agreements may not be adequately stamped or duly registered. Unless such documents are adequately stamped or duly registered, such documents may be rendered inadmissible as evidence in a court in India or may not be authenticated by any public officer and the same may attract penalty as prescribed under applicable law or may impact our ability to enforce these agreements legally, which may in-turn result in an adverse effect on the continuance of the operations and business of our Company.

41. Our Company's ability to assess, monitor and manage risks inherent in our Company's business differs from the standards of some of its counterparts.

Our Company is exposed to a variety of risks, including liquidity risk, interest rate risk, credit risk, operational risk and legal risk. The effectiveness of our Company's risk management is limited by the quality and timeliness of available data. Our Company's hedging strategies and other risk management techniques may not be fully effective in mitigating its risks in all types of market environments or against all types of risk, including risks that are unidentified or unanticipated. Some methods of managing risks are derived from the observation of historical market behaviour. As a result, these methods may not predict future risk exposures, which could be greater than the indication based on historical measures. Other risk management methods depend on an evaluation of information regarding markets, customers or other matters. This information may not be accurate, complete, up-to-date or properly evaluated. The management of operational, legal or regulatory risk requires, among other things, proper policies and procedures to record and verify a number of transactions and events. Although our Company has established these policies and procedures, they may not be fully effective.

Our Company's future success will depend, in part, on our Company's ability to respond to new technological advances and emerging market standards and practices in a cost-effective and timely manner. The development and implementation of such technology entails significant technical and business risks. There can be no assurance that our Company will be able to successfully implement new technologies or adapt its transaction processing systems in accordance with the requirements of customers or emerging market standards.

42. If we fail to identify, monitor and manage risks and effectively implement our risk management policies, it could have a material adverse effect on our business, financial condition, results of operations and cash flows.

We have devoted resources to develop our risk management policies and procedures and aim to continue to do so in the future. For details, see "Our Business – Liability Management" and "Our Business – Risk Management" both on page 138. Despite this, our policies and procedures to identify, monitor and manage risks of fraud, money laundering, any other credit, operational or other risks may not be fully effective. Further, some of our methods of managing risks are based upon the use of observed historical market behaviour. As a result, these methods may not accurately predict future risk exposures, which could be significantly greater than those indicated by the historical measures. To the extent any of the instruments and strategies we use to hedge or otherwise manage our exposure to market or credit risk are not effective, we may not be able to mitigate effectively our risk exposures in particular market environments or against particular types of risk.

Our investment and interest rate risk are dependent upon our ability to properly identify, and mark-to-market changes in the value of financial instruments caused by changes in market prices or rates. Our earnings are dependent upon the effectiveness of our management of changes in credit quality and risk concentrations, the accuracy of our valuation models and our critical accounting estimates and the adequacy of our allowances for loan losses.

To the extent our assessments, assumptions or estimates prove inaccurate or not predictive of actual results, we could suffer higher than anticipated losses. See "- High levels of customer defaults and the resultant non-performing assets could adversely affect our Company's business, financial condition, results of operations and future financial performance" on page 20.

43. Our Company's business is dependent on relationships established with its clients. Any events that harm these relationships including the loss of our Company's key personnel or employees may lead to a decline in our Company's revenue and profits. Further, our Company's results of operations could be adversely affected in the event of any disputes with its employees.

Our Company's business is dependent on the key personnel and employees who directly manage client relationships. Our Company encourages dedicated personnel to service specific clients since our Company believes that this leads to long-term client relationships, a trust-based business environment and over time, better cross-selling opportunities. While no key personnel or employees contribute a significant percentage of the business, the business may suffer materially if a substantial number of them either becomes ineffective or leaves the organisation. As a result, there may be an adverse effect on our Company's business and profits.

Currently, none of our Company's employees are members of any labour union. While our Company believes that our Company maintains good relationships with its employees, there can be no assurance that our Company will not experience future disruptions to its operations due to disputes or other problems with its work force which may adversely affect our Company's business and results of operations.

44. Significant fraud, system failure or calamities could adversely impact our Company's business.

Our Company seeks to protect its computer systems and network infrastructure from physical break-ins as well as fraud and system failures. Computer break-ins and power and communication disruptions could affect the security of information stored in and transmitted through our Company's computer systems and network infrastructure. Our Company employs security systems, including firewalls and password encryption, designed to minimise the risk of security breaches. Although our Company intends to continue to implement security technology and establish operational procedures to prevent fraud, break-ins, damage and failures, there can be no assurance that these security measures will be adequate. A significant failure of security measures or operational procedures could have a material adverse effect on our Company's business and its future financial performance. Although our Company takes adequate measures to safeguard against system-related and other frauds, there can be no assurance that it would be able to prevent frauds. Furthermore, our Company is exposed to many types of operational risks, including the risk of fraud or other misconduct by its employees and unauthorised transactions by its employees. Our Company's reputation may be adversely affected by significant frauds committed by its employees, customers or outsiders.

45. Our Company may not be able to detect money-laundering and other illegal or improper activities fully or on a timely basis, which could expose it to additional liability and harm its business or reputation.

Our Company is required to comply with applicable anti-money-laundering and anti-terrorism laws and other regulations in India. Our Company, in the course of its operations, runs the risk of failing to comply with the prescribed KYC procedures and the consequent risk of fraud and money laundering by dishonest customers despite putting in place systems and controls customary in India to prevent the occurrence of these risks. Although our Company believes that it has adequate internal policies, processes and controls in place to prevent and detect any AML activity and ensure KYC compliance, there can be no assurance that our Company will be able to fully control instances of any potential or attempted violation by other parties and may accordingly be subject to regulatory actions including imposition of fines and other penalties. Our Company, in certain of its activities and in pursuit of its business, runs the risk of inadvertently offering its financial products and services ignoring customer suitability and appropriateness despite having a KYC and Anti-Money Laundering measures and associated processes in place. Such incidents may adversely affect our Company's business and reputation.

46. Our Company may experience difficulties in expanding its business into new regions and markets in India and introducing its complete range of products.

Our Company continues to evaluate attractive growth opportunities to expand its business into new regions and markets in India. Factors such as competition, culture, regulatory regimes, business practices and customs and customer requirements in these new markets may differ from those in our Company's current markets and our Company is experience in its current markets may not be applicable to these new markets. In addition, as our Company enters new markets and geographical regions, our Company is likely to compete with other banks and financial institutions that already have a presence in those jurisdictions and markets. As these banks and financial institutions are more familiar with local regulations, business practices and customs, they may have developed stronger relationships with customers.

Our Company's business may be exposed to various additional challenges including obtaining the necessary governmental approvals, identifying and collaborating with local business and partners with whom our Company may have no previous working relationship, successfully gauging market conditions in the local markets in which our Company has no previous familiarity, attracting potential customers in a market in which our Company does not have significant experience or visibility, being susceptible to local taxation in additional geographical areas in India and adapting our Company's marketing strategy and operations to the different regions of India in which different languages are spoken. Our Company's inability to expand its current operations may adversely affect its business prospects, financial conditions and results of operations.

47. The businesses to which our Company provides loans may not perform as expected and our Company may not be able to control the non-performance of such businesses.

Our Company provides loans to businesses which obtain loans against their assets and profits made by them. Our Company does not manage, operate or control such businesses or entities. Further, our Company has no control over those businesses' functions or operations. As a result, such businesses may make business, financial or management decisions which our Company does not agree or the majority shareholders or the management of such companies may make business, financial or management decisions that may be adverse to, or otherwise act in a manner that does not serve, our Company's best interests. The repayment of the loans extended to such businesses will depend to a significant extent on the specific management team of the relevant borrower entity. The actions taken by the management of our Company's customers may lead to significant losses and affect their ability to repay our Company's loans. Consequently, this may adversely affect our Company's financial performance.

48. Our Company has entered into related party transactions and may continue to enter into related party transactions which may involve conflict of interest.

Our Company has entered into related party transactions, within the meaning of AS 18 as issued by the Companies (Accounting Standards) Rules, 2006 and Ind AS 24 as issued by the Companies (Indian Accounting Standards) Rules, 2015. Such transactions may give rise to current or potential conflicts of interest with respect to dealings between our Company and such related parties. While our Company believes that all related party transactions entered into are conducted on an arms' length basis and in the

ordinary course of business, there can be no assurance that it could not have achieved more favourable terms if such transactions had not been entered into with related parties. Additionally, there can be no assurance that any dispute that may arise between our Company and related parties will be resolved in our Company's favour. For further details on the emphasis of matter, see the section "Financial Statements", on page 193 of this Draft Prospectus.

49. Our Company's Promoter, Directors and related entities have interests in a number of entities which are in businesses similar to our Company's business, and this may result in potential conflicts of interest with our Company.

Certain decisions concerning our Company's operations or financial structure may present conflicts of interest among our Company's Promoter, other shareholders, Directors, executive officers and the holders of Equity Shares. Our Company's Promoter, Directors and related entities have interests in various entities that are engaged in businesses similar to our Company. Commercial transactions in the future between our Company and related parties may result in conflicting interests. A conflict of interest may occur directly or indirectly between our Company's business and the business of our Company's Promoter which could have an adverse effect on our Company's operations. Conflicts of interest may also arise out of common business objectives shared by our Company, our Company's Promoter, Directors and their related entities. Our Company's Promoter, Directors and their related entities may compete with our Company and have no obligation to direct any opportunities to our Company. Our Company cannot provide any assurance that these or other conflicts of interest will be resolved in an impartial manner.

50. We may be unable to protect our logos, brand names and other intellectual property rights which are critical to our business.

Our Company has obtained registrations for its trademarks, which include *dhanipay*, *dhanibiz,*

51. This Draft Prospectus includes certain unaudited interim financial statements, which has been subject to limited review, in relation to our Company. Reliance on such information should, accordingly, be limited.

This Draft Prospectus includes certain unaudited interim financial statements in relation to our Company for the quarter and nine months period ended December 31, 2021, in respect of which the Statutory Auditor of our Company have issued their limited review report dated March 25, 2022. As this financial information has been subject only to limited review and not to an audit, any reliance by prospective investors on the unaudited interim financial statements as at and for the quarter and nine months period ended December 31, 2021 should, accordingly, be limited.

52. Certain facts and statistics are derived from publications not independently verified by our Company, the Lead Managers or their respective advisors.

The information in the section titled "Industry Overview" of this Draft Prospectus has been derived from the report provided by CRISIL titled "NBFC Report 2021" dated October, 2021, provided by CRISIL Limited (the "Report"). While our Company has taken reasonable care to ensure that the facts and statistics presented are accurately reproduced from such sources, they have not been independently verified by our Company, the Lead Managers or their respective advisors and, therefore, they make no representation as to the accuracy of such facts and statistics, which may not be consistent with other information compiled

within or outside India. Due to possibly flawed or ineffective calculation and collection methods and other problems, the facts and statistics in this Draft Prospectus may be inaccurate or may not be comparable to facts and statistics produced for other economies and should not be unduly relied upon. Further, there can be no assurance that they are stated or compiled on the same basis or with the same degree of accuracy as may be the case elsewhere.

53. We may rely on direct selling agents (DSAs)/partners to sell our products across the country. These DSAs may not perform their obligations satisfactorily or in compliance with law or may be part of unlawful/unethical behavior which may adversely affect the business and reputation of our Company.

We enter into direct selling arrangements with DSAs/partners for the purpose of marketing and selling our products across India. Although adequate due diligence is conducted before entering into any DSA arrangement with any person, we cannot guarantee that there shall be no disruptions in the provision of their services to our Company or that these DSAs/partners will adhere to their contractual obligations. If there is a disruption in the services of these DSAs/partners, or if the DSAs/partners discontinue their service agreement with us, our business, financial condition and results of operations will be adversely affected. In case of any dispute between our Company and the DSAs/partners, we cannot assure you that the terms of the agreements/arrangements entered into with the DSAs/partners will not be breached, which may result in litigation costs. Such additional cost, in addition to the cost of entering into agreements with other DSAs/partners, may materially and adversely affect our business, financial condition and results of operations. Further, our DSAs/partners or the personnel they employ may be engaged in unethical or unlawful behaviour or they may misrepresent or mis-sell our products and services. Due to this, we may also suffer from reputational and legal risks and these actions may materially and adversely affect our business, financial condition and results of operations.

54. We may be required to bear additional tax liability for previous assessment years, which could adversely affect our financial condition.

According to extant guidelines from the RBI, an NBFC is not permitted to recognise income if the amount due in respect of a loan has not been paid by the borrower for 90 days or more and such amount is considered an NPA. However, under section 43D read with rule 6EB of the Income Tax Rules, the definition of an NPA under the Income Tax Act is different from that provided by extant guidelines of the RBI in force at present.

While we have been following the guidelines of the RBI on income recognition, if the interpretation of the income tax department is different from ours, we may be required to bear additional tax liabilities for previous assessment years, as well as an increased tax liability in the future as a result of our income being recognised by the income tax department at a higher level than the income offered for taxation under the guidelines set out by the RBI.

55. Certain of our documents may bear higher stamp duty than we have paid and as a result, our cash flows and results of operations may be adversely affected.

In relation to assignment/ securitisation transactions executed by us in relation to our AUM, we have entered into certain documentation, wherein we have, in accordance with industry practice, agreed to bear all costs in relation to stamp duty payable in respect of the assignment/ securitisation documents. Most of these transactions involve loans (and underlying mortgages) situated across India, and not just the jurisdiction where the documents in relation to the assignment/ securitisation are stamped. If any of the transaction documents in relation to these assignment/ securitisation transactions, are for any reason, taken out of the state in which stamp duty has been paid, including for registration of the same in the state where the underlying property is situated, there may be an additional stamp duty implication us, to the extent of the difference between the stamp duty payable in such state and the stamp duty already paid. Any such liability may have a financial impact on our cash flows and results of operations.

56. Our lending operations involve cash collection which may be susceptible to loss or misappropriation or fraud by our employees. This may adversely affect our business, operations and ability to recruit and retain employees.

Our lending and collection operations involve handling of cash, including collections of instalment repayments in cash in certain cases. Cash collection exposes us to risk of loss, fraud, misappropriation or

unauthorised transactions by our employees responsible for dealing with such cash collections. In addition, we may be subject to regulatory or other proceedings in connection with any such unauthorised transaction, fraud or misappropriation by our agents or employees, which could adversely affect our goodwill, business prospects and future financial performance. In addition, given the high volume of transactions involving cash processed by us, certain instance of fraud and misconduct by our employees or representatives may go unnoticed for some time before they are identified, and corrective actions are taken. Even when we identify instance of fraud and other misconduct and pursue legal recourse or file claims with our insurance carriers, there can be no assurance that we will recover any amounts lost through such fraud or other misconduct. While we have internal control in place to minimise the likelihood or such frauds, there can be no assurance that these are sufficient and will be so in the future.

In addition to the above, our employees operating in remote areas may be required to transport cash due to lack of local banking facility. In the event of any adverse incident, our ability to continue operations in such areas will be adversely affected and our employee recruitment and retention efforts may be affected, thereby affecting our growth and expansion. In addition, if we determine those certain areas of India, which pose a significantly higher risk or crime or instability, our ability to operate in such areas will be adversely affected.

57. Certain of our Subsidiaries have incurred losses in the recent past.

Certain of our Subsidiaries has incurred a loss during the financial year ended March 31, 2021. While our Company has distributable profits for the year ended March 31, 2021, upon consolidation, and on account of the losses incurred by certain of our Subsidiaries, our Company incurred a loss after tax of ₹ 1,158.26 million during the financial year ended March 31, 2021. There can be no assurance that any of our Subsidiary will not incur losses in future periods or that there will not be an adverse effect on our Company's reputation or business as a result of such losses

58. Certain of our Subsidiaries are involved in similar lines of business which may result in conflicts of interest.

As on the date of this Draft Prospectus, certain of our Subsidiaries, namely, Indiabulls Investment Advisors Limited and Indiabulls Distribution Services Limited, are involved in similar lines of business as each other, which involves marketing of non-discretionary wealth management products.

While we believe that there is presently no conflict, there is no assurance that our Subsidiaries will not provide competitive services or otherwise compete in business lines in which another company in our group is already involved. Such factors may have an adverse effect on the results of our operations and financial condition.

59. We rely on third-party service providers who may not perform their obligations satisfactorily or in compliance with law.

We enter into outsourcing arrangements with third party vendors for a number of services required by us. These vendors provide services, which include, among others, software services and client sourcing. Though adequate due diligence is conducted before finalizing such outsourcing arrangements, we cannot guarantee that there will be no disruptions in the provision of such services or that these third parties will adhere to their contractual obligations. If there is a disruption in the third-party services, or if the third-party service providers discontinue their service agreement with us, our business, financial condition and results of operations will be adversely affected. In case of any dispute, we cannot assure you that the terms of such agreements will not be breached, which may result in litigation costs. Such additional cost, in addition to the cost of entering into agreements with third parties in the same industry, may materially and adversely affect our business, financial condition and results of operations. We may also suffer from reputational and legal risks if our third-party service providers act unethically or unlawfully or misrepresent or mis-sell our products and services, which could materially and adversely affect our business, financial condition and results of operations.

As part of its lending business, our Company will rely on third party sources for certain information, such as "Aadhar" or unique identification number, of loan applicants based on which the data analytics software will be able to process the information. For instance, the applicant's details will be sourced from various websites, payment bureau and third-party vendors and settlement of funds will be facilitated by payment

processing systems by linking the data analytics software to such websites. Some of these third-party data sources are currently, and may, in the future, be vulnerable to data privacy violation claims. If these claims are established and these data sources are no longer available to us, we will have to find alternate sources for such data which may increase our operational costs and adversely affect our results of operations. These third-party data sources are also susceptible to operational and technology vulnerabilities and are also exposed to changes in regulations, which may impact our business. In addition, these third-party data sources may rely on other parties (sub-contractors), to provide services to us which also face similar risks. For example, external content providers provide us with financial information, market news, quotes, research reports and other fundamental data that we offer to clients.

B. External Risks

1. A slowdown in economic growth in India may adversely affect our business and results of operations.

Our financial performance and the quality and growth of our business depend significantly on the health of the overall Indian economy, the gross domestic product growth rate and the economic cycle in India. A substantial portion of our assets and employees are located in India, and we intend to continue to develop and expand our facilities in India.

Our performance and the growth of our business depend on the performance of the Indian economy and the economies of the regional markets we currently serve. These economies could be adversely affected by various factors, such as political and regulatory changes including adverse changes in liberalization policies, social disturbances, religious or communal tensions, terrorist attacks and other acts of violence or war, natural calamities, interest rates, commodity and energy prices and various other factors. Any slowdown in these economies could adversely affect the ability of our customers to afford our services, which in turn would adversely impact our business and financial performance and results of operations.

2. If inflation were to rise significantly in India, we might not be able to increase the prices of our products at a proportional rate in order to pass costs on to our customers and our profits might decline.

Inflation rates in India have been volatile in recent years, and such volatility may continue in the future. India has experienced high inflation in the recent past. Increased inflation can contribute to an increase in interest rates and increased costs to our business, including increased costs of transportation, salaries, and other expenses relevant to our business.

High fluctuations in inflation rates may make it more difficult for us to accurately estimate or control our costs. Any increase in inflation in India can increase our expenses, which we may not be able to pass on to our customers, whether entirely or in part, and the same may adversely affect our business and financial condition. In particular, we might not be able to reduce our costs or increase the amount of commission to pass the increase in costs on to our customers. In such case, our business, results of operations, cash flows and financial condition may be adversely affected.

Further, the GoI has previously initiated economic measures to combat high inflation rates, and it is unclear whether these measures will remain in effect. There can be no assurance that Indian inflation levels will not worsen in the future.

3. Our business and activities may be affected by competition law in India.

The Competition Act, 2002 was enacted for the purpose of preventing practices having an adverse effect on competition in India and has mandated the CCI to separate such practices. Under the Competition Act, any arrangement, understanding or action whether or not formal or informal which causes or is likely to cause an appreciable adverse effect on competition is void and attracts substantial penalties. Further, any agreement among competitors which directly or indirectly involves determination of purchase or sale prices, limits or controls production, or shares the market by way of geographical area or number of customers in the relevant market is presumed to have an appreciable adverse effect on competition in the relevant market in India and shall be void.

The Competition Act also prohibits abuse of dominant position by any enterprise. If it is proved that the contravention committed by a company took place with the consent or connivance or is attributable to any neglect on the part of, any director, manager, secretary or other officer of such company, that person shall be deemed guilty of the contravention and liable to be punished.

On March 4, 2011, the Government of India notified and brought into force the combination regulation (merger control) provisions under the Competition Act with effect from June 1, 2011. The combination regulation provisions require that acquisition of shares, voting rights, assets or control or mergers or amalgamations which cross the prescribed asset and turnover based thresholds shall be mandatorily notified to and pre-approved by the CCI. In addition, on May 11, 2011, the CCI issued the final Competition Commission of India (procedure in regard to the transaction of business relating to combinations) Regulations, 2011, as amended, which sets out the mechanism for implementation of the combination regulation provisions under the Competition Act.

If we are adversely impacted, directly or indirectly, by any provision of the Competition Act, or its application or interpretation, generally or specifically in relation to any merger, amalgamation or acquisition proposed by us, or any enforcement proceedings initiated by the CCI, either *suo moto* or pursuant to any complaint, for alleged violation of any provisions of the Competition Act, our business, financial condition and results of operations may be materially and adversely affected.

4. Companies operating in India are subject to a variety of central and state government taxes and surcharges. Any increase in tax rates could adversely affect our business and results of operations.

Tax and other levies including stamp duty imposed by the central and state governments in India that affect our tax liability include central and state taxes and other levies, income tax, goods and service tax, stamp duty and other special taxes and surcharges which are introduced on a temporary or permanent basis from time to time. Moreover, the central and state tax scheme in India is extensive and subject to change from time to time. The statutory corporate income tax in India, which includes a surcharge on the tax and an education and health cess on the tax and the surcharge, is currently up to 25.17%. The central or state government may in the future increase the corporate income tax it imposes. Any such future increases or amendments may affect the overall tax efficiency of companies operating in India and may result in significant additional taxes becoming payable. Additional tax exposure could adversely affect our business and results of operations.

There can be no assurance that our Company will pay adequate stamp duty as levied in all states where our Company functions or pay any stamp duty altogether, which may result in additional duty being levied on our Company and our Company getting exposed to statutory liabilities, which may have an adverse impact on our financial position and our reputation.

5. Civil unrest, acts of violence including terrorism or war involving India and other countries could materially and adversely affect the financial markets and our business.

Civil unrest, acts of violence including terrorism or war, may negatively affect the Indian stock markets and also materially and adversely affect the worldwide financial markets. These acts may also result in a loss of business confidence, make travel and other services more difficult and ultimately materially and adversely affect our business. Although the governments of India and neighbouring countries have recently been engaged in conciliatory efforts, any deterioration in relations between India and neighbouring countries might result in investor concern about stability in the region, which could materially and adversely affect our business, results of operations and financial condition.

6. Financial difficulty and other problems in certain financial institutions in India could adversely affect our business, results of operations and financial condition.

We are exposed to the risks of the Indian financial system which may be affected by the financial difficulties faced by certain Indian financial institutions because the commercial soundness of many financial institutions may be closely related as a result of credit, trading, clearing or other relationships. This risk, which is sometimes referred to as "systemic risk", may adversely affect financial intermediaries, such as clearing agencies, banks, securities firms and exchanges with whom we interact on a daily basis. Any such difficulties or instability of the Indian financial system in general could create an adverse market perception about Indian financial institutions and banks and adversely affect our business, results of operations and financial condition. As the Indian financial system operates within an emerging market, it faces risks of a nature and extent not typically faced in more developed economies, including the risk of deposit runs notwithstanding the existence of a national deposit insurance scheme.

7. Financial instability in other countries could disrupt our business.

The Indian market and the Indian economy are influenced by economic and market conditions in other countries. Although economic conditions are different in each country, investors' reactions to developments in one country may have adverse effects on the economy as a whole, in other countries, including India. A loss of investor confidence in the financial systems of other emerging markets may cause volatility in Indian financial markets and indirectly, in the Indian economy in general. Any worldwide financial instability could also have a negative impact on the Indian economy, including the movement of exchange rates and interest rates in India. In the event that the current difficult conditions in the global

credit markets continue or if the recovery is slower than expected or if there any significant financial disruption, this could have an adverse effect on our cost of funding, loan portfolio, business, prospects, results of operations and financial condition.

8. Any downgrading of India's debt rating by an international rating agency could adversely affect our business, results of operations and financial condition.

India's sovereign debt rating could be downgraded due to various factors, including changes in tax or fiscal policy or a decline in India's foreign exchange reserves, which are outside our control. Any adverse revisions to India's credit ratings for domestic and international debt by domestic or international rating agencies may adversely impact our ability to raise additional financing, and the interest rates and other commercial terms at which such additional financing is available. This could have an adverse effect on our business, financial performance, profits and ability to obtain financing for capital expenditures and the interest and redemption of the NCDs.

9. A decline in India's foreign exchange reserves may affect liquidity and interest rates in the Indian economy, which could adversely impact us.

A decline in India's foreign exchange reserves could affect the liquidity and result in higher interest rates in the Indian economy, which could adversely affect our business, our future financial performance, our results of operations and financial condition.

10. Natural disasters and other disruptions could adversely affect the Indian economy and could adversely affect our business, results of operations and financial condition.

Our operations, including our branch network, may be damaged or disrupted as a result of natural disasters such as earthquakes, floods, heavy rainfall, epidemics, tsunamis and cyclones and other events such as protests, riots and labor unrest. Such events may lead to the disruption of information systems and telecommunication services for sustained periods. They also may make it difficult or impossible for employees to reach our business locations. Damage or destruction that interrupts our provision of services could adversely affect our reputation, our relationships with our customers, our senior management team's ability to administer and supervise our business or it may cause us to incur substantial additional expenditure to repair or replace damaged equipment or rebuild parts of our branch network. Any of the above factors may adversely affect our business, results of operations and financial condition.

11. An outbreak of an infectious disease or any other serious public health concerns in India or elsewhere could adversely affect our business.

The outbreak of an infectious disease in India or elsewhere or any other serious public health concern could have a negative impact on the global economy, financial markets and business activities worldwide, which could adversely affect our business. Although, we have not been adversely affected by such outbreaks in the past, we can give you no assurance that a future outbreak of an infectious disease or any other serious public health concern will not have a material adverse effect on our business.

12. Instability of economic policies and the political situation in India could adversely affect the fortunes of the industry.

There is no assurance that the liberalisation policies of the government will continue in the future. Protests against privatisation could slow down the pace of liberalisation and deregulation. The Government of India plays an important role by regulating the policies and regulations that govern the private sector. The current economic policies of the government may change at a later date. The pace of economic liberalisation could change and specific laws and policies affecting the industry and other policies affecting investments in our Company's business could change as well. A significant change in India's economic liberalisation and deregulation policies could disrupt business and economic conditions in India and thereby affect our Company's business.

Unstable domestic as well as international political environment could impact the economic performance in the short term as well as the long term. The Government of India has pursued the economic liberalisation policies including relaxing restrictions on the private sector over the past several years. The present

Government has also announced polices and taken initiatives that support continued economic liberalisation.

The Government has traditionally exercised and continues to exercise a significant influence over many aspects of the Indian economy. Our Company's business may be affected not only by changes in interest rates, changes in Government policy, taxation, social and civil unrest but also by other political, economic or other developments in or affecting India.

C. Risks pertaining to this Issue

1. Trading of the NCDs may be limited by temporary exchange closures, broker defaults, settlement delays, strikes by brokerage firm employees and disputes.

The Indian stock exchanges have experienced temporary exchange closures, broker defaults, settlement, delays and strikes by brokerage firm employees. In addition, the governing bodies of the Indian stock exchanges have from time to time-imposed restrictions on trading in certain securities, limitations on price movements and margin requirements. Furthermore, from time to time, disputes have occurred between listed companies and stock exchanges and other regulatory bodies, which in some cases may have had a negative effect on market sentiment.

2. Changes in interest rates may affect the price of our NCDs.

All securities where a fixed rate of interest is offered, such as our NCDs, are subject to price risk issue. The price of such securities will vary inversely with changes in prevailing interest rates, i.e., when interest rates rise, prices of fixed income securities tend to fall and when interest rates drop, the prices tend to increase. The extent of fall or rise in the prices is a function of the existing coupon, days to maturity and the increase or decrease in the level of prevailing interest rates. Increased rates of interest, which frequently accompany inflation and/or a growing economy, are likely to have a negative effect on the price of our NCDs.

3. You may not be able to recover, on a timely basis or at all, the full value of the outstanding amounts and/or the interest accrued thereon in connection with the NCDs.

Our ability to pay interest accrued on the NCDs and/or the principal amount outstanding from time to time in connection therewith would be subject to various factors including, among others, our financial condition, profitability and the general economic conditions in India and in the global financial markets. We cannot assure you that we would be able to repay the principal amount outstanding from time to time on the NCDs and/or the interest accrued thereon in a timely manner or at all. Although our Company will create appropriate security in favour of the Debenture Trustee for the NCD holders on the assets adequate to ensure minimum 125 % asset cover on the outstanding amount of the NCDs, and it will be the duty of the Debenture Trustee to monitor that the security is maintained, however, the realisable value of the assets charged as security, when liquidated, may be lower than the outstanding principal and/or interest accrued thereon in connection with the NCDs and shall depend on the market scenario prevalent at the time of the enforcement of the security. A failure or delay to recover the expected value from a sale or disposition of the assets charged as security in connection with the NCDs could expose you to a potential loss.

4. There is no assurance that the NCDs issued pursuant to this Issue will be listed on Stock Exchanges in a timely manner, or at all.

In accordance with Indian law and practice, permissions for listing and trading of the NCDs issued pursuant to this Issue will not be granted until after the NCDs have been issued and allotted. Approval for listing and trading will require all relevant documents to be submitted and carrying out of necessary procedures with the Stock Exchanges. There could be a failure or delay in listing the NCDs on the Stock Exchanges for reasons unforeseen. If permission to deal in and for an official quotation of the NCDs is not granted by the Stock Exchanges, our Company will forthwith repay, with interest, all monies received from the Applicants in accordance with prevailing law in this context, and pursuant to this Draft Prospectus.

There is no assurance that the NCDs issued pursuant to this Issue will be listed on Stock Exchanges in a timely manner, or at all.

5. Our Company may raise further borrowings and charge its assets after receipt of necessary consents from its existing lenders.

Our Company may, subject to receipt of all necessary consents from its existing lenders and the Debenture Trustee to the Issue/and or approvals or permissions that may be required under any statutory/regulatory/contractual requirement, raise further borrowings and charge its assets, provided the stipulated minimum-security cover is maintained. Our Company is free to decide the nature of security that may be provided for future borrowings. In such a scenario, the NCD holders will rank *pari passu* with

other charge holder and to that extent, may reduce the amounts recoverable by the NCD holders upon our Company's bankruptcy, winding-up or liquidation.

6. There are other lenders and debenture trustees who have pari passu charge over the Security provided.

There are other lenders and debenture trustees of our Company who have pari passu charge over the Security provided for this Issue. While our Company is required to maintain 125% asset cover for the outstanding amount of the NCDs and interest thereon, upon our Company's bankruptcy, winding-up or liquidation, the other lenders and debenture trustees will rank pari passu with the NCD Holders and to that extent, may reduce the amounts recoverable by the NCD Holders.

7. Payments to be made on the NCDs will be subordinated to certain tax and other liabilities preferred by law. In the event of bankruptcy, liquidation or winding-up, there may not be sufficient assets remaining to pay amounts due on the NCDs.

The NCDs will be subordinated to certain liabilities preferred by law such as the claims of the Government on account of taxes, and certain liabilities incurred in the ordinary course of our business. In particular, in the event of bankruptcy, liquidation or winding-up, our Company's assets will be available to pay obligations on the NCDs only after all of those liabilities that rank senior to these NCDs have been paid as per Section 327 of the Companies Act, 2013. In the event of bankruptcy, liquidation or winding-up, there may not be sufficient assets remaining to pay amounts due on the NCDs.

8. You may be subject to taxes arising on the sale of the NCDs.

Sales of NCDs by any holder may give rise to tax liability, as discussed in "Statement of Tax Benefits" on page 88.

9. There may be no active market for the non-convertible debentures on the WDM segment of the stock exchange. As a result, the liquidity and market prices of the non-convertible debentures may fail to develop and may accordingly be adversely affected.

There can be no assurance that an active market for the NCDs will develop. If an active market for the NCDs fails to develop or be sustained, the liquidity and market prices of the NCDs may be adversely affected. The market price of the NCDs would depend on various factors inter alia including (i) the interest rate on similar securities available in the market and the general interest rate scenario in the country; (ii) the market for listed debt securities; (iii) general economic conditions; and (iv) our financial performance, growth prospects and results of operations. The aforementioned factors may adversely affect the liquidity and market price of the NCDs, which may trade at a discount to the price at which you purchase the NCDs and/or be relatively illiquid.

10. The fund requirement and deployment mentioned in the Objects of the Issue have not been appraised by any bank or financial institution

We intend to use the proceeds of the Issue, after meeting the expenditures of and related to the Issue, for the purpose of onward lending, financing, and/or for repayment of interest and principal of existing borrowings of the Company. For further details, see "Objects of the Issue" on page 84. The fund requirement and deployment are based on internal management estimates and has not been appraised by any bank or financial institution. The management will have significant flexibility in applying the proceeds received by us from the Issue. Further, as per the provisions of the SEBI NCS Regulations, we are not required to appoint a monitoring agency and therefore no monitoring agency has been appointed for the Issue.

11. There may be a delay in making refund to Applicants.

We cannot assure you that the monies refundable to you, on account of (i) withdrawal of your applications, (ii) our failure to receive minimum subscription in connection with the Base Issue, (ii) withdrawal of the Issue, or (iii) failure to obtain the final approval from the Stock Exchanges for listing of the NCDs, will be refunded to you in a timely manner. We, however, shall refund such monies, with the interest due and payable thereon as prescribed under applicable statutory and/or regulatory provisions.

12. The Issuer, being a listed company is not required to maintain debenture redemption reserve ("DRR").

Our NCDs are listed on BSE Limited and National Stock Exchange of India Limited. Pursuant to Ministry of Corporate Affairs notification dated August 16, 2019 amending Section 71 of the Companies Act, 2013 and Rule 18 (7) of the Companies (Share Capital and Debentures) Rules, 2014, a listed company is not required to maintain DRR for debentures issued through a public issue. Hence, investors shall not have the benefit of reserve funds to cover the re-payment of the principal and interest on the NCDs.

SECTION III-INTRODUCTION

SUMMARY OF BUSINESS

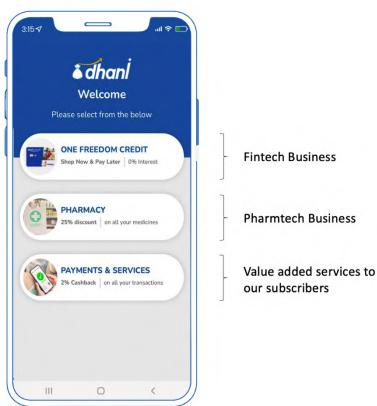
Overview

Our Company is a non-deposit taking systemically important NBFC registered with the RBI and a 100% subsidiary of Dhani Services Limited (formerly Indiabulls Ventures Limited), a listed Indian company.

We provide transaction finance to our customers through an array of product offerings on the Dhani App and also provide personal loans, secured and unsecured business loans to individual and corporates.

We are part of the Dhani group. Our Promoter, Dhani Services Limited (formerly Indiabulls Ventures Limited) is a consumer business that provides digital healthcare and digital transactional finance to its customers. Dhani Services Limited (formerly Indiabulls Ventures Limited) was incorporated in 1995.

Dhani Services Limited is a consumer business that operates its mobile application "Dhani" ("**Dhani App**") through which it provides digital healthcare and digital transactional finance to its' customers. Growing from a personal finance business to now offering a range of products across both healthcare and financial services, we believe that Dhani Services Limited has continually prioritized the need to design offerings made for current market environment while continuously analysing the need for new products as the market evolves. Set out below is an image representing the services offered by Dhani Services Limited through the Dhani App.



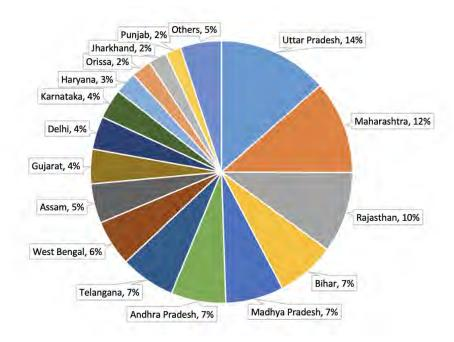
While Dhani Healthcare Limited, a subsidiary of Dhani Services Limited, undertakes the digital healthcare business for Dhani Services Limited, the digital transaction finance business is undertaken by us.

On the financial services front, customers can use the Dhani App to choose from a suite of products to help manage their financial needs on a daily basis. This includes managing all payments through the "Dhani Card" or "Dhani Wallet"; and access to personal finance through "Dhani Credit Line", for securing our customers and their families with personal and medical insurance, and for stock broking solutions.



We believe that our Dhani OneFreedom Card is useful for customers as it is issued instantly upon application and serves as a convenient method to undertake everyday transactions, particularly for customers who may not have credit cards. We provide both digital and physical cards which are currently accepted by merchants.

A state-wise classification of the subscribers to the Dhani OneFreedom Card has been set out below.



As at December 31, 2021, we had approximately 2.42 million subscribers to the Dhani OneFreedom Card in over 700 cities and towns across India.

A chart representing the number of subscribers to the Dhani OneFreedom Card has been set out below:



The healthcare services on the Dhani App are undertaken by Dhani Healthcare Limited, a subsidiary of Dhani Services Limited, wherein customers are provided with access to doctors over instant video calls through "Dhani Doctor". "Dhani Doctor" is supplemented with "Dhani Medicines", which is aimed at delivering medicines to customers at their door-step.

As at December 31, 2021, our Company has disbursed loans to customers in over 700 cities in India through the Dhani App, enabling us to operate on a pan-India basis. Further, our Company has over 5,176 employees as at December 31, 2021.

We are a subscription-based technology company, operating in the transaction finance that is targeted toward a large and underserved population in India, offering them convenient daily transaction capabilities, with credit limits determined by an algorithm, based on their credit history on the digital platform. Our technology platform simply provides subscribers with access to credit, allowing them to carry out financial and payment transactions through the Rupay interface.

We believe, the Company is adequately capitalized and will continue operating with a focus to increase its customer franchise and at the same time operate at conservative gearing levels.

We have obtained a long-term credit rating of "IVR AA: Stable Outlook" from Infomerics for our bank facilities. These ratings signify a high degree of safety, regarding timely servicing of financial obligations and low credit risk. We have also received a rating of BWR AA/Stable from Brickwork Ratings for long term debt instruments/bank facilities & BWR A1+ for short term/commercial papers. We have a long-term credit rating of "CARE A (CWD)" (under credit watch with developing implications) long-term debt instruments and bank facilities from CARE.

On a standalone basis, the loan book was ₹ 106,330.06 million as at March 31, 2019 and ₹ 41,603.77 million as at March 31, 2021. As on December 31, 2021 our loan book on a standalone basis amounted to ₹42,541.19 million.

We believe, the Company is adequately capitalized and will continue operating with a focus to increase its customer franchise and at the same time operate at conservative gearing levels.

Our borrowings on a standalone basis, as at December 31, 2021 and March 31, 2021 amounted to ₹17,357.94 million and ₹31,585.37 million, respectively. We rely on long-term and medium-term borrowings from banks; amongst others, including issuances of non-convertible debentures. We have a diversified lender base comprising public sector undertakings ("**PSUs**"), private banks, mutual funds, provident funds and others. We also sell down parts of our portfolios through securitization and/or direct assignment of loan receivables to various banks or mutual funds.

As at March 31, 2021, our gross NPAs as a percentage of our loan book was 10.26%, and our net NPAs as a percentage of our loan book was 2.50%. As of December 31, 2021, March 31, 2021, March 31, 2020 and March 31, 2019, our capital to risk (weighted) assets ratio was 67.41%, 58.24%, 58.92% and 37.70%, respectively.

Our consolidated revenue from operations decreased from ₹ 17,679.82 million in Fiscal 2019 to ₹ 11,491.44 million in the Fiscal 2021 at a CAGR of (19.38) %. We incurred a loss after tax of ₹ 1,158.26 million in Fiscal 2021 as compared to a loss after tax of ₹ 374.27 million in the Fiscal 2020 and a profit after tax of ₹ 3,845.16 million in Fiscal 2019. For the nine months period ending December 31, 2021, our total income was ₹7,772.88 million and our loss after tax for the period was ₹2,475.33 million.

Our key operating and financial metrics (on a consolidated basis) as at March 31, 2021, 2020 and 2019 are as follows:

	(₹ in million	unless otherw	ise stated)
	As at and for the year ended March 31.		
Parameters	2019	2020	2021
Balance Sheet			
Property, plant and equipment and other intangible assets	932.64	1,686.71	1,427.25
Investments	5,854.69	5,875.40	13,810.47
Cash and cash equivalents	9,496.89	19,909.14	10,140.84
Financial assets (excluding Cash and cash equivalents and	119,204.07	62,341.66	49,736.94
Investments) (1)			
Non-financial assets (excluding Property, plant and equipment and	2,519.11	7,468.86	7,992.07
other intangible assets) (2)			
Total Assets	138,007.40	97,281.77	83,107.57
Debt Securities	17,389.62	8,042.78	7,706.03
Borrowings (other than Debt Securities)	70,232.55	40,504.71	27,405.83
Subordinated liabilities	-	-	-
Financial liabilities (excluding Debt Securities, Borrowings (other	5,121.53	5,255.68	6,648.36
than Debt Securities) and Subordinated liabilities)(3)			
Current tax liabilities (net)	-	-	3.80
Provisions	359.94	268.46	229.36
Other Non-Financial Liabilities	426.97	616.39	183.60
Equity (equity share capital, other equity and non controlling	44,476.79	42,593.75	40,930.59
interests)			
Total liabilities and equity	138,007.40	97,281.77	83,107.57
Statement of Profit and Loss			
Total revenue from operations	17,679.82	26,790.26	11,491.44
Other income	72.47	46.55	275.50
Total Expenses	12,505.47	27,418.45	13,015.89
Profit/(loss) for the year attributable to the Shareholders of the	3,845.16	(414.77)	(1,115.91)
Company			
Profit/(loss) for the year to Non-controlling Interest	-	40.50	(42.35)
Other Comprehensive Income/(loss) to the Shareholders of the	(6.57)	73.06	18.77
Company			
Other Comprehensive Income/(loss) to Non-controlling Interest	-	1.30	=
Total Comprehensive Income/(loss) for the Year	3,838.59	(299.91)	(1,139.49)
Earnings per equity share			

	`	unless otherw	
Parameters	As at and for t	2020	2021
Basic (₹)	76.37	(6.78)	(18.24)
Diluted (₹)	68.85	(6.78)	(18.24)
Cash Flow	00.03	(0.70)	(10.21)
Net Cash flow from/(used in) operating activities (A)	(71,050.41)	55,242.16	12,144.18
Net Cash flow from / (used in) investing activities (B)	504.80	(2,737.47)	(8,051.36)
	70,618.32	(33,930.68	(13,852.88
Net Cash flow from/(used in) financing activities (C)	,.))
Net (Decrease)/ Increase in cash and cash equivalents	72.71	18,574.01	(9,760.06)
(D=A+B+C)			
Cash and cash equivalents at the beginning of the year (E)	1,254.18	1,326.89	19,900.90
Cash and cash equivalents at the end of the year (D + E)	1,326.89	19,900.90	10,140.84
Additional Information			
Networth ⁽⁴⁾	44,353.72	40,934.06	39,484.97
Assets Under Management	106,477.53	53,282.67	45,290.26
Interest Income (Including Treasury Income)#	15,585.22	24,892.70	9,761.44
Finance Costs	6,280.17	8,577.26	4,585.00
Impairment on financial instruments	1,035.06	8,964.98	1,841.20
Gross NPA (%) **	0.79%	1.71%	9.43%
Net NPA (%) ***	0.25%	0.66%	2.28%
CRAR - Tier I Capital (%)-Standalone##	37.12%	52.66%	58.24%
CRAR - Tier II Capital (%)-Standalone##	0.58%	6.27%	0.00%
Off Balance Sheet Assets-Loans Assigned	5,947.25	49,167.19	28,209.43
Total Debts to Total assets (5)	63.49%	49.90%	42.25%
Interest coverage ratio (Earnings before Interest and Tax / Interest	1.84	0.93	0.73
Expense)			

Notes:

- (1) Financial assets (excluding Cash and cash equivalents and Investments) = Bank balance other than Cash and cash equivalents + Derivative financial instruments + Receivables + Loans + Other financial assets.
- (2)Non-financial assets (excluding property, plant and equipment and other intangible assets) = Current tax assets (net) + Deferred tax assets (net) + Right-of-use assets + Other Non-financial assets + Assets held for Sale + Goodwill.
- (3) Financial Liabilities (excluding Debt Securities, Borrowings (other than Debt Securities) and Subordinated liabilities) = Derivative financial instruments + Trade Payables + Other financial liabilities.
- (4) Net Worth –has been computed as per Companies Act, 2013.
- (5)Total Debts to Total assets = (Debt Securities + Borrowings (other than Debt Securities)+Subordinated liabilities)/Total Assets
- **Gross NPA% = Gross NPA/(Assets Under Management).
- ***Net NPA% = (Gross NPAs less provisions for ECL on NPAs)/(Assets Under Management).
- # Interest Income (Including Treasury Income) = Interest Income + Dividend Income + Net gain/(loss) on fair value changes + Net gain on derecognition of financial instruments under amortised cost category.
- ## Computed in accordance with the RBI Master Directions.

Net Worth, Non-financial assets (excluding property, plant and equipment, other intangible assets and goodwill), financial assets (excluding cash and cash equivalents and investments, financial liabilities (excluding debt securities, borrowings (other than debt securities) and subordinate liabilities are Non-GAAP Financial Measures which are supplemental measures of our performance and liquidity that is not required by, or presented in accordance with, Ind-AS. We compute and disclose such Non-GAAP Financial Measures as we consider such information to be useful measures of our business and financial performance, and because such measures are frequently used by securities analysts, investors and others to evaluate the operational performance of financial

services businesses, many of which provide such Non -GAAP Financial Measures and other statistical and operational information when reporting their financial results. Such non-GAAP measures are not measures of operating performance or liquidity defined by generally accepted accounting principles and should not be considered in isolation or constructed as an alternative to cash flows, profit/(loss) for the years/period or any other measures of financial performance or as an indicator of our operating performance, liquidity, profitability or cash flows generated by operating, investing or financing activities derived in accordance with Ind-AS, Indian GAAP, IFRS and US GAAP. These non-GAAP financial measures and other statistical information relating to our operations and financial performance are not standardised terms and may not be computed on the basis of any standard methodology that is applicable across the industry and therefore may not be comparable to financial measures and statistical information of similar nomenclature that may be computed and presented by other banks or financial institutions in India or elsewhere.

Our key operating and financial metrics (on a consolidated basis) as at December 31, 2021 are as follows:

	(₹ in million unless otherwise stated)
Parameters	As at and for the nine months period ended December 31, 2021
Balance Sheet	
Property, plant and equipment and other intangible assets	1,434.99
Investments	1,810.27
Cash and cash equivalents	4,117.11
Financial assets (excluding Cash and cash equivalents and Investments) (1)	54,346.50
Non- financial assets (excluding Property, plant and equipment and other intangible assets) (2)	10,090.63
Total Assets	71,799.50
Debt Securities	3,609.77
Borrowings (other than Debt Securities)	15,322.73
Subordinated liabilities	-
Financial liabilities (excluding Debt Securities, Borrowings (other than Debt Securities) and Subordinated liabilities) (3)	7,130.31
Current tax liabilities (net)	4.50
Provisions	181.73
Deferred tax liabilities (net)	-
Other Non-Financial Liabilities	539.42
Instruments entirely equity in nature (HIDE)	80.08
Equity (equity share capital, other equity and non-controlling interests)	44,930.96
Total liabilities and equity	71,799.50
Statement of Profit and Loss	
Total revenue from operations	7,568.09
Other income	204.79
Total Expenses	11,033.14
Profit/(loss) for the Period	(2,475.33)
Other Comprehensive income / (loss) (Net of tax)	(50.62)
Total Comprehensive Income/(loss) (after tax)	(2,525.95)
Earnings per equity share	
Basic (₹)	(40.47)

	(₹ in million unless otherwise stated)
Parameters	As at and for the nine months period ended December 31, 2021
Diluted (₹)	(40.47)
Cash Flow	(40.47)
Net Cash flow from operations (A)	8,268.38
Net cash from investing activities (B)	12,661.47
Net cash used in financing activities (C)	(10,416.82)
Net Decrease in cash and cash equivalents (D=A+B+C)	(6,023.73)
Cash and cash equivalents at the beginning of the period (E)	10,140.84
Cash and cash equivalents at the end of the period (D + E)	4,117.11
Additional information	
Networth(4)	43,564.32
Assets Under Management	46,126.01
Off Balance Sheet Assets-Loans Assigned	18,401.43
Total Debts to Total assets(5)	26.37%
Interest Income (Including Treasury Income)#	3,267.58
Finance Costs	1,983.10
Interest Coverage Ratios	(0.64)
Impairment on financial instruments	3,280.96
Bad Debts to Loan Assets	1.79%
Gross NPA (%)**	4.58%
Net NPA (%)***	1.81%
CRAR - Tier I Capital (%)-Standalone##	67.41%
CRAR - Tier II Capital (%)-Standalone##	-

Notes:

- (1) Financial assets (excluding Cash and cash equivalents and Investments) = Bank balance other than Cash and cash equivalents + Derivative financial instruments + Receivables + Loans + Other financial assets.
- (2) Non-financial assets (excluding property, plant and equipment and other intangible assets) = Current tax assets (net) + Deferred tax assets (net) + Right-of-use assets + Other Non-financial assets + Assets held for Sale + Goodwill.
- (3) Financial Liabilities (excluding Debt Securities, Borrowings (other than Debt Securities) and Subordinated liabilities) = Derivative financial instruments + Trade Payables + Other financial liabilities.
- (4) Net Worth has been computed as per Companies Act, 2013.
- (5) Total Debts to Total assets = (Debt Securities + Borrowings (other than Debt Securities) +Subordinated liabilities)/Total Assets
- ** Gross NPA% = Gross NPA/(Assets Under Management).
- *** Net NPA% = (Gross NPAs less provisions for ECL on NPAs)/(Assets Under Management).
- # Interest Income (Including Treasury Income) = Interest Income + Dividend Income + Net gain on fair value changes + Net gain on derecognition of financial instruments under amortised cost category.
- ## Computed in accordance with the RBI Master Directions.

Net Worth, Non-financial assets (excluding property, plant and equipment, other intangible assets and goodwill), financial assets (excluding cash and cash equivalents and investments, financial liabilities (excluding debt securities, borrowings (other than debt securities) and subordinate liabilities are Non-GAAP Financial Measures which are supplemental measures of our performance and liquidity that is not required by, or presented in accordance with, Ind-AS. We compute and disclose such Non-GAAP Financial Measures as we consider such information to be useful measures of our business and financial performance, and because such measures are

frequently used by securities analysts, investors and others to evaluate the operational performance of financial services businesses, many of which provide such Non -GAAP Financial Measures and other statistical and operational information when reporting their financial results. Such non-GAAP measures are not measures of operating performance or liquidity defined by generally accepted accounting principles and should not be considered in isolation or constructed as an alternative to cash flows, profit/(loss) for the years/period or any other measures of financial performance or as an indicator of our operating performance, liquidity, profitability or cash flows generated by operating, investing or financing activities derived in accordance with Ind-AS, Indian GAAP, IFRS and US GAAP. These non-GAAP financial measures and other statistical information relating to our operations and financial performance are not standardised terms and may not be computed on the basis of any standard methodology that is applicable across the industry and therefore may not be comparable to financial measures and statistical information of similar nomenclature that may be computed and presented by other banks or financial institutions in India or elsewhere.

Our key operating and financial metrics (on a standalone basis) as at March 31, 2021, 2020 and 2019 are as follows:

	(₹ in million	unless otherwis	e stated)
	As at and for the year ended March 31		March 31,
Parameters	FY 2019	FY 2020	FY 2021
Balance Sheet			
Property, plant and equipment and other intangible assets	852.43	1,173.06	1,085.89
Investments	5,766.34	19,399.15	24,094.04
Cash and cash equivalents	9,307.85	19,668.69	9,961.43
Financial assets (excluding Cash and cash equivalents and Investments) (1)	107,014.15	50,395.29	40,477.64
Non-financial assets (excluding Property, plant and equipment and other intangible assets) (2)	1,636.62	4,801.92	3,941.47
Total Assets	124,577.39	95,438.11	79,560.47
Debt Securities	17,389.62	8,042.78	7,706.03
Borrowings (other than Debt Securities)	58,362.10	39,699.95	23,879.34
Subordinated liabilities	-	-	-
Financial liabilities (excluding Debt Securities, Borrowings (other than Debt Securities) and Subordinated liabilities) (3)	4,785.45	4,637.45	5,868.20
Current tax liabilities (net)	-	-	-
Provisions	106.75	244.14	214.44
Deferred tax liabilities (net)	-	-	-
Other Non-Financial Liabilities	252.18	436.41	135.67
Equity (equity share capital and other equity)	43,681.29	42,377.38	41,756.79
Total liabilities and equity	124,577.39	95,438.11	79,560.47
Statement of Profit and Loss			
Total revenue from operations	16,480.59	25,168.75	10,151.81
Other income	19.61	-	476.87
Total Expenses	11,166.24	24,672.65	11,326.68
Profit/(loss) for the Year	4,001.94	542.54	(540.97)
Other Comprehensive Income/ (loss)	(2.90)	72.83	15.15
Total Comprehensive Income/ (loss) for the Year	3,999.04	615.37	(525.82)
Earnings per equity share			
Basic (₹)	79.49	8.87	(8.84)
Diluted (₹)	71.66	8.87	(8.84)
Cash Flow			
Net cash flow from/ (used in) operating activities (A)	(64,215.41)	55,349.09	11,427.90
Net cash flow from / (used in) investing activities (B)	(2,292.17)	(14,060.24)	(4,460.99)

	(₹ in million unless otherwise stated) As at and for the year ended March 31,		
Parameters	FY 2019	FY 2020	FY 2021
Net cash flow from/ (used in) financing activities (C)	66,991.88	(30,928.01)	(16,674.18)
Net (Decrease) / Increase in cash and cash equivalents	484.30	10,360.84	(9,707.27)
(D=A+B+C)			
Cash and cash equivalents at the beginning of the year (E)	8,823.55	9,307.85	19,668.69
Cash and cash equivalents at the end of the year (D + E)	9,307.85	19,668.69	9,961.43
Additional information			
Net worth ⁽⁴⁾	43,558.72	42,240.64	41,610.67
Assets Under Management	106,330.06	47,092.47	41,603.77
Interest Income (Including Treasury Income)#	15,297.28	24,254.89	9,315.45
Finance Costs	5,594.78	7,396.61	4,359.09
Impairment on financial instruments	1,030.13	8,162.52	1,539.34
Gross NPA (%)**	0.79%	1.93%	10.26%
Net NPA (%)***	0.25%	0.74%	2.50%
CRAR - Tier I Capital (%)-Standalone##	37.12%	52.66%	58.24%
CRAR - Tier II Capital (%)-Standalone##	0.58%	6.27%	0.00%
Off Balance Sheet Assets-Loans Assigned	5,947.26	49,167.18	28,209.43
Total Debts to Total assets ⁽⁵⁾	60.81%	50.02%	39.70%
Interest coverage ratio (Earnings before Interest and Tax /	1.95	1.07	0.84
Interest Expense)			
Bad Debts to Loan Assets	0.00%	8.66%	4.95%

Notes:

- (1) Financial assets (excluding Cash and cash equivalents and Investments) = Bank balance other than Cash and cash equivalents + Derivative financial instruments + Receivables + Loans + Other financial assets. (2) Non-financial assets (excluding property, plant and equipment and other intangible assets) = Current tax assets (net) + Deferred tax assets (net) + Right-of-use assets + Other Non-financial assets + Assets held for Sale
- (3) Financial Liabilities (excluding Debt Securities, Borrowings (other than Debt Securities) and Subordinated liabilities) = Derivative financial instruments + Trade Payables + Other financial liabilities.
- (4) Net Worth has been computed as per Companies Act, 2013
- **Gross NPA% = Gross NPA/(Assets Under Management).
- ***Net NPA% = (Gross NPAs less provisions for ECL on NPAs)/(Assets Under Management).
- # Interest Income (Including Treasury Income) = Interest Income + Dividend Income + Net gain/(loss) on fair value changes + Net gain on derecognition of financial instruments under amortised cost category.
- ## Computed in accordance with the RBI Master Directions.

Net Worth, Non-financial assets (excluding property, plant and equipment, other intangible assets and goodwill), financial assets (excluding cash and cash equivalents and investments, financial liabilities (excluding debt securities, borrowings (other than debt securities) and subordinate liabilities are Non-GAAP Financial Measures which are supplemental measures of our performance and liquidity that is not required by, or presented in accordance with, Ind-AS. We compute and disclose such Non-GAAP Financial Measures as we consider such information to be useful measures of our business and financial performance, and because such measures are frequently used by securities analysts, investors and others to evaluate the operational performance of financial services businesses, many of which provide such Non -GAAP Financial Measures and other statistical and operational information when reporting their financial results. Such non-GAAP measures are not measures of operating performance or liquidity defined by generally accepted accounting principles and should not be considered in isolation or constructed as an alternative to cash flows, profit/(loss) for the years/period or any other measures of financial performance or as an indicator of our operating performance, liquidity, profitability or cash flows generated by operating, investing or financing activities derived in accordance with Ind-AS, Indian GAAP, IFRS and US GAAP. These non-GAAP financial measures and other statistical information relating to our operations and financial performance are not standardised terms and may not be computed on the basis of any standard methodology that is applicable across the industry and therefore may not be comparable to financial measures and statistical information of similar nomenclature that may be computed and presented by other banks or financial institutions in India or elsewhere.

Our key operating and financial metrics (on a standalone basis) as at December 31, 2021 are as follows:

Parameters	(₹ in million unless otherwise stated) As at and for the nine months period ended December 31, 2021
Balance Sheet	
Property, plant and equipment and other intangible assets	1,208.83
Investments	12,094.32
Cash and cash equivalents	3,103.39
Financial assets (excluding Cash and cash equivalents and Investments) (1)	44,842.74
Non- financial assets (excluding Property, plant and equipment and other intangible assets) (2)	7,238.99
Total Assets	68,488.27
Debt Securities	3,609.77
Borrowings (other than Debt Securities)	13,748.17
Subordinated liabilities	-
Financial liabilities (excluding Debt Securities, Borrowings (other than Debt Securities) and Subordinated liabilities) (3)	4,240.87
Current tax liabilities (net)	-
Provisions	160.81
Deferred tax liabilities (net)	-
Other Non-Financial Liabilities	518.73
Instruments entirely equity in nature	80.08
Equity (equity share capital and other equity)	46,129.85
Total liabilities and equity	68,488.27
Statement of Profit and Loss	
Total revenue from operations	5,837.39
Other income	217.37
Total Expenses	8,789.53
Profit/(loss) for the Period	(2,044.40)
Other Comprehensive Income / (loss) (Net of tax)	(47.54)
Total Comprehensive Income/(loss) (after tax)	(2,091.94)
Earnings per share	
Basic (Amount in Rs.)	(33.41)
Diluted (Amount in Rs.)	(33.41)
Cash Flow	
Net cash from / (used in) operating activities (A)	10,196.96
Net cash flow from investing activities (B)	11,812.13
Net cash used in financing activities (C)	(8,473.20)
Net Decrease in cash and cash equivalents (D=A+B+C)	(6,858.03)
Cash and cash equivalents at the beginning of the period (E)	9,961.41
Cash and cash equivalents at the end of the period (D + E)	3,103.39
Additional information	

Parameters	(₹ in million unless otherwise stated) As at and for the nine months period ended December 31, 2021
Networth(4)	46,063.81
Assets Under Management	42,541.19
Off Balance Sheet Assets-Loans Assigned	18,401.43
Total Debts to Total assets(5)	25.34%
Interest Income (Including Treasury Income)#	2,903.97
Finance Costs	1,789.68
Interest Coverage Ratios	(0.53)
Impairment on financial instruments	2,385.96
Bad Debts to Loan Assets	1.95%
Gross NPA (%)**	4.96%
Net NPA (%)***	1.97%
CRAR - Tier I Capital (%)-Standalone##	67.41%
CRAR - Tier II Capital (%)-Standalone##	_

Notes:

- (1) Financial assets (excluding Cash and cash equivalents and Investments) = Bank balance other than Cash and cash equivalents + Derivative financial instruments + Receivables + Loans + Other financial assets.
- (2) Non-financial assets (excluding property, plant and equipment and other intangible assets) = Current tax assets (net) + Deferred tax assets (net) + Right-of-use assets + Other Non-financial assets + Assets held for Sale + Goodwill.
- (3) Financial Liabilities (excluding Debt Securities, Borrowings (other than Debt Securities) and Subordinated liabilities) = Derivative financial instruments + Trade Payables + Other financial liabilities.
- (4) Net Worth has been computed as per Companies Act, 2013.
- (5) Total Debts to Total assets = (Debt Securities+Borrowings (other than Debt Securities)+Subordinated liabilities)/Total Assets
- ** Gross NPA% = Gross NPA/(Loan Book).
- *** Net NPA% = (Gross NPAs less provisions for ECL on NPAs)/(Loan Book).
- # Interest Income (Including Treasury Income) = Interest Income + Dividend Income + Net gain on fair value changes + Net gain on derecognition of financial instruments under amortised cost category.
- ## Computed in accordance with the RBI Master Directions.

Net Worth, Non-financial assets (excluding property, plant and equipment, other intangible assets and goodwill), financial assets (excluding cash and cash equivalents and investments, financial liabilities (excluding debt securities, borrowings (other than debt securities) and subordinate liabilities are Non-GAAP Financial Measures which are supplemental measures of our performance and liquidity that is not required by, or presented in accordance with, Ind-AS. We compute and disclose such Non-GAAP Financial Measures as we consider such information to be useful measures of our business and financial performance, and because such measures are frequently used by securities analysts, investors and others to evaluate the operational performance of financial services businesses, many of which provide such Non -GAAP Financial Measures and other statistical and operational information when reporting their financial results. Such non-GAAP measures are not measures of operating performance or liquidity defined by generally accepted accounting principles and should not be considered in isolation or constructed as an alternative to cash flows, profit/(loss) for the years/period or any other measures of financial performance or as an indicator of our operating performance, liquidity, profitability or cash flows generated by operating, investing or financing activities derived in accordance with Ind-AS, Indian GAAP, IFRS and US GAAP. These non-GAAP financial measures and other statistical information relating to our operations and financial performance are not standardised terms and may not be computed on the basis of any standard methodology that is applicable across the industry and therefore may not be comparable to financial measures and statistical information of similar nomenclature that may be computed and presented by other banks or financial institutions in India or elsewhere.

Our Company's Evolution

Our Company was incorporated as 'Malpani Securities Private Limited', a private limited company under the provisions of the Companies Act, 1956, pursuant to a certificate of incorporation dated October 27, 1994 issued by the RoC. Subsequently, the name of our Company was changed to 'Shivshakti Financial Services Private Limited' pursuant to a fresh certificate of incorporation dated January 13, 2010. This change in name was carried out by the erstwhile promoters of our Company prior to the acquisition of our Company by Dhani Services Limited (formerly Indiabulls Ventures Limited) in the year 2013. Our Company was subsequently converted to a public limited company pursuant to a resolution passed in the extra-ordinary general meeting of our shareholders held on October 7, 2014 and a fresh certificate of incorporation issued by the RoC on February 5, 2015. As a result of such conversion, the name of our Company was changed from 'Shivshakti Financial Services Private Limited' to 'Shivshakti Financial Services Limited'. Thereafter, the name of our Company was changed to 'IVL Finance Limited' pursuant to a fresh certificate of incorporation dated October 19, 2016.

After our Company commenced its MSME and consumer lending business we had made an application to the RBI for change in name from 'IVL Finance Limited' to 'Indiabulls Consumer Finance Limited' after which the name of our Company was changed to 'Indiabulls Consumer Finance Limited' pursuant to a fresh certificate of incorporation dated September 18, 2018.

Thereafter, upon commencement of our digital business operations through our mobile based application, "Dhani", the name of our Company was changed to 'Dhani Loans and Services Limited' and a fresh certificate of incorporation, consequent upon change of name was issued by the RoC on July 7, 2020.

We received a certificate of registration from the RBI to carry on the business of a NBFC without accepting public deposit on May 30, 1998 having registration number B-14.00909. Subsequently, we were issued a fresh certificate of registration having registration number B-14.00909 dated April 12, 2010 in lieu of the earlier certificate, due to change in name of our Company. Upon conversion of our Company from a private limited company to public limited company, we were issued a fresh certificate of registration having registration number B-14.00909 dated March 19, 2015 in lieu of the earlier certificate. Further, upon change of name of our Company from 'Shivshakti Financial Services Limited' to 'IVL Finance Limited', we received a new certificate of registration bearing registration number B-14.00909 dated December 13, 2016. Subsequently, upon change of name of our Company from 'IVL Finance Limited' to 'Indiabulls Consumer Finance Limited', we received a new certificate of registration bearing registration number B-14.00909 dated November 2, 2018. Subsequently, upon change of name of our Company from 'Indiabulls Consumer Finance Limited' to 'Dhani Loans and Services Limited', we received a new certificate of registration bearing registration number B-14.00909 dated August 21, 2020. We currently operate under the "Dhani" brand name. The Company has recently forayed into transaction financing.

Our Company has the following subsidiaries:

Transery Limited (formerly known as Transery Private Limited) ("Transery"):

Transerv has been authorized by the RBI under the Payment and Settlement Systems Act, 2007, as amended, to issue and operate semi-closed prepaid payment instruments, pursuant to which Transerv operates a wallet service under the brand 'Dhani Pay'. It is also authorised to issue digital and physical Rupay Cards for its customers.

• Indiabulls Investment Advisors Limited ("**IIAL**"):

IIAL is engaged in marketing of non-discretionary wealth management products.

• Indiabulls Distribution Service Limited ("**IDSL**"):

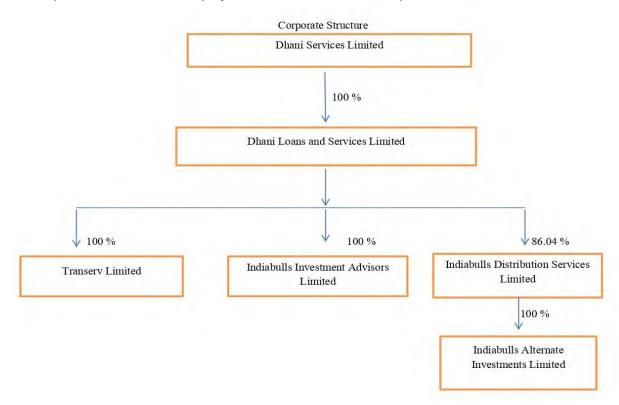
IDSL is engaged in marketing of non-discretionary wealth management products.

• Indiabulls Alternate Investments Limited ("IAIL"):

IAIL is engaged primarily in the business of investment management, marketing, fund raising, advising and administration of SEBI registered alternative investment funds.

Corporate Structure

The corporate structure of our Company as on the date of this Draft Prospectus is set out below:



GENERAL INFORMATION

Our Company was incorporated as 'Malpani Securities Private Limited', a private limited company under the provisions of the Companies Act, 1956, pursuant to a certificate of incorporation issued by the RoC, dated October 27, 1994. Subsequently, the name of our Company was changed to 'Shivshakti Financial Services Private Limited' pursuant to a fresh certificate of incorporation dated January 13, 2010. Pursuant to a resolution passed in the extraordinary general meeting of our shareholders held on October 7, 2014 and a fresh certificate of incorporation issued by the RoC on February 5, 2015, our Company was converted into a public limited company. Subsequently, the name of our Company was changed to 'IVL Finance Limited' pursuant to a fresh certificate of incorporation dated October 19, 2016. Pursuant to a fresh certificate of incorporation dated September 18, 2018, the name of our Company was changed to 'Indiabulls Consumer Finance Limited'. Thereafter, the name of our Company was changed to 'Dhani Loans and Services Limited' and a fresh certificate of incorporation consequent upon change of name was issued by the RoC on July 7, 2020.

We received a certificate of registration from the RBI to carry on the business of a NBFC without accepting public deposit on May 30, 1998 having registration number 14.00909. Subsequently, we were issued a fresh certificate of registration having registration number B-14.00909 dated April 12, 2010 in lieu of the earlier certificate, due to change in name of our Company. Upon conversion of our Company from a private limited company to public limited company, we were issued a fresh certificate of registration having registration number B-14.00909 dated March 19, 2015 in lieu of the earlier certificate. Further, upon change of name of our Company from 'Shivshakti Financial Services Limited' to 'IVL Finance Limited', we received a new certificate of registration bearing registration number B-14.00909 dated December 13, 2016. Further, upon change of name of our Company from 'IVL Finance Limited' to 'Indiabulls Consumer Finance Limited', we received a new certificate of registration bearing registration number B-14.00909 dated November 2, 2018. Subsequently, upon change of name of our Company from 'Indiabulls Consumer Finance Limited' to 'Dhani Loans and Services Limited', we received a new certificate of registration bearing registration number B-14.00909 dated August 21, 2020.

Registered Office

M-62 & 63, First Floor Connaught Place New Delhi – 110001

Telephone No.: +91 11 4353 2950 **Facsimile No.**: +91 11 4353 2947 **Email:** mrustagi@dhani.com

Website: www.dhaniloansandservices.com

Registration No.: 062407

Corporate Office(s)

One International Centre Indiabulls House, Senapati Bapat Marg 448-451, Udyog Vihar, Phase V

Noting to 151, Cuty of Vinar, Thate

Elphinstone Road Gurugram- 122016

Mumbai – 400 013 **Telephone No.:** + 91 124 668 5899 **Telephone No.:** + 91 22 6189 1000, +91 22 6144 **Facsimile No.:** + 91 124 668 1240

6344

Facsimile No.: +91 22 6189 1421

Email: mrustagi@dhani.com

Website: www.dhaniloansandservices.com

Registration No.: 062407 PAN No.: AAACM0725H

Legal Identification Number: 335800YXCG6WPXZ8L358 **Corporate Identification Number:** U74899DL1994PLC062407

Contents of the Memorandum of Association of the Company as regards its objects

For information on the Company's main objects, please see the section titled "History and other Corporate Matters – Main Objects of our Company" on page 144. The Memorandum of Association of the Company is a material document for inspection in relation to the Issue. For further details, see the section titled "Material Contracts and Documents for Inspection" on page 305.

Liability of the members of the Company

Limited by shares

Registrar of Companies, National Capital Territory of Delhi and Harvana

Registrar of Companies National Capital Territory of Delhi and Haryana

4th Floor, IFCI Tower 61, Nehru Place New Delhi – 110 019, India

Telephone No.: +91 11 2623 5703, +91 11 2623 5708

Facsimile No.: +91 11 2623 5702 Email: roc.delhi@mca.gov.in

Chief Financial Officer:

The details of our Chief Financial Officer are set out below:

Mr. Rajeev Lochan Agrawal

Chief Financial Officer

Dhani Loans and Services Limited 448-451, Udyog Vihar, Phase V

Gurugram- 122 016

Telephone No.: + 91 124 668 5900 **Facsimile No.**: + 91 124 668 1240 **Email:** rajagrawal@dhani.com

Compliance Officer and Company Secretary

The details of the person appointed to act as Compliance Officer for the purposes of this Issue are set out below:

Mr. Manish Rustagi

Company Secretary & Compliance Officer

Dhani Loans and Services Limited 448-451, Udyog Vihar, Phase V Gurugram- 122 016

Telephone No.: + 91 124 668 5899 **Facsimile No.**: + 91 124 668 1240 **E-mail**: mrustagi@dhani.com

Lead Managers

Edelweiss Financial Services Limited

Edelweiss House Off CST Road, Kalina Mumbai – 400 098 Maharashtra, India

Telephone No.: +91 22 4086 3535

Facsimile No.: +91 22 4086 3610 Email: dlsl.ncd@edelweissfin.com

Investor Grievance Email: customerservice.mb@edelweissfin.com

Website: www.edelweissfin.com Contact Person: Mr. Lokesh Singhi Compliance Officer: Ms. Bhavana Kapadia SEBI Registration No.: INM0000010650

CIN: L99999MH1995PLC094641

Trust Investment Advisors Private Limited

109/110, Balarama Bandra Kurla Complex, Bandra East Mumbai – 400 051 Maharashtra, India.

Telephone: +91 22 40845000 **Facsimile:** +91 22 40845066

Email: projectshubh2@trustgroup.in

Investor Grievance Email: customercare@trustgroup.in

Website: www.trustgroup.in Contact Person: Ms. Hani Jalan

Compliance Officer: Mr. Brijmohan Bohra SEBI Registration No.: INM000011120 CIN: U67190MH2006PTC162464

Debenture Trustee

Beacon Trusteeship Limited

4 C&D, Siddhivinayak Chambers, Opp. MIG Cricket Club, Gandhi Nagar Bandra (East), Mumbai- 400 051

Tel: 022 2655 8759

Email: contact@beacontrustee.co.in Facsimile No.: 022 2655 8759

Investor Grievance e-mail: investorgrievances@beacontrustee.co.in

Website: www.beacontrustee.co.in Contact Person: Mr. Vitthal Nawandhar SEBI Registration Number: IND000000569

CIN: U74999MH2015PLC271288

Beacon Trusteeship Limited has, pursuant to Regulation 8 of SEBI NCS Regulations, by its letter dated March 29, 2022, given its consent for its appointment as Debenture Trustee to the Issue and for its name to be included in this Draft Prospectus and in all the subsequent periodical communications sent to the holders of the NCDs issued pursuant to this Issue. Please see "Annexure – B" to this Draft Prospectus.

All the rights and remedies of the NCD Holders under this Issue shall vest in and shall be exercised by the appointed Debenture Trustee for this Issue without having it referred to the NCD Holders. All investors under this Issue are deemed to have irrevocably given their authority and consent to the Debenture Trustee so appointed by our Company for this Issue to act as their trustee and for doing such acts, deeds, matters, and things in respect of or relating to the Debenture Holders as the Debenture Trustee may in his absolute direction deem necessary or require to be done in the interest of Debenture Holders and signing such documents to carry out their duty in such capacity. Any payment by our Company to the NCD Holders / Debenture Trustee, as the case may be, shall from the time of making such payment, completely and irrevocably discharge our Company *pro tanto* from any liability to the NCD Holders. For details on the terms of the Debenture Trust Deed, please see "Issue Related Information" on page 247.

Registrar to the Issue

KFin Technologies Limited (formerly known as KFIN Technologies Private Limited)

Selenium, Tower B,

Plot No − 31 & 32, Financial District,

Nanakramguda, Serilingampally, Hyderabad,

Rangareddi – 500 032, Telangana, India

Telephone No.: +91 40 6716 2222 Facsimile No.: +91 40 2343 1551 Email: dhaniloans.ncdipo@kfintech.com

Investor Grievance Email: einward.ris@kfintech.com

Website: www.kfintech.com

Contact Person: Mr. M. Murali Krishna SEBI Registration Number: INR000000221

CIN: U72400TG2017PTC117649

KFin Technologies Limited (*formerly known as KFIN Technologies Private Limited*) has by its letter dated March 24, 2022 given its consent for its appointment as Registrar to the Issue and for its name to be included in this Draft Prospectus, the Prospectus and in all the subsequent periodical communications sent to the holders of the Debentures issued pursuant to this Issue.

Applicants or prospective Investors may contact the Registrar to the Issue or the Company Secretary & Compliance Officer in case of any pre-Issue or post-Issue related problems, such as non-receipt of Allotment Advice, demat credit, refund orders, transfers etc.

All grievances relating to the Issue may be addressed to the Registrar to the Issue, giving full details such as name, Application Form number, address of the Applicant, Permanent Account Number, number of NCDs applied for, Series of NCDs applied for, amount paid on application, Depository Participant name and client identification number, and the collection centre of the Members of the Consortium/Lead Broker where the Application was submitted and ASBA Account number (for Bidders other than Retail Individual Investors bidding through the UPI Mechanism) in which the amount equivalent to the Bid Amount was blocked or UPI ID in case of Retail Individual Investors bidding through the UPI mechanism. Further, the Bidder shall enclose the Acknowledgement Slip or provide the acknowledgement number received from the Designated Intermediaries in addition to the documents/information mentioned hereinabove.

All grievances relating to the ASBA process may be addressed to the Registrar to the Issue with a copy to either (a) the relevant Designated Branch of the SCSB where the Application Form was submitted by the ASBA Applicant, or (b) the concerned Member of the Syndicate and the relevant Designated Branch of the SCSB in the event of an Application submitted by an ASBA Applicant at any of the Syndicate ASBA Centres, giving full details such as name, address of Applicant, Application Form number, number of NCDs applied for and amount blocked on Application.

All grievances related to the UPI process may be addressed to the Stock Exchange, which shall be responsible for addressing investor grievances arising from applications submitted online through the application based/ web interface platform of stock exchange or through their Trading Members. The intermediaries shall be responsible for addressing any investor grievances arising from the applications uploaded by them in respect of quantity, price or any other data entry or other errors made by them.

All grievances arising out of Applications for the NCDs made through the online Stock Exchanges mechanism or through Trading Members may be addressed directly to the respective Stock Exchanges.

Statutory Auditor

Hem Sandeep and Co., Chartered Accountants

Chartered Accountants

New Delhi Office

D 118, Saket,

New Delhi - 110017

Head Office

Phase-I, SIDCO Industrial Complex, Near SIDCO Office Bari Brahmana JMW India Premises Jammu Tawi 181133

Telephone No.: +91 11 4052 4636

Facsimile No.: N/A

Email: ajay.sardana@hemsandeep.com

Website: N/A

Firm registration number: 009907N **Contact Person:** Mr. Ajay Sardana, Partner

Date of appointment as Statutory Auditor: August 13, 2021

Term of appointment: 3 years **Peer Review No:** 013047

Tax Auditor

Ajay Sardana Associates, Chartered Accountants

D -118, Saket, New Delhi – 110 017

Telephone No.: + 91 11 4166 3630 Email: rahul.mukhi@asardanaco.in Firm registration number: 016827N Contact Person: Mr. Rahul Mukhi

Peer Review No: 013527

Credit Rating Agency

Infomerics Valuation and Rating Private Limited

104/106/108, 1st Floor, Golf Apartments Sujan Singh Park, Maharishi Ramanna Marg

New Delhi - 110 003

Telephone No.: 011 2460 1142 Facsimile No.: 011 2462 7549 Email: cs@infomerics.com Website: www.infomerics.com Contact Person: Archana Kumar

SEBI Registration No: IN/CRA/007/2015

CIN: U32202DL1986PTC24575

Credit Rating and Rationale

The NCDs proposed to be issued under this Issue have been rated "IVR AA/Stable Outlook" (pronounced as IVR AA with a stable outlook), for an amount of ₹ 10,000 million by Infomerics Valuation and Rating Private Limited vide letter dated March 10, 2021, further revalidated vide letters dated May 22, 2021, November 23, 2021, December 16, 2021 and March 17, 2022, and instruments with this rating are considered to offer high degree of safety regarding timely servicing of financial obligations and carry very low credit risk. These ratings are not a recommendation to buy, sell or hold securities and investors should take their own decision. These ratings are subject to suspension, revision or withdrawal at any time by the assigning rating agency and should be evaluated independently of any other ratings. For the rationale for these ratings, see *Annexure A* of this Draft Prospectus.

Disclaimer clause of Infomerics

Infomerics ratings are based on information provided by the issuer on an 'as is where is' basis. Infomerics credit ratings are an opinion on the credit risk of the issue / issuer and not a recommendation to buy, hold or sell securities. Infomerics reserves the right to change, suspend or withdraw the credit ratings at any point in time. Infomerics ratings are opinions on financial statements based on information provided by the management and information obtained from sources believed by it to be accurate and reliable. The credit quality ratings are not recommendations

to sanction, renew, disburse or recall the concerned bank facilities or to buy, sell or hold any security. We, however, do not guarantee the accuracy, adequacy or completeness of any information which we accepted and presumed to be free from misstatement, whether due to error or fraud. We are not responsible for any errors or omissions or for the results obtained from the use of such information. Most entities whose bank facilities/instruments are rated by us have paid a credit rating fee, based on the amount and type of bank facilities/instruments. In case of partnership/proprietary concerns/Association of Persons (AOPs), the rating assigned by Infomerics is based on the capital deployed by the partners/proprietor/ AOPs and the financial strength of the firm at present. The rating may undergo change in case of withdrawal of capital or the unsecured loans brought in by the partners/proprietor/ AOPs in addition to the financial performance and other relevant factors.

Legal Advisor to the Issue

Saraf and Partners Law Offices

Unit No 4, 3rd Floor Adani Inspire, G Block Bandra Kurla Complex Mumbai – 400 051, India

Telephone No.: +91 22 4405 0600 **Website:** www.sarafpartners.com

Email: project.shubh3@sarafpartners.com

Public Issue Account Bank

As specified in the Prospectus

Refund Bank

As specified in the Prospectus

Sponsor Bank

As specified in the Prospectus.

Recovery Expense Fund

Our Company has already created a recovery expense fund in the manner as specified by SEBI in circular no. SEBI/HO/MIRSD/CRADT/CIR/P/2020/207 dated October 22, 2020 as amended from time to time and Regulation 11 of the SEBI NCS Regulations with the Designated Stock Exchange and informed the Debenture Trustee regarding the creation of such fund. The recovery expense fund may be utilised by Debenture Trustee, in the event of default by our Company under the terms of the Debenture Trust Deed, for taking appropriate legal action to enforce the security.

Designated Intermediaries

Self Certified Syndicate Banks

The list of banks that have been notified by SEBI to act as the SCSBs for the ASBA and UPI Mechanism process is provided on the website of SEBI at http://www.sebi.gov.in/sebiweb/other/OtherAction.do?doRecognised=yes and https://sebi.gov.in/sebiweb/other/OtherAction.do?doRecognisedFpi=yes&intmId=40 respectively as updated from time to time. For a list of branches of the SCSBs named by the respective SCSBs to receive the ASBA Forms and UPI Mechanism through app/web interface from the Designated Intermediaries, refer to the above-mentioned links.

In relation to Applications submitted to a Member of the Consortium, the list of branches of the SCSBs at the Specified Locations named by the respective SCSBs to receive deposits of Application Forms from the members of the Syndicate is available on the website of the SEBI (http://www.sebi.gov.in/sebiweb/other/OtherAction.do?doRecognised=yes), or at such other website as may be prescribed by SEBI from time to time. For more information on such branches collecting Application Forms from the Member of the Consortium at Specified Locations, see the website of the SEBI (http://www.sebi.gov.in/

sebiweb/other/OtherAction.do?doRecognised=yes) or any such other website as may be prescribed by SEBI from time to time.

Syndicate SCSB Branches

In relation to ASBA Applications submitted to the Members of the Syndicates or the Trading Members of the Stock Exchange only in the Specified Cities (Mumbai, Chennai, Kolkata, Delhi, Ahmedabad, Rajkot, Jaipur, Bengaluru, Hyderabad, Pune, Vadodara and Surat), the list of branches of the SCSBs at the Specified Cities named by the respective SCSBs to receive deposits of ASBA Applications from such Members of the Syndicate or the Trading Members of the Stock Exchange is provided on http://www.sebi.gov.in/ or at such other website as may be prescribed by SEBI from time to time. For more information on such branches collecting ASBA Applications from Members of the Syndicate or the Trading Members of the Stock Exchange only in the Specified Cities, see the above-mentioned web-link.

In relation to bids submitted under the ASBA process to a Member of the Consortium, the list of branches of the SCSBs at the Specified Cities (Mumbai, Chennai, Kolkata, Delhi, Ahmedabad, Rajkot, Jaipur, Bengaluru, Hyderabad, Pune, Vadodara and Surat), the list of branches of the SCSBs at the Specified Cities named by the respective SCSBs to receive deposits of the ASBA Forms and Application Forms where investors have opted for payment via the UPI Mechanism, from the Members of the Consortium/Lead Broker is available on the website of SEBI http://www.sebi.gov.in/sebiweb/other/OtherAction.do?doRecognised=yes and updated from time to time. For more information on such branches collecting Bid cum Application Forms from the Consortium at Specified Locations, see the website of SEBI at http://www.sebi.gov.in/sebiweb/other/OtherAction.do?doRecognised=yes.

Broker Centres/ Designated CDP Locations/ Designated RTA Locations

Circular No. CIR/CFD/14/2012 4, In accordance with SEBI dated October 2012 CIR/CFD/POLICYCELL/11/2015 dated November 10, 2015 and the Operational Circular, Applicants can submit the Application Forms with the Registered Brokers at the Broker Centres, CDPs at the Designated CDP Locations or the RTAs at the Designated RTA Locations, respective lists of which, including details such as address and telephone number, are available at the websites of the Stock Exchange at www.bseindia.com and www.nseindia.com. The list of branches of the SCSBs at the Broker Centres, named by the respective SCSBs to receive deposits of the Application Forms from the Registered Brokers will be available on the website of the SEBI (www.sebi.gov.in) and updated from time to time.

Impersonation

As a matter of abundant caution, attention of the Investors is specifically drawn to the provisions of sub-section (1) of Section 38 of the Companies Act, 2013 which is reproduced below:

"Any person who:

- a) makes or abets making of an application in a fictitious name to a company for acquiring, or subscribing for, its securities; or
- b) makes or abets making of multiple applications to a company in different names or in different combinations of his name or surname for acquiring or subscribing for its securities; or
- c) otherwise induces directly or indirectly a company to allot, or register any transfer of, securities to him, or to any other person in a fictitious name, shall be liable for action under Section 447."

The liability prescribed under Section 447 of the Companies Act 2013 for fraud involving an amount of at least $\gtrless 1$ million or 1.00% of the turnover of our Company, whichever is lower, includes imprisonment for a term which shall not be less than six months extending up to 10 years (provided that where the fraud involves public interest, such term shall not be less than three years) and fine of an amount not less than the amount involved in the fraud, extending up to three times of such amount. In case the fraud involves (i) an amount which is less than $\gtrless 1$ million or 1.00% of the turnover of our Company, whichever is lower; and (ii) does not involve public interest, then such fraud is punishable with an imprisonment for a term extending up to five years or a fine of an amount extending up to $\gtrless 5$ million or with both.

Underwriting

The Issue is not underwritten.

Arrangers to the Issue

There are no arrangers to the Issue.

Guarantor to the Issue

There are no guarantors to the Issue.

Minimum Subscription

In terms of the SEBI NCS Regulations, for an issuer undertaking a public issue of debt securities the minimum subscription for public issue of debt securities shall be 75% of the Base Issue Size which is Rs. 750 million. If our Company does not receive the minimum subscription of 75% of the Base Issue Size which is Rs. 750 million, prior to the Issue Closing Date the entire subscription amount shall be unblocked in the Applicants ASBA Account within eight Working Days from the date of closure of the Issue or such time as may be specified by SEBI. The refunded subscription amount shall be credited only to the account from which the relevant subscription amount was remitted In the event, there is a delay by the our Company in unblocking the aforesaid ASBA Account within the prescribed time limit, our Company will pay interest at the rate of 15% per annum for the delayed period.

Under Section 39(3) of the Companies Act, 2013 read with Rule 11(2) of the Companies (Prospectus and Allotment of Securities) Rules, 2014 if the stated minimum subscription amount is not received within the specified period, the application money received is to be credited only to the bank account from which the subscription was remitted. To the extent possible, where the required information for making such refunds is available with our Company and/or Registrar, refunds will be made to the account prescribed. However, where our Company and/or Registrar does not have the necessary information for making such refunds, our Company and/or Registrar will follow the guidelines prescribed by SEBI in this regard included in the SEBI Operational Circular.

Utilisation of Issue proceeds

For details on utilization of Issue proceeds, please see "Objects of the Issue" on page 84.

Issue Schedule

ISSUE PROGRAMME*	
ISSUE OPENS ON	[•]
ISSUE CLOSES ON	[•]
PAY IN DATE	Application Date. The entire Application Amount is payable on Application
DEEMED DATE OF ALLOTMENT	The date on which the Board or the Bond Issue Committee approves the Allotment of the NCDs for the Issue or such date as may be determined by the Board of Directors or the Bond Issue Committee and notified to the Designated Stock Exchange. The actual Allotment of NCDs may take place on a date other than the Deemed Date of Allotment. All benefits relating to the NCDs including interest on NCDs shall be available to NCD Holders from the Deemed Date of Allotment.

^{*} The Issue shall remain open for subscription on Working Days from 10 a.m. to 5 p.m. during the period indicated above, except that the Issue may close on such earlier date or extended date as may be decided by the Board of Directors of our Company or the Bond Issue Committee. In the event of an early closure or extension of the Issue, our Company shall ensure that notice of the same is provided to the prospective investors through an advertisement in all the newspapers in which pre-issue advertisement and advertisement for opening or closure of the Issue have been given on or before such earlier or initial date of Issue closure. On the Issue Closing Date, the Application Forms will be accepted only between 10 a.m. and 3 p.m. (Indian Standard Time) and uploaded until 5 p.m. or such extended time as may be permitted by the Stock Exchanges. Further, pending mandate requests for bids placed on

the last day of bidding will be validated by 5 p.m. (Indian Standard Time) on one Working Day after the Issue Closing Date. For further details please refer to the chapter titled "Issue Related Information" on page 247.

Applications Forms for the Issue will be accepted only between 10.00 a.m. and 5.00 p.m. (Indian Standard Time) or such extended time as may be permitted by the Stock Exchanges, during the Issue Period as mentioned above on all days between Monday and Friday (both inclusive barring public holiday), (i) by the Consortium or the Trading Members of the Stock Exchanges, as the case maybe, at the centres mentioned in Application Form through the ASBA mode, (a) directly by the Designated Branches of the SCSBs or (b) by the centres of the Consortium, subbrokers or the Trading Members of the Stock Exchanges, as the case maybe, only at the selected cities. On the Issue Closing Date Application Forms will be accepted only between 10 a.m. and 3.00 p.m. (Indian Standard Time) and uploaded until 5.00 p.m. or such extended time as may be permitted by the Stock Exchanges. Further, pending mandate requests for bids placed on the last day of bidding will be validated by 5 PM on one Working Day after the Issue Closing Date For further details please refer to the chapter titled "Issue Related Information" on page 247.

Due to limitation of time available for uploading the Applications on the Issue Closing Date, Applicants are advised to submit their Application Forms one day prior to the Issue Closing Date and, no later than 3.00 p.m. (Indian Standard Time) on the Issue Closing Date. Applicants are cautioned that in the event a large number of Applications are received on the Issue Closing Date, there may be some Applications which are not uploaded due to lack of sufficient time to upload. Such Applications that cannot be uploaded will not be considered for allocation under the Issue. Application Forms will only be accepted on Working Days during the Issue Period. Neither our Company, nor the Lead Managers or Trading Members of the Stock Exchanges are liable for any failure in uploading the Applications due to failure in any software/ hardware systems or otherwise. Please note that, within each category of investors the Basis of Allotment under the Issue will be on a date priority basis except on the day of oversubscription, if any, where the Allotment will be proportionate.

Such Applications that cannot be uploaded will not be considered for allocation under the Issue. Applications will be accepted only on Working Days, i.e., Monday to Friday (excluding any public holiday). Neither our Company, nor the Lead Managers, nor any Member of the Syndicate, Registered Brokers at the Broker Centres, CDPs at the Designated CDP Locations or the RTAs at the Designated RTA Locations or designated branches of SCSBs are liable for any failure in uploading the Applications due to faults in any software/hardware system or otherwise. Please note that, within each category of investors, the Basis of Allotment under the Issue will be on date priority basis except on the day of oversubscription, if any, where the Allotment will be proportionate.

Inter-se Allocation of Responsibilities among the Lead Managers:

The following table sets forth the inter-se allocation of responsibilities and coordination for various activities among the Lead Managers:

S.	Activities	Responsibility	Coordinator
No.			
1.	Due diligence of Issuer's operations/ management/ business plans/ legal etc.	Edelweiss and Trust	Edelweiss
	Drafting and design of the Issue Documents. (The Merchant Bankers shall ensure compliance with stipulated requirements and completion of prescribed formalities with the Stock Exchange, RoC and SEBI including finalization of Issue Documents and RoC filing).		
2.	Co-ordination with Auditors on Comfort Letter and co- ordination with lawyers for legal opinion	Edelweiss and Trust	Edelweiss
3.	Structuring of various issuance options with relative components and formalities etc.	Edelweiss and Trust	Edelweiss
4.	Preparation and Finalisation of Application form	Edelweiss and Trust	Trust
5.	Drafting and design of the statutory advertisement	Edelweiss and Trust	Edelweiss

S.	Activities	Responsibility	Coordinator
No.			
6.	Drafting and approval of all publicity material other than statutory advertisement as mentioned in (5) above including corporate advertisement, brochure, etc.	Edelweiss and Trust	Trust
7.	Appointment of other intermediaries viz., Registrar(s), Printers, Debenture Trustee, Consortium Members, Advertising Agency and Bankers to the Issue	Edelweiss and Trust	Edelweiss
8.	Preparation of road show presentation, FAQs	Edelweiss and Trust	Trust
9.	Individual / HUF marketing strategy which will cover, inter alia:	Edelweiss and Trust	Trust
	§ Finalize collection centers		
	§ Follow-up on distribution of publicity and Issue material including form, Prospectus and deciding on the quantum of the Issue material		
10.	Institutional and Non-institutional marketing strategy which will cover, inter alia:	Edelweiss and Trust	Trust
	 Finalize media, marketing and public relation strategy and publicity budget Finalize the list and division of investors for one on one meetings Finalize centers for holding conferences for brokers, etc. 		
11.	Coordination with the stock exchange for the bidding software	Edelweiss and Trust	Trust
12.	Coordination for security creation by way of execution of Debenture Trust Deed/ Deed of Hypothecation	Edelweiss and Trust	Trust
13.	Post-issue activities including -	Edelweiss and Trust	Edelweiss
	 Co-ordination with Bankers to the Issue for management of Escrow account(s) and timely submission of application forms to RTA and daily collection figures under different categories. Co-ordination with the Registrars and the Bankers to the Issue for timely submission of certificate, finalization of basis of allotment and allotment of bonds. 		
14.	Co-ordination with the Registrar for dispatch of allotment and refund advices, dispatch of debenture certificates and credit of bonds.	Edelweiss and Trust	Edelweiss
15.	Finalization of draft of other stationery items like refund order, allotment & refund advice, bond certificate, LoA etc	Edelweiss and Trust	Edelweiss
16.	Coordination with Registrar & Stock Exchanges for completion of listing and trading.	Edelweiss and Trust	Edelweiss
17.	Redressal of investor grievances in relation to post issue activities	Edelweiss and Trust	Edelweiss

CAPITAL STRUCTURE

1. Details of Share Capital and Securities Premium Account

The following table lays down details of our authorised, issued, subscribed and paid up share capital and securities premium account as at December 31, 2021:

(in ₹, except share data)

		(iii t, except share data
	Particulars	Amount
A.	AUTHORISED SHARE CAPITAL	
	77,000,000 Equity Shares of ₹10 each	770,000,000
	8,500,000 Preference Shares of ₹10 each	85,000,000
	Total Authorised Share Capital	855,000,000
В.	ISSUED, SUBSCRIBED AND PAID-UP CAPITAL	
	61,188,000 Equity Shares of ₹10 each	611,880,000
	8,008,178 Preference Shares of ₹ 10 each	80,081,780
	Total Issued Subscribed and Paid-Up Capital	691,961,780
C.	SECURITIES PREMIUM ACCOUNT	
	Securities Premium Account before the Issue	43,099.61 million

Note: There will be no change in the capital structure and securities premium account due to the issue and allotment of the NCDs. None of the Equity Shares of our Company are either pledged or encumbered. The Issue will not result in any change of the paid-up share capital and securities premium account of our Company.

2. Details of change in authorised share capital of our company as on as on December 31, 2021, for the last three years:

Date of Change (AGM / EGM)	Authorised Share Capital (in ₹)	Particulars
November 28, 2018 (EGM)	855,000,000	Increase in authorised share capital from ₹640,000,000 divided into 58,500,000 Equity Shares of ₹10 each and 5,500,000 Preference Shares of ₹10 each, to ₹855,000,000 divided into 80,000,000 Equity Shares of ₹10 each and 5,500,000 Preference Shares of ₹10 each.
December 15, 2021 (EGM)	855,000,000	Reclassification of authorised share capital of the Company from ₹855,000,000 divided into 80,000,000 equity shares of ₹10 each and 5,500,000 preference shares of ₹10 each, to ₹855,000,000 divided into 77,000,000 equity shares of ₹10 each and 8,500,000 preference shares of ₹10 each, along with the consequential replacement of the existing Clause V of the Memorandum of Association of the Company

3. Share Capital History of our Company for the last three years as on December 31, 2021

a) Details of Equity Share Capital

The history of the paid-up Equity Share capital of our Company, as on December 31, 2021 for the last three years is set forth below:

Date of	Numbe	Face	Issue	Nature of	Nature of	Cumulati	Cumulati	Cumulative
allotme	r of	value	price	Considerati	Allotmen	ve	ve Equity	Securities
nt	Equity	per	per	on (Cash,	t	Number	Share	Premium (₹)
	Shares	Equit	Equit	Other than		of Equity	Capital	
	allotted	y	y	cash, etc.)		Shares	(₹)	
		Share	Share					
		(₹)	(₹)					
March	3,595,00	10	765	Cash	Preferenti	61,188,00	611,880,0	37,053,434,9
15,	0				al Issue	0	00	35
2019(1)								

⁽¹⁾ The Company, on March 15, 2019, allotted 3,595,000 Equity Shares by way of a preferential allotment on private placement basis to Dhani Services Limited (formerly Indiabulls Ventures Limited).

b) Details of Preference Share Capital

The history of the paid-up Preference Share capital of our Company, as on December 31, 2021 for the last three years is set forth below:

Date of allotme nt	Number of preferen ce shares allotted/ redeeme d	Face value per preferen ce share (₹)	Issue price per preferen ce share (₹)	Nature of Considerat ion (Cash, Other than cash, etc.)	Nature of Allotmen t	Cumulat ive Number of Preferen ce Shares	Cumulat ive Preferen ce Share Capital (₹)	Cumulativ e Securities Premium (₹)
March	(5,500,0	10	-	-	Redempti	0	0	Nil
15,	00)				on of			
2019					preference			
					shares ⁽¹⁾			
Decem	8,008,17	10	765	Cash	Preferenc	8,008,178	80,081,78	6,046,174,
ber 16,	8				e Share		0	390
2021(2)					Issue			
					(Redeema			
					ble			
					Convertib			
					le			
					Preferenc			
					e Shares			
					(RCPS))			

⁽¹⁾ Our Company, on March 12, 2019, changed the terms of the Preference Shares to 0.001% optionally convertible preference shares of face value of ₹10 each. Subsequently, on March 15, 2019, our Company redeemed the aforesaid 0.001% optionally convertible preference shares of face value of ₹10 each at ₹500 per preference share (including the premium of ₹490 per preference share).

⁽²⁾ The Company, on December 16, 2021, allotted of 8,008,178 redeemable convertible preference shares of face value of ₹10 each ("RCPS"), at an issue price of ₹765 per RCPS (including a premium of ₹755 per RCPS), for an aggregate consideration of ₹6,126,256,170, to Dhani Services Limited (formerly Indiabulls Ventures Limited). For further details please see "Material Developments" on page 194 of this Draft Prospectus.

4. Shareholding pattern of our Company as at December 31, 2021

The following table sets forth the details regarding the equity shareholding pattern of our Company as on December 31, 2021:

S. No.	Name	No. of Equity Shares	As a % of total number of shares	No. of Equity Shares in demat form
1.	Dhani Services Limited (formerly Indiabulls Ventures Limited)	61,187,994	100.00	61,187,994
2.	Mr. Sanjeev Kashyap*	1	0.00	NIL
3.	Mr. Ravinder*	1	0.00	NIL
4.	Mr. Anil Malhan*	1	0.00	NIL
5.	Mr. Satish Chand*	1	0.00	NIL
6.	Mr. Matbeer Singh*	1	0.00	NIL
7.	Mr. Pankaj Sharma*	1	0.00	NIL
Total	İ	61,188,000	100.00	61,187,994
*Hele	d as nominee of Dhani Services L	imited (formerl	y Indiabulls Ventures Limit	ed)

The following table sets forth the details regarding the preference shareholding pattern of our Company as on December 31, 2021:

S. No.	Name	No. of Preference	As a % of total number of shares	No. of Preference Shares in demat form
		Shares		
1.	Dhani Services Limited (formerly Indiabulls Ventures Limited)	8,008,178	100	-
Total		8,008,178	100	-

Note: The Company, on December 16, 2021, allotted of 8,008,178 redeemable convertible preference shares of face value of ₹10 each ("RCPS"), at an issue price of ₹765 per RCPS (including a premium of ₹755 per RCPS), for an aggregate consideration of ₹6,126,256,170, to Dhani Services Limited (formerly Indiabulls Ventures Limited). For further details please see "Material Developments" on page 194 of this Draft Prospectus.

The following table sets forth the details regarding the equity shareholding pattern of our Promoter and Promoter Group as on December 31, 2021:

Category of Sharehold er	No. of No. of Sharehold fully ers paid-up Equity Shares	fully paid-up	No. of Partly paid-up Equity	Shares p Underlyi	Total No. Shareholdi of Shares ng as a % Held of total no. of shares	O.		ng as a % of total no.		oting Rights		No. of Voting Rights		No. of Shares Underlyin	Shareholdi ng as a % assuming full	Number of equity shares held in
		Shares held	Shares held	Deposito ry Receipts		(calculated as per SCRR, 1957) As a % of (A+B+C2)	Fully Paid-up Equity Shares	Partly Paid- up Equity Shares	Total	C)	Outstandi ng convertibl e securities (Including Warrants	conversion of convertible Securities (as a percentage of diluted share capital) (XI) = (VII)+(X) As a % of (A+B+C2)	demateriali sed form			
(A) Promoter & Promoter Group	6	183,308,1 66	NIL	NIL	183,308,1 66	30.05	183,308,1 66	NIL	183,308,1 66	30.25	NIL	29.17	18,33,08,16			
(B) Public	111,269	397,988,9 00	89,48,8 06	NIL	406,937,7 06	66.72	397,988,9 00	4,921,8 43	4,029,10,7 43	66.50	18,570,60 0	67.70	406,928,976			
(C) Non- Promoter- Non- Public	NIL	NIL	NIL	NIL	NIL	NIL	NIL	NIL	NIL	NIL	NIL	NIL	NIL			
(C1) Shares underlying DRs	1	NIL	NIL	2,038	2,038	NIL	2,038	NIL	2,038	NIL	NIL	NIL	2,038			
(C2) Shares held by Employee s Trusts	1	19,700,00 0	NIL	NIL	19,700,00 0	3.23	19,700,00 0	NIL	19,700,00 0	3.25	NIL	3.13	19,700,000			

Category of Sharehold er	No. of Sharehold ers	No. of fully paid-up Equity Shares held	No. of Partly paid-up Equity Shares held	No. of Shares Underlyi ng Deposito ry Receipts	Total No. of Shares Held	Shareholdi ng as a % of total no. of shares (calculated as per SCRR, 1957) As a % of (A+B+C2)	Fully Paid-up Equity Shares	Partly Paid- up Equity Shares	Total	Total as a % (A+B+ C)	No. of Shares Underlyin g Outstandi ng convertibl e securities (Including Warrants)	Shareholdi ng as a % assuming full conversion of convertible Securities (as a percentage of diluted share capital) (XI) = (VII)+(X) As a % of (A+B+C2)	Number of equity shares held in demateriali sed form
Total:	1,11,277	600,997,0 66	8,948,8 06	2,038	609,947,9 10	100.00	600,999,1 04	4,921,8 43	605,920,9 47	100.00	18,570,60 0	100.00	609,939,180

The following table sets forth the details of disclosure made by the trading members holding 1% or more of the total number of shares of our Company as on December 31, 2021:

Nil

The following table shows the details of the significant beneficial owners as on December 31, 2021:

Nil

Details of Depositary Receipts as on December 31, 2021:

Nil

5. Shareholding of the Promoter and Promoter Group in our Company as on December 31, 2021:

S	Name of the Promoter	Total No. of Equity Shares	No. of Equity Shares in demat form	% of holding
1	Dhani Services Limited . (formerly Indiabulls Ventures Limited)	61,188,000*	61,187,994	100%

^{*}Includes one Equity Share held by each Mr. Sanjeev Kashyap, Mr. Ravinder, Mr. Anil Malhan, Mr. Satish Chand, Mr. Matbeer Singh and Mr. Pankaj Sharma, respectively, as a nominee of Dhani Services Limited Limited (formerly Indiabulls Ventures Limited).

6. Shareholding of the Promoter in our Company's Subsidiaries as on December 31, 2021

Our promoter holds 13.96 % of issue and paid equity share capital of IDSL.

7. Details of the Directors' shareholding in our Company, as on December 31, 2021

Nil

8. Details of the Directors' shareholding in our Company's Subsidiaries, joint ventures and associates, as on December 31, 2021

Nil

9. Statement of the aggregate number of securities of the Company and its Subsidiaries purchased or sold by the Promoter, Promoter Group and by the directors of the company which is a promoter of the Company and by the Directors of the Company and their relatives within six months immediately preceding the date of filing this Draft Prospectus:

Other than as stated below, none of the members of the Promoter Group or directors of the Company which is a Promoter of the Company or the directors of the Company and their relatives have purchased or sold any securities of the Company and its Subsidiaries within six months immediately preceding the date of filing this Draft Prospectus.

Our Company, on December 16, 2021, allotted 8,008,178 redeemable convertible preference shares of face value of ₹10 each ("**RCPS**"), at an issue price of ₹765 per RCPS (including a premium of ₹755 per RCPS), for an aggregate consideration of ₹6,126,256,170, to our Promoter, Dhani Services Limited (formerly Indiabulls Ventures Limited). Subsequently, on March 30, 2022, our Company has redeemed the 8,008,178 RCPS allotted to our Promoter at a redemption price of ₹765 per RCPS.

10. Details of top 10 equity shareholders of our Company as on December 31, 2021:

Sr. No.	Name	No. of Equity Shares	As a % of total number of shares	No. of Equity Shares in demat form
1.	Dhani Services Limited (formerly Indiabulls Ventures Limited)	61,187,994	100.00	61,187,994
2.	Mr. Sanjeev Kashyap*	1	0.00	-
3.	Mr. Ravinder*	1	0.00	-
4.	Mr. Anil Malhan*	1	0.00	-
5.	Mr. Satish Chand*	1	0.00	-
6.	Mr. Matbeer Singh*	1	0.00	-
7.	Mr. Pankaj Sharma*	1	0.00	-
Total		61,188,000	100.00	61,187,994

^{*}Held as nominee of Dhani Services Limited (formerly Indiabulls Ventures Limited)

11. Top 10 debenture holder (secured and unsecured) of our Company as on December 31, 2021:

For details of top 10 debenture holders of our Company, please see "Financial Indebtedness" on page 195.

12. Long term debt to equity ratio:

The statement of capitalisation (debt to equity ratio) of our Company as on December 31, 2021 on a consolidated basis:

(₹ in million unless otherwise stated)

Particulars	Prior to the Issue (as on December 31, 2021)	Post Issue*
Debt		
Debt securities	3,609.77	5,609.77
Borrowings (other than debt securities)	15,322.73	15,322.73
Subordinated liabilities	-	-
Total Debt (A)	18,932.50	20,932.50
Equity		
Equity Share Capital	611.88	611.88
Instruments entirely equity in nature	80.08	80.08
Other equity	43,666.78	43,666.78
Total Equity (B)	44,358.74	44,358.74
Total debt/ total equity (A/B) (In times)	0.43	0.47

Note: Considering cash and cash equivalents, the net debt to equity ratio as at December 31, 2021 stands at 0. 33 times

*The debt - equity ratio post Issue is indicative on account of the assumed inflow of ₹2,000 million from the proposed Issue. The actual debt-equity ratio post the Issue would depend on the actual position of debt and equity on the Deemed Date Allotment.

The statement of capitalisation (debt to equity ratio) of our Company as on December 31, 2021 on a standalone basis:

(₹ in million unless otherwise stated)

Particulars	Prior to the Issue (as on December 31, 2021)	Post Issue*
Debt		
Debt securities	3,609.77	5,609.77
Borrowings (other than debt securities)	13,748.17	13,748.17
Subordinated liabilities	-	-
Total Debt	17,357.94	19,357.94
Equity		
Equity Share Capital	611.88	611.88

Particulars	Prior to the Issue (as on December 31, 2021)	Post Issue*
Instruments entirely equity in nature	80.08	80.08
Other equity	45,517.97	45,517.97
Total Equity (B)	46,209.93	46,209.93
Total debt/ total equity (A/B) (In times)	0.38	0.42

Note: Considering cash and cash equivalents, the net debt to equity ratio as at December 31, 2021 stands at 0.31 times.

- 13. None of the Equity Shares have been pledged or otherwise encumbered by our Promoter and Promoter Group.
- 14. Our Promoter holds 100% of our share capital.
- 15. There has been no change in the promoter holding in our Company during the last financial year beyond 26% (as prescribed by RBI).
- 16. Details of any acquisition or amalgamation in the last one year

Nil

17. Debt securities issued at a premium or a discount

Our Company has not issued debt securities at a premium or discount.

- 18. Our Company has not undergone any reorganisation or reconstruction in the last one year prior to filing of this Draft Prospectus.
- 19. For details of the outstanding borrowing of our Company, please see "Financial Indebtedness" on page 195.
- 20. As on the date of this Draft Prospectus, our Company does not have any employee stock option plan.

^{*}The debt - equity ratio post Issue is indicative on account of the assumed inflow of ₹2,000 million from the proposed Issue. The actual debt-equity ratio post the Issue would depend on the actual position of debt and equity on the Deemed Date Allotment.

OBJECTS OF THE ISSUE

Issue Proceeds

Our Company proposes to utilise the funds which are being raised through the Issue, after deducting the Issue related expenses to the extent payable by our Company ("Net Proceeds"), towards funding the following objects (collectively referred to herein as the "Objects"):

- 1. For the purpose of onward lending, financing, and/or for repayment of interest and principal of existing borrowings of the Company; and
- 2. General corporate purposes.

The main objects clause of the Memorandum of Association of our Company permits our Company to undertake the activities for which the funds are being raised through the present Issue and also the activities which our Company has been carrying on till date.

The details of the proceeds of the Issue are set forth in the following table:

(₹ in million)

Sr. No.	Description	Amount
1.	Gross Proceeds of the Issue	Up to ₹2,000 million
2.	(less) Issue Related Expenses*	[•]
3.	Net Proceeds (i.e., Gross Proceeds less Issue related	[•]
	expenses)*	

^{*}To be updated in the Prospectus.*The above Issue related expenses are indicative and are subject to change depending on the actual level of subscription to the Issue, the number of allottees, market conditions and other relevant factors.

Requirement of funds and Utilisation of Net Proceeds

The following table details the objects of the Issue and the amount proposed to be financed from the Net Proceeds:

Sr.	Objects of the Issue	Percentage of amount proposed to be
No.		financed from Net Proceeds
1.	For the purpose of onward lending, financing, and/or for repayment of interest and principal of existing borrowings of the Company*	At least 75%
2.	General corporate purposes*	Up to 25%
	Total	100%

^{*} Our Company shall not utilise the proceeds of this Issue towards payment of prepayment penalty, if any.

Issue Related Expenses

The expenses of this Issue include, among others, fees for the Lead Managers and selling commission to the Lead Managers/Members of the Consortium/Lead Broker, printing and distribution expenses, legal fees, advertisement expenses, fees payable to RTA, Debenture Trustee, SCSBs' commission / fees, listing fees, commission and fees payable to the intermediaries as provided for in the SEBI Operational Circular, and any other expense directly related to Issue. The Issue expenses and listing fees will be paid by our Company. Our Company shall include the details of commission and processing fees payable to each intermediary and the timelines for payment, in this Draft Prospectus.

^{**}The Net Proceeds will be first utilised towards the Objects mentioned above. The balance is proposed to be utilised for general corporate purposes, subject to such utilisation not exceeding 25% of the amount raised in the Issue, in compliance with the SEBI NCS Regulations.

The estimated breakdown of the total expenses for the Issue is as follows*:

Activity	Amount (in ₹ millions)	Percentage of overall Issue Size (%)
Fees to intermediaries (Lead Manager's fees, brokerage, rating agency, Registrar to the Issue, Sponsor Bank, legal advisor, Debenture Trustee, etc.)	[•]	[•]
Advertising and Marketing Expenses	[•]	[•]
Printing, Stationery and Distribution	[•]	[•]
Other Miscellaneous Expenses	[•]	[•]
Total	[•]	[•]

^{*}To be updated in the Prospectus *Assuming the Issue is fully subscribed. The expenses are indicative and are subject to change depending on the actual level of subscription to the Issue and the number of Allottees, market conditions and other relevant factors.

Our Company shall pay processing fees to the SCSBs for ASBA forms procured by Lead Managers/ Consortium Members / other Designated Intermediaries and submitted to the SCSBs for blocking the Application Amount of the applicant, at the rate of ₹15 per Application Form procured (inclusive of GST and other applicable taxes). However, it is clarified that in case of ASBA Application Forms procured directly by the SCSBs, the relevant SCSBs shall not be entitled to any ASBA Processing Fee

Our Company shall pay to the Sponsor Bank ₹[•] per for every valid Application that is blocked (plus applicable taxes) The Sponsor Bank shall be responsible for making payments to the third parties such as remitter bank, NPCI and such other parties as required in connection with the performance of its duties under applicable SEBI circulars, agreements and other applicable laws.

Purpose for which there is a Requirement of Funds

As stated in "Issue Proceeds" above.

Funding plan

Not applicable

Summary of the project appraisal report

Not applicable

Schedule of implementation of the project

Not applicable

Interim Use of Proceeds

Our Board of Directors, in accordance with the policies formulated by it from time to time, will have flexibility in deploying the proceeds received from the Issue. Pending utilisation of the proceeds out of the Issue for the purposes described above, our Company intends to temporarily invest funds in high-quality interest-bearing liquid instruments including money market mutual funds, deposits with banks or temporarily deploy the funds in investment grade interest bearing securities as may be approved by the Board. Such investment would be in accordance with the investment policies approved by the Board or Bond Issue Committee from time to time.

Monitoring of Utilization of Funds

There is no requirement for appointment of a monitoring agency in terms of the SEBI NCS Regulations. The Board shall monitor the utilisation of the proceeds of the Issue. For the relevant Financial Years commencing from Financial Year 2021-2022, our Company will disclose in our financial statements, the utilisation of the net proceeds of the Issue under a separate head along with details, if any, in relation to all such proceeds of the Issue that have not been utilised thereby also indicating investments, if any, of such unutilised proceeds of the Issue. Our Company shall utilise the proceeds of the Issue only upon the execution of the documents for creation of security and receipt

of final listing and trading approval from the Stock Exchanges. Further, in accordance with the SEBI Listing Regulations, our Company will furnish to the Stock Exchange(s) on a quarterly basis, a statement indicating the utilization of issue proceeds of non-convertible securities, which shall be continued to be given till such time the issue proceeds have been fully utilised or the purpose for which these proceeds were raised has been achieved. In case of any material deviation in the use of proceeds as compared to the objects of the issue, we shall indicate the same in the prescribed format specified by SEBI. Our Company shall utilize the proceeds of the Issue only upon execution of the documents for creation of Security and the Debenture Trust Deed and receipt of listing and trading approval from the Stock Exchange as stated in this Draft Prospectus in the section titled "Terms of the Issue" on page 252.

Other Confirmation

The main objects clause of the Memorandum of Association of our Company permits our Company to undertake its existing activities as well as the activities for which the funds are being raised through this Issue.

No part of the proceeds from this Issue will be paid by us as consideration to our Promoter, our Directors, Key Managerial Personnel, or companies promoted by our Promoter.

Our Company confirms that it will not use the proceeds, or any part of the proceeds, of the Issue, directly or indirectly for the purchase of any business or in the purchase of any interest in any business whereby our Company shall become entitled to an interest in either the capital or profits and losses or both, in such business exceeding 50% thereof, directly or indirectly in the purchase or acquisition of any immovable property or acquisition of securities of any other body corporate.

The Issue proceeds shall not be utilised towards full or part consideration for the purchase or any other acquisition, inter alia by way of a lease, of any immovable property. The Issue proceeds shall not be used for buying, trading or otherwise dealing in equity shares of any listed company.

The Issue proceeds from NCDs allotted to Banks will not be utilized for any purpose which may be in contravention of the RBI guidelines or bank financing to NBFCs including those relating to classification as capital market or any other sectors that are prohibited under the RBI Regulations. The objects of the Issue do not entail loan to any entity which is a Group Company.

Variation in terms of contract or objects

The Company shall not, in terms of Section 27 of the Companies Act, 2013, at any time, vary the terms of the objects for which this Draft Prospectus is issued, except as may be prescribed under the applicable laws and under Section 27 of the Companies Act, 2013.

Utilisation of Issue Proceeds

- 1. All monies received pursuant to the issue of NCDs to public shall be transferred to a separate bank account as referred to in sub-section (3) of section 40 of the Companies Act, 2013 and the SEBI NCS Regulations, and our Company will comply with the conditions as stated therein, and these monies will be transferred to Company's bank account after receipt of listing and trading approvals;
- 2. The allotment letter/intimation shall be issued, or application money shall be refunded in accordance with the applicable laws/SEBI guidelines failing which interest shall be due to be paid to the applicants at the rate of 15% per annum for the delayed period;
- 3. Details of all utilised and unutilised monies out of the monies collected out of the Issue and previous issues made by way of public offers, if any, shall be disclosed under an appropriate separate head in our balance sheet till the time any part of the proceeds of such issue remain unutilised, indicating the purpose for which such monies have been utilised and the securities or other forms of financial assets in which such unutilized monies have been invested;
- 4. The Issue proceeds shall not be utilised towards full or part consideration for the purchase or any other acquisition, *inter alia*, by way of a lease, of any immovable property;

- 5. We shall utilise the Issue proceeds only after (i) receipt of minimum subscription, i.e., 75% of the Base Issue Size; (ii) completion of Allotment and refund process in compliance with Section 40 of the Companies Act, 2013; (iii) creation of security; (iv) obtaining requisite permissions or consents for creation of *pari passu* charge over assets sought to be provided as Security; (v) obtaining listing and trading approval as stated in this Draft Prospectus in the section titled "*Issue Structure*" on page 247.
- 6. The Issue proceeds shall be utilised in compliance with various guidelines, regulations and clarifications issued by RBI, SEBI or any other statutory authority from time to time. Further the Issue proceeds shall be utilised only for the purpose and objects stated in the Offer Documents; and
- 7. If Allotment is not made, application monies will be refunded/unblocked in the ASBA Accounts within 6 Working days from the Issue Closing Date or such time as specified by SEBI, failing which interest will be due to be paid to the Applicants in accordance with applicable laws.

Benefit or Interest accruing to Promoters or Directors out of the objects of the Issue

There is no benefit or interest accruing to the Promoter or Directors from the Objects of the Issue.

STATEMENT OF TAX BENEFITS

Date: March 24, 2022 Ref. No.: ASA/2021-22/61

To,

The Board of Directors
Dhani Loans and Services Limited
M - 62 and 63 First Floor
Connaught Place
New Delhi -110001
Dear Sirs.

Sub: Proposed public issue by Dhani Loans and Services Limited (the "Company" or the "Issuer") of secured, redeemable non-convertible debentures of face value of Rs. 1,000 each (the "NCDs") for an amount aggregating up to Rs. 2,000 million (the "Issue").

- 1. We confirm that the enclosed Annexure prepared by Dhani Loans and Services Limited ("the Company") provides the possible tax benefits available to the debenture holders of the Company under the Income-tax Act, 1961 ("the Act") as amended by the Finance Act, 2021, i.e. applicable for the Financial Year 2021-22 relevant to the assessment year 2022-23, presently in force in India. Several of these benefits are dependent on the Company or its debenture holders fulfilling the conditions prescribed under the relevant provisions of the Act. Hence, the ability of the Company and / or its debenture holders to derive the tax benefits is dependent upon their fulfilling such conditions which, based on business imperatives the Company faces in the future, the Company or its debenture holders may or may not choose to fulfill.
- 2. The benefits discussed in the enclosed statement are not exhaustive and the preparation of the contents stated is the responsibility of the Company's management. We are informed that this Statement is intended only to provide general information to the investors and is neither designed nor intended to be a substitute for professional tax advice. In view of the individual nature of the tax consequences and the changing tax laws, each investor is advised to consult his or her own tax consultant with respect to the specific tax implications arising out of their participation in the Issue.
- 3. We are informed that the debentures of the Company will be listed on recognized stock exchanges in India. The Annexure has been prepared on that basis.
- 4. We do not express any opinion or provide any assurance as to whether:
- i) the Company or its debenture holders will continue to obtain these benefits in future;
- ii) the conditions prescribed for availing the benefits have been / would be met with; and
- iii) the revenue authorities/courts will concur with the views expressed herein.
- 5. The contents of the enclosed statement are based on information, explanations and representations obtained from the Company and on the basis of their understanding of the business activities and operations of the Company.
- 6. This report has been issued at the request of the Company for the purpose of inclusion in the offer document in connection with its proposed Issue and should not be used by anyone else or for any other purpose.

For Ajay Sardana Associates Chartered Accountants Firm Registration No. 016827N ICAI Peer review certificate No.: 013527

Rahul Mukhi Partner Membership No. 099719

Place: New Delhi Date: March 24, 2022

UDIN: 22099719AFRTWD2392

Encl: Annexure A

Annexure A

STATEMENT OF POSSIBLE TAX BENEFITS UNDER THE INCOME TAX ACT, 1961 ("IT ACT") AVAILABLE TO THE DEBENTURE HOLDERS UNDER THE APPLICABLE INCOME-TAX LAWS IN INDIA

The information provided below sets out the possible tax benefits available to the Debenture Holders of the Company under the Act presently in force in India. The Annexure is based on the provisions of the IT Act, as on date, taking into account the amendments made by the Finance Act, 2021 (FA 2021) read along with the Taxation and Other Laws (Relaxation and Amendment of Certain Provisions) Act, 2020 (Relaxation Act), but does not include the impact of amendments proposed by the Finance Bill, 2022.

This Annexure intends to provide general information on the applicable provisions of the IT Act. It is not exhaustive or comprehensive and is not intended to be a substitute for professional advice. Several of these benefits are dependent on the Company or its Debenture Holders fulfilling the conditions prescribed under the relevant provisions of the Income-tax Act, 1961. In view of the individual nature of the tax consequences and the changing tax laws, each investor is advised to consult his or her own tax consultant with respect to the specific tax implications arising out of their participation in the Issue, particularly in view of the fact that certain recently enacted legislation may not have a direct legal precedent or may have a different interpretation on the benefits, which an investor can avail. Neither are we suggesting nor advising the investor to invest money based on this Statement.

You should consult your own tax advisors concerning the Indian tax implications and consequences of purchasing, owning and disposing of the Debentures in your particular situation.

Taxability under the IT Act

1. Taxability under various heads of Income

The returns received by the investors from NCDS in the form of interest and the gains on the sale/ transfer of the NCD, may be characterized under the following broad heads of income for the purposes of taxation under the IT Act:

- Profits and gains from business;
- Income from capital gains; and
- Income from other sources.

The returns from the investment in the form of interest would generally be subject to tax under the head "income from other sources". Under certain circumstances, depending upon the facts and circumstances of the taxpayer, the interest income may be subject to tax under the head "Profits and gains from business".

The gains from the sale of the instrument or security may be characterized either as "Profits and gains from business" or as "Capital Gains".

This is discussed in the following paragraph.

"Profit and gains from business" versus "Capital gains"

Gains from the transfer of securities/instruments of the investee companies may be characterized as "Capital Gains" or as "Profits and gains from business" in the hands of an investor, depending upon whether the investments in the NCD are held as 'investments' or as 'stock in trade'. This can vary based on the facts of each investor's case (taking into account factors such as the magnitude of purchases and

sales, ratio between purchases and sales, the period of holding, whether the intention to earn a profit from sale or to earn interest etc.).

The investors may obtain specific advice from their tax advisors regarding the tax treatment of their investments.

2. Taxation of interest, profits from business and capital gains

Taxation of Interest

Income by way of interest received on debentures, bonds, and other debt instruments held as investments will be charged to tax as under the head "Income from Other Sources" at the rates applicable to the investor after deduction of expenses, if any, allowable under section 57 of the IT Act. These are essentially expenses (not being in the nature of capital expenditure) laid out or expended wholly and exclusively for the purpose of earning the interest income.

In case of debentures, bonds or other debt instruments held as stock in trade and sold before their maturity, the interest accrued thereon till the date of sale and included in the sale price, may also be charged to tax as "business income" (treatment separately discussed below).

Further, in case of certain specific fixed income securities and certain debt instruments, purchased and held as investments and transferred prior to maturity, the gain from the transfer may also possibly be characterized as "capital gains" (treatment separately discussed below).

The investors may obtain specific advice from their tax advisors regarding the tax treatment of their investments.

Taxation of Profits and gains from business

As discussed above, depending on the particular facts of each case, the investments may, in certain cases, be regarded to be in the nature of stock in trade and, hence, the gains from the transfer/ sale of such investments would be considered to be in the nature of "Profits and gains from business".

In such a scenario, the gains from the business of investing in the NCD may be chargeable to tax on a 'net' basis (that is, net of allowable deductions for expenses/allowances under Chapter IV –Part D of the IT Act). The "Profits and gains from business" so computed, as reduced on account of set-off of losses in accordance with Chapter VI of the IT Act and unabsorbed allowances, if any, would go to form part of the gross total income of the investor.

The gross total income would be reduced by deductions, if any, available under Chapter VI-A of the IT Act and the resultant total income would be subject to tax at the tax rates as applicable to the investor (Refer Note 1 and Note 2).

Based on section 145 of the IT Act, the timing of charging any income to tax would depend on the method of accounting followed by the taxpayer consistently (i.e., cash or mercantile).

Investors should obtain specific advice from their tax advisors regarding the manner of computing business income, the deductions available therefrom and the tax to be paid thereon.

Taxation of Capital Gains

As discussed above, based on the particular facts of each case, the investments may, in certain cases, be regarded to be in the nature of capital assets and hence the gains from the transfer/ sale of such investments would be considered to be in the nature of "capital gains".

As per section 2(14) of the IT Act, the term 'capital asset' had been defined to inter alia mean any securities held by a foreign institutional investor which has invested in such securities in accordance with the regulations made under Securities and Exchange Board of India Act, 1992.

Period of holding -long-term &short-term capital assets.

A security (other than a unit) listed on a recognized stock exchange in India or zero-coupon bond (as defined) held for a period of more than 12 months is considered long-term capital asset.

In case of share of an unlisted company and immoveable property, it will be considered as a long-term capital asset where it is held for a period of more than 24 months. Any assets (other than as described above), are considered long-term capital assets where they are held for a period of more than 36 months.

The above assets, where held for a period of not more than 12 months/ 24 months/ 36 months, as the case may be, will be treated as short-term capital assets.

The gains arising from the transfer of long-term capital assets are termed as long-term capital gains.

The gains arising from the transfer of short-term capital assets are termed as short-term capital gains.

Computation of capital gains

Capital gains are computed after reducing from the consideration received from the transfer of the capital asset, the cost of acquisition of such asset and the expenses incurred wholly and exclusively in connection with the transfer.

Nature of transactions and resultant capital gain treatment

The capital gains tax treatment of transactions is given in Note 4.

The following transactions would attract the "regular" capital gains tax provisions:

- Transactions of sale of debentures, bonds, listed or otherwise; and
- Transactions in structured debentures.

Set off of capital losses.

Long-term capital loss of a year can be set off only against long-term capital gains arising in that year and cannot be set off against short-term capital gains arising in that year. On the other hand, short-term capital loss in a year can be set off against both short-term and long-term capital gains of the same year.

Unabsorbed short-term and long-term capital loss of prior years can be separately carried forward for not more than eight assessment years immediately succeeding the assessment year for which the first loss was computed. Unabsorbed short-term capital loss shall be eligible for set off against short-term capital gains as well as long-term capital gains. However, unabsorbed long-term capital loss shall be eligible to be set off only against long-term capital gains.

Certain deductions available under Chapter VI-A of the IT Act

Individuals and Hindu Undivided Families would be allowed a deduction in computing total income, inter alia, under section 80C of the IT Act for an amount not exceeding INR 150,000 with respect to sums paid or deposited in the previous year in certain specified schemes.

However, where the individual or HUF exercises the option to be assessed to tax as per provisions of section 115BAC of the IT Act introduced by the FA 2020, such individual or HUF shall not be entitled to deduction specified, inter alia, under section 80C of the IT Act.

Further, the option to be assessed to tax in accordance with the provisions of section 115BAC of the IT Act once exercised by an individual or HUF carrying on business or profession for any previous year can be withdrawn only once for a previous year other than the year in which it was exercised and thereafter, such individual or HUF shall never be eligible to exercise the option to be assessed in accordance with the provisions of section 115BAC of the Act except where such individual or HUF ceases to have any income from business or profession, in which case, the option to be assessed to tax as per the provisions of section 115BAC of the IT Act shall be available.

Alternate Minimum Tax ("AMT")

The IT Act provides for the levy of AMT to tax investors (other than companies) at the rate of 18.5 per cent (plus applicable surcharge and health and education cess) on the adjusted total income. In a situation where the income-tax computed as per the normal provisions of the IT Act is less than the AMT on "adjusted total income", the investor shall be liable to pay tax as per AMT. "Adjusted total income" for this purpose is the total income before giving effect to the deductions claimed under section C of chapter VI-A (other than section 80P) and deduction claimed, if any, under section 10AA and deduction claimed, if any, under section 35AD as reduced by the amount of depreciation allowable in accordance with the provisions of section 32 as if no deduction under section 35AD was allowed in respect of the assets on which the deduction under that section is claimed. AMT will not apply to an Individual, HUF, AOP, BOI or an Artificial Juridical Person if the adjusted total income of such person does not exceed INR 20 lakhs. As per sub-section (5) to section 115JC of the IT Act, inserted by Finance Act, 2020 ("FA 2020"), the provisions of AMT shall not be applicable in case of, inter alia, an individual or HUF who has exercised the option to be taxed as per the provisions of section 115BAC of the IT Act. Further, the credit of AMT can be further carried forward to fifteen subsequent years and set off in the year(s) where regular income tax exceeds the AMT.

The provisions of AMT also provide that the Foreign Tax Credit (FTC) claimed against AMT liability which exceeds the FTC that would have been allowable while computing income under normal provisions, would be ignored while computing tax credit under AMT.

Minimum Alternative Tax ("MAT")

The IT Act provides that where the tax liability of a company (under the regular provisions of the IT Act) is less than 15 per cent of its 'book profit', then the book profit is deemed to be its total income and tax at the rate of 15 per cent (plus applicable surcharge and health and education cess –Refer Note 2) is the MAT payable by the company.

Tax credit is allowed to be carried forward for fifteen years immediately succeeding the assessment year in which tax credit becomes allowable. The tax credit can be set-off in a year when the tax is payable on the total income is in accordance with the regular provisions of the IT Act and not under MAT.

The CBDT vide its Circular no. 29 of 2019 dated 2 October 2019 has clarified that MAT credit is not available to a domestic company exercising option under section 115BAA of the IT Act. The circular further clarifies that there is no time limit within which the option under section 115BAA of the IT Act can be exercised and accordingly, a domestic company having accumulated MAT credit may, if it so desires, exercise the option of section 115BAA of the IT Act at a future date, after utilizing the MAT credit against tax payable as per the regime existing prior to the Taxation Laws (Amendment) Act, 2019.

As per the provisions of section 115JB of the IT Act, the amount of income accruing or arising to a foreign company from capital gains arising on transactions in securities or interest, royalty, or fees for technical services chargeable to tax at the rates specified in Chapter XII of the IT Act, shall be excluded from the

purview of MAT, if such income is credited to the Profit and Loss Account and the tax payable on such income under the normal provisions is less than the MAT rate of 15 per cent. Consequently, corresponding expenses shall also be excluded while computing MAT.

Further, Explanation 4 to section 115JB of the IT Act clarifies that provisions of MAT will not apply to a foreign company if:

- (a) It is a resident of a country with which India has a DTAA and the company does not have a permanent establishment in India in accordance with the provisions of such DTAA; or
- (b) it is a resident of a country with which India does not have a DTAA and the foreign company is not required to register under any law applicable to companies.

Further, it is provided that the FTC claimed against MAT liability which exceeds the FTC that would have been allowable while computing income under normal provisions, would be ignored while computing tax credit under MAT.

Also, sub-section 5A to section 115JB, provides that the provisions of section 115JB shall not apply to a person who has exercised the option referred under section 115BAA or section 115BAB of the IT Act.

Taxability of non-resident investors under the tax treaty

In case of non-resident investor who is a resident of a country with which India has signed a Double Taxation Avoidance Agreement ("DTAA" or "tax treaty") (which is in force) income-tax is payable at the rates provided in the IT Act, as discussed below, or the rates provided in such tax treaty, if any, whichever is more beneficial to such non-resident investor.

For non-residents claiming such tax treaty benefits, the IT Act mandates the obtaining of a Tax Residency Certificate ("TRC") from the home country tax authority.

Section 90(5) of the IT Act provides that an assessee to whom a DTAA applies shall provide such other documents and information, as may be prescribed. Further, a notification substituting Rule 21AB of the Income-tax Rules, 1962 ("Rules") has been issued prescribing the format of information to be provided under section 90(5) of the IT Act, i.e., in Form No 10F. Where the required information is not explicitly mentioned in the TRC, the assessee shall be required to furnish a self-declaration in Form No 10F and keep and maintain such documents as are necessary to substantiate the information mentioned in Form 10F.

Widening of taxability of Capital Gains

In the context of taxation of capital gains, the definitions of "capital asset" and "transfer" are widened with retro-effect from 1 April 1961 specifically with a view to tax, in the hands of non-residents, gains from direct or indirect transfer of assets situated in India.

General Anti Avoidance Rules ("GAAR")

¹ Status (individual, company, firm etc.) of the taxpayer

⁻Nationality (in case of an individual) or country or specified territory of incorporation or registration (in case of others);

⁻Taxpayer's tax identification number in the country or specified territory of residence (In case there is no such number, then, a unique number on the basis of which the person is identified by the Government of the country or the specified territory of which the taxpayer claims to be a resident);

⁻Period for which the residential status, as mentioned in the certificate of residence is applicable; and

⁻Address of the taxpayer in the country or specified territory outside India, during the period for which the certificate is applicable

The General Anti Avoidance Rules (''GAAR'') were introduced in the IT Act by the Finance Act, 2012. The Finance Act, 2015 made the provisions of GAAR applicable prospectively from 1 April 2017. Further, income accruing, arising, deemed to accrue or arise or received or deemed to be received by any person from transfer of investments made up to 31 March 2017 would be protected from the applicability of GAAR.

Withholding provisions

The withholding provisions provided under the Act are machinery provisions meant for tentative deduction of income-tax subject to regular assessment. The withholding tax is not the final liability to income-tax of an assessee. For rate of tax applicable to an assessee, please refer Notes 1 and 2 below.

S. No.	Scenario	Provisions
1	Withholding tax rate on interest on NCD issued to Indian residents	 Interest paid to residents other than insurance companies will be subject to withholding tax as per section 193 of the IT Act at the rate of 10 per cent. No tax is required to be deducted on interest paid to an individual of a HUF, in respect of debentures issued by a company in which the public is substantially interested if; the amount of interest paid to such person in a financial year does not exceed INR 5,000; and such interest is paid by an account payee cheque Further, no tax is required to be deducted on any interest payable on any security issued by a company, where such security is in dematerialized form and is listed on a recognized stock exchange in India in accordance with the Securities Contracts (Regulation) Act, 1956 (42 of 1956) and the rules made thereunder.
S.No.	Scenario	Provisions
2	Withholding tax rate on interest on NCD issued to Foreign Portfolio Investors (FPI)	 Interest on NCD issued to FPI may be eligible for concessional withholding tax rate of 5 per cent under section 194LD of the IT Act. If section 194LD of the IT Act is not applicable, then tax deduction should be made as per sections 196D read with section 115AD of the IT Act i.e., at 20 per cent subject to relief under the relevant DTAA, if any. If both sections i.e. 194LC and 194LD of the IT Act are not applicable, then tax deduction should be made as per sections 196D read with section 115AD of the IT Act i.e. at 20 per cent subject to relief under the relevant DTAA, if any. Withholding rate will be increased by surcharge as applicable (Refer Note 2) and a health and education cess of 4 per cent on the amount of tax plus surcharge as applicable.
3	Withholding tax rate on interest on NCD issued to non-residents other than FPIs	• Interest payable to non-resident (other than FPI) would be subject to withholding tax at the rate of 30 per cent/40 per cent as per the provisions of section 195 of the IT Act subject to relief under the relevant DTAA depending upon the status of the non-resident.

	Alternatively, benefits of concessional rates of 5 per cent under section 194LC of the IT Act could be availed provided specific approval is obtained from the Central Government with respect to the rate of interest.
	 Withholding rate will be increased by surcharge as applicable (Refer Note 2) and a health and education cess of 4 per cent on the amount of tax plus surcharge, as applicable.
Withholding tax rate on purchase of 'goods'	 As per section 194Q of the IT Act, inserted by FA, 2021, any sum payable by a 'buyer' to a resident for purchase of 'goods' of the value exceeding INR 50 Lakhs shall be liable to withholding at the rate of 0.1 percent.
	 Buyer means a person whose total sales, turnover or gross receipts from the business carried on by him exceeds INR 10 crores in the financial year immediately preceding the financial year in which the purchase is carried out.
	 TDS shall not be applicable where; a) Tax is deductible under any of the provisions of the IT Act; or b) Tax is collectible under the provisions of section 206C of the IT Act other than a transaction to which section 206C(1H) of the IT Act applies
	• Given that the term 'goods' has not been defined under the section 194Q of the Act and there exists lack of clarity on whether the term 'goods' would include 'securities', it is advisable that the investors obtain specific advice from their tax advisors regarding the same.

Notes:

Note 1: Tax rates Resident Individuals and Hindu Undivided Families

The individuals and HUFs are taxed in respect of their total income at the following rates:

Income tax slab	Income tax rate*
Total income up to Rs 250,000#	Nil
More than Rs 250,000# but up to Rs 500,000**	5 per cent of excess over Rs 250,000
More than Rs 500,000 but up to Rs 1,000,000	20 per cent of excess over Rs 500,000 plus Rs
_	12,500 ##
Exceeding Rs 1,000,000	30 per cent of excess over Rs 1,000,000 plus Rs
	112,500##

^{*} Plus surcharge if applicable –Refer Note 2 and a health and education cess of 4 per cent on the amount of tax plus surcharge (if applicable)

for resident senior citizens of sixty years of age and above but below eighty years of age, Rs. 250,000 has to be read as Rs. 300,000 and for resident senior citizens of eighty years of age and above ("super senior citizen) Rs 250,000' has to be read as Rs 500,000.

^{**}A resident individual (whose total income does not exceed Rs 500,000) can avail rebate under section 87A. It is deductible from income tax before calculating health and education cess. The amount of rebate available would be 100 per cent of income-tax chargeable on his total income or Rs 12,500, whichever is less."

Similarly, for resident senior citizens of sixty years of age and above but below eighty years of age, Rs. 12,500 has to be read as Rs 10,000 and Rs. 112,500 has to be read as Rs. 110,000. And for super senior citizen Rs 12,500 has to be read as Nil and Rs. 112,500 has to be read as Rs. 100,000.

Alternatively, where an individual or a HUF exercises the option to be assessed to tax under the provisions of section 115BAC of the IT Act inserted by FA 2020, the following shall be the rate of tax applicable:

Income tax slab	Income tax rate*	
Total income up to Rs 250,000	Nil	
More than Rs 250,000 but up to Rs 500,000**	5 per cent of excess over Rs 250,000	
More than Rs 500,000 but up to Rs 750,000	10 per cent of excess over Rs 500,000 plus Rs 12,500	
More than Rs 750,000 but up to Rs 1,000,000	15 per cent of excess over Rs 750,000 plus Rs 37,500	
More than Rs 1,000,000 but up to Rs	20 per cent of excess over Rs 1,000,000 plus Rs	
1,250,000	75,000	
More than Rs 1,250,000 but up to Rs	25 per cent of excess over Rs 1,250,000 plus Rs	
1,500,000	1,25,000	
More than Rs 1,500,000	30 per cent of excess over Rs 1,500,000 plus Rs	
	1,87,500	

^{*} plus surcharge if applicable –Refer Note 2 and a health and education cess of 4 per cent on the amount of tax plus surcharge, if applicable).

Partnership Firms & LLPs

The tax rates applicable would be 30 per cent (plus surcharge if applicable –Refer Note 2 and a health and education cess of 4 per cent on the amount of tax plus surcharge, if applicable).

Domestic Companies

Type of Domestic company	Base normal tax rate on income (other than income chargeable at special rates)	Base MAT rate
Domestic companies having turnover or gross receipts of less than Rs 400 Cr in FY 2019-20	25 per cent	15 per cent
Domestic manufacturing company set-up and registered on or after 1 March 2016 subject to fulfilment of prescribed conditions (Section 115BA)	25 per cent	15 per cent
Any domestic company (even if an existing company or engaged in non-manufacturing business) has an option to avail beneficial rate, subject to fulfilment of prescribed conditions (Section 115BAA)	22 per cent	Not applicable
Domestic manufacturing company set-up and registered on or after 1 October 2019 and commences manufacturing upto 31 March 2023, has an option to avail beneficial rate, subject to fulfilment of prescribed conditions (Section 115BAB)	15 per cent	Not applicable
Domestic companies not falling under any of the above category	30 per cent	15 per cent

^{**}A resident individual (whose total income does not exceed Rs 500,000) can avail rebate under section 87A. It is deductible from income tax before calculating health and education cess. The amount of rebate available would be 100 per cent of income-tax chargeable on his total income or Rs 12,500, whichever is less."

Note 2: Surcharge (as applicable to the tax charged on income) Non-corporate assesses other than firms and co-operative societies (other than FPIs)

Particulars	Rate of surcharge
Where total income (including dividend income and	Nil
income under the provisions of section 111A and	
section 112A of the IT Act) does not exceed Rs 50	
lakhs	
Where total income (including dividend income and	10 per cent on total tax
income under the provisions of section 111A and	
section 112A of the IT Act) exceeds Rs 50 lakhs but	
does not exceed Rs 1 Crore	
Where total income (including dividend income and	15 per cent on total tax
income under the provisions of section 111A and	
section 112A of the IT Act) exceeds Rs 1 Crore but	
does not exceed Rs 2 Crore	
Destal and an	D-4. of word over
Particulars	Rate of surcharge
Where total income (excluding dividend income and	15 per cent on total tax
income under the provisions of section 111A and	
section 112A of the Act) does not exceed Rs 2 Crore	
but total income (including dividend income and	
income under the provisions of section 111A	
and section 112A of the Act) exceeds Rs 2 Crore Where total income (excluding dividend income and	25 non cont on toy on income avaluding
income under the provisions of section 111A and	- 25 per cent on tax on income excluding dividend income and income under the
section 112A of the IT Act) exceeds Rs 2 Crore but	provisions of section 111A and section 112A of
does not exceed Rs 5 Crore	the IT Act
does not exceed Rs 3 Crore	the 11 Act
	- 15 per cent on tax on dividend income and
	income under the provisions of section 111A
	and section 112A of the IT Act
Where total income (excluding dividend income and	- 37 per cent on tax on income excluding
income under the provisions of section 111A and	dividend income and income under the
section 112A of the IT Act) exceeds Rs 5 Crore	provisions of section 111A and section 112A of
211111111111111111111111111111111111111	the IT Act
	- 15 per cent on tax on dividend income and
	income under the provisions of section 111A
	and section 112A of the IT Act

FPIs (Non corporate)

Particulars	Rate of surcharge
Where total income (including dividend income or	Nil
income of the nature referred to in section	
115AD(1)(b) of the IT Act) does not exceed Rs 50	
lacs	
Where total income (including dividend income or	10 per cent on total tax
income of the nature referred to in section	_

115 AD(1)(b) of the IT Apt) area als Do 50 lables but	
115AD(1)(b) of the IT Act) exceeds Rs 50 lakhs but	
does not exceed Rs 1 Crore	
Where total income (including dividend income or	15 per cent on total tax
income of the nature referred to in section	
115AD(1)(b) of the IT Act) exceeds Rs 1 Crore but	
does not exceed Rs 2 Crore	
Where total income (excluding dividend income or	15 per cent on total tax
income of the nature referred to in section	•
115AD(1)(b) of the Act) does not exceed Rs 2 Crore	
but total income (including dividend income or	
income of the nature referred to in section	
115AD(1)(b) of the Act) exceeds Rs 2 Crore	
Where total income (excluding dividend income or	- 25 per cent on tax on income excluding
income of the nature referred to in section	
	dividend income or income of the nature
115AD(1)(b) of the IT Act) exceeds Rs 2 Crore but	referred to in section 115AD(1)(b) of the IT
does not exceed Rs 5 Crore	Act
	- 15 per cent on tax on dividend income or
	income of the nature referred to in section
	115AD(1)(b) of the IT Act
Where total income (excluding dividend income or	- 37 per cent on tax on income excluding
income of the nature referred to in section	dividend income or income of the nature
115AD(1)(b) of the IT Act) exceeds Rs 5 Crore	referred to in section 115AD(1)(b) of the IT
	Act
	- 15 per cent on tax on dividend income or
	income of the nature referred to in section
	115AD(1)(b) of the IT Act
	113/UD(1)(0) 01 tile 11 Act

For assessees other than those covered above

Assessee	Rate of surcharge applicable
Non-corporate taxpayers being firms and co-	- Nil where taxable income does not exceed Rs 1
operative societies	Crore
	- 12 per cent where income exceeds Rs 1 Crore
Domestic companies (other than companies availing benefit under section 115BAA and section 115BAB of the IT Act)	- Nil where taxable income does not exceed Rs 1 Crore
section 113B1B of the 11 feet)	- 7 per cent where taxable income does not exceed Rs 1 Crore but does not exceed Rs 10 Crore
	- 12 per cent where taxable income exceeds Rs 10 Crore
Domestic companies availing benefit under section 115BAA and section 115BAB of the IT Act	10 per cent (irrespective of taxable income)
Foreign Companies (including corporate FPIs)	- Nil where taxable income does not exceed is equal to or less than Rs 1 Crore
	- 2 per cent where taxable income exceeds Rs 1 Crore but does not exceed Rs 10 Crore

	- 5 per cent where taxable income exceeds Rs 10 Crore
--	---

A health and education cess of 4 per cent is payable on the total amount of tax plus surcharge.

Note 3: Taxability of interest income

For all Residents (including Indian Corporates)

In case of residents, where interest income is taxable as 'income from other sources' or 'income from business or profession' should be chargeable to tax as per the rates given in Note 1 and Note 2 above.

For Non-residents (other than Foreign Portfolio Investors (FPIs) FPI entities)

In case of non-residents, under the IT Act, the interest income should be chargeable to tax at the rate of 30/40 per cent depending on the status of the non-resident (plus applicable surcharge and health and education cess).

However, the above is subject to any relief available under DTAA and any Covered Tax Agreement (CTA) entered into by the Government of India.

For FPI entities

In case of FPI, interest on NCD may be eligible for concessional tax rate of 5 per cent (plus applicable surcharge and health and education cess) under section 194LD of the IT Act. Further, in case where section 194LD is not applicable, the interest income earned by FPI should be chargeable tax at the rate of 20 per cent under section 115AD of the IT Act.

However, the above is subject to any relief available under DTAA and any CTA entered into by the Government of India.

Note 4: Regular capital gains tax rates

- 1.Tax on Long-term Gains
- 1.1 For all Residents (including Indian Corporates)

Long-term Capital Gains (other than long-term capital gains chargeable under section 112A of the IT Act) will be chargeable to tax under Section 112 of the IT Act, at a rate of 20 per cent (plus applicable surcharge and health and education cess respectively –Refer Note 2) with indexation.

Alternatively, the tax rate may be reduced to 10 per cent without indexation (plus applicable surcharge and health and education cess–Refer Note 2) in respect of listed securities (other than a unit) or zero-coupon bonds (as defined).

However, as per the fourth proviso to section 48 of the IT Act, benefit of indexation of cost of acquisition under second proviso to section 48 of the IT Act, is not available in case of bonds, debentures, except capital indexed bonds. Accordingly, long term capital gains on listed bonds arising to the bond holders, should be subject to tax at the rate of 10 per cent, computed without indexation, as the benefit of indexation of cost of acquisition is not available in the case of debentures.

1.2 For Resident Individuals and HUFs only

Where the taxable income as reduced by long-term capital gains is below the exemption limit, the long-term capital gains will be reduced to the extent of the shortfall and only the balance long-term capital gains will be charged at a rate of 20 per cent with indexation (plus applicable surcharge and health and education cess—Refer Note 2).

Alternatively, the tax rate may be reduced to 10 per cent without indexation (plus applicable surcharge and health and education cess –Refer Note 2) in respect of listed securities (other than a unit) or zero-coupon bonds as defined.

However, as per the fourth proviso to section 48 of the IT Act, benefit of indexation of cost of acquisition under second proviso to section 48 of the IT Act, is not available in case of bonds, debentures, except capital indexed bonds. Accordingly, long term capital gains arising to the bond holders, should be subject to tax at the rate of 10 per cent, computed without indexation, as the benefit of indexation of cost of acquisition is not available in the case of debentures.

1.3 For Non-Resident Individuals

Long-term capital gains (other than long-term capital gains chargeable under section 112A of the IT Act) in case of listed securities will be chargeable under Section 112 of the IT Act at a rate of 20 per cent (plus applicable surcharge and health and education cess—Refer Note 2) with applicable foreign exchange fluctuation benefit or indexation, as the case may be. The tax payable (for other than a listed unit) could alternatively be determined at 10 per cent (plus applicable surcharge and health and education cess—Refer Note 2) without indexation.

However, as per the fourth proviso to section 48 of the IT Act, benefit of indexation of cost of acquisition under second proviso to section 48 of the IT Act, is not available in case of bonds, debentures, except capital indexed bonds. Accordingly, long term capital gains arising to the bond holders, should be subject to tax at the rate of 10 per cent, computed without indexation, as the benefit of indexation of cost of acquisition is not available in the case of debentures.

The above-mentioned rates would be subject to applicable treaty relief.

1.4 For FPI entities

As per section 115AD of the IT Act, long term capital gains on transfer of NCD by FPI are taxable at 10 per cent (plus applicable surcharge and cess). The above-mentioned rates would be subject to applicable treaty relief.

2. Tax on Short-term Capital Gains

Short-term capital gains are chargeable to tax as per the applicable general tax rates (discussed in Note 1 and Note 2 above).

In case of FPI, as per section 115AD of the IT Act, short term capital gains on transfer or sale of NCDs are taxable at the rate of 30 per cent (plus applicable surcharge and health and education cess –Refer Note 2).

Note 5: Relevant definitions under the IT Act

- a) "Securities" shall have the same meaning as assigned in section 2(h) of the Securities and Contracts (Regulation) Act, 1956, which, inter alia, includes:
 - shares, scrips, stocks, bonds, debentures, debenture stock or other marketable securities of a like nature in or of any incorporated company or other body corporate;

- derivative;
- units or any other such instrument issued to the investors under any mutual fund scheme; and
- rights or interest in securities;

For the purpose of section 112 of the IT Act:

- "Listed securities" means the securities which are listed on any recognized stock exchange in India.
- "Unlisted securities" means securities other than listed securities.
- b) "Zero coupon bond" means a bond-
 - issued by any infrastructure capital company or infrastructure capital fund or public sector company [or scheduled bank] on or after 1 June 2005;
 - in respect of which no payment and benefit is received or receivable before maturity or redemption from infrastructure capital company or infrastructure capital fund or public sector company [or scheduled bank]; and
 - which the Central Government may, by notification in the Official Gazette, specify in this behalf.

Note 6: Amendments in the withholding tax provisions

Section 139A(5A) requires every person from whose income tax has been deducted under the provisions of chapter XVIIB of the IT Act, to furnish his PAN to the person responsible for deduction of tax at source.

As per provisions of section 206AA of the IT Act, the payer would be obliged to withhold tax at penal rates of TDS in case of payments to investors who have not furnished their PAN to the payer. The penal rate of TDS is 20 per cent or any higher rate of TDS, as may be applicable, plus applicable surcharge and health and education cess.

Section 206AA of the IT Act to provides that the provisions shall not apply to non-residents in respect of payment of interest on long-term bonds as referred to in section 194LC and any other payment subject to such conditions as may be prescribed.

Further, the CBDT, vide its notification dated 24 June 2016, has clarified that the provisions of section 206AA shall not apply to non-residents in respect of payments in the nature of interest, royalty, fees for technical services and payment on transfer of capital assets provided the non-residents provide the following information to the payer of such income:

- Name, email-id, contact number:
- Address in the country or specified territory outside India of which the deductee is a resident;
- A certificate of his being resident in any country or specified territory outside India from the government of the other country or specified territory if the law of that country or specified territory provides for issuance of such certificate;
- Tax Identification Number of the deductee in the country or specified territory of his residence and in a case, no such number is available, then a unique number on the basis of which the

deductee is identified by the Government of that country or the specified territory of which he claims to be a resident.

Further, the FA, 2021 has introduced a new section for punitive withholding tax rate for non-filers of return of income.

As per section 206AB of the IT Act, inserted by the FA 2021, with effect from 1 July 2021, payments made to specified persons will be subject to TDS at rate which is higher of the following:

- twice the rate specified in the relevant provision of the Act; or
- twice the rate or rates in force; or
- the rate of 5%

In cases, where both section 206AA and section 206AB are applicable, taxes shall be deducted at higher of the rate prescribed under both the sections.

For the purpose of this section, specified person means any person-

- Who has not filed an income-tax return for two preceding AYs relevant to the previous years immediately prior to the previous year in which the tax is required to be deducted and the prescribed time limit to file the income-tax return has expired;
- The aggregate amount of TDS exceeds INR 50,000 or more in each of these previous years

However, the provisions of this section will not apply on a non-resident who does not have a permanent establishment in India.

Note 7: Other Provisions

No income tax is deductible at source from income by way of capital gains arising to a resident shareholder under the present provisions of the Act. However, as per the provisions of Section 195 of the Act, any income by way of capital gains payable to non-residents may be subject to withholding of tax at the rate under the domestic tax laws or under the applicable Double Taxation Avoidance Agreement (DTAA), whichever is beneficial to the non-resident, unless a lower withholding tax certificate is obtained from the tax authorities.

However, the non-resident investor will have to furnish a certificate of his being a tax resident in a country outside India and a suitable declaration for not having a fixed base/ permanent establishment in India, to get the benefit of the applicable DTAA and such other document as may be prescribed as per the provision of section 90(4) of Act.

Pursuant to amendment in section 206AA of the Act read with Rule 37BC of Rules, requirement of quoting permanent account number (PAN) in case of certain specified income is eliminated by maintaining specified documents as mentioned in the said Rule.

Note 8: Other Notes

- a) The above Statement sets out the provisions of law in a summary manner only and is not a complete analysis or listing of all potential tax consequences of the purchase, ownership and disposal of debentures.
- b) The stated benefits will be available only to the sole/ first named holder in case the debentures are held by joint holders.

- c) In respect of non-residents, the tax rates and the consequent taxation mentioned above shall be further subject to any benefits available under the applicable DTAA, if any, between India and the country in which the non-resident has fiscal domicile.
- d) This Statement does not discuss any tax consequences in the country outside India of an investment in the Debentures. The subscribers of the Debentures in the country other than India are urged to consult their own professional advisers regarding possible income tax consequences that apply to them.
- e) The above Statement covers only certain relevant direct tax law benefits and does not cover any indirect tax law benefits or benefit under any other law.
- f) The above Statement of possible tax benefits is as per the current direct tax laws relevant for the Assessment year 2022-23 i.e. Financial Year 2021-22. Several of these benefits are dependent on the Company or its Debenture Holders fulfilling the conditions prescribed under the relevant tax laws.
- g) This statement is intended only to provide general information to the investors and is neither designed nor intended to be a substitute for professional tax advice. In view of the individual nature of tax consequences, each investor is advised to consult his/her own tax advisor with respect to specific tax consequences of his/her investment in the Debentures of the Company. No assurance is given that the revenue authorities/courts will concur with the views expressed herein. Our views are based on the existing provisions of law and its interpretation, which are subject to changes from time to time. We do not assume responsibility to update the views consequent to such changes.
- h) This Statement does not cover analysis of provisions of Chapter X-A of the Act dealing with General Anti- Avoidance Rules and provisions of Multilateral Instruments.

SECTION IV-ABOUT OUR COMPANY

INDUSTRY OVERVIEW

Unless noted otherwise, the information in this section has been obtained or derived from industry sources, such as CRISIL – NBFC Report October 2021, and government publications, such as RBI Monetary Policy Report, October 2021 and the RBI Bi-monthly Monetary Policy Statement, 2021-22 (October) and India Economic Survey –Volume II (2020-21). The information in this section has not been independently verified by us, the Lead Managers or any of our or their respective affiliates or advisers. The information may not be consistent with other information compiled by third parties within or outside India. Industry sources and publications generally state that the information contained therein has been obtained from sources it believes to be reliable, but their accuracy, completeness and underlying assumptions are not guaranteed, and their reliability cannot be assured. Industry and government publications are also prepared based on information as of specific dates and may no longer be current or reflect current trends. Industry and government sources and publications may also base their information on estimates, forecasts and assumptions which may prove to be incorrect. Accordingly, investment decisions should not be based on such information. Figures used in this section are presented as in the original sources and have not been adjusted, restated or rounded-off for presentation in this Draft Prospectus.

Global Economy

Economic activity accelerated in major advanced economies (AEs) and emerging market economies (EMEs) in Q2:2021, but faltered in Q3, with most economies yet to return to their pre-pandemic levels. Sustained policy support, easing of restrictions and vaccination supported a strong pick-up in consumer spending. Employment remains below the pre-pandemic level and the Federal Reserve (Fed)'s goal of maximum employment, beset with hiring difficulties and labour supply shortages. Incoming data for Q3 also suggest that the momentum of growth may have moderated – consumer sentiment plummeted in August to its lowest level in nearly a decade due to surging delta variant infections and inflation concerns, before rising marginally in September. The manufacturing PMI eased in July due to persistent supply side frictions but improved in the next two months even as the rising infections caseload weighed on the outlook.

Significant progress on vaccination, together with falling rates of incidence, boosted consumer and business sentiments, and brightened the prospects for domestic demand and employment. An examination of key macroeconomic indicators of BRICS economies reveals that the macroeconomic performance of India is likely to remain resilient in 2021 when compared with most other counterparts.

The multi-speed economic recovery across countries is becoming increasingly susceptible to renewed bouts of rapid spread of infections. There has been a perceptible slowdown of economic activity across the globe in recent months, particularly in Asia. Inflation remains high across the world, with supply disruptions becoming more widespread. There is a risk that above target inflation may persist longer than anticipated in several economies. The pervading threat of the delta variant has led monetary authorities – that had earlier signaled unwinding – to be on hold, while incremental inflationary pressures have made others signal a sooner unwinding.

(Source: RBI Monetary Policy Report, October 2021 - https://rbidocs.rbi.org.in/rdocs/Publications/PDFs/MPRO08102021A0391DC82DBF4F78BA600399F12356EA. PDF)

Domestic economic activity is gaining traction with the ebbing of the second wave. The substantial acceleration in the pace of vaccination, the sustained lowering of new infections and the coming festival season should support a rebound in the pent-up demand for contact intensive services, strengthen the demand for non-contact intensive services, and bolster urban demand. Monetary and financial conditions remain easy and supportive of growth. Capacity utilisation is improving, while the business outlook and consumer confidence are reviving. The broadbased reforms by the government focusing on infrastructure development, asset monetisation, taxation, telecom sector and banking sector should boost investor confidence, enhance capacity expansion and facilitate crowding in of private investment. The production-linked incentive (PLI) scheme augurs well for domestic manufacturing and exports.

(Source: RBI Bi-monthly Monetary Policy Statement, 2021-22 Resolution of the Monetary Policy Committee –

The Indian Economy-Macroeconomic Outlook

Domestic economic activity is normalising after the ferocious second wave retarded momentum. The outlook remains overcast by the future path of the pandemic; the accelerated pace of vaccination and release of pent-up demand provide an upside to the baseline growth path. Headline inflation has fallen back into the tolerance band and the trajectory is expected to be driven by supply-side factors. A faster resolution of supply chain disruptions, good food grains production and effective supply management could cause inflation to undershoot the baseline, contingent on the evolution of the pandemic and the efficacy of vaccines.

(Source: RBI Monetary Policy Report, October 2021 - https://rbidocs.rbi.org.in/rdocs/Publications/PDFs/MPRO08102021A0391DC82DBF4F78BA600399F12356EA. PDF)

After an estimated 7.7 per cent pandemic-driven contraction in 2020-21, India's real GDP is projected to record a growth of 11.0 percent in 2021-22 and nominal GDP by 15.4 per cent. These conservative estimates reflect upside potential that can manifest due to the continued normalisation in economic activities as the rollout of Covid-19 vaccines gathers traction. This will further be supported by supply-side push from reforms and easing of regulations, push to infrastructural investments, boost to manufacturing sector through the Productivity Linked Incentive Schemes, recovery of pent-up demand for services sector, increase in discretionary consumption subsequent to roll-out of the vaccine and pick up in credit given adequate liquidity and low interest rates. This path would entail a growth in real GDP by 2.4 percent over the absolute level of 2019-20 – implying that the economy would take two years to reach and go past the pre-pandemic level. These projections are in line with IMF estimate of real GDP growth of 11.5 per cent in 2021-22 for India and 6.8 per cent in 2022-23. India is expected to emerge as the fastest growing economy in the next two years as per IMF.

(Source: India Economic Survey - Volume II (2020-21), Chapter 1, Ministry of Finance https://www.indiabudget.gov.in/economicsurvey/doc/vol2chapter/echap01_vol2.pdf)

NBFCs Review and outlook

NBFC segment to grow at 6-7% in fiscal 2022, with revival in the economy

Despite second wave, growth looking up for NBFCs



Source: RBI, National Housing Bank, Ministry of Finance, Company reports, CRISIL Research

According to the provisional estimates released by the National Statistical Office, India's GDP contracted 7.3% (in real terms) in the previous fiscal, after having grown 4.0% in fiscal 2020. The second Covid-19 wave has thrown cold water over the Indian economy that was beginning to warm up after the most severe contraction since Independence. The rash of afflictions that followed forced lockdown in states, hurting consumer and business

confidence yet again. Mercifully, the second wave has abated now. Consequently, CRISIL estimates GDP growth for India at 9.5% for the current fiscal.

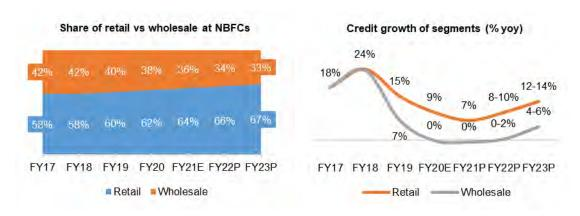
NBFC segment which stood at Rs 23.75 trillion in fiscal 2021 (excluding PFC and REC) is expected to grow at 6-7% in fiscal 2022. This is mainly led by growth in retail segments like Housing, Auto, Gold which have performed well even in previous fiscal. After surpassing pre-Covid level disbursements in Q4 of fiscal 2021, disbursements declined by 50% in Q1 of fiscal 2022, across asset classes due to Covid-19 second wave. However, the government was able to restrict the impact to first quarter alone with effective state-wide lockdowns and increased vaccination efforts. Players have been mentioning about pick-up in the disbursements after July 2021.

Lower interest rates, improving vaccination progress, rapid revival in the economy is expected to drive the consumer demand in rest of the quarters leading to a healthy growth of the NBFCs this fiscal. Fiscal 2023 is expected to fare better at 9-10% growth with support from wholesale segment as well.

NBFCs logged a healthy CAGR of 14% over fiscals 2016 to 2020. However, their book grew at a slower rate of 6% during fiscal 2020 mainly due to the liquidity and funding shortages that started after the IL&FS default in mid of fiscal 2019 and continued during fiscal 2020. With the outbreak of Covid-19, the growth in the loan book slowed down to 4% in fiscal 2021. While first quarter of fiscal 2021, witnessed almost negligible disbursements.

Retail segment, which showed resilience in fiscal 2021 to drive growth again this fiscal

Retail segment gaining share due to risk averseness by the lenders



Note: 1) Retail includes housing, auto, gold, microfinance, personal loans, consumer durables and education 2) Wholesale includes MSME, real estate and large corporate, infrastructure (excluding PFC and REC) and construction equipment

Source: Industry, CRISIL Research

The retail segment is again expected to support NBFC sector growth by growing at 8-10% in fiscal 2022 as against muted growth in the wholesale segment. The segment is expected to gain market share of 67% by the end of fiscal 2023, from 64% as of fiscal 2021. After NBFC crisis, the growth in the NBFC segment has been mainly led by retail segment, while wholesale segment has shown muted performance in both fiscal 2020 and 2021.

Housing finance: While double-digit growth looked probable this fiscal, the second Covid-19 wave impacted disbursements in the first quarter. NBFCs reported first-quarter disbursements declined 40-60% compared with the fourth quarter of the previous fiscal. However, with the income levels of salaried customers largely intact and home loan rates remaining low, disbursements rebounded after June 2021. With visible recovery across most sectors, disbursements are expected to increase further in the rest of the fiscal. NBFC housing credit is expected to grow at 8-10% this fiscal. With the economy improving further, credit is expected to grow 9-11% in fiscal 2023.

Auto finance was affected due to the second wave, with partial lockdowns and disruptions in economic activity in the first quarter, affecting vehicle sales across segments. However, we believe a gradual improvement in consumer confidence and a pickup in economic growth will revive vehicle sales in subsequent quarters, led by new and used

PV, and new CV segments. With improvement in overall economic scenario, financiers are expected to increase LTVs across vehicle segments. This along with improving collections will result into an overall book growth of 6-7%. NBFC book is expected to show a slower growth at 4-5% as asset quality concerns in Q1 of fiscal 22 will weigh on overall growth as well as stiff competition from banks. Lenders will remain cautious towards riskier segments like used CVs, three-wheelers and two-wheelers resulting into a relatively slower growth.

Gold loan finance is expected to continue to grow in fiscal 2022. Also, reduced household earnings and unforeseen medical expenses amid the pandemic over the past 16 months or so have spurred demand for gold loans to bridge cash-flow shortages. Borrowers have also found it easier to secure credit for their personal and business needs by pledging gold jewellery at a time when lenders have turned more cautious and traditional funding avenues have dried up. As a result, the books of gold loan NBFCs will grow 14-16% in the current fiscal.

Microfinance segment was worst hit by second wave as disbursements declined similar to Q1 of fiscal 2021 as lockdowns were imposed severely impacting collections. Most of the players saw their book decline in Q1 of fiscal 22 as incomes were impacted amid restrictions across most of the states. However, collections have improved to beyond 90% levels since July 2021 which will result into higher disbursements in rest of the fiscal driving microfinance loan book by ~10% in fiscal 2022. Growth will however be lower for the second year in a row as compared to the high growth experienced prior to fiscal 2021.

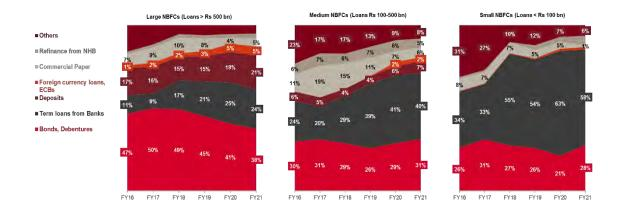
MSME: The segment is expected to witness a gradual improvement in demand amid faster economic growth reviving the financing to MSMEs in the latter 9 months of fiscal 2022. CRISIL Research expects the outstanding book of NBFCs in the MSME segment to grow at 5-7% in fiscal 2022. We expect that since the economy will be back on track in the latter half of the fiscal 2022, unsecured loans will gain back their traction and witness relatively higher growth rates. However, non-banks will be wary of funding given the already existing stress and thus will witness moderate growth rates.

Real estate and Corporate: Lower disbursements resulted in negative 5-7% growth at NBFCs in fiscal 2021. Going forward, the wholesale segment at NBFCs is estimated to witness a further decline on account of stress in the real estate and corporate sectors. In addition, many players have announced strategies to reduce their exposure to real estate segment.

Infrastructure including PFC and REC: This segment is likely to register growth of 10-11% this fiscal dominated by PFC and REC, which will continue to clock high growth rates of 11-12%. Growth to be supported by investments in the Power and Renewable sector and remaining disbursements under Atmanirbhar scheme. Disbursements will continue to see strong growth aided by the 1.35 trillion Atmanirbhar Bharat package of which a combined amount of ~800 billion was disbursed by PFC and REC in FY21, and the remaining ~500 billion will be disbursed in this fiscal.

Banks continue to gain share in borrowing mix of NBFCs

Bonds, debentures remain largest source of funds for large NBFCs, while small NBFCs depend on term loans



Source: Company Reports, CRISIL Research

Large NBFCs (with loan book > Rs 500 billion) are largely dependent on bonds & debentures for their funding requirements, due to strong performance as well as market presence for these NBFCs. However, after NBFC crisis in fiscal 2019, the share of bonds in the borrowing mix has been declining and currently stood at 38% in fiscal 2021, compared to 50% in fiscal 2017.

Meanwhile medium sized NBFCs and small NBFCs largely depend on term loans as their principal source of borrowing mix. In addition, majority of the small NBFCs are non-deposit taking. Share of term loans increased rapidly in small and medium NBFCs after the crisis, which hit these NBFCs the hardest, compared to large NBFCs.

Liquidity issues in the domestic market have led to some large NBFCs tapping overseas funding options through the external commercial borrowing (ECB) route, leading to ECBs holding a 5% share in borrowing mix compared to 2% in fiscal 2017.

In addition, short term borrowings from commercial paper have been reducing across all NBFCs and are being replaced by borrowings from NHB (in case of HFCs) and short term loans from banks.

Going forward, bank funding to NBFCs is expected to continue, given the higher liquidity with banks and the limited lending opportunities until growth revives. This will result in banks gaining further share in borrowing mix across all NBFCs.

Bank funding to NBFCs 9% 7% 6% 5% 596 506 5% FY15 FY16 FY17 FY18 FY19 FY20 FY21 Banks lending to NBFCs (Rs billion) Share of lending to NBFCs in overall bank exposure

Lending to NBFC gained share banks' credit exposure

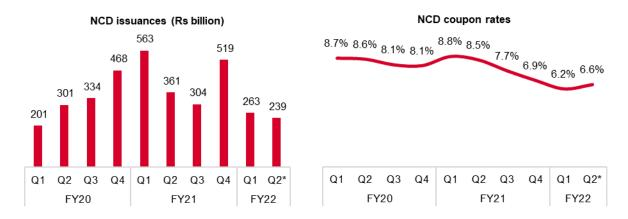
Source: Company Reports, CRISIL Research

Lending to NBFCs gained share in the overall banking exposure to 9% in fiscal 2021 compared to 5% prior to fiscal 2017, where most NBFCs tapped bonds and debentures.

NCD issuances slowed down after Covid-19 second wave

NCDs raised sharply in fiscal 2021, especially in the first half due to the schemes announced following the first wave of the pandemic, such as the targeted long-term repo operations and partial credit guarantee. Even small and medium NBFCs that did not have strong parentage raised funding through the NCD route. Issuances increased by more than 33% in fiscal 2021. With reducing coupon rates and sharp revival in the economy, NCD issuances reached Rs 519 billion in Q4 of fiscal 2021.

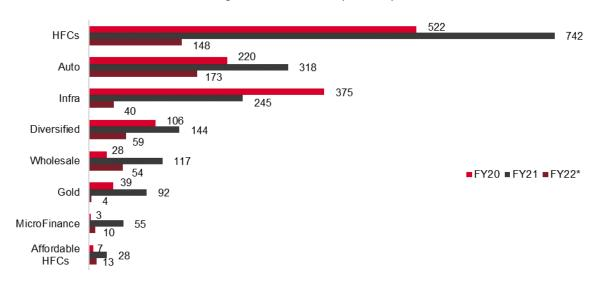
NCD issuances increased by 33% in fiscal 2021



Note: Q2 FY22 as of September 2021 Source: BSE, CRISIL Research

Retail segments led the NCD issuances in fiscal 2021

Segment wise issuances (Rs billion)



Note: Q2 FY22 as of September 2021 Source: BSE, CRISIL Research

Retail segments which performed better in fiscal 2021, despite Covid-19, were the highest in raising NCDs. Housing and Auto players like HDFC Ltd, LIC housing, Shriram Transport Finance, Bajaj Finance Ltd led the issuances. In addition, Infrastructure finance segment also raised funds led by Power Finance Corporation (PFC) and Rural Electrification Corporation (REC).

Large and medium players benefitted from lower cost of funds in fiscal 2021

RBI has effectively intervened in fiscal 2021, when the economy was hit the hardest due to Covid-19, with multiple measures like liquidity support and repo rate cuts. Till date in the current fiscal as well, the Monetary Policy Committee (MPC) has continued its accommodative stance and kept interest rates lower. With repo rate cuts, cost

of funds declined by 70-80 bps for large and medium NBFCs in fiscal 2021, however smaller NBFCs were unable to gain this advantage due to risk profile of the segments and the credit rating of the company.

Historically, borrowing costs, yields and spreads varied significantly across large, medium and small NBFCs. Large NBFCs were able to attain funds at lower costs and had the ability to pass on the benefit to the customers, resulting in lower spreads. However, smaller NBFCs had to keep yields much higher than the costs due to higher credit costs they incur on a regular basis due to higher GNPAs.

In addition, credit costs increased for large players in fiscal 2021 due to higher deterioration in the wholesale segment, which led to fall in return on average assets (RoA).

Securitisation deals return, but still at half of pre-pandemic mark

Securitisation deals gained traction in June 2021 after a subdued April and May, boosting the volume for the first quarter of this fiscal by nearly three times on-year to Rs 20,000 crore. However, this was still only half of the prepandemic average. Volumes in the first quarter of the last fiscal were muted due to a sharp impact on collections because of moratorium and the stringent lockdown across India.

Interest in securitisation transactions was rekindled in June 2021 as the Covid-19 caseload reduced. Several transactions under discussions moved ahead and were consummated. Investors such as foreign banks, private banks, public sector banks, and mutual funds continued to mark their presence through cherry-picking of investments in securitised assets through either pass-through certificates (PTCs) or direct assignments (DAs).

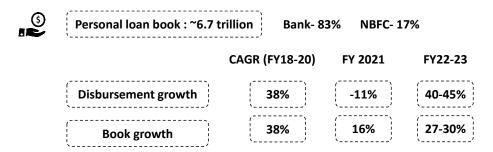
While CV loans remained the main draw in asset-backed securitisation (ABS), transactions backed by gold and business loans also found favour. Cumulatively, ABS transactions comprised 47% of securitisation volume. On the other hand, mortgage-backed securitisation (MBS), accounting for 53% of volume, saw interest across private and public sector banks. Interestingly, in some transactions, HFCs invested in the assets of other HFCs.

A continuation of the traction in securitisations in the foreseeable future will be contingent on the steps taken to contain the pandemic, withdrawal of containment measures, and a pickup in business activity. Another factor impacting the securitisation volume will be the severity of asset-quality issues cropping up in issuer portfolios across asset classes.

Personal loan:

Personal loan industry to show healthy recovery in fiscal 22 after remaining subdued last fiscal

Overall personal loan book to increase by a healthy 25-30% backed by a robust 50-55% improvement in disbursement.



Source: CRISIL Research, Credit Bureau

Personal loan market saw signs of recovery in Q3 & Q4 of fiscal 21 before being hit by second wave of COVID in Q2 of fiscal 22. Overall personal loan book increased by ~16% in fiscal 21 while it remained almost stagnant in Q1 of fiscal 22 as disbursements dropped ~70% amidst lockdowns imposed across states. Disbursements were still higher compared to Q1 of last fiscal when a nationwide lockdown was imposed, resulting into a flattish growth. Collections saw a big impact as closures and rapid transmission of the virus led to staff not being available at

branches. However, the situation since June improved swiftly as restrictions were lifted and normalcy resumed. Lenders have also started to again focus on disbursements as they had adopted a cautious approach amid the uncertainty and were only targeting collections. We expect overall personal loan book to increase by a healthy 25-30% backed by a robust 50-55% improvement in disbursement.

- Growth to revive with disbursements recovering back to pre-COVID levels
- Increasing size of small ticket loans (<1 lakh) by borrowers in lower age bracket to drive growth for NBFCs
- Rising digital penetration driven by new age Fintechs to result into further penetration of low ticket size loans
- Share of Tier II & below towns/cities constantly on a rise; higher focus of NBFCs in these areas to drive incremental growth

NBFCs and Fintech's driving ticket sizes lower

• Share of small ticket personal loans (STPL) increasing in overall NBFC book



Source: CRISIL Research, Credit Bureau

With the advent of Fintech's and NBFCs penetrating more to remote markets, share of small ticket size loan (STPL) is gradually increasing. STPL are loans below 1 lakh, the share of which increased from 15% in fiscal 2018 to ~20% in fiscal 21 and further to ~22% as on June 2021. NBFCs dominate the STPL segment with a share of ~65% while banks have a higher share in high ticket segment. This is also evident from the average ticket size for banks increasing to above Rs 3 lakhs while that for NBFC dropped by around 40% over last 4 years. This is mainly due to emergence of Fintech's over the last 2-3 years.

Fintech firms have been expanding in the personal loan segment rapidly by offering loans to younger, low-incomeand digital-savvy customers with insufficient credit history, but with credit needs of small ticket size and smaller
duration loans. The loan size offered is as low as Rs 15,000- 20,000 offered to aspirational customers looking to
purchase the latest gadgets or to new customers for meeting their immediate cash needs. Fintech's, especially, are
relying on use of mobile phone data as a source of customer data to assess credit score. Fintech are building advanced
algorithms that analyse mobile phone data to offer specific insights into a customer's liquid cash flows as well as
repayment history, along with his spending habits. Over the years, NBFCs and Fintech's have strengthened their
risk management processes and data analytics capabilities. Stringent underwriting norms and monitoring
mechanisms have also been reinforced. Most of the players have been investing in in risk analytics and technology
to further de-risk their exposure to risk assets.

Fintech

The global fintech ecosystem

Fintech industry poised for growth

- India's fintech industry is still largely skewed towards payments. Lending is a relatively smaller segment
- Proactive regulation and government initiatives has enabled adoption and growth of fintech ecosystem. Also, COVID and lockdown has further pushed for contact less payments.

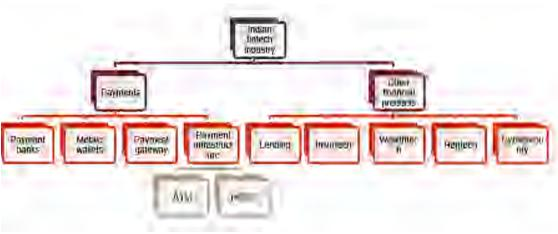
- Favorable young demographics and well penetrated wireless technology are key drivers for future growth
 of the fintech ecosystem
- Surging transaction volumes in the space is a strong indicator of adoption of newer technologies. Within the wireless segment, wallets continue to lose share as integrated payment offerings such as Google Pay and Amazon Pay gain ground.

Digital payment and lending

Indian fintech market raced ahead in COVID times- Payments leading the baton......

The Indian fintech market has seen the emergence of a few dominant segments by offering technology-led innovations to improve customer experience and engagement, and drive operational efficiency. It is broadly categorized into payments and other financial products which includes lending, InsureTech, WealthTech etc. Within this space, digital payments has progressed considerably while the lending space is still evolving. The demonetisation drive launched in November 2016 followed by COVID 19 have been the key drivers of exponential growth in digital transactions.

Segment wise breakup of Indian Fintech Industry



Source: CRISIL Research

Some of the key product innovations in the digital payment space in India include:

- **QR code:** Quick response code based payments are gaining popularity because they can be used to pay for commodities as well as services and can be scanned from both paper and screen.
- **UPI:** The launch of UPI by the NPCI has resulted in the roll-out of interoperable payment services amongst fintechs and incumbent institutions, leading to the widespread adoption of digital payments across merchants and customers
- Contact less payment: The near field communication (NFC) feature, coupled with magnetic secure transmission (MST) technology, allows customers to pay via their contact less credit or debit card through the 'Tap and Pay' feature on mobile applications by tapping on the POS terminal.
- **SMS-based payment:** An SMS payment link sent by a merchant is used to pay for product or services especially for services preferring advance payment for booking or reservations.

NPCI is an umbrella organisation set up by banks under the guidance of the Reserve Bank of India and is de-facto responsible for all retail payments done in India. It acts as an intermediary for processing of multiple modes of digital payments such as IMPS, UPI, Bharat Billpay, among others. These digital payment products along with the various modes discussed are built on the strong roots of the underlying digital infrastructure.

The future of payments

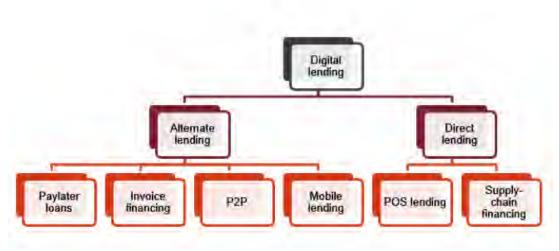
For India's digital payments to reach new heights it is imperative to have a robust backend payment infrastructure. This covers the government's initiatives such as common service centers as well as individual financial service players' internal systems. Further, a move from B2C and C2C to B2B, government to customer and customer to government could also be the next steps.

A major bottleneck for the digital payments industry is the thin margins to operate on, given the severe competition and cashback-driven market. A possible way out could be bundling digital payments with other FS products such as lending to unleash strategic synergies.

Emerging trends in digital lending

The new-age technology-driven alternate lenders use artificial intelligence (AI) and machine learning (ML) techniques to improve customer experience and compete with the traditional lending value chain. Technological advantages help incorporate alternate data for credit underwriting and adopt sophisticated risk management solutions reducing costs and improved operational efficiency. Covid-19 is an inflection point for a surge in contactless and paper-less lending and has tracked digital transformation in the lending industry, similar to how demonetisation catapulted digital payments in India.


Digital lending industry in India includes 2 parts- alternate lending and digital lending:



Source: CRISIL Research

- Direct lending includes entities that lend their own capital, these are either registered as NBFCs or have
 tie up with these entities. In India, multiple direct lending models are emerging, with lending based on
 borrowers working capital, unsecured and short term loans.
- Alternate lending refers to the lending practice that happens outside a traditional banking institutions. Some non-bank lenders operate online using peer to peer model, also referred to as market place lending that connects business owners seeking capital with established investors willing to provide it. Alternative lenders have been growing rapidly, with a steady infusion of investment, both globally and in India, serving as testimony to the huge market potential this sector holds.

Traditional process surpasses the fintech-led process of SME lending



FinTech companies aggregate large amounts of data into machine learning algorithms to make a credit decision in as little as a few hours and assess the creditworthiness of the applicant. They are able to quickly and easily gather transactional data from multiple data sources. This data helps them get a clearer picture of financial stability and creditworthiness which results in enabling the deserving borrowers get easier and faster access to funds.

The Fintechs harness the power of technology through innovations:

KYC and documents: The video KYC has been permitted by the RBI which has facilitated faster loan processing. Also, there are several FinTech players offering innovative solutions for collecting bank statements, tax returns making the entire process smooth and faster.

Alternate lending score: Alternate credit scoring goes beyond the traditional parameters set by credit scoring agencies and is beneficial especially to ones who are new to credit. Since there is no sufficient data available to assess their creditworthiness, the traditional lenders simply reject their loan applications. But, FinTech companies use alternate credit scoring mechanism to assess the potential consumer's digital footprints to determine the creditworthiness. This may include data collected from electricity and telephone providers and also financial services like insurance players and the mutual fund industry. Various data points from mobile phones are accessed such as spending and transaction data, top up details, travel history, e commerce transaction details, wallet spend etc. Because alternate credit scoring mechanism taps into a wider spread of information, the credit scores are more holistic in nature.

Social Media: Tracing digital footprints on social media gives an accurate picture of the characteristics, behavior, background, integrity, hobbies, aspirations, likes, etc. about a borrower. This information is good enough data to determine the borrower's intentions and ability to repay the loan.

With the help of the above mentioned tools, Fintechs are able to accurately evaluate the credit worthiness of the applicants. These FinTech startups have successfully surpassed the traditional method of lending to provide faster, cheaper, and flexible personal loans.

The alternative way forward

On the back of the expanding financial inclusion, alternative lending is expected to see continuing uptrend. The major challenge, however, is of data privacy given the use of non-traditional data points for credit underwriting processes. These also possess heavy reliance on AI and ML algorithms, possibly running a risk of model biases. From a growth perspective, the MSME sector is expected to gain prominence to serve a wider customer and information base.

Favorable demographics is another major factor contributing to the growth

According to TRAI subscription report for March-21, India's wireless broadband subscriber base stands at ~756 million, of which around 710-715 million are expected to be on 4G networks (and remaining on 3G). This leaves around 400 million subscribers as non-data users constituting over 35% of wireless subscriber base. Of this 400 million, around 250-300 million are expected to be active 2G subscribers from rural regions using legacy feature phones who the telcos are likely to focus on retaining/upgrading going forward.

Also nearly 70% of the active internet population in India are daily users. Nine out of 10 internet users in urban India access internet at least once a week.

Proactive regulatory support

The government and regulators have been pushing for a cash less-economy ever since demonitisation in November 2016. The fintech industry has been equally supportive by technological innovations. Also, the government has been involved by way of its targeted regulatory policies. While demonitisation indirectly pushed forward the digital transformation, initiatives such as Digital India, Pradhan Mantri Jan Dhan Yojana (PMJDY), mandatory electronic payment for businesses with turnover above Rs 50 crore and several others have contributed to the industry's growth.

The Reserve Bank has announced the opening of first cohort under the Regulatory Sandbox (RS) with 'Retail Payments', as its theme. The adoption of 'Retail Payments' as the theme is expected to spur innovation in digital payments space and help in offering payment services to the unserved and underserved segment of the population. Testing of products under the RBI's regulatory sandbox, which was delayed on account of COVID-19 pandemic, has commenced, with two entities starting the 'test phase' with their products.

In addition to this, The RBI in October 2017 issued directions for NBFCs that operate P2P lending platforms, according to which no NBFC can start or carry on the P2P business without obtaining a certificate of registration, along with other mandatory requirements for registration.

Rgulation/ development/ incentive	Summary
Sandbox	A regulatory sandbox is a framework that allows for live-testing of new products or services in a controlled environment. Sandboxes can test the product's viability without the need for a larger and more expensive rollout. If the product appears to have the potential to be successful, the product might then be authorised and brought to the broader market more quickly. Finally, if concerns are unearthed while the product is in sandbox, appropriate modifications can be made before the product is launched more broadly
P2P lending	P2P lending is a form of crowd funding used to raise loans that are paid back with interest by bringing together people who need to borrow, from those who need to invest. It can be defined as the use of online platform that matches lenders with borrowers to provide unsecured loans.

Other government support includes

Know-your-customer (KYC) reforms	 Video-based KYC as an option to establish customers' identity Non-compliant KYC accounts to continue making payments through mobile wallets 		
Driving financial inclusion	Initiatives such as GST, PMJDY		
Digital India	Initiative to push financial digital literacy		
Promoting innovation and competition in the industry	Initiatives such as Startup India, licence for payment banks		
Enhancing public awareness on digital payments fraud and scam via campaign through multiple channels	All authorised payment system operators are advised undertake targeted multi-linual campaigns by way of SMS, advertisment in print, visual media, etc to educ users on safe and secure use of digital payments		

Government initiative towards banking the unbanked population through PMJDY scheme has led to increased bank account penetration and connecting with rural India through the digital medium

Powered by the drive to mobilize account ownership among unbanked adults through the PMJDY, the proportion of persons joining the formal financial system by opening an account in a financial institution has more than doubled over 2011-2017. As of 2020, 86% of the country's population has a bank account.

Challenges faced by the Fintech Industry pertains mainly to the Security concerns

With the fast-growing technological advancements, cybercrime has become more sophisticated than ever. The onus is on fintech players and their partners to ensure that sufficient digital controls are in place to secure customers' trust. Market regulators are struggling to balance consumer needs of data security and data privacy with the industry's need for open data for insight generation. While ensuring data privacy is critical to safeguarding consumers' trust in the FS space, a hardline approach on data sharing has the potential to hamper the free flow of data crucial for creating innovative solutions.

By adopting global best practices such as real-time system health monitoring and deploying advanced security features, cloud providers can assist FS players in securing their customer data and mitigating risks. Despite the myriad benefits of cloud technologies for FS players, some key challenges such as data security, data protection and regulatory compliance remain. For instance, there is some apprehension in the FS industry about transferring key business and user data to public clouds, fearing a compromise on the cloud's security. In addition, there are regulatory restrictions in some countries for transferring customer data to the pubic cloud. A hybrid cloud adoption approach with a private cloud server for storing sensitive data and public cloud for non-sensitive data is emerging to address such issues. Going forward, as digitalisation gathers pace, the potential benefits of the cloud would be far greater for organisations to ignore, making it critical for them to promptly act on their cloud strategies.

Few other challenges includes managing regulatory uncertainties, re skilling people for the digital world etc.

Way forward

India has emerged as the fastest growing major economy in the world and an attractive investment hub. The achievement is a result of constructive economic reforms and a growing consumer base. The highly prospering financial sector in the country offers a huge potential for upcoming fintech players. The growth projection is based on progressive infrastructural reforms and proactive government policies.

COVID -19 has been a silver lining in many ways for acceptability of fintech world especially payments in India. The key factor that served as the barrier towards the growth was the density of the existing payment infrastructure. Also, individuals were inclined to consider digital payments in lieu of prevention to access their funds physically.

Having said that, the Indian Fintech ecosystem is on the cusp of a growth spurt with the government's bold and consistent initiatives to expand financial inclusion. However, there are a few potential concerns which may require focus before moving forward. These include data privacy, increasing reliance of AI and ML and consumer consent.

Credit card penetration in India

Based on an earnings update issued by Dhani Services Limited, the total working population in India is estimated to comprise approximately 750 million people. From the total working population, it is estimated that approximately 500 million people are registered with credit bureaus. From the people who are registered with credit bureaus, it is further estimated that there are approximately 60 million credit card users in India. Accordingly, it has been estimated that the market for the Dhani OneFreedom Card is approximately 440 million people.

OUR BUSINESS

Some of the information contained in the following discussion, including information with respect to our plans and strategies, contain forward-looking statements that involve risks and uncertainties. You should read "Forward-Looking Statements" on page 17 for a discussion of the risks and uncertainties related to such statements and also "Risk Factors" on page 19 for a discussion of certain factors that may affect our business, financial condition or results of operations. Our actual results may differ materially from those expressed in or implied by these forward-looking statements.

Our fiscal year ends on March 31 of each year, and references to a particular fiscal are to the 12 months ended March 31 of that year. Unless otherwise indicated, the financial information included herein is based on the Reformatted Financial Statements as at and for Fiscals 2021, 2020 and 2019, our Unaudited Interim Financial Statements as at and for the nine months period ended December 31, 2021. For further information, see "Financial Statements" on page 193.

Unless otherwise indicated, industry and market data used in the context of NBFCs in this section has been derived from the CRISIL Report prepared and issued by CRISIL.

In this section, unless the context otherwise requires, a reference to "our Company" is a reference to Dhani Loans and Services Limited on a standalone basis, while any reference to "we", "us" or "our" is a reference to Dhani Loans and Services Limited on a consolidated basis.

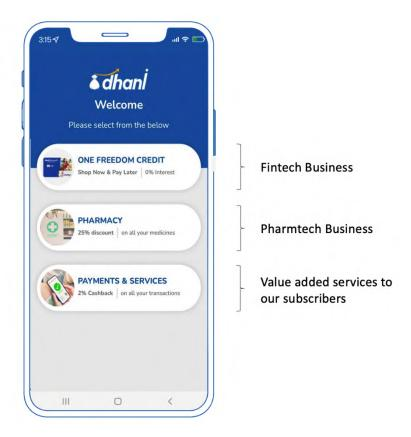
Overview

Our Company is a non-deposit taking systemically important NBFC registered with the RBI and a 100% subsidiary of Dhani Services Limited (formerly Indiabulls Ventures Limited), a listed Indian company.

We provide transaction finance to our customers through an array of product offerings on the Dhani App and also provide personal loans, secured and unsecured business loans to individual and corporates.

We are part of the Dhani group. Our Promoter, Dhani Services Limited (formerly Indiabulls Ventures Limited) is a consumer business that provides digital healthcare and digital transactional finance to its customers. Dhani Services Limited (formerly Indiabulls Ventures Limited) was incorporated in 1995.

Dhani Services Limited is a consumer business that operates its mobile application "Dhani" ("**Dhani App**") through which it provides digital healthcare and digital transactional finance to its' customers. Growing from a personal finance business to now offering a range of products across both healthcare and financial services, we believe that Dhani Services Limited has continually prioritized the need to design offerings made for current market environment while continuously analysing the need for new products as the market evolves. Set out below is an image representing the services offered by Dhani Services Limited through the Dhani App.



While Dhani Healthcare Limited, a subsidiary of Dhani Services Limited, undertakes the digital healthcare business for Dhani Services Limited, the digital transaction finance business is undertaken by us.

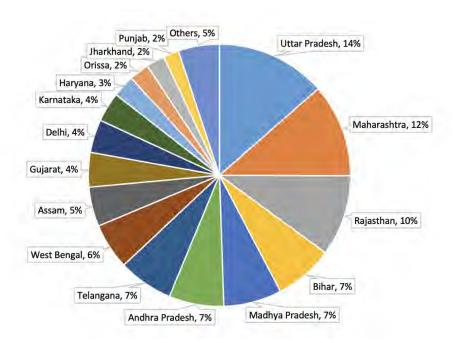
On the financial services front, customers can use the Dhani App to choose from a suite of products to help manage their financial needs on a daily basis. This includes managing all payments through the "Dhani Card" or "Dhani Wallet"; and access to personal finance through "Dhani Credit Line", for securing our customers and their families with personal and medical insurance, and for stock broking solutions.

Dhani OneFreedom Card



We believe that our Dhani OneFreedom Card is useful for customers as it is issued instantly upon application and serves as a convenient method to undertake everyday transactions, particularly for customers who may not have credit cards. We provide both digital and physical cards which are currently accepted by merchants.

A state-wise classification of the subscribers to the Dhani OneFreedom Card has been set out below.



As at December 31, 2021, we had approximately 2.42 million subscribers to the Dhani OneFreedom Card in over 700 cities and towns across India.

A chart representing the number of subscribers to the Dhani OneFreedom Card has been set out below:



The healthcare services on the Dhani App are undertaken by Dhani Healthcare Limited, a subsidiary of Dhani Services Limited, wherein customers are provided with access to doctors over instant video calls through "Dhani Doctor". "Dhani Doctor" is supplemented with "Dhani Medicines", which is aimed at delivering medicines to customers at their door-step.

As at December 31, 2021, our Company has disbursed loans to customers in over 700 cities in India through the Dhani App, enabling us to operate on a pan-India basis. Further, our Company has over 5,176 employees as at December 31, 2021.

We are a subscription-based technology company, operating in the transaction finance that is targeted toward a large and underserved population in India, offering them convenient daily transaction capabilities, with credit limits determined by an algorithm, based on their credit history on the digital platform. Our technology platform simply provides subscribers with access to credit, allowing them to carry out financial and payment transactions through the Rupay interface.

We believe, the Company is adequately capitalized and will continue operating with a focus to increase its customer franchise and at the same time operate at conservative gearing levels.

We have obtained a long-term credit rating of "IVR AA: Stable Outlook" from Infomerics for our bank facilities. These ratings signify a high degree of safety, regarding timely servicing of financial obligations and low credit risk. We have also received a rating of BWR AA/Stable from Brickwork Ratings for long term debt instruments/bank facilities & BWR A1+ for short term/ commercial papers. We have a long-term credit rating of "CARE A (CWD)" (under credit watch with developing implications) long-term debt instruments and bank facilities from CARE.

On a standalone basis, the loan book was ₹ 106,330.06 million as at March 31, 2019 and ₹ 41,603.77 million as at March 31, 2021. As on December 31, 2021 our loan book on a standalone basis amounted to ₹42,541.19 million.

We believe, the Company is adequately capitalized and will continue operating with a focus to increase its customer franchise and at the same time operate at conservative gearing levels.

Our borrowings on a standalone basis, as at December 31, 2021 and March 31, 2021 amounted to ₹17,357.94 million and ₹31,585.37 million, respectively. We rely on long-term and medium-term borrowings from banks; amongst others, including issuances of non-convertible debentures. We have a diversified lender base comprising public sector undertakings ("PSUs"), private banks, mutual funds, provident funds and others. We also sell down parts of our portfolios through securitization and/or direct assignment of loan receivables to various banks or mutual funds.

As at March 31, 2021, our gross NPAs as a percentage of our loan book was 10.26%, and our net NPAs as a percentage of our loan book was 2.50%. As of December 31, 2021, March 31, 2021, March 31, 2020 and March 31, 2019, our capital to risk (weighted) assets ratio was 67.41%, 58.24%, 58.92% and 37.70%, respectively.

Our consolidated revenue from operations decreased from ₹ 17,679.82 million in Fiscal 2019 to ₹ 11,491.44 million in the Fiscal 2021 at a CAGR of (19.38) %. We incurred a loss after tax of ₹ 1,158.26 million in Fiscal 2021 as compared to a loss after tax of ₹ 374.27 million in the Fiscal 2020 and a profit after tax of ₹ 3,845.16 million in Fiscal 2019. For the nine months period ending December 31, 2021, our total income was ₹7,772.88 million and our loss after tax for the period was ₹2,475.33 million.

Our key operating and financial metrics (on a consolidated basis) as at March 31, 2021, 2020 and 2019 are as follows:

	(₹ in million unless otherwise stated)		
	As at and for the year ended March 31,		
Parameters	2019	2020	2021
Balance Sheet			
Property, plant and equipment and other intangible assets	932.64	1,686.71	1,427.25
Investments	5,854.69	5,875.40	13,810.47
Cash and cash equivalents	9,496.89	19,909.14	10,140.84
Financial assets (excluding Cash and cash equivalents and	119,204.07	62,341.66	49,736.94
Investments) (1)			
Non-financial assets (excluding Property, plant and equipment and	2,519.11	7,468.86	7,992.07
other intangible assets) (2)			
Total Assets	138,007.40	97,281.77	83,107.57
Debt Securities	17,389.62	8,042.78	7,706.03
Borrowings (other than Debt Securities)	70,232.55	40,504.71	27,405.83
Subordinated liabilities	-	-	-
Financial liabilities (excluding Debt Securities, Borrowings (other	5,121.53	5,255.68	6,648.36
than Debt Securities) and Subordinated liabilities)(3)			
Current tax liabilities (net)	-	-	3.80
Provisions	359.94	268.46	229.36
Other Non-Financial Liabilities	426.97	616.39	183.60
Equity (equity share capital, other equity and non controlling	44,476.79	42,593.75	40,930.59
interests)			
Total liabilities and equity	138,007.40	97,281.77	83,107.57
Statement of Profit and Loss			
Total revenue from operations	17,679.82	26,790.26	11,491.44
Other income	72.47	46.55	275.50
Total Expenses	12,505.47	27,418.45	13,015.89
Profit/(loss) for the year attributable to the Shareholders of the	3,845.16	(414.77)	(1,115.91)
Company			
Profit/(loss) for the year to Non-controlling Interest	-	40.50	(42.35)
Other Comprehensive Income/(loss) to the Shareholders of the	(6.57)	73.06	18.77
Company			
Other Comprehensive Income/(loss) to Non-controlling Interest	-	1.30	-
Total Comprehensive Income/(loss) for the Year	3,838.59	(299.91)	(1,139.49)
Earnings per equity share			
Basic (₹)	76.37	(6.78)	(18.24)
Diluted (₹)	68.85	(6.78)	(18.24)
Cash Flow			
Net Cash flow from/(used in) operating activities (A)	(71,050.41)	55,242.16	12,144.18
Net Cash flow from / (used in) investing activities (B)	504.80	(2,737.47)	(8,051.36)
	70,618.32	(33,930.68	(13,852.88
Net Cash flow from/(used in) financing activities (C)	ĺ))
Net (Decrease)/ Increase in cash and cash equivalents	72.71	18,574.01	(9,760.06)
(D=A+B+C)			
Cash and cash equivalents at the beginning of the year (E)	1,254.18	1,326.89	19,900.90
Cash and cash equivalents at the end of the year $(D + E)$	1,326.89	19,900.90	10,140.84
Additional Information	<u> </u>		<u> </u>
Networth ⁽⁴⁾	44,353.72	40,934.06	39,484.97
	,	1 , 2	,,

	(₹ in million unless otherwise stated)		
	As at and for the year ended March 31		l March 31,
Parameters	2019	2020	2021
Assets Under Management	106,477.53	53,282.67	45,290.26
Interest Income (Including Treasury Income)#	15,585.22	24,892.70	9,761.44
Finance Costs	6,280.17	8,577.26	4,585.00
Impairment on financial instruments	1,035.06	8,964.98	1,841.20
Gross NPA (%) **	0.79%	1.71%	9.43%
Net NPA (%) ***	0.25%	0.66%	2.28%
CRAR - Tier I Capital (%)-Standalone##	37.12%	52.66%	58.24%
CRAR - Tier II Capital (%)-Standalone##	0.58%	6.27%	0.00%
Off Balance Sheet Assets-Loans Assigned	5,947.25	49,167.19	28,209.43
Total Debts to Total assets (5)	63.49%	49.90%	42.25%
Interest coverage ratio (Earnings before Interest and Tax / Interest	1.84	0.93	0.73
Expense)			

Notes:

- (1) Financial assets (excluding Cash and cash equivalents and Investments) = Bank balance other than Cash and cash equivalents + Derivative financial instruments + Receivables + Loans + Other financial assets.
- (2)Non-financial assets (excluding property, plant and equipment and other intangible assets) = Current tax assets (net) + Deferred tax assets (net) + Right-of-use assets + Other Non-financial assets + Assets held for Sale + Goodwill.
- (3) Financial Liabilities (excluding Debt Securities, Borrowings (other than Debt Securities) and Subordinated liabilities) = Derivative financial instruments + Trade Payables + Other financial liabilities.
- (4) Net Worth –has been computed as per Companies Act, 2013.
- (5)Total Debts to Total assets = (Debt Securities + Borrowings (other than Debt Securities)+Subordinated liabilities)/Total Assets
- **Gross NPA% = Gross NPA/(Assets Under Management).
- ***Net NPA% = (Gross NPAs less provisions for ECL on NPAs)/(Assets Under Management).
- # Interest Income (Including Treasury Income) = Interest Income + Dividend Income + Net gain/(loss) on fair value changes + Net gain on derecognition of financial instruments under amortised cost category.
- ## Computed in accordance with the RBI Master Directions.

Net Worth, Non-financial assets (excluding property, plant and equipment, other intangible assets and goodwill), financial assets (excluding cash and cash equivalents and investments, financial liabilities (excluding debt securities, borrowings (other than debt securities) and subordinate liabilities are Non-GAAP Financial Measures which are supplemental measures of our performance and liquidity that is not required by, or presented in accordance with, Ind-AS. We compute and disclose such Non-GAAP Financial Measures as we consider such information to be useful measures of our business and financial performance, and because such measures are frequently used by securities analysts, investors and others to evaluate the operational performance of financial services businesses, many of which provide such Non -GAAP Financial Measures and other statistical and operational information when reporting their financial results. Such non-GAAP measures are not measures of operating performance or liquidity defined by generally accepted accounting principles and should not be considered in isolation or constructed as an alternative to cash flows, profit/(loss) for the years/period or any other measures of financial performance or as an indicator of our operating performance, liquidity, profitability or cash flows generated by operating, investing or financing activities derived in accordance with Ind-AS, Indian GAAP, IFRS and US GAAP. These non-GAAP financial measures and other statistical information relating to our operations and financial performance are not standardised terms and may not be computed on the basis of any standard methodology that is applicable across the industry and therefore may not be comparable to financial measures and statistical information of similar nomenclature that may be computed and presented by other banks or financial institutions in India or elsewhere.

Our key operating and financial metrics (on a consolidated basis) as at December 31, 2021 are as follows:

	(₹ in million unless otherwise stated)
Parameters	As at and for the nine months period ended December 31, 2021
Balance Sheet	
Property, plant and equipment and other intangible assets	1,434.99
Investments	1,810.27
Cash and cash equivalents	4,117.11
Financial assets (excluding Cash and cash equivalents and Investments) (1)	54,346.50
Non- financial assets (excluding Property, plant and equipment and other intangible assets) (2)	10,090.63
Total Assets	71,799.50
Debt Securities	3,609.77
Borrowings (other than Debt Securities)	15,322.73
Subordinated liabilities	-
Financial liabilities (excluding Debt Securities, Borrowings (other than Debt Securities) and Subordinated liabilities) (3)	7,130.31
Current tax liabilities (net)	4.50
Provisions	181.73
Deferred tax liabilities (net)	_
Other Non-Financial Liabilities	539.42
Instruments entirely equity in nature (HIDE)	80.08
Equity (equity share capital, other equity and non-controlling interests)	44,930.96
Total liabilities and equity	71,799.50
Statement of Profit and Loss	
Total revenue from operations	7,568.09
Other income	204.79
Total Expenses	11,033.14
Profit/(loss) for the Period	(2,475.33)
Other Comprehensive income / (loss) (Net of tax)	(50.62)
Total Comprehensive Income/(loss) (after tax)	(2,525.95)
Earnings per equity share	
Basic (₹)	(40.47)
Diluted (₹)	(40.47)
Cash Flow	
Net Cash flow from operations (A)	8,268.38
Net cash from investing activities (B)	12,661.47
Net cash used in financing activities (C)	(10,416.82)
Net Decrease in cash and cash equivalents (D=A+B+C)	(6,023.73)
Cash and cash equivalents at the beginning of the period (E)	10,140.84
Cash and cash equivalents at the end of the period (D + E)	4,117.11
Additional information	
Networth(4)	43,564.32

	(₹ in million unless otherwise stated	
Parameters	As at and for the nine months period ended December 31, 2021	
Assets Under Management	46,126.01	
Off Balance Sheet Assets-Loans Assigned	18,401.43	
Total Debts to Total assets(5)	26.37%	
Interest Income (Including Treasury Income)#	3,267.58	
Finance Costs	1,983.10	
Interest Coverage Ratios	(0.64)	
Impairment on financial instruments	3,280.96	
Bad Debts to Loan Assets	1.79%	
Gross NPA (%)**	4.58%	
Net NPA (%)***	1.81%	
CRAR - Tier I Capital (%)-Standalone##	67.41%	
CRAR - Tier II Capital (%)-Standalone##	-	

Notes:

- (1) Financial assets (excluding Cash and cash equivalents and Investments) = Bank balance other than Cash and cash equivalents + Derivative financial instruments + Receivables + Loans + Derivative financial assets.
- (2) Non-financial assets (excluding property, plant and equipment and other intangible assets) = Current tax assets (net) + Deferred tax assets (net) + Right-of-use assets + Other Non-financial assets + Assets held for Sale + Goodwill.
- (3) Financial Liabilities (excluding Debt Securities, Borrowings (other than Debt Securities) and Subordinated liabilities) = Derivative financial instruments + Trade Payables + Other financial liabilities.
- (4) Net Worth has been computed as per Companies Act, 2013.
- (5) Total Debts to Total assets = (Debt Securities + Borrowings (other than Debt Securities) +Subordinated liabilities)/Total Assets
- ** Gross NPA% = Gross NPA/ (Assets Under Management).
- *** Net NPA% = (Gross NPAs less provisions for ECL on NPAs)/(Assets Under Management).
- # Interest Income (Including Treasury Income) = Interest Income + Dividend Income + Net gain on fair value changes + Net gain on derecognition of financial instruments under amortised cost category.
- ## Computed in accordance with the RBI Master Directions.

Net Worth, Non-financial assets (excluding property, plant and equipment, other intangible assets and goodwill), financial assets (excluding cash and cash equivalents and investments, financial liabilities (excluding debt securities, borrowings (other than debt securities) and subordinate liabilities are Non-GAAP Financial Measures which are supplemental measures of our performance and liquidity that is not required by, or presented in accordance with, Ind-AS. We compute and disclose such Non-GAAP Financial Measures as we consider such information to be useful measures of our business and financial performance, and because such measures are frequently used by securities analysts, investors and others to evaluate the operational performance of financial services businesses, many of which provide such Non -GAAP Financial Measures and other statistical and operational information when reporting their financial results. Such non-GAAP measures are not measures of operating performance or liquidity defined by generally accepted accounting principles and should not be considered in isolation or constructed as an alternative to cash flows, profit/(loss) for the years/period or any other measures of financial performance or as an indicator of our operating performance, liquidity, profitability or cash flows generated by operating, investing or financing activities derived in accordance with Ind-AS, Indian GAAP, IFRS and US GAAP. These non-GAAP financial measures and other statistical information relating to our operations and financial performance are not standardised terms and may not be computed on the basis of any standard methodology that is applicable across the industry and therefore may not be comparable to financial measures and statistical information of similar nomenclature that may be computed and presented by other banks or financial institutions in India or elsewhere.

Our key operating and financial metrics (on a standalone basis) as at March 31, 2021, 2020 and 2019 are as follows:

	(₹ in million unless otherwise stated)		and the second s
n	As at and for the year ended March 31 FY 2019 FY 2020 FY 202		
Parameters	FY 2019	FY 2020	FY 2021
Balance Sheet	952.42	1 172 06	1 005 00
Property, plant and equipment and other intangible assets	852.43	1,173.06	1,085.89
Investments	5,766.34	19,399.15	24,094.04
Cash and cash equivalents	9,307.85	19,668.69	9,961.43
Financial assets (excluding Cash and cash equivalents and	107,014.15	50,395.29	40,477.64
Investments) (1) Non-financial assets (excluding Property, plant and equipment	1.626.62	4,801.92	3,941.47
and other intangible assets) (2)	1,636.62	4,801.92	3,941.47
Total Assets	124 577 20	05 429 11	70.560.47
Debt Securities	124,577.39	95,438.11	79,560.47
	17,389.62	8,042.78	7,706.03
Borrowings (other than Debt Securities)	58,362.10	39,699.95	23,879.34
Subordinated liabilities	4.705.45	- 4 607 45	
Financial liabilities (excluding Debt Securities, Borrowings	4,785.45	4,637.45	5,868.20
(other than Debt Securities) and Subordinated liabilities) (3)			
Current tax liabilities (net)	- 10455	-	-
Provisions	106.75	244.14	214.44
Deferred tax liabilities (net)	- 252.10	-	-
Other Non-Financial Liabilities	252.18	436.41	135.67
Equity (equity share capital and other equity)	43,681.29	42,377.38	41,756.79
Total liabilities and equity	124,577.39	95,438.11	79,560.47
Statement of Profit and Loss			
Total revenue from operations	16,480.59	25,168.75	10,151.81
Other income	19.61	-	476.87
Total Expenses	11,166.24	24,672.65	11,326.68
Profit/(loss) for the Year	4,001.94	542.54	(540.97)
Other Comprehensive Income/ (loss)	(2.90)	72.83	15.15
Total Comprehensive Income/ (loss) for the Year	3,999.04	615.37	(525.82)
Earnings per equity share			
Basic (₹)	79.49	8.87	(8.84)
Diluted (₹)	71.66	8.87	(8.84)
Cash Flow			
Net cash flow from/ (used in) operating activities (A)	(64,215.41)	55,349.09	11,427.90
Net cash flow from / (used in) investing activities (B)	(2,292.17)	(14,060.24)	(4,460.99)
Net cash flow from/ (used in) financing activities (C)	66,991.88	(30,928.01)	(16,674.18)
Net (Decrease) / Increase in cash and cash equivalents	484.30	10,360.84	(9,707.27)
(D=A+B+C)			
Cash and cash equivalents at the beginning of the year (E)	8,823.55	9,307.85	19,668.69
Cash and cash equivalents at the end of the year (D + E)	9,307.85	19,668.69	9,961.43
Additional information			
Net worth ⁽⁴⁾	43,558.72	42,240.64	41,610.67
Assets Under Management	106,330.06	47,092.47	41,603.77
Interest Income (Including Treasury Income)#	15,297.28	24,254.89	9,315.45
Finance Costs	5,594.78	7,396.61	4,359.09
Impairment on financial instruments	1,030.13	8,162.52	1,539.34
Gross NPA (%)**	0.79%	1.93%	10.26%

	(₹ in million unless otherwise stated) As at and for the year ended March 31,		
Parameters	FY 2019	FY 2020	FY 2021
Net NPA (%)***	0.25%	0.74%	2.50%
CRAR - Tier I Capital (%)-Standalone##	37.12%	52.66%	58.24%
CRAR - Tier II Capital (%)-Standalone##	0.58%	6.27%	0.00%
Off Balance Sheet Assets-Loans Assigned	5,947.26	49,167.18	28,209.43
Total Debts to Total assets ⁽⁵⁾	60.81%	50.02%	39.70%
Interest coverage ratio (Earnings before Interest and Tax /	1.95	1.07	0.84
Interest Expense)			
Bad Debts to Loan Assets	0.00%	8.66%	4.95%

Notes:

- (1) Financial assets (excluding Cash and cash equivalents and Investments) = Bank balance other than Cash and cash equivalents + Derivative financial instruments + Receivables + Loans + Other financial assets. (2) Non-financial assets (excluding property, plant and equipment and other intangible assets) = Current tax assets (net) + Deferred tax assets (net) + Right-of-use assets + Other Non-financial assets + Assets held for Sale
- (3) Financial Liabilities (excluding Debt Securities, Borrowings (other than Debt Securities) and Subordinated liabilities) = Derivative financial instruments + Trade Payables + Other financial liabilities.
- (4) Net Worth has been computed as per Companies Act, 2013
- **Gross NPA% = Gross NPA/(Assets Under Management).
- ***Net NPA% = (Gross NPAs less provisions for ECL on NPAs)/(Assets Under Management).
- # Interest Income (Including Treasury Income) = Interest Income + Dividend Income + Net gain/(loss) on fair value changes + Net gain on derecognition of financial instruments under amortised cost category.
- ## Computed in accordance with the RBI Master Directions.

Net Worth, Non-financial assets (excluding property, plant and equipment, other intangible assets and goodwill), financial assets (excluding cash and cash equivalents and investments, financial liabilities (excluding debt securities, borrowings (other than debt securities) and subordinate liabilities are Non-GAAP Financial Measures which are supplemental measures of our performance and liquidity that is not required by, or presented in accordance with, Ind-AS. We compute and disclose such Non-GAAP Financial Measures as we consider such information to be useful measures of our business and financial performance, and because such measures are frequently used by securities analysts, investors and others to evaluate the operational performance of financial services businesses, many of which provide such Non -GAAP Financial Measures and other statistical and operational information when reporting their financial results. Such non-GAAP measures are not measures of operating performance or liquidity defined by generally accepted accounting principles and should not be considered in isolation or constructed as an alternative to cash flows, profit/(loss) for the years/period or any other measures of financial performance or as an indicator of our operating performance, liquidity, profitability or cash flows generated by operating, investing or financing activities derived in accordance with Ind-AS, Indian GAAP, IFRS and US GAAP. These non-GAAP financial measures and other statistical information relating to our operations and financial performance are not standardised terms and may not be computed on the basis of any standard methodology that is applicable across the industry and therefore may not be comparable to financial measures and statistical information of similar nomenclature that may be computed and presented by other banks or financial institutions in India or elsewhere.

Our key operating and financial metrics (on a standalone basis) as at December 31, 2021 are as follows:

Parameters	(₹ in million unless otherwise stated) As at and for the nine months period ended December 31, 2021
Balance Sheet	
Property, plant and equipment and other intangible assets	1,208.83
Investments	12,094.32
Cash and cash equivalents	3,103.39
Financial assets (excluding Cash and cash equivalents and Investments) (1)	44,842.74
Non- financial assets (excluding Property, plant and equipment and other intangible assets) (2)	7,238.99
Total Assets	68,488.27
Debt Securities	3,609.77
Borrowings (other than Debt Securities)	13,748.17
Subordinated liabilities	-
Financial liabilities (excluding Debt Securities, Borrowings (other than Debt Securities) and Subordinated liabilities) (3)	4,240.87
Current tax liabilities (net)	-
Provisions	160.81
Deferred tax liabilities (net)	-
Other Non-Financial Liabilities	518.73
Instruments entirely equity in nature	80.08
Equity (equity share capital and other equity)	46,129.85
Total liabilities and equity	68,488.27
Statement of Profit and Loss	
Total revenue from operations	5,837.39
Other income	217.37
Total Expenses	8,789.53
Profit/(loss) for the Period	(2,044.40)
Other Comprehensive Income / (loss) (Net of tax)	(47.54)
Total Comprehensive Income/(loss) (after tax)	(2,091.94)
Earnings per share	
Basic (Amount in Rs.)	(33.41)
Diluted (Amount in Rs.)	(33.41)
Cash Flow	
Net cash from / (used in) operating activities (A)	10,196.96
Net cash flow from investing activities (B)	11,812.13
Net cash used in financing activities (C)	(8,473.20)
Net Decrease in cash and cash equivalents (D=A+B+C)	(6,858.03)
Cash and cash equivalents at the beginning of the period (E)	9,961.41
Cash and cash equivalents at the end of the period (D + E)	3,103.39
Additional information	46,063.81
Networth(4)	40,005.61

Parameters	(₹ in million unless otherwise stated) As at and for the nine months period ended December 31, 2021
Assets Under Management	42,541.19
Off Balance Sheet Assets-Loans Assigned	18,401.43
Total Debts to Total assets(5)	25.34%
Interest Income (Including Treasury Income)#	2,903.97
Finance Costs	1,789.68
Interest Coverage Ratios	(0.53)
Impairment on financial instruments	2,385.96
Bad Debts to Loan Assets	1.95%
Gross NPA (%)**	4.96%
Net NPA (%)***	1.97%
CRAR - Tier I Capital (%)-Standalone##	67.41%
CRAR - Tier II Capital (%)-Standalone##	-

Notes:

- (1) Financial assets (excluding Cash and cash equivalents and Investments) = Bank balance other than Cash and cash equivalents + Derivative financial instruments + Receivables + Loans + Other financial assets.
- (2) Non-financial assets (excluding property, plant and equipment and other intangible assets) = Current tax assets (net) + Deferred tax assets (net) + Right-of-use assets + Other Non-financial assets + Assets held for Sale + Goodwill.
- (3) Financial Liabilities (excluding Debt Securities, Borrowings (other than Debt Securities) and Subordinated liabilities) = Derivative financial instruments + Trade Payables + Other financial liabilities.
- (4) Net Worth has been computed as per Companies Act, 2013.
- (5) Total Debts to Total assets = (Debt Securities+Borrowings (other than Debt Securities)+Subordinated liabilities)/Total Assets
- ** Gross NPA% = Gross NPA/(Loan Book).
- *** Net NPA% = (Gross NPAs less provisions for ECL on NPAs)/(Loan Book).
- # Interest Income (Including Treasury Income) = Interest Income + Dividend Income + Net gain on fair value changes + Net gain on derecognition of financial instruments under amortised cost category.
- ## Computed in accordance with the RBI Master Directions.

Net Worth, Non-financial assets (excluding property, plant and equipment, other intangible assets and goodwill), financial assets (excluding cash and cash equivalents and investments, financial liabilities (excluding debt securities, borrowings (other than debt securities) and subordinate liabilities are Non-GAAP Financial Measures which are supplemental measures of our performance and liquidity that is not required by, or presented in accordance with, Ind-AS. We compute and disclose such Non-GAAP Financial Measures as we consider such information to be useful measures of our business and financial performance, and because such measures are frequently used by securities analysts, investors and others to evaluate the operational performance of financial services businesses, many of which provide such Non -GAAP Financial Measures and other statistical and operational information when reporting their financial results. Such non-GAAP measures are not measures of operating performance or liquidity defined by generally accepted accounting principles and should not be considered in isolation or constructed as an alternative to cash flows, profit/(loss) for the years/period or any other measures of financial performance or as an indicator of our operating performance, liquidity, profitability or cash flows generated by operating, investing or financing activities derived in accordance with Ind-AS, Indian GAAP, IFRS and US GAAP. These non-GAAP financial measures and other statistical information relating to our operations and financial performance are not standardised terms and may not be computed on the basis of any standard methodology that is applicable across the industry and therefore may not be comparable to financial measures and statistical information of similar nomenclature that may be computed and presented by other banks or financial institutions in India or elsewhere.

Our Company's Evolution

Our Company was incorporated as 'Malpani Securities Private Limited', a private limited company under the provisions of the Companies Act, 1956, pursuant to a certificate of incorporation dated October 27, 1994 issued by

the RoC. Subsequently, the name of our Company was changed to 'Shivshakti Financial Services Private Limited' pursuant to a fresh certificate of incorporation dated January 13, 2010. This change in name was carried out by the erstwhile promoters of our Company prior to the acquisition of our Company by Dhani Services Limited (formerly Indiabulls Ventures Limited) in the year 2013. Our Company was subsequently converted to a public limited company pursuant to a resolution passed in the extra-ordinary general meeting of our shareholders held on October 7, 2014 and a fresh certificate of incorporation issued by the RoC on February 5, 2015. As a result of such conversion, the name of our Company was changed from 'Shivshakti Financial Services Private Limited' to 'Shivshakti Financial Services Limited'. Thereafter, the name of our Company was changed to 'IVL Finance Limited' pursuant to a fresh certificate of incorporation dated October 19, 2016.

After our Company commenced its MSME and consumer lending business we had made an application to the RBI for change in name from 'IVL Finance Limited' to 'Indiabulls Consumer Finance Limited' after which the name of our Company was changed to 'Indiabulls Consumer Finance Limited' pursuant to a fresh certificate of incorporation dated September 18, 2018.

Thereafter, upon commencement of our digital business operations through our mobile based application, "Dhani", the name of our Company was changed to 'Dhani Loans and Services Limited' and a fresh certificate of incorporation, consequent upon change of name was issued by the RoC on July 7, 2020.

We received a certificate of registration from the RBI to carry on the business of a NBFC without accepting public deposit on May 30, 1998 having registration number B-14.00909. Subsequently, we were issued a fresh certificate of registration having registration number B-14.00909 dated April 12, 2010 in lieu of the earlier certificate, due to change in name of our Company. Upon conversion of our Company from a private limited company to public limited company, we were issued a fresh certificate of registration having registration number B-14.00909 dated March 19, 2015 in lieu of the earlier certificate. Further, upon change of name of our Company from 'Shivshakti Financial Services Limited' to 'IVL Finance Limited', we received a new certificate of registration bearing registration number B-14.00909 dated December 13, 2016. Subsequently, upon change of name of our Company from 'IVL Finance Limited' to 'Indiabulls Consumer Finance Limited', we received a new certificate of registration bearing registration number B-14.00909 dated November 2, 2018. Subsequently, upon change of name of our Company from 'Indiabulls Consumer Finance Limited' to 'Dhani Loans and Services Limited', we received a new certificate of registration bearing registration number B-14.00909 dated August 21, 2020. We currently operate under the "Dhani" brand name. The Company has recently forayed into transaction financing.

Our Company has the following subsidiaries:

• Transerv Limited (formerly known as Transerv Private Limited) ("**Transerv**"):

Transerv has been authorized by the RBI under the Payment and Settlement Systems Act, 2007, as amended, to issue and operate semi-closed prepaid payment instruments, pursuant to which Transerv operates a wallet service under the brand 'Dhani Pay'. It is also authorised to issue digital and physical Rupay Cards for its customers.

• Indiabulls Investment Advisors Limited ("**IIAL**"):

IIAL is engaged in marketing of non-discretionary wealth management products.

• Indiabulls Distribution Service Limited ("**IDSL**"):

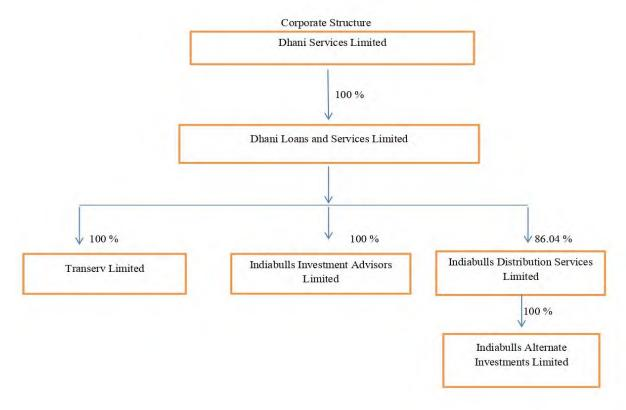
IDSL is engaged in marketing of non-discretionary wealth management products.

• Indiabulls Alternate Investments Limited ("IAIL"):

IAIL is engaged primarily in the business of investment management, marketing, fund raising, advising and administration of SEBI registered alternative investment funds.

Corporate Structure

The corporate structure of our Company as on the date of this Draft Prospectus is set out below:



Our Strengths

Our primary strengths are as follows:

Strong brand recognition and operational and business linkages.

We are part of the Dhani group and we believe that our relationship with the Dhani group provides brand recall and we will continue to derive significant marketing and operational benefits. We believe that the Dhani brand is well recognized and associated with governance and compliance structure, and quality customer centric services. We believe that being part of the Dhani group significantly enhances our ability to attract new clients. We believe that the brand value and scale of the business operations of the Dhani group provides us with an advantage in an increasingly competitive market. We intend to continue to leverage the brand value of the Dhani group to grow our business.

Our country wide reach allows us to market our products across India which has helped scale our business.

Our lending business is sourced digitally. Due to our presence across India, we have established a diverse customer base, situated across India.

Additionally, our customer sourcing and marketing models have resulted in scalable growth. Our customer sourcing through our Dhani App, which is aimed at providing an integrated and automated loan processing platform for our customers. A significant part of our personal loans business is being originated through the Dhani App platform. The mobile application is aimed at providing our personal loan customers with the convenience getting a credit limit at any time through the Dhani App platform. The Dhani App platform is available across Android and IOS operating systems. Through such mobile application platforms, customers are able to apply for credit through an easy-to-use product accessible on mobile platforms, receive credit decisions within a relatively short period of time, and organize disbursement seamlessly. The number of devices on which the Dhani App is installed have increased from 50.91 million as on December 31, 2019 to 104.12 million as on December 31, 2020 and 169.21 million as on December

31, 2021 at a CAGR of 49.23%. As at December 31, 2021, we have disbursed loans to customers in over 700 cities in India through our Dhani App, enabling us to operate on a pan-India basis.

Our customer origination initiatives involve different forms of marketing campaigns. Our digital marketing initiatives include advertisements over the internet and developing our loan product brand recall over social media. Customer origination for our Dhani App and personal loan portfolio will be through an online and mobile application-based model. We have also developed product demonstration videos in vernacular languages which we distribute through digital media.

Extensive use of technology for credit assessment of our loan products to enable faster response time.

Our mobile application platform, "Dhani", is equipped to run credit checks (based on well identified parameters). The platform is capable of generating credit scorecards after considering all factors including an individual's internal credit rating, information from external credit bureaus and other details. We believe, our platform is efficient to handle large volume of data required to evaluate customer applications and flexible to capitalize on changing customer preferences, market trends and regulatory requirements.

We have entered into arrangements with data analytics companies and financial technology services providers to develop our automated loan platform. We have seamlessly integrated our loan application and processing operations with the customer demographic data available with credit bureau reports, and credit history of the applicant, in order to identify and generate appropriate credit scores. In order to support our mobile application-based loan process, we have developed a decision engine comprising our data analytics technology to provide simplified and competitive financing options to customers.

We expect to further strengthen our presence as a technology-enabled financing company by adopting advanced analytics to simplify credit assessments and financing decisions and enable a short turnaround time credit decisions across India. In the event any further documentation is required to complete the automated data analytics process contemplated by such mobile application loan sanction process, the relevant applicant is contacted by support teams to enable collection of relevant documentation.

We believe that our online loan application process, based on a number of credit and borrower eligibility criteria, will provide a more customer friendly option compared to traditional loan application processes that requires manual review and credit decisions, which is resource-intensive, time-consuming and may lead to inconsistent results.

Robust risk management framework along with strong in-house loan monitoring and collections teams.

Risk management forms an integral part of our business and we recognize the importance of risk management towards our long-term success. Over the years, we continue to develop our capabilities in the following four key areas:

Risk evaluation parameters and early warning signals: We increasingly leverage risk measurement and analytics to generate early warning capabilities and to use those to make decentralized and largely objective decisions, and drive our collection and repossession strategy, against which we seek to minimize deviations. We seek to emphasize regular project and payment monitoring, which tie into our key risk parameters and early warning signals which helps in timely identification of portfolios with increasing risk, enabling timely remedial measures, as applicable.

Treasury risk management: This gives the ability to effectively manage market risk (including interest rate risks) emanating from our key financing businesses. We have set up a robust governance framework to monitor and manage the market risk operations.

Credit profile of customers: This enables us to enhance credit limits of our customers based on their credit score.

As of March 31, 2021, and December 31, 2021, our Gross Stage 3 assets accounted for 10.26% and 4.96%, respectively, of our total loans outstanding.

Additionally, our robust in-house loan monitoring and collections teams helps us in keeping NPAs in check. Customers can track loan repayment based on outstanding tenure of loans, number of instalments due and defaults, if any. We also monitor compliance with terms and conditions of the relevant credit facilities. We have established a collection team to ensure a consistent and stringent collection process. We also closely monitor our collection team in order to ensure regulatory compliant loan repayments as well as to provide quality customer service. Our

collection personnel are trained to assist our customers in understanding applicable repayment options and payment modes and ensure appropriate arrangements are made for the repayment of the loan. We use various collection strategies for delinquent loans, including settlements and restructured payment plans.

Robust balance sheet with strong capital adequacy.

We are subject to capital adequacy ratio ("CAR") requirements which are prescribed by the RBI. We are currently required to maintain a minimum 15.00% CAR as prescribed under the prudential norms of the RBI, based on our total capital to risk weighted assets as part of our governance policy. We maintain capital adequacy higher than the statutorily prescribed CAR. As at December 31, 2021, our CAR, which was computed on the basis of the applicable RBI requirements, was 67.41%, as compared to the minimum capital adequacy requirement of 15.00% as stipulated by the RBI. As at March 31, 2021, our CAR, which was computed on the basis of the applicable RBI requirements, was 58.24%. With a high CAR of 67.41% as at December 31, 2021, our balance sheet is well capitalised over the statutorily prescribed CAR of 15 %. We also believe that we benefit from a liquid balance sheet with a high net worth and a comfortable capital to risk weighted assets ratio. As at December 31, 2021, we had cash and cash equivalent (including liquid investments) of ₹5,845.54 million on a standalone basis.

Experienced and professional management team.

We have a professional and experienced management team who is supported by a capable and motivated pool of employees. Each of our businesses are led by senior executives who are, generally, also responsible for certain organisational functions of our Company. Our senior managers have diverse experience in various financial services businesses across functions related to our business. Our senior managers have an in-depth understanding of the specific industry, products and geographic regions they cover, which enables them to appropriately lead and provide guidance to our employees. Our Board has extensive experience in the financial services and banking industries in India. Further, we have instituted several training and mentorship programs for our junior and mid-management employees. We have successfully recruited and retained talented employees from a variety of backgrounds, including credit evaluation, risk management, treasury, technology and marketing.

Our Strategies

Customised, innovative and customer friendly products.

As part of our strategy to focus on our lending business, we intend to customize and introduce new loan products and evaluate other financing opportunities. Our Company also intends to improve our lending processes and distribution channels. We focus on providing a seamless customer experience and differentiated solutions to meet the specific needs of particular customer demographics like our customized products such as, "Dhani One Freedom", that offers customers an instant credit line with the convenience of converting their daily spends into a loan and repay in three easy EMI's; and "Dhani Credit Line", which is a completely online and paperless instant credit product.

We believe that our customer service initiatives coupled with the use of technology will allow us to maintain our presence in the lending market and secure both new and repeat business in our lending operations.

Leverage our financial strength and improved ratings to increase our competitiveness, diversify our funding mix and reduce our funding costs.

Our cost of borrowings is driven by our credit ratings, our financial discipline and our business performance. We have obtained a long-term credit rating of "IVR AA/Stable Outlook" from Infomerics for our fund-based facilities. These ratings signify a high degree of safety, regarding timely servicing of financial obligations and low credit risk. We have also received a rating of BWR AA/Stable from Brickwork Ratings for long term debt instruments/bank facilities & BWR A1+ for short term/ commercial papers. We have a long-term credit rating of "CARE A (CWD)" (under credit watch with developing implications) long-term debt instruments and bank facilities from CARE Ratings.

We also seek to continue to use a variety of funding sources to optimize funding costs, protect interest margins and maintain a diverse funding portfolio that will enable us to further achieve funding stability and liquidity.

Our funding mix (on a standalone basis) is as follows:

(₹ in million)

Source of funding (IND-AS)	As at December 31, 2021	Fiscal 2021
Loans from banks and others	11,667.05	19,745.46
Cash Credit	750.00	50.00
Non-convertible debentures and other debt instruments	3,609.77	7,706.03
Commercial papers	-	-
Subordinated debt	-	-
Securitisation Liabilities	1,331.12	4,083.88
Total	17,357.94	31,585.37

Continue to maintain prudent risk management policies for our assets under management.

We believe that the success of our business is dependent on our ability to consistently implement and streamline our risk management policies. As we focus on building a large loan book, we will continue to maintain strict risk management standards to manage credit risks and promote a robust recovery process.

Leverage on technology to improve customer reach and operating efficiency.

We also intend to further develop and strengthen our technology platform to support our growth and improve the quality of our services. We will continue to update our systems and use latest technology to streamline out credit approval, administration and monitoring processes to meet customer requirements on a real-time basis. We believe that improvements in technology will also reduce our operational and processing time, thereby improving our efficiency and allowing us to provide better service to our customers.

Our Product Portfolio

We are a consumer business operating through Dhani App; provide digital transactional finance and digital healthcare and to its' customers. Growing from a personal finance business to now offering a comprehensive range of products: Dhani One Freedom Credit and access to personal finance via Dhani Credit line as our primary offerings alongside healthcare suite that also provides its customers with healthcare access over instant video calls with doctors, single consultations, comprehensive medical care available on a subscription basis & Dhani Medicines powered to provide customers with affordable medicines delivered at their door step. We have also offered business loans depending on the category of borrowers.

Asset Quality

We maintain our asset quality by adhering to credit evaluation standards, limiting exposure and interacting with customers directly and regularly. We ensure prompt collection and proper storage of post-disbursement documents. The Company believes it follows the necessary risk management policies to ensure that the asset quality of its credit book remains comfortable. As a prudent practice, our Company has decided to adopt RBI stipulated provisioning norms and where necessary, more stringent and conservative norms. Our provisioning policy also factors in the characteristics of different client segments, loans, and underlying security given the complexities and probabilities involved in recovery of loans disbursed over time.

As of March 31, 2021, and December 31, 2021 our Gross Stage 3 assets accounted for 10.26% and 4.96% respectively, of our loan book outstanding.

LENDING POLICIES AND PROCEDURES

Overview

We are an NBFC registered with the RBI, which is the regulator for NBFC in India. The RBI stipulates prudential guidelines, directions and circulars in relation to NBFCs.

Within the RBI guidelines, directions and circulars, NBFCs can establish their own credit approval processes. As such, once a company has obtained an NBFC license, the terms, credit levels, and interest rates of loans and any

credit approvals would be based upon the NBFC's established internal credit approval processes framed in accordance with applicable regulations by the RBI.

We have a strong team of experienced officers in our credit appraisal and risk management teams to develop and implement our credit approval policies. Our credit approval policies focus on credit structure, credit approval authority, customer selection and documentation provided by the customer. Our risk management and appraisal systems are regularly reviewed and upgraded to address changes in the external environment.

Our loan offerings cater to a broad cross-section of Indian businesses and consumers. The lending policies that we have in place are aimed at ensuring that our loan portfolio remains of a high quality. We also maintain conservative provisioning and write-off policies in respect of our NPAs in line with regulatory requirements.

Lending Process

Our lending products are aligned to the specific needs of diverse categories of our customer base. To ensure this, we maintain internal credit checks and approval processes, which are in line with our risk evaluation criteria.

Credit Assessment and Approval Process

We have necessary credit assessment procedures in place in order to manage the credit risks associated with the loans granted by us. Various aspects of credit risk management are addressed by different processes and teams and are designed to manage risks at different stages of the financing process.

Credit Assessment Process

With inputs from portfolio trends over the years in our personal loan business, we have built analytics-based decision management algorithms and evaluation metrics. The credit decisions are therefore standardised, template driven and generally objective. These statistical models generally consist of variables attributable to demographics, credit repayment history, monthly / annual income, and asset selection that assist in the evaluation of the credit-worthiness of the borrower. In cases of asset finance loans or loans against property, the asset's value and income-generating capability forms an integral component of the credit assessment process. For all cases, diligence is undertaken in respect of know-your-customer policies, credit references and banking history, etc.

Eligibility Criteria

One of the key eligibility criteria for approving a customer's loan is the customer's repayment capacity, which is determined by factors such as the customer's age, credit profile, educational qualification, alternate data, past track record and the stability and continuity of the customer's income, and, if applicable, the co-applicant's income, assets and liabilities. Subject to the regulatory limits, the amount of the loan is determined on the basis of our evaluation of the repayment capacity of the customer and the value of the relevant property. Value of the property is assessed by empaneled valuers. We also carry out legal diligence of the property through our empaneled lawyers. Loans are generally required to be repaid in equated monthly instalments over an agreed period.

Upon completion of the initial evaluation and approval process, we execute the loan documentation, ensuring that we perfect security over the collateral, wherever applicable. We perform know-your-customer checks with the customer information in our files. We aim to appraise customers and complete disbursement within short turn-around-times while adhering to our internal standards and regulatory requirements.

Loan Administration and Monitoring

We give our customers an option to pay using all methods of electronic modes of payment - at a frequency that is fixed after determining the customer's expected cash flow. For cash collections, our field executives visit customers to collect instalments as they become due. We engage with the customers through call- centres, SMS or face to face meetings, in accordance with the payment behaviour of a customer.

We track loan repayment schedules on a monthly basis and monitor instalments due and loan defaults. We ensure that all customer accounts are reviewed periodically, with customers who have larger exposures or missed payments

reviewed more frequently. We carry out portfolio-level monitoring on a regular basis to help us take appropriate decisions for steering the portfolio in the desired direction.

Collection and Recovery

We have asset management teams across our businesses whose responsibility is to streamline the asset management activities for individual business segments. We believe that this helps the respective business groups to focus on business generation and collections while expert teams deal with NPA management, re-possessions and resales of assets in a timely and efficient manner. We also believe that this enables the timely involvement of recovery experts in the debtor management process.

Our asset management teams generally have a collection function which manages all accounts moving into the delinquency stage. These accounts are managed through either the collection of dues or the repossession and resale of assets through appropriate legal measures. In addition, these teams are responsible for identifying signs of delinquency at an early stage, implementing appropriate recovery measures in order to prevent the degradation of accounts, repossession of assets in cases of wilful default, storing and valuation of assets, obtaining best possible prices on resale, minimizing repossession sale losses, instituting appropriate legal action (in conjunction with the legal team) and obtaining property details of the customer for attachment of the assets, wherever applicable.

Customer Appraisal and Approval Process

We have robust credit approval process which has both rule-based credit assessment for certain products as well as physical credit assessment. Underlying principle of complete credit assessment at each customer level using all relevant information is maintained in both rule-based as well as physical credit assessment of the customer as mentioned below.

The customer appraisal process includes two-way assessment. For transaction finance products we have a rule-based approval process, where a customer is required to provide demographic information, submit valid documents, bank details, etc. We also take details from credit bureaus and assess customer's credibility. Post collation of all information about the customer, credit assessment is done through a system and if required reviewed by credit officer wherever required before final approval. All applications by prospective customers must be submitted in our standardized forms. Prospective customers are required to submit pre-defined KYC documents as per regulatory requirements.

Once the application review process is completed, the loan is sanctioned by the mandated approval authority. A credit decision is then communicated to the customer.

Before disbursing the loan depending on the type of product, we may take repayment instruments, as permitted under applicable law, from the customer for the loan repayments.

Customer Service

We believe that call-centers and an emphasis on superior customer service will be significant drivers as we continue to grow our lending business and introduce our mobile application-based loan processing platform "Dhani". We continue to focus on improving customer experience and satisfaction by evaluating customer information derived from website analytics, customer satisfaction surveys, call center feedback and call monitoring.

Asset Recovery and Non-Performing Loans

By way of notification dated October 24, 2018, we have been notified as a Financial Institution covered under Section 2(1)(m)(iv) of the SARFAESI Act which enables us to initiate proceedings under the provisions of the SARFAESI Act for recovery of dues under NPA Accounts.

Further, in the event that our customer's repayment instrument for repayment of principal or EMI payment are dishonored on account of insufficiency in funds, we undertake proceedings under the Negotiable Instruments Act, 1881 (as amended). The Payment and Settlement Systems Act, 2007 (as amended) against the customers for asset recovery and NPAs. Upon the receipt of the relevant information and documents, proceedings under the Negotiable Instruments Act, 1881 (as amended) may be initiated by serving a notice demanding payment. If no payment is received within the stipulated period, a criminal complaint is filed before the competent court having jurisdiction to try the case. After the trial, if the accused person(s) are convicted, they are liable for imprisonment or fine or both.

We also initiate arbitration proceedings based on arbitration clauses in our loan agreements. Once the arbitrator accepts the request for appointment, he/ she sends acceptance in writing to all the parties to the dispute and calls upon the claimant to file the statement of claim. We file our statement of claim before the arbitrator and if required, an application under the Arbitration and Conciliation Act, 1996 (as amended) seeking appropriate interim reliefs. If the respondent(s) do not appear in the arbitration proceedings even after due service, they are proceeded *ex-parte*. The proceedings are conducted as per procedure laid down in law and by the arbitrator. After adjudication, *ex-parte* or otherwise, an award is passed by the arbitrator.

The following table sets forth details of our non-performing loans (in absolute terms and also as a percentage of loan book) and our cumulative provision as at March 31, 2021, 2020 and 2019:

		Standalone		
n 4 1	A	As at March 31		
Particulars	2021	2021 2020 201		
	(in ₹ millio	(in ₹ million, except percentages)		
Gross NPAs	4,270.15	909.50	841.30	
% of gross NPAs to loan book	10.26%	1.93%	0.79%	
Net NPAs	958.83	345.98	263.14	
% of net NPAs to loan book	2.50%	0.74%	0.25%	
Total cumulative provision – loans and other assets	4,392.04	5,297.02	1,248.73	

Liability Management

We believe we have a robust liability management program that leads to stable borrowings at reasonable costs. We have lending relationships with Indian public sector banks, private banks, and others financial institutions.

We rely on long-term and medium-term borrowings from banks; amongst others, including issuances of non-convertible debentures. We have a diversified lender base comprising public sector undertakings ("PSUs"), private banks, mutual funds, provident funds and others. We also sell down parts of our portfolios through securitization and/or direct assignment of loan receivables to financial institutions, which results in an additional source of liquidity for us.

Our Asset Liability Committee reviews the structural mismatches in our liquidity statement, as per the guidelines of the RBI and other regulatory or statutory bodies. Depending upon inherent nature of required assets and prevailing interest rate view, the committee provides guidance on borrowing instruments and overall debt composition. Our Asset Liability Committee also reviews risk management policies related to liquidity, interest rates and investment policies periodically. Other functions include monitoring market risk management systems, compliance with the asset liability management policy and prudent gaps and tolerance limits and reporting systems set out by the Board and ensuring adherence to the regulatory guidelines; monitoring our business strategy in line with our budget and risk management practices; reviewing the effects of changes in market conditions and recommending the action needed to adhere to the organization's internal limits related to liquidity and interest rate risk management.

Risk Management

Our Company is exposed to variety of risks such as credit, interest rate and liquidity, amongst others. Our Company has robust framework which involves risk identification, assessment and mitigation planning. We believe our Company's robust analytical model during lending has enabled to mitigate credit risk. In order to mitigate liquidity risk, we ensure that the short-term and long-term funding resources are favourably matched with deployment of funds. Further, our robust risk management team ensures effective credit operations structure.

Our Audit Committee acts as a link between the statutory and internal auditors and our Board. Our Audit Committee oversees our financial reporting process, reviews our financial statements and relevant disclosures, auditors' independence and performance, effectiveness of our audit process and adequacy of internal control systems and recommends the appointment and remuneration of the auditors to the Board. Our Audit Committee is entitled to obtain external professional advice where required.

Based on the information supplied by the applicant regarding the applicant's financial and employment status, and the banking and credit history of such applicant drawn from credit bureaus and other sources, internally developed credit assessment algorithms and the minimum eligibility criteria for applicants, we identify the applicable credit score for the applicant. The following factors are also typically taken into account in determining the credit score of an applicant: credit card usage, nature of loans availed in the past, as well as the credit history, including whether timely repayments were made on previous or existing loans. Our credit risk model involves customer credit insights developed from customer data available through the applicant's financial and other records available publicly or provided by the applicant, which we believe enables us to develop credit scoring methodologies to provide more accurate credit scores and associated credit pricing. We believe that such integrated credit scoring methodology provides for automated loans processing. We also continue to monitor risks in the lending business and modify our underwriting policy basis requirements from time to time.

Interest Rate Risk

We are in the business of lending. We borrow funds at floating and/ or fixed rates of interest, and we extend credit at floating and fixed rates of interest. One of the factors affecting our profitability is interest rates. This exposes us to an interest rate risk. Consequently, exposure to interest rate fluctuations and increases needs to be managed in order to mitigate the risk.

We are exposed to changes in market interest rates through our debt securities and other borrowings at variable interest rates. We borrow funds on both fixed and floating rates. We are exposed to interest rate risks as a result of lending to customers predominantly at fixed interest rates, amounts and for periods which may differ from our funding sources. Volatility in interest rates can materially and adversely affect our financial performance and cash flows. In the event the interest rates rise, we may not be able to pass on increased costs of funds to customers, resulting in an adverse impact on our profit margins. However, even for floating rate loan agreements, if the yield on our interest-earning assets does not increase simultaneously with or to the same extent as our cost of funds, or, in a declining interest rate environment, if our cost of funds does not decline simultaneously or to the same extent as the yield on our interest-earning assets, our profit margin would be adversely impacted. Interest rates are highly sensitive, and fluctuations thereof are dependent upon many factors which are beyond our control, including the monetary policies of the RBI, de-regulation of the financial services sector in India, domestic and international economic and political conditions, inflation, and other factors. In addition, difficult conditions in the global and Indian economies can affect the availability of credit.

This risk is managed on the balance sheet by the management team with the guidance of our asset liability management committee. The committee actively reviews the assets and liabilities position of our Company and gives directions to the finance and treasury teams in managing the same.

For more information on our liquidity risk, see "Risk Factors – We are vulnerable to the volatility in interest rates and we may face interest rate and maturity mismatches between our assets and liabilities in the future which may cause liquidity issues" on page 24.

Liquidity Risk

Any liquidity risk arising due to non-availability of adequate funds at an appropriate cost is minimized through a mix of strategies, including asset securitization and assignment and temporary asset liability gap. We constantly monitor our liquidity under the guidance of the asset liability management committee.

We classify our assets and liabilities as current and non-current based on their contracted maturities. However, our classification of assets and liabilities into various maturity profiles reflects various adjustments for prepayments and renewals in accordance with the guidelines issued by the RBI. We manage our balance sheet while drawing new debt and extending credit so as to minimize potential asset-liability mismatches.

Asset Liability Management

We require a sizeable working capital. As a result, our day-to-day liquidity management is a critical function. As our loan book scales up, the business requires greater attention to the management of liabilities.

We have formed an Asset Liability Management Committee ("ALCO"). The Asset Liability Management (the "ALM") statement of our Company is prepared on a monthly basis to track the inflows and outflows of our Company. The ALM statement is placed before the ALCO periodically. Since we have a mixed lending portfolio

comprising short term and long-term loans, we make efforts to match the maturity of liabilities with the maturity of assets. We structure the treasury assets to maintain sufficient liquidity, address the capital needs of the business and manage interest rate risks. We focus on enterprise-wide risk management to ensure optimum returns while preserving our capital.

Concentration Risk

We have laid down portfolio concentration limits which are reviewed on a quarterly basis to ensure that the overall portfolio is within the approved limits to minimize concentration risk to any particular business segment, industry, group, geography or borrower. Further, we have identified risk hotspots which are closely monitored to identify any earlier signs of weakness. Based on the severity of the identified risk hotspots, appropriate business strategies are developed to mitigate these risks through, for instance, sell-downs, securitizing or reducing the loan component.

At portfolio level, the credit risks are managed through risk dashboards where critical information is captured on a monthly basis. The organization also monitors risk through appropriate early warning signals to identify, isolate and manage risk proactively.

Asset Impairment Risk

Asset impairment risks may arise due to the increase in delinquencies and decrease in the value of the security over time (for secured loans). The selling price of a re-possessed asset may be less than the total amount of loan and interest outstanding in such borrowing and we may be unable to realize the full amount lent to our customers due to such a decrease in the value of the collateral/security. We may also face certain execution difficulties during the process of seizing collateral. We engage experienced repossession agents to repossess assets of defaulting customers. We ensure that these repossession agents follow legal procedures and take appropriate care in dealing with customers for seizing assets.

Capital Adequacy Ratio

NBFCs are required to maintain a minimum CRAR norm of 15% of the risk weighted assets and risk adjusted value of off-balance sheet items before declaring any dividends. The table below sets forth our standalone CRAR as at December 31, 2021, March 31, 2021, March 31, 2020 and March 31, 2019:

(? in million, except percentages)

	(\tau million, except percentages)			
	Standalone			
Particulars	For the nine	For the Fiscal Year ended March		
	months period ended December	31,		
		2021	2020	2019
	31, 2021			
Tier I Capital (₹ in million)	33,332.98	32,257.32	29,959.12	42,656.93
Tier II Capital (₹ in million)	0.00	0.00	3,565.49	670.58
Total Capital (₹ in million)	33,332.98	32,257.32	33,524.61	43,327.51
Total Risk Weighted Assets (₹ in million)	49,447.89	55,391.11	56,894.81	1,14,921.1
				9
Capital Adequacy Ratio				
Tier I Capital (as a Percentage of Total Risk	67.41%	58.24%	52.66%	37.12%
Weighted Assets (%))				
Tier II Capital (as a Percentage of Total Risk	0.00%	0.00%	6.27%	0.58%
Weighted Assets (%))				
Total Capital (as a Percentage of Total Risk	67.41%	58.24%	58.92%	37.70%
Weighted Assets (%))				

Credit Risk

Credit risk is the risk of loss that may result from a borrower's or counterparty's failure to meet the contractual obligation of repaying debt as per the agreed terms. Credit risk is actively monitored and controlled by our Integrated Risk Management Committee. The committee reviews and updates the credit policy, which is strictly adhered to by our underwriting teams. Our extensive local presence also enables us to maintain regular direct contact with our

customers. The underwriting team works closely with our fraud control unit, which uses internal and external sources to identify all possible fraudulent loan applications.

Operational risk management

Our Integrated Risk Management Committee manages the integrated risk which includes credit risk, liquidity risk, interest rate risk and operational risk. Our Board is informed about the risk assessment and risk reduction procedures undertaken. Our Board periodically reviews the risk management policies and practices followed by our Company.

Operational risk is the risk of loss resulting from (i) inadequate or failed internal processes, (ii) people and systems, or (iii) external events. Operational risk is associated with human errors, system failures, and inadequate procedures and controls. Operational risk exists in any kind of products and business activities.

We have identified certain types of the operational risk events which are more likely to result in substantial losses to our business. These include (i) credit risk, (ii) technology risk, (iii) employee risk, (iv) regulatory risk and (v) the risks arising from fraud and anti-money laundering transactions.

We have implemented strategies and methods to safeguard against these risks:

Credit risk

We use multiple variables, across our financing businesses, such as industry performance, analysis of our loan portfolio, market share of a particular asset, our channel partner's turnover, among others, to develop and update our evaluation and assessment metrics. These evaluation and assessment metrics are utilized for credit assessments of customers. Evaluation and assessment metrics help us to deliver standardized credit assessments and faster turnaround time to customers. These evaluation and assessment metrics are updated at regular intervals in order to accurately assess risk parameters and status of loans disbursed.

Technology risk

We have an in-house IT team, which seeks to ensure that the software and hardware systems are continuously upgraded and safeguarded against any kind of technology related threats. The IT team is responsible for ensuring that the occurrence and frequency of IT downtimes is kept to a minimum. The team is also responsible for the accessibility of our IT system to authorized users and password management.

Our data analytics team carries out various analysis across the lifecycle of the customer (acquisition, customer management, collections and repossession/recovery) for our businesses. Application scorecard built by our analytics team helps us to assess the credit worthiness of the customer and enables us to onboard customers with only acceptable level of risk on our books while the behaviour scorecard built by the analytics team helps us manage our delinquency threshold as well as credit operations cost for the business. Given the rising cost of acquiring customers, we have also built and implemented attrition/churn scorecard to manage the overall churn in our customer bases. Our risk management framework is further supported by extensive use of data analysis which is not only limited to statistical and econometric analysis but also includes advance analytics like machine learning (both supervised and unsupervised) as well. Based on our key risk parameters, we have deployed algorithms to trigger early warning signals, for each of our business segments. These early warning signals rely on in-depth data analysis and utilize extensive data collected over the course of our operations across the lifecycle of the customer.

We have also instituted security protocols such as firewalls, intrusion prevention system to detect and stop threats and have separations for internet facing applications and critical internal applications. We periodically assess our IT infrastructure and applications to find potential security threats and seek to remedy threats discovered as well as monitor critical applications and systems for any suspicious activity. We have internal policies for acceptable use of corporate systems, confidential data, email, mobile devices and passwords. The industry in which we operate is susceptible to several threats, including identity theft, We have deployed tools such as 'data loss prevention' and 'identity and access management' in an attempt to handle different threats and unauthorised access to our systems and networks.

Fraud and anti-money laundering transactions

At the time of appraisal of a loan or a business proposal, we review the underlying documents from KYC as well as money laundering and fraud prevention perspectives. Our fraud control unit also conducts spot checks or a random

basis. We also ensure the preservation of records in compliance with the Prevention of Money Laundering Act, 2002. However, the industry in which we operate is subject to identity theft issues, including, availing of loans by providing fraudulent credentials. We have also faced similar issues in the recent past and cannot assure that such incidents would not occur in the future. For further details, please see "Risk Factors - Our Company's reliance on any misleading or misrepresented information provided by potential customers or counterparties or an inaccurate credit appraisal by our Company's employees may affect its credit judgments, as well as the value of and title to the collateral, which may adversely affect its reputation, business and results of operations." on page 22 of this Draft Prospectus.

Employee risk

We have implemented an effective screening programme to conduct pre-employment background checks. Adequate and proper reference checks and screening of the prospective employee's credentials are conducted prior to recruitment.

Regulatory risk

Any communication received by us, including legal notices, customer letters, banks communications, regulatory notices or orders are promptly recorded and forwarded to the relevant departments who are required to process such communication in a timely manner. This process is managed by our in-house regulatory compliance team.

Competition

The financial services industry is highly competitive, and we expect competition to intensify in the future. We face competition in the lending business from domestic and international banks as well as other NBFCs and private unorganized lenders. Banks are increasingly expanding into retail loans in the rural and semi-urban areas of India. We are exposed to the risk that these banks continue to expand their operations into the markets in which we operate, which would result in greater competition and lower spreads on our loans. In particular, many of our competitors may have operational advantages in terms of access to cost-effective sources of funding and in implementing new technologies and rationalising related operational costs.

Insurance

We maintain a director's and officers' liability policy covering our directors and officers against claims arising out of legal and regulatory proceedings and monetary demands for damages. These insurance policies are generally valid for a year and are renewed annually.

Intellectual Property

As part of our lending business, our Company has obtained registrations for its trademarks, which include, among others, *dhanipay,
See also "Risk Factors – We may be unable to protect our logos, brand names and other intellectual property rights which are critical to our business." on page 42.

Legal Proceedings

We are party to various legal proceedings which arise primarily in the ordinary course of our operations. For further details, please see "Outstanding Litigations and Defaults" on page 212.

Human Resources

As at December 31, 2021, we had 5,176 full time employees. Each of our businesses are led by senior executives who are generally, also responsible for certain organisational functions at the group level. Our senior managers have diverse experience in various financial services and functions related to our business. We have instituted training and mentorship programs for our junior and mid-management employees and we intend to continue investing in recruiting, training and maintaining a rewarding work environment. We have recruited and retained talented

employees from a variety of backgrounds, including credit evaluation, risk management, treasury, technology and marketing. We will continue to attract talented employees through our recruitment and retention initiatives. In addition to our full-time employees, we have arrangements with various contractors for contract labour services including for our housekeeping and manned security requirements. Our performance appraisal system helps to analyse the qualitative aspects of our business and managerial dimensions of our employees.

Corporate Social Responsibility ("CSR")

Our CSR initiatives are carried out through the Indiabulls Foundation, a trust established for this purpose, focused on healthcare, education, art and culture, nutrition, sanitation and rural development. For the financial year ended March 31, 2021, our expenditure towards CSR initiatives was ₹66.65 million on a consolidated basis.

Property

Our registered office is located at M-62 and M-63, First Floor, Connaught Place, New Delhi $-110\,001$, India. We also have a corporate office in Gurugram and Mumbai, India. Our registered office, corporate offices and branches are located at premises leased or licensed to us.

HISTORY AND OTHER CORPORATE MATTERS

Brief background of the Company

Our Company was incorporated as 'Malpani Securities Private Limited', a private limited company under the provisions of the Companies Act, 1956, pursuant to a certificate of incorporation issued by the Registrar of Companies, NCT of Delhi and Haryana, dated October 27, 1994. Subsequently, the name of our Company was changed to 'Shivshakti Financial Services Private Limited' pursuant to a fresh certificate of incorporation dated January 13, 2010. Pursuant to a resolution passed in the extra-ordinary general meeting of our shareholders held on October 7, 2014 and a fresh certificate of incorporation issued by the RoC on February 5, 2015, our Company was converted into a public limited company. Subsequently, the name of our Company was changed to 'IVL Finance Limited' pursuant to a fresh certificate of incorporation dated October 19, 2016. Pursuant to a fresh certificate of incorporation dated September 18, 2018, the name of our Company was changed to 'Indiabulls Consumer Finance Limited'. Thereafter, the name of our Company was changed to 'Dhani Loans and Services Limited' and a fresh certificate of incorporation, consequent upon change of name was issued by the RoC on July 7, 2020.

We received a certificate of registration from the RBI to carry on the business of a NBFC without accepting public deposit on May 30, 1998 having registration number 14.00909. Subsequently, we were issued a fresh certificate of registration having registration number B-14.00909 dated April 12, 2010 in lieu of the earlier certificate, due to change in name of our Company. Upon conversion of our Company from a private limited company to public limited company, we were issued a fresh certificate of registration having registration number B-14.00909 dated March 19, 2015 in lieu of the earlier certificate. Further, upon change of name of our Company from 'Shivshakti Financial Services Limited' to 'IVL Finance Limited', we received a new certificate of registration bearing registration number B-14.00909 dated December 13, 2016. Further, upon change of name of our Company from 'IVL Finance Limited' to 'Indiabulls Consumer Finance Limited', we received a new certificate of registration bearing registration number B-14.00909 dated November 2, 2018. Subsequently, upon change of name of our Company from 'Indiabulls Consumer Finance Limited' to 'Dhani Loans and Services Limited', we received a new certificate of registration bearing registration number B-14.00909 dated August 21, 2020.

Our Registered Office is located at M 62 & 63, First Floor, Connaught Place, New Delhi - 110001. We are registered with the Registrar of Companies, NCT of Delhi and Harvana under CIN U74899DL1994PLC062407.

Change in registered office of our Company

The registered office of our Company was shifted from First Floor, 51, Hauz Khas Village, New Delhi – 110 016 to M - 62 & 63, First Floor, Connaught Place, New Delhi – 110 001 with effect from July 17, 2014.

Corporate Office

One International Centre (formerly Indiabulls Finance Centre) Senapati Bapat Marg Elphinstone Road Mumbai – 400 013

Telephone No.: + 91 22 6189 1000, +91 22 6144 6344

Facsimile No.: +91 22 6189 1421

Website: www.dhaniloansandservices.com

Indiabulls House,

448-451, Udyog Vihar, Phase V

Gurugram- 122016

Telephone No.: + 91 124 668 5899 **Facsimile No.:** + 91 124 668 1240

Website: www.dhaniloansandservices.com

Main objects of our Company

The main objects of our Company as contained in our Memorandum of Association are:

- 1. To carry on the business of stock and share broking and its allied matters such as acting as underwriters, sub-underwriters, brokers to issue of securities, dealers in securities, buying, selling, transferring, hypothecating and holding of shares, debentures and securities of all kinds and description. Merchant banks for the purpose of issue of shares/ debentures and securities of all kinds. Lead managers or co-managers, brokers and sub-brokers of stocks and new issue of shares, debentures and securities of all kinds and description, registrars to the issue of securities, share transfer agents, investment business, portfolio management, corporate counseling, investment and financial consultants, finance and discount brokers, foreign exchange brokers (with the permission of RBI and other authorities), advisors and consultants to the issue of securities of all kinds and types in all their aspects in India or outside and manage/arrange mergers and acquisitions.
- 2. To invest in, acquire and hold, buy or sell or otherwise dispose of or deal in securities of any kind, shares, debentures, debenture stocks, securities, properties, bonds, units, obligations and securities issued or guaranteed by any government, state, union territory, municipal or civil body, financial institutions commercial papers, negotiable instruments and paper instruments of all types and kinds.
- 3. To carry on the business of merchant banking in all its aspects, to act as managers to issue and offers, whether by way of public offer or otherwise of shares, stocks, debentures, bonds, units, participation certificates, deposit certificates, notes, bill, warrants or any other instruments whether or not transferable or negotiable, commercial or other paper or scripts (hereinafter collectively referred to as the "securities") to act as agents of and or dealers in the securities in the course of merchant banking business, to act as discount house for any of securities, to act as financial consultants, advisors and counselors in investment and capital markets, to underwrite, subunderwrite or to provide stand-by or procurement arrangements, to issue guarantees or to give any other commitments for subscribing or agreeing to subscribe or procure, agree to procure subscription for the securities to manage portfolio investments, to provide financial and investment assistance for the purposes herein, to act as an issue house, registrar to issue, transfer agents, for the securities, to manage and administer computer centers and clearing houses for the securities to form syndicate of consortia of managers, agents and purchase for or of any of the securities, to act as brokers, dealers, and agents of or in connection with the securities, bullions and precious metals, to syndicate any financial arrangement whether in domestic market or in international market and whether by way of any loans, guarantees, export and yard credits, to undertake the work of factoring of bills and other commercial papers and to arrange and/or co-ordinate documentation and negotiable in this regard.
- 4. To hold investments in various step-down subsidiaries for investing, acquiring, holding, purchasing or procuring equity shares, debentures, bonds, mortgages, obligations, securities of any kind issued or guaranteed by the Company.
- 5. To provide investment advisory services on the internet or otherwise; provide financial consultancy in the area of personal and corporate finance; publish books and CD ROMs and any other information related to the above; to conduct the business of hybrid financial instruments; to conduct depository participant services; to conduct de-materialisation and re-materialisation of shares; set up depository participant centers at various regions in India and to perform all related, incidental, ancillary and allied services.
- 6. To receive funds, deposits and investments from the public, Government agencies, financial institutions and corporate bodies; grant advances and loans; conduct advisory services related to banking activities, project financing, funding of mergers and acquisition activities; fund management and activities related to money market operations; to carry on the business of portfolio management services, investment advisory services; custodial services; asset management services; leasing and hire purchase; mutual fund services and to act as brokers of real estate and financial instruments.
- 7. To carry on the business of financing; provide lease and hire purchase services; to provide consultancy in the area of lease and hire purchase financing and to operate mutual funds; receive funds from investors; equity or debt instrument research activity instrument in debt and/or equity instruments.

Awards and Recognitions

We have received the following awards:

Financial Year	Particulars Particulars
2019	Award for 'Best Use of Mobile in a Digital Campaign' at the Digital Industry Awards part
	of the 2 nd Chief Digital Officer Summit
2019	Awards for 'Best Mobile Search Campaign (Bronze)' and 'Best Display Campaign
	(Bronze)' at India Digital Awards, 2019
2019	Awarded to Indiabulls group for 'Innovation of the Year- Fintech' at Inflection organized
	by NASSCOM
2022	Our mobile application is rated 3.8 stars on Google play store as on the date of this Draft
	Prospectus
2022	Award for "Best Use of Sports Channel" at E4M, Primetime Awards, 2021

Key terms of our Material Agreements

Except as stated below, our Company has not entered into any material agreement or material contract other than in the ordinary course of business within the previous two years.

a. Share purchase agreement dated March 20, 2020 between our Company, and certain shareholders of the Company and DSL along with certain of its shareholders

Our Company has acquired 55,00,000 equity shares of face value of ₹ 10 each of IIAL, representing 100% of the issued and paid-up share capital of IIAL, pursuant to a share purchase agreement dated March 20, 2020, between the Company and certain shareholders of the Company as the purchasers and DSL along with certain of its shareholders as sellers. Pursuant to the acquisition, IIAL has become wholly owned subsidiary of our Company. Subsequent to this, the Company has further invested ₹ 3,500.00 million in the equity share capital of IIAL.

b. Share purchase agreement dated April 1, 2020 between the promoters of Transerv and the Company

Our Company has acquired 33,72,885 equity shares of face value of ₹ 10 each, aggregating to 52.06% of the issued and paid-up equity share capital of TranServ on a fully diluted basis pursuant to a share purchase agreement dated April 1, 2020 between the promoters of TranServ as the sellers and the Company as acquirer. Further, our Company acquired 3,85,041 equity shares aggregating to 5.94% of the issued and paid-up equity share capital of TranServ on a fully diluted basis pursuant to a share purchase agreement dated April 1, 2020 between the promoters of TranServ as the sellers and the Company as acquirer. Pursuant to the acquisitions, TranServ has become wholly owned subsidiary of our Company.

Our Subsidiaries

As on the date of this Draft Prospectus, our Company has the following subsidiaries.

S No.	Name of the Entity	Equity Holding (%)	Registered Address	Activity undertaken by the entity
1.	Indiabulls Investment Advisors Limited	100	M-62 & 63, First Floor Connaught Place New Delhi DL 110001 IN	IIAL is engaged in marketing of non-discretionary wealth management products.
2.	TranServ Limited	100	Unit No. 401 & 402, One International Center, 4th Floor, Tower-1, S.B. Marg, Elphinstone Road(W) Mumbai MH 400013 IN	Transerv has been authorized by the RBI under the Payment and Settlement Systems Act, 2007, as amended, to issue and operate semi-closed prepaid payment instruments, pursuant to which Transerv

S No.	Name of the Entity	Equity Holding (%)	Registered Address	Activity undertaken by the entity
				operates a wallet service under the brand 'Dhani Pay'. It is also authorised to issue digital and physical Rupay Cards for its customers.
3.	Indiabulls Distribution Services Limited	86.04	M-62 & 63, First Floor Connaught Place New Delhi Central Delhi DL 110001 IN	IDSL is engaged in marketing of non-discretionary wealth management products.
4.	Indiabulls Alternate Investments Limited	86.04	M-62 & 63, First Floor Connaught Place, Delhi Central Delhi DL 110001 IN	IAIL is engaged primarily in the business of investment management, marketing, fund raising, advising and administration of SEBI registered alternative investment funds.

Our Associate Company(ies)

Nil

Joint Venture(s) and Memorandum of Understanding(s) (MoU)

Nil

The organisational structure of our Company is as follows:

Please refer to "Our Business – Corporate Structure" on page 132.

REGULATIONS AND POLICIES

The following is a summary of relevant regulations and policies prescribed by the Government of India and other regulatory bodies that are applicable to our Company's business. Taxation statutes such as the Income Tax Act, Central Sales Tax Act, 1956 and applicable local sales tax statutes labour regulations such as the Employees State Insurance Act, 1948 and the Employees Provident Fund and Miscellaneous Provisions Act, 1952, and other miscellaneous regulations such as the Trade and Merchandise Marks Act, 1958 and applicable Shops and Establishments statutes apply to us as they do to any other Indian company and therefore have not been detailed below. The information detailed below has been obtained from various legislations, including rules and regulations promulgated by regulatory bodies, and the bye-laws of the respective local authorities that are available in the public domain. The regulations set out below may not be exhaustive and are merely intended to provide general information to the investors and are neither designed nor intended to substitute for professional legal advice. The statements below are based on the current provisions of Indian law, which are subject to change or modification by subsequent legislative, regulatory, administrative or judicial decisions.

For the purposes of this section, references to any legislation, act, regulation, rule, guideline, policy, circular, notification or clarification are to such legislation, act, regulation, rule, guideline, policy, circular, notification or clarification as amended from time to time.

Investors shall carefully consider the information described below, together with the information set out in other sections of this Draft Prospectus including the financial statements before making an investment decision relating to the NCDs, as any changes in the regulations and policies could have a material adverse effect on our Company's business.

The major regulations governing our Company are detailed below:

We are a non-deposit taking (which does not accept public deposits), systemically important, NBFC. As such, our business activities are regulated by RBI Regulations applicable to non-public deposit accepting NBFCs ("NBFC-ND") and any other circular/ regulation/ framework/ rules/ guidelines/ press release etc. as may be issued by RBI in relation to the business of our Company.

As at February 17, 2020, the RBI issued an updated Master Direction - Non-Banking Financial Company - Systemically Important Non-Deposit taking Company and Deposit taking Company (Reserve Bank) Directions, 2016, (as updated) applicable to all NBFC-NDSIs.

Regulations governing NBFCs

As per the RBI Act, a financial institution has been defined as a company which includes a non-banking institution carrying on as its business or part of its business the financing activities, whether by way of making loans or advances or otherwise, of any activity, other than its own and it is engaged in the activities of loans and advances, acquisition of shares/stock/bonds/debentures/securities issued by the Government of India or other local authorities or other marketable securities of like nature, leasing, hire-purchase, insurance business, chit business but does not include any institution whose principal business is that of carrying out any agricultural or industrial activities or the sale/purchase/construction of immovable property.

As per prescribed law any company that carries on the business of a non-banking financial institution as its 'principal business' is to be treated as an NBFC. The term 'principal business' has not been defined in any statute, however, RBI has clarified through a press release (Ref. No. 1998-99/1269) issued in 1999, that in order to identify a particular company as an NBFC, it will consider both the assets and the income pattern as evidenced from the last audited balance sheet of the company to decide a company's principal business. The company will be treated as an NBFC if its financial assets are more than 50 percent of its total assets (netted off by intangible assets) and income from financial assets should be more than 50 percent of the gross income. Both these tests are required to be satisfied in order to determine the principal business of a company.

Every NBFC is required to submit to the RBI a certificate, from its statutory auditor within one month from the date of finalisation of the balance sheet and in any case, not later than December 30 of that year, stating that it is engaged in the business of non-banking financial institution requiring it to hold a certificate of registration.

NBFCs are primarily governed by the RBI Act, the Master Direction – Non-Banking Financial Company – Non-Systemically Important Non-Deposit taking Company (Reserve Bank) Directions, 2016, Peer to Peer Lending

Platform (Reserve Bank) Directions, 2017 ("**Peer to Peer Regulations**"), Reserve Bank Commercial Paper Directions, 2017 ("**Commercial Papers Directions**") and the Non-Banking Financial Companies Acceptance of Public Deposits (Reserve Bank) Directions, 2016. In addition to these regulations, NBFCs are also governed by various circulars, notifications, guidelines and directions issued by the RBI from time to time.

Although by definition, NBFCs are permitted to operate in similar sphere of activities as banks, there are a few important and key differences. The most important such distinction is that an NBFC cannot accept deposits repayable on demand – in other words, NBFCs can only accept fixed term deposits. Thus, NBFCs are not permitted to issue negotiable instruments, such as cheques which are payable on demand.

Section 45-IA of the RBI Act makes it mandatory for every NBFC to get itself registered with the Reserve Bank in order to be able to commence any of the aforementioned activities.

Further, an NBFC may be registered as a deposit accepting NBFC ("**NBFC-D**") or as a non-deposit accepting NBFC ("**NBFC-ND**"). NBFCs registered with RBI are further classified as:

- Asset finance companies;
- Investment companies;
- Systemically Important Core Investment Company;
- Loan companies and/or
- Infrastructure finance companies.
- Infrastructure debt fund NBFCs;
- NBFC micro finance institutions;
- NBFC -Factors:
- Mortgage guarantee companies;
- NBFC- non-operative financial holding company; and
- Non-Banking Financial Company-Peer to Peer Lending Platform.

RBI, by way of circular bearing reference number RBI/2018-19/130 DNBR (PD) CC.No.097/03.10.001/2018-19 dated February 22, 2019, has harmonised different categories of NBFCs into fewer ones, based on the principle of regulation by activity rather than regulation by entity. Accordingly, RBI has merged the three categories of NBFCs viz. Asset Finance Companies (AFC), Loan Companies (LCs) and Investment Companies (ICs) into a new category called NBFC - Investment and Credit Company (NBFC-ICC). Further, differential regulations relating to bank's exposure to the three categories of NBFCs viz., AFCs, LCs and ICs were harmonised. Further, a deposit taking NBFC-ICC shall invest in unquoted shares of another company which is not a subsidiary company or a company in the same group of the NBFC, an amount not exceeding twenty per cent of its owned fund.

Our Company has been classified as an NBFC-ND-SI ("NBFC-ND-SI").

Reserve Bank of India (Digital Payment Security Controls) directions, 2021

The RBI has given direction on February 18, 2021, which provides necessary guidelines for the regulated entities to set up robust governance structure and implement common minimum standards of security controls for digital payments products and services.

The directions shall be applicable to 4 (four) categories of the regulated entities: (i) SCBs (excluding Regional Rural Banks); (ii) small finance banks; (iii) payments banks; and (iv) credit card issuing non-banking financial companies. The master directions provide for a new set of regulatory guidelines for a safer and secure digital payment system. Amongst other things, the following are the key features of this direction:

- (a) The direction requires the regulated entities to formulate a policy for digital payment products and services with the approval of their respective board of directors.
- (b) The regulated entities are required to implement web application firewall solution and distributed denial of service (DDOS) mitigation techniques to secure the digital payment products and services offered over the internet.

The regulated entities are required to have an escrow arrangement for the source code of digital payment applications that are licensed by a third-party vendor so as to ensure continuity of services in the event such third party vendor defaults or is unable to provide services.

Systemically Important NBFC-NDs

As per the NBFC Master Directions, the revised threshold for defining systemic significance for NBFCs-ND was introduced in the light of the overall increase in the growth of the NBFC sector. NBFCs-ND-SI will henceforth be those NBFCs-ND which have asset size of ₹5,000 million and above as per the last audited balance sheet. Moreover, as per this amendment, all NBFCs-ND with assets of ₹5,000 million and above, irrespective of whether they have accessed public funds or not, shall comply with prudential regulations as applicable to NBFCs-ND-SI. NBFCs-ND-SI is required to comply with conduct of business regulations if customer interface exists. All systemically important NBFCs are required to maintain a minimum Capital to Risk-Weighted Assets Ratio ("CRAR") of 15%.

Rating of NBFCs

Pursuant to the RBI circular DNBS (PD) CC. No.134/03.10.001/2008-2009 dated February 04, 2009, all NBFCs with an asset size of ₹5,000 million are required to, as per RBI instructions to, furnish information about downgrading or upgrading of the assigned rating of any financial product issued by them within 15 days of a change in rating.

Prudential Norms

The RBI Master Circular on Non-Banking Financial Company – Systemically Important Non-Deposit taking Company (Reserve Bank) Directions, 2016 ("ND-SI-Directions"), amongst other requirements prescribe guidelines on NBFC-ND regarding income recognition, asset classification, provisioning requirements, constitution of an audit committee, capital adequacy requirements, concentration of credit/investment and norms relating to infrastructure loans. The ND-SI-Directions state that the credit/ investment norms shall not apply to a systemically important non-banking financial company not accessing public funds in India, either directly or indirectly, and not issuing guarantees.

Corporate governance norms

As per the ND-SI-Directions, all NBFC-ND-SI are required to adhere to certain corporate governance norms, including constitution of an audit committee, a nomination committee, an asset liability management committee and integrated risk management committee. NBFCs are required to furnish to the RBI a quarterly statement on change of directors, and a certificate from the managing director of the NBFC that fit and proper criteria in selection of the directors has been followed. Further, all applicable NBFCs shall have to frame their internal guidelines on corporate governance with the approval of its board of directors, enhancing the scope of the guidelines without sacrificing the spirit underlying the above guidelines and it shall be published on the company's web-site, if any, for the information of various stakeholders constitution of a nomination committee, an integrated risk management committee and certain other norms in connection with disclosure, transparency and connected lending has also been prescribed in the RBI Master Circular. Further, RBI *vide* notification dated November 10, 2014 has mandated the Audit Committee to ensure that an information systems audit of the internal systems and processes is conducted at least once in two years to assess operational risks faced by the company. RBI has also mandated the NBFCs to have a policy to ascertain the 'fit and proper criteria' at the time of appointment of directors and on a continuing basis.

Provisioning Requirements

An NBFC-ND, after taking into account the time lag between an account becoming non-performing, its recognition, the realisation of the security and erosion overtime in the value of the security charged, shall make provisions against sub-standard assets, doubtful assets and loss assets in the manner provided for in the ND-SI-Directions.

In the interests of counter cyclicality and so as to ensure that NBFCs create a financial buffer to protect them from the effect of economic downturns, RBI vide their circular no. DNBS.PD.CC. No.207/ 03.02.002 /2010-11 dated January 17, 2011, introduced provisioning for Standard Assets by all NBFCs. NBFCs are required to make a general provision at 0.25% of the outstanding standard assets. RBI vide their circular no. DNBR (PD) CC No. 037/03.01.001/2014-15 dated June 11, 2015 raised the provision for standard assets to 0.40% to be met by March 2018. The provisions on standard assets are not reckoned for arriving at net NPAs. The provisions towards Standard Assets are not needed to be netted from gross advances but shown separately as 'Contingent Provisions against Standard Assets' in the balance sheet. NBFCs are allowed to include the 'General Provisions on Standard Assets' in Tier II capital which together with other 'general provisions/ loss reserves' will be admitted as Tier II capital only up to a maximum of 1.25% of the total risk-weighted assets.

Capital Adequacy Norms

Every NBFC-ND-SI is required to maintain, with effect from March 31, 2011, a minimum capital ratio consisting of Tier I and Tier II capital of not less than 15% of its aggregate risk weighted assets on balance sheet and of risk adjusted value of off-balance sheet items is required to be maintained. Also, the total of the Tier II capital of a NBFC-MFI shall not exceed 100% of the Tier I capital.

Tier-I Capital has been defined in the ND-SI Directions as, owned funds as reduced by investment in shares of other NBFCs and in shares, debentures, bonds, outstanding loans and advances including hire purchase and lease finance made to and deposits with subsidiaries and companies in the same group exceeding, in aggregate, 10% of the owned fund and perpetual debt instruments issued by a systemically important NBFC-ND in each year to the extent it does not exceed 15% of the aggregate Tier I capital of such company as on March 31 of the previous accounting year.

Owned Funds has been defined in the ND-SI Directions as, paid-up equity capital, preference shares which are compulsorily convertible into equity, free reserves, balance in share premium account; capital reserve representing surplus arising out of sale proceeds of asset, excluding reserves created by revaluation of assets; less accumulated loss balance, book value of intangible assets and deferred revenue expenditure, if any.

Tier - II Capital has been defined in the ND-SI Directions, includes the following: (a) preference shares other than those which are compulsorily convertible into equity; (b) revaluation reserves at discounted rate of 55%; (c) general provisions (including that for standard assets) and loss reserves to the extent these are not attributable to actual diminution in value or identifiable potential loss in any specific asset and are available to meet unexpected losses, to the extent of one-and-one-fourth percent of risk weighted assets; (d) hybrid debt capital instruments; and (e) subordinated debt to the extent the aggregate does not exceed Tier - I capital; and (f) perpetual debt instrument issued by a systemically important NBFC-ND, which is in excess of what qualifies for Tier I Capital to the extent that the aggregate Tier-II capital does not exceed 15% of the Tier -I capital.

Hybrid debt means, capital instrument, which possess certain characteristics of equity as well as debt.

Subordinated debt means a fully paid up capital instrument, which is unsecured and is subordinated to the claims of other creditors and is free from restrictive clauses and is not redeemable at the instance of the holder or without the consent of the supervisory authority of the NBFC. The book value of such instrument is subjected to discounting as prescribed.

Exposure Norms

In order to ensure better risk management and avoidance of concentration of credit risks, the RBI has, in terms of the ND-SI Directions, prescribed credit exposure limits for financial institutions in respect of their lending to single/ group borrowers. Credit exposure to a single borrower shall not exceed 15% of the owned funds of the systemically important NBFC-ND, while the credit exposure to a single group of borrowers shall not exceed 25% of the owned funds of the systemically important NBFC-ND. Further, the systemically important NBFC-ND may not invest in the shares of another company exceeding 15% of its owned funds, and in the shares of a single group of companies exceeding 25% of its owned funds. However, this prescribed ceiling shall not be applicable on a NBFC-ND-SI for investments in the equity capital of an insurance company to the extent specifically permitted by the RBI. Any NBFC-ND-SI not accessing public funds, either directly or indirectly may make an application to the RBI for modifications in the prescribed ceilings Any NBFC-ND-SI classified as asset finance company by RBI, may in exceptional circumstances, exceed the above ceilings by 5% of its owned fund, with the approval of its Board of Directors. The loans and investments of the systemically important NBFC-ND taken together may not exceed 25% of its owned funds to or in single party and 40% of its owned funds to or in single group of parties. An NBFC-ND-SI may, make an application to the RBI for modification in the prescribed ceilings. Further, NBFC ND SI may exceed the concentration of credit/investment norms, by 5% for any single party and by 10% for a single group of parties, if the additional exposure is on account of infrastructure loan and/or investment.

Asset Classification

The ND-SI-Directions require that every NBFC shall, after taking into account the degree of well-defined credit weaknesses and extent of dependence on collateral security for realisation, classify its lease/hire purchase assets, loans and advances and any other forms of credit into the following classes:

- Standard assets;
- Sub-standard Assets;

- Doubtful Assets: and
- Loss assets

Further, such class of assets would not be entitled to be upgraded merely as a result of rescheduling, unless it satisfies the conditions required for such upgradation. At present every NBFC is required to make a provision for standard assets at 0.40%.

Other stipulations

All NBFCs are required to frame a policy for demand and call loan that includes provisions on the cut-off date for recalling the loans, the rate of interest, periodicity of such interest and periodical reviews of such performance.

The prudential norms also specifically prohibit NBFCs from lending against its own shares.

Net Owned Fund

Section 45-IA of the RBI Act provides that to carry on the business of a NBFC, an entity would have to register as an NBFC with the RBI and would be required to have a minimum net owned fund of ₹ 20 million. For this purpose, the RBI Act has defined "net owned fund" to mean:

Net Owned Fund - The aggregate of the paid-up equity capital and free reserves as disclosed in the latest balance sheet of the company, after deducting (i) accumulated balance of losses, (ii) deferred revenue expenditure, (iii) deferred tax asset (net); and (iv) other intangible assets; and further reduced by the amounts representing, (i) investment by such companies in shares of:

(i) its subsidiaries, (ii) companies in the same group, (iii) other NBFCs; and

(ii) the book value of debentures, bonds, outstanding loans and advances (including hire purchase and lease finance) made to, and deposits with (i) subsidiaries of such companies; and (ii) companies in the same group, to the extent such amount exceeds 10% of (a) above.

Further, in accordance with the ND-SI Directions, a non-banking financial company holding a certificate of registration issued by the RBI and having minimum net owned fund of less than ₹20 million may continue to carry on the business of non-banking financial institution, if such company achieves net owned fund of ₹20 million before April 1, 2017.

Reserve Fund

In addition to the above, Section 45-IC of the RBI Act requires NBFCs to create a reserve fund and transfer therein a sum of not less than 20% of its net profits earned annually before declaration of dividend. Such a fund is to be created by every NBFC irrespective of whether it is a ND NBFC or not. Such sum cannot be appropriated by the NBFC except for the purpose as may be specified by the RBI from time to time and every such appropriation is required to be reported to the RBI within 21 days from the date of such appropriation.

Maintenance of liquid assets

The RBI through notification dated January 31, 1998, as amended has prescribed that every NBFC shall invest and continue to invest in unencumbered approved securities valued at a price not exceeding the current market price of such securities an amount which shall, at the close of business on any day be not less than 10% in approved securities and the remaining in unencumbered term deposits in any scheduled commercial bank; the aggregate of which shall not be less than 15% of the public deposit outstanding at the last working day of the second preceding quarter.

NBFCs such as the Company, which do not accept public deposits, are subject to lesser degree of regulation as compared to a NBFC-D and are governed by the RBI's Non-Deposit Accepting Companies Directions.

An NBFC-ND is required to inform the RBI of any change in the address, telephone no's, etc. of its registered office, names and addresses of its directors/auditors, names and designations of its principal officers, the specimen signatures of its authorised signatories, within one month from the occurrence of such an event. Further, an NBFC-ND would need to ensure that its registration with the RBI remains current.

All NBFCs (whether accepting public deposits or not) having an asset base of ₹1,000 million or more or holding public deposits of ₹200 million or more (irrespective of asset size) as per their last audited balance sheet are required to comply with the RBI Guidelines for an Asset-Liability Management System.

Similarly, all NBFCs are required to comply with "Know Your Customer Guidelines - Anti Money Laundering Standards" issued by the RBI, with suitable modifications depending upon the activity undertaken by the NBFC concerned.

Reserve Bank of India (Know Your Customer (KYC)) Master Directions, 2016 dated February 25, 2016, as amended ("RBI KYC Directions")

The RBI KYC Directions are applicable to every entity regulated by the RBI, specifically, scheduled commercial banks, regional rural banks, local area banks, primary (urban) co-operative banks, state and central co-operative banks, all India financial institutions, NBFCs, miscellaneous non-banking companies and residuary non-banking companies, amongst others. In terms of the RBI KYC Directions, every entity regulated thereunder is required to formulate a KYC policy which is duly approved by the board of directors of such entity or a duly constituted committee thereof. The KYC policy formulated in terms of the RBI KYC Directions is required to include four key elements, being customer acceptance policy, risk management, customer identification procedures and monitoring of transactions. It is advised that all NBFC'S adopt the same with suitable modifications depending upon the activity undertaken by them and ensure that a proper policy framework of anti-money laundering measures is put in place. The RBI KYC Directions provide for a simplified procedure for opening accounts by NBFCs. It also provides for an enhanced and simplified due diligence procedure. It has prescribed detailed instructions in relation to, inter alia, the due diligence of customers, record management, and reporting requirements to Financial Intelligence Unit – India. The RBI KYC Directions have also issued instructions on sharing of information while ensuring secrecy and confidentiality of information held by Banks and NBFCs. The regulated entities must also adhere to the reporting requirements under Foreign Account Tax Compliance Act and Common Reporting Standards. The RBI KYC Directions also require the regulated entities to ensure compliance with the requirements/obligations under international agreements. The regulated entities must also pay adequate attention to any money-laundering and financing of terrorism threats that may arise from new or developing technologies, and ensure that appropriate KYC procedures issued from time to time are duly applied before introducing new products/services/technologies. The RBI KYC Directions were updated on 20 April 2018 to enhance the disclosure requirements under the Prevention of Money-Laundering Act, 2002 and in accordance with the Prevention of Money-Laundering Rules vide Gazette Notification GSR 538 (E) dated June 1, 2017 and the final judgment of the Supreme Court in the case of Justice K.S. Puttaswamy (Retd.) & Another v. Union of India (Writ Petition (Civil) 494/2012). The Directions were updated to accommodate authentication as per the AADHAR (Targeted Delivery of Financial and Other Subsidies, Benefits and Services) Act, 2016 and use of an Indian resident's Aadhar number as a document for the purposes of fulfilling KYC requirement.

The RBI KYC Directions were further updated on January 9, 2020 with a view to leveraging the digital channels for customer identification process by regulated entities, whereby the RBI has decided to permit video-based customer identification process as a consent based alternate method of establishing the customer's identity, for customer onboarding.

Scale Based Regulation (SBR): A Revised Regulatory Framework for NBFCs

On 22 October 2021, the RBI issued a notification on 'Scale Based Regulation (SBR): A Revised Regulatory Framework for NBFCs' (SBR Framework). The SBR Framework will come into effect from 1 October 2022 (except for certain compliance requirements relating to funding of initial public offerings (IPOs) which would be effective from 1 April 2022).

Under the SBR Framework, the RBI has introduced four scale-based layers for regulating NBFCs (base layer, middle layer, upper layer, and top layer). Going forward, all NBFCs will be bucketed and regulated under one of these layers.

The base layer will have non-deposit taking NBFCs with assets worth up to Rs 10,000 million. Finance firms working as peer-to-peer (P2P) lending, account aggregator firms, non-operative financial holding company (NOFHC) and entities that do not avail of public funds or have any customer interface will also be in this layer. The middle layer will comprise deposit-taking NBFCs irrespective of asset size, non-deposit-taking firms with assets worth Rs 10,000 million or more, as well as housing finance firms. Standalone primary dealers, infrastructure debt fund investment companies and infrastructure finance companies will also come under this category. NBFCs which

warrant enhanced regulatory requirements based on a set of parameters and scoring methodology will feature in the upper layer. The top-10 eligible NBFCs in terms of asset size will always be in the upper layer, irrespective of any other factor. The top layer can get populated if the regulator thinks there is a substantial increase in the potential risk from specific NBFCs in the upper layer.

The RBI has clarified that the existing regulations and directions notified for NBFCs will continue to apply other than the changes introduced under the SBR Framework.

Accounting Standards & Accounting policies

Subject to the changes in Indian Accounting Standards ("IAS") and regulatory environment applicable to a NBFC we may change our accounting policies in the future and it might not always be possible to determine the effect on the statement of profit and loss of these changes in each of the accounting years preceding the change. In such cases our profit/loss for the preceding years might not be strictly comparable with the profit/loss for the period for which such accounting policy changes are being made. The Ministry of Corporate Affairs has amended the existing IAS vide Companies (Indian Accounting Standards) (Amendment) Rules, 2017 on March 17, 2017 and the same is applicable to our Company from April 1, 2018.

Master Direction dated September 29, 2016 on Monitoring of Frauds in NBFCs (Reserve Bank) Directions, 2016

All NBFC-ND-SIs shall put in place a reporting system for frauds and fix staff accountability in respect of delays in reporting of fraud cases to the RBI. An NBFC-ND-SI is required to report all cases of fraud of ₹1 lakhs and above, and if the fraud is of ₹10 million or above, the report should be sent in the prescribed format within three weeks from the date of detection thereof. The NBFC-ND-SI shall also report cases of fraud by unscrupulous borrowers and cases of attempted fraud.

Reporting by Statutory Auditor

The statutory auditor of the NBFC-ND is required to submit to the Board of Directors of the company along with the statutory audit report, a special report certifying that the Directors have passed the requisite resolution mentioned above, not accepted any public deposits during the year and has complied with the prudential norms relating to income recognition, accounting standards, asset classification and provisioning for bad and doubtful debts as applicable to it. In the event of non-compliance, the statutory auditor is required to directly report the same to the RBI.

Master Direction – Non-Banking Financial Companies Auditor's Report (Reserve Bank) Directions, 2016

In addition to the report made by the auditor under Section 143 of the Companies Act, 2013 on the accounts of an NBFC-ND-SI, the auditor shall make a separate report to the Board of Directors of the company on inter alia examination of validity of certificate of registration obtained from the RBI, whether the NBFC is entitled to continue to hold such certificate of registration in terms of its Principal Business Criteria (financial asset / income pattern) as on March 31 of the applicable year, whether the NBFC is meeting the required net owned fund requirement, whether the board of directors has passed a resolution for non-acceptance of public deposits, whether the company has accepted any public deposits during the applicable year, whether the company has complied with the prudential norms relating to income recognition, accounting standards, asset classification and provisioning for bad and doubtful debts as applicable to it, whether the capital adequacy ratio as disclosed in the return submitted to the Bank in form NBS- 7, has been correctly arrived at and whether such ratio is in compliance with the minimum CRAR prescribed by the Bank, whether the company has furnished to the Bank the annual statement of capital funds, risk assets/exposures and risk asset ratio (NBS-7) within the stipulated period, and whether the non-banking financial company has been correctly classified as NBFC Micro Finance Institutions ("MFI").

Master Direction- Non-Banking Financial Company Returns (Reserve Bank) Directions, 2016

All NBFCs are required to put in place a reporting system for filing various returns with the RBI. An NBFC-ND-SI is required to file on a quarterly basis a return on important financial parameters, including components of assets and liabilities, profit and loss account, exposure to sensitive sectors etc., NBS-7 on prudential norms on a quarterly basis, multiple returns on asset-liability management to address concerns regarding inter alia asset liability mismatches and interest rate risk, quarterly report on branch information, and Central Repository of Information on Large Credits ("CRILC") on a quarterly basis as well as all Special Mention Accounts-2 ("SMA-2") status on a

weekly basis to facilitate early recognition of financial distress, prompt steps for resolution and fair recovery for lenders.

Master Direction on Information Technology Framework for the NBFC Sector, 2017

All systemically important NBFCs must implement the security enhancement requirements under the Master Direction with respect to enhancing security of its Information Technology/Information Security Framework ("IT") business continuity planning, disaster recovery and management. NBFCs must constitute an IT Strategy Committee and IT Steering Committee and formulate an IT and Information Security Policy in furtherance of the same. Further, a Cyber Crisis Management Plan must be formulated to address cyber intrusions and attacks. It has to be implemented by applicable NBFCs by June 2018.

The Master Directions on Prepaid Payment Instruments, 2021 (PPIs) - RBI Notification ("PPI Directions")

These master directions have recently superseded the Reserve Bank of India (Issuance and Operation of Prepaid Payment Instruments) Directions, 2017. The PPI Directions define prepaid payment instruments ("PPIs") as instruments that facilitate purchase of goods and services, financial services, remittance facilities, etc., against the value stored therein. All PPIs other than closed system PPIs are regulated by RBI and are of two types, i) small PPIs, which are issued after obtaining minimum details of the PPI holder and shall be used only for purchase of goods and services; and ii) Full KYC PPIs, issued after completing KYC of the PPI holder and shall be used for purchase of goods and services, funds transfer or cash withdrawal. The PPI Directions further regulate the operation of PPIs in India by governing aspects such as cross-border outward transactions and inward remittances through PPIs and prescribing transactional limits for each category of PPI.

Additionally, the PPI Directions provide that PPI issuers should implement interoperability amongst PPIs (issued by both bank and non-bank entities) and where PPIs are issued in the form of wallets, interoperability across PPIs shall be enabled through UPI.

Directions on Managing Risks and Code of Conduct in Outsourcing of Financial Services by NBFCs, 2017

With a view to put in place necessary safeguards applicable to outsourcing of activities by NBFCs, the RBI has issued directions on managing risks and code of conduct in outsourcing of financial services by NBFCs ("Risk Management Directions"). The Risk Management Directions specify that core management functions like internal auditing, compliance functions, decision making functions such as compliance with KYC norms shall not be outsourced by NBFCs. Further, the Risk Management Directions specify that outsourcing of functions shall not limit its obligations to its customers.

Financing of NBFCs by bank

The RBI by way of its notification no. RBI/2019-20/60/DBR.No.BP.BC.18/21.01.003/2019-20 dated September 12, 2019 ("**Framework**") amended the large exposures framework issued on December 1, 2016 vide notification no. RBI/2016-17/167/DBR.No.BP.BC.43/21.01.003/2-16-17 governing exposures norms and concentration risks concerning banks and NBFCs. The current Framework restricts the banks' exposure to a single NBFC (excluding gold loan companies) to 20% of its eligible capital base, with consideration of more stringent exposure limits set down in respect of certain categories of NBFCs based on risk perception. Furthermore, banks' exposure to a group of connected NBFCs or group of connected counterparties having NBFCs in the group stands restricted to 25% of their tier I capital. This Framework, notwithstanding the percentage increase in subsequent years, currently limits a bank's exposure to NBFCs.

Norms for excessive interest rates

In addition, the RBI has introduced *vide* a circular bearing reference number RBI/ 2006-07/ 414 dated May 24, 2007 whereby RBI has requested all NBFCs to put in place appropriate internal principles and procedures in determining interest rates and processing and other charges. In addition to the aforesaid instruction, the RBI has issued a Master Circular on Fair Practices Code dated July 1, 2015 for regulating the rates of interest charged by the NBFCs. These circulars stipulate that the board of each NBFC is required to adopt an interest rate model taking into account the various relevant factors including cost of funds, margin and risk premium. The rate of interest and the approach for gradation of risk and the rationale for charging different rates of interest for different categories of borrowers are required to be disclosed to the borrowers in the application form and expressly communicated in the sanction letter. Further, this is also required to be made available on the NBFCs website or published in newspapers and is required

to be updated in the event of any change therein. Further, the rate of interest would have to be an annualised rate so that the borrower is aware of the exact rates that would be charged to the account.

Supervisory Framework

In order to ensure adherence to the regulatory framework by systemically important ND-NBFCs, the RBI has directed such NBFCs to put in place a system for submission of an annual statement of capital funds, and risk asset ratio etc. as at the end of March every year, in a prescribed format. This return is to be submitted electronically within a period of three months from the close of every financial year. Further, a NBFC is required to submit a certificate from its statutory auditor that it is engaged in the business of non-banking financial institution with requirement to hold a certificate of registration under the RBI Act. This certificate is required to be submitted within one month of the date of finalisation of the balance sheet and in any other case not later than December 30 of that particular year. Further, in addition to the auditor's report under Section 143 of the Companies Act, 2013 the auditors are also required to make a separate report to the Board of Directors on certain matters, including correctness of the capital adequacy ratio as disclosed in the return NBS-7 to be filed with the RBI and its compliance with the minimum CRAR, as may be prescribed by the RBI. Where the statement regarding any of the items referred relating to the above, is unfavorable or qualified, or in the opinion of the auditor the company has not complied with the regulations issued by RBI, it shall be the obligation of the auditor to make a report containing the details of such unfavourable or qualified statements and/or about the non-compliance, as the case may be, in respect of the company to the concerned regional office of the Department of Non-Banking Supervision of the Bank under whose jurisdiction the registered office of the company is located.

Asset Liability Management

The RBI has prescribed the Guidelines for Asset Liability Management ("ALM") System in relation to NBFCs ("ALM Guidelines") that are applicable to all NBFCs through a Master Circular on Miscellaneous Instructions to All Non-Banking Financial Companies dated July 1, 2015. As per this Master Circular, the NBFCs (engaged in and classified as equipment leasing, hire purchase finance, loan, investment and residuary non-banking companies) meeting certain criteria, including, an asset base of ₹10,000 lakhs, irrespective of whether they are accepting / holding public deposits or not, or holding public deposits of ₹2,000 lakhs or more (irrespective of the asset size) as per their audited balance sheet as of March 31, 2001, are required to put in place an ALM system. The ALM Guidelines mainly address liquidity and interest rate risks. In case of structural liquidity, the negative gap (i.e. where outflows exceed inflows) in the 1 to 30/31 days' time-bucket should not exceed the prudential limit of 15% of cash outflows of each time-bucket and the cumulative gap of up to one year should not exceed 15% of the cumulative cash outflows of up to one year. In case these limits are exceeded, the measures proposed for bringing the gaps within the limit should be shown by a footnote in the relevant statement.

Foreign Investment Regulations

Foreign investment in Indian securities is regulated through the consolidated Foreign Direct Investment ("FDI") Policy and Foreign Exchange Management Act, 1999 ("FEMA"). The government bodies responsible for granting foreign investment approvals are the concerned ministries/ departments of the Government of India and the RBI. The Union Cabinet has approved phasing out the Foreign Investment Promotion Board, as provided in the press release dated May 24, 2017. Accordingly, pursuant to the office memorandum dated June 5, 2017, issued by the Department of Economic Affairs, Ministry of Finance, approval of foreign investment under the FDI policy has been entrusted to concerned ministries/departments. Subsequently, the Department of Industrial Policy & Promotion ("DIPP") issued the Standard Operating Procedure (SOP) for Processing FDI Proposals on June 29, 2017 (the "SOP"). The SOP provides a list of the competent authorities for granting approval for foreign investment for sectors/activities requiring Government approval. For sectors or activities that are currently under automatic route but which required Government approval earlier as per the extant policy during the relevant period, the concerned administrative ministry/department shall act as the competent authority (the "Competent Authority") for the grant of post facto approval of foreign investment. In circumstances where there is a doubt as to which department shall act as the Competent Authority, the DIPP shall identify the Competent Authority. The DIPP has from time to time made policy pronouncements on FDI through press notes and press releases which are notified by RBI as amendment to FEMA. In case of any conflict FEMA prevails.

The Consolidated FDI Policy consolidates the policy framework in place as on August 27, 2017. Further, on January 4, 2018 the RBI released the Master Direction on Foreign Investment in India. Under the approval route, prior approval from the FIPB or RBI is required. FDI for the items/activities that cannot be brought in under the automatic route may be brought in through the approval route. Approvals are accorded on the recommendation of the FIPB, which is chaired by the Secretary, DIPP, with the Union Finance Secretary, Commerce Secretary and other key

Secretaries of the Government of India as its members.

As per the sector specific guidelines of the Government of India, 100% FDI/ Non-Resident Indian ("NRI") investments are allowed under the automatic route in certain NBFC activities subject to compliance with guidelines of the RBI in this regard.

The Recovery of Debts due to Banks and Financial Institutions Act, 1993

The Recovery of Debts due to Banks and Financial Institutions Act, 1993 (the "**DRT Act**") provides for establishment of the Debts Recovery Tribunals (the "**DRTs**") for expeditious adjudication and recovery of debts due to banks and public financial institutions or to a consortium of banks and public financial institutions. Under the DRT Act, the procedures for recovery of debt have been simplified and time frames have been fixed for speedy disposal of cases. The DRT Act lays down the rules for establishment of DRTs, procedure for making application to the DRTs, powers of the DRTs and modes of recovery of debts determined by DRTs. These include attachment and sale of movable and immovable property of the defendant, arrest of the defendant and defendant's detention in prison and appointment of receiver for management of the movable or immovable properties of the defendant.

The DRT Act also provides that a bank or public financial institution having a claim to recover its debt may join an ongoing proceeding filed by some other bank or public financial institution against its debtor at any stage of the proceedings before the final order is passed by making an application to the DRT.

On June 7, 2019, the RBI released the Reserve Bank of India (Prudential Framework for Resolution of Stressed Assets) Directions 2019 ("Prudential Framework") with a view to providing a framework for early recognition, reporting and time bound resolution of stressed assets, applicable to Scheduled Commercial Banks (excluding Regional Rural Banks), All India Term Financial Institutions (NABARD, NHB, EXIM Bank and SIDBI), Small Finance Banks, NBFC-Ds and NBFC-ND-SIs. With the introduction of the Prudential Framework, all extant instructions on resolution of stressed assets such as Framework for Revitalising Distressed Assets, Corporate Debt Restructuring Scheme, Flexible Structuring of Existing Long Term Project Loans, Strategic Debt Restructuring Scheme, Change in Ownership outside SDR and Scheme for Sustainable Structuring of Stressed Assets shall stand withdrawn with immediate effect. The Joint Lenders' Forum has also been discontinued. Consequently, for the resolution of stressed assets, lenders may hereafter proceed only under the Prudential Framework. Unlike the prior frameworks, it appears that the Prudential Framework is intended to provide a fair amount of flexibility to lenders to use their commercial and economic judgment to put in place a resolution strategy.

The Prevention of Money Laundering Act, 2002

The RBI has issued a Master Circular dated July 1, 2015 to ensure that a proper policy frame work for the Prevention of Money Laundering Act, 2002 ("PMLA") is put into place. The PMLA seeks to prevent money laundering and provides for confiscation of property derived from, or involved in money laundering and for other matters connected therewith or incidental thereto. It extends to all banking companies, financial institutions, including NBFCs and intermediaries. Pursuant to the provisions of PMLA and the RBI guidelines, all NBFCs are advised to appoint a principal officer for internal reporting of suspicious transactions and cash transactions and to maintain a system of proper record (i) for all cash transactions of value of more than ₹ 10 lakhs; (ii) all series of cash transactions integrally connected to each other which have been valued below ₹ 10 lakhs where such series of transactions have taken place within one month and the aggregate value of such transaction exceeds ₹ 10 lakhs. Further, all NBFCs are required to take appropriate steps to evolve a system for proper maintenance and preservation of account information in a manner that allows data to be retrieved easily and quickly whenever required or when requested by the competent authorities. Further, NBFCs are also required to maintain for at least ten years from the date of transaction between the NBFCs and the client, all necessary records of transactions, both domestic or international, which will permit reconstruction of individual transactions (including the amounts and types of currency involved if any) so as to provide, if necessary, evidence for prosecution of persons involved in criminal activity.

Additionally, NBFCs should ensure that records pertaining to the identification of their customers and their address are obtained while opening the account and during the course of business relationship, and that the same are properly preserved for at least ten years after the business relationship is ended. The identification records and transaction data is to be made available to the competent authorities upon request.

RBI Notification dated December 3, 2015 titled "Anti-Money Laundering (AML)/ Combating of Financing of Terrorism (CFT) – Standards" states that all regulated entities (including NBFCs) are to comply with the updated FATF Public Statement and document 'Improving Global AML/CFT Compliance: on-going process' as on October

The Securitisation and Reconstruction of Financial Assets and Enforcement of Security Interest Act, 2002

The Securitisation and Reconstruction of Financial Assets and Enforcement of Security Interest Act, 2002 (the "SARFAESI Act") regulates the securitization and reconstruction of financial assets of banks and financial institutions. The SARFAESI Act provides for measures in relation to enforcement of security interests and rights of the secured creditor in case of default.

The RBI has issued guidelines to banks and financial institutions on the process to be followed for sales of financial assets to asset reconstruction companies. These guidelines provide that a bank or a financial institution may sell financial assets to an asset reconstruction company provided the asset is a NPA. A bank or financial institution may sell a financial assets only if the borrower has a consortium or multiple banking arrangements and at least 75% by value of the total loans to the borrower are classified as a NPA and at least 75% by the value of the banks and financial institutions in the consortium or multiple banking arrangement agree to the sale. These assets are to be sold on a "without recourse" basis only.

The SARFAESI Act provides for the acquisition of financial assets by securitisation company or reconstruction company from any bank or financial institution on such terms and conditions as may be agreed upon between them. A securitization company or reconstruction company having regard to the guidelines framed by the RBI may, for the purposes of asset reconstruction, provide for measures such as the proper management of the business of the borrower by change in or takeover of the management of the business of the borrower, the sale or lease of a part or whole of the business of the borrower and certain other measures such as rescheduling of payment of debts payable by the borrower and enforcement of security.

Additionally, under the provisions of the SARFAESI Act, any securitization company or reconstruction company may act as an agent for any bank or financial institution for the purpose of recovering its dues from the borrower on payment of such fee or charges as may be mutually agreed between the parties.

Insolvency and Bankruptcy Code, 2016 (the "IB Code")

The IB Code primarily enables time-bound reorganisation and insolvency resolution of debtors. The primary objectives of the IB Code are:

- i. to consolidate and amend the laws relating to reorganisation and insolvency resolution of corporate persons, partnership firms and individuals in a time bound manner for maximisation of value of assets of such persons;
- ii. to promote entrepreneurship, availability of credit and balance the interests of all the stakeholders, including alteration in the order of priority of payment of Government dues; and
- iii. to establish an Insolvency and Bankruptcy Board of India.

The IB Code specifies two different sets of adjudicating authorities to exercise judicial control over the insolvency and liquidation processes:

- i. In case of companies, limited liability partnerships and other limited liability entities, National Company Law Tribunals ("NCLT") shall act as the adjudicating authority; and appeals therefrom shall lie with the National Company Law Appellate Tribunal ("NCLAT").
- ii. In case of individuals and partnerships, Debt Recovery Tribunal ("**DRT**") shall act as the adjudicating authority; and appeals therefrom shall lie with the Debt Recovery Appellate Tribunal ("**DRAT**").

The Supreme Court of India shall have appellate jurisdiction over NCLAT and DRAT. The IB Code governs two corporate insolvency processes, i.e. (i) insolvency resolution; and (ii) liquidation:

i. *Insolvency resolution:* Upon a default by a corporate debtor, a creditor or the debtor itself may initiate insolvency resolution proceedings. The IB Code prescribes a timeline of 180 days for the insolvency resolution process, subject to a single extension of 90 days, during which there shall be a moratorium on the institution or continuation of suits of the debtor, or interference with its assets. During such period, the creditors and the debtor will be expected to negotiate and finalise a resolution plan, with the assistance of insolvency resolution

professionals to be appointed by a committee of creditors formed for this purpose. Upon approval of such a plan by the adjudicating authority, the same shall become binding upon the creditors and the debtor.

ii. *Liquidation:* In the event that no insolvency resolution is successfully formulated, or if the adjudicating authority so decides, a liquidation process may be initiated against the debtor. A liquidator is appointed, who takes the assets and properties of the debtor in his custody and verifies claims of creditors, before selling such assets and properties and distributing the proceeds therefrom to creditors.

The bankruptcy of an individual can be initiated by the debtor, the creditors (either jointly or individually) or by any partner of a partnership firm (where the debtor is a firm), only after the failure of the Insolvency Resolution Process (IRP) or non-implementation of repayment plan. The bankruptcy trustee is responsible for administration of the estate of the bankrupt and for distribution of the proceeds on basis of the priority set out in the IB Code.

In addition, the IB Code establishes and provides for the functioning of the Insolvency and Bankruptcy Board of India ("**IBBI**") which functions as the regulator for matters pertaining to insolvency and bankruptcy. The IBBI exercises a range of legislative, administrative and quasi-judicial functions, *inter alia* in relation to the registration, regulation and monitoring of insolvency professional agencies, insolvency professionals and information utilities; publish information, data, research and studies as may be specified; constitute committees as may be required; and make regulations and guidelines in relation to insolvency and bankruptcy.

Companies Act, 2013

The Companies Act, 2013 ("Companies Act") has been notified by the Government of India on August 30, 2013 (the "Notification"). Under the Notification, Section 1 of the Companies Act has come into effect and the remaining provisions of the Companies Act have and shall come into force on such dates as the Central Government has notified and shall notify. Section 1 of the Companies Act deals with the commencement and application of the Companies Act and among others sets out the types of companies to which the Companies Act applies. Further the Ministry of Corporate Affairs has by their notifications dated September 12, 2013 and March 26, 2014 notified certain sections of the Companies Act, which have come into force from September 12, 2013 and April 1, 2014.

The Companies Act provides for, among other things, changes to the regulatory framework governing the issue of capital by companies, corporate governance, audit of financial statements, corporate social responsibility, requirements for independent directors, director's liability, class action suits, and the inclusion of women directors on the boards of companies. The Companies Act is complemented by a set of rules that set out the procedure for compliance with the substantive provisions of the Companies Act. As mentioned above, most of the provisions of the Companies Act, 2013 have already come into force and the rest shall follow in due course.

Under the Companies Act every company having net worth of $\stackrel{?}{\stackrel{?}{$}}$ 5,000 million or more, or turnover of $\stackrel{?}{\stackrel{?}{$}}$ 10,000 million or more or a net profit of $\stackrel{?}{\stackrel{?}{$}}$ 50 million or more during the immediately preceding financial year shall constitute a corporate social responsibility committee, which shall formulate a corporate social responsibility policy. Further, the board of every such company shall ensure that the company spends, in every financial year, at least two percent of the average net profits of the company made during the three immediately preceding financial years in pursuance of its corporate social responsibility policy.

Registration of a charge under the Companies Act 2013

Under the Companies Act 2013, our Company is required to register a charge on its property or assets or any of its undertakings, whether tangible or otherwise by filing the relevant form with the RoC along with the instrument creating this charge within 30 days of its creation by paying a prescribed fee. No charge created by a company will be taken into account by the liquidator or any other creditor unless it is duly registered and a certificate of registration of such charge is given by the Registrar of Companies.

If the particulars of a charge are not filed within the aforesaid period but filed within a period of 300 days of such creation or modification, in cases of charges created before the commencement of the Companies (Amendment) Act, 2019, or within a period of 60 days, in cases of charges created on or after the commencement of the Companies (Amendment) Act, 2019, an additional fee shall be levied. Further, our Company is required to keep at its registered office a register of charges and enter therein particulars of all the charges registered with the RoC on any of the property, assets or undertakings of our Company as well as particulars of any modification of a charge and satisfaction of charge. The entries in the register of charges of the Company shall be made forthwith after the creation, modification or satisfaction of charge, as the case may be.

Where a charge is registered with the RoC, they will issue a certificate of registration of such charge to the person in whose favour the charge is created.

SEBI Regulations

The Securities and Exchange Board of India ("SEBI") governs listed entities pursuant to the powers granted to it under the Securities and Exchange Board of India Act, 1992 as amended from time to time. In pursuance of these powers, SEBI prescribes regulations with respect to listed entities, ensuring high standards of investor safety and corporate governance. SEBI (Listing Obligations and Disclosure Requirements), 2015, as amended from time to time, list out the continuous disclosure obligations of a listed entity for securing transparency in process and ethical capital market dealings.

SEBI (Issue and Listing of Non-Convertible Securities) Regulations, 2021 ("SEBI NCS Regulations")

The Securities and Exchange Board of India, on August 9, 2021, notified the SEBI NCS Regulations, thereby merging the SEBI (Issue and Listing of Debt Securities) Regulations ("SEBI Debt Regulations") and the SEBI (Non-Convertible Redeemable Preference Shares) Regulations, 2013 ("NCRPS Regulations") into a single regulation. The proposal to merge the two regulations was first introduced by way of a consultation paper released on May 19, 2021, which sought to align the extant regulations with the provisions of the Companies Act 2013, and incorporate the enhanced obligations of debenture trustees, informal guidances and provisions of circulars issued by SEBI. The SEBI NCS Regulations came in to force from the seventh day of their notification in the gazette, i.e. from August 16, 2021. The SEBI Debt Regulations and the NCRPS Regulations stand repealed from this date.

The SEBI NCS Regulations have aligned the extant regulations with the provisions of the Companies Act 2013, and incorporate the enhanced obligations of debenture trustees, informal guidance and provisions of circulars issued by SEBI. The SEBI NCS Regulations apply to: (i) the issuance and listing of debt securities and non-convertible redeemable preference shares (NCRPS) by an issuer by way of public issuance; (ii) issuance and listing of non-convertible securities by an issuer issued on private placement basis which are proposed to be listed; and (iii) listing of commercial paper issued by an issuer in compliance with the guidelines framed by the RBI.

In addition to collating the existing provisions of the erstwhile regulations, the SEBI NCS Regulations, also provide for, change in disclosure requirements for financial and other information from past five years to three years; parameters for identification of risk factors; removal of restriction of four issuances in a year through a single shelf prospectus; and filing of shelf prospectus post curing of defaults.

SEBI Operational Circular for issue and listing of Non-Convertible Securities (NCS), Securitised Debt Instruments (SDI), Security Receipts (SR), Municipal Debt Securities and Commercial Paper (CP) on August 10, 2021 ("SEBI Operational Circular")

Following the SEBI's notification of the SEBI NCS Regulations, to merge the SEBI Debt Regulations and the NCRPS Regulations into a single regulation, SEBI has issued the SEBI Operational Circular. Since the notification of the SEBI Debt Regulations and the NCRPS Regulations, SEBI had issued multiple circulars covering the procedural and operational aspects of the substantive law in these regulations. Therefore, the process of merging these regulations into the SEBI NCS Regulations also entails consolidation of the related existing circulars into a single SEBI Operational Circular, in alignment with the NCS Regulations. The stipulations contained in such circulars have been detailed chapter-wise in the SEBI Operational Circular. Accordingly, the circulars listed at Annex - 1 of the SEBI Operational Circular, stand superseded by the SEBI Operational Circular.

Laws Relating to Employment

Shops and Establishments legislations in various states

The provisions of various Shops and Establishments legislations, as applicable, regulate the conditions of work and employment in shops and commercial establishments and generally prescribe obligations in respect of *inter-alia* registration, opening and closing hours, daily and weekly working hours, holidays, leave, health and safety measures and wages for overtime work.

Labour Laws

India has stringent labour related legislations. Our Company is required to comply with various labour laws, including the Minimum Wages Act, 1948, the Payment of Bonus Act, 1965, the Payment of Wages Act, 1936, the Payment of Gratuity Act, 1972 and the Employees' Provident Funds and Miscellaneous Provisions Act, 1952, as may be updated from time to time.

With a view to reform the archaic labor laws and to facilitate the ease of doing business in India, the President of India has assented to consolidate 29 central labor laws into four labor codes that are yet to be implemented, namely:

- (i) The Code on Wages, 2019;
- (ii) The Code on Social Security, 2020;
- (iii) The Occupational Safety, Health and Working Conditions Code, 2020; and
- (iv) The Industrial Relations Code, 2020.

Laws relating to Intellectual Property

The Trade Marks Act, 1999 and the Indian Copyright Act, 1957 *inter-alia* govern the law in relation to intellectual property, including brand names, trade names and service marks and research works.

In addition to the above, our Company is required to comply with the provisions of the Companies Act, 2013, the Foreign Exchange Management Act, 1999, various tax related legislations and other applicable statutes.

Regulatory measures on account of the COVID-19 pandemic

The RBI has issued circulars, the Statement of Developmental and Regulatory Policies dated May 22, 2020 and Monetary Policy Statement, 2020-2021: Resolution of Monetary Policy Committee dated May 22, 2020 announcing certain additional regulatory measures with an aim to revive growth and mitigate the impact of COVID-19 on business and financial institutions in India, including:

- (a) permitting banks to grant a moratorium of six months on all term loan instalments and working capital facilities sanctioned in the form of cash credit/overdraft ("CC/OD"), falling due between March 1, 2020 and August 31, 2020, subject to the fulfilment of certain conditions;
- (b) permitting the recalculation of 'drawing power' of working capital facilities sanctioned in the form of cash/credit overdraft facilities by reducing the margins till the extended period, being August 31, 2020, and permitting lending institutions to restore the margins to the original levels by March 31, 2021;
- (c) permitting the increase in the bank's exposures to a group of connected counterparties from 25% to 30% of the eligible capital base of the bank, up to June 30, 2021;
- (d) deferring the recovery of the interest applied in respect of all working capital facilities sanctioned in the form of cash/credit overdraft facilities during the period from March 1, 2020 to August 31, 2020;
- (e) permitting lending institutions to convert the accumulated interest on working capital facilities up to the deferment period (up to August 31, 2020) into a funded interest term loan which shall be repayable not later than the end of the current financial year (being, March 31, 2021);
- (f) permitting the lending institutions to exclude the moratorium period wherever granted in respect of term loans as stated in(a) above, from the number of days past-due for the purpose of asset classification under the income recognition and asset classification norms, in respect of accounts classified as standard as on February 29, 2020, even if overdue;
- (g) permitting the lending institutions to exclude deferment period on recovery of the interest applied, wherever granted as stated in (d) above, for the determination of out of order status, in respect of working capital facilities sanctioned in the form of CC/OD where the account is classified as standard, including special mention accounts, as on February 29, 2020; and
- (h) requiring lending institutions to make general provisions of not less than 10% of the total outstanding of accounts in default but standard as on February 29, 2020 and asset classification benefit is availed, to be

phased over two quarters as provided:(i) not less than 5% for the quarter ended March 31, 2020; and (ii) not less than 5% for the quarter ended June 30, 2020, subject to certain adjustments.

Further, RBI has on August 6, 2020 notified the "Resolution framework for COVID-19 related stress" (the "Resolution Framework"). Pursuant to the Resolution Framework, RBI has on September 7, 2020, which requires all lending institutions to mandatorily consider certain specified key ratios while finalizing the resolution plans in respect of eligible borrowers (in terms of the Resolution Framework).

Lending institutions are required to consider the following financial ratios: (i) total outside liabilities / adjusted tangible net worth; (ii) total debt / EBITDA; (iii) current ratio; (iv) debt service coverage ratio; and (v) average debt service coverage ratio, in terms of this circular.

The various requirements of the Resolution Framework dated September 7, 2020 such as the mandatory requirement of an Inter- Creditor Agreement ('ICA'), and the maintenance of an escrow account are required to be implemented at the borrower account level. Further, the RBI has mandated that an invocation of a resolution plan cannot be treated as a substitute for the signing of an ICA.

The Government of India on October 23, 2020 has announced the 'Scheme for grant of ex -gratia payment of difference between compound interest and simple interest for six months to borrowers in specified loan accounts (1.3.2020 to 31.8.2020)' (the 'Scheme'), which mandates ex-gratia payment to certain categories of borrowers by way of crediting the difference between simple interest and compound interest for the period between March 1, 2020 to August 31, 2020 by the respective lending institutions.

It must be noted that pursuant order dated September 10, 2020 passed in relation to Gajendra Sharma vs. Union of India & Anr. (Civil Writ Petition No. 825/2020), the Supreme Court imposed status quo with respect to the moratorium, extending the moratorium until further hearing. The Supreme Court ("Court") on the hearing dated November 27, 2020 acknowledged that the Union of India vide its circular dated October 23, 2020 has taken specific measures. The Court disposed the petition with directions to the respondents to ensure that all steps be taken to implement the decision dated 23.10.2020 of the Government of India, Ministry of Finance so that benefit as contemplated by the Government of India percolates to those for whom the financial benefits have been envisaged and extended.

RBI circular on Asset Classification and Income Recognition following the expiry of COVID-19 regulatory package dated April 7, 2021 ("RBI Circular on Asset Classification")

RBI Circular on Asset Classification gives effect to the judgement of the Supreme Court of India in the matter of Small Scale Industrial Manufacturers Association v. Union of India and others dated March 23, 2021 and requires all lending institutions, to immediately put in place a board approved policy to refund/ adjust the 'interest on interest' charged to borrowers during the moratorium period, i.e., March 1, 2020 to August 31, 2020 in conformity with the judgement. To ensure that the judgement is implemented uniformly in letter and spirit by all lending institutions, methodology for calculation of the amount to be refunded/adjusted for different facilities shall be finalized by the Indian Banks Association in consultation with other industry participants/ bodies, which shall be adopted by all lending institutions. The reliefs shall be applicable to all borrowers, including those who had availed of working capital facilities during the moratorium period, irrespective of whether moratorium had been fully or partially availed, in terms of the RBI circulars on COVID-19 Regulatory Package dated March 27, 2020 and May 23, 2020. Lending institutions shall disclose the aggregate amount to be refunded/adjusted in respect of their borrowers based on the above reliefs in their financial statements for the year ending March 31, 2021.

Resolution Framework – 2.0: Resolution of Covid-19 related stress of Individuals and Small Businesses dated May 5, 2021 and June 4, 2021

The RBI has issued Resolution Framework -2.0 dated May 5, 2021 announcing measures to alleviate the potential stress to individual borrowers and small businesses due to the resurgence of COVID-19 pandemic in India, including:

(a) permitting lending institutions to offer a limited window to individual borrowers and small businesses, including those in wholesale and retail trade, who have availed personal loans and to whom the aggregate exposure is not of more than 250 million as on March 31, 2021 to implement resolution plans for their credit exposure;

- (b) permitting lending institutions to form policies regarding the implementation of viable resolution plan for borrowers having stress on account of COVID 19 and to ensure implementation before September 30, 2021 when the borrower and the lending institution agree towards a resolution plan;
- (c) the resolution plan as stated in (b) should be implemented within 90 days from the date of invocation of resolution process and includes rescheduling of payments, conversion of any interest accrued or to be accrued into another credit facility etc, with a moratorium period of not more than two years on implementation of the resolution plan;
- (d) permitting lending institutions to sanction additional finance even before implementation of the plan to meet the interim liquidity requirements of the borrower, to be classified as 'Standard' till implementation of the plan otherwise as per the actual performance of the borrower in case the resolution plan is not implemented within the set timeline;
- (e) permitting lending institutions to keep from the date of implementation, higher of the provisions as per IRAC norms immediately before implementation or 10% the renegotiated debt exposure of the lending institution post implementation;
- (f) half of provisions mentioned in (e) can be written back upon the borrower paying at least 20 per cent of the residual debt without slipping into NPA and the remaining half can be written back upon the borrower paying another 10 % of the residual debt without slipping into NPA;
- (g) permitting the moratorium for resolution plans implemented in terms of Resolution Framework -1.0 to be extended to not more than two years;
- (h) permitting the lending institutions to review the working capital sanctioned limits and / or drawing power based on a reassessment of the working capital cycle, reduction of margins, etc. without the same being treated as restructuring for resolution plans implemented in terms of Resolution Framework -1.0 before September 30, 2021 and to restore the working capital limit as per Resolution Framework -1.0 before March 31, 2022.

The RBI further through a circular dated June 4, 2021 revised the aggregate exposure limit, including non-fund based facilities, as stated in (a), from ₹2500 lakhs to ₹5000 lakhs.

OUR MANAGEMENT

Board of Directors

The general supervision, direction and management of our Company, its operations and business are vested in the Board, which exercises its power subject to the Memorandum and Articles of Association of our Company and the requirements of the applicable laws. Our Company currently has six Directors on its Board.

The composition of the Board is in conformity with section 149 of the Companies Act, 2013 and is governed by the Articles of Association of our Company. At our Company's annual general meeting, one-third of the Directors for the time being who are liable to retire by rotation shall retire from office. A retiring director is eligible for re-election. The quorum for meetings of the Board of Directors is one-third of the total number of Directors, or two Directors, whichever is higher, provided that where at any time the number of interested Directors exceeds or is equal to two-third of the total strength the number of remaining Directors present at the meeting, being not less than two, shall be the quorum.

Out of the six Directors, we have one Whole-time Director and Chief Executive Officer, three Non-Executive Directors and two Independent Directors on our Board.

The following table sets forth details regarding the Board as on the date of this Draft Prospectus:

Name, Address, DIN, Nationality,	Age	Designation	Other Directorships (as on the
Occupation, Term and Date of			date of this Draft Prospectus)
Appointment/Re-Appointment			
Mr. Pinank Jayant Shah Address: Flat No. 5, Prabhudas Building No. 9A, St. Xaviers School Road, Opp. Church Vile Parle, (West) Mumbai, Maharashtra – 400 056	42	Whole-time Director and Chief Executive Officer	 Dhani Services Limited (formerly Indiabulls Ventures Limited) TranServ Limited
DIN: 07859798			
Nationality: Indian			
Occupation: Professional			
Term: For a period of five years, commencing from September 14, 2017			
Date of appointment: September 14, 2017			
Mr. Ajit Kumar Mittal	62	Non-Executive Director	Indiabulls Housing Finance Limited
Address: A-403, Ashok Garden, Thokarsi			Indiabulls Trustee Company
Jivraj Road Shivadi, Mumbai – 400015, Maharashtra			Limited
Manasima			Indiabulls Commercial Credit Limited
DIN: 02698115			• Indiabulls Asset
Nationality: Indian			Reconstruction Company Limited
Occupation: Professional			Indiabulls Life Insurance Company Limited
Term: Liable to retire by rotation			Yaarii Digital Integrated Services Limited (formerly Indiabulls Integrated Services Limited)

Name, Address, DIN, Nationality, Occupation, Term and Date of Appointment/Re-Appointment	Age	Designation	Other Directorships (as on the date of this Draft Prospectus)
Date of appointment: September 14, 2017			TranServ Limited
Mr. Nafees Ahmed Address: F081 DLF The Primus Sector 82A Badshahpur (87), Gurugram 122004 DIN: 03496241 Nationality: Indian Occupation: Professional Term: Liable to retire by rotation	49	Non-Executive Director	 Lorena Developers Limited Lorena Real Estate Limited Lorena Infrastructure Limited Lorena Constructions Limited Parmida Properties Limited Lorena Builders Limited Ivonne Infrastructure Limited
Date of appointment: September 14, 2017			
Ms. Preetinder Virk Address: H. No 1139, Sector – 13, Urban Estate, Karnal, Haryana – 132001 DIN: 02398827 Nationality: Indian Occupation: Lawyer Term: Liable to retire by rotation Date of appointment: December 4, 2018	39	Non-Executive Director	 Securitrust Corporate Services Private Limited Indiabulls Asset Management Company Limited Indiabulls Infraestate Limited Indiabulls Property Management Trustee Pte Limited
Address: H. No. 50, New Officers Colony, Patiala, Punjab – 147 001 DIN: 01724648 Nationality: Indian Occupation: Ex-army officer Term: For a period of five years, commencing from September 14, 2017 Date of appointment: September 14, 2017	82	Independent Director	SORIL Infra Resources Limited
Dr. Narendra Damodar Jadhav Address: House No. 32, Dr. Rajendra Prasad Road, Near Andhra Bhawan, New Delhi, Delhi – 110001 DIN: 02435444 Nationality: Indian	68	Independent Director	 Sustainable Agro-Commercial Finance Limited Tata Teleservices Limited Tata Teleservices (Maharashtra) Limited Jain Irrigation Systems Limited

Name, Address, DIN, Nationality, Occupation, Term and Date of Appointment/Re-Appointment		Designation	Other Directorships (as on the date of this Draft Prospectus)
Occupation: Member of Parliament (Rajya Sabha) Term: Term: For a period of three years, commencing from November 17, 2020			Dhani Services Limited (formerly Indiabulls Ventures Limited)
Date of appointment: November 17, 2020			

Brief biographies of our Directors

Mr. Pinank Jayant Shah, aged 42 years, is a Whole-time Director on our Board and Chief Executive Officer of our Company. He holds a bachelor's degree in commerce from Mumbai University and a master's degree in management studies (finance) from Jamnalal Bajaj Institute of Management Studies. He has over 16 years of experience in retail lending, corporate lending and fund raising. Prior to joining our Company, he was associated with Indiabulls Housing Finance Limited and Housing Development Finance Corporation Limited.

Mr. Ajit Kumar Mittal, aged 62 years, is a Non-Executive Director on our Board. He holds a bachelor's degree in arts, a master's degree in economics from Kurukshetra University, and a master's degree in science (business administration programme) from the University of Illinois, USA. Prior to joining our Company, Mr. Mittal was associated with the RBI in various positions, including as its general manager (banking supervision).

Mr. Nafees Ahmed, aged 49 years, is a Non-Executive Director on our Board. He holds a bachelor's degree in chemical engineering from the Indian Institute of Technology, Delhi. He has more than 13 years of experience in the IT sector. He was awarded "The Digital Innovators - Honoree 2017" at CIO100 Symposium and Awards Ceremony, "CIO Power list 2017 – Mobility Icon" and "50 Most Innovative CIOs/ CTOs of India" by India's Greatest.com.

Ms. Preetinder Virk, aged 39 years, is a Non-Executive Director on our Board. She holds a bachelor's degree in commerce from Kurukshetra University and a bachelor's degree in law from Panjab University. She has been associated with Indiabulls Housing Finance Limited and previously, worked with Brahma City Private Limited and HDB Financial Services Limited (formerly Atlas Documentary Facilitators Company Private Limited).

Brig. Labh Singh Sitara (Retd.), aged 82 years, is an Independent Director on our Board. He holds a bachelor's degree in economics from the Punjab University. He has previously served in the Indian army and has been awarded with Dhyan Chand Award for lifetime achievement in games and sports by Ministry of Youth Affairs and Sports in the year 2004. He has won medals in the Asian Games in the year 1966 and 1970 and has also served as an honorary advisor to the Sports Department of the Government of Punjab and as a member of the planning committee of the Athletics Federation of India.

Dr. Narendra Damodar Jadhav, aged 68 years, is an Independent Director on our Board. He holds a Ph.D. in Economics from Indiana University, USA, and bachelor's and master's degrees from Bombay University, Mumbai. Currently, he is a Member of the Rajya Sabha nominated by the President of India. He has previously served in various esteemed positions including as Advisor to the Executive Director of the International Monetary Fund (1998-2001), Principal Advisor and Chief Economist, Department of Economic Analysis and Policy, Reserve Bank of India (2004-06), Vice-Chancellor of the University of Pune (2006-09), and Member, Planning Commission (2009-2014) in the rank of a Union Minister of State. He is recipient of numerous national and international awards and the prestigious title of the Commander of the Order of Academic Palmes by the Government of France.

Relationship with other Directors

None of the directors of the Company are related to each other.

Confirmations

No Director in our Company is a Director, or is otherwise associated in any manner, with any company that appears in the list of the vanishing companies as maintained by the Ministry of Corporate Affairs, wilful defaulter list maintained by the RBI or Export Credit Guarantee Corporation of India Limited or any other regulatory or governmental authority.

No Director in our Company is, or was, a director of any listed company, which has been or was delisted from any recognised stock exchange, during the term of his/her directorship in such company.

None of our Directors have committed any violation of securities laws in the past and no proceedings in such regard are pending against any of our Directors.

None of our Directors is restrained or prohibited or debarred by the Board from accessing the securities market or dealing in securities in any other manner.

None of our Directors are in default of payment of interest or repayment of principal amount, in respect of debt securities issued to the public, for a period of more than six months.

The permanent account numbers of the Directors have been submitted to the Stock Exchanges at the time of filing of this Draft Prospectus.

None of our Directors have any interest in the promotion of our Company.

Compensation of Directors

The Nomination and Remuneration Committee determines and recommends to the Board the compensation to Directors. The Board of Directors or the shareholders, as the case may be, approve the compensation to Directors.

a. The following table sets forth the compensation paid by our Company, to our Whole-time Director for the nine-months period ended December 31, 2021 and the Fiscal Years, 2021, 2020 and 2019 (excluding the value of retirement benefits and perquisites on employee stock options):

(₹ in million)

Whole-time	Total ro	Total remuneration (including salary and other benefits*)				
Director	Nine-months period ended December 31, 2021	Fiscal 2021	Fiscal 2020	Fiscal 2019		
Mr. Pinank Jayant Shah*	34.82	(5.11)	70.21	103.56		

^{*}Negative numbers of total remuneration are due to reversal of share-based payment expenses.

b. The following table sets forth the compensation paid by our Company to our current Non-Executive Directors for the nine-months period ended December 31, 2021 and the Fiscal Years, 2021, 2020 and 2019:

<u>(₹ in million</u>)

Non-Executive	Total remuneration (including salary and other benefits*)					
Director	Nine-month period ended December 31, 2021	Fiscal 2021	Fiscal 2020	Fiscal 2019		
Mr. Gagan Banga*	NIL	Nil	Nil	Nil		
Mr. Ajit Kumar Mittal	11.87	0.17	0.34	0.59		
Mr. Nafees Ahmed**	(4.74)	(2.55)	6.48	11.09		
Ms. Preetinder Virk	NIL	0.22	0.22	0.11		

^{*} With effect from March 14, 2022, Mr. Gagan Banga has resigned as the Non-Executive Director of the Company.

c. The following table sets forth the sitting fees paid by our Company to our existing Independent Directors for the nine-months period ended December 31, 2021 and the Fiscal Years, 2021, 2020 and 2019:

^{**}Negative numbers of total remuneration are due to reversal of share-based payment expenses.

(₹ in million)

Name of Director		Total sitting fees				
	Nine-months period ended December 31, 2021	Fiscal 2021	Fiscal 2020	Fiscal 2019		
Brig. Labh Singh Sitara (Retd.)	0.44	0.76	0.44	0.76		
Dr. Narendra Damodar Jadhav*	0.44	0.11	Nil	Nil		

^{*}In addition, Mr. Narendra Damodar Jadhav was paid an amount of $\stackrel{?}{\underset{?}{?}}$ 0.80 million for the financial year ended March 31, 2021 and $\stackrel{?}{\underset{?}{?}}$ 0.84 million for the nine months period ended December 31, 2021 as incentive by our Company

d. Details of remuneration payable or paid to the Director by the Subsidiaries and associate companies of the Company in the current year or in the last three financial years:

Nil

Borrowing powers of the Board

Pursuant to resolution passed by the shareholders of our Company on September 20, 2018 in accordance with provisions of 180(1)(c) and all other applicable provisions of the Companies Act and Articles of Association, the Board has been authorised to borrow sums of money as they may deem necessary for the purpose of the business of our Company, which together with the monies already borrowed by our Company (apart from temporary loans obtained from our Company's bankers in the ordinary course of business), may exceed at any time, the aggregate of the paid-up capital of our Company and its free reserves (that is to say, reserves, not set apart for any specific purposes), provided that the total outstanding amount so borrowed shall not at any time exceed the limit of ₹120,000 million.

Interest of Directors/ Promoter of our Company

Our Whole-time Director may be deemed to be interested to the extent of remuneration paid by our Company as well as to the extent of reimbursement of expenses payable to them. Our Non-Executive Directors may be deemed to be interested to the extent of sitting fees, if any, payable to them for attending meetings of the Board or a committee thereof as well as to the extent of other reimbursement of expenses and profit linked incentives payable to them.

Our Directors, including Independent Directors, may also be regarded as interested in the Equity Shares, if any, held by them and also to the extent of any dividend payable to them and other distributions in respect of the Equity Shares. Our Directors, including Independent Directors, may also be regarded as interested in the Equity Shares held by or that may be subscribed by and allotted to the companies, firms and trust, in which they are interested as directors, members, partners or trustees.

Our Directors may be deemed to be interested in the contracts, agreements or arrangements entered into or to be entered into by our Company with any company in which they hold directorships or any partnership firm in which they are partners. Except as otherwise stated in this Draft Prospectus and statutory registers maintained by our Company in this regard, we have not entered into any contract, agreements, arrangements during the preceding two years from the date of this Draft Prospectus in which our Directors are interested directly or indirectly and no payments have been made to them in respect of these contracts, agreements, arrangements which are proposed to be made with them. None of the Directors have any interest in immovable property acquired or proposed to be acquired by the Company in the preceding two years as of the date of this Draft Prospectus.

None of the Directors are interested in their capacity as a member of any firm or company and no sums have been paid or are proposed to be paid to any Director or to such firm of company in which he is interested, by any person, in cash or shares or otherwise, either to induce them or to help them qualify as a director or for services rendered by him or by such firm or company, in connection with the promotion or formation of the company.

There is no contribution being made by the Directors as part of the Issue or separately in furtherance of such objects of the Issue.

Other than as disclosed in this Draft Prospectus, there are no outstanding transactions other than in the ordinary course of business undertaken by our Company, in which the Directors are interested. Further, our Company has not availed any loans from the Directors which are currently outstanding.

Our Company confirms that its Board is constituted in compliance with the Companies Act, 2013. The Board functions either as a full Board or through various committees constituted to oversee specific operational areas.

Except as disclosed hereinabove and the section titled "Risk Factors" on page 19, the Directors do not have an interest in any venture that is involved in any activities similar to those conducted by our Company.

Shareholding of Directors including details of qualification shares held by Directors as on the date of this Draft Prospectus:

None of the Directors hold any Equity Shares, qualification shares or any outstanding options in our Company.

Shareholding of Directors in Subsidiaries companies including details of qualification shares held by Directors as on the date of this Draft Prospectus:

As on the date of this Draft Prospectus, none of the Directors hold any Equity Shares, qualification shares or any outstanding options in any of our Subsidiaries.

Details of debentures of the Company held by the Directors of the Company:

Nil.

Appointment of any relatives of Directors to an office or place of profit

None of our Directors' relatives have been appointed to an office or place of profit.

Changes in the Directors of our Company during the last three years preceding the date of this Draft Prospectus:

The changes in the Board of Directors of our Company in the three years preceding the date of this Draft Prospectus are as follows:

S. No.	Name, Designation	DIN	Date of appointment/ resignation	Reasons	Date of appointment in case of resignation
1.	Ms. Preetinder Virk, Non- Executive Director	02398827	December 4, 2018	Appointment	-
2.	Ms. Manjari Ashok Kacker, Non- Executive Director	06945359	December 4, 2018	Resignation	April 3, 2018
3.	Mr. Gagan Banga, Non-Executive Director	00010894	March 14, 2022	Resignation	March 22, 2018
4.	Mr. Alok Kumar Misra, Independent Director	00163959	March 21, 2021	Ceased to be director on account of completion of tenure	March 22, 2018 and was re-appointed on January 23, 2020 w.e.f. March 22, 2020 to March 21, 2021
5.	Dr. Narendra Damodar Jadhav, Additional Director	02435444	November 17, 2020	Appointment	-

Committees of Board of Directors

Committee	Members	Designation
Audit Committee	Brig. Labh Singh Sitara (Retd.)	Chairman
	Dr. Narendra Damodar Jadhav	Member
	Mr. Ajit Kumar Mittal	Member
Nomination and Remuneration	Brig. Labh Singh Sitara (Retd.)	Chairman
Committee	Dr. Narendra Damodar Jadhav	Member
	Mr. Nafees Ahmed	Member
Corporate Social Responsibility	Brig. Labh Singh Sitara (Retd.)	Chairman
Committee	Mr. Pinank Jayant Shah	Member
	Ms. Preetinder Virk	Member
	Mr. Ajit Kumar Mittal	Member
Integrated Risk Management	Mr. Ajit Kumar Mittal	Chairman
Committee	Mr. Amit Ajit Gandhi	Member
	Mr. Sanjeev Kashyap	Member
	Mr. Mahesh Arora	Member
	Mr. Manish Rustagi	Member
Stakeholders Relationship	Brig. Labh Singh Sitara (Retd.)	Chairman
Committee	Ms. Nafees Ahmed	Member
	Ms. Preetinder Virk	Member
Assets Liability Management	Mr. Pinank Jayant Shah	Chairman
Committee	Mr. Ajit Kumar Mittal	Member
	Mr. Nafees Ahmed	Member
	Mr. Manish Rustagi	Member
IT Strategy Committee	Brig. Labh Singh Sitara (Retd.)	Chairman
	Mr. Suchit Mishra	Member
	Mr. Sandeep Kadam	Member

1. Audit Committee

The Audit Committee was last reconstituted on March 22, 2021. The terms of reference of this committee were last amended on September 14, 2017 and *inter-alia*, include:

- To oversee the financial reporting process and disclosure of financial information;
- To review with management, annual financial statements and ensure their accuracy and correctness before submission to the Board;
- To review with management and internal auditors, the adequacy of internal control systems, approving the internal audit plans/reports and reviewing the efficacy of their function, discussion and review of periodic audit reports including findings of internal investigations;
- To recommend the appointment of the auditors and their remuneration;
- To review and approve required provisions to be maintained as per IRAC norms and write off decisions and regulatory requirements on Balance Sheet Disclosures;
- To hold discussions with the Auditors;
- Review and monitoring of the auditor' independence and performance and effectiveness of the audit process;
- Examination of the auditor' report on financial statements of the Company (in addition to the examination of the financial statements) before submission to the Board;
- Approval of any subsequent modification of transactions of the Company with related parties;
- Scrutiny of inter-corporate loans and investments;
- Valuation of undertakings and assets of the Company, wherever it is necessary;
- Monitoring the end use of funds raised through public offers and related matters as and when such funds are raised and also reviewing the utilization of the funds so raised for purposes other than those stated in the relevant offer document, if any, and making appropriate recommendations to the Board in this regard;
- Review and monitoring of the performance of the statutory auditors and effectiveness of the audit process;
- To hold post audit discussions with the auditors to ascertain any area of concern;
- To review the whistle blower mechanism; and

- Approval to the appointment of the Chief Financial Officer after assessing the qualifications, experience and background etc. of the candidate.
- Review of information system audit of the internal systems and processes to access the operational risks faced by the Company and also ensures that the information system audit of the internal systems and processes is conducted periodically.

2. Nomination and Remuneration Committee ("NRC")

NRC was last reconstituted on March 22, 2021. The terms of reference of this committee were last amended on September 14, 2017 and *inter-alia*, include:

- To ensure 'fit and proper' status of all the directors on a continuing basis;
- To identify and advice Board in the matter of appointment of new Directors and senior management personnel's;
- To recommend to the Board, appointment, removal and compensation terms of the Executive Directors;
- To assist the Board in determining and implementing the Company's Policy on the remuneration of Executive Directors; and
- To review the evaluation of director's performance.

3. Corporate Social Responsibility Committee ("CSR")

CSR was last reconstituted on December 4, 2018 and inter-alia, include:

- To recommend to the Board, the CSR activity to be undertaken by the Company;
- To approve the expenditure to be incurred on the CSR activity;
- To oversee and review the effective implementation of the CSR activity; and
- To ensure compliance of all related applicable regulatory requirements.

4. Integrated Risk Management Committee ("IRMC")

Integrated Risk Management Committee was last reconstituted on April 25, 2019. The terms of reference of this committee were last amended on April 23, 2018 and *inter-alia*, include:

- Approve the Credit/Operation Policy and its review / modification from time to time.
- Review of Customer complaints received by Regulators, Courts, Legal body or internal complaints.
- Review of Grievance Redressal Mechanism and Customers Services.
- Review of applicable regulatory requirements.
- Approve all the functional policies of the Company.
- Review of Branch Audit Report/Concurrent Audit Report of Treasury.
- Review Compliances of lapses.
- Place appropriate mechanism in the system to cater Fraud while dealing with customers/approval of loans etc.
- Review of profile of the high loan Customers and periodical review of the same.
- Review of implementation of FPCs, KYC and PMLA guidelines.
- Define loan sanctioning authorities for various types/values of loans.
- Any other matter involving Risk to the asset /business of the Company.
- Evaluation of the risk management systems (in addition to the internal control systems).

5. Asset Liability Management Committee ("ALCO")

Asset Liability Management Committee was last reconstituted on September 14, 2017. The terms of reference of this committee were last amended on April 23, 2018 and *inter-alia*, include:

- Review of Assets and Liabilities position of the Company and Liquidity risk Management and give directions to Finance/Treasury Team in the event of ALM mismatches beyond permissible limit as set out by the Committee.
- Management of Interest Risk and product pricing, launching of new products.
- Periodical review of PLR and recommend for change for the benchmark rate of the Company.

- Approval of Inter corporate loans to holding company and the associate companies.
- To measure the future cash flow as per maturity profile.
- Analyzing various risks like liquidity risk, interest rate risk, investment risk and business risks.
- Assessment of opportunity cost and maintenance of liquidity.
- Evaluate market risk involved in launching of new products.
- Decide the transfer pricing policy of the Company.
- To approve the business plan, targets and their regular reviews.

6. IT Strategy Committee

The IT Strategy Committee was last re-constituted on November 11, 2021. The terms of reference of the IT Strategy Committee, *inter-alia*, include:

- Approving IT strategy and policy documents and ensuring that the management has put an effective strategic planning process in place;
- Ascertaining that management has implemented processes and practices that ensure that the IT delivers value to the business;
- Ensuring IT investments represent a balance of risks and benefits and that budgets are acceptable;
- Monitoring the method that management uses to determine the IT resources needed to achieve strategic goals and provide high level direction for sourcing and use of IT resources;
- Ensuring proper balance of IT investments for sustaining ICFL growth and becoming aware about exposure towards IT risks and controls.

Additionally, our Company has constituted operational committees of its Board, such as Management Committee, Bond Issue Committee, Demand and Call Loan Committee and Allotment Committee.

Key Managerial Personnel of our Company

Following are the Key Managerial Personnel of our Company:

S. No.	Name	Designation
1.	Mr. Pinank Jayant Shah	Chief Executive Officer
2.	Mr. Rajeev Lochan Agrawal	Chief Financial Officer
3.	Mr. Manish Rustagi	Company Secretary and Compliance Officer

Shareholding of Key Managerial Personnel

None of our Key Managerial Personnel hold any Equity Shares as on the date of this Draft Prospectus.

Relationship with other Key Managerial Personnel

None of our Key Managerial Personnel are related to each other.

Other confirmations

None of the Directors, Promoter or Key Managerial Personnel of our Company has any financial or other material interest in the Issue.

Our Directors do not propose to subscribe to the Issue.

All our Key Managerial Personnel are permanent employees of our Company/holding and/or subsidiary company.

Except as may be disclosed in this chapter, our Company does not have any bonus or profit-sharing plan with its Directors or Key Managerial Personnel. None of the Directors or the companies with which they are or were associated as promoter or director, are debarred from accessing the capital markets under any order or direction passed by the SEBI or any other governmental or regulatory or judicial authority.

Neither our Company, nor our Promoter or the companies with which our Promoter is or has been associated with a promoter or a person in control have been debarred from accessing capital markets under any order or direction passed by SEBI or any other governmental or regulatory or judicial authority.

Neither our Company nor Promoter have been declared as a Wilful Defaulter in the last ten years.

None of our Directors or Promoter have been declared as a Fugitive Economic Offender.

Related Party Transactions

For details of the related party transactions for the Fiscals 2021, 2020 and 2019 in accordance with the requirements under Ind AS 24 "Related Party Disclosures" notified under Section 133 of the Companies Act read with the Companies (Indian Accounting Standards) Rules 2015, as amended from time to time, "Financial Information" on page 193.

Payment of benefits and profit-share to Employees

Except for gratuity and other statutory benefits paid to our employees, there are no benefits and profit share paid to our employees.

Employee Stock Option Schemes

As on the date of this Draft Prospectus, our Company does not have an employee stock option scheme.

OUR PROMOTER

Profile of our Promoter

Our promoter is Dhani Services Limited (formerly Indiabulls Ventures Limited) ("DSL").

DSL was originally incorporated as 'GPF Securities Private Limited' on June 9, 1995 at Delhi and Haryana as a private limited company under the Companies Act, 1956. DSL was converted into a public limited company consequent to a special resolution passed by its shareholders at the EGM held on October 31, 2003 and the name of DSL was changed to Orbis Securities Limited. A fresh certificate of incorporation consequent upon conversion to public limited company was issued on January 5, 2004. The name of DSL was changed to Indiabulls Securities Limited and a fresh certificate of incorporation consequent upon change of name was issued on February 16, 2004. The name of DSL was further changed to Indiabulls Ventures Limited and a fresh certificate of incorporation consequent upon change of name was issued on March 12, 2015. Further, the name of DSL was changed to Dhani Services Limited and a fresh certificate of incorporation consequent upon change of name was issued on October 6, 2020.

Dhani Services Limited ("DSL") *inter alia* is providing technology enabled transaction finance and primary healthcare services, through its wholly owned subsidiary companies that have requisite licenses of NBFC, Payments license etc. Its equity shares are listed on NSE and BSE and its Global Depository Receipts are listed on the Luxembourg Stock Exchange.

DSL has its registered office at M 62&63, First Floor, Connaught Place, New Delhi – 110 001, Delhi, India and bears the CIN L74110DL1995PLC069631. The permanent account number of DSL is AAACO0870B.

Interest of our Promoter in our Company

Our Promoter does not have any interest in our Company other than the dividend paid as our shareholder, loans provided to us by our Promoter, sharing infrastructure and common services. For details pertaining to the transactions entered into between our Promoter and Promoter Group entities and our Company, please see "Financial Statements" on page 193.

Our Promoter does not have any interest in any property acquired by our Company within two years preceding the date of filing of this Draft Prospectus or any property proposed to be acquired by our Company or in any transaction with respect to the acquisition of land, construction of building or supply of machinery.

Our Promoter does not propose to subscribe to the Issue.

Our Promoter has no financial or other material interest in the Issue.

Other understandings and confirmations

Our Promoter has not been identified as a wilful defaulter by the RBI or any other governmental authority and is not a Promoter of any such Company which has been identified as a wilful defaulter by the RBI or any other governmental authority or which has been in default of payment of interest or repayment of principal amount in respect of debt securities issued by it to the public, if any, for a period of more than six months. Further, no members of our Promoter Group have been identified as wilful defaulters.

Except as disclosed in "Outstanding Litigations and Defaults" on page 212, no violations of securities laws have been committed by our Promoter in the past or are currently pending against our Promoter. Further, no regulatory action before SEBI, RBI or NHB is currently pending against our Promoter.

Our Promoter and members of the Promoter Group are not debarred or prohibited from accessing the capital markets or restrained from buying, selling, or dealing in securities under any order or directions passed for any reasons by the SEBI or any other authority or refused listing of any of the securities issued by any such entity by any stock exchange in India or abroad and are not promoters, directors or person in control of any other company which is prohibited from accessing or operating in capital markets under any order or direction passed by SEBI or any other regulatory or governmental authority.

Our Promoter has not been declared as a fugitive economic offender.

For details relating to litigation against our promoter, please see section "Outstanding Litigations and Defaults" on page 212.

The permanent account number and bank account number(s) of our Promoter will be submitted to the Stock Exchanges at the time of filing this Draft Prospectus.

Payment of benefits to our Promoter during the last three Fiscal Years

Except as stated in this section and may be stated in the section "Financial Statements" on page 193, no amounts or benefits have been paid or given or intended to be paid or given to our Promoter within the three Fiscal Years preceding the date of this Draft Prospectus.

Details of Equity Shares allotted to our Promoter during the last three Fiscal Years

Date of allotme nt	Numbe r of Equity Shares allotted	Face value per Equit y Share (₹)	Issue price per Equit y Share (₹)	Nature of Considerati on (Cash, Other than cash, etc.)	Nature of Allotmen t	Cumulati ve Number of Equity Shares	Cumulati ve Equity Share Capital (₹)	Cumulative Securities Premium (₹)
March 15, 2019 ⁽¹⁾	3,595,00	10	765	Cash	Preferenti al Issue	61,188,00 0	611,880,0 00	37,053,434,9 35

⁽¹⁾ The Company, on March 15, 2019, allotted 3,595,000 Equity Shares by way of a preferential allotment on private placement basis to Dhani Services Limited (formerly Indiabulls Ventures Limited

Details of shareholding of DSL in our Company as on December 31, 2021:

a) Details of Equity Shares held by DSL

		Snares neta by								
Total number	of	Number of	Equity	Total	Number	of	Equity	%	of	Equity
Equity Shares		Shares in	demat	shareholding	Shares ple	dged		Shar	es	pledged
		form		as % of total	_			with	res	spect to
				number of				the		Equity
				Equity Shares				Shar	es	owned
								by D	SL	
61,188,000		61,187,994*		100	Nil			Nil		

^{* 6} Equity Shares are held by certain individual nominees holding one share each in physical form, as nominees of DSL.

b) Details of Preference Shares held by DSL

Total	number	of	Number	of	Total	Number of Preference	% of		
Preferer	Preference Shares		Preference in demat for	Shares rm	shareholding as % of total number of Preference	Shares pledged	Preference Shares pledged with respect to the Equity		
					Shares		Shares owned by DSL		
8,008,17	78		NIL		100	NIL	NIL		

Note: For further details please see "Material Developments" on page 194 of this Draft Prospectus.

None of the shares of our Company, held by DSL, are pledged or otherwise encumbered.

Shareholding pattern of DSL as on December 31, 2021: Summary Statement holding of specified securities as on December 31, 2021:

Catego ry of Shareh older	No. of Share holder s	No. of fully paid- up Equity Shares held*	No. of Partl y paid- up Equit y Shar es held	No. of Shares Under lying Deposi tory Receip ts	Total No. of Shares Held	Shareh olding as a % of total no. of shares (calcula ted as per SCRR, 1957) As a % of (A+B+ C2)	Fully Paid- up Equity Shares	Partly Paid- up Equity Shares	Rights Total	Total as a % (A+B +C)	No. of Shares Underl ying Outsta nding convert ible securiti es (Includ ing Warra nts)	Shareh olding as a % assumi ng full convers ion of convert ible Securiti es (as a percent age of diluted share capital) (XI) = (VII)+(X) As a % of (A+B+C2)	No. of Loc share As a ? No. total s held	es % of	Numb er of equity share s held in demat erialis ed form
(A) Promot er & Promot er Group	6	183,30 8,166	NIL	NIL	183,30 8,166	30.05	183,30 8,166	NIL	183,308, 166.00	30.25	NIL	29.17	30,933,258	16. 88	183,3 08,16 6
(B) Public	111,269	397,98 8,900	8,948 ,806	NIL	406,93 7,706	66.72	397,98 8,900	4,921,8 43.30	402,910, 743.30	66.50	18,570, 600	67.70	4,200,000	1.03	406,9 28,97 6
(C) Non- Promot er-	NIL	NIL	NIL	NIL	NIL	NIL	NIL	NIL	NIL	NIL	NIL	NIL	NIL	0.00	NIL

Catego ry of Shareh older	No. of Share holder s	No. of fully paid- up Equity Shares held*	No. of Partl y paid- up Equit y Shar es held	No. of Shares Under lying Deposi tory Receip ts	Total No. of Shares Held	Shareh olding as a % of total no. of shares (calcula ted as per SCRR, 1957) As a % of (A+B+ C2)	No. Fully Paid- up Equity Shares	Partly Paid- up Equity Shares	Rights Total	Total as a % (A+B +C)	No. of Shares Underl ying Outsta nding convert ible securiti es (Includ ing Warra nts)	Shareh olding as a % assumi ng full convers ion of convert ible Securiti es (as a percent age of diluted share capital) (XI) = (VII)+(X) As a % of (A+B+C2)	No. t	f Locked in shares As a % of otal shares neld	Numb er of equity share s held in demat erialis ed form
Non-Public (C1) Shares underly	1	NIL	NIL	2,038	2,038	NIL	2,038	NIL	2,038	0.00	NIL	0.00		0.00	2,038
ing DRs (C2) Shares held by Employ ees	1	19,70 0,000	NIL	NIL	19,700, 000	3.23	19,700, 000	NIL	19,700,0 00	3.25	NIL	3.13	0.00	0.00	19,70 0,000
Trusts Total:	111,277	600,99 7,066	8,948 ,806	2,038	609,94 7,910	100.00	600,99 9,104	4,921,8 43.30	605,920, 947.30	100.0 0	18,570, 600	100.00	35,133, 58	2 5.76	609,9 39,18 0

*During the quarter under review, the Company has received the third and final call money on 73,884,212 partly paid-up Equity Shares (PPES) which have been converted into equivalent number of fully paid-up Equity Shares on December 9, 2021. Out of these 73,884,212 fully paid up Equity Shares, 73,331,759 Equity Shares have been listed for trading in pre-existing ISIN of fully paid up shares but 552,453 Equity Shares could not be listed for trading due to encumbrance on these shares, for which relevant shareholders have been intimated for needful action on their end. However, in the shareholding pattern, all 73,884,212 shares have been included in fully paid up Equity Shares.

Statement showing shareholding pattern of the Promoter and Promoter Group as on December 31, 2021:

Category & Name of the Shareholder	No. o f Sharehol ders	No. of fully paid up equity shares held	No. of Part ly paid -up Equ ity Sha res held	Nos. of shares underl ying Deposit ory Receipt s	Total No. of Shares Held	Sharehol ding % calculate d as per SCRR 1957, as a % of (A+B+C2)	Full I y Paid -up I	f Voting Partly Paid- up Equity Shares	Rights Total	Total as a % of (A+B +C)	Sharehol ding as a % assuming full conversio n of convertib le Securitie s (as a percenta ge of diluted share capital) (XI) = (VII)+(X) as a % of A+B+C2	Numb Locke shar No.	ed in	Number of equity shares held in demateria lised form
(A1) Indian				0										
Individuals/H indu undivided Family	1	34,252,4 93	0	0	34,252,4 93	5.62	34,252,49	9 0	34,252,4 93	5.65	5.45	0	0	34,252,493
SAMEER GEHLAUT (Promoter)		34,252,4 93	0	0	34,252,4 93	5.62	34,252,49 3	9 0	34,252,4 93	5.65	5.45	0	0	34,252,493
Central Government/	NIL	NIL	NIL	0	NIL	NIL	NIL	NI L	NIL	NIL	NIL	0	0	NIL

Category & Name of the Shareholder	No. o f Sharehol ders	No. of fully paid up equity shares held	No. of Part ly paid -up Equ ity Sha res held	Nos. of shares underl ying Deposit ory Receipt s	Total No. of Shares Held	Sharehol ding % calculate d as per SCRR 1957, as a % of (A+B+C2	Full y Paid -up	Partly Paid- up Equity Shares	Rights Total	Total as a % of (A+B +C)	Sharehol ding as a % assuming full conversio n of convertib le Securitie s (as a percenta ge of diluted share capital) (XI) = (VII)+(X) as a % of A+B+C2	Number Locke shar No.	d in	Number of equity shares held in demateria lised form
State Government(
s) Financial Institutions/b	NIL	NIL	NIL	0	NIL	NIL	NIL	NI L	NIL	NIL	NIL	0	0	NIL
anks Any Other	5	149,055, 673	0	0	149,055, 673	24.44	149,055 73	,6 0	149,055, 673	24.60	24.44	30,933, 258	16.8 8	149,055,67 3
ORTHIA PROPERTIES PRIVATE LIMITED (Promoter)		47,248,0 80	0		47,248,0 80	7.75	47,248,0 0	08	47,248,0 80	7.80	7.52	0	0	47,248,080
ORTHIA CONSTRUCT IONS PRIVATE		37,074,3 35	0		37,074,3 35	6.08	37,074,3 5	33	37,074,3 35	6.12	5.90	0	0	37,074,335

Category & Name of the Shareholder	No. o f Sharehol ders	No. of fully paid up equity shares held	No. of Part ly paid -up Equ ity Sha res held	Nos. of shares underl ying Deposit ory Receipt s	Total No. of Shares Held	Sharehol ding % calculate d as per SCRR 1957, as a % of (A+B+C2	Full y Paid -up Equi ty Shar es	Partly Paid- up Equity Shares	Rights	Total as a % of (A+B +C)	Sharehol ding as a % assuming full conversio n of convertib le Securitie s (as a percenta ge of diluted share capital) (XI) = (VII)+(X) as a % of A+B+C2	Number Locke shar No.	d in	Number of equity shares held in demateria lised form
LIMITED (Promoter) ZELKOVA BUILDERS PRIVATE LIMITED (Promoter)		30,933,2 58	0		30,933,2 58	5.07	30,933.		30,933,2 58	5.11	4.92	30,933, 258	16.8 8	30,933,258
INUUS PROPERTIES PRIVATE LIMTIED (Promoter) INUUS DEVELOPER S PRIVATE LIMITED (Promoter)		17,000,0 00 16,800,0 00	0		17,000,0 00 16,800,0 00	2.79	17,000 0 16,800 0		17,000,0 00 16,800,0 00	2.81	2.70	0	0	17,000,000 16,800,000

Category & Name of the Shareholder	No. o f Sharehol ders	No. of fully paid up equity shares held	No. of Part ly paid -up Equ ity Sha res held	Nos. of shares underl ying Deposit ory Receipt s	Total No. of Shares Held	Sharehol ding % calculate d as per SCRR 1957, as a % of (A+B+C2	Full y Paid -up Equi ty Shar es	Partly Paid- up Equity Shares	g Rights Total	Total as a % of (A+B +C)	Sharehol ding as a % assuming full conversio n of convertib le Securitie s (as a percenta ge of diluted share capital) (XI) = (VII)+(X) as a % of A+B+C2	Numbo Locke shar No.	d in	Number of equity shares held in demateria lised form
Sub-Total (A1) (A2) Foreign	6	183,308, 166	0		183,308, 166	30.05	183,308 66	3,1 0	183,308, 166	30.25	0.88	30,933, 258	16.8 8	183,308,16 6
	NIL	NIL	NIL		NIL	NIL	NIL	NI L	NIL	NIL	NIL			NIL
Total Shareholding of Promoter and Promoter Group (A)=(A1+A2)	6	183,308, 166	0		183,308, 166	30.05	183,308 66		183,308, 166	30.25	29.16	30,933, 258	16.8 8	183,308,16 6

Statement showing shareholding pattern of the public shareholder as on December 31, 2021:

Category & Name of the Shareholder	No. of Shareho Iders	No. of fully paid- up equity shares held*	No. of Partl y paid- up Equit y Share s held	No. of Shares Underl ying Deposi tory Receip ts	Total No. of Shares Held	Shareho lding % calculat ed as per SCRR, 1957, As a % of (A+B+C 2)	Fully Paid- up Equity Shares	Partl y Paid- up Equit y Share	ng rights Total	Total as a % of (A+B +C)	No. of Shares Underl ying Outsta nding convert ible securiti es (Includ ing Warra nts)	Total Shareho Iding as a % assumin g full conversi on of converti ble Securiti es (as a percent age of diluted share capital)	No. Locke shar No.	ed in	Number of equity shares held in demateri alised form
(B1) Institutions												• ′			
Mutual Funds	5	221,86 8	0	0	221,86 8	0.04	221,86 8		221,86 8	0.04	0	0.04	0	0.0	221,868
Venture Capital Funds	0	0	0	0		0	0	0.00	0		0	0.00	0	0.0	0
Alternate Investment Funds	0	0	0	0	0	0.00	0		0	0.00	0	0.00	0	0.0	0
Foreign Venture Capital Investors	0	0	0	0	0	0.00	0		0	0.00	0	0.00	0	0.0	0
Foreign Portfolio Investors	108	165,64 0,977	0	0	165,64 0,977	27.16	165,64 0,977		165,64 0,977	27.34	0	26.35	0	0.0	165,640, 977
JASMINE CAPITAL INVESTMENT S PTE LTD		32,658, 032	0	0	32,658, 032	5.35	32,658, 032		32,658, 032	5.39	0	5.20	0	0.0	32,658,0 32

Category & Name of the Shareholder	No. of Shareho Iders	No. of fully paid- up equity shares held*	No. of Partl y paid- up Equit y Share s held	No. of Shares Underl ying Deposi tory Receip ts	Total No. of Shares Held	Shareho lding % calculat ed as per SCRR, 1957, As a % of (A+B+C 2)	Fully Paid- up Equity Shares	Partl y Paid- up Equit y Share	ng rights Total	Total as a % of (A+B +C)	No. of Shares Underl ying Outsta nding convert ible securiti es (Includ ing Warra nts)	Total Shareho Iding as a % assumin g full conversi on of converti ble Securiti es (as a percent age of diluted share	No. Locke shar No.	ed in	Number of equity shares held in demateri alised form
												capital)			
STEADVIEW CAPITAL MAURITUS LIMITED		26,554, 571	0	0	26,554, 571	4.35	26,554, 571		26,554, 571	4.38	0	4.22	0	0.0	26,554,5 71
BAILLIE GIFFOR PACIFIC FUND A SUB FUND OF BAILLIE		12,627, 114	0	0	12,627, 114	2.07	12,627, 114		12,627, 114	2.08	0	2.01	0	0.0	12,627,1 14
GIFFORD O RIBBIT CAYMAN IN HOLDINGS VI LTD		10,500, 000	0	0	10,500, 000	1.72	10,500, 000		10,500, 000	1.73	0	1.67	0	0.0	10,500,0 00
BNP PARIBAS ARBITRAGE- ODI		8,624,8 03	0	0	8,624,8 03	1.41	8,624,8 03		8,624,8 03	1.42	0	1.37	0	0.0	8,624,80 3
MAYBANK KIM ENG SECURITIES PTE LTD		7,490, 000	0	0	7,490, 000	1.23	7,490, 000		7,490, 000	1.24	0	1.19	0	0.0	7,490,00 0

Category & Name of the Shareholder	No. of Shareho Iders	No. of fully paid- up equity shares held*	No. of Partl y paid- up Equit y Share s held	No. of Shares Underl ying Deposi tory Receip ts	Total No. of Shares Held	Shareho lding % calculat ed as per SCRR, 1957, As a % of (A+B+C 2)	Fully Paid- up Equity Shares	Partl y Paid- up Equit y Share	ng rights Total	Total as a % of (A+B +C)	No. of Shares Underl ying Outsta nding convert ible securiti es (Includ ing Warra nts)	Total Shareho Iding as a % assumin g full conversi on of converti ble Securiti es (as a percent age of diluted	No. Locke shar No.	ed in	Number of equity shares held in demateri alised form
NWI EMERGING		8,400,0 00	0	0	8,400,0 00	1.38	8,400,0 00		8,400,0 00	1.39	0	share capital) 1.34	0	0.0	8,400,00
MARKET FIXED INCOME MASTER FUND,LTD.															
Financial Institutions/Ba nks	2	4,200,5 00	0	0	4,200,5 00	0.69	4,200,5 00		4,200,5 00	0.69	0	0.67	0	0.0	42,00,50 0
Insurance Companies	0	0	0	0	0	0.00	0		0	0.00	0	0.00	0	0.0	0
Provident Funds/Pension Funds	0	0	0	0	0	0.00	0		0	0.00	0	0.00	0	0.0	0
Any Other	1	4,200,0 00	0	0	4,200,0 00	0.69	4,200,0 00		4,200,0 00	0.69	0	0.67	42000 00	1.0	4,200,00 0
Foreign Corporate Bodies	NIL	NIL	NIL	NIL	NIL	NIL	NIL	NIL	NIL	NIL	NIL	NIL			NIL

Category & Name of the Shareholder	No. of Shareho lders	No. of fully paid- up	No. of Partl	No. of Shares Underl ying	Total No. of Shares Held	Shareho lding % calculat ed as	No.	o. of voti Partl	ng rights Total	Total as a % of (A+B	No. of Shares Underl ying	Total Shareho Iding as a %	No. Locke shar	d in	Number of equity shares held in
		equity shares held*	paid- up Equit y Share s held	Deposi tory Receip ts		per SCRR, 1957, As a % of (A+B+C 2)	Paid- up Equity Shares	y Paid- up Equit y Share s		+C)	Outsta nding convert ible securiti es (Includ ing Warra nts)	assumin g full conversi on of converti ble Securiti es (as a percent age of diluted share capital)	110.	a % of tota l Sha r es hel d (b)	demateri alised form
Qualified Institutional Buyer	NIL	NIL	NIL	NIL	NIL	NIL	NIL	NIL	NIL	NIL	NIL	NIL			NIL
Sub Total (B1)	116	174,26 3,345	0	0	174,26 3,345	28.57	174,26 3,345	0	174,26 3,345	28.76	0	27.73	42000 00	1.0	174,263, 345
(B2) Central Government/St ate															
Government(s)/ President of India	NIL	NIL	NIL	NIL	NIL	NIL	NIL	NIL	NIL	NIL	NIL	NIL			NIL
Sub Total (B2)	NIL	NIL	NIL	NIL	NIL	NIL	NIL	NIL	NIL	NIL	NIL	NIL			NIL
(B3) Non- Institutions Individual shareholders holding nominal share capital up to ₹2 lakhs	109,272	52,643, 638	2,137, 565	0	54,781, 203	8.98	52,643, 638	1,175, 661	53,819, 299	8.88	10,041, 800	10.31	0	0.0	54,772,4 73

Category & Name of the Shareholder	No. of Shareho Iders	No. of fully paid- up equity shares held*	No. of Partl y paid- up Equit y Share s held	No. of Shares Underl ying Deposi tory Receip ts	Total No. of Shares Held	Shareho lding % calculat ed as per SCRR, 1957, As a % of (A+B+C 2)	Fully Paid- up Equity Shares	Partl y Paid- up Equit y Share s	ng rights Total	Total as a % of (A+B +C)	No. of Shares Underl ying Outsta nding convert ible securiti es (Includ ing Warra nts)	Total Shareho Iding as a % assumin g full conversi on of converti ble Securiti es (as a percent age of diluted share capital)	No. Locke shar No.	d in	Number of equity shares held in demateri alised form
Individual shareholders holding nominal share capital in excess of ₹2 Lakhs	75	45,630, 648	2,912, 306	0	48,542, 954	7.96	45,630, 648	1,601, 768	47,232, 416	7.80	8,528,8 00	9.08	0	0.0	48,542,9 54
DIVYESH BHARAT SHAH		8,855,2 16	1,981, 687	0	10,836, 903	1.78	8,855,2 16	1,089, 928	9,945,1 44	1.64	440,000	1.79	0	0.0	10,836,9 03
NBFCs Registered with RBI	3	27,198	2343	0	29,541	0.00	27,198	1,289	28,487	0.00	0	0.00	0	0.0	29,541
Any Other	0	0	0	0	0	0.00	0		0	0.00	0	0.00	0	0.0	0
Non-Resident Indians	859	1,719,8 88	12,12 6	0	1,732,0 14	0.28	1,719,8 88	6,669	1,726,5 57	0.28	0	0.28	0	0.0	1,732,01 4
Resident Indian HUF	0	0	0	0	0	0.00	0		0	0.00	0	0.00	0	0.0	0

Category & Name of the Shareholder	No. of Shareho Iders	No. of fully paid-	No. of Partl	No. of Shares Underl	Total No. of Shares	Shareho lding % calculat	N	o. of voti	ng rights	Total as a % of	No. of Shares Underl	Total Shareho Iding as	No. Locke shar	d in	Number of equity shares
Shareholder	RUCIS	up equity shares held*	y paid- up Equit y Share s held	ying Deposi tory Receip ts	Held	ed as per SCRR, 1957, As a % of (A+B+C 2)	Fully Paid- up Equity Shares	Partl y Paid- up Equit y Share s	Total	(A+B +C)	ying Outsta nding convert ible securiti es (Includ ing Warra nts)	a % assumin g full conversi on of converti ble Securiti es (as a percent age of diluted share capital)	No.	As a % of tota l Sha r es hel d (b)	held in demateri alised form
Trusts	1	700	0	0	700	0.00	700		700	0.00	0	0.00	0	0.0	700
Clearing Members	147	741,53 2	0	0	741,53 2	0.12	741,53 2		741,53 2	0.12	0	0.12	0	0.0	741,532
IEPF	1	187,33 9	0	0	187,33 9	0.03	187,33 9		187,33 9	0.03	0	0.03	0	0.0	187,339
Bodies Corporates	792	60,643, 188	3,884, 466	0	64,527, 654	10.58	60,643, 188	2,136, 456	62,779, 644	10.36	0	10.27	0	0.0	64,527,6 54
TUPELO CONSULTANC Y LLP		11,488, 176	0	0	11,488, 176	1.88	11,488, 176		11,488, 176	1.90	0	1.83	0	0.0	11,488,1 76
BRIKISHOR TRADING PRIVATE LIMTIED		8,300,0 00	0	0	8,300,0 00	1.36	8,300,0 00		8300,0 00	1.37	0	1.32	0	0.0	8,300,00 0
Foreign Companies	3	62,131, 424	0	0	62,131, 424	10.19	62,131, 424		62,131, 424	10.25	0	9.89	0	0.0	62,131,4 24

Category & Name of the Shareholder	No. of Shareho Iders	No. of fully paid- up equity shares held*	No. of Partl y paid- up Equit y Share s held	No. of Shares Underl ying Deposi tory Receip ts	Total No. of Shares Held	Shareho Iding % calculat ed as per SCRR, 1957, As a % of (A+B+C 2)	Fully Paid- up Equity Shares	Partl y Paid- up Equit y Share	ng rights Total	Total as a % of (A+B +C)	No. of Shares Underl ying Outsta nding convert ible securiti es (Includ ing Warra nts)	Total Shareho Iding as a % assumin g full conversi on of converti ble Securiti es (as a percent age of diluted share capital)	No. Locke shar No.	d in	Number of equity shares held in demateri alised form
TAMARIND CAPITAL PTE LTD		61,051, 541	0	0	61,051, 541	10.01	61,051, 541		61,051, 541	10.08	0	9.71	0	0.0	6,105,15 41
Escrow Account	0	0	0	0	0	0.00	0		0	0.00	0	0.00	0	0.0	0
Firms	0	0	0	0	0	0.00	0		0	0.00	0	0.00	0	0.0	0
Sub Total (B3)	111,153	223,72 5,555	8,948, 806	0	232,67 4,361	38.15	223,72 5,555	4,921, 843	228,64 7,398	37.74	18,570, 600	39.97	0	0.0	232,665, 631
Total Public Shareholding (B) = (B1)+(B2)+(B3)	111,269	397,98 8,900	8,948, 806	0	406,93 7,706	66.72	397,98 8,900	4,921, 843	402,91 0,743	66.50	18,570, 600	67.70	4,200, 000	1.0 321	4069289 76

^{*}During the quarter under review, the Company has received the third and final call money on 73,884,212 partly paid-up Equity Shares (PPES) which have been converted into equivalent number of fully paid-up Equity Shares on December 9, 2021. Out of these 73,884,212 fully paid up Equity Shares, 73,331,759 Equity Shares have been listed for trading in pre-existing ISIN of fully paid up shares but 552,453 Equity Shares could not be listed for trading due to encumbrance on these shares, for which relevant shareholders have been intimated for needful action on their end. However, in the shareholding pattern, all 73,884,212 shares have been included in fully paid up Equity Shares.

Details of the shareholders acting as persons in Concert including their Shareholding (No. and %) as on December 31, 2021:

Sr No.	Name of shareholder	Name of PAC	No. of Shares	holding%
1	Tamarind Capital Pte Ltd	Jasmine Capital investments PTE Ltd	61,051,541	10.01
2	Jasmine Capital investments PTE Ltd	Tamarind Capital Pte Ltd	32,658,032	5.35
3	STEADVIEW CAPITAL MAURITIUS LIMITED	ABG CAPITAL	26,554,571	4.35
4	ABG CAPITAL	STEADVIEW CAPITAL MAURITIUS LIMITED	257,726	0.04
5	TIMF Holdings	Think India Opportunities Master Fund LP	3,780,000	0.62
6	Think India Opportunities Master Fund LP	TIMF Holdings	2,520,000	0.41

[&]quot;Details of shares which remain unclaimed may be given here along with details such as no. of shareholders, outstanding shares held in demat/unclaimed suspense account, voting rights which are frozen etc." Not applicable

Statement showing shareholding pattern of the Non-Promoter- Non Public shareholder as on December 31, 2021:

					No of Partl	es	Total No	Shareh olding calcula ted as		in each securi	h clas	ss of	Shares Underlyi ng	assuming full	of L in S	hares	of S pled othe encu	mber hares ged or erwise umber ed	
Ca ego y	or Name of the Shareholder	PAN	ehold ers		equit y share s held	rlyin g Depo sitor y Rece ipts	of Shares Held (IV+V+ VI)	scraft SCRR, 1957 as a % of total no of shares (A+B+C2)	Fully paid-up equity	equit y shar es	Tota l	as a % of total voting	ding converti ble securitie s (Includi ng Warrant s)	securitie s (as a percenta ge of diluted share capital)	No.	es held	No.	total Shar es held	of equity shares held in demateria lized form
	(I)	(II)	(III)	(IV)	(V)	(VI)	(VII)	(VIII)		(IX	()		(X)	(XI)	(2	XII)	(X	(III)	(XIV)

(1)	Custodian/DR		1	0	0	2,03	2,038	0.0003	2,038	0	2,03	0.00	0	NA	0	0.00	0	0.00	2,038
	Holder					8					8								·
	DEUTSCHE	AACCD		0	0	2,03	2,038	0.0003	2,038		2,03	0.00	0	0.00	0	0.00	0	0.00	2,038
		4898E				8					8								
	COMPANY																		
	AMERICAS																		
(2)	Employee		1	19,700,00	0	0	19,700,0	3.23	19,700,	0	19,7	3.25	0	3.13	0	0.00	0	0.00	19,700,00
	Benefit Trust			0			00		000		00,0								0
	(under SEBI										00								
	(Share based																		
	Employee																		
	Benefit)																		
	Regulations																		
	2014)	A A DELE		10.700.0			10.700.0	2.22	10.700		10.7	2.05	0	2.12	0	0.00	0	0.00	10.700.00
	Udaan Employee Welfare Trust			19,700,0	0		19,700,0	3.23	19,700		19,7	3.25	0	3.13	0	0.00	0	0.00	
	("Udaan -EWT"	821G		00			00		,000		00,0								0
	(Formerly										00								
	Indiabulls																		
	Ventures Limited																		
	Employees																		
	Welfare Trust)																		
	Total Non-		2	19,700,0	0	2,03	19,702,0	3.23	19,702	0	19,7	3.25	0	3.13	0	0.00	0	0.00	19,702,03
	Promoter-Non		_	00	-	8	38		,038	-	02,0		-		_		~	,	8
	Public			00		0	30		,036										o
	Shareholding =										38								
	(1)+(2)																		

Statement showing details of Significant Beneficial Owners (SBOs) as on December 31, 2021:

]	Details of the SBO (I)			Details of the registered owner (II)				Details of holding/exercise of right of the SBO in the reporting company, whether direct or indirect (III) (in %) Whether by virtue of:					
Name	PAN/Passport No. in case of a foreign national	Nationality	Name	PAN/Passport No. in case of a foreign national	No. in case of a foreign Nationality		Voting Rights	Rights on distributable dividend or any other distribution	Exercise of control	Exercise of significant influence	acquisition of significant beneficial interest (IV)		
Sameer Gehlaut	AFMPG9469E	Indian	Orthia Properties Private Limited	AABCO2309Q	Indian company	7.75	7.80	7.80	No	No	11.11.2011		
Sameer Gehlaut	AFMPG9469E	Indian	Orthia Constructions Private Limited	AABCO2307A	Indian company	6.08	6.12	6.12	No	No	07.04.2015		
Sameer Gehlaut	AFMPG9469E	Indian	Zelkova Builders Private Limited	AAACZ5953G	Indian company	5.07	5.11	5.11	No	No	09.04.2013		
Sameer Gehlaut	AFMPG9469E	Indian	Inuus Properties Private Limited	AACCI1953M	Indian company	2.79	2.81	2.81	No	No	11.06.2018		
Sameer Gehlaut	AFMPG9469E	Indian	Inuus Developers Private Limited	AACCI1928E	Indian company	2.75	2.77	2.77	No	No	11.06.2018		

^{*} In case the nature of the holding/ exercise of the right of a SBO falls under multiple categories specified under (a) to (e) under Column III, multiple rows for the same SBO shall be inserted accordingly for each of the categories.

Note: 'Voting & dividend rights in respect of partly paid up equity shares of the Company shall be in proportion to the paid-up value on these Shares.'

[#] This column shall have the details as specified by the listed entity under Form No. BEN-2 as submitted to the Registrar.

Board of Directors of DSL as on date of the Draft Prospectus

- 1. Mr. Sameer Gehlaut, Founder, Executive Chairman and Chief Executive Officer
- 2. Mr. Pinank Jayant Shah, Executive Director
- 3. Mr. Divyesh B. Shah, Executive Director and Chief Operating Officer
- 4. Mr. Praveen Kumar Tripathi, Independent Director
- 5. Dr. Narendra Damodar Jadhav, Independent Director
- 6. Mr. Anish Ernest Williams, Executive Director
- 7. Mrs. Fantry Mein Jaswal, Independent Director
- 8. Mr. Vijay Chugh, Independent Director
- 9. Mr. Rakesh Mohan Garg, Independent Director
- 10. Prof. Mohanbir Singh Sawhney, Independent Director
- 11. Mr. Sandeep Narhar Kadam, Non-Executive Director

SECTION V-FINANCIAL INFORMATION

FINANCIAL STATEMENTS

Sr. No.	Particulars	Page No.
1.	Reformatted Financial Statements	F-1 to F-147
2.	Unaudited Interim Financial Statements	F-148 to F-165

Hem Sandeep & Co.

Chartered Accountants

Independent Auditors' Examination Report on the Reformatted Consolidated Financial Information of Dhani Loans and Services Limited (Formerly Indiabulls Consumer Finance Limited)

To
Board of Directors
Dhani Loans and Services Limited
(Formerly Indiabulls Consumer Finance Limited)
M-62 & 63, First Floor,
Connaught Place,
New Delhi – 110 001, India

Subject: Proposed public issue by Dhani Loans and Services Limited (the "Company" or the "Issuer") of secured redeemable non-convertible debentures of face value of Rs. 1,000 each (the "NCDs"), aggregating up to Rs. 1,000 million ("Base Issue") with an option to retain oversubscription up to Rs. 1,000 million, aggregating up to Rs. 2,000 million ("Issue Size") ("Issue").

Dear Sirs/Madams,

- 1. We have examined the attached Reformatted Consolidated Financial Information of Dhani Loans and Services Limited (Formerly Indiabulls Consumer Finance Limited) (the "Company" or "Holding Company"), its subsidiaries (the Company and its subsidiaries are together referred to as "the Group"), as at and for each of the years ended on March 31, 2021, 2020 and 2019, comprising the Reformatted Consolidated Statement of Assets and Liabilities as at March 31, 2021, March 31, 2020 and March 31, 2019, the Reformatted Consolidated Statement of Profit and Loss (including other comprehensive income), the Reformatted Consolidated Statement of Changes in Equity, the Reformatted Consolidated Statement of Cash Flows for the years ended March 31, 2021, March 31, 2020 and March 31, 2019 and a summary of significant accounting policies and other explanatory information (collectively, the "Reformatted Consolidated Financial Information") annexed to this report and prepared by the Company for the purpose of inclusion in the Draft Prospectus, (the "Draft Prospectus") and/or the Prospectus ("the Prospectus") to be filed by the Company with the Securities and Exchange Board of India ("SEBI"), BSE Limited, National Stock Exchange of India Limited (collectively referred to as "the Stock Exchanges") and Registrar of Companies, National Capital Territory of Delhi and Haryana (the "ROC"), in connection with its proposed Issue. The Reformatted Consolidated Financial Information have been prepared by the management of the Company on the basis of Note 3 of Annexure V to the Reformatted Consolidated Financial Information, which have been approved by the Bond Issue Committee of the Board of Directors of the Company at their meeting held on March 25, 2022, and have been prepared by the Company by taking into consideration, the requirements of:
 - a) Section 26 of Chapter III of the Companies Act, 2013, as amended (the "Act");
 - b) The Securities and Exchange Board of India (Issue and Listing of Non-Convertible Securities) Regulations, 2021 (the "**Regulations**"), issued by SEBI, in pursuance of the Securities and Exchange Board of India Act, 1992 (the "**SEBI Act**"); and

Office: D 118, Saket, New Delhi – 110017 Phone: +91 11 4052 4636 Email: info@hemsandeep.com

- c) The Guidance Note on Reports in Company Prospectuses (Revised 2019) issued by the Institute of Chartered Accountants of India ("ICAI"), as amended from time to time (the "Guidance Note").
- 2. The accompanying Reformatted Consolidated Financial Information are prepared on the basis of the audited consolidated financial statements (the "Audited Consolidated Financial Statements") of the Company for the respective years audited by M/s Walker Chandiok and Co. LLP ("the Erstwhile Auditors") as referred to in paragraph 3 below.
- 3. The Erstwhile Auditors have expressed and unmodified opinion on the Audited Consolidated Financial Statements of the Company as of and for the years ended March 31, 2021, March 31, 2020 and March 31, 2019 vide their reports dated June 18, 2021, June 25, 2020 and April 25, 2019.
- 4. The figures included in the Reformatted Consolidated Financial Information, do not reflect the effect of events that occurred subsequent to the date of the reports on the respective years referred to in paragraph 3 above.
- 5. The audit report issued by the Erstwhile Auditors on the Audited Consolidated Financial Statements for the year ended March 31, 2021, includes the following emphasis of matter paragraph and Other Matters paragraph:

Emphasis of matter

We draw attention to Note 57 to the accompanying consolidated financial statements, which describes the uncertainties relating to COVID-19 pandemic on the Group's operation that are dependent on future developments and the management's evaluation of the impact on the impairment assessment of financial assets outstanding as at 31 March 2021. Our opinion is not modified in respect of this matter.

Other Matters:

We did not audit the financial statements/ financial information of 4 subsidiaries, whose financial statements/ financial information reflects total assets of , 133,191.23 lakh and net assets of Rs. 78,564.33 lakh as at 31 March 2021, total revenues of Rs. 17,907.29 lakh and net cash outflows amounting to Rs. 610.51 lakh for the year ended on that date, as considered in the consolidated financial statements. These financial statements / financial information have been audited by other auditors whose reports have been furnished to us by the management and our opinion on the consolidated financial statements, in so far as it relates to the amounts and disclosures included in respect of these subsidiaries, and our report in terms of sub-section (3) of Section 143 of the Act, in so far as it relates to the aforesaid subsidiaries, are based solely on the reports of the other auditors.

Our opinion above on the consolidated financial statements, and our report on other legal and regulatory requirements below, are not modified in respect of the above matters with respect to our reliance on the work done by and the reports of the other auditors.

6. The audit report issued by the Erstwhile Auditors on the Audited Consolidated Financial Statements for the year ended March 31, 2020, includes the following emphasis of matter paragraph and Other Matters paragraph:

Emphasis of matter:

We draw attention to Note 58 to the accompanying consolidated financial statements, which describes the uncertainty relating to the effects of COVID-19 pandemic outbreak on the Group's operations that are dependent on future developments, and the impact thereof on the impairment assessment of financial assets outstanding as at 31 March 2020. Our opinion is not modified in respect of this matter.

Other Matters:

We did not audit the financial statements of 4 subsidiaries, whose financial statements reflects total assets of Rs. 14,940.88 millions and net assets of Rs. 8,136.63 millions as at 31 March 2020, total revenues of Rs. 2,171.74 millions and net cash inflows amounting to Rs. 51.42 millions for the year ended on that date, as considered in the consolidated financial statements. These financial statements have been audited by other auditors whose reports have been furnished to us by the management and our opinion on the consolidated financial statements, in so far as it relates to the amounts and disclosures included in respect of these subsidiaries, and our report in terms of sub-section (3) of Section 143 of the Act, in so far as it relates to the aforesaid subsidiaries are based solely on the reports of the other auditors.

Our opinion above on the consolidated financial statements, and our report on other legal and regulatory requirements below, are not modified in respect of the above matters with respect to our reliance on, the work done by and the reports of the other auditors and on the financial statements certified by the management.

7. The audit report issued by the Erstwhile Auditors on the Audited Consolidated Financial Statements for the year ended March 31, 2019, includes the following Other Matters paragraph:

Other Matters:

The consolidated financial statements also include the Holding Company's share of net loss (including other comprehensive income) of Rs. 0.28 millions for the year ended 31 March 2019, as considered in the consolidated financial statements, in respect of one associate, whose financial statements has not been audited by us. These financial statements are unaudited and have been furnished to us by the management and our opinion on the consolidated financial statements, and matters identified and disclosed under key audit matters section above and our report in terms of sub-section (3) of Section 143 of the Act in so far as it relates to the aforesaid associate, are based solely on such unaudited financial statements. In our opinion and according to the information and explanations given to us by the management, these financial statements are not material to the Holding Company.

Our opinion above on the consolidated financial statements, and our report on other legal and regulatory requirements below, are not modified in respect of the above matter with respect to our reliance on the financial statements certified by the management.

The comparative financial information for the transition date opening balance sheet as at 1 April 2017 prepared in accordance with Ind AS included in these consolidated financial statements is based on the previously issued statutory financial statements for the year ended 31 March 2017 prepared in accordance with Accounting Standards prescribed under Section 133 of the Act, read with Rule 7 of the Companies (Accounts) Rules, 2014 (as amended). The financial statements for the year ended 31 March 2017 were audited by the Erstwhile auditor whose audit report dated 25 April 2017 expressed an unmodified opinion on those previously issued statutory financial statements. The balance sheet as at 31 March 2017 has been adjusted for the differences in the accounting principles adopted by the Holding Company on transition to Ind AS. We have audited these adjustments made by the management.

Further, the Company had prepared a separate set of statutory financial statements for the year ended 31 March 2018 in accordance with Accounting Standards prescribed under Section 133 of the Act, read with Rule 7 of the Companies (Accounts) Rules, 2014 (as amended) on which we issued our audit report dated 23 April 2018. These previously issued statutory financial statements as of and for the year ended 31 March 2018 have been adjusted for the differences in the accounting principles adopted by the Holding Company on transition to Ind AS. We have audited these adjustments made by the management.

Our opinion is not modified in respect of the matters stated at paragraph 14 and 15 above.

The above Paragraphs 5 to 7 are as extracted from the Erstwhile Auditors reports on the Consolidated Financial Statements of the respective years ended March 31, 2021, 2020 and 2019.

8. For the purpose of our examination, we have relied on Auditors' reports dated June 18, 2021, June 25, 2020 and April 25, 2019 issued by the Erstwhile Auditors on the Audited Consolidated Financial Statements of the Group as at and for the years ended March 31, 2021, 2020 and 2019 as referred in paragraph 2 above.

Management's Responsibility for the Reformatted Consolidated Financial Information

9. Management is responsible for the preparation of the Reformatted Consolidated Financial Information, as mentioned in paragraph 1 above, for inclusion in the Draft Prospectus and/or the Prospectus to be filed by the Company in connection with the Issue, on the basis of accounting described in Note 3 of Annexure V to the Reformatted Consolidated Financial Information. Management's responsibility includes designing, implementing and maintaining internal control relevant to the preparation and fair presentation of the Reformatted Consolidated Financial Information that are free from material misstatement, whether due to fraud and error. The Management and the Board of Directors are also responsible for identifying and ensuring that the Company complies with the laws and regulations applicable to its activities, including compliance with the provisions of the laws and regulations that determine the reported amounts and disclosures in the Reformatted Consolidated Financial Information.

Auditors' Responsibilities

- 10. We have examined the Reformatted Consolidated Financial Information taking into consideration:
 - a. The terms of reference and terms of our engagement agreed upon with you in accordance with our engagement letter dated March 17, 2022 in connection with the proposed Issue;
 - b. the Guidance Note on Reports in Company Prospectuses (Revised 2019) issued by the Institute of Chartered Accountants of India (the "Guidance Note"). The Guidance Note also requires that we comply with the ethical requirements of the Code of Ethics issued by the ICAI.
 - c. Concepts of test checks and materiality to obtain reasonable assurance based on verification of evidence supporting the Reformatted Consolidated Financial Information; and
 - d. the requirements of Section 26 of the Act, the Regulations and the Guidance Note.

- 11. The Company proposes to make an offer which comprises an issue of Secured Redeemable Non-Convertible Debentures of face value of Rs.1,000 each by the Company, as may be decided by the Board of Directors of the Company.
- 12. We have complied with the relevant applicable requirements of the Standard on Quality Control (SQC) 1, Quality Control for Firms that Perform Audits and Reviews of Historical Financial Information, and Other Assurance and Related Services Engagements issued by the ICAI.

Reformatted Consolidated Financial Information

- 13. The Audited Consolidated Financial Statements of the Group as at and for the years ended March 31, 2021, 2020 and 2019 have been audited by the Erstwhile Auditors of the Company. For the purpose of our examination, we have relied solely on the auditor's reports for the year ended March 31, 2021, March 31, 2020 and March 31, 2019 dated June 18, 2021, June 25, 2020 and April 25, 2019 respectively issued by the Erstwhile Auditors of the Company. We have not carried out any audit tests or review procedures, and accordingly reliance has been placed on the Audited Consolidated Financial Statements audited by the Erstwhile Auditors for the said years. These Audited Consolidated Financial Statements as at and for the years ended March 31, 2021, 2020 and 2019 form the basis of the Reformatted Consolidated Financial Information.
- 14. The Reformatted Consolidated Financial Information has been compiled by the management from Audited Consolidated Financial Statements of the Group as at and for the years ended March 31, 2021, March 31, 2020 and March 31, 2019 which were prepared in accordance with the Indian Accounting Standards as prescribed under Section 133 of the Act read with Companies (Indian Accounting Standards) Rules 2015, as amended, and other accounting principles generally accepted in India (referred to as "Ind AS"), which have been approved by the Board of Directors at their meetings held on June 18, 2021, June 25, 2020 and April 25, 2019 respectively.

Our opinion below on the Reformatted Consolidated Financial Information is not modified in respect of the above matters with respect to our reliance on the work done and the reports of the Erstwhile Auditors.

Opinion

- 15. Taking into consideration the requirements of Section 26 of Part I of Chapter III of the Act, the Regulations and the terms of our engagement agreed with you, and based on the reliance placed on the reports of the Erstwhile Auditors, we further report that:
 - (a) Reformatted Consolidated Financial Information of the Group as at and for each of the years ended March 31, 2021, 2020 and 2019 have been examined by us, as set out in Annexure I to Annexure IV to this report. These Reformatted Consolidated Financial Information have been prepared after regroupings, as considered appropriate and which is more fully described in significant accounting policies and notes (Refer Annexure V).
 - (b) based on our examination as above:
 - (i) the Reformatted Consolidated Financial Information have to be read in conjunction with the notes given in Annexure V; and
 - (ii) the figures of earlier periods have been regrouped (but not restated retrospectively for changes in accounting policies and audit qualifications), wherever necessary, to conform to the classification adopted for the Reformatted Consolidated Financial Information as at and for the year ended March 31, 2021.

Other Financial Information

- 16. At the Company's request, we have also examined the following other financial information proposed to be included in the Draft Prospectus and/or Prospectus prepared by the Management and approved by the Bond Issue Committee of the Board of Directors of the Company and annexed to this report relating to the Group, as at and for each of the years ended March 31, 2021, 2020 and 2019:
- Statement of Dividend, enclosed as Annexure VI

Other Matters

- 17. We have not audited any financial statements of the Group as of or for the years ended March 31, 2021, 2020 or 2019 and for any period subsequent to March 31, 2021. Accordingly, we express no opinion on the financial position, profit and loss or cash flow of the Company as of and for the year March 31, 2021, 2020, 2019 or for any date or for any period subsequent to March 31, 2021.
- 18. In the preparation and presentation of Reformatted Consolidated Financial Information based on Audited Consolidated Financial Statements, no adjustments have been made for any events occurring subsequent to dates of the audit reports specified in paragraph 2 above.
- 19. We have no responsibility to update our report for events and circumstances occurring after the date of the report.
- 20. This report should not in any way be construed as a reissuance or re-dating of any of the previous audit reports issued by the Erstwhile auditors, nor should this be construed as a new opinion on any of the financial statements referred to herein.

Restrictions on use

21. This report is addressed to and is provided to enable the Company for inclusion in the Draft Prospectus and/or Prospectus, to be filed by the Company in connection with the Issue with the Stock Exchanges, ROC and with the SEBI. The Reformatted Consolidated Financial Information may, therefore, not be suitable for another purpose or distributed to any other person, without our prior written consent.

For Hem Sandeep & Co. Chartered Accountants Firm Registration No.: 009907N

Ajay Sardana Partner

Membership No.: 089011 Place: New Delhi Date: March 25, 2022

UDIN: 22089011AFXWQY1507

Dhani Loans and Services Limited

Danai Loans and Services Limited
(Formerly known as Indiabulls Consumer Finance Limited)
Annexure - I
Reformatted Consolidated Statement of Assets and Liabilities
(All amounts are in Indian Rupees in million unless stated otherwise)

(All amounts are in mutan Rupees in minion unless stated outerwise)	Note	As at 31 March 2021	As at 31 March 2020	As at 31 March 2019
ASSETS		31 Watch 2021	31 Water 2020	31 Maich 2019
Financial assets				
(a) Cash and cash equivalents	6	10,140.84	19,909.14	9,496.89
(b) Other bank balances	7	3,513.00	3,872.46	1,504.62
(c) Receivables		-,-	-,-	,
Trade receivables	8	982.47	1,311.51	2,003.37
Other receivables	9	628.93	586.52	996.54
(d) Loans	10	40,898.22	47,985.65	105,228.80
(e) Investments	11	13,810.47	5,875.40	5,854.69
(f) Other financial assets	12	3,714.32	8,585.52	9,470.74
Total financial assets	_	73,688.25	88,126.20	134,555.65
Non-financial assets				
(a) Current tax assets (net)	13	1,573.83	1,339.80	401.83
(b) Deferred tax assets (net)	14	1,300.16	795.06	635.81
(c) Investment accounted for using the equity method	15	_	-	356.76
(d) Property, plant and equipment	16A	619.98	674.63	371.62
(e) Right-of-use assets	16B	1,215.45	2,282.03	_
(f) Intangible assets under development	16C	38.05	54.26	24.61
(g) Goodwill	16D	648.30	358.67	-
(h) Other intangible assets	16E	769.22	957.82	536.41
(i) Other non-financial assets	17	3,254.33	2,693.30	1,124.71
Total non-financial assets		9,419.32	9,155.57	3,451.75
TOTAL ASSETS	_	83,107.57	97,281.77	138,007.40
LIABILITIES AND EQUITY LIABILITIES				
Financial liabilities				
(a) Derivative financial instruments	18	-	-	20.94
(b) Payables	40			
Trade payables	19		2.24	
(i) total outstanding dues of micro enterprises and small enterprises		-	0.24	-
(ii) total outstanding dues of creditors other than micro enterprises and small enterprises		526.45	720.54	585.42
Other payables	20			
(i) total outstanding dues of micro enterprises and small enterprises		-	-	-
(ii) total outstanding dues of creditors other than micro enterprises and small enterprises		902.37	339.83	219.19
(c) Debt securities	21	7,706.03	8,042.78	17,389.62
(d) Borrowings (other than debt securities)	22	27,405.83	40,504.71	70,232.55
(e) Lease liabilities	23	1,339.87	2,410.77	-
(f) Other financial liabilities	24	3,879.67	1,784.30	4,295.98
Total financial liabilities	_	41,760.22	53,803.17	92,743.70
Non-financial Liabilities				
(a) Current tax liabilities (net)	25	3.80	-	-
(b) Provisions	26	229.36	268.46	359.94
(c) Other non-financial liabilities	27	183.60	616.39	426.97
Total non-financial liabilities	_	416.76	884.85	786.91
EQUITY				
(a) Equity share capital	28	611.88	611.88	611.88
(b) Instruments entirely equity in nature	29	-	-	-
(c) Other equity	30	39,667.51	40,817.59	43,864.41
Equity attributable to the owners of the Holding Company	_	40,279.39	41,429.47	44,476.29
(d) Non controlling interest		651.20	1,164.28	0.50
Total equity	_	40,930.59	42,593.75	44,476.79
TOTAL LIABILITIES AND EQUITY	-	83,107.57	97,281.77	138,007.40
	=	03,107.07	J. j=01.77	250,007.20

 $The accompanying \ notes \ form \ an \ integral \ part \ of \ these \ Reformatted \ Consolidated \ Financial \ Information.$

This is the Reformatted Consolidated Statement of Assets and Liabilities referred to in our report of even date.

For Hem Sandeep & Co. Chartered Accountants Firm's registration no.: 009907N

For and on behalf of the Board of Directors

Ajay Sardana Partner Membership No.: 089011	Pinank Jayant Shah Whole Time Director & Chief Executive Officer DIN: 07859798	Ajit Kumar Mittal Director DIN: 02698115	Rajeev Lochan Agrawal Chief Financial Officer	Manish Rustagi Company Secretary
Place: New Delhi	Place: Mumbai	Place: Mumbai	Place: Gurugram	Place: Gurugram
Date: 25 March 2022	Date: 25 March 2022	Date: 25 March 2022	Date: 25 March 2022	Date: 25 March 2022

Dani Loans and Services Limited
(Formerly known as Indiabulls Consumer Finance Limited)
Annexure - II
Reformatted Consolidated Statement of Profit and Loss
(All amounts are in Indian Rupees in million unless stated otherwise)

	,	Note	For the year ended 31 March 2021	For the year ended 31 March 2020	For the year ended 31 March 2019
I.	Revenue from operations				
	Interest income	31	8,450.44	18,219.75	14,952.19
	Dividend income	32	-	493.49	253.48
	Fees and commission income	33	1,730.00	1,897.56	2,094.60
	Net gain on fair value changes	34	306.45	12.56	53.79
	Net gain on derecognition of financial assets	35	1,004.55	6,166.90	325.76
	Total revenue from operations		11,491.44	26,790.26	17,679.82
II.	Other income	36	275.50	46.55	72.47
III.	Total income (I + II)		11,766.94	26,836.81	17,752.29
	_				
IV.	Expenses				
	Finance costs	37	4,585.00	8,577.26	6,280.17
	Fees and commission expense	38	519.25	283.08	24.91
	Impairment on financial assets	39	1,841.20	8,964.98	1,035.06
	Employee benefits expenses	40 41	3,334.05	4,350.97	2,723.60
	Depreciation, amortisation and impairment	41	734.19	996.73	228.58
	Other expenses	42	2,002.20 13,015.89	4,245.43 27,418.45	2,212.87
	Total expenses		13,015.89	27,418.45	12,505.19
V.	(Loss)/profit before share of (loss)/ profit of an associate and tax (III - IV) Share of loss in an associate		(1,248.95)	(581.64)	5,247.10 (0.28)
	Loss before tax (V + VI)		(1,248.95)	(581.64)	5,246.82
			(1,240.55)	(301.04)	3,240.02
VIII.	Tax expense Current tax	43	420.72	118.13	1,555.84
					·
	Deferred tax credit Total tax expenses		(511.41) (90.69)	(325.50)	(154.18) 1,401.66
	Total tax expenses		(90.69)	(207.37)	1,401.00
IX.	Loss/(profit) for the year (VII - VIII)		(1,158.26)	(374.27)	3,845.16
X.	Other comprehensive income (i) Items that will not be reclassified to profit or loss				
	(a) Remeasurement gain/(loss) on defined benefit plans		60.78	(6.53)	(9.63)
	(ii) Income-tax relating to items that will not be reclassified to profit and loss		(15.30)	1.64	3.06
	(iii) Items that will be reclassified to profit or loss				
	(a) Changes in fair valuation of financial assets		(35.70)	105.90	-
	(iv) Income-tax relating to items that will be reclassified to profit or loss		8.99	(26.65)	
	Total other comprehensive income (net of taxes)		18.77	74.36	(6.57)
XI.	Total comprehensive income for the year (VII + VIII)		(1,139.49)	(299.91)	3,838.59
	Net profit after tax attributable to -				
	Owners of the Holding Company		(1,115.91)	(414.77)	3,845.16
	Non controlling interests		(42.35)	40.50	-
			(1,158.26)	(374.27)	3,845.16
	Other comprehensive income attributable to -				
	Owners of the Holding Company		18.77	73.06	(6.57)
	Non controlling interests			1.30	<u> </u>
			18.77	74.36	(6.57)
	Total comprehensive income attributable to -				
	Owners of the Holding Company		(1,097.14)	(341.71)	3,838.59
	Non controlling interests		(42.35)	41.80	
			(1,139.49)	(299.91)	3,838.59
XII.	Earnings per equity share:	44			
	Basic (₹)		(18.24)	(6.78)	76.37
	Diluted (₹)		(18.24)	(6.78)	68.85
	Face value per equity share (₹)		10.00	10.00	10.00
	*				

The accompanying notes form an integral part of these Reformatted Consolidated Financial Information.

This is the Reformatted Consolidated Statement of Profit and Loss referred to in our report of even date.

For Hem Sandeep & Co. Chartered Accountants

For and on behalf of the Board of Directors

Firm's registration no.: 009907N

Ajay Sardana Partner Membership No.: 089011	Pinank Jayant Shah Whole Time Director & Chief Executive Officer DIN: 07859798	Ajit Kumar Mittal Director DIN: 02698115	Rajeev Lochan Agrawal Chief Financial Officer	Manish Rustagi Company Secretary
Place: New Delhi	Place: Mumbai	Place: Mumbai	Place: Gurugram	Place: Gurugram
Date: 25 March 2022	Date: 25 March 2022	Date: 25 March 2022	Date: 25 March 2022	Date: 25 March 2022

Reformatted Consolidated Statement of Cash Flows
(All amounts are in Indian Rupees in million unless stated otherwise)

Particulars		For the year ended 31 March 2021	For the year ended 31 March 2020	For the year ended 31 March 2019	
Cash flow from operating activities :					
Profit/ (Loss) before tax		(1,248.95)	(581.64)	5,246.82	
Adjustments for:					
Depreciation, amortisation and impairment		734.19	996.73	228.58	
Excess provisions written back		(91.18)	(19.58)	(52.49)	
Net gain on fair value changes		(306.44)	(12.56)	(53.79)	
Loss/(profit) on sale of property, plant and equipment (net)		74.24	(0.04)	0.02	
Gain on derecognition of financial assets		-	-	(27.80)	
Loss/(gain) on sale of loan portfolio through assignment		-	-	(298.07)	
Provision for employee benefits		63.85	122.67	40.14	
Interest on lease liabilities		168.71	258.11	-	
Impairment on financial assets		1,841.20	8,964.98	1,035.06	
Gain on modification/derecognition of right of assets		(113.73)	-	/	
Effective interest rate adjustment for financial instruments		125.54	265.91	(210.29)	
Share based payments expense / (reversal) to employees		(62.07)	150.46	345.65	
Operating profit before working capital changes		1,185.36	10,145.04	6,253.83	
Adjustments for:					
(Increase)/decrease in trade receivables		299.04	(105.66)	33.36	
(Increase)/decrease in other receivables		(42.41)	410.02	207.87	
(Increase)/decrease in loans		5,389.81	49,379.83	(66,017.62)	
(Increase)/decrease in other financial assets		4,610.67	(819.20)	(7,449.04)	
(Increase)/decrease in other non-financial assets		(667.66)	(386.34)	(460.72)	
Increase/(decrease) in derivative financial instruments		-	(46.52)	(112.45)	
Increase/(decrease) in trade payables		(194.33)	122.29	303.98	
Increase/(decrease) in other payables		653.72	139.71	211.47	
Increase/(decrease) in other financial liabilities		2,035.89	(2,569.66)	(2,500.01)	
Increase/(decrease) in provisions		(42.17)	(224.87)	102.66	
Increase/(decrease) in other non-financial liabilities		(432.79)	240.56	71.63	
Cash generated from/ (used in) operating activities		12,795.13	56,285.20	(69,355.04)	
Income taxes paid (net of refunds)		(650.95)	(1,043.04)	(1,695.37)	
Net cash generated from/ (used in) operating activities	Α	12,144.18	55,242.16	(71,050.41)	
Cash flows from investing activities:					
Purchase of property, plant and equipment, intangible assets un	der development	(143.44)	(1,880.48)	(756.99)	
and intangible assets (including capital advances)	1	,	,	,	
Proceeds from disposal of property, plant and equipment		10.34	5.01	0.01	
Payment made for acquisition of subsidiary		(289.63)	(955.90)	(356.76)	
Proceeds from sale of investment (net)		(7,628.63)	17.43	1,618.54	
Net cash generated from/ (used in) investing activities	В	(8,051.36)	(2,813.94)	504.80	
			, ,		
Cash flows from financing activities:				00 OF4 00	
Proceeds from issue of equity shares (including premium) (net of share issue expense)	of	-	-	22,971.98	
Share issue expenses paid		-	(26.96)	_	
Proceeds from debt securities		5,250.00	4,182.03	78,653.97	
Repayment of debt securities		(5,714.50)	(13,750.00)	(64,641.92)	
Proceeds from borrowings (other than debt securities)		18,056.05	29,758.31	102,883.28	
Repayment of borrowings (other than debt securities)		(31,075.61)	(51,446.18)	(68,691.06)	
Payments of lease liabilities		(368.82)	(564.01)	(00)031.00)	
Dividends paid (including dividend distribution tax)		(505.52)	(2,083.87)	(557 93)	
Net cash generated from/ (used in) financing activities	C	(13,852.88)	(33,930.68)	(557.93) 70,618.32	
Net increase/(decrease) in cash and cash equivalents (A+B+C)	D	(9,760.06)	18,574.01	72.71	
Cash and cash equivalent of subsidiary acquired	E	(5,700.00)	76.47		
Cash and cash equivalents at the beginning of the year	F	19,900.90	1,326.89	1,254.18	
Cash and cash equivalents at the end of the year (D+E+F)		10,140.84	19,900.90	1,326.89	
. , , ,		·	•	•	

Reformatted Consolidated Statement of Cash Flows

(All amounts are in Indian Rupees in million unless stated otherwise)

Notes:

1. The above Reformatted Consolidated Statement of Cash Flows has been prepared under the "Indirect Method" as set out in Indian Accounting Standard (Ind AS) -7 'Statement of Cash Flows' as specified under section 133 of the Companies Act, 2013 ('Act') read with the Companies (Indian Accounting Standards) Rules, 2015, as amended.

2. Cash and cash equivalents as at the end of the year include:

	As at	As at	As at
	31 March 2021	31 March 2020	31 March 2019
Cash and cash equivalents (as per note 6) *	10,140.84	19,909.14	9,496.89
Less: Bank overdraft (as per note - 22)	-	(8.24)	(8,170.00)
	10,140.84	19,900.90	1,326.89

^{*}Refer note 7(i) for restriction of cash and cash equivalents

3 For disclosures relating to changes in liabilities arising from financing activities, refer note-48.

The accompanying notes form an integral part of these Reformatted Consolidated Financial Information.

This is the Reformatted Consolidated Statement of Cash Flows referred to in our report of even date.

For Hem Sandeep & Co. For and on behalf of the Board of Directors Chartered Accountants

Firm's registration no. : 009907N

Ajay Sardana	Pinank Jayant Shah	Ajit Kumar Mittal	Rajeev Lochan Agrawal	Manish Rustagi
Partner	Whole Time Director &	Director	Chief Financial Officer	Company Secretary
Membership No.: 089011	Chief Executive Officer DIN: 07859798	DIN: 02698115		
Place: New Delhi	Place: Mumbai	Place: Mumbai	Place: Gurugram	Place: Gurugram
Date: 25 March 2022	Date: 25 March 2022	Date: 25 March 2022	Date: 25 March 2022	Date: 25 March 2022

Reformatted Consolidated Statement of Changes in Equity

(All amounts are in Indian Rupees in million unless stated otherwise)

A. Equity share capital (refer note - 28)

	Balance as at 1 April 2018 Changes during the year		Balance as at 1 April 2019	Changes during the year	Balance as at 31 March 2020	Changes during the year	Balance as at 31 March 2021	
Equity share capital	245.52	366.36	611.88	-	611.88	-	611.88	

B. Other equity (refer note - 30)

	Securities premium	Capital redemption reserve	Reserve Fund (U/s 45-IC	Share options outstanding	Retained earnings	Change in fair value of loan assets through	Other Component of Equity	Deemed equity contribution	Debenture redemption reserve	Capital reserve	General reserve	Total attributable to equity	Total non- controlling interest	Total
Particulars			of RBI Act, 1934)	account		other comprehensive income		by Holding Company				shareholders of the Holding Company		
Balance as at 1 April 2018	14,392.32	10.00	418.68	248.76	2,303.07	-	-	85.12	-	1	81.58	17,539.53	-	17,539.53
Profit for the year	-	-	-	-	3,845.16	-	-	-	-	-	-	3,845.16	-	3,845.16
Other comprehensive income (net of tax)	-	-	-	-	(6.57)	-	-	-	-	-	-	(6.57)	-	(6.57)
Transfer from retained earnings	-	-	799.81	-	(841.46)	-	-	-	41.65	-	-	-	-	-
Issue of equity shares	25,356.12	-	-	-	-	-	-	-	-	-	-	25,356.12	- 1	25,356.12
Adjustment of compulsory convertible	(2,695.00)	-	-	-	-	-	-	-	-	-	-	(2,695.00)	- 1	(2,695.00)
preference shares (refer note 29)														
Share based payment to employees	-	-	-	345.65	-	-	-	-	-	-	-	345.65	- 1	345.65
Transfer to retained earnings	-	-	-	(1.28)	1.28	-	-	-	-	-	-	-	- 1	-
Equity component for financial guarantee	-	-	-	-	-	-	-	37.45	-	-	-	37.45	-	37.45
Effect of change in foreign exchange rate	-	-	-	-	-	-	-		-	-	-	-	- 1	-
Amortised/utilised during the year	-	-	-	-	-	-	-		-	-	-	-	-	-
Dividends (including dividend distribution	-	-	-	-	(557.93)	-	-	-	-	-	-	(557.93)	-	(557.93)
tax) during the year (Rs. 18.85 per share)														
Non-controlling interests on acquisition of	-	-	-	-	-	-	-	-	-	-	-	-	0.50	0.50
subsidiaries														
Balance as at 31 March 2019	37,053.44	10.00	1,218.49	593.14	4,743.54	-	-	122.57	41.65	•	81.58	43,864.41	0.50	43,864.91
Loss for the year	-	-	-	-	(481.93)	-	-	-	-	-	-	(481.93)	106.36	(375.57)
Other comprehensive income (net of tax)	-	-	-	-	(4.89)	79.25	-	-	-	-	-	74.36	1.30	75.66
Transfer from retained earnings	-	-	108.51	-	(108.51)	-	-	-	-	-	-	-	-	-
Transfer from debenture redemption reserve	-	-	-	-	41.65	-	-	-	(41.65)	-	-	-	-	-
during the year														
Share based payment expense	-	-	-	150.46	-	-	-	-	-	-	-	150.46	- 1	150.46
Non-controlling interests on acquisition of	-	-	-	-	-	-	-	-	-	-	-	-	1,056.12	1,056.12
subsidiaries														
Share issue expenses	(26.96)	-	-	-	-	-	-	-	-	-	-	(26.96)	- 1	(26.96)
Transfer to other component of equity	-	-	-	(64.36)	-	-	64.36	-	-	-	-	-	-	-
Equity component for financial guarantee	-	-	-	-	-	-	-	14.17	-	-	-	14.17	-	14.17
Transfer to retained earnings	-	-	-	(19.22)	19.22	-	-	-	-	-	-	-	- 1	-
Dividends (including dividend distribution	-	-	-	- [(2,083.87)	-	-	-	-	-	-	(2,083.87)	-	(2,083.87)
tax) during the year (Rs. 28.25 per share)					,							,		
Acquisition adjustment of subsidiaries	-	-	-	(0.55)	(53.43)	-	-	-	-	(627.68)	(11.39)	(693.05)	-	(693.05)
Balance as at 31 March 2020	37,026.48	10.00	1,327.00	659.47	2,071.78	79.25	64.36	136.74	-	(627.68)	70.19	40,817.59	1,164.28	41,981.87

Reformatted Consolidated Statement of Changes in Equity

(All amounts are in Indian Rupees in million unless stated otherwise)

B. Other equity (refer note - 30) (continued)

	Securities premium	Capital redemption	Reserve Fund	Share options	Retained earnings	Change in fair value of loan	l		Debenture redemption	Capital reserve	General reserve	Total attributable	Total non- controlling	Total
Particulars	premium	reserve	(U/s 45-IC	outstanding	currings	assets through		contribution	reserve	1000110	1000110	to equity	interest	
			of RBI Act, 1934)	account		other comprehensive		by Holding Company				shareholders of the Holding		
						income						Company		.
Balance as at 1 April 2020	37,026.48	10.00	1,327.00	659.47	2,071.78	79.25	64.36	136.74	-	(627.68)	70.19	40,817.59	1,164.28	41,981.87
Loss for the year	-	-	-	-	(1,115.91)	-	-	-	-	-	-	(1,115.91)	(42.35)	(1,158.26)
Other comprehensive income (net of tax)	-	-	-	-	45.48	(26.71)	-	-	-	-	-	18.77	-	18.77
Share based payment expense	-	-	-	(62.07)	-	-	-	-	-	-	-	(62.07)	-	(62.07)
Equity component for financial guarantee	-	-	-	-	-	-	-	9.38	-	-	-	9.38	-	9.38
Transfer to retained earnings	-	-	-	(304.40)	304.40	-	-	-	-	-	-	-	-	
Acquisition adjustment of subsidiaries	-	-	-	-	(0.25)	-	-	-	-	-	-	(0.25)	(470.73)	(470.98)
Balance as at 31 March 2021	37,026.48	10.00	1,327.00	293.00	1,305.50	52.54	64.36	146.12	-	(627.68)	70.19	39,667.51	651.20	40,318.71

The accompanying notes form an integral part of these Reformatted Consolidated Financial Information.

This is Reformatted Consolidated Statement of Changes in Equity referred to in our report of even date.

For Hem Sandeep & Co.

For and on behalf of the Board of Directors Chartered Accountants

Firm's registration no.: 009907N

Ajay Sardana	Pinank Jayant Shah	Ajit Kumar Mittal	Rajeev Lochan Agrawal	Manish Rustagi
Partner	Whole Time Director &	Director	Chief Financial Officer	Company Secretary
Membership No.: 089011	Chief Executive Officer	DIN: 02698115		

DIN: 07859798

Place: Mumbai Place: Mumbai Place: Gurugram Place: Gurugram Place: New Delhi Date: 25 March 2022
Summary of significant accounting policies and other explanatory information to Reformatted Consolidated Financial Information (All amounts are in Indian Rupees in million unless stated otherwise)

Note - 1 Group overview

Dhani Loans and Ssrvices Limited (formerly, Indiabulls Consumer Finance Limited) ('DLSL', 'the Holding Company', 'the Company') along with its subsidiaries and associate, collectively referred to as 'the Group' in following notes. The Group's primary businesses are "Financing and Related activities" and "Broking and Related activities". Financing and Related activities include business of financing and investing related activities. Broking and related activities include business of cross selling of real estate and providing other ancillary services relating to broking activities. The Holding Company is a non-deposit accepting Non-Banking Financial Company ('NBFC-ND') and is registered as a Non-Banking Financial Company with the Reserve Bank of India ("RBI") under section 45-IA of the Reserve bank of India Act, 1934. The Holding is domiciled in India and its registered office is situated at M-62 and 63, First Floor, Connaught Place, New Delhi – 110001.

Note - 2 General information and statement of compliance with Ind AS

These Reformatted Consolidated Financial Information have been prepared in accordance with the Indian Accounting Standards (hereinafter referred to as the 'Ind AS') as notified by Ministry of Corporate Affairs ('MCA') under section 133 of the Companies Act, 2013 ('Act') read with the Companies (Indian Accounting Standards) Rules, 2015, as amended and other relevant provisions of the Act. The Group has uniformly applied the accounting policies during the periods presented in this Reformatted Consolidated Financial Information.

These Reformatted Consolidated Financial Information as at and for the year ended 31 March 2021, 31 March 2020 and 31 March 2019 were authorized and approved for issue by the Board of Directors on 25 March 2022.

Note - 3 Basis of preparation

The Reformatted Consolidated Financial Information of the Company comprise of the Reformatted Consolidated Statement of Assets and Liabilities as at 31 March 2021, 31 March 2020 and 31 March 2019, the related Reformatted Consolidated Statement of Profit and Loss (including other comprehensive income), the Reformatted Consolidated Statement of Cash Flows, the Reformatted Consolidated Statement of Changes in Equity for the years ended 31 March 2021, 31 March 2020 and 31 March 2019, and the summary of significant accounting policies and other explanatory information (collectively, the Reformatted Consolidated Financial Information') and have been extracted by the Management from the Consolidated Audited Financial Statements of the Group for the year ended 31 March 2021, 31 March 2020 and 31 March 2019 ("Audited Consolidated Financial Statements").

The Reformatted Consolidated Financial Information have been prepared by the management in connection with the proposed issue of non convertible debentures of the Company to be listed on BSE Limited and National Stock Exchange of India (collectively the "Stock Exchanges" in accordance with the requirements of section 26 of the act, the Securities and Exchange Board of India (Issue and Listing of Non-Convertible Securities) Regulations, 2021 (the "SEBI Regulations"), issued by SEBI, in pursuance of the Securities and Exchange Board of India Act, 1992 (the "SEBI Act"), as amended from time to time and related clarifications issued by the Stock Exchanges.

The Reformatted Consolidated Financial Information have been prepared on going concern basis in accordance with accounting principles generally accepted in India. Further, the Reformatted Consolidated Financial Information have been prepared on historical cost basis except for certain financial assets and financial liabilities and share based payments which are measured at fair values as explained in relevant accounting policies.

Note - 4 Basis of consolidation

Subsidiaries

The Reformatted Consolidated Financial Information comprise financial statements of the Holding Company and its subsidiaries. Subsidiaries are all entities (including structured entities) over which the Group has control. The Group controls an entity when the Group is exposed to, or has rights to, variable returns from its involvement with the entity and has the ability to affect those returns through its power to direct the relevant activities of the entity. The Group can have power over the investee even if it owns less than majority voting rights i.e. rights arising from other contractual arrangements. Subsidiaries are fully consolidated from the date on which control is transferred to the Group. They are deconsolidated from the date that control ceases. Statement of profit and loss [including other comprehensive income ('OCI')] of subsidiaries acquired or disposed of during the period are recognized from the effective date of acquisition, or up to the effective date of disposal, as applicable.

The Group combines the financial statements of the Holding Company and its subsidiaries line by line adding together like items of assets, liabilities, equity, income and expenses. Intercompany transactions, balances and unrealised gains on transactions between group companies are eliminated. Accounting policies of subsidiaries have been changed where necessary to ensure consistency with the policies adopted by the Group.

Non-controlling interests, presented as part of equity, represent the portion of a subsidiary's statement of profit and loss and net assets that is not held by the Group. Statement of profit and loss balance [including other comprehensive income ('OCI')] is attributed to the equity holders of the Holding Company and to the non-controlling interest basis the respective ownership interests and such balance is attributed even if this results in controlling interests having a deficit balance.

The Group treats transactions with non-controlling interests that do not result in a loss of control as transactions with equity owners of the group. Such a change in ownership interest results in an adjustment between the carrying amounts of the controlling and non-controlling interests to reflect their relative interests in the subsidiary. Any difference between the amount of the adjustment to non-controlling interests and any consideration paid or received is recognized within equity.

Associate

An associate is an entity over which the Group has significant influence. Significant influence is the power to participate in the financial and operating policy decisions of the investee but is not control or joint control those policies. Investments in associates are accounted for using the equity method of accounting, after initially being recognised at cost.

Interest in associates are accounted for using the equity method, after initially being recognized at cost. The carrying amount of the investment is adjusted thereafter for the post acquisition change in the share of net assets of the investee, adjusted where necessary to ensure consistency with the accounting principles and policies of the Group. The consolidated statement of profit and loss (including the other comprehensive income) includes the Group's share of the results of the operations of the investee. Dividends received or receivable from associates are recognized as a reduction in the carrying amount of the investment. Unrealised gains on transactions between the Group and its associates are eliminated to the extent of the Group's interests in associates.

Summary of significant accounting policies and other explanatory information to Reformatted Consolidated Financial Information

(All amounts are in Indian Rupees in million unless stated otherwise)

Note - 4 Basis of consolidation (continued)

The Group applies the acquisition method in accounting for business combinations. The consideration transferred by the Group to obtain control of a subsidiary is calculated as the sum of the acquisition-date fair values of assets transferred, liabilities incurred and the equity interests issued by the Group. Acquisition costs are expensed as incurred.

Business combination

Identifiable assets acquired and liabilities and contingent liabilities assumed in a business combination are measured initially at their acquisition-date fair values. Goodwill is measured as excess of the aggregate of the fair value of the consideration transferred, the amount recognized for non-controlling interests and fair value of any previous interest held, over the fair value of the net of identifiable assets acquired and liabilities assumed. If the fair value of the net of identifiable assets acquired and liabilities assumed is in excess of the aggregate mentioned above, the resulting gain on bargain purchase is recognized in OCI and accumulated in equity as capital reserve. However, if there is no clear evidence of bargain purchase, the entity recognizes the gain directly in equity as capital reserve, without routing the same through other comprehensive income.

Business combinations involving entities or businesses under common control have been accounted for using the pooling of interest method. The assets and liabilities of the combining entities are reflected at their carrying amounts. No adjustments have been made to reflect fair values, or to recognize any new assets or liabilities.

Note - 5 Summary of significant accounting policies

Significant management judgement in applying accounting policies and estimation uncertainty

The preparation of the Group's financial statements requires management to make judgements, estimates and assumptions that affect the reported amounts of revenues, expenses, assets and liabilities, and the related disclosures. Actual results may differ from these estimates.

Significant management judgements

Recognition of deferred tax assets - The extent to which deferred tax assets can be recognized is based on an assessment of the probability of the future taxable income against which the deferred tax assets can be utilized.

Business model assessment - The Group determines the business model at a level that reflects how groups of financial assets are managed together to achieve a particular business objective. This assessment includes judgement reflecting all relevant evidence including how the performance of the assets is evaluated and their performance measured, the risks that affect the performance of the assets and how these are managed and how the managers of the assets are compensated. The Group monitors financial assets measured at amortised cost that are derecognised prior to their maturity to understand the reason for their disposal and whether the reasons are consistent with the objective of the business for which the asset was held. Monitoring is part of the Group's continuous assessment of whether the business model for which the remaining financial assets are held continues to be appropriate and if it is not appropriate whether there has been a change in business model and so a prospective change to the classification of those assets.

Evaluation of indicators for impairment of assets – The evaluation of applicability of indicators of impairment of assets requires assessment of several external and internal factors which could result in deterioration of recoverable amount of the assets.

Impairment of financial assets - The evaluation of applicability of indicators of impairment of assets requires assessment of several external and internal factors which could result in deterioration of recoverable amount of the assets.

Expected credit loss ('ECL') - The measurement of expected credit loss allowance for financial assets measured at amortised cost requires use of complex models and significant assumptions about future economic conditions and credit behaviour (e.g. likelihood of customers defaulting and resulting losses). The Group makes significant judgements with regard to the following while assessing expected credit loss:

- · Determining criteria for significant increase in credit risk;
- · Establishing the number and relative weightings of forward-looking scenarios for each type of product/market and the associated ECL; and
- \cdot Establishing groups of similar financial assets for the purposes of measuring ECL.

Provisions - At each balance sheet date basis the management judgment, changes in facts and legal aspects, the Group assesses the requirement of provisions against the outstanding contingent liabilities. However, the actual future outcome may be different from this judgement.

Significant estimates

Useful lives of depreciable/amortisable assets - Management reviews its estimate of the useful lives of depreciable/amortisable assets at each reporting date, based on the expected utility of the assets. Uncertainties in these estimates relate to technical and economic obsolescence that may change the utility of assets.

Defined benefit obligation (DBO) - Management's estimate of the DBO is based on a number of underlying assumptions such as standard rates of inflation, mortality, discount rate and anticipation of future salary increases. Variation in these assumptions may significantly impact the DBO amount and the annual defined benefit expenses.

Fair value measurements - Management applies valuation techniques to determine the fair value of financial instruments (where active market quotes are not available). This involves developing estimates and assumptions consistent with how market participants would price the instrument.

Summary of significant accounting policies and other explanatory information to Reformatted Consolidated Financial Information

(All amounts are in Indian Rupees in million unless stated otherwise)

Note - 5

II Summary of significant accounting policies

The Reformatted Consolidated Ind AS Financial Information have been prepared using the significant accounting policies and measurement bases summarised below. These were used throughout all periods presented in the Reformatted Consolidated Ind AS Financial Information, except where the Group has applied certain accounting policies and exemptions upon transition to Ind AS.

a. Property, plant and equipment

Recognition and initial measurement

Property, plant and equipment are stated at their cost of acquisition. The cost comprises purchase price, borrowing cost if capitalization criteria are met and directly attributable cost of bringing the asset to its working condition for the intended use. Any trade discount and rebates are deducted in arriving at the purchase price. Subsequent costs are included in the asset's carrying amount or recognised as a separate asset, as appropriate, only when it is probable that future economic benefits associated with the item will flow to the Group. All other repair and maintenance costs are recognised in consolidated statement of profit and loss as incurred.

Subsequent measurement (depreciation and useful lives)

Property, plant and equipment are subsequently measured at cost less accumulated depreciation and impairment losses. Depreciation on property, plant and equipment is provided on a straight-line basis, computed on the basis of useful lives prescribed in Schedule II to the Companies Act, 2013. Leasehold improvements are amortised over the duration of the lease.

Asset class	Useful life
Furniture and fixtures	10 years
Vehicles	8-10 years
Office equipment	5 years
Computer equipment	3 years
Server and Networks	6 years
Leasehold improvements	Over the period of lease

Property, plant and equipment individually costing up to INR 5,000 are fully depreciated in the year of acquisition. Depreciation is calculated on pro rata basis from the date on which the asset is ready for use or till the date the asset is sold or disposed.

The residual values, useful lives and method of depreciation are reviewed at the end of each financial year.

De-recognition

An item of property, plant and equipment and any significant part initially recognised is derecognised upon disposal or when no future economic benefits are expected from its use or disposal. Any gain or loss arising on de-recognition of the asset (calculated as the difference between the net disposal proceeds and the carrying amount of the asset) is recognized in the consolidated statement of profit and loss, when the asset is derecognised.

b. Intangible assets

Recognition and initial measurement

Intangible assets are stated at their cost of acquisition. The cost comprises purchase price, borrowing cost if capitalization criteria are met and directly attributable cost of bringing the asset to its working condition for the intended use.

Subsequent measurement (amortisation method, useful lives and residual value)

Asset class	Useful life
Software	3 - 10 years

Intangible assets are amortised from the date when the assets are available for use. The estimated useful life (amortisation period) of the intangible assets is arrived basis the expected pattern of consumption of economic benefits and is reviewed at the end of each financial year and the amortisation period is revised to reflect the changed pattern, if any.

The Company had developed a software that is used to enhance the company's business in e-wallet segment. Useful life of that software were estimated 4 year basis the expected economic benefit from the software. However, the company has reassessed the expected pattern of consumption of economic benefit basis technical estimate of the software and expect benefits will flow to the Company till 10 years.

c. Intangible assets under development

Intangible assets under development represents expenditure incurred in respect of intangible assets under development and are carried at cost. Cost includes development cost, borrowing costs and other direct expenditure necessary to create, produce and prepare the asset to be capable of operating in the manner intended by management. These are recognised as assets when the Group can demonstrate following recognition requirements:

- · The development costs can be measured reliably
- · The project is technically and commercially feasible
- · The Group intends to and has sufficient resources to complete the project
- \cdot The Group has the ability to use or sell the such intangible asset
- · The asset will generate probable future economic benefits.

Amortisation of the asset begins when development is complete and the asset is available for use.

Summary of significant accounting policies and other explanatory information to Reformatted Consolidated Financial Information

(All amounts are in Indian Rupees in million unless stated otherwise)

II Summary of significant accounting policies (continued)

d. Revenue recognition

Revenue (other than for those items to which Ind AS 109 Financial Instruments are applicable) is measured at fair value of the consideration received or receivable. Ind AS 115, Revenue from contracts with customers, outlines a single comprehensive model of accounting for revenue arising from contracts with customers.

The Group recognises revenue from contracts with customers based on a five step model as set out in Ind AS 115:

Step 1: Identify contract(s) with a customer: A contract is defined as an agreement between two or more parties that creates enforceable rights and obligations and sets out the criteria for every contract that must be met.

Step 2: Identify performance obligations in the contract: A performance obligation is a promise in a contract with a customer to transfer a good or service to the customer.

Step 3: Determine the transaction price: The transaction price is the amount of consideration to which the Group expects to be entitled in exchange for transferring promised goods or services to a customer, excluding amounts collected on behalf of third parties.

Step 4: Allocate the transaction price to the performance obligations in the contract: For a contract that has more than one performance obligation, the Group allocates the transaction price to each performance obligation in an amount that depicts the amount of consideration to which the Group expects to be entitled in exchange for satisfying each performance obligation.

Step 5: Recognise revenue when (or as) the Group satisfies a performance obligation.

The Group recognises revenue from the following sources:

Interest income

Interest income on a financial asset at amortised cost is recognised on a time proportion basis taking into account the amount outstanding and the effective interest rate ('EIR'). The EIR on financial asset after netting off the fees received and cost incurred approximates the effective interest rate of return for the financial asset. The future cash flows are estimated taking into account all the contractual terms of the instrument.

Income from assignment transactions

Gains arising out of direct assignment transactions comprise the difference between the interest on the loan portfolio and the applicable rate at which the direct assignment is entered into with the assignee, also known as the right of excess interest spread (EIS). The future EIS basis the scheduled cash flows on execution of the transaction, discounted at the applicable rate entered into with the assignee is recorded upfront in the statement of profit and loss. EIS evaluated and adjusted for ECL and expected prepayment.

Interest on investments and deposits

Interest income is recorded on accrual basis using the effective interest rate (EIR) method.

Commission income

Income from commissions / brokerage is recognised on accrual basis, generally as set out under the terms of contracts / agreements with respective customer.

Revenue from Digital Wallet Service & Merchant Fee

Revenue from digital services is recognized for providing payment gateway aggregation services and as a platform for merchant transactions executed through the wallets provided to customers through payment gateways, on a periodic basis as and when transactions are settled. Wallet maintenance fees in relation to facilitating wallet transactions and maintenance of related technical platforms is recognized on an accrual basis. Merchant fees from wallet transaction are recognized on the basis of successful pay-out of wallet usage to the respective merchants. The settlements are done daily for such transactions with the merchants. Revenue from banking correspondence services are recognised on accrual basis in accordance with the terms and conditions of the underlying mandates entered into with bank. The Group provides card enabled prepaid payment program management and remittance services. In such contracts, revenue is recognised as and when transactions are done through cards.

(This space has been intentionally left blank)

Summary of significant accounting policies and other explanatory information to Reformatted Consolidated Financial Information

(All amounts are in Indian Rupees in million unless stated otherwise)

II Summary of significant accounting policies (continued)

Dividend income

Dividend income is recognised when the right to receive payment of the dividend is established, it is probable that the economic benefits associated with the dividend will flow to the Group and the amount of the dividend can be measured reliably.

Net gain on fair value changes

The Group designates certain financial assets for subsequent measurement at fair value through profit or loss (FVTPL) or fair value through other comprehensive income (FVOCI). The Group recognises gains on fair value change of financial assets measured at FVTPL and realised gains on derecognition of financial asset measured at FVTPL and FVOCI on net basis.

Miscellaneous income

All other income is recognized on an accrual basis, when there is no uncertainty in the ultimate realization/collection.

e. Borrowing costs

Borrowing costs directly attributable to the acquisition and/or construction of a qualifying asset are capitalized during the period of time that is necessary to complete and prepare the asset for its intended use or sale. A qualifying asset is one that necessarily takes substantial period of time to get ready for its intended use. All other borrowing costs are charged to the consolidated statement of profit and loss as incurred basis the effective interest rate method.

f. Taxation

Tax expense recognized in consolidated statement of profit and loss comprises the sum of deferred tax and current tax except the ones recognized in other comprehensive income or directly in equity.

Current tax is determined as the tax payable in respect of taxable income for the year and is computed in accordance with relevant tax regulations. Current income tax relating to items recognised outside profit or loss is recognised outside profit or loss (either in other comprehensive income or in equity).

Current tax assets and liabilities are offset only if there is a legally enforceable right to set off the recognised amounts, and it is intended to realise the asset and settle the liability on a net basis or simultaneously.

Minimum alternate tax ('MAT') credit entitlement is recognised as an asset only when and to the extent there is convincing evidence that normal income tax will be paid during the specified period. In the year in which MAT credit becomes eligible to be recognised as an asset, the said asset is created by way of a credit to the consolidated statement of profit and loss and shown as MAT credit entitlement. This is reviewed at each balance sheet date and the carrying amount of MAT credit entitlement is written down to the extent it is not reasonably certain that normal income tax will be paid during the specified period.

Deferred tax is recognised in respect of temporary differences between carrying amount of assets and liabilities for financial reporting purposes and corresponding amount used for taxation purposes. Deferred tax assets on unrealised tax loss are recognised to the extent that it is probable that the underlying tax loss will be utilised against future taxable income. This is assessed based on the Group's forecast of future operating results, adjusted for significant non-taxable income and expenses and specific limits on the use of any unused tax loss. Unrecognised deferred tax assets are reassessed at each reporting date and are recognised to the extent that it has become probable that future taxable profits will allow the deferred tax assets to be recognised.

Deferred tax assets and liabilities are measured at the tax rates that are expected to apply in the year when the asset is realised or the liability is settled, based on tax rates (and tax laws) that have been enacted or substantively enacted at the reporting date. The measurement of deferred tax reflects the tax consequences that would follow from the manner in which the Group expects, at the reporting date to recover or settle the carrying amount of its assets and liabilities. Deferred tax assets and liabilities are offset only if there is a legally enforceable right to set off the recognised amounts, and it is intended to realise the asset and settle the liability on a net basis or simultaneously. Deferred tax relating to items recognised outside statement of profit and loss is recognised outside consolidated statement of profit and loss (either in other comprehensive income or in equity).

(This space has been intentionally left blank)

Summary of significant accounting policies and other explanatory information to Reformatted Consolidated Financial Information

(All amounts are in Indian Rupees in million unless stated otherwise)

II Summary of significant accounting policies (continued)

g. Employee benefits

Short-term employee benefits

Short-term employee benefits comprise of employee costs such as salaries, bonus etc. is recognized on the basis of the amount paid or payable for the period during which services are rendered by the employee.

Other long-term employee benefits

The Group also provides the benefit of compensated absences to its employees which are in the nature of long-term employee benefit plan. Liability in respect of compensated absences becoming due and expected to availed after one year from the Balance Sheet date is estimated in the basis of an actuarial valuation performed by an independent actuary using the projected unit credit method as on the reporting date. Actuarial gains and losses arising from past experience and changes in actuarial assumptions are charged to consolidated statement of profit and loss in the year in which such gains or losses are determined.

Post-employment benefit plans are classified into defined benefits plans and defined contribution plans as under:

Defined contribution plans

The Group has a defined contribution plans namely provident fund, pension fund, labour welfare fund and employees state insurance scheme. The contribution made by the Group in respect of these plans are charged to the consolidated statement of profit and loss.

Defined benefit plans

The Group has unfunded gratuity as defined benefit plan where the amount that an employee will receive on retirement is defined by reference to the employee's length of service and final salary. The liability recognised in the balance sheet for defined benefit plans as the present value of the defined benefit obligation (DBO) at the reporting date. Management estimates the DBO annually with the assistance of independent actuaries. Actuarial gains/losses resulting from re-measurements of the liability are included in other comprehensive income.

h. Share based payments

Share based compensation benefits are provided to employees via Dhani Services Limited (formerly, Indiabulls Ventures Limited) ('Ultimate Holding Company') Employee Stock Option Plans (ESOPs). The employee benefits expense is measured using the fair value of the employee stock options and is recognised over vesting period with a corresponding increase in equity. The vesting period is the period over which all the specified vesting conditions are to be satisfied. On the exercise of the employee stock options, the employees of the Holding Company will be allotted Ulitmate Holding Company's equity shares.

i. Cash and cash equivalents

Cash and cash equivalents comprise cash on hand, demand deposits and short-term highly liquid investments that are readily convertible into known amount of cash and which are subject to an insignificant risk of changes in value. For cash flow statement purposes, cash and cash equivalents includes bank overdrafts that are repayable on demand and form an integral part of the Group's cash management.

j. Provisions, contingent assets and contingent liabilities

Provisions are recognized only when there is a present obligation, as a result of past events, and when a reliable estimate of the amount of obligation can be made at the reporting date. These estimates are reviewed at each reporting date and adjusted to reflect the current best estimates. Provisions are discounted to their present values, where the time value of money is material.

Contingent liability is disclosed for:

- $\cdot \ Possible \ obligations \ which \ will \ be \ confirmed \ only \ by \ future \ events \ not \ wholly \ within \ the \ control \ of \ the \ Group \ or$
- \cdot Present obligations arising from past events where it is not probable that an outflow of resources will be required to settle the obligation or a reliable estimate of the amount of the obligation cannot be made.

Contingent assets are neither recognised nor disclosed except when realisation of income is virtually certain, related asset is disclosed.

(This space has been intentionally left blank)

Summary of significant accounting policies and other explanatory information to Reformatted Consolidated Financial Information

(All amounts are in Indian Rupees in million unless stated otherwise)

II Summary of significant accounting policies (continued)

k. Financial instruments

A financial instrument is any contract that gives rise to a financial asset of one entity and a financial liability or equity instrument of another entity.

Initial recognition and measurement

Financial assets and financial liabilities are recognised when the Group becomes a party to the contractual provisions of the financial instrument and are measured initially at fair value adjusted for transaction costs. Subsequent measurement of financial assets and financial liabilities is described below.

Non-derivative financial assets

Subsequent measurement

- i. Financial assets carried at amortised cost a financial asset is measured at the amortised cost if both the following conditions are met:
- a) The asset is held within a business model whose objective is to hold assets for collecting contractual cash flows, and
- b) Contractual terms of the asset give rise on specified dates to cash flows that are solely payments of principal and interest (SPPI) on the principal amount outstanding.

After initial measurement, such financial assets are subsequently measured at amortised cost using the effective interest rate (EIR) method. Amortised cost is calculated by taking into account any discount or premium on acquisition and fees or costs that are an integral part of the EIR. The EIR amortisation is included in interest income in the Statement of Profit and Loss.

ii. Financial assets carried at fair value through other comprehensive income (FVOCI):

A financial asset is measured at FVOCI if both the following conditions are met:

- (a) The asset is held within a business model whose objective is to hold assets for collecting contractual cash flows and selling financial assets, and
- (b) Contractual terms of the asset give rise on specified dates to cash flows that are solely payments of principal and interest (SPPI) on the principal amount outstanding.

FVOCI instruments are subsequently measured at fair value with gains and losses arising due to changes in fair value recognised in OCI. Interest income and impairment gains or losses are recognised in the statement of profit or loss. When the financial asset is derecognised, the cumulative gain or loss previously recognised in OCI is reclassified to the statement of profit or loss.

iii. Investments in equity instruments – Investments in equity instruments which are held for trading are classified as at fair value through profit or loss (FVTPL). For all other equity instruments, the Group makes an irrevocable choice upon initial recognition, on an instrument by instrument basis, to classify the same either as at fair value through other comprehensive income (FVOCI) or fair value through profit or loss (FVTPL). Amounts presented in other comprehensive income are not subsequently transferred to profit or loss. However, the Group transfers the cumulative gain or loss within equity. Dividends on such investments are recognised in profit or loss unless the dividend clearly represents a recovery of part of the cost of the investment.

iv. Investments in mutual funds - Investments in mutual funds are measured at fair value through profit and loss (FVTPL).

The fair value of an asset or a liability is measured using the assumptions that market participants would use when pricing the asset or liability, assuming that market participants act in their economic best interest. A fair value measurement of a nonfinancial asset takes into account a market participant's ability to generate economic benefits by using the asset in its highest and best use or by selling it to another market participant that would use the asset in its highest and best use.

In order to show how fair values have been derived, financial instruments are classified based on a hierarchy of valuation techniques, as summarised below:

Level 1 financial instruments: Those where the inputs used in the valuation are unadjusted quoted prices from active markets for identical assets or liabilities that the Group has access to at the measurement date. The Group considers markets as active only if there are sufficient trading activities with regards to the volume and liquidity of the identical assets or liabilities and when there are binding and exercisable price quotes available on the balance sheet date.

Level 2 financial instruments: Those where the inputs that are used for valuation and are significant, are derived from directly observable market data available over the entire period of the instrument's life.

Level 3 financial instruments: Those that include one or more unobservable input that is significant to the measurement as whole. Based on the Group's business model for managing the investments, the Group has classified its investments and securities for trade at FVTPL. Financial liabilities are carried at amortised cost using the effective interest rate method. For trade and other payables the carrying amount

approximates the fair value due to short maturity of these instruments.

Summary of significant accounting policies and other explanatory information to Reformatted Consolidated Financial Information

(All amounts are in Indian Rupees in million unless stated otherwise)

II Summary of significant accounting policies (continued)

De-recognition of financial assets

Financial assets (or where applicable, a part of financial asset or part of a group of similar financial assets) are derecognised (i.e. removed from the Group's balance sheet) when the contractual rights to receive the cash flows from the financial asset have expired, or when the financial asset and substantially all the risks and rewards are transferred. Further, if the Group has not retained control, it shall also derecognise the financial asset and recognise separately as assets or liabilities any rights and obligations created or retained in the transfer.

Non-derivative financial liabilities

Subsequent measurement

Subsequent to initial recognition, all non-derivative financial liabilities are measured at amortised cost using the effective interest method.

De-recognition of financial liabilities

A financial liability is de-recognised when the obligation under the liability is discharged or cancelled or expires. When an existing financial liability is replaced by another from the same lender on substantially different terms, or the terms of an existing liability are substantially modified, such an exchange or modification is treated as the de-recognition of the original liability and the recognition of a new liability. The difference in the respective carrying amounts is recognised in the consolidated statement of profit and loss.

Convertible debentures

Convertible debentures are separated into liability and equity components basis the terms of the contract. On issuance of the convertible debentures, the fair value of the liability component is determined using a market rate for an equivalent non-convertible instrument. This amount is classified as financial liability measured at amortised cost until it is extinguished on conversion. The remainder of the proceeds is recognised in equity since conversion option meets the fixed for fixed criteria.

Offsetting of financial instruments

Financial assets and financial liabilities are offset and the net amount is reported in the balance sheet if there is a currently enforceable legal right to offset the recognised amounts and there is an intention to settle on a net basis, to realise the assets and settle the liabilities simultaneously.

Derivative contracts

The Group enters into certain derivative contracts to hedge risks which are not designated as hedges. Such contracts are accounted for at fair value through profit and loss using mark to market information.

The Group also enters into certain derivative contracts (futures) to hedge risks which are designated as hedges of the fair value of recognised assets i.e. investment in equity instrument (fair value hedge). For hedge assessment, the hedging relationship must meet conditions with respect to documentation, strategy and economic relationship of the hedged transaction. In case of fair value, the change in fair value of derivative is recognised in the consolidated statement of profit and loss along with change in fair value of underlying asset.

Impairment of financial assets

In accordance with Ind AS 109, the Group applies expected credit loss (ECL) model for measurement and recognition of impairment loss for financial assets. The Group factors historical trends and forward looking information to assess expected credit losses associated with its assets and impairment methodology applied depends on whether there has been a significant increase in credit risk.

Loan assets

The Group follows a 'three-stage' model for impairment based on changes in credit quality since initial recognition as summarised below:

- · Stage 1 (1-30 days) includes loan assets that have not had a significant increase in credit risk since initial recognition or that have low credit risk at the reporting date.
- · Stage 2 (31-60 days) includes loan assets that have had a significant increase in credit risk since initial recognition but that do not have objective evidence of impairment.
- · Stage 3 (more than 90 days) includes loan assets that have objective evidence of impairment at the reporting date.

The Expected Credit Loss (ECL) is measured at 12-month ECL for Stage 1 loan assets and at lifetime ECL for Stage 2 and Stage 3 loan assets. ECL is the product of the Probability of Default, Exposure at Default and Loss Given Default, defined as follows:

Probability of Default (PD) - The PD represents the likelihood of a borrower defaulting on its financial obligation (as per "Definition of default and credit-impaired" above), either over the next 12 months (12 months PD), or over the remaining lifetime (Lifetime PD) of the obligation.

Loss Given Default (LGD) - LGD represents the Group's expectation of the extent of loss on a defaulted exposure. LGD varies by type of counterparty, type and preference of claim and availability of collateral or other credit support.

Summary of significant accounting policies and other explanatory information to Reformatted Consolidated Financial Information

(All amounts are in Indian Rupees in million unless stated otherwise)

II Summary of significant accounting policies (continued)

Exposure at Default (EAD) – EAD is based on the amounts the Group expects to be owed at the time of default. For a revolving commitment, the Group includes the current drawn balance plus any further amount that is expected to be drawn up to the current contractual limit by the time of default, should it occur.

Forward-looking economic information is included in determining the 12-month and lifetime PD, EAD and LGD. The assumptions underlying the expected credit loss are monitored and reviewed on an ongoing basis.

Trade receivables

In respect of trade receivables, the Group applies the simplified approach of Ind AS 109, which requires measurement of loss allowance at an amount equal to lifetime expected credit losses. Lifetime expected credit losses are the expected credit losses that result from all possible default events over the expected life of a financial instrument.

Other financial assets

In respect of its other financial assets, the Group assesses if the credit risk on those financial assets has increased significantly since initial recognition. If the credit risk has not increased significantly since initial recognition, the Group measures the loss allowance at an amount equal to 12-month expected credit losses, else at an amount equal to the lifetime expected credit losses.

When making this assessment, the Group uses the change in the risk of a default occurring over the expected life of the financial asset. To make that assessment, the Group compares the risk of a default occurring on the financial asset as at the balance sheet date with the risk of a default occurring on the financial asset as at the date of initial recognition and considers reasonable and supportable information, that is available without undue cost or effort, that is indicative of significant increases in credit risk since initial recognition. The Group assumes that the credit risk on a financial asset has not increased significantly since initial recognition if the financial asset is determined to have low credit risk at the balance sheet date.

Write-offs

Financial assets are written off either partially or in their entirety to the extent that there is no realistic prospect of recovery. Any subsequent recoveries are credited to impairment on financial instrument in consolidated statement of profit and loss.

m. Impairment of non-financial assets

At each reporting date, the Group assesses whether there is any indication that an asset may be impaired. If any such indication exists, the Group estimates the recoverable amount of the asset. Recoverable amount is higher of an asset's net selling price and its value in use. If such recoverable amount of the asset or the recoverable amount of the cash generating unit to which the asset belongs is less than its carrying amount, the carrying amount is reduced to its recoverable amount. The reduction is treated as an impairment loss and is recognised in the consolidated statement of profit and loss. If at the reporting date there is an indication that if a previously assessed impairment loss no longer exists, the recoverable amount is reassessed and the asset is reflected at the recoverable amount.

n. Earnings per equity share

Basic earnings per equity share is calculated by dividing the net profit or loss for the period attributable to equity shareholders (after deducting attributable taxes) by the weighted average number of equity shares outstanding during the period. The weighted average number of equity shares outstanding during the period is adjusted for events including a bonus issue.

For the purpose of calculating diluted earnings equity per share, the net profit or loss for the period attributable to equity shareholders and the weighted average number of shares outstanding during the period are adjusted for the effects of all dilutive potential equity shares.

o. Segment reporting

The Group identifies segment basis the internal organization and management structure. The operating segments are the segments for which separate financial information is available and for which operating profit/loss amounts are regularly reviewed by the CODM ('chief operating decision maker') in deciding how to allocate resources and in assessing performance.

p. Foreign currency

Functional and presentation currency

Items included in the financial statement of the Group are measured using the currency of the primary economic environment in which the entity operates ('the functional currency'). The Reformatted Consolidated Ind AS Financial Information have been prepared and presented in Indian Rupees (INR), which is the Holding Company's functional and presentation currency.

Transactions and balances

Foreign currency transactions are recorded in the functional currency, by applying to the exchange rate between the functional currency and the foreign currency at the date of the transaction. Foreign currency monetary items outstanding at the balance sheet date are converted to functional currency using the closing rate. Non-monetary items denominated in a foreign currency which are carried at historical cost are reported using the exchange rate at the date of the transaction.

Exchange differences arising on monetary items on settlement, or restatement as at reporting date, at rates different from those at which they were initially recorded, are recognized in the consolidated statement of profit and loss in the year in which they arise.

Annexure - V

Summary of significant accounting policies and other explanatory information to Reformatted Consolidated Financial Information

(All amounts are in Indian Rupees in million unless stated otherwise)

II Summary of significant accounting policies (continued)

q. Classification of leases -

The Group enters into leasing arrangements for various premises. The assessment (including measurement) of the lease is based on several factors, including, but not limited to, transfer of ownership of leased asset at end of lease term, lessee's option to extend/terminate etc. After the commencement date, the Group reassesses the lease term if there is a significant event or change in circumstances that is within its control and affects its ability to exercise or not to exercise the option to extend or to terminate.

Leases

Till previous year, assets acquired on leases where a significant portion of risk and rewards of ownership are retained by the lessor are classified as operating leases. Lease rental are charged to statement of profit and loss on straight-line basis except where scheduled increase in rent compensate the lessor for expected inflationary costs.

For any new contracts entered into on or after 1 April 2019, the Group considers whether a contract is, or contains a lease (the transition approach has been explained and disclosed in Note 46). A lease is defined as 'a contract, or part of a contract, that conveys the right to use an asset (the underlying asset) for a period of time in exchange for consideration'.

Classification of leases

The Group enters into leasing arrangements for various assets. The assessment of the lease is based on several factors, including, but not limited to, transfer of ownership of leased asset at end of lease term, lessee's option to extend/purchase etc.

Recognition and initial measurement

At lease commencement date, the Group recognises a right-of-use asset and a lease liability on the balance sheet. The right-of-use asset is measured at cost, which is made up of the initial measurement of the lease liability, any initial direct costs incurred by the Group, an estimate of any costs to dismantle and remove the asset at the end of the lease (if any), and any lease payments made in advance of the lease commencement date (net of any incentives received).

Subsequent measurement

The Group depreciates the right-of-use assets on a straight-line basis from the lease commencement date to the earlier of the end of the useful life of the right-of-use asset or the end of the lease term. The Group also assesses the right-of-use asset for impairment when such indicators exist.

At lease commencement date, the Group measures the lease liability at the present value of the lease payments unpaid at that date, discounted using the interest rate implicit in the lease if that rate is readily available or the Groups incremental borrowing rate. Lease payments included in the measurement of the lease liability are made up of fixed payments (including in substance fixed payments) and variable payments based on an index or rate. Subsequent to initial measurement, the liability will be reduced for payments made and increased for interest. It is re-measured to reflect any reassessment or modification, or if there are changes in in-substance fixed payments. When the lease liability is re-measured, the corresponding adjustment is reflected in the right-of-use asset.

The Group has elected to account for short-term leases using the practical expedients. Instead of recognising a right-of-use asset and lease liability, the payments in relation to these are recognised as an expense in statement of profit and loss on a straight-line basis over the lease term.

r. Dividend

Provision is made for the amount of any dividend declared on or before the end of the reporting period but not distributed at the end of the reporting period, being appropriately authorised and no longer at the discretion of the Company. The final dividend on shares is recorded as a liability on the date of approval by the shareholders, and interim dividends are recorded as a liability on the date of declaration by the Company's Board of Directors.

s. New accounting pronouncement

On 24 March 2021, the Ministry of Corporate Affairs ("MCA") through a notification, amended Schedule III of the Companies Act, 2013. The amendments revise Division I, II and III of Schedule III and are applicable from 1 April 2021. Key amendments relating to Division II which relate to companies whose financial statements are required to comply with Companies (Indian Accounting Standards) Rules 2015 are:

Balance Sheet

- Lease liabilities should be separately disclosed under the head 'financial liabilities', duly distinguished as current or noncurrent.
- Certain additional disclosures in the statement of changes in equity such as changes in equity share capital due to prior period errors and restated balances at the beginning of the current reporting period.
- Specified format for disclosure of shareholding of promoters.
- Specified format for ageing schedule of trade receivables, trade payables, capital work-in-progress and intangible asset under development.
- If a company has not used funds for the specific purpose for which it was borrowed from banks and financial institutions, then disclosure of details of where it has been used.
- Specific disclosure under 'additional regulatory requirement' such as compliance with approved schemes of arrangements, compliance with number of layers of companies, title deeds of immovable property not held in name of company, loans and advances to promoters, directors, key managerial personnel (KMP) and related parties, details of benami property held etc.

Statement of profit and loss:

- Additional disclosures relating to Corporate Social Responsibility (CSR), undisclosed income and crypto or virtual currency specified under the head 'additional information' in the notes forming part of the standalone financial statements.
- $\hbox{- } The amendments are extensive and the Company will evaluate the same to give effect to them as required by law.\\$

(Formerly known as Indiabulls Consumer Finance Limited)
Annexure - V

Summary of significant accounting policies and other explanatory information to Reformatted Consolidated Ind AS Financial Information (All amounts are in Indian Rupees in million unless stated otherwise)

Note - 6			
Cook and	1-	1	

Balance with banks Current accounts Al8218 1840 1800	Cash and cash equivalents			
Case on hand Balance with banks Balance with banks Current accounts - in bank deposits with original maturity of less than 3 months (refer note 7(i)) 4,082.81 (1,084.00) 18,040.00 (8,095.00) 8,091.00 (8,095.00) 8,091.00 (8,095.00) 8,091.00 (8,095.00) 8,091.00 (8,095.00) 8,091.00 (8,095.00) 8,091.00 (8,095.00) 8,091.00 (8,095.00) 8,091.00 (8,095.00) 8,091.00 (8,095.00) 8,091.00 (8,095.00) 8,091.00 (8,095.00) 8,091.00 (8,095.00) 9,091				As at
Balance with banks Current a counts Albace Albace		31 March 2021	31 March 2020	31 March 2019
-Curren accounts 4,08,281 18,40,00 80,408 75,043 20,408	Cash on hand	0.29	0.83	0.44
in bank deposits with original maturity of less than 3 months (refer note 7) 6.057.74 1,504.31 804.77 Note -7 Total States 1,504.50 1,504.50 3,504.50 <td>Balance with banks</td> <td></td> <td></td> <td></td>	Balance with banks			
Note - 7 - Current accounts	4,082.81	18,404.00	8,691.68	
Note - 7	- in bank deposits with original maturity of less than 3 months (refer note 7(i))	6,057.74	1,504.31	804.77
Other bank balances As at 1 March 2001 As at 2 March 2001 As at 2 March 2001 As at 2 March 2001 As at 3 March 2001 As at 2 March 2001 As at 3 March 2001 As at		10,140.84	19,909.14	9,496.89
Bank deposits with original maturity of more than 3 months (refer note 7(i)) 2,561,38 3,511,5 1,504,62 In earmarked accounts 951,62 361,31 1,504,62 Farmarked accounts 951,62 361,31 1,504,62 7(i) Bank deposits and other bank balances include: 81,62 3,513,00 3,872,6 1,504,62 Particulars 31 March 2012 31 March 2012 31 March 2012 30 March 2012 1,504,62<	Note - 7			
Bank deposits with original maturity of more than 3 months (refer note 7(i)) 2,561.38 3,511.55 1,504.62 In earmarked accounts: 951.62 361.31 - 7(i) Bank deposits and other bank balances include: 8 As at 3 1 Acceptable 1,500.00 3,503.00 3,507.00 1,504.00 3,000.00 <td>Other bank balances</td> <td></td> <td></td> <td></td>	Other bank balances			
Bank deposits with original maturity of more than 3 months (refer note 7(i)) 2,561.38 3,511.55 1,504.62 1 ne armarked accounts: 951.62 361.31 - 2 Farmarked accounts: 951.62 361.31 - 7(i) Bank deposits and other bank balances include: 31.00				
Parameta de counts 951.62 361.31 1,504.62 3,513.00 3,572.40 1,504.62 3,513.00 3,572.40 1,504.62 3,513.00 3,572.40 1,504.62 3,513.00 3,572.40 1,504.62 3,513.00 3,572.40 3,5		31 March 2021	31 March 2020	31 March 2019
Parameta de counts 951.62 361.31 1,504.62 3,513.00 3,572.40 1,504.62 3,513.00 3,572.40 1,504.62 3,513.00 3,572.40 1,504.62 3,513.00 3,572.40 1,504.62 3,513.00 3,572.40 3,5				
Earmarked accounts 951.62 361.30 3.67.24 1.504.00 7() Bank deposits and other bank balances include: Testicus A Saat As at As a	Bank deposits with original maturity of more than 3 months (refer note 7(i))	2,561.38	3,511.15	1,504.62
7(1) Bank deposits and other bank balances include: 3,513,00 3,872,46 1,504,00 Particulars As at 3,100,00 As at 3,100,00 As at 3,100,00 As at 3,100,00 3,100,00 </td <td>In earmarked accounts:</td> <td></td> <td></td> <td></td>	In earmarked accounts:			
7(i) Bank deposits and other bank balances include: Particulars 3 As at 31 March 2021 (31 March 2020) 4 As at 31 March 2021 (31 March 2020) 4 As at 31 March 2020 (31 March 2020) 4 As at 23 March 2020 (31 March 2020) 4 As at 23 March 2020 (31 March 2020) 7 As at 24 March 2020 (31 March 2020) 7 As at 23 March 2020 (31 March 2020) 7 As at 24 March 2020 (31 March 2020) 7 As at 31 March 2020 (3	- Earmarked accounts	951.62	361.31	-
Particulars As at 31 March 2001 As at 4 March 2001 As at 4 March 2001 As at 4 March 2001 As at 2001 As		3,513.00	3,872.46	1,504.62
Particulars As at 31 March 2001 As at 4 March 2001 As at 4 March 2001 As at 4 March 2001 As at 2001 As	7(i) Bank denosits and other hank halances include:			
Particulars 31 March 2001 31 March 2001 31 March 2001 31 March 2001 77 4.44 77 4.44 77 4.44 77 4.44 77 4.44 77 4.44 77 4.44 77 4.44 77 4.44 77 4.24 80 2.33.02 2.33.02 2.33.02 2.23.02 2.52 2.53 <th< td=""><td></td><td>As at</td><td>As at</td><td>As at</td></th<>		As at	As at	As at
Overdraft facilities* 640.18 1,091.29 77.444 Deposit against securitisation 2,335.02 2,336.02 621.24 Bank guarante 2.52 2.53 2.53 Margin money - - - 111.33 Note - 8 Trade receivables Receivables, considered good (unsecured) 98.24 1,311.51 2,003.37 Receivables which have significant increase in credit risk 31.09 70.94 228.86 Less: impairment loss allowance (311.69) (709.47) 228.86 Verber - 9 (31.08) (31.08) 31.00 31.00 31.00 31.00 31.00 31.00 31.00 31.00 31.00 31.00<	Particulars			
Bank guarantee Margin money 2.52 2.53 2.53 Margin money 2.77.72 3.42.94 1.10.35 Note - 8 Trade receivables Receivables, considered good (unsecured) 882.47 1,311.51 2,003.37 Receivables which have significant increase in credit risk 311.69 709.47 228.86 Less: impairment loss allowance 311.69 709.47 228.86 Note - 9 311.69 709.47 2,003.37 Note - 9 311.69 709.47 2,003.37 Potter receivables 311.69 709.47 2,003.37 Receivables, considered good (unsecured) 882.47 1,311.51 2,003.37 Receivables, considered good (unsecured) 882.47 1,311.51 2,003.37 Receivables, considered good (unsecured) As at 31 March 2021 31 March 2021 </td <td>Overdraft facilities*</td> <td></td> <td></td> <td></td>	Overdraft facilities*			
Bank guarantee Margin money 2.52 2.53 2.53 Margin money 2.77.72 3.42.94 1.10.35 Note - 8 Trade receivables Receivables, considered good (unsecured) 882.47 1,311.51 2,003.37 Receivables which have significant increase in credit risk 311.69 709.47 228.86 Less: impairment loss allowance 311.69 709.47 228.86 Note - 9 311.69 709.47 2,003.37 Note - 9 311.69 709.47 2,003.37 Potter receivables 311.69 709.47 2,003.37 Receivables, considered good (unsecured) 882.47 1,311.51 2,003.37 Receivables, considered good (unsecured) 882.47 1,311.51 2,003.37 Receivables, considered good (unsecured) As at 31 March 2021 31 March 2021 </td <td>Deposit against securitisation</td> <td>2,335.02</td> <td>2,336.02</td> <td>621.24</td>	Deposit against securitisation	2,335.02	2,336.02	621.24
Margin money - - 111.33 Note - 8 Trade receivables As at 31 March 2002 As at 32 March 2002 A		2.52	2.53	2.53
Note - 8 As at 1 March 2021 As at 3 March 2021 As at 2 March 2021 As at 3 March 202		-	_	111.33
Trade receivables As at 31 March 2021 As at 31 March 2020 As at 31 March 2010 As at 31 March 2020 As at 2003.37 As at 31 March 2020 As at 32 March 2020<		2,977.72	3,429.84	
Trade receivables As at 31 March 2021 As at 31 March 2020 As at 31 March 2010 As at 31 March 2020 As at 2003.37 As at 31 March 2020 As at 32 March 2020<	Note - 8			
Receivables, considered good (unsecured) 982.47 1,311.51 2,003.37 Receivables which have significant increase in credit risk 311.69 709.47 228.66 Less: impairment loss allowance (311.69) 709.47 228.66 Less: impairment loss allowance (311.69) (709.47) (228.86) Note - 9 Other receivables Receivables, considered good (unsecured) As at 31 March 2021 As at 31 March 2020 31 March 2019 Receivables, which have significant increase in credit risk 335.31 389.46 1.00.73 Less: impairment loss allowance 964.24 975.98 1,007.27 Less: impairment loss allowance (335.31) (389.46) 1,007.27				
Receivables, considered good (unsecured) 982.47 1,311.51 2,003.37 Receivables which have significant increase in credit risk 311.69 709.47 228.86 1,294.16 2,020.98 2,232.23 Less: impairment loss allowance (311.69) (709.47) (228.86) Note - 9 Other receivables Receivables, considered good (unsecured) As at 31 March 2021 As at 31 March 2020 31 March 2019 Receivables which have significant increase in credit risk 335.31 389.46 100.73 Less: impairment loss allowance (335.31) (389.46) 100.73		As at	As at	As at
Receivables which have significant increase in credit risk 311.69 709.47 228.86 1,294.16 2,020.98 2,232.23 Less: impairment loss allowance (311.69) 709.47 (228.86) Note - 9 Other receivables Receivables, considered good (unsecured) As at 31 March 2021 As at 31 March 2020 31 March 2019 Receivables which have significant increase in credit risk 335.31 389.46 100.73 Less: impairment loss allowance (335.31) (389.46) 100.73		31 March 2021	31 March 2020	31 March 2019
Receivables which have significant increase in credit risk 311.69 709.47 228.86 1,294.16 2,020.98 2,232.23 Less: impairment loss allowance (311.69) 709.47 (228.86) Note - 9 Other receivables Receivables, considered good (unsecured) As at 31 March 2021 As at 31 March 2020 31 March 2019 Receivables which have significant increase in credit risk 335.31 389.46 100.73 Less: impairment loss allowance (335.31) (389.46) 100.73	Receivables considered good (unsecured)	982 47	1 311 51	2 003 37
1,294.16 2,020.98 2,232.23 1,294.16 3,10.90 7,09.47 228.86 1,294.16 3,10.90 7,09.47 228.86 1,294.24 1,311.51 2,003.37 Note - 9				
Less: impairment loss allowance (311.69) (709.47) (228.86) Note - 9 Other receivables Receivables, considered good (unsecured) Receivables which have significant increase in credit risk As at 31 March 2021 As at 31 March 2020 As at 31 March 2010 Receivables which have significant increase in credit risk 335.31 389.46 100.73 Less: impairment loss allowance (335.31) (389.46) (100.73)	receivable when have objuntant hereade in create how	-		
Note - 9 As at 31 March 2021 As at 4 March 2021 <td>Less: impairment loss allowance</td> <td>*</td> <td></td> <td></td>	Less: impairment loss allowance	*		
Other receivables As at 31 March 2021 As at 31 March 2021 As at 31 March 2020 \$1 March 202				
Other receivables As at 31 March 2021 As at 31 March 2020 \$1 March 202	Note: 0			
Receivables, considered good (unsecured) 628.93 586.52 996.54 Receivables which have significant increase in credit risk 335.31 389.46 100.73 Less: impairment loss allowance (335.31) (389.46) (100.73)	Other receivables			
Receivables, considered good (unsecured) 628.93 586.52 996.54 Receivables which have significant increase in credit risk 335.31 389.46 100.73 964.24 975.98 1,097.27 Less: impairment loss allowance (335.31) (389.46) (100.73)		As at	As at	As at
Receivables which have significant increase in credit risk 335.31 389.46 100.73 964.24 975.98 1,097.27 Less: impairment loss allowance (335.31) (389.46) (100.73)		31 March 2021	31 March 2020	31 March 2019
Receivables which have significant increase in credit risk 335.31 389.46 100.73 964.24 975.98 1,097.27 Less: impairment loss allowance (335.31) (389.46) (100.73)	Receivables, considered good (unsecured)	628.93	586.52	996.54
964.24 975.98 1,097.27 Less: impairment loss allowance (335.31) (389.46) (100.73)	Receivables which have significant increase in credit risk			
Less: impairment loss allowance (335.31) (389.46) (100.73)	· ·			
	Less: impairment loss allowance	(335.31)	(389.46)	(100.73)
	•			

Annexure - V

Summary of significant accounting policies and other explanatory information to Reformatted Consolidated Ind AS Financial Information (All amounts are in Indian Rupees in million unless stated otherwise)

Note - 10 Loans

		As at 31 March 2021	
	At amortised cost	At fair value through other comprehensive income	Total
(a) Loans - Secured	7,032.52	163.31	7,195.83
- Unsecured	32,792.82	1,615.12	34,407.94
(b) Inter-Corporate deposits - Unsecured	3,686.49	-	3,686.49
Total gross	43,511.83	1,778.43	45,290.26
Less: impairment loss allowance	(4,368.63)	(23.41)	(4,392.04)
Total net	39,143.20	1,755.02	40,898.22
(i) Secured by tangible assets	7,032.52	163.31	7,195.83
(ii) Unsecured	36,479.31	1,615.12	38,094.43
Total gross	43,511.83	1,778.43	45,290.26
Less: impairment loss allowance	(4,368.63)	(23.41)	(4,392.04)
Total net	39,143.20	1,755.02	40,898.22
Loans in India			
(i) Public sector	-	-	-
(ii) Others	43,511.83	1,778.43	45,290.26
Total gross	43,511.83	1,778.43	45,290.26
Less: impairment loss allowance Total net	(4,368.63) 39,143.20	(23.41) 1,755.02	(4,392.04) 40,898.22
	-	As at	
		31 March 2020	m . 1
	At amortised cost	At fair value through other comprehensive income*	Total
(a) Loans - Secured	11,619.05	313.35	11,932.40
- Unsecured	30,567.70	4,592.37	35,160.07
(b) Inter-Corporate deposits	6,190.20	-	6,190.20
Total gross	48,376.95	4,905.72	53,282.67
Laggi immairmant laggallayranga		4,500.72	00,202.01
	(5,268.66)	(28.36)	(5,297.02)
			(5,297.02)
Total net	(5,268.66) 43,108.29	(28.36) 4,877.36	(5,297.02) 47,985.65
	(5,268.66)	(28.36)	(5,297.02)
Total net (i) Secured by tangible assets	(5,268.66) 43,108.29	(28.36) 4,877.36	(5,297.02) 47,985.65 11,816.21
Total net (i) Secured by tangible assets (ii) Secured by other assets (iii) Unsecured Total gross	(5,268.66) 43,108.29 11,502.86 116.19 36,757.90 48,376.95	(28.36) 4,877.36 313.35 - 4,592.37 4,905.72	(5,297.02) 47,985.65 11,816.21 116.19 41,350.27 53,282.67
Total net (i) Secured by tangible assets (ii) Secured by other assets (iii) Unsecured Total gross Less: impairment loss allowance	(5,268.66) 43,108.29 11,502.86 116.19 36,757.90 48,376.95 (5,268.66)	(28.36) 4,877.36 313.35 - 4,592.37 4,905.72 (28.36)	(5,297.02) 47,985.65 11,816.21 116.19 41,350.27 53,282.67 (5,297.02)
Total net (i) Secured by tangible assets (ii) Secured by other assets (iii) Unsecured Total gross Less: impairment loss allowance	(5,268.66) 43,108.29 11,502.86 116.19 36,757.90 48,376.95	(28.36) 4,877.36 313.35 - 4,592.37 4,905.72	(5,297.02) 47,985.65 11,816.21 116.19 41,350.27 53,282.67 (5,297.02)
Total net (i) Secured by tangible assets (ii) Secured by other assets (iii) Unsecured Total gross Less: impairment loss allowance Total net Loans in India	(5,268.66) 43,108.29 11,502.86 116.19 36,757.90 48,376.95 (5,268.66)	(28.36) 4,877.36 313.35 - 4,592.37 4,905.72 (28.36)	(5,297.02) 47,985.65 11,816.21 116.19 41,350.27 53,282.67
Total net (i) Secured by tangible assets (ii) Secured by other assets (iii) Unsecured Total gross Less: impairment loss allowance Total net Loans in India (i) Public sector	(5,268.66) 43,108.29 11,502.86 116.19 36,757.90 48,376.95 (5,268.66) 43,108.29	(28.36) 4,877.36 313.35 - 4,592.37 4,905.72 (28.36) 4,877.36	(5,297.02) 47,985.65 11,816.21 116.19 41,350.27 53,282.67 (5,297.02) 47,985.65
Total net (i) Secured by tangible assets (ii) Secured by other assets (iii) Unsecured Total gross Less: impairment loss allowance Total net Loans in India (i) Public sector (ii) Others	(5,268.66) 43,108.29 11,502.86 116.19 36,757.90 48,376.95 (5,268.66) 43,108.29	(28.36) 4,877.36 313.35 - 4,592.37 4,905.72 (28.36) 4,877.36	(5,297.02) 47,985.65 11,816.21 116.19 41,350.27 53,282.67 (5,297.02) 47,985.65
(i) Secured by tangible assets (ii) Secured by other assets (iii) Unsecured Total gross Less: impairment loss allowance Total net Loans in India (i) Public sector	(5,268.66) 43,108.29 11,502.86 116.19 36,757.90 48,376.95 (5,268.66) 43,108.29	(28.36) 4,877.36 313.35 - 4,592.37 4,905.72 (28.36) 4,877.36	(5,297.02) 47,985.65 11,816.21 116.19 41,350.27 53,282.67 (5,297.02) 47,985.65

*During the year ended 31 March 2020, the Holding Company has entered into series of bilateral assignment transactions against outstanding loan portfolio. In the light of this, the management has concluded that the business model for loan against property, business installments loan and personal loan has changed from "hold to collect" to "hold to collect and sell". Accordingly, the Holding Company had reclassified its eligible portfolio from amortised category to fair value through other comprehensive income (FVOCI) category and hence recorded a fair value gain in other comprehensive income.

(Formerly known as Indiabulls Consumer Finance Limited) Annexure - V

Summary of significant accounting policies and other explanatory information to Reformatted Consolidated Ind AS Financial Information (All amounts are in Indian Rupees in million unless stated otherwise)

Note - 10 Loans (continued)

At amortised on through other comprehensive service of the comprehensive	Loans (continued)			
At amortised costs Attenurised costs Attenurised costs Attenurised costs Attenurised costs Attenurised costs Aspect costs Asp				
- Secured 49,608.34 - 49,608.34 - Unsecured 56,721.72 - 56,721.72 10 Inter-Corporate deposits - Unsecured 147.47 - 147.47 Total gross 106,477.53 - 106,477.53 Less: impairment loss allowance (1,248.73) - (1,248.73) Total net 105,228.80 - 105,228.80 (i) Secured by tangible assets 49,430.67 - 49,430.67 (ii) Unsecured by other assets 177.67 - 177.67 (iii) Unsecured 56,869.19 - 56,869.19 Total gross 106,477.53 - 106,477.53 Less: impairment loss allowance (1,248.73) - 105,228.80 Loans in India - 105,228.80 - 105,228.80 (i) Others 106,477.53 - 106,477.53 Total gross 106,477.53 - 106,477.53 Total gross 106,477.53 - 106,477.53 Less: impairment loss allowance - 106,477.53 - 106,477.53 Total gross 106,477.53 - 106,477.53 - 106,477.53 Less: impairment loss allowance 106,477.53 - 106,477.53 - 106,477.53 Less: impairment loss allowance		At amortised cost	through other comprehensive	Total
Unsecured 56,721.72 56,721.72 56,721.72 56,721.72 (b) Inter-Corporate deposits - Unsecured 147.47 147.47 147.47 147.47 147.47 147.47 106,477.53 106,477.53 106,477.53 106,477.53 106,477.53 106,477.53 105,228.80 105,228.80 105,228.80 105,228.80 105,228.80 105,228.80 105,228.80 106,477.53 10	(a) Loans			
Diliter-Corporate deposits - Unsecured 147.47 147.4	- Secured	49,608.34	-	49,608.34
Total gross 106,477.53 - 106,477.53 Less: impairment loss allowance (1,248.73) - (1,248.73) Total net 105,228.80 - 105,228.80 (i) Secured by tangible assets 49,430.67 - 49,430.67 (ii) Secured by other assets 177.67 - 177.67 (iii) Unsecured 56,869.19 - 56,869.19 Total gross 106,477.53 - 106,477.53 Less: impairment loss allowance (1,248.73) - (1,248.73) Total net 105,228.80 - 105,228.80 Loans in India - 105,228.80 - 105,228.80 (i) Public sector	- Unsecured	56,721.72	-	56,721.72
Less: impairment loss allowance (1,248.73) - (1,248.73) Total net 105,228.80 - 105,228.80 (i) Secured by tangible assets 49,430.67 - 49,430.67 (ii) Secured by other assets 177.67 - 17.76 - 17.76 (iii) Unsecured 56,869.19 - 56,869.19 - 56,869.19 Total gross 106,477.53 - 106,477.53 - 105,228.80 Less: impairment loss allowance 105,228.80 - 105,228.80 Loans in India - 10,477.53 - 106,477.53 - 106,477.53 Total gross 106,477.53 - 106,477.53 - 106,477.53 Total gross 106,477.53 - 106,477.53 - 106,477.53 Less: impairment loss allowance 106,477.53 - 106,477.53 - 106,477.53 Ess: impairment loss allowance 106,477.53 - 106,477.53 - 106,477.53 Less: impairment loss allowance 106,477.53 - 106,477.53 - 106,477.53 Less: impairment loss allowance 106,477.53 - 106,477.53 - 106,477.53 - 106,477.53 - 106,477.53 - 106,477.53 - 106,477.53 - 106,477.53 - 106,477.53 - 106,477.53 - 106,477.53 <td>(b) Inter-Corporate deposits - Unsecured</td> <td>147.47</td> <td>-</td> <td>147.47</td>	(b) Inter-Corporate deposits - Unsecured	147.47	-	147.47
Total net 105,228.80 - 105,228.80 (i) Secured by tangible assets 49,430.67 - 49,430.67 (ii) Secured by other assets 177.67 - 177.67 - 177.69 19.67.91 (iii) Unsecured 56,869.19 - 56,869.19 - 106,477.53 - 10,248.73 - 10,248.73 - 10,248.73 - 10,248.73 - 105,228.80	Total gross	106,477.53	-	106,477.53
(i) Secured by tangible assets (ii) Secured by other assets (iii) Unsecured (iiii) Unsecured (iiii) Unsecured	Less: impairment loss allowance	(1,248.73)	-	(1,248.73)
(ii) Secured by other assets 177.67 - 177.67 (ii) Unsecured 56,869.19 - 56,869.19 Total gross 106,477.53 - 106,477.53 Less: impairment loss allowance (1,248.73) - (1,248.73) Total net 105,228.80 - 105,228.80 Loans in India - - - - (i) Public sector - - - - - (ii) Others 106,477.53 - 106,477.53 - 106,477.53 - 106,477.53 Total gross 106,477.53 -	Total net	105,228.80	-	105,228.80
(iii) Unsecured 56,869.19 - 56,869.19 Total gross 106,477.53 - 106,477.53 Less: impairment loss allowance (1,248.73) - (1,248.73) Total net 105,228.80 - 105,228.80 Loans in India -	(i) Secured by tangible assets	49,430.67	-	49,430.67
Total gross 106,477.53 - 106,477.53 Less: impairment loss allowance (1,248.73) - (1,248.73) Total net 105,228.80 - 105,228.80 Loans in India	(ii) Secured by other assets	177.67	-	177.67
Less: impairment loss allowance (1,248.73) - (1,248.73) Total net 105,228.80 - 105,228.80 Loans in India	(iii) Unsecured	56,869.19	-	56,869.19
Total net 105,228.80 - 105,228.80 Loans in India -	Total gross	106,477.53	-	106,477.53
Loans in India -	Less: impairment loss allowance	(1,248.73)	-	(1,248.73)
(i) Public sector -	Total net	105,228.80	-	105,228.80
(ii) Others 106,477.53 - 106,477.53 Total gross 106,477.53 - 106,477.53 Less: impairment loss allowance (1,248.73) - (1,248.73)	Loans in India			
Total gross 106,477.53 - 106,477.53 Less: impairment loss allowance (1,248.73) - (1,248.73)	(i) Public sector	-	-	-
Total gross 106,477.53 - 106,477.53 Less: impairment loss allowance (1,248.73) - (1,248.73)	**	106,477.53	-	106,477.53
Less: impairment loss allowance (1,248.73) - (1,248.73)	Total gross	106,477.53	-	106,477.53
Total net 105,228.80 - 105,228.80	Less: impairment loss allowance	(1,248.73)	-	(1,248.73)
	Total net	105,228.80	-	105,228.80

Note - 11 Investments

investments					
	As at 31 March 2021				
Investments	At amortised	At fair value through	At cost	Total	
	cost	profit or loss			
Mutual funds	-	13,777.63	-	13,777.63	
Security receipts	-	210.10	-	210.10	
Total (A)	-	13,987.73	-	13,987.73	
(i) Investments outside India	-	-	-	-	
(ii) Investments in India	-	13,987.73	-	13,987.73	
Total (B)	-	13,987.73	-	13,987.73	
Less: Allowance for Impairment loss on security receipts (C)	-	(177.26)	-	(177.26)	
Total (D) = (A)-(C)	-	13,810.47	-	13,810.47	

	As at 31 March 2020			
Investments	At amortised	At fair value through	At cost	Total
	cost	profit or loss		
Mutual funds	-	815.51	-	815.51
Debt securities	-	5,059.89	-	5,059.89
Total (A)	-	5,875.40	-	5,875.40
(i) Investments outside India	-	-	-	-
(ii) Investments in India	-	5,875.40	-	5,875.40
Total (B)	-	5,875.40	-	5,875.40
Less: Allowance for Impairment loss (C)	-	-	-	-
Total(D) = (A)-(C)	-	5.875.40	-	5.875.40

		As at			
Investments		31 Mar	ch 2019		
investments	At amortised	At fair value through	At cost	Total	
	cost	profit or loss			
Mutual funds	-	5,532.34		5,532.34	
Debt securities	-	261.75	-	261.75	
Equity instruments	-	-	60.60	60.60	
Total (A)	-	5,794.09	60.60	5,854.69	
(i) Investments outside India	-	-	-	-	
(ii) Investments in India	-	5,794.09	60.60	5,854.69	
Total (B)	-	5,794.09	60.60	5,854.69	
Less: Allowance for Impairment loss (C)	-	-	-	-	
Total(D) = (A)-(C)	-	5,794.09	60.60	5,854,69	

(Formerly known as Indiabulls Consumer Finance Limited)
Annexure - V

Note - 12
Other financial assets

Page		As at 31 March 2021	As at 31 March 2020	As at 31 March 2019
Net recivable on assigned loans 14,000 20,	(a) Receivable on assigned loans	847.99	4,451.77	298.07
(b) Loan to employees	Less: allowance for Impairment Loss	(163.56)	(191.57)	-
	Net receivable on assigned loans	684.43	4,260.20	298.07
1 1 1 1 1 1 1 1 1 1	(b) Loan to employees	23.50	67.01	20.71
Security deposits with others	(c) Advances for purchase of shares	-	760.65	-
1 1 1 2 2 2 2 3 3 3 8 89.55 1 1 1 1 1 1 1 1 1	(d) Deposit for mark to market margin account	-	-	58.18
	· / / I			
Commerce		,		8,996.54
Net security deposit	· / I			99.54
	*		\ /	(2.30)
Note - 13 Current tax assets (net) Advance income tax (including tax deducted at source) Advance income tax (including tax deducted at source) Note of provision for income tax) Advance income tax (including tax deducted at source) Note - 14 Deferred tax assets (net) Deferred tax asse		ŕ		9,093.78
Note - 13 As at	(f) Other recoverable			-
As a		3,714.32	8,585.52	9,470.74
As at 31 March 2021 32 Mar				
Advance income tax (including tax deducted at source) [Net of provision for income tax) Note - 14	Current tax assets (net)	Acat	Ac at	Asa
Note - 14				31 March 2019
Note - 14				
Note - 14 Profession of the Continuous assets (net) Profession of Continuous ass		1,573.83	1,339.80	401.83
Provision for contingencies 1,306.77 1,540.30 1,307.20 1,306.77 1,540.30 1,306.77 1	•	1,573.83	1,339.80	401.83
Profess Prof	Note - 14			
Profess Prof	Deferred tax assets (net)			
Deferred tax assets: - 0.96 19.66 Impairment loss allowance 1,306.77 1,540.30 433.7 Disallowances under section 40A(7) of the Income-tax Act, 1961 38.81 43.31 34.17 Disallowances under section 43B of the Income-tax Act, 1961 18.91 24.01 11.7 Depreciation and amortisation 7.37 - - Tax losses carried forward - 32.78 - Financial liabilities measured at amortised cost - 32.78 - Lease equalisation reserve - - 10.9 Financial assets measured at amortised cost 119.43 191.10 10.7 Share based payments 73.89 166.14 207.4 Minimum alternate tax credit entitlement 62.93 62.93 65.7 Effect of reversal of financing component from revenue 34.1 - - Lease liabilities 1.90 - - - Deferred tax sasets (A): 1.658.18 2.092.64 842.2 Deferred tax liabilities: <t< td=""><td></td><td>As at</td><td>As at</td><td>As a</td></t<>		As at	As at	As a
Provision for contingencies - 0.96 19.66 Impairment loss allowance 1,306.77 1,540.30 433.7 Disallowances under section 40A(7) of the Income-tax Act, 1961 38.81 43.31 34.11 Disallowances under section 43B of the Income-tax Act, 1961 18.91 24.01 11.75 Depreciation and amortisation 7.37 - 48.00 Financial liabilities measured at amortised cost - 32.78 - Financial liabilities measured at amortised cost 19.43 191.10 10.75 Financial sasets measured at amortised cost 119.43 191.10 10.75 Share based payments 73.89 166.14 207.45 Minimum alternate tax credit entitlement 62.93 62.93 65.75 Effect of reversal of financing component from revenue 3.41 - - Lease liabilities 1.90 - - - Others 24.76 3.11 - - Deferred tax liabilities - - - 0.8 Financial assets mea		31 March 2021	31 March 2020	31 March 2019
Provision for contingencies - 0.96 19.66 Impairment loss allowance 1,306.77 1,540.30 433.7 Disallowances under section 40A(7) of the Income-tax Act, 1961 38.81 43.31 34.11 Disallowances under section 43B of the Income-tax Act, 1961 18.91 24.01 11.75 Depreciation and amortisation 7.37 - 48.00 Financial liabilities measured at amortised cost - 32.78 - Financial liabilities measured at amortised cost 19.43 191.10 10.75 Financial sasets measured at amortised cost 119.43 191.10 10.75 Share based payments 73.89 166.14 207.45 Minimum alternate tax credit entitlement 62.93 62.93 65.75 Effect of reversal of financing component from revenue 3.41 - - Lease liabilities 1.90 - - - Others 24.76 3.11 - - Deferred tax liabilities - - - 0.8 Financial assets mea	Deferred tax assets:			
Impairment loss allowance 1,306.77 1,540.30 433.7 1,580.80 1,306.77 1,540.30 433.7 1,580.80 1,306.77 1,540.30 433.7 1,580.80 1,306.77 1,540.30 433.7 1,580.80 1,306.77 1,540.30 1,341.1 1,341.1 1,381.1		_	0.96	19.66
Disallowances under section 40A(7) of the Income-tax Act, 1961 38.81 43.31 34.17 Disallowances under section 43B of the Income-tax Act, 1961 18.91 24.01 11.77 Depreciation and amortisation 7.37 - - - Tax losses carried forward - - 48.00 Financial liabilities measured at amortised cost - - - 10.9 Financial sasets measured at amortised cost 119.43 191.10 10.7 Share based payments 73.89 166.14 207.4 Minimum alternate tax credit entitlement 62.93 62.93 65.7 Effect of reversal of financing component from revenue 3.41 - - Lease liabilities 1.90 - - - Deferred tax assets (A): 1.658.18 2.092.64 842.22 Deferred tax liabilities: - - - 0.8 Financial assets measured at fair value through other comprehensive income 17.67 26.65 - Financial assets measured at fair value through other comprehensive income 17.67<		1.306.77		433.71
Disallowances under section 43B of the Income-tax Act, 1961 11.70 Depreciation and amortisation 7.37		,		34.17
Deperciation and amortisation 7.37				11.73
Tax losses carried forward - - 48.00 Financial liabilities measured at amortised cost - 32.78 - Lease equalisation reserve - - 10.99 Financial assets measured at amortised cost 119.43 191.10 10.77 Share based payments 73.89 166.14 207.44 Minimum alternate tax credit entitlement 62.93 62.93 65.77 Effect of reversal of financing component from revenue 3.41 - - - Lease liabilities 1.90 -		7.37	-	
Lease equalisation reserve			-	48.08
Financial assets measured at amortised cost 119.43 191.10 10.77	Financial liabilities measured at amortised cost	-	32.78	-
Share based payments 73.89 166.14 207.4 Minimum alternate tax credit entitlement 62.93 62.93 65.73 Effect of reversal of financing component from revenue 3.41 - - Lease liabilities 1.90 - - Others 24.76 31.11 - Deferred tax assets (A): 1,658.18 2,092.64 842.22 Deferred tax liabilities: - - - 0.8 Financial assets measured at fair value through profit and loss - - - 0.8 Financial assets measured at fair value through other comprehensive income 17.67 26.65 - Depreciation and amortisation 112.65 148.51 54.00 Derecogntion of financial instruments measured under amortised cost category 223.17 1,122.42 103.4 Financial lassets measured at amortised cost 4.16 - 16.3 Others 0.37 - - - Financial liabilities measured at amortised cost - - - 31.7 Deferred tax liability (B): 358.02 1,297.58 206.44	Lease equalisation reserve	-	-	10.99
Minimum alternate tax credit entitlement 62.93 62.93 65.75 Effect of reversal of financing component from revenue 3.41 - - Lease liabilities 1.90 - - Others 24.76 31.11 - Deferred tax assets (A): 1,658.18 2,092.64 842.2 Deferred tax liabilities: Financial assets measured at fair value through profit and loss - - - 0.8 Financial assets measured at fair value through other comprehensive income 17.67 26.65 - Depreciation and amortisation 112.65 148.51 54.00 Derecogntion of financial instruments measured under amortised cost category 223.17 1,122.42 103.4 Financial assets measured at amortised cost 9.37 - - - Others 0.37 - - - - Financial liabilities measured at amortised cost - - - 31.7 Deferred tax liability (B): 358.02 1,297.58 206.42	Financial assets measured at amortised cost	119.43	191.10	10.72
Effect of reversal of financing component from revenue 3.41 - - Lease liabilities 1.90 - - Others 24.76 31.11 - Deferred tax assets (A): 1,658.18 2,092.64 842.23 Deferred tax liabilities: Financial assets measured at fair value through profit and loss - - - 0.88 Financial assets measured at fair value through other comprehensive income 17.67 26.65 - Depreciation and amortisation 112.65 148.51 54.00 Derecogntion of financial instruments measured under amortised cost category 223.17 1,122.42 103.4 Financial assets measured at amortised cost 4.16 - 16.3 Others 0.37 - - 31.7 Deferred tax liability (B): 358.02 1,297.58 206.42	Share based payments	73.89	166.14	207.42
Lease liabilities 1.90 - - Others 24.76 31.11 - Deferred tax assets (A): 1,658.18 2,092.64 842.23 Deferred tax liabilities: Financial assets measured at fair value through profit and loss - - - 0.8 Financial assets measured at fair value through other comprehensive income 17.67 26.65 - Depreciation and amortisation 112.65 148.51 54.00 Derecogntion of financial instruments measured under amortised cost category 223.17 1,122.42 103.4 Financial assets measured at amortised cost 4.16 - 16.3 Others 0.37 - - - Financial liabilities measured at amortised cost - - - 31.7 Deferred tax liability (B): 358.02 1,297.58 206.42	Minimum alternate tax credit entitlement	62.93	62.93	65.75
Others 24.76 31.11 - Deferred tax assets (A): 1,658.18 2,092.64 842.22 Deferred tax liabilities: Financial assets measured at fair value through profit and loss - - - 0.88 Financial assets measured at fair value through other comprehensive income 17.67 26.65 - Depreciation and amortisation 112.65 148.51 54.00 Derecogntion of financial instruments measured under amortised cost category 223.17 1,122.42 103.4 Financial assets measured at amortised cost 4.16 - 16.3 Others 0.37 - - Financial liabilities measured at amortised cost - - - Deferred tax liability (B): 358.02 1,297.58 206.42	Effect of reversal of financing component from revenue	3.41	-	-
Deferred tax liabilities: Deferred tax liabilities: Financial assets measured at fair value through profit and loss - - 0.80 Financial assets measured at fair value through other comprehensive income 17.67 26.65 - Depreciation and amortisation 112.65 148.51 54.00 Derecogntion of financial instruments measured under amortised cost category 223.17 1,122.42 103.40 Financial assets measured at amortised cost 4.16 - 16.30 Others 0.37 - - Financial liabilities measured at amortised cost - - 31.70 Deferred tax liability (B): 358.02 1,297.58 206.40 Others 1,297.58	Lease liabilities	1.90	-	-
Deferred tax liabilities: Financial assets measured at fair value through profit and loss Financial assets measured at fair value through other comprehensive income Depreciation and amortisation Derecogntion of financial instruments measured under amortised cost category Derecogntion of financial instruments measured under amortised cost category Derecogntion of financial instruments measured under amortised cost category Deferred tax liabilities measured at amortised cost Deferred tax liabilities measured at amortised cost Deferred tax liability (B):	Others	24.76	31.11	-
Financial assets measured at fair value through profit and loss Financial assets measured at fair value through other comprehensive income Depreciation and amortisation Derecogntion of financial instruments measured under amortised cost category Financial assets measured at amortised cost Financial assets measured at amortised cost Financial liabilities measured at amortised cost Financial liabilities measured at amortised cost Deferred tax liability (B): Financial assets measured at fair value through profit and loss 17. 26.65 148.51 154.00 103.4 112.62 103.4	Deferred tax assets (A):	1,658.18	2,092.64	842.23
Financial assets measured at fair value through profit and loss Financial assets measured at fair value through other comprehensive income Depreciation and amortisation Derecogntion of financial instruments measured under amortised cost category Financial assets measured at amortised cost Financial assets measured at amortised cost Financial liabilities measured at amortised cost Financial liabilities measured at amortised cost Deferred tax liability (B): Financial assets measured at fair value through profit and loss 17. 26.65 148.51 154.00 103.4 112.62 103.4				
Financial assets measured at fair value through other comprehensive income Depreciation and amortisation Derecognition of financial instruments measured under amortised cost category Financial assets measured at amortised cost Financial labilities measured at amortised cost Others Financial liabilities measured at amortised cost Deferred tax liability (B): 17.67 26.65 148.51 54.09 103.4 112.42 103.4 103.4 103.7 1.7 1.7 1.7 1.7 1.7 1.7 1.7				0.00
Depreciation and amortisation		-		0.80
Derecogntion of financial instruments measured under amortised cost category Perecognition of financial instruments measured under amortised cost category Financial assets measured at amortised cost Others Financial liabilities measured at amortised cost 31.77 Deferred tax liability (B): 358.02 1,297.58 206.42	9 .			-
Financial assets measured at amortised cost 4.16 - 16.3 Others 0.37 - - Financial liabilities measured at amortised cost - - 31.7 Deferred tax liability (B): 358.02 1,297.58 206.43				
Others 0.37 - - Financial liabilities measured at amortised cost - - - 31.7 Deferred tax liability (B): 358.02 1,297.58 206.4			,	
Financial liabilities measured at amortised cost 31.7 Deferred tax liability (B): 358.02 1,297.58 206.4				
Deferred tax liability (B): 358.02 1,297.58 206.4		0.37	-	
		-	4 000 00	
Deferred tax assets (net) (C = A-B) 1,300.16 795.06 635.8:	Deferred tax Hability (B):	358.02	1,297.58	206.42
	Deferred tax assets (net) (C = A-B)	1,300.16	795.06	635.81

Note - 14 Deferred tax assets (net) (continued)

Movement in deferred tax assets (net) for the year ended 31 March 2021

Particulars	As at 1 April 2020	Recognised in profit and loss	Recognised in other comprehensive income	Other movement	As at 31 March 2021
Deferred tax assets:					
Provision for contingencies	0.96	(0.96)	-	-	-
Impairment loss allowance	1,540.30	(233.53)	-	-	1,306.77
Disallowances under section 40A(7) of the Income-tax Act, 1961	43.31	(4.50)	-	_	38.81
Disallowances under section 43B of the Income-tax Act, 1961	24.01	10.20	(15.30)	-	18.91
Depreciation and amortisation	-	7.37	- 1	-	7.37
Financial liabilities measured at amortised cost	32.78	(32.78)	-	-	-
Financial assets measured at amortised cost	191.10	(71.67)	-	-	119.43
Share based payments	166.14	(92.25)	-	-	73.89
Minimum alternate tax credit entitlement	62.93		-		62.93
Effect of reversal of financing component from revenue	-	3.41	-	-	3.41
Lease liabilities	-	1.90	-	-	1.90
Others	31.11	(6.35)	-	-	24.76
Total (A):	2,092.64	(419.16)	(15.30)	-	1,658.18
Deferred tax liabilities:					
Financial assets measured at fair value through other comprehensive income	26.65	(8.98)	-	_	17.67
Depreciation and amortisation	148.51	(35.86)	-		112.65
Derecogntion of financial instruments measured under amortised cost category	1,122.42	(899.25)	-	_	223.17
Financial assets measured at fair value through other comprehensive income	-	8.99	(8.99)		-
Financial assets measured at amortised cost		4.16			4.16
Others		0.37	_	_	0.37
Total (B):	1,297.58	(930.57)	(8.99)	-	358.02
Deferred tax assets (net) (A-B)	795.06	511.41	(6.31)	-	1,300.16

Movement in deferred tax assets (net) for the year ended 31 March 2020

Particulars	As at 1 April 2019	Recognised in profit and loss	Recognised in other comprehensive income	Other movement	As at 31 March 2020
Deferred tax assets:					
Provision for contingencies	19.66	(18.70)	-	-	0.96
Impairment loss allowance	433.71	1,106.59	-	-	1,540.30
Disallowances under section 40A(7) of the Income-tax Act, 1961	34.17	9.14	-	-	43.31
Disallowances under section 43B of the Income-tax Act, 1961	11.73	10.65	1.64	-	24.01
Tax losses carried forward	48.08	(48.08)	_	-	-
Financial assets measured at amortised cost	10.72	180.38	_	-	191.10
Financial liabilities measured at amortised cost	-	32.78	-	-	32.78
Lease equalisation reserve	10.99	(10.99)	_	-	-
Share based payments	207.42	(41.28)	-	-	166.14
Minimum alternate tax credit entitlement	65.75	(2.82)	_	-	62.93
Others	-	31.11	-	-	31.11
Total (A):	842.23	1,248.78	1.64	-	2,092.64
Deferred tax liabilities:					
Financial assets measured at fair value through profit and loss	0.80	(0.80)	-	_	-
Depreciation and amortisation	54.09	(46.82)	_	141.24	148.51
Financial assets measured at fair value through other comprehensive income	-	(26.65)	26.65	-	-
Derecogntion of financial instruments measured under amortised cost category	103.44	1,018.99	-	-	1,122.42
Financial assets measured at amortised cost	16.32	(16.32)	_	_	-
Financial liabilities measured at amortised cost	31.77	(31.77)	-	-	_
Total (B):	206.42	923.28	26.65	141.24	1,297.58
Deferred tax assets (net) (A-B)	635.81	325.50	(25.01)	(141.24)	795.06

Annexure - V

Summary of significant accounting policies and other explanatory information to Reformatted Consolidated Ind AS Financial Information

(All amounts are in Indian Rupees in million unless stated otherwise)

Note - 14 Deferred tax assets (net) (continued)

Movement in deferred tax assets (net) for the year ended 31 March 2019

Movement in deferred tax assets (net)	As at 1 April 2018	Recognised in profit and loss	Recognised in other comprehensive income	Other movement	Balance as at 31 March 2019
Deferred tax assets:					
Provision for contingencies	2.62	17.04	_	_	19.66
Impairment loss allowance	179.39	254.32	_	_	433.71
Disallowances u/s. 40A(7) of the Income-tax Act, 1961	18.72	15.45	_	_	34.17
Disallowances u/s. 43B of the Income-tax Act, 1961	5.37	3.30	3.06	-	11.73
Tax losses carried forward	57.70	(9.62)	_	_	48.08
Financial assets measured at amortised cost	114.47	(103.75)	-	-	10.72
Lease equalisation reserve	4.00	6.99	-	-	10.99
Share based payments	86.09	121.33	-	-	207.42
Minimum alternate tax credit entitlement	62.93	2.82	-	-	65.75
Total (A):	531.29	307.88	3.06	-	842.23
Deferred tax liabilities:					
Financial assets measured at fair value through profit and					
loss	7.09	(6.29)	_	_	0.80
Difference between book balance and tax balance of fixed		, ,			
assets	31.62	22.47	-	-	54.09
Derecogntion of financial instruments measured under					
amortised cost category	_	103.44	_	_	103.44
Financial assets measured at amortised cost	-	16.32	_	_	16.32
Financial liabilities measured at amortised cost	14.01	17.76	-	-	31.77
Total (B):	52.72	153.70	-	-	206.42
Deferred tax assets (net) (A-B)	478.57	154.18	3.06	-	635.81

Note - 15 Investment accounted for using equity method

	As at 31 March 2021	As at 31 March 2020	As at 31 March 2019
Investment in associate (unquoted, at cost) Nil (31 March 2020: Nil and 31 March 2019: 2,137,981) equity shares of ₹ 10 each, of Transerv Limited Less: Share of loss in associate (refer note - 62C)	-	-	357.04 (0.28)
	-	-	356.76

a) Equity investments in associate are measured at cost as per provision of Ind AS 27 on 'Seperate Financial Statements'.

b) The Group had acquired 33% equity stake of "Transerv Limited" (formerly known as "Transerv Private Limited") (hereinafter referred to as "Investee") on 29 March 2019. The Group exercises significant influence over the investee and accordingly, the same has been accounted for as an "Associate" as per the provisions of Ind AS 28 "Investments in associates and joint venture".

Dhani Loans and Services Limited (Formerly known as Indiabulls Consumer Finance Limited)

Annexure - V

Summary of significant accounting policies and other explanatory information to Reformatted Consolidated Ind AS Financial Information (All amounts are in Indian Rupees in million unless stated otherwise)

Note - 16A Property, plant and equipment

rroperty, plant and equipment	Furniture and	Vehicles#	Office	Computers	Server and	Freehold	Total
	fixtures		equipment		networks	land	
Gross block (at cost)							
As at 1 April 2018	43.40	41.52	30.08	146.38	-	-	261.38
Additions during the year	36.86	5.41	36.58	150.73	-	1.30	230.88
Sales/adjustment during the year	-	-	0.24	0.08	-	-	0.32
As at 01 April 2019	80.26	46.93	66.42	297.03	-	1.30	491.94
Addition on acquisition of subsidiary	0.03	-	0.12	1.91	-	-	2.06
Additions during the year	295.95	5.40	63.13	62.73	28.72	-	455.93
Sales/adjustment during the year	0.81	5.75	0.50	0.27	-	-	7.33
As at 31 March 2020	375.43	46.58	129.17	361.40	28.72	1.30	942.60
Additions during the year	163.47	-	15.00	7.53	15.33	-	201.33
Sales/adjustment during the year	77.29	8.25	20.31	7.88	-	-	113.73
As at 31 March 2021	461.61	38.33	123.86	361.05	44.05	1.30	1,030.20
Accumulated depreciation							
As at 1 April 2018	2.90	6.26	3.62	24.34	-	-	37.12
Addition on acquisition of subsidiary	-	-	-	-	-	-	-
Depreciation during the year	6.67	7.56	9.92	59.35	-	-	83.50
Sales/adjustment during the year	-	-	0.22	0.08	-	-	0.30
As at 01 April 2019	9.57	13.82	13.32	83.61	-	-	120.32
Addition on acquisition of subsidiary	0.02	-	0.08	1.22	-	-	1.32
Depreciation during the year	24.14	7.79	22.15	92.46	2.15	-	148.69
Sales/adjustment during the year	0.63	1.09	0.49	0.15	-	-	2.36
As at 31 March 2020	33.10	20.52	35.06	177.14	2.15	-	267.97
Addition on acquisition of subsidiary	-	-	-	-	-	-	-
Depreciation during the year	44.84	7.01	24.85	88.66	6.04	-	171.40
Sales/adjustment during the year	12.31	4.24	7.53	5.07	-	-	29.15
As at 31 March 2021	65.63	23.29	52.38	260.73	8.19	-	410.22
Net Block as at 01 April 2019	70.69	33.11	53.10	213.42	-	1.30	371.62
Net Block as at 31 March 2020	342.33	26.06	94.11	184.26	26.57	1.30	674.63
Net Block as at 31 March 2021	395.98	15.04	71.48	100.32	35.86	1.30	619.98

[#] Includes vehicles having carrying value of ₹ 4.68 million (31 March 2020: ₹ 6.18 millions and 31 March 2019: ₹ 6.18 millions) which are hypothecated to banks against the respective loans.

⁽a) Refer note Note - 47B of notes to accounts for disclosure of capital commitments.

(Formerly known as Indiabulls Consumer Finance Limited)

Annexure - V

Summary of significant accounting policies and other explanatory information to Reformatted Consolidated Ind AS Financial Information (All amounts are in Indian Rupees in million unless stated otherwise)

Note - 16B Right of use assets

	Building office
	premises
As at 1 April 2019	-
Reclassified on account of adoption of Ind AS 116	2,338.97
Additions during the year	515.99
Deletion	(138.29
Depreciation during the year	(434.64
As at 31 March 2020	2,282.03
Additions during the year	850.58
Deletion	(1,607.93
Depreciation during the year	(309.23
As at 31 March 2021	1,215.45
Note - 16C	
Intangible assets under development	
As at 01 April 2018	6.82
Additions during the year	125.00
Capitalised during the year	(107.21)
As at 31 March 2019	24.61
As at 01 April 2019	24.61
Additions during the year	78.53
Capitalised during the year	(48.88
As at 31 March 2020	54.26
Additions during the year	39.09
Capitalised during the year	(55.30)
As at 31 March 2021	38.05
As at 31 March 2019	24.61
As at 31 March 2020	54.26

(Formerly known as Indiabulls Consumer Finance Limited)

Annexure - V

Summary of significant accounting policies and other explanatory information to Reformatted Consolidated Ind AS Financial Information (All amounts are in Indian Rupees in million unless stated otherwise)

Note - 16D Goodwill

-
-
-
-
-
358.67
-
358.67
289.63
-
648.30
Software
399.78
-
348.12
-
747.90
747.90
146.75
778.66
-
1,673.31
_
64.96
-
1,738.27

(Formerly known as Indiabulls Consumer Finance Limited)

Annexure - V

Summary of significant accounting policies and other explanatory information to Reformatted Consolidated Ind AS Financial Information (All amounts are in Indian Rupees in million unless stated otherwise)

Note - 16E

Other intangible assets (continued)	Software
Accumulated amortisation	
As at 01 April 2018	66.41
Addition on acquisition of subsidiary	-
Amortisation during the year	145.08
Impairment during the year	-
Sales/adjustment during the year	-
As at 31 March 2019	211.49
As at 01 April 2019	211.49
Addition on acquisition of subsidiary	90.60
Amortisation during the year	412.02
Impairment during the year	1.38
Sales/adjustment during the year	-
As at 31 March 2020	715.49
Addition on acquisition of subsidiary	<u>-</u>
Amortisation during the year	250.80
Impairment during the year	2.76
Sales/adjustment during the year	-
As at 31 March 2021	969.05
Not Plantes at 01 April 2010	536.41
Net Block as at 01 April 2019 Net Block as at 31 March 2020	957.82
Net Block as at 31 March 2021	769.22
INCL DIOCK as at 31 IVIAICII 2021	709.22

Note - 17 Other non-financial assets

	As at	at As at	As at
	31 March 2021	31 March 2020	31 March 2019
Capital advances	1,253.22	1,359.87	181.40
Prepaid expenses	77.97	153.82	338.11
Balance with government authorities	514.65	549.66	334.01
Advances to suppliers	118.97	528.17	268.02
Unamortised customer and card acquisition cost	1,204.13	97.80	-
Others	85.39	3.98	3.17
	3,254.33	2,693.30	1,124.71

(Formerly known as Indiabulls Consumer Finance Limited)

Annexure - V

Summary of significant accounting policies and other explanatory information to Reformatted Consolidated Ind AS Financial Information

(All amounts are in Indian Rupees in million unless stated otherwise)

Note - 18 Derivative financial instruments

Particular	As at As at 31 March 2021 31 March 2020			As at 31 March 2019		
	Notional amounts	Liabilities	Notional amounts	Liabilities	Notional amounts	Liabilities
Part I						
Notional amounts						
Equity linked derivatives	-	-	-	-	-	-
Index linked derivatives	-	-	-	-	1,228.22	20.94
Total derivative financial instruments	-	-	-	-	1,228.22	20.94
Fair value						
Equity linked derivatives	-	-	-	-	-	-
Index linked derivatives	-	-	-	-	-	-
Total	-	-	-	-	-	-
Part II Included are derivatives held for hedging and risk management purpose as follows:						
Notional amounts						
(i) Fair value headging - Equity linked derivatives (ii) Undesignated derivatives	-	-	-	-	-	-
- Index linked derivatives	_	_	_	_	1,228.22	20.94
Total derivative financial instruments	=	-	-	-	1,228.22	20.94

Note - 19

Trade payables

	As at	As at	As at
	31 March 2021	31 March 2020	31 March 2019
Total outstanding due to micro enterprises and small enterprises (i)	-	0.24	-
Total outstanding due to creditors other than micro enterprises and small enterprises	526.45	720.54	585.42
	526.45	720.78	585.42

(i) Disclosures required under Section 22 of the Micro, Small and Medium Enterprises Development Act, 2006 (MSMED): Details of trade payable dues to micro and small enterprises as defined under the MSMED Act, 2006

Particulars	As at 31 March 2021	As at 31 March 2020	
Principal amount remaining unpaid to any supplier and service provider at the end of each reporting year	-	0.24	-
Interest due thereon	-	-	-
Interest paid by the Group in terms of Section 16 of MSMED Act, 2006, along with the amount of the payment made to the suppliers and service providers beyond the appointed day during the year	-	-	-
Interest due and payable for the period of delay in making payment (which has been paid but beyond the appointed day during year) but without adding the interest specified under MSMED Act, 2006	-	=	-
Interest accrued and remaining unpaid as at end of the year	-	-	-

The above information regarding Micro, Small and Medium Enterprises has been determined to the extent such parties have been identified on the basis of information available with the Group. This has been relied upon by the auditors.

Note - 20 Other payable

	As at	As at	As at
	31 March 2021	31 March 2020	31 March 2019
Total outstanding due to micro enterprises and small enterprises (i)	-	-	-
Total outstanding due to creditors other than micro enterprises and small enterprises	902.37	339.83	219.19
	902.37	339.83	219.19

(i) Disclosures required under Section 22 of the Micro, Small and Medium Enterprises Development Act, 2006 (MSMED): Details of other payable dues to micro and small enterprises as defined under the MSMED Act, 2006

Particulars	As at 31 March 2021	715 ut	
Principal amount remaining unpaid to any supplier and service provider at the end of each reporting year	-	-	-
Interest due thereon	-	-	-
Interest paid by the Group in terms of Section 16 of MSMED Act, 2006, along with the amount of the payment made to the suppliers and service providers beyond the appointed day during the year	-	-	-
Interest due and payable for the period of delay in making payment (which has been paid but beyond the appointed day during the year) but without adding the interest specified under MSMED Act, 2006	-	-	-
Interest accrued and remaining unpaid as at end of the year	-	-	-

The above information regarding Micro, Small and Medium Enterprises has been determined to the extent such parties have been identified on the basis of information available with the Group. This has been relied upon by the auditors.

(Formerly known as Indiabulls Consumer Finance Limited)

Annexure - V

Summary of significant accounting policies and other explanatory information to Reformatted Consolidated Ind AS Financial Information (All amounts are in Indian Rupees in million unless stated otherwise)

Debt securities (at amortised cost)

	As at	As at	As at
	31 March 2021	31 March 2020	31 March 2019
Secured			
Non- convertible debentures - secured (i)	7,706.03	8,042.78	7,889.62
Unsecured			
Commercial papers (unsecured) (ii)	-	-	9,500.00
Total	7,706.03	8,042.78	17,389.62
Debt securities in India	7,706.03	8,042.78	17,348.62
Debt securities outside India	-	-	-
Total	7,706.03	8,042.78	17,348.62

Notes:

(i). Secured redeemable non convertible debentures (payable at par unless otherwise stated) include:

Particular	Redemption date	As at 31 March 2021			
ranicular	Redemption date	Number of NCDs	Amount	Impact of interest accrued and Ind AS	Total outstanding amount
Interest rate :- 10.75%					
Face Value :- ₹ 1000.00	8-May-2021	3,774,710	3,774.71	24.54	3,799.25
Issue Date :- 8 March 2019					
Interest rate :- 10.75% (Effective Yield)					
Face Value :- ₹ 1000.00	8-May-2021	246,579	246.58	57.69	304.27
Issue Date :- 8 March 2019	, , , , , , , , , , , , , , , , , , ,				
Interest rate :- 10.40%					
Face Value :- ₹ 1000.00	8-May-2022	324,981	324.98	0.18	325.16
Issue Date :- 8 March 2019	,				
Interest rate :- 10.90%					
Face Value :- ₹ 1000.00	8-May-2022	755,369	755.37	0.94	756.31
Issue Date :- 8 March 2019	, i	,			
Interest rate :- 10.90% (Effective Yield)					
Face Value :- ₹ 1000.00	8-May-2022	235,842	235.84	54.74	290.58
Issue Date :- 8 March 2019	0 may 2022	200,012	200.01	01.71	2,0.00
Interest rate :- 10.50%					
Face Value :- ₹ 1000.00	8-Mar-2024	470,084	470.08	(1.71)	468.37
Issue Date :- 8 March 2019	0-IVIAI-2024	470,004	470.00	(1.71)	400.57
Interest rate :- 11.00%					
Face Value :- ₹ 1000.00	8-Mar-2024	260 712	260.71	(0.77)	259.94
Issue Date :- 8 March 2019	0-IVIAT-2024	260,712	200.71	(0.77)	239.94
Interest rate :- 11.00% (Effective Yield)					
,	0.14 0004	400 == (400 =0	44.50	200.07
Face Value :- ₹ 1000.00	8-Mar-2024	193,776	193.78	44.59	238.37
Issue Date :- 8 March 2019					
Interest rate :- 10.27%					
Face Value :- ₹ 1000.00	27-Jun-2021	71,822	71.82	5.30	77.12
Issue Date :- 27 June 2019					
Interest rate :- 10.25% (Effective Yield)					
Face Value :- ₹ 1000.00	27-Jun-2021	34,800	34.80	6.28	41.08
Issue Date :- 27 June 2019					
Interest rate :- 9.95%					
Face Value :- ₹ 1000.00	27-Jun-2022	123,709	123.71	(2.85)	120.86
Issue Date :- 27 June 2019					
Interest rate :- 10.41%					
Face Value :- ₹ 1000.00	27-Jun-2022	122,095	122.10	7.03	129.13
Issue Date :- 27 June 2019					
Interest rate :- 10.40% (Effective Yield)					
Face Value :- ₹ 1000.00	27-Jun-2022	42,780	42.78	7.10	49.88
Issue Date :- 27 June 2019					
Interest rate :- 10.13%					
Face Value :- ₹ 1000.00	27-Jun-2024	156,425	156.43	(5.76)	150.67
Issue Date :- 27 June 2019					
Interest rate :- 10.61%					
Face Value :- ₹ 1000.00	27-Jun-2024	128,003	128.00	5.80	133.80
Issue Date :- 27 June 2019					
Interest rate :- 10.60% (Effective Yield)					
Face Value :- ₹ 1000.00	27-Jun-2024	43,856	43.86	6.84	50.70
Issue Date :- 27 June 2019					
Interest rate :- 10.12%					
Face Value :- ₹ 1000.00	6-Sep-2021	12,129	12.13	0.68	12.81
Issue Date :- 6 September 2019		, -			,,,,
•					
Interest rate :- 10.10% (Effective Yield)	6 0 2021	4.010	4.04	0.55	F F0
Face Value :- ₹ 1000.00	6-Sep-2021	4,810	4.81	0.77	5.58
Issue Date :- 6 September 2019					
Interest rate :- 9.81%					
Face Value :- ₹ 1000.00	6-Sep-2022	29,704	29.70	(0.00)	29.70
Issue Date :- 6 September 2019					

Debt securities (at amortised cost) (continued):

Particular		As at 31 March 2021			
	Redemption date	Number of NCDs	Amount	Impact of interest accrued and Ind AS	Total outstanding amount
Interest rate :- 10.27%					
Face Value :- ₹ 1000.00	6-Sep-2022	22,470	22.47	1.19	23.66
Issue Date :- 6 September 2019	· 1				
Interest rate :- 10.25% (Effective Yield)					
Face Value :- ₹ 1000.00	6-Sep-2022	8,556	8.56	1.35	9.91
Issue Date :- 6 September 2019					
Interest rate :- 10.04%					
Face Value :- ₹ 1000.00	6-Sep-2024	37,907	37.91	(0.12)	37.79
Issue Date :- 6 September 2019					
Interest rate :- 10.52%					
Face Value :- ₹ 1000.00	6-Sep-2024	118,099	118.10	6.04	124.14
Issue Date :- 6 September 2019	· 1				
Interest rate :- 10.50% (Effective Yield)					
Face Value :- ₹ 1000.00	6-Sep-2024	10,362	10.36	1.64	12.00
Issue Date :- 6 September 2019					
Interest rate :- 9.50%					
Face Value :- ₹ 10,00,000.00	17-May-2022	250	250.00	4.96	254.96
Issue Date :- 17 November 2020					
Total		7,229,830.00	7,479.59	226.44	7,706.03

		As at 31 March 2020			
Particular	Redemption date	Number of NCDs	Amount	Impact of interest accrued and Ind AS	Total outstanding amount
Interest rate :- 10.75%					
Face Value :- ₹ 1000.00	8-May-2021	3,774,710	3,774.71	(7.41)	3,767.30
Issue Date :- 8 March 2019			·	, ,	·
Interest rate :- 10.75% (Effective Yield)					
Face Value :- ₹ 1000.00	8-May-2021	246,579	246.58	26.11	272.69
Issue Date :- 8 March 2019	,				
Interest rate :- 10.40%					
Face Value :- ₹ 1000.00	8-May-2022	324,981	324.98	(1.73)	323.25
Issue Date :- 8 March 2019	,				
Interest rate :- 10.90%					
Face Value :- ₹ 1000.00	8-May-2022	755,369	755.37	(3.50)	751.87
Issue Date :- 8 March 2019					
Interest rate :- 10.90% (Effective Yield)					
Face Value :- ₹ 1000.00	8-May-2022	235,842	235.84	24.70	260.54
Issue Date :- 8 March 2019					
Interest rate :- 10.50%					
Face Value :- ₹ 1000.00	8-Mar-2024	470,084	470.08	(3.50)	466.58
Issue Date :- 8 March 2019				, ,	
Interest rate :- 11.00%					
Face Value :- ₹ 1000.00	8-Mar-2024	260,712	260.71	(1.76)	258.95
Issue Date :- 8 March 2019				, ,	
Interest rate :- 11.00% (Effective Yield)					
Face Value :- ₹ 1000.00	8-Mar-2024	193,776	193.78	20.08	213.85
Issue Date :- 8 March 2019					
Interest rate :- 10.00% (Effective Yield)					
Face Value :- ₹ 1000.00	31-Jul-2020	1,24,154	124.15	7.11	131.27
Issue Date :- 27 June 2019					
Interest rate :- 10.27%					
Face Value :- ₹ 1000.00	27-Jun-2021	71,822	71.82	3.00	74.82
Issue Date :- 27 June 2019					
Interest rate :- 10.25% (Effective Yield)					
Face Value :- ₹ 1000.00	27-Jun-2021	34,800	34.80	1.41	36.21
Issue Date :- 27 June 2019					
Interest rate :- 9.95%					
Face Value :- ₹ 1000.00	27-Jun-2022	123,709	123.71	(5.28)	118.43
Issue Date :- 27 June 2019					
Interest rate :- 10.41%					
Face Value :- ₹ 1000.00	27-Jun-2022	122,095	122.10	4.31	126.41
Issue Date :- 27 June 2019					
Interest rate :- 10.40% (Effective Yield)					
Face Value :- ₹ 1000.00	27-Jun-2022	42,780	42.78	1.46	44.24
Issue Date :- 27 June 2019					
Interest rate :- 10.13%					
Face Value :- ₹ 1000.00	27-Jun-2024	156,425	156.43	(7.61)	148.81
Issue Date :- 27 June 2019				,	

Dhani Loans and Services Limited (Formerly known as Indiabulls Consumer Finance Limited) Annexure - V

Summary of significant accounting policies and other explanatory information to Reformatted Consolidated Ind AS Financial Information

(All amounts are in Indian Rupees in million unless stated otherwise)

Note - 21 Debt securities (at amortised cost) (continued):

		As at 31 March 2020			
Particular	Redemption date	Number of NCDs	Amount	Impact of interest accrued and Ind AS	Total outstanding amount
Interest rate :- 10.61%					
Face Value :- ₹ 1000.00	27-Jun-2024	128,003	128.00	3.95	131.95
Issue Date :- 27 June 2019					
Interest rate :- 10.60% (Effective Yield)					
Face Value :- ₹ 1000.00	27-Jun-2024	43,856	43.86	1.30	45.16
Issue Date :- 27 June 2019					
Interest rate :- 10.00% (Effective Yield)					
Face Value :- ₹ 1000.00	10-Oct-2020	5 ,90,347	590.35	28.39	618.74
Issue Date :- 6 September 2019					
Interest rate :- 10.12%					
Face Value :- ₹ 1000.00	6-Sep-2021	12,129	12.13	0.56	12.69
Issue Date :- 6 September 2019					
Interest rate :- 10.10% (Effective Yield)					
Face Value :- ₹ 1000.00	6-Sep-2021	4,810	4.81	0.22	5.03
Issue Date :- 6 September 2019					
Interest rate :- 9.81%					
Face Value :- ₹ 1000.00	6-Sep-2022	29,704	29.70	(0.17)	29.54
Issue Date :- 6 September 2019				,	
Interest rate :- 10.27%					
Face Value :- ₹ 1000.00	6-Sep-2022	22,470	22.47	0.93	23.40
Issue Date :- 6 September 2019	_				
Interest rate :- 10.25% (Effective Yield)					
Face Value :- ₹ 1000.00	6-Sep-2022	8,556	8.56	0.38	8.94
Issue Date :- 6 September 2019					
Interest rate :- 10.04%					
Face Value :- ₹ 1000.00	6-Sep-2024	37,907	37.91	(0.25)	37.66
Issue Date :- 6 September 2019	_				
Interest rate :- 10.52%					
Face Value :- ₹ 1000.00	6-Sep-2024	118,099	118.10	5.43	123.53
Issue Date :- 6 September 2019					
Interest rate :- 10.50% (Effective Yield)					
Face Value :- ₹ 1000.00	6-Sep-2024	10,362	10.36	0.56	10.92
Issue Date :- 6 September 2019	·				
Total		7,229,580	7,944.09	98.69	8,042.78

		As at 31 March 2019			
Particular	Redemption date	Number of NCDs	Amount	Impact of interest accrued and Ind AS	Total outstanding amount
Interest rate :- 10.60%					
Face Value :- ₹ 1,000,000.00	29-Mar-2021	1,750	1,750.00	(57.27)	1,692.73
Issue Date :- 29 March 2019				, ,	
Interest rate :- 10.75%					
Face Value :- ₹ 1000.00	8-May-2021	3,774,710	3,774.71	(38.75)	3,735.96
Issue Date :- 8 March 2019	· 1			, ,	·
Interest rate :- 10.75% (Effective Yield)					
Face Value :- ₹ 1000.00	8-May-2021	246,579	246.58	(2.68)	243.90
Issue Date :- 8 March 2019	Í .	,		,	
Interest rate :- 10.40%					
Face Value :- ₹ 1000.00	8-May-2022	324,981	324.98	(3.46)	321.52
Issue Date :- 8 March 2019	, i			, ,	
Interest rate :- 10.90%					
Face Value :- ₹ 1000.00	8-May-2022	755,369	755.37	(7.80)	747.57
Issue Date :- 8 March 2019	,				
Interest rate :- 10.90% (Effective Yield)					
Face Value :- ₹ 1000.00	8-May-2022	235,842	235.84	(2.58)	233.26
Issue Date :- 8 March 2019					
Interest rate :- 10.50%					
Face Value :- ₹ 1000.00	8-Mar-2024	470,084	470.08	(5.04)	465.04
Issue Date :- 8 March 2019					
Interest rate :- 11.00%					
Face Value :- ₹ 1000.00	8-Mar-2024	260,712	260.71	(2.70)	258.01
Issue Date :- 8 March 2019					
Interest rate :- 11.00% (Effective Yield)					
Face Value :- ₹ 1000.00	8-Mar-2024	193,776	193.78	(2.14)	191.64
Issue Date :- 8 March 2019				` ′	
Total		6,263,803	8,012.05	(122.43)	7,889.62

Non-convertible debentures are secured by way of first ranking pari-passu charge on the current assets (including investments) of the holding Company, both present and future; and on present and future loan assets of the Holding company, including all monies receivable for the principal amount and interest thereon.

Interest accrued on Non -convertible debenture of ₹ 75.06 millions and ₹ 41.00 millions for the FY 2019-20 and FY 2018-19 respectively has been re-grouped from Other financial liabilities to Debt securities.

(Formerly known as Indiabulls Consumer Finance Limited)

Annexure - V

Summary of significant accounting policies and other explanatory information to Reformatted Consolidated Ind AS Financial Information

(All amounts are in Indian Rupees in million unless stated otherwise)

Note - 21 Debt securities (at amortised cost) (continued):

Unsecured commercial papers:

Particulars	As at	As at	As at
Lattenats	31 March 2021	31 March 2020	31 March 2019
This amount is repayable in one instalment in June 2019.	-	-	500.00
This amount is repayable in one instalment in May 2019.	-		4,500.00
This amount is repayable in one instalment in May 2019.	-	-	1,250.00
This amount is repayable in one instalment in June 2019.	-	-	2,000.00
This amount is repayable in one instalment in May 2019.	-	-	1,250.00
Total	-		9,500.00

Commercial paper carried an interest in the range of 8.75 % per annum to 9.50% per annum

Note - 22 Borrowings (other than debt securities) (at amortised cost)

	As at	As at	As at 31 March 2019
	31 March 2021	31 March 2020	
Term loans			
- From banks - secured (i)	13,887.37	22,723.38	42,105.50
- From financial institution - secured (i)	5,858.09	7,510.20	7,944.06
Loans from related parties			
- Ultimate Holding Company of Group- unsecured (ii)	-	793.00	6,447.00
- From Fellow Subsidiary Companies- unsecured (ii)	3,525.00	-	-
Loans repayable on demand from banks- secured (iii)	50.00	250.77	1,472.96
Bank overdraft-secured (iv)	-	8.24	8,170.00
Vehicle loans from bank - secured (v)	1.50	3.51	10.18
Liability against securitised assets - secured (vii)	4,083.87	9,215.61	4,082.85
Total	27,405.83	40,504.71	70,232.55
Borrowings in India	27,405.83	40,504.71	70,151.75
Borrowings outside India	· -	_	_
Total	27,405.83	40,504.71	70,151.75

(i) Term loans from banks and financial institutions includes:

			As at 31 March 2021	
Particulars	Security	Amount	Impact of interest accrued and Ind AS	Total outstanding amount
Canara Bank (eSyndicate Bank): This loan is repayable in 16 quarterly equated instalments with moratorium period of 12 months from the date of disbursement. Loan repayment commencing from December 2018 with last instalment falling due in year 2022-23.		500.00	(0.12)	499.88
equated annual instalments with moratorium period	First pari passu charge over book debts/ receivables/ loan portfolio/ all current assets (inculding investments in liquid mutual fund inculding cash & cash equivalents).	3,000.00	(5.43)	2,994.57
		3,000.00	(5.18)	2,994.82
		5,000.00	(0.58)	4,999.42
Union Bank of India: This loan is repayable in 2 equated annual instalments with moratorium period of 48 months from the date of disbursement. Loan repayment commencing from June 2022 with last instalment falling due in year 2023-24.		1,500.00	(2.09)	1,497.91

Borrowings (other than debt securities) (at amortised cost) (continued):

		As at 31 March 2021		
Particulars	Security	Amount	Impact of interest	Total outstanding
			accrued and Ind AS	amount
	1	153.85	(0.06)	153.79
National Bank for Agriculture and Rural Development: This loan is repayable in five years with instalments of ₹ 7,500.00 lakh each to be paid for the first six instalments and instalments of ₹ 1,000.00 lakh each to be paid for the last five instalments. Loan repayment commencing from January 2019 with last instalment falling due in year 2023-24.		1,250.00	19.78	1,269.78
National Bank for Agriculture and Rural Development: This loan is repayable in five years with instalments of ₹ 4,500.00 lakh each to be paid for the first six instalments and instalments of ₹ 600.00 lakh each to be paid for the last first instalments. Loan repayment commencing from July 2019 with last instalment falling due in year 2024-25.		1,200.00	18.21	1,218.21
Development: This loan is repayable in five years with instalments of ₹ 5,460.00 lakh each to be paid for the first six instalments and instalments of ₹ 728.00 lakh each to be paid for the last five instalments. Loan repayment commencing from July 2019 with last instalment falling due in year 2024-25.		1,456.00	22.13	1,478.13
	First pari passu charge over loans and advances, receivables & other current assets (including cash & cash equivalents and investments in debt mutual funds).	750.00	(3.01)	746.99
National Bank for Agriculture and Rural Development: This loan is repayable in 20 equated quaterly instalments Loan repayment commencing from March 2021 with last instalment falling due in year 2025-26.		1,900.00	(8.04)	1,891.96
Total		19,709.85	35.61	19,745.46

		As at 31 March 2020			
Particulars	Security	Amount	Impact of interest	Total outstanding	
			accrued and Ind AS	amount	
Canara Bank (eSyndicate Bank): This loan is repayable in 16 quarterly equated instalments with moratorium period of 12 months from the date of disbursement. Loan repayment commencing from December 2018 with last instalment falling due in year 2022-23.		625.00	(0.33)	624.67	
equated annual instalments with moratorium period	First pari passu charge over book debts/ receivables/ loan portfolio/ all current assets (inculding investments in liquid mutual fund inculding cash & cash equivalents).		(10.84)	2,989.16	
		3,000.00	(10.36)	2,989.64	

Dhani Loans and Services Limited (Formerly known as Indiabulls Consumer Finance Limited) Annexure - V

Borrowings (other than debt securities) (at amortised cost) (continued):

			As at 31 March 2020	020	
Particulars	Security	Amount	Impact of interest	Total outstanding	
		5,000.00	accrued and Ind AS (1.18)	amount 4,998.82	
Union Bank of India: This loan is repayable in 2 equated annual instalments with moratorium period of 48 months from the date of disbursement. Loan repayment commencing from June 2022 with last instalment falling due in year 2023-24.		1,500.00	(3.31)	1,496.69	
		461.54	(0.67)	460.87	
quarterly instalments which shall commence from	First Pari passu charge on loans receivables, & all current assets (inculidng cash and cash equivalents) of the company, both present and future, and on present and future loan asset of the compay	1,000.00	(10.01)	989.99	
<u>IndusInd</u> <u>Bank</u> : This loan is repaid in one instalment in September 2020.	First Pari passu charge on loans receivables, & all current assets (inculidng cash and cash equivalents) of the company, both present and future, and on present and future loan asset of the compay.	3,000.00	(57.82)	2,942.18	
	Pari Pasu charge on all standard current and future book debts and receivables of the company with (including cash & cash equivalents).	3,888.89	(8.26)	3,880.63	
National Bank for Agriculture and Rural Development: This loan is repayable in five years with instalments of ₹ 7,500.00 lakh each to be paid for the first six instalments and instalments of ₹ 1,000.00 lakh each to be paid for the last first linstalments. Loan repayment commencing from January 2019 with last instalment falling due in year		2,750.00	42.99	2,792.99	
Development: This loan is repayable in five years with instalments of ₹ 4,500.00 lakh each to be paid for the first six instalments and instalments of ₹ 600.00 lakh each to be paid for the last five instalments. Loan repayment commencing from July 2019 with last instalment falling due in year 2024-25.		2,100.00	31.06	2,131.06	
National Bank for Agriculture and Rural Development: This loan is repayable in five years with instalments of ₹ 5,460.00 lakh each to be paid for the first six instalments and instalments of ₹ 728.00 lakh each to be paid for the last five instalments. Loan repayment commencing from July 2019 with last instalment falling due in year 2024-25.		2,548.00	38.14	2,586.14	
	Pari Pasu charge on all standard current and future book debts and receivables of the company inculding other current assets	600.00	5.45	605.45	
	First pari passu charge over loans and advances, receivables & other current assets (including cash & cash equivalents and investments in debt mutual funds).	750.00	(4.72)	745.28	
Total		30,223.43	10.14	30,233.57	

Dhani Loans and Services Limited (Formerly known as Indiabulls Consumer Finance Limited) Annexure - V

Borrowings (other than debt securities) (at amortised cost) (continued):

		As at		
Particulars	Security	Amount	Impact of interest	Total outstanding
RBL Bank : this loan is repayable in 13 quarterly	Pari passu charge on loans and advances, receivables &		accrued and Ind AS	amount
	current assets (inculidng cash and cash equivalents &			
2017 with last instalment falling due in year 2019-20.	investment in debt mutual fund).	269.23	(0.64)	268.59
1	First pari passu charge over standard receivables and			
repayable in 16 quarterly equated instalments with				
moratorium period of 12 months from the date of disbursement. Loan repayment commencing from				
December 2018 with last instalment falling due in				
year 2022-23.		875.00	(0.63)	874.37
Indian Overseas Bank: This loan is repayable in 2	First pari passu charge over book debts/ receivables/ loan			
	portfolio/ all current assets (inculding investments in			
	liquid mutual fund inculding cash & cash equivalents).			
repayment commencing from September 2021 with		3,000.00	(16.28)	2,983.72
last instalment falling due in year 2022-23. Bank of Baroda (eVijava Bank) : This loan is	First pari passu charge over receivables & current assets	3,000.00	(10.20)	2,703.72
	(including cash & cash equivalents and investments).			
moratorium period of 48 months from the date of				
disbursement. Loan repayment commencing from				
September 2021 with last instalment falling due in				
year 2022-23.	T'	3,000.00	(15.55)	2,984.45
equated annual instalments with moratorium period	First pari passu charge over receivables & current assets (including cash & cash equivalents and investments).			
of 36 months from the date of disbursement. Loan	1, ,			
repayment commencing from September 2021 with				
last instalment falling due in year 2022-23.		5,000.00	(1.79)	4,998.21
Union Bank of India: This loan is repayable in 2	First pari passu charge on standard receivables and			
equated annual instalments with moratorium period	current assets.			
of 48 months from the date of disbursement. Loan				
repayment commencing from June 2022 with last		1,500.00	(0.04)	1,499.96
instalment falling due in year 2023-24.	Pari passu charge on loans and advances, receivables &	1,500.00	(0.04)	1,455.50
quarterly instalments with first instalment due at the				
end of 3 months from the date of disbursement. Loan				
repayment commencing from September 2018 with				
last instalment falling due in year 2021-22.		769.23	(2.03)	767.20
	Pari passu charge on loans and advances, receivables &			
	current assets (inculidng cash and cash equivalents &			
end of 3 months from the date of disbursement. Loan repayment commencing from September 2017 with	l '			
last instalment falling due in year 2020-21.		942.31	(1.59)	940.72
	First Pari passu charge on loans receivables, & all current		,	
quarterly instalments which shall commence from	assets (inculidng cash and cash equivalents) of the			
the quarter end during which the limit is disbursed.	company, both present and future, and on present and			
Loan repayment commencing from December 2018	future loan asset of the compay	1.000.07	(20.44)	1 (20 22
with last instalment falling due in year 2021-22.	First Pari passu charge on loans receivables, & all current	1,666.67	(28.44)	1,638.23
instalment in September 2019.	assets (inculiding cash and cash equivalents) of the	3,000.00	0.74	3,000.74
	Pari Pasu charge on all standard current and future book	-,		-,
	debts and receivables of the company with (including cash			
Loan repayment commencing from May 2019 with	& cash equivalents).			
last instalment falling due in year 2020-21.		10,000.00	(81.56)	9,918.44
	First pari passu charge on all present and future debt			
Development : This loan is repayable in five years				
with instalments of ₹ 7,500.00 lakh each to be paid for the first six instalments and instalments of ₹				
1,000.00 lakh each to be paid for the last five				
instalments. Loan repayment commencing from				
January 2019 with last instalment falling due in year		4,250.00	60.58	4,310.58
	First pari passu charge on all present and future debt			
Development : This loan is repayable in five years with instalments of ₹ 5,460.00 lakh each to be paid				
for the first six instalments and instalments of ₹				
728.00 lakh each to be paid for the last five				
instalments. Loan repayment commencing from July				
2019 with last instalment falling due in year 2024-25.		3,640.00	(6.52)	3,633.48
	Pari Pasu charge on all standard current and future book			
repaid in one instalment in Sep' 2019.	debts and receivables of the company inculding other	10,000.00	(8.15)	9,991.85
* *	First pari passu charge over loans and advances, receivables & other current assets (including cash & cash			
3rd, 4th and 5th year after a moratorium period of 24				
months.		750.00	(6.44)	743.56
	First pari passu charge on standard receivables and		(' /	
equated annual instalments with moratorium period				
of 48 months from the date of disbursement. Loan				
repayment commencing from June 2022 with last		1 500.00	(4 = 4)	1.405.47
instalment falling due in year 2023-24.		1,500.00	(4.54)	1,495.46
		50,162.44	(112.88)	50,049.56

Dhani Loans and Services Limited (Formerly known as Indiabulls Consumer Finance Limited)

Summary of significant accounting policies and other explanatory information to Reformatted Consolidated Ind AS Financial Information

(All amounts are in Indian Rupees in million unless stated otherwise)

Borrowings (other than debt securities) (at amortised cost) (continued):

- (a) Interest rate on term loans varies from 8.15% to 10.75% per annum (31 March 2020 8.70% to 10.75% per annum and 31 March 2019 8.90% to 10.75% per annum).
- (ii) Loan from related party carries rate of interest range between 8.25% per annum to 10.00% per annum and shall be repaid within 2 year to 5 years as per the terms of the agreement.

(iii) Loans repayable on demand from banks includes:

Particulars	As at 31 March 2021	As at 31 March 2020	As at 31 March 2019
Yes bank: This Cash credit facility is repayable on demand by the issuer bank. Pari passu charge on loans and advances, receivables & current assets (inculiding cash and cash equivalents & investment in debt mutual fund).	-	250.77	250.78
RBL Bank Limited: This Working capital demand loan is repayble between 7 days to 6 Months. Pari passu charge on loans and advances, receivables & current assets (inculiding cash and cash equivalents & investment in debt mutual fund).	50.00	-	-
Total	50.00	250.77	250.78

Interest rate on loans repayable on demand from banks are 9.80% per annum (31 March 2020 - 9.50% per annum and 31 March 2019 - 9.50% per annum).

(iv) The overdraft from bank are secured against pledge of fixed deposits of the Group (31 March 2019: pledge of fixed deposits and corporate guarantee of the Ultimate Holding Company) and carry interest rates of 9.30% per annum (31 March 2020: 9.30% per annum and 31 March 2019: 5.50% per annum). The overdraft from bank is repayable on demand.

There is no default as on the Balance Sheet date in repayment of the respective loan or interest amounts.

- (v) Vehicle loans are secured against hypothecation of the vehicles purchased. The rate of interest of such term loans ranges between 8.75% to 10.30% per annum (as at 31 March 2020: 8.50% to 10.30% per annum and 31 March 2019: 7.75% to 10.30% per annum). The loans are repayable in equated monthly installments of 5 years. There are no continuing defaults as on the balance sheet date in repayment of the loans or interest amounts.
- (vi) Interest accrued on borrowings other than debt securities amounting to ₹137.92 millions and ₹80.80 millions has been re-grouped from other financial liabilities to Borrowings (other than debt securities) for the FY 2019-20 and FY 2018-19 respectively.

(vii) Securitisation liabilities:

In the course of its finance activity, the Company makes transfers of financial assets, where legal rights to the cash flows from the asset are passed to the counterparty and where the Company retains the rights to the cash flows but assumes a responsibility to transfer them to the counterparty. Securitisation liabilities includes following arrangements:

Particulars	As at	As at	As at
	31 March 2021	31 March 2020	31 March 2019
ICICI Bank	439.39	1,732.69	4,082.85
IDFC first bank	3,346.86	6,785.25	-
Axis Bank	297.62	697.67	-
Total	4,083.87	9,215.61	4,082.85

Interest rate on securitisation liabilities varies from 10.00% to 12.06% per annum (31 March 2020 - 10.00% to 12.06% per annum and 31 March 2019 - 10.00% to 12.06% per annum).

Note - 23 Lease Liabilities

	As at	As at	As at
	31 March 2021	31 March 2020	31 March 2019
Lease liabilities (refer note - 46)	1,339.87	2,410.77	-
	1,339.87	2,410.77	-

Annexure - V

Summary of significant accounting policies and other explanatory information to Reformatted Consolidated Ind AS Financial Information

(All amounts are in Indian Rupees in million unless stated otherwise)

Note - 24

Other financial liabilities

	As at	As at	As at
	31 March 2021	31 March 2020	31 March 2019
Temporary overdraft (refer 'i' below)	-	1,089.83	4,050.18
Interest accrued on assigned loan	390.20	281.09	-
Expenses payable	178.71	143.68	-
Payable to directors	-	-	108.90
Others:			
- Amount payable on assigned/securitised loans (refer 'ii' below)	2,848.96	-	-
- Amount held on behalf of agents for remittance business	1.13	-	-
- Amount held on behalf of merchants from digital wallet business	38.29	-	-
- Other payable	422.38	269.70	136.90
	3,879.67	1,784.30	4,295.98

- (i) Temporary overdraft as per books represent cheques issued in excess of funds in the bank
- (ii) Amount payable on assigned/securitised loans represent the amount collected on sale down portfolio where cash flows are require to pass to the counterparty either through direct assignment or pass through credit.
- (iii) Interest accrued on debt securities and borrowings (other than debt securities) for the FY 2019-20 and FY 2018-19 have been re-grouped from Other financial liabilities to Debt Securities (refer note no. 21 (i)) and Borrowing (other than debt securities) (refer note no. 22 (vi)).

Note - 25

Current tax liabilities (net)

	As at	As at	As at
	31 March 2021	31 March 2020	31 March 2019
Provision for taxation	3.80	-	-
(Net of advance tax including tax deducted at source)			
	3.80	-	-

Note - 26

Provisions

	As at	As at	As at
	31 March 2021	31 March 2020	31 March 2019
Provision for employee benefits:			
Provision for gratuity (refer note 50 (ii))	154.21	173.86	101.68
Provision for compensated absences	75.15	93.61	34.60
For others			
Provision for contingencies*	-	0.99	223.66
	229.36	268.46	359.94

* Disclosure under Ind AS - 37 "Provisions, Contingent Liabilities and Contingent Assets": Movements in provision for contingencies during the financial year, are set out below:

Particulars	Amount
Balance as at 1 April 2018	137.79
Additional provision recognised	221.22
Amounts used during the year	(135.35)
Balance as at 31 March 2019	223.66
Additional provision recognised	-
Amount used during the year	(222.67)
Balance as at 31 March 2020	0.99
Additional provision recognised	-
Amount used during the year	(0.99)
Balance as at 31 March 2021	-

Note - 27

Other non-financial liabilities

	As at	As at	As at
	31 March 2021	31 March 2020	31 March 2019
Lease equalisation reserve	-	-	31.45
Payable to Ultimate Holding Company of Group for purchase of shares	-	-	55.00
Advance from customers	102.35	117.04	107.82
Statutory liabilities	81.25	499.35	232.70
	183.60	616.39	426.97

Annexure - V

Summary of significant accounting policies and other explanatory information to Reformatted Consolidated Ind AS Financial Information (All amounts are in Indian Rupees in million unless stated otherwise)

Note - 28

Equity share capital

	As	As at 31 March 2021		As at 31 March 2020		As at	
	31 Marc					1 2019	
	No. of shares	Amount	No. of shares	Amount	No. of shares	Amount	
(i) Authorised							
Equity shares of face value of ₹ 10 each	80,000,000	800.00	80,000,000	800.00	80,000,000	800.00	
	80,000,000	800.00	80,000,000	800.00	80,000,000	800.00	

(ii) Issued, subscribed and paid up

	As	As at 31 March 2021		As at 31 March 2020		at
	31 Marc					n 2019
	No. of shares	Amount	No. of shares	Amount	No. of shares	Amount
Issued, subscribed and fully paid up:						
Equity shares of face value of ₹ 10 each	61,188,000	611.88	61,188,000	611.88	61,188,000	611.88
	61,188,000	611.88	61,188,000	611.88	61,188,000	611.88

(iii) Reconciliation of the number of shares and amount outstanding at the beginning and at the end of the financial year:

Equity shares

	For the year ended		For the year ended		For the year ended		
	31 Marc	31 March 2021		31 March 2020		31 March 2019	
	No. of shares	Amount	No. of shares	Amount	No. of shares	Amount	
Balance at the beginning of the year	61,188,000	611.88	61,188,000	611.88	24,551,565	245.52	
Add: Issued during the year		-	-	-	36,636,435	366.36	
Balance at the end of the year	61,188,000	611.88	61,188,000	611.88	61,188,000	611.88	

(iv) Terms/rights attached to equity shares

The Company has only one class of equity shares having a par value of ₹ 10 per share. Each holder of equity shares is entitled to one vote per share. In the event of liquidation of the company, the holders of equity shares will be entitled to received remaining assets of the company, after distribution of all preferential amounts. The distribution will be in proportion to the number of equity shares held by the shareholders.

(v) Shares held by shareholders each holding more than 5% shares and holding company:

No. of shareholders	As at 31 M	farch 2021	As at 31 March 2020		As at 31 March 2019	
140. 01 Shareholders	No. of shares	% of holding	No. of shares	% of holding	No. of shares	% of holding
Dhani Services Limited (formerly, Indiabulls Ventures	61,188,000	100%	61,188,000	100%	61,188,000	100%
Limited) and its nominees						

As per records of the Company, including its register of shareholders/members and other declarations received from shareholders regarding beneficial interest, the above shareholding represents both legal and beneficial ownerships of shares.

(vi) The Company has not issued any bonus shares during the current year and five years immediately preceding current year.

(vii) There are no shares issued pursuant to contract without payment being received in cash, allotted as fully paid up by way of bonus issue and bought back during the last five years.

(Ultimate Holding Company)

	A	As at			As at	
	31 Mar	ch 2021	31 March 20	20	31 March 2019	
	No. of shares	Amount (Rs.)	No. of shares	Amount (Rs.)	No. of shares	Amount (Rs.)
A. Authorised						
Preference Shares of face value of ₹ 10 each	5,500,000	55.00	5,500,000	55.00	5,500,000	55.00
	5,500,000	55.00	5,500,000	55.00	5,500,000	55.00
B. Issued, subscribed and paid up						
Compulsorily convertible preference shares of face value of $\overline{\mathbf{x}}$ 10 each	-	-	-	-	-	-
	-	-	-	-	-	-

C. Reconciliation of the compulsory convertible preference shares outstanding at the beginning and at the end of the reporting year

		As at		As at		As at					
		31 March 2021		31 March 2021		31 March 2020		31 March 2020		31 Marc	h 2019
	No. of	shares Amo	ount (Rs.)	No. of shares	Amount (Rs.)	No. of shares	Amount (Rs.)				
Balance at the beginning of the year		-	-	-	-	5,500,000	55.00				
Add: Issued during the year		-	-	-	-	-	-				
Less: Adjusted during the year*		-	-	-	-	(5,500,000)	(55.00)				
Balance at the end of the year		-	-	-	-	-	-				

^{*} During the year ended 31 March 2019, the Company had modified the terms of these convertible preference shares from being compulsorily convertible to optionally convertible on 12 March 2019. Later on, these preference shares were redeemed on 15 March 2019 at the transaction value.

$D.\ Terms/rights\ attached\ to\ equity\ shares/\ compulsory\ convertible\ preference\ shares$

The Company has only one class of preference shares having a par value of Rs. 10 per share. These can be converted in equity shares at any time up to 20 years from date of issuance. These shares carry 0.001% as dividend percentage which is to be paid as and when declare and approve by Board of directors.

 $E.\ No\ preference\ shares\ have\ been\ bought\ back\ during\ the\ period\ of\ five\ years\ immediately\ preceding\ 31\ March\ 2021.$

F. No preference shares have been issued for consideration other than cash during the period of five years immediately preceding 31 March 2021.

(Formerly known as Indiabulls Consumer Finance Limited)

Annexure - V

Summary of significant accounting policies and other explanatory information to Reformatted Consolidated Ind AS Financial Information (All amounts are in Indian Rupees in million unless stated otherwise)

Note - 30 Other equity

	As at 31 March 2021	As at 31 March 2020	As at 31 March 2019
Reserve fund	1,327.00	1,327.00	1,218.49
Capital reserve	(627.68)	(627.68)	-
Securities premium	37,026.48	37,026.48	37,053.44
Capital redemption reserve	10.00	10.00	10.00
Debenture redemption reserve	-	-	41.65
Other component equity	64.36	64.36	-
Deemed equity contribution by Ultimate Holding Company of Group	146.12	136.74	122.57
General reserve	70.19	70.19	81.58
Share options outstanding account	293.00	659.47	593.14
Retained earnings	1,305.50	2,071.78	4,743.54
Change in fair value of loan assets through other comprehensive income	52.54	79.25	-
Equity attributable to the owners of the Holding Company	39,667.51	40,817.59	43,864.41
Total non- controlling interest	651.20	1,164.28	0.50
Total other equity	40,318.71	41,981.87	43,864.91

Nature and purpose of other reserves:

Reserves fund

The reserve is created as per the provision of Section 45(IC) of Reserve Bank of India Act, 1934. This is a restricted reserve and no appropriation can be made from this reserve fund except for the purpose as may be prescribed by Reserve Bank of India.

Capital reserve represents reserves created pursuant to the business combination upto year end.

Securities premium

Securities premium represents premium received on issue of shares. The account can be utilised in accordance with the provisions of the Companies Act 2013.

The same had been created in accordance with provisions of the Companies Act 2013 on account of redemption of preference shares.

The Companies Act 2013 requires Companies that issue debentures to create as debenture redemption reserve from annual profits until such debentures are redeemed. The Company is required to transfer a specified percentage (as provided in the Companies Act, 2013) of the outstanding redeemable debentures to debenture redemption reserve. However, pursuant to the Companies (Share Capital and Debentures) Amendment Rules, 2019 notified on 16 August 2019 by Ministry of Corporate Affairs (MCA), debenture redemption reserve is not required for debentures issued by All India Financial Institutions regulated by Reserve Bank of India and Banking Companies for both public as well as privately placed debentures.

Change in fair value of loan assets through other comprehensive income

This reserve has been created aginst change in business model for loan against property ("LAP"), business installments loan and personal loan from " hold to collect" to "hold to collect and sale"

General reserve

The Group is required to create a general reserve out of the profits when the Group declares dividend to shareholders.

Share option outstanding account

The reserve is used to recognise the fair value of the options issued to employees of the Company under Ultimate Holding Company of Group ESOP's plan.

Equity instruments through other comprehensive income

This represents the cumulative gains and losses arising on the fair valuation of equity instruments measured at fair value through other comprehensive income.

Deemed equity contribution by Ultimate Holding Company of Group

The reserve has been created against initial measurement of financial guarantee (given by Ultimate Holding Company of Group) at fair value.

Other component of equity

The reserve has been created against excercised amount of employee stock option (issued by Ultimate Holding Company of Group).

Retained earnings

Retained earnings represents surplus / accumulated earning of the Group and are available for distribution to shareholders

Annexure - V

Note - 31 Interest income

	For the year ended 31 March 2021	For the year ended 31 March 2020	For the year ended 31 March 2019
On financial assets measured at amortised cost -			
- Interest on loans	7,486.89	17,204.03	14,588.77
- Interest on deposits with banks	256.75	233.50	75.36
- Other interest income	703.88	563.78	174.95
	703.66	363.76	174.93
On financial assets measured at fair value through profit or loss - Interest income from investments			
- Bonds		(2.01	85.61
	-	63.81	85.61
- Alternative fund	2.92	-	
- Commercial paper	-	120.06	17.42
- Commercial deposits	<u> </u>	34.57	10.08
Total	8,450.44	18,219.75	14,952.19
Note - 32			
Dividend income	F (h 4-4	For the second of	For the year ended
	For the year ended 31 March 2021	For the year ended 31 March 2020	31 March 2019
Dividend on investments	_	493.49	253.48
Total		493.49	253.48
Note - 33			
Fees and commission income			
	For the year ended	For the year ended	For the year ended
	31 March 2021	31 March 2020	31 March 2019
Commission and brokerage income	196.73	334.20	906.10
Subscription income	253.90	-	
Foreclosure fees and other related income	581.45	913.86	1,183.31
Management fee	16.73	24.01	5.19
Remittance and marchant program	0.33	12.90	-
Digital wallet program	680.86	612.59	_
Total	1,730.00	1,897.56	2,094.60
Note - 34			
Net gain on fair value changes			
	For the year ended 31 March 2021	For the year ended 31 March 2020	For the year ended 31 March 2019
Net gain/(loss) on financial instruments at fair value through profit or loss			
On trading portfolio			
- Gain/(loss) on sale of investments/mutual fund	306.45	38.14	119.20
- Gain/(loss) on Derivatives		(25.58)	(65.41)
Total net gain on fair value changes	306.45	12.56	53.79
Fair value changes			
- Realised gain	293.42	9.59	46.37
- Unrealised gain	13.03	2.97	7.42
Total net gain on fair value changes	306.45	12.56	53.79
Note - 35			
Net gain on derecognition of financial assets	_		F (1
	For the year ended 31 March 2021	For the year ended 31 March 2020	For the year ended 31 March 2019
Gain on sale of loan portfolio through assignment	1,001.78	6,166.90	315.80
Gain on derecognition of financial instruments	2.77	-	9.96
	1,004.55	6,166.90	325.76
	1,004.33	0,100.70	323.70

Annexure - V

Summary of significant accounting policies and other explanatory information to Reformatted Consolidated Ind AS Financial Information (All amounts are in Indian Rupees in million unless stated otherwise)

Note - 36 Other income

	For the year ended	For the year ended	For the year ended
	31 March 2021	31 March 2020	31 March 2019
Net gain on ineffective portion of hedges	-	-	19.61
Excess provisions written back	91.18	19.58	52.49
Profit on sale of property, plant and equipment (net)	-	0.10	-
Gain on modification/derecognition of right of assets	113.73	-	-
Reimbursement of common expenses	69.87	26.32	-
Miscellaneous income	0.72	0.55	0.37
Total	275.50	46.55	72.47

Note - 37 Finance costs

	For the year ended	For the year ended	For the year ended
	31 March 2021	31 March 2020	31 March 2019
Interest on borrowings			
- Term loans	2,400.34	4,216.50	3,601.10
- Inter-corporate loans	222.03	1,395.65	1,234.84
- Bank overdraft	21.25	118.95	93.24
- Vehicle loan	0.25	0.54	1.00
Interest on debt securities			
- Commercial papers	-	157.98	960.32
- Interest on non convertible debentures	1,004.48	1,266.74	133.56
Other interest expense			
- Liability against securitised assets	752.39	1,145.15	99.09
- Liability against leases	168.71	258.11	-
- Taxes	6.18	0.22	3.03
Other borrowing costs	9.37	17.42	153.99
Total	4,585.00	8,577.26	6,280.17

Note - 38

Fees and commission expense

	For the year ended	For the year ended	For the year ended
	31 March 2021	31 March 2020	31 March 2019
Commission expense	9.50	10.77	24.91
Digital wallet expenses	509.75	272.31	-
Total	519.25	283.08	24.91

Note - 39

Impairment on financial assets

	For the year ended	For the year ended	For the year ended
	31 March 2021	31 March 2020	31 March 2019
Impairment allowances on loans	(451.45)	4,350.41	1,030.13
Impairment allowances on trade receivables and others	30.00	802.06	3.43
Impairment allownaces on interest spread on assigned assets	(28.01)	191.57	-
Impairment allowances - security receipts	177.27	-	-
Loans, trade receivable and other financial assets write off	2,113.39	3,620.94	-
Investments written off	-	-	1.50
Total	1,841.20	8,964.98	1,035.06

Note - 40

Employee benefits expenses

	For the year ended 31 March 2021	For the year ended 31 March 2020	For the year ended 31 March 2019
Salaries and wages	3,318.26	4,066.91	2,294.59
Contribution to provident fund and other funds	70.80	54.61	37.57
Share based payments expense to employees	(62.07)	150.46	345.65
Staff welfare expenses	7.06	78.99	45.79
Total	3,334.05	4,350.97	2,723.60

(Formerly known as Indiabulls Consumer Finance Limited)

Annexure - V

Summary of significant accounting policies and other explanatory information to Reformatted Consolidated Ind AS Financial Information (All amounts are in Indian Rupees in million unless stated otherwise)

Note - 41

Depreciation, amortisation and impairment

	For the year ended	For the year ended	For the year ended
	31 March 2021	31 March 2020	31 March 2019
Depreciation on property, plant and equipment (refer note 16A)	171.40	148.69	83.50
Amortisation on intangible assets (refer note 16E)	250.80	412.02	145.08
Impairment of intangible assets (refer note 16E)	2.76	1.38	-
Depreciation on right-of-use assets (refer note 16B)	309.23	434.64	-
Total	734.19	996.73	228.58

Note - 42 Other expenses

Other expenses	For the year ended 31 March 2021	For the year ended 31 March 2020	For the year ended 31 March 2019
Rent	51.20	32.41	317.04
Rates and taxes	8.80	29.11	8.48
Office maintenance	89.59	129.12	101.16
Repairs and maintenance - others	9.90	10.66	15.63
Travelling and conveyance	136.24	129.47	55.65
Communication costs	66.36	190.58	157.64
Printing and stationery	7.64	25.55	20.87
Software expenses	156.99	174.33	122.31
Electricity expenses	23.94	45.91	29.25
Legal and professional charges	540.73	2,488.38	1,190.35
Bank charges	267.57	242.21	36.31
Insurance	2.25	8.85	-
Web hosting expenses	27.64	5.14	3.71
Recruitment expenses	-	-	2.18
Business promotion	366.48	498.78	122.15
Corporate social responsibility expenses (refer note- 49)	66.65	62.66	28.41
Loss on modification of financial assets	104.85	140.19	-
Loss on sale/scrapping of property, plant and equipment	74.24	-	-
Miscellaneous expenses	1.13	32.08	1.73
Total	2,002.20	4,245.43	2,212.87

Note - 43

1ax expense			
	For the year ended	For the year ended	For the year ended
	31 March 2021	31 March 2020	31 March 2019
Current tax			
Income tax for current year	420.72	118.13	1,555.84
Deferred tax			
Deferred tax credit	(511.41)	(325.50)	(154.18)
Income tax expense reported in the statement of profit and loss	(90.69)	(207.37)	1,401.66

The major components of tax expense and its reconciliation to expected tax expense based on the enacted tax rate applicable to the Company is 25.17% (31 March 2020: 25.17% and 31 March 2019: 29.12%) and the reported tax expense in statement of profit and loss are as follows:

	For the year ended	For the year ended	For the year ended
	31 March 2021	31 March 2020	31 March 2019
Reconciliation of effective tax rate			
Accounting loss before tax expense	(1,248.95)	(581.64)	5,247.10
Income tax rate	25.17%	25.17%	29.12%
Expected tax expense	(314.34)	(146.39)	1,527.97
Tax effect of adjustments to reconcile expected income tax expense to reported income tax	x expense:		
Tax impact on items exempt under income-tax	(61.11)	(117.27)	(157.11)
Tax impact on deductions allowed under income-tax	36.62	(3.44)	13.03
Tax impact of permanent differences	99.88	21.11	56.05
Income chargeable under capital gain (difference of tax rates)	(79.33)	29.61	(145.99)
Earlier years tax adjustments (net)	0.26	0.10	0.02
Tax losses for which no deferred tax was recognised	176.32	138.79	44.36
Tax impact of difference in tax rate on certain items	(9.85)	(87.93)	63.26
Others	60.86	(41.95)	0.08
Income-tax expense	(90.69)	(207.37)	1,401.67

Dhani Loans and Services Limited (Formerly known as Indiabulls Consumer Finance Limited) Annexure - V

Summary of significant accounting policies and other explanatory information to Reformatted Consolidated Ind AS Financial Information (All amounts are in Indian Rupees in million unless stated otherwise)

Note - 44 Earnings per equity share

	For the year ended 31 March 2021	For the year ended 31 March 2020	For the year ended 31 March 2019
Loss available for equity shareholders	(1,115.91)	(414.77)	3,845.16
Basic/diluted earnings per equity share: Weighted average number of equity shares used for computing basic earnings per equity share Effect of dilution:	61,188,000	61,188,000	50,346,686
Add: Preference shares* Weighted average number of equity shares used in computing diluted earnings per equity share	61,188,000	61,188,000	5,500,000 55,846,686
Face value of equity share (₹) Earnings per equity share -	10.00	10.00	10.00
- Basic (₹) - Diluted (₹)	(18.24) (18.24)	(6.78) (6.78)	76.37 68.85

^{*} During the year ended 31 March 2019, the Holding Company modified the terms of these convertible preference shares from being compulsorily convertible to optionally convertible on 12 March 2019. Later on these preference shares were redeemed on 15 March 2019 at the transaction value.

(Formerly known as Indiabulls Consumer Finance Limited)

Annexure - V

Summary of significant accounting policies and other explanatory information to Reformatted Consolidated Ind AS Financial Information (All amounts are in Indian Rupees in million unless stated otherwise)

Note 45

Business Combination

Acquisition in financial year 2019-20

I. Acquisition of Transerv Limited

On 1 April 2019, the Holding Company, has further acquired 9% shareholding in "Transerv Limited" (formerly known as Transerv Private Limited) and the Holding Company's total shareholding in Transerv Limited stood at 42%. By virtue of control as per Ind AS 110 - Consolidated Financial Statement, "Transerv Limited" has become subsidiary of the Group and same is consolidated in the consolidated financial statements for the financial year 2019-20.

Fair value of identifiable assets acquired and liabilities assumed as on the date of acquisition is as below:

Particulars		Amount
Financial assets		
Other bank balances		81.14
Trade receivables		4.54
Loans		2.13
Other financial assets		89.67
		177.48
Non-financial assets		
Current tax assets		13.06
Property, plant and equipment		0.75
Intangible assets under development		1.02
Other intangibles		617.35
Other non-financial assets		3.77
		635.95
Total assets (A)		813.43
Financial liabilities		
Trade payables		13.03
Other payables		0.52
Other financial liabilities		149.16
		162.71
Non-financial liabilities		
Provisions		4.20
Other non-financial liabilities		3.86
		8.06
Total liabilities (B)		170.77
Fair value of identifiable net assets (C=A-B)		642.66
Less : Amount paid to obtain control	D	140.25
Less: Investment in subsidiary	E	356.76
Less : Non-controlling interest	F	363.08
Less: Deferred tax on intangible assets	G	141.24
Goodwill (D+E+F+G-C)		358.67

The resultant provisional goodwill amounts to ₹ 358.67 million. Goodwill paid reflects the premium for gaining immediate entry to wallet business with all the regulatory permits and clearances which will enable the Group to participate in the wallet business market.

Acquisition of additional interest in Transerv Limited

On 1 April 2020, the Group acquired remaining 58.00% interest in the voting shares of Transerv Limited, increasing its ownership interest to 100%. Cash consideration of ₹ 760.65 million was paid to the non-controlling shareholders. Following is a schedule of additional interest acquired in Transerv Limited:

Particulars	Amount
Cash consideration paid to non-controlling shareholders	760.65
Carrying value of the additional interest in Transerv Limited	471.02
Difference recognised as Goodwill	289.63

(Formerly known as Indiabulls Consumer Finance Limited)

Annexure - V

Summary of significant accounting policies and other explanatory information to Reformatted Consolidated Ind AS Financial Information (All amounts are in Indian Rupees in million unless stated otherwise)

Note 45

Business Combination (continued)

II. Accounting for business combination under common control

As per Ind AS 103 - Business combinations, common control business transaction includes transactions, such as transfer of subsidiaries, between entities within the Group and the business combination under common control is being accounted for using pooling of interest method.

The following accounting has been followed

- (a) The assets and liabilities of the combining entities are reflected at their carrying values.
- (b) No adjustments are made to reflect fair values, or recognise any new assets or liabilities.
- (c) The financial information in the financial statements in respect of prior periods has been as if the business combination had occurred from the beginning of the preceding period in the financial statements, irrespective of the actual date of the combination.

A Acquisition of Indiabulls Distribution Services Limited

On 26 March 2020, Indiabulls Distribution Services Limited ("IDSL") issued and allotted 308,220 equity shares to Dhani Loans and Services Limited (formerly, Indiabulls Consumer Finance Limited). After allotment of said shares DLSL holds 86.04% share of IDSL and IDSL become subsidiary of the Company. Earlier, IDSL was wholly owned subsidiary of Dhani Services Limited (formerly, Indiabulls Ventures Limited) (the Holding Company of DLSL) from the date of its incorporation and therefore it was a business combination under common control as per Appendix C of Ind AS 103. As per Ind AS 103, common control business transaction includes transactions, such as transfer of subsidiaries, between entities within the Group. As per Para 8 of Ind AS 103, the business combination under common control is being accounted for using pooling of interest method.

Particulars	Amount
Cost of acquisition	4,500.01
Carrying value of identifiable net assets	679.45
Non-controlling interest	95.53
Capital reserve	(5,179.46)
Retained earnings	593.45

Indiabulls Alternate Investments Limited (a wholly owned subsidiary of IDSL) was also acquired in the abovementioned transaction.

As per para II (c) above, for the purpose of preparation of consolidated financial statements, the financial statements of previous period is and these entities are included in the consolidated financial statements when they came under common control. Therefore, IDSL is included in the financials from the start of the prior period 1 April 2018.

B Acquisition of Indiabulls Investment Advisors Limited

On 20 March 2020, Dhani Loans and Services Limited (formerly, Indiabulls Consumer Finance Limited) acquired 100% shares of Indiabulls Investment Advisors Limited ("IIAL") from Dhani Services Limited (formerly, Indiabulls Ventures Limited) (the Holding Company of DLSL). IIAL was wholly owned subsidiary of Dhani Services Limited (formerly, Indiabulls Ventures Limited) from the date of its incorporation and therefore it was a business combination under common control as per Appendix C of Ind AS 103. As per Ind AS 103, common control business transaction includes transactions, such as transfer of subsidiaries, between entities within the Group. As per Para 8 of Ind AS 103, the business combination under common control is being accounted for using pooling of interest method.

Particulars	Amount
Consideration transferred	55.00
Carrying value of identifiable net assets	(358.35)
Capital reserve	(413.35)
Retained earnings	(414.49)

As per para II (c) above, for the purpose of preparation of consolidated financial statements, the financial statements of previous period is and these entities are included in the consolidated financial statements when they came under common control. Therefore, IIAL is included in the financials from the start of the prior period 1 April 2018.

Dhani Loans and Services Limited (Formerly known as Indiabulls Consumer Finance Limited)

Summary of significant accounting policies and other explanatory information to Reformatted Consolidated Ind AS Financial Information

(All amounts are in Indian Rupees in million unless stated otherwise)

Note - 46 Leases

The Group has leases for office buildings. With the exception of short-term leases and leases of low-value underlying assets, each lease is reflected on the balance sheet as a right-of-use asset and a lease liability. Variable lease payments which do not depend on an index or a rate are excluded from the initial measurement of the lease liability and right of use "ROU" assets. The Group classifies its right-of-use assets in a consistent manner to its property, plant and equipment.

Each lease generally imposes a restriction that, unless there is a contractual right for the Group to sublease the asset to another party, the right-of-use asset can only be used by the Group. Some leases contain an option to extend the lease for a further term. The Group is prohibited from selling or pledging the underlying leased assets as security. For leases over office buildings and other premises the Group must keep those properties in a good state of repair and return the properties in their original condition at the end of the lease. Further, the Group is required to pay maintenance fees in accordance with the lease contracts

A Lease payments not included in measurement of lease liability

The expense relating to payments not included in the measurement of the lease liability is as follows:

Particulars	Year ended	Year ended
	31 March 2021	31 March 2020
Short-term leases	51.20	32.41

- B Total cash outflow for leases for the year ended 31 March 2021 was ₹ 368.82 Million (31 March 2020: ₹ 564.01 Million).
- C The Group has total commitment for short-term leases of ₹ Nil as at 31 March 2021 (31 March 2020: ₹ Nil).

D Maturity of lease liabilities

The lease liabilities are secured by the related underlying assets. Future minimum lease payments were as follows:

31 March 2021	Minimum lease payment due						
	Within 1 year	1 - 2 Years	2 - 3 Years	3 - 4 Years	4 - 5 Years	More than 5	Total
						years	
Lease Payment	310.25	290.24	265.67	264.19	278.01	436.20	1,844.56
Interest Expense	131.47	111.54	94.51	75.99	54.22	36.96	504.69
Net Present Value	178.78	178.70	171.16	188.20	223.79	399.24	1,339.87

31 March 2020		Minimum lease payment due					
						More than 5	Total
	Within 1 year	1 - 2 Years	2 - 3 Years	3 - 4 Years	4 - 5 Years	years	
Lease Payment	548.96	559.70	486.16	423.98	397.89	944.20	3,360.89
Interest Expense	236.33	201.28	163.58	133.49	102.45	112.99	950.12
Net Present Value	312.63	358.41	322.58	290.50	295.44	831.21	2,410.77

E Variable lease payments are expensed in the period they are incurred. Expected future cash outflow as at 31 March 2021 is of ₹ Nil (31 March 2020: ₹ Nil).

F The table below describe the nature of the Group's lease activities by type of right-of -use asset recognised on balance sheet:

Year	Right of use assets	Number of leases	Range of remaining term	Average remaining lease term	Number of leases with extension option	Number of leases with purchase option	Number of leases with termination option
As at 31 March 2021	Office Building	137	6 Month to 105	47.74 Months	-	-	137
			Month				
As at 31 March 2020	Office Building	231	2.03 Month to	81.95 Months	-	-	231
			105.53 Month				

G The total future cash outflows as at 31 March 2021 for leases that had not yet commenced is of ₹ 9.56 Million (31 March 2020: ₹ 54.36 Million).

Dhani Loans and Services Limited (Formerly known as Indiabulls Consumer Finance Limited)

Summary of significant accounting policies and other explanatory information to Reformatted Consolidated Ind AS Financial Information (All amounts are in Indian Rupees in million unless stated otherwise)

Note - 46 Leases (continued):

H Impact on transition

- 1 Effective 1 April 2019, the Group has adopted Ind AS 116 "Leases" and applied modified retrospective approach to all lease contracts existing as at 1 April 2019. On transition, the adoption of new standard resulted in recognition of lease liability of ₹ 2,314.65 Million and corresponding right of use asset of ₹ 2,338.97 Million.
- 2 For contracts in place as at 1 April 2019, Group has elected to apply the definition of a lease from Ind AS 17 and has not applied Ind AS 116 to arrangements that were previously not identified as lease under Ind AS 17.
- 3 The Group has elected not to include initial direct costs in the measurement of the right-of-use asset for operating leases in existence at the date of initial application of Ind AS 116, being 1 April 2019.
- 4 Instead of performing an impairment review on the right-of-use assets at the date of initial application, the Company has relied on its historic assessment as to whether leases were onerous immediately before the date of initial application of Ind AS 116.
- 5 On transition, for leases previously accounted for as operating leases with a remaining lease term of less than 12 months and for leases of low-value assets the Group has applied the optional exemptions to not recognise right-of-use assets but to account for the lease expense on a straightline basis over the remaining lease term.
- 6 For those leases previously classified as finance leases, the right-of-use asset and lease liability are measured at the date of initial application at the same amounts as under Ind AS 17 immediately before the date of initial application.
- $7\ \ \text{On transition to Ind AS 116 the weighted average incremental borrowing rate applied to lease liabilities recognised was 10.50\%.}$
- 8 The following is a reconciliation of total operating lease commitments at 31 March 2019 (as disclosed in the financial statements for the year ended 31 March 2019) to the lease liabilities recognised at 1 April 2019:

Particulars	Amount
Total operating lease commitments disclosed as at 31 March 2019	3,314.08
Recognition exemptions:	
Leases of low value assets	-
Leases with remaining lease term of less than 12 months	-
Variable lease payments not recognised	-
Operating lease liabilities before discounting	3,314.08
Discounting impact (using incremental borrowing rate)	(999.43)
Operating lease liabilities	2,314.65
Finance lease obligations under Ind AS 17	-
Total lease liabilities recognised under Ind AS 116 at 1 April 2019	2,314.65

The following is the movement in lease liabilities:

Particulars	Year ended	Year ended
rarticulars	31 March 2021	31 March 2020
Opening Balance	2,410.77	-
Adjustment on account of Ind AS 116	-	2,314.65
Additions	850.31	501.36
Finance cost accrued during the period	168.71	258.11
Deletion	(1,716.15)	259.58
Payment of lease liabilities	(373.77)	(922.93)
Closing Balance	1,339.87	2,410.77

(Formerly known as Indiabulls Consumer Finance Limited)

Annexure - V

Summary of significant accounting policies and other explanatory information to Reformatted Consolidated Ind AS Financial Information

(All amounts are in Indian Rupees in million unless stated otherwise)

Note - 47

A. Contingent liabilities not provided for in respect of:

Particulars	As at 31 March 2021	As at 31 March 2020	As at 31 March 2019
Claims against the group not acknowledged as debts in respect of* -			
- Cases under Income-tax Act, 1961	15.18	19.26	9.66
Total	15.18	19.26	9.66

^{*}In respect of disputes, the Company is hopeful of succeeding in appeals and does not expect any significant liabilities to materialise.

B. Commitments:

Particulars	As at	As at	As at
	31 March 2021	31 March 2020	31 March 2019
Capital commitment for purchse of property, plant and equipment (net of capital advances paid)	1,593.29	59.63	115.46

Note-48

Reconciliation of liabilities arising from financing activities

The changes in the Group's liabilities arising from financing activities can be classified as follows:

		Borrowings (other		
Particulars	Debt securities	than debt	Lease liabilities	Total
		securities)		
Balance as at 1 April 2018	3,500.00	35,973.96	-	39,473.96
Cash flows:				
- Repayment	(64,641.92)	(76,789.95)	-	(141,431.87)
- Proceeds	78,653.97	111,052.05 #	-	189,706.02
Non cash:				
- Amortisation of upfront fees and others	(163.43)	(84.31)	-	(247.74)
- Addition/(reduction) in interest accrued	41.00	80.80		121.80
Balance as at 31 March 2019	17,389.62	70,232.55	-	87,622.17
Adjustment on account of Ind AS 116	-	-	2,314.65	2,314.65
Cash flows:				
- Repayment	(13,750.00)	(59,616.18)	(564.02)	(73,930.20)
- Proceeds	4,182.03	29,766.55 #	-	33,948.58
Non cash:				
- Amortisation of upfront fees and others	187.07	64.67	-	251.74
- Addition during the year (net)	-	-	402.03	402.03
- Addition/(reduction) in interest accrued	34.06	57.12	-	91.18
- Others	-	-	258.11	258.11
Balance as at 31 March 2020	8,042.78	40,504.71	2,410.77	50,958.26
Cash flows:				
- Repayment	(5,714.50)	(31,083.85) #	(368.82)	(37,167.17)
- Proceeds	5,250.00	18,056.05	- 1	23,306.05
Non cash:				
- Amortisation of upfront fees and others	116.16	-	-	116.16
- Addition/(reduction) during the year (net)	-	-	(870.79)	(870.79)
- Addition/(reduction) in interest accrued	11.59	(71.07)	-	(59.48)
- Others	-	` - ´	168.71	168.71
Balance as at 31 March 2021	7,706.03	27,405.83	1,339.87	36,451.74

[#] This includes proceeds of ₹ nil and repayment of ₹ 8.24 million (31 March 2020: proceeds ₹ 8.24 million and repayments ₹ 8,168.77 million and 31 March 2019: proceeds ₹ 6.99 million) from bank overdraft which is considered under cash and cash equivalents in the cash flow statement.

(Formerly known as Indiabulls Consumer Finance Limited)

Annexure - V

Summary of significant accounting policies and other explanatory information to Reformatted Consolidated Ind AS Financial Information

(All amounts are in Indian Rupees in million unless stated otherwise)

Note-49

(i) Corporate social responsibility expenses

In accordance with the provisions of section 135 of the Companies Act 2013, the Board of Directors of the Company (where CSR provisions are applicable) had constituted a Corporate Social Responsibility (CSR) Committee. In terms with the provisions of the said Act, the Group was to spend a sum of ₹ 66.65 million (31 March 2020: ₹ 62.66 million and 31 March 2019: ₹ 28.41 million) towards CSR activities during the year ended 31 March 2021, 2020 and 2019. The details of amount actually spent by the Group are as follow:

Particulars	For the year ended 31 March 2021	For the year ended 31 March 2020	For the year ended 31 March 2019
(a) Gross amount required to be spent by the Group	66.65	62.66	28.41
(b) Amount spent on -			
- Construction/acquisition of any asset	-	-	-
- Any other purpose other than above*	66.65	62.66	28.41
(c) Amount unpaid	-	-	-
Total	66.65	62.66	28.41

^{*}Contribution towards donation/corpus fund paid to Indiabulls Foundation

Note - 50

Employee benefits

(i) Defined contribution plans:

The Group pays fixed contribution to provident fund at predetermined rates to a registered provident fund administered by the Government of India, which invests the funds in permitted securities. Both the Company and employees make predetermined contributions to the Provident Fund. The contributions are normally based on a certain proportion of the employee's salary. Amount of ₹ 70.80 million (31 March 2020 ₹ 54.61 million and 31 March 2019 ₹ 37.57 million) pertaining to employers' contribution to provident and other fund is recognised as an expense and included in "Employee benefits expense".

(ii) Defined benefit plans:

The Group operates unfunded gratuity plan which provides lump sum benefits linked to the qualifying salary and completed years of service with the Group at the time of separation. Every employee who has completed 5 years of continuous service is entitled to receive gratuity at the time of his retirement or separation from the organisation, whichever is earlier. The gratuity benefit that is payable to any employee, is computed in accordance with the provisions of "The Payment of Gratuity Act, 1972".

Risks associated with plan provisions

Thomas appointed with plant provisions	
Salary increases	Actual salary increases will increase the Plan's liability. Increase in salary increase rate assumption in future valuations will also increase the liability.
Investment risk	If Plan is funded then assets liabilities mismatch & actual investment return on assets lower than the discount rate assumed at the last valuation date can impact the liability.
Discount rate	Reduction in discount rate in subsequent valuations can increase the plan's liability.
Mortality & disability	Actual deaths & disability cases proving lower or higher than assumed in the valuation can impact the liabilities.
Withdrawals	Actual withdrawals proving higher or lower than assumed withdrawals and change of withdrawal rates at subsequent valuations can impact Plan's liability.

(Formerly known as Indiabulls Consumer Finance Limited)

Annexure - V

Summary of significant accounting policies and other explanatory information to Reformatted Consolidated Ind AS Financial Information

(All amounts are in Indian Rupees in million unless stated otherwise)

Note - 50

Employee benefits (continued):

Based on the actuarial valuation report, the following table sets out the status of the gratuity plan and the amounts recognized in the Group's financial statements as at balance sheet date:

a) Amount recognised in the balance sheet is as under:

Particulars	As at	As at	As at
Farticulars	31 March 2021	31 March 2020	31 March 2019
Present value of obligation	154.21	173.86	101.68
Fair value of plan assets	-	-	-
Net obligation recognised in balance sheet as provision	154.21	173.86	101.68

b) Reconciliation of present value of defined benefit obligation:

Particulars	As at 31 March 2021	As at 31 March 2020	As at 31 March 2019
Balance at the beginning of the year	173.86	101.68	54.20
Current service cost	52.43	61.05	27.30
Interest cost	10.63	8.88	4.77
Actuarial loss recognised in other comprehensive income:			
- Demographic assumptions	-	(0.12)	-
- Financial assumptions	0.10	18.96	4.22
- Experience adjustment	(60.88)	(12.31)	(5.54)
Benefits paid	(16.88)	(10.34)	(4.24)
Acquisition adjustments on acquisition of subsidiary/ transfer of employees	(5.05)	6.06	20.97
Balance at the end of the year	154.21	173.86	101.68

c) Expense recognised in profit or loss:

Particular.	For the year ended	For the year ended	For the year ended
Particulars	31 March 2021	31 March 2020	31 March 2019
Current service cost	52.43	61.05	27.30
Interest cost	10.63	8.88	4.77
Total	63.06	69.93	32.07

d) Remeasurement recognised in other comprehensive income:

Particulars	For the year ended 31 March 2021	For the year ended 31 March 2020	For the year ended 31 March 2019
Actuarial (gain)/loss on defined benefit obligations	(60.78)	6.53	(1.32)
Total	(60.78)	6.53	(1.32)

(Formerly known as Indiabulls Consumer Finance Limited)

Annexure - V

Summary of significant accounting policies and other explanatory information to Reformatted Consolidated Ind AS Financial Information

(All amounts are in Indian Rupees in million unless stated otherwise)

Note - 50

Employee benefits (continued):

e) Actuarial assumptions

The following were the principal actuarial assumptions at the reporting dates:

Particulars		As at	As at	As at	
Tanculais		31 March 2021	31 March 2020	31 March 2019	
Discount rate		6.79%	6.80%	7.65%	
Salary escalation rate		5.00%	5.00%	5.00%	
Retirement age (years)		60	60	60	
Mortality rates inclusive of provision for disability	100% of IALM	100% of IALM	100% of IALM		
		(2012 - 14)	(2012 - 14)	(2006 - 08)	
A		Withdrawal	Withdrawal	Withdrawal	
Ages		Rate (%)	Rate (%)	Rate (%)	
Up to 30 Years		3	3	3	
From 31 to 44 years		2	2	2	
Above 44 years		1	1	1	
·					
Weighted average duration		22.21	21.97	22.39	

f) Sensitivity analysis for gratuity liability

Particulars	As at 31 March 2021		As at 31 March 2020		As at 31 March 2019	
Tatticulais	Increase	Decrease	Increase	Decrease	Increase	Decrease
Present value of obligation at the end of the year	154.21	154.21	173.86	173.86	101.68	101.68
Discount rate (0.5% movement)	(12.05)	13.44	(13.70)	15.49	(6.83)	7.52
Salary escalation rate (0.5% movement)	13.61	(12.30)	15.15	(13.94)	7.70	(7.04)

Sensitivities due to mortality and withdrawals are not material and hence impact of change due to these is not calculated.

Sensitivities as to rate of increase of pensions in payment, rate of increase of pensions before retirement and life expectancy are not applicable.

g) Expected maturity analysis of the defined benefit plans in future years

Particulars	As at	As at	As at
	31 March 2021	31 March 2020	31 March 2019
Less than 1 year	1.97	2.90	2.28
Between 1-2 years	1.47	1.73	1.28
Between 2-5 years	10.05	8.33	4.26
Over 5 years	140.73	160.90	93.84
Total	154.22	173.86	101.66

100.97

100.21

82.89

Expected contribution for the next annual reporting period

(iii) Other long term employee benefit plans

The Group provides for compensated absences to its employees. The employees can carry-forward a portion of the unutilised accrued compensated absences and utilise it in future service periods or receive cash compensation on termination of employment. Since the compensated absences do not fall due wholly within twelve months after the end of the period in which the employees render the related service and are also not expected to be utilized wholly within twelve months after the end of such period, the benefit is classified as a long-term employee benefit. The Group records an obligation for such compensated absences in the period in which the employee renders the services that increase this entitlement. The scheme is unfunded and liability for the same is recognised on the basis of actuarial valuation. A provision of ₹ 15.11 million has been reversed (31 March 2020: ₹ 59.27 million and 31 March 2019: ₹ 16.31 million provision created) for the year on the basis of actuarial valuation at the year end and credit to the statement of profit and loss.

(Formerly known as Indiabulls Consumer Finance Limited)

Annexure - V

Summary of significant accounting policies and other explanatory information to Reformatted Consolidated Ind AS Financial Information

(All amounts are in Indian Rupees in million unless stated otherwise)

Note - 51

Employee stock option schemes:

The employees of the Group have been granted option as per the existing schemes of Dhani Services Limited ('the Ultimate Holding Company', 'DSL') (formerly known as Indiabulls Ventures Limited). On exercise, the employees will be allotted shares of the Ultimate Holding Company.

A. Grants during the year:

The Ultimate Holding Company has established the "Udaan Employee Welfare Trust" ("Udaan – EWT") (earlier known as Indiabulls Ventures Limited - Employees Welfare Trust" ("Trust") for the implementation and management of its employees benefit scheme viz. the "Dhani Services Limited - Employee Stock Benefit Scheme – 2019" (Scheme), for the benefit of the employees of its company and subsidiaries. Pursuant to Regulation 3(12) of the SEBI (Share Based Employee Benefits) Regulations, 2014, fully paid up equity shares of 10,400,000 lying in Trust have been appropriated towards the Scheme for grant of Share Appreciations Rights (SARs) to the employees of the Ultimate Holding company and its subsidiaries as permitted by SEBI. The Ultimate Holding company will treat these SARs as equity and therefore they will be treated as equity settled SARs and accounting has been done accordingly.

DELECOP 2000

B. Employees Stock Options Schemes:

(i) Employees Stock Option Scheme - 2008 (DSL ESOP - 2008)

	DSL ESOP - 2008				
Total options under the scheme (Nos.)		20,000			
Options granted (Nos.)	20,000,000	9,700,000 (Regrant)	500,000 (Regrant)	880,600 (Regrant)	
Vesting period and percentage	Ten years, 1st Year - 15% 2nd year to 9th year - 10% each year 10th year - 5%	Five years, 20% each year	Five years, 20% each year	Five years, 20% each year	
Vesting date	25 th January each year, commencing 25 January 2010	2 nd July each year, commencing 2 July 2017	2 nd September each year, commencing 2 September 2018	25 th March each year, commencing 25 March 2019	
Exercisable period	5 years from each vesting date	5 years from each vesting date	5 years from each vesting date	5 years from each vesting date	
Exercise price (₹)	17.40	24.15	219.65	254.85	
Outstanding at the beginning of 1 April 2018 (Nos.) Granted/ regranted during the year (Nos.) Forfeited during the year (Nos.) Exercised during the year (Nos.) Expired during the year (Nos.) Outstanding as at 31 March 2019 (Nos.) Vested and exercisable as at 31 March 2019 (Nos.) Remaining contractual life (weighted months)	1,277,866 - 406,950 - - - 870,916 870,916	9,700,000 - - - - - 9,700,000 3,880,000 66	500,000 - - - - - 500,000 100,000	880,600 - 187,000 - - - 693,600 138,720 73	
Outstanding at the beginning of 1 April 2019 (Nos.) Granted/ regranted during the year (Nos.) Forfeited during the year (Nos.) Exercised during the year (Nos.) Expired during the year (Nos.)	870,916 - - 870,916	9,700,000 - 10,000 5,050,800	500,000 - 500,000 -	693,600 - 152,000 25,800	
Outstanding as at 31 March 2020 (Nos.) Vested and exercisable as at 31 March 2020 (Nos.) Remaining contractual life (weighted months)	- - - -	4,639,200 769,200 66	- - -	515,800 192,640 73	
Outstanding at the beginning of 1 April 2020 (Nos.) Granted/ regranted during the year (Nos.) Forfeited during the year (Nos.) Exercised during the year (Nos.) Expired during the year (Nos.)	:	4,639,200 - 14,400 -	- - -	515,800 - 429,000 -	
Outstanding as at 31 March 2021 (Nos.) Vested and exercisable as at 31 March 2021 (Nos.) Remaining contractual life (weighted months)	- - -	4,639,200 2,697,000 54	- - -	515,800 - 73	

Weighted average exercise price of share during the year ended 31 March 2021: Not applicable (31 March 2020: ₹ 198.22 and 31 March 2019: Not applicable).

(Formerly known as Indiabulls Consumer Finance Limited)

Annexure - V

Summary of significant accounting policies and other explanatory information to Reformatted Consolidated Ind AS Financial Information (All amounts are in Indian Rupees in million unless stated otherwise)

Note - 51 Employee Stock Option Schemes (continued)

(ii) Employees Stock Option Scheme - 2009 (DSL - ESOP 2009)

Total options under the Scheme (Nos.)	DSL ESOP - 2009 20,000,000	DSL ESOP - 2009 20,000,000	DSL ESOP - 2009 20,000,000	DSL ESOP - 2009 20,000,000
Options granted (Nos.)	2,050,000	9,500,000 (Regrant)	10,000,000 (Regrant)	669,400 (Regrant)
Vesting period and percentage	Ten years, 10% each year	Five years, 20% each year	Five years, 20% each year	Five years, 20% each year
Vesting date	13 th April each year, commencing 13 April 2011	13 th May each year, commencing 13 May 2017	2 nd September each year, commencing 2 September 2018	25 th March each year, commencing 25 March 2019
Exercisable period	5 years from each vesting date	5 years from each vesting date	5 years from each vesting date	5 years from each vesting date
Exercise price (₹)	31.35	16.00	219.65	254.85
Outstanding at the beginning of 1 April 2018 (Nos.) Granted/ regranted during the year (Nos.)	150,000	7,152,500 -	9,970,000	669, 4 00 -
Forfeited during the year (Nos.) Exercised during the year (Nos.)	-	664,800	90,000	450,000
Expired during the year (Nos.)	-	-	-	-
Surrendered and eligible for re-grant during the year (Nos.)	-	-	-	-
Outstanding as at 31 March 2019 (Nos.)	150,000	6,487,700	9,880,000	219,400
Vested and exercisable as at 31 March 2019 (Nos.)	50,000	1,676,300	1,976,000	43,880
Remaining contractual life (Weighted Months)	60	67	77	84
Outstanding at the beginning of 1 April 2019 (Nos.)	150,000	6,487,700	9,880,000	219,400
Granted/ regranted during the year (Nos.)	-	-	- -	-
Forfeited during the year (Nos.)	100,000	165,000	195,500	40,000
Exercised during the year (Nos.) Expired during the year (Nos.)	100,000	3,225,100	852,600	40,000
Outstanding as at 31 March 2020 (Nos.)	50,000	3,097,600	8,831,900	179,400
Vested and exercisable as at 31 March 2020 (Nos.)	50,000	, , <u>-</u>	3,034,400	47,760
Remaining contractual life (Weighted Months)	60	67	67	77
Outstanding at the beginning of 1 April 2020 (Nos.) Granted/ regranted during the year (Nos.)	50,000	3,097,600	8,831,900	179,400
Forfeited during the year (Nos.)	- -	572,000	6,146,300	179,400
Exercised during the year (Nos.)	-	-	-	-
Expired during the year (Nos.)	-	-	-	-
Outstanding as at 31 March 2021 (Nos.)	50,000	2,525,600	2,685,600	-
Vested and exercisable as at 31 March 2021 (Nos.)	50,000	1,262,800	-	-
Remaining contractual life (Weighted Months)	48	55	71	-

Weighted average exercise price of share during the year ended 31 March 2021: Nil (31 March 2020: ₹ 187.29 and 31 March 2019: Not applicable)

(Formerly known as Indiabulls Consumer Finance Limited)

Annexure - V

Summary of significant accounting policies and other explanatory information to Reformatted Consolidated Ind AS Financial Information

(All amounts are in Indian Rupees in million unless stated otherwise)

Note - 51

Employee Stock Option Schemes (continued)

(iii) Dhani Services Limited - Employee Stock Benefit Scheme 2019 ("Scheme") ("DSL-ESBS 2019").

The Scheme has been adopted and approved pursuant to: (a) a resolution of the Board of Directors of the Ultimate Holding Company at its meeting held on 22 October 2019; and (b) a special resolution of the shareholders' of the Ultimate Holding Company passed through postal ballot on 4 December 2019, result of which were declared on 5 December 2019.

This Scheme comprises:

- a. Dhani Services Limited Employees Stock Option Plan 2019 ("ESOP Plan 2019")
- b. Dhani Services Limited Employees Stock Purchase Plan 2019 ("ESP Plan 2019")
- c. Dhani Services Limited Stock Appreciation Rights Plan 2019 ("SARs Plan 2019")

In accordance with the Securities and Exchange Board of India (Share Based Employee Benefits) Regulations, 2014 (the "SBEB Regulations"), the Ultimate Holding Company has set up "Udaan - Employee Welfare Trust" ("Trust") for the purpose of implementation of the Scheme as per the terms of the respective Schemes as aforesaid. The Trust, in compliance with the "SBEB Regulations", is authorised to purchase upto an aggregate of 10,500,000 (One Crore Five lakh) fully paid-up equity shares, being not more than 2% (Two percent) of the fully paid-up equity share capital of the Ultimate Holding Company as on the date of approval of shareholders, from the secondary market. The Ultimate Holding Company has appropriated its 10,400,000 fully paid up equity shares purchased by the Trust under the Scheme.

	DSL-ESBS 2019
Total options under the Scheme (Nos.)	10,500,000
Options granted (Nos.)	10,400,000
Vesting period and percentage	Three years,
	33.33% each year
Vesting date	17 th August each
	year, commencing 17
	August 2021
	5 years from each
Exercisable period	vesting date
Exercise price (₹)	250.00
Outstanding at the beginning of 1 April 2020 (Nos.)	_
Granted during the year (Nos.)	10,400,000
Forfeited during the year (Nos.)	-
Exercised during the year (Nos.)	-
Expired during the year (Nos.)	_
Outstanding as at 31 March 2021 (Nos.)	10,400,000
Vested and exercisable as at 31 March 2021 (Nos.)	· · ·
Remaining contractual life (Weighted Months)	77

(iv) Dhani Services Limited - Employee Stock Benefit Scheme 2020 ("Scheme") ("DSL-ESBS 2020").

The Scheme has been adopted and approved pursuant to: (a) a resolution of the Board of Directors of the Ultimate Holding Company at its meeting held on 23 January 2020; and (b) a special resolution of the shareholders' of the Ultimate Holding Company passed through postal ballot on 20 March 2020, result of which were declared on 21 March 2020.

This Scheme comprises:

- a. Dhani Services Limited Employees Stock Option Plan 2020 ("ESOP Plan 2020")
- b. Dhani Services Limited Employees Stock Purchase Plan 2020 ("ESP Plan 2020")
- c. Dhani Services Limited Stock Appreciation Rights Plan 2020 ("SARs Plan 2020")

In accordance with the Securities and Exchange Board of India (Share Based Employee Benefits) Regulations, 2014 (the "SBEB Regulations"), the Company has set up "Udaan-Employees Welfare Trust" (Trust) for the purpose of implementation of the Scheme as per the terms of the respective Schemes as aforesaid. The Trust, in compliance with the "SBEB Regulations", is authorised to purchase upto an aggregate of 9,300,000 (Ninety Three lakh) fully paid-up equity shares, being not more than 2% (Two percent) of its fully paid-up equity share capital as on the date of approval of shareholders, from the secondary market. The Ultimate Holding Company has not granted any options/ SARs under the said scheme as at 31 March 2021.

(Formerly known as Indiabulls Consumer Finance Limited)

Annexure - V

Summary of significant accounting policies and other explanatory information to Reformatted Consolidated Ind AS Financial Information

(All amounts are in Indian Rupees in million unless stated otherwise)

Note - 51

Employee Stock Option Schemes (continued)

C. Fair Valuation:

The details of the Fair value of the options / SARs as determined by an Independent firm of Chartered Accountants, for the respective plans using the Black-Scholes Merton Option Pricing Model:-

	DSL ESOP - 2008					
	20,000,000	9,700,000	500,000	880,600		
	Options	Options Regranted	Options Regranted	Options Regranted		
 Exercise price (₹) 	17.40	24.15	219.65	254.85		
2. Expected volatility *	79.00%	42.97%	46.70%	47.15%		
Expected forfeiture percentage on each vesting date	Nil	Nil	Nil	Nil		
4. Option Life (Weighted Average) (in years)	11	6	6	6		
5. Expected Dividends yield	22.99%	10.82%	1.27%	1.10%		
6. Risk Free Interest rate	6.50%	7.45%	6.54%	7.56%		
7. Fair value of the options (₹)	0.84	4.31	106.31	130.05		

	DSL-ESBS 2019		DSL ESC	OP - 2009	
	10,400,000	2,050,000	9,500,000	10,000,000	669,400
	SARs	Options	Options Regranted	Options Regranted	Options Regranted
 Exercise price (₹) 	250.00	31.35	16.00	219.65	254.85
2. Expected volatility *	68.45%	48.96%	40.74%	46.70%	47.15%
3. Expected forfeiture percentage on each vesting date	Nil	Nil	Nil	Nil	Nil
4. Option Life (Weighted Average) (in years)	4 Years	10 Years	6 Years	6 Years	6 Years
5. Expected dividends yield	1.71%	6.86%	16.33%	1.27%	1.10%
6. Risk free interest rate	4.17%	8.05%	7.45%	6.54%	7.56%
7. Fair value of the options (₹)	55.49	9.39	1.38	106.31	130.05

^{*} The expected volatility was determined based on historical volatility data.

D. Share based payment expense:

The Group has recognised following share based payments expense to employees in the statement of Profit and loss for the year ended 31 March 2021:

	For the year ended 31 March 2021	For the year ended 31 March 2020	For the year ended 31 March 2019
Share based payments (reversal) / expense	(62.07)	150.46	345.65
	(62.07)	150.46	345.65

(This space has been intentionally left blank)

(Formerly known as Indiabulls Consumer Finance Limited)

Annevure - V

Summary of significant accounting policies and other explanatory information to Reformatted Consolidated Ind AS Financial Information

(All amounts are in Indian Rupees in million unless stated otherwise)

Note - 52

Segment reporting:

Segment information for the year ended 31 March 2021 as per Indian Accounting Standard 108 - 'Segment Reporting':

(A) Primary segment information (by business segments):

1) Finally segment information (by business segments).	For the year ended 31 M				
Particluars	Broking and related activities	Financing and related activities	Other operations	Inter-segment revenue	Total
(i) Segment revenue	1,047.28	10,438.11	29.34	(23.29)	11,491.44
(ii) Segment results	378.15	(1,343.30)	17.50	-	(947.65)
Unallocated income net of other unallocated expenditure					(71.10)
Interest expenditure					(230.19)
Loss before tax					(1,248.94)
Tax expense					90.69
Loss after tax					(1,158.25)
Total other comprehensive income				_	18.77
Total comprehensive income for the year				_	(1,139.48)
(iii) Segment assets	9,568.71	69,612.04	-		79,180.75
Unallocated corporate assets					3,926.81
Total assets				_	83,107.56
(iv) Segment liabilities	1,882.60	40,289.28	-		42,171.88
Unallocated corporate liabilities					5.08
Total liabilities				_	42,176.96
(v) Capital expenditure including capital advances given (net)					
Unallocated capital expenditure including capital advances					(143.44)
Total capital expenditure including capital advances				_	(143.44)
	44.44	F4 F F0		_	70.1.10
(vi) Depreciation, amortisation and impairment	16.66	717.53	-		734.19
Unallocated depreciation, amortisation and impairment Total depreciation, amortisation and impairment					734.19
Total depreciation, amortisation and impairment				_	/34.19
(vii) Non cash expenditure other than depreciation					
Unallocated non cash expenditure other than depreciation					1,905.05
Non cash expenditure other than depreciation					1,905.05

Dhani Loans and Services Limited (Formerly known as Indiabulls Consumer Finance Limited)

Anneyure - V

Summary of significant accounting policies and other explanatory information to Reformatted Consolidated Ind AS Financial Information

(All amounts are in Indian Rupees in million unless stated otherwise)

Note - 52 Segment reporting (continued)

(A) Primary segment information (by business segments):

A) Primary segment information (by business segments):								
	For the year ended 31 March 2020							
Particluars	Broking and	Financing and	Other operations	Inter-segment	Total			
	related activities	related activities		revenue				
(i) Segment revenue	1,357.26	25,796.12	40.74	(403.86)	26,790.26			
(ii) Segment results	200.44	436.95	16.34	-	653.73			
Unallocated income net of other unallocated expenditure					(56.80)			
Interest expenditure					(1,178.58)			
Loss before tax					(581.65)			
Tax expense				_	207.37			
Loss after tax					(374.28)			
Total other comprehensive income					74.36			
Total comprehensive income for the year				_	(299.92)			
(iii) Segment assets	13,013.97	81,691.77	-		94,705.74			
Unallocated corporate assets					2,576.03			
Total assets				_	97,281.77			
(iv) Segment liabilities	1,181.47	53,497.57	-		54,679.04			
Unallocated corporate liabilities					8.98			
Total liabilities				_	54,688.02			
(v) Capital expenditure including capital advances given (net)								
Unallocated capital expenditure including capital advances					(1,880.48)			
Total capital expenditure including capital advances				_	(1,880.48)			
(vi) Depreciation, amortisation and impairment	56.80	939.94	_		996.74			
Unallocated depreciation, amortisation and impairment	30.00	707.74			,,,,,,,			
Total depreciation, amortisation and impairment					996.74			
				_				
(vii) Non cash expenditure other than depreciation					0.005.55			
Unallocated non cash expenditure other than depreciation				_	9,087.65			
Non cash expenditure other than depreciation					9,087.65			

Dhani Loans and Services Limited
(Formerly known as Indiabulls Consumer F

(Formerly known as Indiabulls Consumer Finance Limited)

Summary of significant accounting policies and other explanatory information to Reformatted Consolidated Ind AS Financial Information

(All amounts are in Indian Rupees in million unless stated otherwise)

Note - 52 Segment reporting (continued)

(A) Primary segment information (by business segments):

) Frimary segment information (by business segments):		For the year ended 31 March 2019							
Particluars	Broking and related activities	Financing and related activities	Other operations	Inter-segment revenue	Total				
(i) Segment revenue	1,215.29	16,480.59	32.53	(48.59)	17,679.82				
(ii) Segment results Unallocated income net of other unallocated expenditure Interest expenditure Profit before share of loss of an associate and tax Share of loss Profit before tax Tax expense Profit after tax Total other comprehensive income Total comprehensive income for the year	588.78	5,362.03	(7.70)	- - - -	5,943.11 (10.63) (685.39) 5,247.09 (0.28) 5,246.81 (1,401.66) 3,845.15 (6.57) 3,838.58				
(iii) Segment assets Unallocated corporate assets Total assets	12,732.20	124,166.43	-	- - =	136,898.63 1,108.77 138,007.40				
(iv) Segment liabilities Unallocated corporate liabilities Total liabilities	12,630.78	80,896.11	-	_ =	93,526.89 3.72 93,530.61				
(v) Capital expenditure including capital advances given (net) Unallocated capital expenditure including capital advances Total capital expenditure including capital advances				_ =	(756.98) (756.98)				
(vi) Depreciation, amortisation and impairment Unallocated depreciation, amortisation and impairment Total depreciation, amortisation and impairment	39.50	189.08	-	_ =	228.58 - 228.58				
(vii) Non cash expenditure other than depreciation Unallocated non cash expenditure other than depreciation Non cash expenditure other than depreciation				_	1,075.20 1,075.20				

(Formerly known as Indiabulls Consumer Finance Limited)

Annevure - V

Summary of significant accounting policies and other explanatory information to Reformatted Consolidated Ind AS Financial Information

(All amounts are in Indian Rupees in million unless stated otherwise)

Note - 52

Segment reporting (continued):

- (B) The Group operates solely in one Geographic segment namely "Within India" and hence no separate information for Geographic segment wise disclosure is required.
- (C) The Group's primary business segments are reflected based on principal business activities carried on by the Holding Company and its subsidiary companies. The Group's primary businesses are 'Financing and Related activities' and 'Broking and Related activities'. Broking and related activities include business as a brokerage on cross-selling of real estate, and other ancillary services relating to broking activities. Financing and related activities include business financing loans and other ancillary services.
- (D) Segment revenue, results, assets and liabilities include amounts identifiable to each segment and amounts allocated on a reasonable basis.
- (E) The accounting policies adopted for segment reporting are in line with the accounting policies adopted for preparation of financial information as disclosed in Note 5.

Note - 53

Related party disclosures:

Nature of relationship : Names of related parties

(a) Detail of related parties:

Ultimate Holding Company of the Group: Dhani Services Limited (formerly known as Indiabulls Ventures Limited)

Fellow subsidiary companies : Dhani Stocks Limited (formerly known as Indiabulls Securities Limited and Indiabulls Commodities Limited)

(with whom transactions took place) : Pushpanjli Finsolutions Limited

Auxesia Soft Solutions Limited
Devata Tradelink Limited
Evinos Buildwell Limited
Evinos Developers Limited
Savren Buildwell Limited
Krathis Buildcon Limited
Krathis Developers Limited

Dhani Healthcare Limited (formerly known as Pushpanjli Fincon Limited)

Indiabulls Infra Resources Limited Gyansagar Buildtech Limited Arbutus Constructions Limited Indiabulls ARC Trust XVII

Indiabulls Asset Reconstruction Company Limited

Key management personnel : Mr. Pinank Jayant Shah, Whole Time Director and Chief Executive Officer

Mr. Gagan Banga, Director Mr. Alok Kumar Mishra, Director Mr. Nafees Ahmed, Director Mr. Ajit Kumar Mittal, Director Mr. Labh Singh Sitara, Director

Mrs. Preetinder Virk (from 4 December 2018), Director Mrs. Manjari Ashok Kacker (till 4 December 2018), Director

Mr. Divyesh B Shah, Chief Executive Officer and Whole Time Director of Dhani Services Limited

Person exercising significant influence : Mr. Sameer Gehlaut

Dhani Loans and Services Limited (Formerly known as Indiabulls Consumer Finance Limited)

Annexure - V

Summary of significant accounting policies and other explanatory information to Reformatted Consolidated Ind AS Financial Information

(All amounts are in Indian Rupees in million unless stated otherwise)

Note - 53

Related party disclosures (continued):

(b) Transactions with related parties :

Natute of tranactions	Key ma	anagement pe	rsonnel	Ultimate Holding Company			Fellow subsidiaries			
	For the year ended		For the year ended			For the year ended				
	31 March 2021	31 March 2020	31 March 2019	31 March 2021	31 March 2020	31 March 2019	31 March 2021	31 March 2020	31 March 2019	
Finance										
- Loans given										
(Maximum balance outstanding during the										
year):	-	-	-	-	6,050.00	-	6,520.40	8,165.53	243.77	
(Maximum balance outstanding during the										
year):	_	-	_	1,189.30	25,305.20	21,127.58	3,562.06	165.54	150.00	
Share capital					·		·			
- Issue of equity shares	-	-	-	-	-	25,722.48	-	-	-	
Investment						,				
- Purchase of equity shares	-	-	-	-	55.00	-	-	2.50	_	
- Investment/(redemption) in security receipts (net)	-	-	-	-	-	-	210.10	-	-	
- Sale of equity shares	-	-	-	-	215.05		-	-	-	
Assets										
- Deposit for mark to margin account	-	-	-	-	-	4.25	-	-	-	
Liabilities										
- Employee benefits transfer received	-	-	-	-	4.39	1.38	-	0.18	13.91	
- Employee benefits transfer paid	-	-	-	-	0.41	19.07	(33.52)	0.84		
Liability transferred by the Company (Provision for employee							` /			
benefits)	-	-	-	-	-	5.16	-	-		
Contingent liabilities										
- Fixed deposits pledged	-	-	-	-	-	8,710.00	-	-		
Income										
- Interest income from loan	-	-	-	-	123.99	-	529.70	168.14	16.00	
- Consultancy fee	-	-	-	-	-	40.00	-	-		
- Net gain on derecogntion of financial assets	-	-	-	-	-	-	1,015.06	-		
- Reimbursement of common expenses	-	-	-	-	-	-	69.87	-		
- Income from Beneficiary Validation Services			-	-	-	-	0.33	-		
- Reimbursement of expenses received	-	-	-	-	54.15	286.63	5.71	2.44		
Expenses										
- Brokerage paid	-	-	-	-	1.44	2.56	-	-		
- Interest expense	-	-	-	54.49	949.36	980.10	76.14	6.64	13.00	
- Dividend paid	-	-	-	-	1,728.56	-	-	-	-	
- Professional/ Consultancy charges	-	-	-	-	-	-	23.07	-	0.75	
- Reimbursement of expenses paid	-	-	-	8.65	47.82	28.37	1.96	0.35	-	
Non convertible debentures issued	-	-	1.00	-	-	-	-	-	-	
Compensation to key management personnel										
- Short term employee benefits	13.68	26.71	28.22	-	-	-	-	-	-	
- Sitting fees	1.85	1.20	2.18	-	-	-	-	-	-	
- Post employee benefits- gratuity	0.02	0.20	1.32	-	-	-	-	-	-	
- Other long-term benefits- compensated absences	(1.45)	0.80	1.28	-	-	-	-	-	-	
- Share based payment expenses	(19.74)	49.34	84.43	-	-	-	-	-	-	

Dhani Loans and Services Limited (Formerly known as Indiabulls Consumer Finance Limited)

Summary of significant accounting policies and other explanatory information to Reformatted Consolidated Ind AS Financial Information

(All amounts are in Indian Rupees in million unless stated otherwise)

Note - 53 Related party disclosures (continued):

(c) Balance outstanding at the end of the period:

) Durantee outstanding at the end of the period?									
	Key management personnel		Ultimate Holding Company			Fellow subsidiaries			
Nature of tranactions	As at 31 March	As at 31 March	As at 31 March	As at	As at	As at	As at	As at	As at
	2021	2020	2019	31 March 2021	31 March 2020	31 March 2019	31 March 2021	31 March 2020	31 March 2019
(i) Loans given	-	-	-	-	-	-	3,686.49	6,190.20	2,446.31
(ii) Loans taken	-	-	-	-	793.00	6,447.00	3,525.00	-	-
(iii) Other payables	-	-	-	-	-	-	97.60	-	-
(iii) Other receivable	-	-	-				1.57	-	
(iii) Deposit for mark to market margin account	-	-	-	-	-	30.91	-	-	-
(iv) Fixed deposits pledged (excluding interest accrued)	-	-	-	-	-	8,710.00	-	-	-

Note: Related party relationships as given above are as identified by the Group.

(This space has been intentionally left blank)

(Formerly known as Indiabulls Consumer Finance Limited)

Summary of significant accounting policies and other explanatory information to Reformatted Consolidated Ind AS Financial Information

(All amounts are in Indian Rupees in million unless stated otherwise)

Note - 54

Financial instruments

A. Financial assets and liabilities

The carrying amounts of financial instruments by category are as follows:

n d I	N	As at	As at	As at
Particulars	Note	31 March 2021	31 March 2020	31 March 2019
Financial assets measured at fair value				
Investments measured at -				
- Fair value through profit and loss	Note - 11	13,810.47	5,875.40	5,794.09
- At Cost	Note - 11	-	-	60.60
Loans measured at:				
Fair value through other comprehensive income	Note - 10	1,755.02	4,877.36	-
Financial assets measured at amortised cost				
Cash and cash equivalents	Note - 6	10,140.84	19,909.14	9,496.89
Other bank balances	Note - 7	3,513.00	3,872.46	1,504.62
Receivables -				
(i) Trade receivables	Note - 8	982.47	1,311.51	2,003.37
(ii) Other receivables	Note - 9	628.93	586.52	996.54
Loans	Note - 10	39,143.20	43,108.29	105,228.80
Other financial assets	Note - 12	3,714.32	8,585.52	9,470.74
Total	·	73,688.25	88,126.20	134,555.65
Financial liabilities measured at fair value				
Derivative financial instruments	Note - 18	-	-	20.94
Financial liabilities measured at amortised cost				
Trade payables	Note - 19	526.45	720.78	585.42
Other payables	Note - 20	902.37	339.83	219.19
Debt securities (including interest accrued)	Note - 21	7,706.03	8,042.78	17,389.62
Borrowings (other than debt securities) (including interest accrued)	Note - 22	27,405.83	40,504.71	70,232.55
Lease liabilities	Note - 23	1,339.87	2,410.77	-
Other financial liabilities	Note - 24	3,879.67	1,784.30	4,295.98
Total	·	41,760.22	53,803.17	92,743.70

B. Fair values hierarchy

Financial assets and financial liabilities are measured at fair value in the financial statements and are grouped into three Levels of a fair value hierarchy. The three Levels are defined based on the observability of significant inputs to the measurement, as follows:

The categories used are as follows:

Level 1: Quoted prices (unadjusted) for identical instruments in an active market;

Level 2: Directly (i.e. as prices) or indirectly (i.e. derived from prices) observable market inputs, other than Level 1 inputs; and Level 3: Inputs which are not based on observable market data (unobservable inputs).

B.1 Financial assets and liabilities measured at fair value - recurring fair value measurements

1.0	Financial assets and liabilities measured at fair value - recurring fair value measurements				
	As at 31 March 2021	Level 1	Level 2	Level 3	Total
	Financial assets				
	Investments at fair value through profit and loss				
	Mutual fund	13,777.63	-	-	13,777.63
	Security receipts	-	32.84	-	32.84
	Loans measured at fair value through other comprehensive income				
	Loans	-	-	1,755.02	1,755.02

As at 31 March 2020	Level 1	Level 2	Level 3	Total
Financial assets				
Investments at fair value through profit and loss				
Debt securities	5,059.89	-	-	5,059.89
Mutual fund	815.51	-	-	815.5
Loans measured at fair value through other comprehensive income Loans	-	-	4,877.36	4,877.3

As at 31 March 2019	Level 1	Level 2	Level 3	Total
Financial assets				
Investments at fair value through profit and loss				
Debt securities	261.75	-	-	261.75
Mutual fund	5,532.34	-	-	5,532.34
Financial liabilities measured at fair value				
Derivative financial instruments	20.94	-	-	20.94

Valuation process and technique used to determine fair value

Specific valuation techniques used to value financial instruments include:

(a) the use of quoted market prices for quoted equity instruments and debt securities.

(b) for unquoted security receipts, adjusted discounted cash flow method (income approach) has been used.

(c) the use of net asset value for certificate of deposits and mutual funds on the basis of the statement received from investee party.

Annexure - V

Summary of significant accounting policies and other explanatory information to Reformatted Consolidated Ind AS Financial Information (All amounts are in Indian Rupees in million unless stated otherwise)

Note - 54

Financial instruments (continued):

The following table summarises the quantitative information about the significant unobservable inputs used in level 3 fair value measurements.

	Fair value			Significant
Particulars	As at	As at	As at	unobservable inputs
	31 March 2021	31 March 2020	31 March 2019	
Loans	1,778.43	4,905.72	=	Estimated cash flows and discount rate

Sensitivity analysis

Description	For the year ended 31 March 2021	For the year ended 31 March 2020	For the year ended 31 March 2019
Impact of change in rates on total comprehensive income statement			
- Impact due to increase of 1.0%	15.11	40.48	-
- Impact due to decrease of 1.0%	(14.61)	(39.10)	-

Movement of loans measured using unobservable inputs (Level 3):

Particulars	As at	As at	As at
	31 March 2021	31 March 2020	31 March 2019
As the beginning of the year	4,905.72	-	-
Add: Addition during the year	4,415.09	56,968.61	=
Less: Redeemed during the year	(7,612.58)	(52,168.79)	-
Add: Gain recognised in statement of profit and loss	70.20	105.90	-
As the end of the year*	1,778.43	4,905.72	-

^{*}The amounts shown above are gross of ECL allowances.

B.2 Fair value of instruments measured at amortised cost

Fair value of instruments measured at amortised cost for which fair value is disclosed is as follows, these fair values are calculated using Level 3 inputs:

Particulars	As at 31	March 2021	As at 31 March 2020		As at 31 M	arch 2019
	Carrying value	Fair value	Carrying value	Fair value	Carrying value	Fair value
Financial assets						
Cash and cash equivalents	10,140.84	10,140.84	19,909.14	19,909.14	9,496.89	9,496.89
Other bank balances	3,513.00	3,513.00	3,872.46	3,872.46	1,504.62	1,504.62
Receivables -						
(i) Trade receivables	982.47	982.47	1,311.51	1,311.51	2,003.37	2,003.37
(ii) Other receivables	628.93	628.93	586.52	586.52	996.54	996.54
Loans	39,143.20	41,918.10	43,108.29	43,114.15	105,228.80	107,836.65
Other financial assets	3,714.32	3,666.81	8,585.52	8,921.00	9,470.74	9,468.36
Total	58,122.76	60,850.15	77,373.44	77,714.78	128,700.96	131,306.43
Financial liabilities						
Trade payables	526.45	526.45	720.78	720.78	585.42	585.42
Other payables	902.37	902.37	339.83	339.83	219.19	219.19
Debt securities	7,706.03	8,014.12	8,042.78	8,545.47	17,389.62	17,389.62
Borrowings (other than debt securities)	27,405.83	27,446.86	40,504.71	40,516.90	70,232.55	70,347.78
Lease liabilities	1,339.87	1,337.28	2,410.77	2,483.67	-	-
Other financial liabilities	3,879.67	3,879.67	1,784.30	1,784.30	4,295.98	4,295.98
Total	41,760.22	42,106.75	53,803.17	54,390.95	92,722.76	92,837.99

The management assessed that fair values of cash and cash equivalents, other financial assets and other financial liabilities approximate their respective carrying amounts largely due to the short-term maturities of these instruments. The fair value of the financial assets and liabilities is included at the amount at which the instrument could be exchanged in a current transaction between willing parties, other than in a forced or liquidation sale. The following methods and assumptions were used to estimate the fair values:

Financial instruments measured at fair value and fair value of financial instruments carried at amortized cost.

Туре	Valuation technique	Significant unobservable input	Inter-relationship between significant unobservable inputs and fair value and sensitivity
Financial assets and liabilities measured at amortized cost	Discounted cash flows: The valuation model considers the present value of expected receipt/payment discounted using appropriate discounting rates	Not applicable	Not applicable
Financial assets measured at FVTPL	NAV based method.	Not applicable	Not applicable
Financial assets measured at FVOCI	Discounted cash flows: The valuation model considers the present value of expected receipt/payment discounted using appropriate discounting rates.	The discount rate is the average lending rate at which the loans are disbursed	There is an inverse correlation. Higher the discount rate i.e average lending rate for the disbursed loans, lower the fair value of the assets

Annexure - V

Summary of significant accounting policies and other explanatory information to Reformatted Consolidated Ind AS Financial Information

(All amounts are in Indian Rupees in million unless stated otherwise)

Note - 55

Financial risk management

i. Risk Management

As a Non-Banking Financial Company (NBFC), the Group is exposed to various risks that are related to lending business and operating environment. The principal objective in Group 's risk management processes is to measure and monitor the various risks that Group is subject to and to follow policies and procedures to address such risks. Group 's risk management framework is driven by Board and its subcommittees including the Audit Committee, the Asset Liability Management Committee and the Risk Management Committee. Group gives due importance to prudent lending practices and have implemented suitable measures for risk mitigation, which include verification of credit history from credit information bureaus, personal verification of a customer's business and residence, technical and legal verifications, conservative loan to value, and required term cover for insurance. The major types of risk Group face in businesses are liquidity risk, credit risk and interest rate risk. This note explains the sources of risk which the entity is exposed to and how the entity manages the risk and the related impact in the financial statements.

In order to avoid excessive concentration of risk, the Group's policies and procedures include specific guidelines to focus on maintaining a diversified portfolio. Identified concentrations of credit risks are controlled and managed accordingly.

A) Credit risl

Credit risk arises from the potential that an obligor is either unwilling to perform on an obligation or its ability to perform such obligation is impaired resulting in economic loss to the company. The Group's exposure to credit risk is influenced mainly by cash and cash equivalents, Other bank balances, investments, loan assets, trade receivables and other financial assets. The Group continuously monitors defaults of customers and other counterparties and incorporates this information into its credit risk controls.

a) Credit risk management

Based on business environment in which the Group operates, a default on a financial asset is considered when the counter party fails to make payments within the agreed time period as per contract. The Group assesses and manages credit risk based on internal credit rating system. Internal credit rating is performed for each class of financial instruments with different characteristics. The Group assigns the following credit ratings to each class of financial assets based on the assumptions, inputs and factors specific to the class of financial assets.

- (i) Low credit risk
- (ii) Moderate credit risk
- (iii) High credit risk

The Group provides for expected credit loss based on the following:

Nature	Assets covered	Basis of expected credit loss
Low credit risk	Cash and cash equivalents, Other bank balances, investments,	12 month expected credit loss
	loans, trade receivables, security deposits and other financial	
	assets	
Moderate credit risk	Loans	Life time expected credit loss
High credit risk	Loans, trade receivable, other receivable, security deposits	Life time expected credit loss or fully provided for

Assets are written off when there is no reasonable expectation of recovery. The Group continues to engage with parties whose balances are written off and attempts to enforce repayment. Recoveries made are recognised in statement of profit and loss.

Financial assets that expose the entity to credit risk*

As at	As at	As a
31 March 2021	31 March 2020	31 March 2019
		•
10,140.84	19,909.14	9,496.89
3,513.00	3,872.46	1,504.62
982.47	1,311.51	1,774.51
628.93	586.52	895.81
33,240.66	50,153.03	103,653.66
13,777.63	5,875.40	5,794.09
3,714.32	8,391.94	9,468.44
7,779.46	2,220.15	733.85
427.01	909.49	841.29
210.10	-	-
311.69	709.47	228.86
335.31	389.46	100.73
165.57	193.58	2.30
	31 March 2021 10,140.84 3,513.00 982.47 628.93 33,240.66 13,777.63 3,714.32 7,779.46 427.01 210.10 311.69 335.31	31 March 2021 31 March 2020 10,140.84 19,909.14 3,513.00 3,872.46 982.47 1,311.51 628.93 586.52 33,240.66 50,153.03 13,777.63 5,875.40 3,714.32 8,391.94 7,779.46 2,220.15 427.01 909.49 210.10 - 311.69 709.47 335.31 389.46

 $^{^{\}star} \ These \ represent \ gross \ carrying \ values \ of \ financial \ assets, \ without \ deduction \ for \ expected \ credit \ losses$

(Formerly known as Indiabulls Consumer Finance Limited)

Annexure - V

Summary of significant accounting policies and other explanatory information to Reformatted Consolidated Ind AS Financial Information

(All amounts are in Indian Rupees in million unless stated otherwise)

Note - 55

Financial risk management (continued):

Cash and cash equivalents and bank deposits

Credit risk related to cash and cash equivalents and bank deposits is managed by only accepting highly rated banks and diversifying bank deposits and accounts in different banks across the country.

Trade and other receivables

Credit risk related to trade and other receivables are managed by monitoring the recoverability of such amounts continuously.

Other financial assets measured at amortized cost

Other financial assets measured at amortized cost includes loans to employees, security deposits, interest spread on assigned assets and other recoverable. Credit risk related to these other financial assets is managed by monitoring the recoverability of such amounts continuously.

Loans

The Group closely monitors the credit-worthiness of the borrower's through internal systems and project appraisal process (wherever applicable) to assess the credit risk and define credit limits of borrower, thereby, limiting the credit risk to pre-calculated amounts. These processes include a detailed appraisal methodology, identification of risks and suitable structuring and credit risk mitigation measures. The Group assesses increase in credit risk on an ongoing basis for amounts loan assets that become past due and default is considered to have occurred when amounts receivable become one year past due.

The major guidelines for selection of the client includes:

- · The client's income and indebtedness levels
- The client must possess the required KYC documents
- Client must agree to follow the rules and regulations of the Group
- Credit bureau check In order to deal with the problem of over extension of credit and indebtedness of the client, the Group undertakes credit bureau checks for every client. The credit bureau check helps the Group in identifying clients with poor repayment histories and multiple loans.

Inputs	Assumptions
Historical data as per Industry trends	1. Recoverability assumptions for stage 3 loan assets and related assessment with value of
2. Supplemental external information that could affect the	collateral
borrowers behaviour	2. Management judgement is applied to determine the economic scenarios and the
3. Discount rate is based on internal rate of return on the loan	application of probability weights
	Historical data as per Industry trends Supplemental external information that could affect the borrowers behaviour

^{*} The Group has used forward looking information in form of GDP growth rate and unemployment rate specific to the sector.

Assets are written off when there is no reasonable expectation of recovery. The Group continues to engage with parties whose balances are written off and attempts to enforce repayment. Recoveries made are recognised in statement of profit and loss.

b) Credit risk exposure

i) Expected credit losses for financial assets other than loans

As at 31 March 2021	Estimated gross carrying amount at default	Expected credit losses	Carrying amount net of impairment provision
Cash and cash equivalents	10,140.84	-	10,140.84
Other bank balances	3,513.00	-	3,513.00
Investments	13,987.73	(177.26)	13,810.47
Trade receivables	1,294.16	(311.69)	982.47
Other receivables	964.24	(335.31)	628.93
Other financial assets	3,879.89	(165.57)	3,714.32

As at 31 March 2020	Estimated gross carrying amount at default	Expected credit losses	Carrying amount net of impairment provision
Cash and cash equivalents	19,909.14	-	19,909.14
Other bank balances	3,872.46	-	3,872.46
Trade receivables	2,020.98	(709.47)	1,311.51
Other receivables	975.98	(389.46)	586.52
Other financial assets	8,779.10	(193.58)	8,585.52

As at 31 March 2019	Estimated gross carrying amount a default	Expected credit losses	Carrying amount net of impairment provision
Cash and cash equivalents	9,496.8	9 -	9,496.89
Other bank balances	1,504.6	2 -	1,504.62
Trade receivables	2,232.2	3 (228.86)	2,003.37
Other receivables	1,097.2	7 (100.73)	996.54
Other financial assets	9.473.0	4 (2.30)	9,470.74

Annexure - V

Summary of significant accounting policies and other explanatory information to Reformatted Consolidated Ind AS Financial Information (All amounts are in Indian Rupees in million unless stated otherwise)

Note - 55

Financial risk management (continued):

Reconciliation of loss allowance provision from beginning to end of reporting period:

Reconciliation of loss allowance	Trade receivables	Other receivables	Investments	Other financial assets
Loss allowance on 01 April 2018	244.93	128.42	-	1.80
Impairment loss recognised during the year	30.62	-	-	0.50
Loss allowance written back	(46.69)	(27.69)	-	-
Write - offs	-	=	-	
Loss allowance on 01 April 2019	228.86	100.73	-	2.30
Impairment loss recognised during the year	524.19	288.73	-	191.57
Loss allowance written back	(43.58)	-	-	(0.29)
Write - offs	-	-	-	-
Loss allowance on 31 March 2020	709.47	389.46	-	193.58
Impairment loss recognised during the year	30.00	-	177.26	-
Loss allowance written back	(138.55)	(54.15)	-	(28.01)
Write - offs	(289.23)	-	-	-
Loss allowance on 31 March 2021	311.69	335.31	177.26	165.57

ii) Expected credit losses for loans

Definition of default:

The Company considers default in all cases when the borrower becomes 90 days past due on its contractual payments. The Expected Credit Loss (ECL) is measured at 12-month ECL for Stage 1 loan assets and at lifetime ECL for Stage 2 and Stage 3 loan assets. ECL is the product of the probability of default, exposure at default and loss given default.

Changes in the gross carrying amount in relation to loans from beginning to end of reporting period:

Particulars	Stage 1	Stage 2	Stage 3
Gross carrying amount as at 01 April 2018	40,029.72	124.76	20.80
Assets originated and acquired	98,603.68	-	-
Net transfer between stages and de-recognition	(1,859.24	888.33	970.90
Assets written-off	(31,871.77	(279.25)	(150.40)
Gross carrying amount as at 01 April 2019	104,902.39	733.84	841.30
Assets originated and acquired	123,278.90	-	-
Net transfer between stages and de-recognition	(178,028.26	1,486.30	3,688.74
Assets written-off	-	-	(3,620.54)
Gross carrying amount as at 31 March 2020	50,153.03	2,220.14	909.50
Assets originated and acquired	48,202.27	-	-
Net transfer between stages and de-recognition	(65,114.64	5,559.32	5,202.19
Assets written-off	-	-	(1,841.55)
Gross carrying amount as at 31 March 2021	33,240.66	7,779.46	4,270.14

Reconciliation of loss allowance provision from beginning to end of reporting period:

Reconciliation of loss allowance	Stage 1	Stage 2	Stage 3
Loss allowance on 01 April 2018	120.92	12.53	16.71
Increase of provision due to assets originated and purchased during the year	413.52	-	-
Net transfer between stages and written back	(813.40)	218.71	594.68
Loss allowance written back	719.72	(1.43)	(33.23)
Loss allowance on 01 April 2019	440.76	229.81	578.16
Increase of provision due to assets originated and purchased during the year	4,369.92	-	-
Net transfer between stages and written back	(711.58)	404.58	(2,641.41)
Loss allowance written back	-	-	2,626.78
Loss allowance on 31 March 2020	4,099.10	634.39	563.53
Increase of provision due to assets originated and purchased during the year	244.34	-	-
Net transfer between stages and written back	(4,131.45)	234.34	4,240.95
Loss allowance written back	-	-	(1,493.16)
Loss allowance on 31 March 2021	211.99	868.73	3,311.32

c) Concentration of loans

Prudent risk management involves the minimisation of concentration risk by diversifying the loan portfolio. Setting up exposure limit for particular industry, sector, geographical area, product, etc. is essential to reduce the concentration of the loan portfolio.

Particulars	As at	As at	As at
	31 March 2021	31 March 2020	31 March 2019
Retail borrowers	29,872.65	40,133.35	73,891.78
Borrowers other than retail borrowers	15,417.61	13,149.32	32,585.75
Total	45,290.26	53,282.67	106,477.53

Loans secured against collateral

Group's secured portfolio has security base as follows::

	Value of loans			
Particulars	As at	As at	As at	
	31 March 2021	31 March 2020	31 March 2019	
Secured by tangible assets	7,195.83	11,816.21	49,430.67	
Secured by other assets	-	116.19	177.67	

Wherever required, the Group holds other types of collateral and credit enhancements, such as cross-collateralisation on other assets of the borrower, pledge of securities, guarantees of promoters/proprietors, hypothecation of receivables via escrow account, hypothecation of receivables in other bank accounts, etc.

The Group does not physically possesses properties or other assets in its normal course of business but makes efforts toward recovery of outstanding amounts on delinquent loans. Once contractual loan repayments are more than 90 days past due, possession of property may be initiated. Possessed property is disposed of in the manner prescribed under the regulatory guidance to recover outstanding debt.

(Formerly known as Indiabulls Consumer Finance Limited)

Annexure - V

Summary of significant accounting policies and other explanatory information to Reformatted Consolidated Ind AS Financial Information (All amounts are in Indian Rupees in million unless stated otherwise)

Note - 55

Financial risk management (continued):

B) Liquidity risk

Liquidity risk is the risk that the Group will encounter difficulty in meeting the obligations associated with its financial liabilities that are settled by delivering cash or another financial asset. The Group's approach to managing liquidity is to ensure as far as possible, that it will have sufficient liquidity to meet its liabilities when they are due.

The Group maintains flexibility in funding by maintaining availability under committed credit lines. Management monitors the Group's liquidity positions (also comprising the undrawn borrowing facilities) and cash and cash equivalents on the basis of expected cash flows. The Group also takes into account liquidity of the market in which the entity operates.

i) Financing arrangements

The Group had access to the following funding facilities:

As at 31 March 2021	Total facility	Drawn	Undrawn
- Expiring within one year	2,545.00	50.00	2,495.00
- Expiring beyond one year	-	-	=
Total	2,545.00	50.00	2,495.00

As at 31 March 2020	Total facility	Drawn	Undrawn
- Expiring within one year	658.24	259.01	399.23
- Expiring beyond one year	-	-	-
Total	658.24	259.01	399.23

As at 31 March 2019	Total facility	Drawn	Undrawn
- Expiring within one year	13,949.67	13,336.73	612.94
- Expiring beyond one year	-	-	-
Total	13,949.67	13,336.73	612.94

ii) Maturities of financial assets and liabilities

The tables below analyse the Group financial assets and liabilities into relevant maturity groupings based on their contractual maturities.

The amounts disclosed in the table are the contractual undiscounted cash flows:

As at 31 March 2021	Less than 1 year	1-3 years	More than 3 years	Total
Cook and sook assistationts	10,140.84			10,140.84
Cash and cash equivalents		20.21	-	·
Other bank balances	3,482.69	30.31	-	3,513.00
Trade receivables	730.52	514.68	62.89	1,308.09
Other receivable	85.15	879.09	-	964.24
Loans	19,769.70	22,657.39	23,133.50	65,560.59
Investments	13,987.73	-	-	13,987.73
Other financial assets	3,105.42	644.32	499.49	4,249.23
Total undiscounted financial assets	51,302.05	24,725.79	23,695.88	99,723.72
Debt securities	4,671.42	3,380.57	562.07	8,614.06
Borrowings (other than debt securities)	17,726.84	11,325.13	905.57	29,957.54
Trade payables	526.45	-	-	526.45
Other payables	902.37	-	-	902.37
Lease liabilities	310.20	555.91	978.40	1,844.51
Other financial liabilities	3,879.67	-	-	3,879.67
Total undiscounted financial liabilities	28,016.95	15,261.61	2,446.04	45,724.60
Net undiscounted financial assets/(liabilities)	23,285.10	9.464.18	21,249.84	53,999.12

As at 31 March 2020	Less than 1 year	1-3 years	More than 3 years	Total
Cash and cash equivalents	19,912.18	-	-	19,912.18
Other bank balances	3,965.38	-	-	3,965.38
Trade receivables	928.44	825.42	287.26	2,041.12
Other receivable	48.37	407.14	520.47	975.98
Loans	34,814.28	18,730.53	31,942.56	85,487.37
Investments	5,846.84	-	28.56	5,875.40
Other financial assets	7,244.26	1,991.32	194.77	9,430.35
Total undiscounted financial assets	72,759.75	21,954.41	32,973.62	127,687.78
Debt securities	1,552.66	6,502.06	1,739.77	9,794.49
Borrowings (other than debt securities)	21,984.37	21,955.44	1,825.91	45,765.72
Trade payables	720.78	-	-	720.78
Other payables	339.83	-	-	339.83
Lease liabilities	543.95	1,035.22	1,764.91	3,344.08
Other financial liabilities	1,784.30	-	-	1,784.30
Total undiscounted financial liabilities	26,925.89	29,492.72	5,330.59	61,749.20
Net undiscounted financial assets/(liabilities)	45,833.86	(7,538.31)	27,643.03	65,938.58

(Formerly known as Indiabulls Consumer Finance Limited)

Summary of significant accounting policies and other explanatory information to Reformatted Consolidated Ind AS Financial Information (All amounts are in Indian Rupees in million unless stated otherwise)

Note - 55

Financial risk management (continued):

As at 31 March 2019	Less than 1 year	1-3 years	More than 3 years	Total
Cash and cash equivalents	10,385.85	680.18		11,066.03
Other bank balances	-	-	-	-
Trade receivables	328.68	1,647.61	255.94	2,232.23
Other receivable	18.00	1,079.27	-	1,097.27
Loans	46,398.32	64,530.85	27,932.81	138,861.98
Investments	5,766.34	-	88.36	5,854.70
Other financial assets	7,817.67	1,657.54	197.20	9,672.41
Total undiscounted financial assets	70,714.86	69,595.45	28,474.31	168,784.62
Debt securities	10,305.07	6,934.65	2,416.10	19,655.82
Borrowings (other than debt securities)	43,073.56	21,693.20	8,896.69	73,663.45
Trade payables	585.42	=	-	585.42
Other payables	181.94	-	-	181.94
Lease liabilities	-	-	-	-
Other financial liabilities	4,295.98	-	-	4,295.98
Derivatives (net settled)				
Index linked derivatives	20.94	=	-	20.94
Total undiscounted financial liabilities	58,462.91	28,627.85	11,312.79	98,403.55
Net undiscounted financial assets/(liabilities)	12,251.95	40,967.60	17,161.52	70,381.07

C) Market risk

a) Interest rate risk

i) Liabilities

The Group's policy is to minimise interest rate cash flow risk exposures on long-term financing. At 31 March 2021, the Group is exposed to changes in market interest rates through debt securities and other borrowings at variable interest rates.

Interest rate risk exposure

Below is the overall exposure of the Group to interest rate risk:

Particulars	As at	As at	As at
Tantculais	31 March 2021	31 March 2020	31 March 2019
Variable rate liabilities			
Debt securities	-	-	-
Borrowings (other than debt securities)	13,937.32	22,965.43	43,581.46
Fixed rate liabilities			
Debt securities	7,619.39	7,967.72	17,348.62
Borrowings (other than debt securities)	13,401.66	17,518.16	26,570.29

Sensitivity

Below is the sensitivity of profit or loss in interest rates.

Particulars	For the year ended 31 March 2021	For the year ended 31 March 2020	
Interest sensitivity on borrowings (other than debt securities)*			
Interest rates – increase by 0.50%	69.69	1,654.03	690.43
Interest rates – decrease by 0.50%	(69.69)	(1,654.03)	(690.43)

^{*} Holding all other variables constant

The Group's term deposits and commercial paper/deposits are carried at amortised cost and are fixed rate deposits. They are therefore not subject to interest rate risk as defined in Ind AS 107, since neither the carrying amount nor the future cash flows will fluctuate because of a change in market interest rates.

c) Price risk

Exposure
The Group's exposure price risk arises from investments held and classified in the balance sheet at fair value through profit or loss. To manage the price risk arising from investments, the Group diversifies its portfolio of assets.

ii) Sensitivity

The table below summarises the impact of increases/decreases of the index on the Group's profit for the period:

Impact on profit after tax			
Particulars	For the year ended	For the year ended	For the year ended
lantulais	31 March 2021	31 March 2020	31 March 2019
Mutual funds			
Net assets value – increase by 5%	688.88	40.78	276.62
Net assets value – decrease by 5%	(688.88)	(40.78)	(276.62)
Quoted debt securities			
Market price – increase by 5%	-	252.99	13.09
Market price - decrease by 5%	-	(252.99)	(13.09)

(Formerly known as Indiabulls Consumer Finance Limited)

Summary of significant accounting policies and other explanatory information to Reformatted Consolidated Ind AS Financial Information (All amounts are in Indian Rupees in million unless stated otherwise)

Note - 56

Capital Management

- The Group's capital management objectives are
- to ensure the Group's ability to continue as a going concern
- to comply with externally imposed capital requirement and maintain strong credit ratings
- to provide an adequate return to shareholders

Management assesses the Group's capital requirements in order to maintain an efficient overall financing structure while avoiding excessive leverage. This takes into account the subordination levels of the Group's various classes of debt. The Group manages the capital structure and makes adjustments to it in the light of changes in economic conditions and the risk characteristics of the underlying assets. In order to maintain or adjust the capital structure, the Group may adjust the amount of dividends paid to shareholders, return capital to shareholders, issue new shares, or sell assets to reduce debt.

Particulars	As at	As at	As at
ratuculars	31 March 2021	31 March 2020	31 March 2019
Debt securities (including interest accrued)	7,706.03	8,042.78	17,389.62
Borrowings (other than debt securities) (including interest accrued)	27,405.83	40,504.71	70,232.55
Total debt	35,111.86	48,547.49	87,622.17
Equity attributable to the owners of the Holding Company	40,279.39	41,429.47	44,476.29
Net debt to equity ratio	0.87	1.17	1.97

Note - 57

Fair value hedges

A. Risk management strategy

The use of derivatives can give rise to price risk. The use of derivative instruments is subject to limits, authorities and regular monitoring by appropriate levels of management. The limits, authorities and monitoring systems are periodically reviewed by management and the Board. The price risk on derivatives is mitigated by changes in the valuation of the underlying assets, liabilities or transactions, as derivatives are used only for risk management purposes. The Group uses derivative instruments as part of its management of exposure to fluctuations in market price of equity investments. The derivative transactions are normally in the form of futures and these are subject to the Group guidelines and policies.

B. Hedge relationship

The Group has done investment in shares of Reliance Industries Limited. The Group enters into selling of future of Reliance Industries Limited to hedge its price risk. Gains and losses on these hedge transactions are substantially offset by the amount of gains or losses on the underlying assets. Net gains and losses are recognized in the statement of profit and loss

Hedge ratio is the relationship between the quantity of the hedging instrument and the quantity of the hedged item. In the case, total principal payments under the transaction is hedged with futures of the equivalent amount and at the same dates. Hence the entity hedge 100% of its exposure on the transaction and is considered highly effective. The Group has entered into nifty future contracts which provide an economic hedge to a risk component of a transaction.

C. Other hedge related disclosures

The fair value of the Group's derivative positions recorded under derivative financial liabilities are as follows:

31-Mar-21				
Type of hedge and risk	Change in fair value of hedging instrument	Maturity date	Change in value of hedged item used as a basis of recognising hedge effectiveness	Hedge ratio
Equity futures (loss)/gain	-	-	-	-
Particulars		Carrying amount of derivative liabilities	Carrying amount of investments	Amount charged to statement of profit and loss
Investments		-	-	-
31-Mar-20				
Type of hedge and rick	Change in fair value	Materillo data	Change in value of hedged item used as	Hodge astic

			Change in value of		
	Change in fair value		hedged item used as		
Type of hedge and risk	of hedging	Maturity date	a basis of	Hedge ratio	
	instrument	_	recognising hedge		
			effectiveness		
Equity futures (loss)/gain	-	-	-	-]

Particulars	Carrying amount of derivative liabilities	Carrying amount of investments	Amount charged to statement of profit and loss
Investments	-	-	-

31-Mar-19

			Change in value of	
	Change in fair value		hedged item used as	
Type of hedge and risk	of hedging	Maturity date	a basis of	Hedge ratio
	instrument		recognising hedge	
			effectiveness	
Equity futures (loss)/gain	(263.39)	27-09-2018	283.01	1:1

Particulars	Carrying amount of derivative liabilities	Carrying amount of investments	Amount charged to statement of profit and loss
Investments	-	-	19.61

Dhani Loans and Services Limited (Formerly known as Indiabulls Consumer Finance Limited)

Annexure - V

Summary of significant accounting policies and other explanatory information to Reformatted Consolidated Ind AS Financial Information

(All amounts are in Indian Rupees in million unless stated otherwise)

Note - 58

Transferred financial assets

A) Securitisation

In the course of its finance activity, the Group makes transfers of financial assets, where legal rights to the cash flows from the asset are passed to the counterparty and where the Group retains the rights to the cash flows but assumes a responsibility to transfer them to the counterparty.

The Group has securitized its loan assets to an unrelated and unconsolidated entities. As per the terms of the agreements, the Group is exposed to first loss default guarantee and cash collateral amounting in range of 14% to 18% of the amount securitised and therefore continues to be exposed to significant risk and rewards relating to the underlying receivables. Hence, these loan assets are not derecognised and proceeds received are presented as borrowings (other than debt seciurities).

The following tables provide a summary of financial assets that have been transferred in such a way that part or all of the transferred financial assets do not qualify for derecognition, together with the associated liabilities:

Securitisations	As at	As at	As at	
Securiusations		31 March 2021	31 March 2020	31 March 2019
Gross carrying amount of securitised assets		3,172.16	8,911.25	4,219.70
Gross carrying amount of associated liabilities		4,083.87	9,215.61	4,082.86
Carrying value and fair value of securitised assets		4,893.50	9,256.79	4,311.20
Carrying value and fair value of associated liabilities		4,083.87	9,215.61	4,082.85
Net position		809.63	41.19	228.35

B) Assignment

During the year ended 31 March 2020, the Group has sold certain loans by way of direct bilateral assignment, as a source of finance. As per the terms of such deals, since the derecognition criteria as per Ind AS 109 are met, (including transfer of substantial risks and rewards) relating to assets being transferred to the buyer, the assets have been derecognised from the books of the Group.

The table below summarises the carrying amount of the derecognised financial assets measured at amortised cost and the gain/(loss) on derecognition.

Particulars	As at	As at	As at
Tartedans	31 March 2021	31 March 2020	31 March 2019
Carrying amount of de-recognised financial asset	3,671.10	58,883.79	6,064.81
Gain on sale of the de-recognised financial asset	254.97	6,166.90	325.76

Since the Group has derecognized the above loan assets in entirety, the whole of the interest spread at the present value (discounted over the expected life of the assets) is recognised on the date of derecognition itself as interest-only strip receivable and corresponding profit on derecognition of financial assets is recognized in the Statement of Profit and Loss.

(This space has been intentionally left blank)

Summary of significant accounting policies and other explanatory information to Reformatted Consolidated Ind AS Financial Information (All amounts are in Indian Rupees in million unless stated otherwise)

Note - 59 Maturity analysis of assets and liabilities

The table below shows an analysis of assets and liabilities analysed according to when they are expected to be recovered or settled. Derivatives have been classified to mature and/or be repaid within 12 months, regardless of the actual contractual maturities.

	As 31 Marc		As 31 Marc		As 31 Marc	
	Within 12 months	After 12 months	Within 12 months	After 12 months	Within 12 months	After 12 months
ASSETS	Within 12 months	rater 12 months	VVIIIII 12 HORRIS	7 HICE 12 HORERS	VVIIIII 12 IIIOIIII3	riter 12 months
Financial assets						
Cash and cash equivalents	10,140.84	_	19,909.14	_	9,496.89	_
Other bank balances	3,461.48	51.52	3,842.00	30.46	832.64	671.98
Receivables		-	-	-	-	_
Trade receivables	584.94	397.53	606.28	705.23	297.82	1,705.55
Other receivables	35.76	593.17	29.07	557.45	18.00	978.54
Loans	17,460.73	23,437.49	23,765.73	24,219.92	45,448.83	59,779.97
Investments	5,675.61	8,134.86	5,846.84	28.56	5,766.33	88.36
Other financial assets	2,801.09	913.23	6,735.24	1,850.28	7,762.84	1,707.90
Cuter immedia doseto	40,160.45	33,527.80	60,734.30	27,391.90	69,623.35	64,932.30
Non-financial assets		,		· · · · · · · · · · · · · · · · · · ·		•
Current tax assets (net)	1,569.78	4.05	1,330.57	9.23	401.83	-
Deferred tax assets (net)	-	1,300.16	-	795.06	-	635.81
Investment accounted for using equity method	-	-	-	_	0.01	356.75
Property, plant and equipment	-	619.98	-	674.63	-	371.62
Right-of-use assets	_	1,215.45	415.81	1,866.22	_	_
Intangible assets under development	_	38.05	-	54.26	_	24.61
Goodwill	_	648.30	_	358.67	_	-
Other intangible assets	_	769.22	_	957.82	_	536.41
Other non-financial assets	666.04	2,588.29	1,338.74	1,354.56	1,020.41	104.30
Other Horr-Intaricial assets	2,235.82	7,183.50	3,085.12	6,070.45	1,422.25	2,029.50
TOTAL ASSETS (A)	42,396.27	40,711.30	63,819.42	33,462.35	71,045.60	66,961.80
LIABILITIES Financial liabilities						
Derivative Financial Instruments	-	-	-	-	20.94	-
Payables	-	-	-	-	-	
Trade payables	-	-	-	-	-	
(i) total outstanding dues of micro enterprises and						
small enterprises	-	-	0.24	-	-	-
(ii) total outstanding dues of creditors other then						
micro enterprises and small enterprises	526.45	-	720.54	-	585.42	-
Other payables	-	_	-	_	-	
(i) total outstanding dues of micro enterprises and						
small enterprises	_	_	_	_	_	_
(ii) total outstanding dues of creditors other then						
micro enterprises and small enterprises	902.37	_	339.83	_	219.19	_
Debt securities	4,292.44	3,413.59	825.06	7,217.72	6,788.99	10,600.63
Borrowings (other than debt securities)	18,499.62	8,906.21	18,921.57	21,583.14	39,710.76	30,521.79
Lease liabilities	178.78	1,161.09	314.80	2,095.97	-	
Other financial liabilities	3,879.67		1,784.30	2,050.57	4,295.98	_
Cuter Intalient Indinites	28,279.33	13,480.89	22,906.34	30,896.83	51,621.28	41,122.42
Non-financial Liabilities						,
Current tax liabilities (net)	3.80	_	_	_	_	_
Provisions	3.98	225.38	6.44	262.02	227.04	132.90
Deferred tax liabilities	-	-	-	-	-	_
Other non-financial liabilities	183.60	_	616.39	-	401.44	25.53
	191.38	225.38	622.83	262.02	628.48	158.43
TOTAL LIABILITIES (B)	28,470.71	13,706.27	23,529.17	31,158.85	52,249.76	41,280.85
• •						
NET (A-B)	13,925.56	27,005.03	40,290.25	2,303.50	18,795.84	25,680.95

Dhani Loans and Services Limited (Formerly known as Indiabulls Consumer Finance Limited) Annexure - V

Summary of significant accounting policies and other explanatory information to Reformatted Consolidated Ind AS Financial Information

(All amounts are in Indian Rupees in million unless stated otherwise)

Note - 60

Consequent to the outbreak of the COVID-19 pandemic, the Indian Government announced a lockdown in March 2020. Subsequently, the national lockdown was lifted by the Government, but regional lockdowns continue to be implemented in areas with a significant number of COVID-19 cases. The impact of COVID-19, including changes in customer behavior and pandemic fears, as well as restriction of business and individual activities led to significant volatility in global and Indian financial markets and a significant decrease in global and local economic activities. This may lead to a rise in the number of borrower defaults and consequently an increase in corresponding provisions. The extent to which COVID-19 pandemic, including the current "second wave" that has significantly increased the number of cases in India, will continue to impact the Company's performance and will depend on ongoing as well as future developments which are highly uncertain, including, among other things, any new information concerning the severity of the COVID-19 pandemic and any action to contain its spread or mitigate its impact whether government-mandated or elected by us.

The Group has recognized provisions as on 31 March 2021 towards its loan assets, based on the information available at this point of time, in accordance with the expected credit loss method. The Group believes that it has considered all the possible impact of the known events arising out of COVID-19 pandemic in the preparation of consolidated financial statements. However, the impact assessment of COVID-19 is a continuing process given its nature and duration. The Group will continue to monitor any material changes to future economic condition.

The Group's capital and liquidity position remains sufficient and would continue to be the focus area for the Company; accordingly, the Company does not expect a stress on its liquidity situation in the immediate future.

COVID 19 Regulatory Package -

(i) Asset classification and provisioning pursuant to the notification Vide:DOR.No.BP.BC.63/21.04.048/2019-20 dated 17 April 2020:

Particulars	For the year ended 31 March 2021	For the year ended 31 March 2020
(i) Respective amounts in SMA/overdue categories, where the moratorium/deferment was extended, in terms of		
paragraph 2 and 3 of abovementioned the RBI circular.	2,295.77	894.25
(ii) Respective amount where asset classification benefits is extended	2,284.51	894.25
(iii) Provisions made during the quarter ended 31 March 2020 in terms of paragraph 5 of the above circular	229.58	89.43
(iv) Provisions adjusted during the respective accounting periods against slippages and the residual provisions in		
terms of paragraph 6	-	-

During the year, to relieve COVID-19 pandemic related stress, the Company has invoked resolution plans for eligible borrowers based on the parameters laid down in accordance with the one-time restructuring policy approved by the Board of Directors of the Company and in accordance with the guidelines issued by the RBI on 6 August 2020

(ii) Disclosures for the year ended 31 March 2021 pursuant to RBI Notification RBI/2020-21/16 DOR.No.BP.BC/3/21.04.048/2020-21 dated 06 August 2020.

()		, , , , , , , , , , , , , , , , , , ,	(=)	(=)	(=)
	(A)	(B)	(C)	(D)	(E)
	Number of	exposure to	Of (B),	Additional funding	Increase in provisions
	accounts	accounts	aggregate	sanctioned, if any,	on account of the
	where	mentioned at (A)	amount of	including between	implementation of the
Type of borrower	resolution	before	debt that was	invocation of the	resolution plan
	plan has	implementation	converted into	plan and	
	been	of the plan	other	implementation	
	implement		securities		
	ed under				
Personal Loans	285,588	3,148.49	-	-	216.15
Corporate persons*	-	-	-	-	-
Of which, MSMEs	-	-	-	-	-
Others	-	-	-	-	-
Total	285,588	3,148.49	-	-	216.15

^{*}As defined in Section 3(7) of the Insolvency and Bankruptcy Code, 2016

(iii) Disclosures for the year ended 31 March 2021 pursuant to RBI Notification RBI/2020-21/17 DOR.No.BP.BC/3/21.04.048/2020-21 dated 06 August 2020 (for restructuring of accounts of Micro, Small and Medium Enterprises (MSME) sector - Restructuring of advances having exposure less than or equal to ₹ 25 crores).

Type of borrower	Number of accounts restructured	(Amount in ₹ Million)
MSMEs	97	35.89
Total	97	35.89

(iv) COVID 19 Regulatory Package -

Asset classification and provisioning for the year ended 31 March 2020 pursuant to the notification Vide:DOR.No.BP.BC.63/21.04.048/2019-20 dated 17 April 2020:

Particulars	Amount
(i) Respective amounts in SMA/overdue categories, where the moratorium/deferment was extended, in terms of paragraph 2 and 3 of	
abovementioned the RBI circular.	894.25
(ii) Respective amount where asset classification benefits is extended	894.25
(iii) Provisions made during the quarter ended 31 March 2020 in terms of paragraph 5 of the above circular	89.43
(iv) Provisions adjusted during the respective accounting periods against slippages and the residual provisions in terms of paragraph 6	
	-

Dhani Loans and Services Limited (Formerly known as Indiabulls Consumer Finance Limited)

Annexure - V

Summary of significant accounting policies and other explanatory information to Reformatted Consolidated Ind AS Financial Information (All amounts are in Indian Rupees in million unless stated otherwise)

Note - 61

Additional information as required by paragraph 2 of the general instructions for preparation of consolidated financial statements to Schedule III to the Companies Act. 2013:

Additional information as required by paragraph 2 of the ger	neral instructions for preparat	ion of consolidated i	manciai statement	As at 31 Mar		2013.		
	Net Assets, i.e., total liabili		Share in p	profit or loss	Share in other	comprehensive ome	Share in total comp	rehensive incom
Name of the entity	As % of consolidated net assets	Amount	As % of consolidated profit or loss	Amount	As % of consolidated other comprehensive income	Amount	As % of total comprehensive income	Amount
Parent Company								
Dhani Loans and Services Limited	79.97%	32,731.85	102.34%	(1,185.41)	80.75%	15.16	102.70%	(1,170.25
(formerly, Indiabulls Consumer Finance Limited)				, ,				
Subsidiaries (Indian)								
Indiabulls Investment Advisors Limited	6.64%	2,719.52	3.63%	(42.02)	22.93%	4.30	3.31%	(37.72
Indiabulls Distribution Services Limited	12.19%	4,991.22	(13.99%)	162.01	0.00%	-	(14.22%)	162.01
Indiabulls Alternate Investments Limited	0.06%	22.81	(0.97%)	11.26	0.00%	-	(0.99%)	11.26
Transerv Limited (formerly Transerv Private Limited)	(0.45%)	(186.02)	5.33%	(61.73)	(3.68%)	(0.69)	5.48%	(62.42
Non Controlling interest in all subsidiaries	1.59%	651.21	3.66%	(42.36)	0.00%	-	3.72%	(42.36
Total	100.00%	40,930.60	100.00%	(1,158.25)	100.00%	18.77	100.00%	(1,139.48
				As at 31 Mar	ch 2020			
	Net Assets, i.e., total		Share in p	profit or loss	Share in other	comprehensive ome	Share in total comp	rehensive incom
Name of the entity	As % of consolidated net assets	Amount	As % of consolidated profit or loss	Amount	As % of consolidated other comprehensive income	Amount	As % of total comprehensive income	Amount
Parent Company								
Dhani Loans and Services Limited (formerly, Indiabulls Consumer Finance Limited)	68.57%	29,205.08	(42.22%)	158.01	97.93%	72.83	(76.97%)	230.84
Subsidiaries (Indian)								
Indiabulls Investment Advisors Limited	6.33%	2,695.72	160.07%	(599.10)	(0.95%)	(0.71)	200.00%	(599.81
Indiabulls Distribution Services Limited	20.09%	8,557.62	15.52%	(58.08)	0.00%	-	19.37%	(58.08
Indiabulls Alternate Investments Limited	0.16%	70.05	(3.22%)	12.03	0.00%	-	(4.01%)	12.03
Transerv Limited (formerly Transerv Private Limited)	0.66%	279.59	(19.34%)	72.36	1.27%	0.94	(24.45%)	73.30
Non Controlling interest in all subsidiaries	4.19%	1,785.69	(10.82%)	40.50	1.75%	1.30	(13.94%)	41.80

(Formerly known as Indiabulls Consumer Finance Limited)

Annexure - V

Summary of significant accounting policies and other explanatory information to Reformatted Consolidated Ind AS Financial Information

(All amounts are in Indian Rupees in million unless stated otherwise)

Note - 62

Group information

A. Information about subsidiary companies

Name of subsidiaries	Country of incorporation		ither directly or idiary	
			As at	As at
		31 March 2021	31 March 2020	31 March 2019
Indiabulls Investment Advisors Limited	India	100.00%	100.00%	100.00%
Indiabulls Distribution Services Limited	India	86.04%	86.04%	86.04%
Indiabulls Alternate Investments Limited	India	86.04%	86.04%	86.04%
Transerv Limited (formerly known as Transerv Private Limited) (Entity was associate as	India	100.00%	42.00%	0.00%
on 31 March 2019) (Refer "C" - Information on Associates)				

B. Subsidiary with material non-controlling interests (NCI)

Set out below is summarised financial information for each subsidiary that has non-controlling interests that are material to the group. The amounts disclosed for each subsidiary are before inter-company eliminations.

Name of entity	`	,	•	Principal	Proportion of o	ownership interests held by NCI	and voting rights
wante of citity				activities	As at	As at	As at
					31 March 2021	31 March 2020	31 March 2019
Transerv Limited				Wallet Business	0.00%	58.00%	Not applicable

Summarised financial information for Transerv Limited is set out below:

Particulars	As at	As at
r atticulats	31 March 2020	31 March 2019
Financial assets	187.87	
Non-financial assets	914.95	
Total assets	1,102.82	
Financial liabilities	497.60	NA
Non-financial Liabilities	56.52	INA
Total liabilities	554.12	
Equity attributable to the owners of the Holding Company	77.97	
Non-controlling interests	470.73	

(Formerly known as Indiabulls Consumer Finance Limited)

Annexure - V

Summary of significant accounting policies and other explanatory information to Reformatted Consolidated Ind AS Financial Information

(All amounts are in Indian Rupees in million unless stated otherwise)

Note - 62

Group information (continued)

C. Information about associates

	Country of	% of holding and voting power either directly or			
Name of associates	incorporation	indirectly through subsidiary		idiary	
		As at	As at	As at	
		31 March 2021	31 March 2020	31 March 2019	
Transerv Limited (formerly known as Transerv Private Limited)	India	0.00%	0.00%	33.00%	

During the year ended 31 March 2019, the Group had 33% shareholding in Transerv Limited (formerly known as Transerv Private Limited). The Group exercises significant influence over Transerv Limited and accordingly, the same has been accounted for as an "Associate" as per the provisions of Ind AS 28 "Investments in associates and joint venture". The Group's interest in Transerv Limited was accounted for using the equity method in the consolidated financial statements. The following table illustrates the summarised financial information of the Group's investment in Transerv Limited:

Particulars	As at
1 and unais	31 March 2019
Total assets	260.55
Total liabilities	180.15
Equity	80.41
Total revenue for the period*	0.98
Total expenses for the period*	1.84
Loss for the period*	0.86
Group's share of loss for the period*	0.28

^{*}from 29 March 2019 to 31 March 2019

⁽i) The associate has commitments outstanding as at 31 March 2019.

⁽ii) The associate has no contingent liabilities as at 31 March 2019.

⁽iii) During the year ended 31 March 2020, the Group has further acquired 9% shareholding and total shareholding stood at 42%. By virtue of control as per Ind AS 110- Consolidated Financial Statement, "Transerv Limited" has become subsidiary of the Group and same is consolidated in the consolidated financial statements for the financial year 2019-20.

(Formerly known as Indiabulls Consumer Finance Limited)

Summary of significant accounting policies and other explanatory information to Reformatted Consolidated Ind AS Financial Information (All amounts are in Indian Rupees in million unless stated otherwise)

As at 31 March 2021, there were no dues required to be credited to the Investor Education and Protection Fund under Section 124(5) of the Act. (31 March 2020: ₹ Nil and 31 March 2019: ₹ Nil).

In terms of our report of even date attached.

For Hem Sandeep & Co. Chartered Accountants

Firm's registration no. : 009907N

For and on behalf of the Board of Directors

Ajay Sardana Partner Membership No.: 089011	Pinank Jayant Shah Whole Time Director & Chief Executive Officer DIN: 07859798	Ajit Kumar Mittal Director DIN: 02698115	Rajeev Lochan Agrawal Chief Financial Officer	Manish Rustagi Company Secretary
Place: New Delhi	Place: Mumbai	Place: Mumbai	Place: Gurugram	Place: Gurugram
Date: 25 March 2022	Date: 25 March 2022	Date: 25 March 2022	Date: 25 March 2022	Date: 25 March 2022

Dhani Loans and Services Limited (Formerly known as Indiabulls Consumer Finance Limited) Annexure - VI Statement of Dividend

Dividend on Equity Shares

Particulars	For the year ended 31 March 2021	For the year ended 31 March 2020	For the year ended 31 March 2019
Equity Share Capital (₹ in million)	611.88	611.88	611.88
Face Value per Equity Share (in ₹)	10.00	10.00	10.00
Interim Dividend on Equity Shares (₹ per Equity Share)		28.25	18.85
Amount of total Dividend on Equity Shares (₹ in million)	-	1,728.56	462.80
Dividend Distribution Tax (₹ in million)	-	355.31	95.13
Rate of Dividend (in %)	-	282.50%	188.50%

Dividend on Preference Shares

Particulars	For the year ended 31 March 2021	For the year ended 31 March 2020	For the year ended 31 March 2019
Preference Share Capital (₹ in million)	-	-	-
Face Value Per Preference Share (in ₹)	-	-	10.00
Interim Dividend on Preference Shares (₹ per Share)	-	-	0.00
Amount of total Dividend on Preference Shares (₹ in million)	-	-	0.00*
Dividend Distribution Tax (₹ in million)	-	-	0.00*
Rate of Dividend (in %)	-	-	0.001%

^{*}Interim Dividend on preference shares was ₹550 and corporate dividend tax of ₹113 for the financial year ended 31 March 2019.

For and on behalf of the Board of Directors

Pinank Jayant Shah Whole Time Director & Chief Executive Officer DIN: 07859798

Place: Mumbai

Ajit Kumar Mittal

Director DIN: 02698115

Place: Mumbai

Rajeev Lochan Agrawal Chief Financial Officer Place: Gurugram

Date: 25 March 2022

Manish Rustagi Company Secretary

Place: Gurugram

Hem Sandeep & Co.

Chartered Accountants

Independent Auditors' Examination Report on the Reformatted Standalone Financial Information of Dhani Loans and Services Limited (Formerly Indiabulls Consumer Finance Limited)

To
Board of Directors
Dhani Loans and Services Limited
(Formerly Indiabulls Consumer Finance Limited)
M-62 & 63, First Floor,
Connaught Place,
New Delhi – 110 001, India

Subject: Proposed public issue by Dhani Loans and Services Limited (the "Company" or the "Issuer") of secured redeemable non-convertible debentures of face value of Rs. 1,000 each (the "NCDs"), aggregating up to Rs. 1,000 million ("Base Issue") with an option to retain oversubscription up to Rs. 1,000 million, aggregating up to Rs. 2,000 million ("Issue Size") ("Issue").

Dear Sirs/Madams,

- 1. We have examined the attached Reformatted Standalone Financial Information of Dhani Loans and Services Limited (Formerly Indiabulls Consumer Finance Limited) (the "Company"), as at and for each of the years ended on March 31, 2021, 2020 and 2019, comprising the Reformatted Standalone Statement of Assets and Liabilities as at March 31, 2021, March 31, 2020 and March 31, 2019, the Reformatted Standalone Statement of Profit and Loss (including other comprehensive income), the Reformatted Standalone Statement of Cash Flows, the Reformatted Standalone Statement of Changes in Equity for the years ended March 31, 2021, March 31, 2020 and March 31, 2019 and a summary of significant accounting policies and other explanatory information (collectively, the "Reformatted Standalone Financial **Information**") annexed to this report and prepared by the Company for the purpose of inclusion in the Draft Prospectus, (the "Draft Prospectus") and/or the Prospectus ("the Prospectus") to be filed by the Company with the Securities and Exchange Board of India ("SEBI"), BSE Limited, National Stock Exchange of India Limited (collectively referred to as "the Stock Exchanges") and Registrar of Companies, National Capital Territory of Delhi and Haryana (the "ROC"), in connection with its proposed Issue. The Reformatted Standalone Financial Information have been prepared by the management of the Company on the basis of Note 3 of Annexure V to the Reformatted Standalone Financial Information, which have been approved by the Bond Issue Committee of the Board of Directors of the Company at their meeting held on March 25, 2022, and have been prepared by the Company by taking into consideration, the requirements of:
 - a) Section 26 of Chapter III of the Companies Act, 2013, as amended (the "Act");
 - b) The Securities and Exchange Board of India (Issue and Listing of Non-Convertible Securities) Regulations, 2021 (the "**Regulations**"), issued by SEBI, in pursuance of the Securities and Exchange Board of India Act, 1992 (the "**SEBI Act**"); and

Office: D 118, Saket, New Delhi – 110017 Phone: +91 11 4052 4636 Email: info@hemsandeep.com

- c) The Guidance Note on Reports in Company Prospectuses (Revised 2019) issued by the Institute of Chartered Accountants of India ("ICAI"), as amended from time to time (the "Guidance Note").
- 2. The accompanying Reformatted Standalone Financial Information are prepared on the basis of the audited standalone financial statements (the "Audited Standalone Financial Statements") of the Company for the respective years audited by M/s Walker Chandiok and Co. LLP ("the Erstwhile Auditors") as referred to in paragraph 3 below.
- 3. The Erstwhile Auditors have expressed and unmodified opinion on the Audited Standalone Financial Statements of the Company as of and for the years ended March 31, 2021, March 31, 2020 and March 31, 2019 vide their reports dated June 18, 2021, June 25, 2020 and April 25, 2019.
- 4. The figures included in the Reformatted Standalone Financial Information, do not reflect the effect of events that occurred subsequent to the date of the reports on the respective years referred to in paragraph 3 above.
- 5. The audit report issued by the Erstwhile Auditors on the Audited Standalone Financial Statements for the year ended March 31, 2021, includes the following emphasis of matter paragraph:

Emphasis of Matter - Effects of COVID 19 pandemic

We draw attention to note 51 to the accompanying standalone financial statements, which describes the uncertainties relating to COVID-19 pandemic on the Company's operation that are dependent on the future developments and the management's evaluation of the impact on the impairment assessment of financial assets outstanding as at 31 March 2021. Our opinion is not modified in respect of this matter.

6. The audit report issued by the Erstwhile Auditors on the Audited Standalone Financial Statements for the year ended March 31, 2020, includes the following emphasis of matter paragraph:

Emphasis of matter:

We draw attention to Note 55 to the accompanying standalone financial statements, which describes the uncertainties relating to the effects of COVID-19 pandemic outbreak on the Company's operations that are dependent on future developments, and the impact thereof on the impairment assessment of financial assets outstanding as at 31 March 2020. Our opinion is not modified in respect of this matter.

7. The audit report issued by the Erstwhile Auditors on the Audited Standalone Financial Statements for the year ended March 31, 2019, includes the following Other matters paragraph:

Other Matters:

The comparative financial information for the transition date opening balance sheet as at 1 April 2017 prepared in accordance with Ind AS included in these standalone financial statements is based on the previously issued statutory financial statements for the year ended 31 March 2017 prepared in accordance with Accounting Standards prescribed under Section 133 of the Act, read with Rule 7 of the Companies (Accounts) Rules, 2014 (as amended). The standalone

financial statements for the year ended 31 March 2017 were audited by the Erstwhile auditor whose audit report dated 25 April 2017 expressed an unmodified opinion on those standalone financial statements. The standalone financial statements for the year ended 31 March 2017 have been adjusted for the differences in the accounting principles adopted by the Company on transition to Ind AS. We have audited these adjustments made by the management.

Further, the Company had prepared a separate set of statutory financial statements for the year ended 31 March 2018 in accordance with Accounting Standards prescribed under Section 133 of the Act, read with Rule 7 of the Companies (Accounts) Rules, 2014 (as amended) on which we issued our audit report dated 23 April 2018. These financial statements have been adjusted for the differences in the accounting principles adopted by the Company on transition to Ind AS. We have audited these adjustments made by the management. Our opinion is not modified in respect of this matter.

Extracts as per Paragraphs 5 to 7 above are from the Erstwhile Auditors reports on the Standalone Financial Statements of the respective years ended March 31, 2021, 2020 and 2019.

8. For the purpose of our examination, we have relied on Auditors' reports dated June 18, 2021, June 25, 2020 and April 25, 2019 issued by the Erstwhile Auditors on the Audited Standalone Financial Statements of the Company as at and for the years ended March 31, 2021, 2020 and 2019 as referred in paragraph 2 above.

Management's Responsibility for the Reformatted Standalone Financial Information

9. Management is responsible for the preparation of the Reformatted Standalone Financial Information, as mentioned in paragraph 1 above, for inclusion in the Draft Prospectus and/or the Prospectus to be filed by the Company in connection with the Issue, on the basis of accounting described in Note 3 of Annexure V to the Reformatted Standalone Financial Information. Management's responsibility includes designing, implementing and maintaining internal control relevant to the preparation and fair presentation of the Reformatted Standalone Financial Information that are free from material misstatement, whether due to fraud and error. The Management and the Board of Directors are also responsible for identifying and ensuring that the Company complies with the laws and regulations applicable to its activities, including compliance with the provisions of the laws and regulations that determine the reported amounts and disclosures in the Reformatted Standalone Financial Information.

Auditors' Responsibilities

- 10. We have examined the Reformatted Standalone Financial Information taking into consideration:
 - a. The terms of reference and terms of our engagement agreed upon with you in accordance with our engagement letter dated March 17, 2022 in connection with the proposed Issue;
 - b. the Guidance Note on Reports in Company Prospectuses (Revised 2019) issued by the Institute of Chartered Accountants of India (the "Guidance Note"). The Guidance Note also requires that we comply with the ethical requirements of the Code of Ethics issued by the ICAI.
 - c. Concepts of test checks and materiality to obtain reasonable assurance based on verification of evidence supporting the Reformatted Standalone Financial Information; and

- d. the requirements of Section 26 of the Act, the Regulations and the Guidance Note.
- 11. The Company proposes to make an offer which comprises an issue of Secured Redeemable Non-Convertible Debentures of face value of Rs.1,000 each by the Company, as may be decided by the Board of Directors of the Company.
- 12. We have complied with the relevant applicable requirements of the Standard on Quality Control (SQC) 1, Quality Control for Firms that Perform Audits and Reviews of Historical Financial Information, and Other Assurance and Related Services Engagements issued by the ICAI.

Reformatted Standalone Financial Information

- 13. The Audited Standalone Financial Statements of the Company as at and for the years ended March 31, 2021, 2020 and 2019 have been audited by the Erstwhile Auditors of the Company. For the purpose of our examination, we have relied solely on the auditor's reports for the year ended March 31, 2021, March 31, 2020 and March 31, 2019 dated June 18, 2021, June 25, 2020 and April 25, 2019 respectively issued by the Erstwhile Auditors of the Company. We have not carried out any audit tests or review procedures, and accordingly reliance has been placed on the Audited Standalone Financial Statements audited by the Erstwhile Auditors for the said years. These Audited Standalone Financial Statements as at and for the years ended March 31, 2021, 2020 and 2019 form the basis of the Reformatted Standalone Financial Information.
- 14. The Reformatted Standalone Financial Information has been compiled by the management from Audited Standalone Financial Statements of the Company as at and for the years ended March 31, 2021, March 31, 2020 and March 31, 2019 which were prepared in accordance with the Indian Accounting Standards as prescribed under Section 133 of the Act read with Companies (Indian Accounting Standards) Rules 2015, as amended, and other accounting principles generally accepted in India (referred to as "Ind AS"), which have been approved by the Board of Directors at their meetings held on June 18, 2021, June 25, 2020 and April 25, 2019 respectively.

Our opinion below on the Reformatted Standalone Financial Information is not modified in respect of the above matters with respect to our reliance on the work done and the reports of the Erstwhile Auditors.

Opinion

- 15. Taking into consideration the requirements of Section 26 of Part I of Chapter III of the Act, the Regulations and the terms of our engagement agreed with you, and based on the reliance placed on the reports of the Erstwhile Auditors, we further report that:
 - (a) Reformatted Standalone Financial Information of the Company as at and for each of the years ended March 31, 2021, 2020 and 2019 have been examined by us, as set out in Annexure I to Annexure IV to this report. These Reformatted Standalone Financial Information have been prepared after regroupings as considered appropriate, which is more fully described in significant accounting policies and notes (Refer Annexure V).
 - (b) based on our examination as above:
 - (i) the Reformatted Standalone Financial Information have to be read in conjunction with the notes given in Annexure V; and
 - (ii) the figures of earlier periods have been regrouped (but not restated retrospectively for changes in accounting policies and audit qualifications), as considered appropriate and to

conform to the classification adopted for the Reformatted Standalone Financial Information as at and for the year ended March 31, 2021.

Other Financial Information

- 16. At the Company's request, we have also examined the following other financial information proposed to be included in the Draft Prospectus and/or Prospectus prepared by the Management and approved by the Bond Issue Committee of the Board of Directors of the Company and annexed to this report relating to the Company, as at and for each of the years ended March 31, 2021, 2020 and 2019:
- Statement of Dividend, enclosed as Annexure VI

Other Matters

- 17. We have not audited any financial statements of the Company as of or for the years ended March 31, 2021, 2020 or 2019 and for any period subsequent to March 31, 2021. Accordingly, we express no opinion on the financial position, profit and loss or cash flows of the Company as of and for the year March 31, 2021, 2020, 2019 or for any date or for any period subsequent to March 31, 2021.
- 18. In the preparation and presentation of Reformatted Standalone Financial Information based on Audited Standalone Financial Statements, no adjustments have been made for any events occurring subsequent to dates of the audit reports specified in paragraph 2 above.
- 19. We have no responsibility to update our report for events and circumstances occurring after the date of the report.
- 20. This report should not in any way be construed as a reissuance or re-dating of any of the previous audit reports issued by the Erstwhile auditors, nor should this be construed as a new opinion on any of the financial statements referred to herein.

Restrictions on use

21. This report is addressed to and is provided to enable the Company for inclusion in the Draft Prospectus and/or Prospectus, to be filed by the Company in connection with the Issue with the Stock Exchanges, ROC and with the SEBI. The Reformatted Standalone Financial Information may, therefore, not be suitable for another purpose or distributed to any other person, without our prior written consent.

For Hem Sandeep & Co. Chartered Accountants

Firm Registration No.: 009907N

Ajay Sardana Partner

Membership No.: 089011

Place: New Delhi Date: March 25, 2022

UDIN: 22089011AFXVBR6

(Formerly known as Indiabulls Consumer Finance Limited)

ANNEXURE I - REFORMATTED STANDALONE STATEMENT OF ASSETS AND LIABILITIES (All amounts are in Indian Rupees in millions unless stated otherwise)

	Notes	As at 31-Mar-2021	As at 31-Mar-2020	As at 31-Mar-2019
ASSETS				
1 Financial assets				
(a) Cash and cash equivalents	4	9,961.43	19,668.69	9,307.85
(b) Other bank balances	5	2,428.59	3,379.85	1,453.88
(c) Loans	6	37,211.73	41,795.45	1,05,081.33
(d) Investments	7	24,094.04	19,399.15	5,766.34
(e) Other financial assets	8	837.32	5,219.99	478.94
Total financial assets		74,533.11	89,463.13	1,22,088.34
2 Non-financial assets				
(a) Current tax assets (net)	9	1,256.94	909.37	71.35
(b) Deferred tax assets (net)	10	1,047.85	479.91	339.33
(c) Investment accounted for using equity method	11	-	-	357.04
(d) Property, plant and equipment	12(a)	601.29	630.84	309.33
(e) Right-of-use assets	12(b)	1,214.69	2,209.50	-
(f) Intangible assets under development	12(c)	38.05	54.26	24.61
(g) Other intangible assets	12(d)	446.55	487.96	518.49
(h) Other non-financial assets	13	421.99	1,203.14	868.90
Total non-financial assets		5,027.36	5,974.98	2,489.05
TOTAL ASSETS		79,560.47	95,438.11	1,24,577.39
LIABILITIES AND EQUITY LIABILITIES 1 Financial liabilities				
(a) Derivative financial instruments (b) Payables	14	-	-	20.94
(I) Trade payables	15			
(i) Dues of micro enterprises and small enterprises		-	_	_
(ii) Other than micro enterprises and small enterprises		378.56	632.35	580.41
(II) Other payables	16			
(i) Dues of micro enterprises and small enterprises		_	_	_
(ii) Other than micro enterprises and small enterprises		911.49	300.95	181.94
(c) Debt securities	17	7,706.03	8,042.78	17,389.62
(d) Borrowings (other than debt securities)	18	23,879.34	39,699.95	58,362.10
(e) Lease liabilities	19	1,338.99	2,334.33	-
(f) Other financial liabilities	20	3,239.16	1,369.82	4,002.16
Total financial liabilities		37,453.57	52,380.18	80,537.17
2 Non-financial liabilities				
(a) Provisions	21	214.44	244.14	106.75
(b) Other non-financial liabilities	22	135.67	436.41	252.18
Total non-financial liabilities		350.11	680.55	358.93
3 EQUITY				
(a) Equity share capital	23	611.88	611.88	611.88
(b) Instruments entirely equity in nature	24	-	_	_
(c) Other equity	25	41,144.91	41,765.50	43,069.41
Total equity		41,756.79	42,377.38	43,681.29
TOTAL LIABILITIES AND EQUITY		79,560.47	95,438.11	1,24,577.39

 $The \ accompanying \ notes \ form \ an \ integral \ part \ of \ these \ Reformatted \ Standalone \ Financial \ Informations.$

This is Reformatted Standalone Statement of Assets and Liabilities referred to in our report of even date.

For Hem Sandeep & Co

Chartered Accountants

Firm's registration no. : 009907N

For and on behalf of the Board of Directors

Ajay Sardana	Pinank Jayant Shah	Ajit Kumar Mittal	Rajeev Lochan Agrawal	Manish Rustagi
Partner	Whole Time Director &	Director	Chief Financial Officer	Company Secretary
Membership No.: 089011	Chief Executive Officer DIN: 07859798	DIN: 02698115		
Place: New Delhi	Place: Mumbai	Place: Mumbai	Place: Gurugram	Place: Gurugram
Date: 25 March 2022	Date: 25 March 2022	Date: 25 March 2022	Date: 25 March 2022	Date: 25 March 2022

(Formerly known as Indiabulls Consumer Finance Limited)

ANNEXURE II - REFORMATTED STANDALONE STATEMENT OF PROFIT AND LOSS (All amounts are in Indian Rupees in millions unless stated otherwise)

Parti	culars	Notes	Year ended 31-Mar-21	Year ended 31-Mar-20	Year ended 31-Mar-19
I	Revenue from operations				
(i)	Interest income	26	8,008.09	17,594.50	14,670.49
(ii)	Dividend income	27	-	493.49	253.48
(iii)		28	836.36	913.86	1,183.31
(iv)		29	305.58	-	75.35
(v)	Net gain on derecogntion of financial assets	30	1,001.78	6,166.90	297.96
	Total revenue from operations		10,151.81	25,168.75	16,480.59
II	Other income	31	476.87		19.61
III	Total Income (I+II)		10,628.68	25,168.75	16,500.20
IV	Expenses				
(i)	Finance costs	32	4,359.09	7,396.61	5,594.78
(ii)	Net loss on fair value changes	29	-	141.52	-
(iii)		33	1,539.34	8,162.52	1,030.13
(iv)	Employee benefits expense	34	3,034.84	4,178.45	2,299.26
(v)	Depreciation and amortisation	35	570.72	780.20	189.08
(vi)	Other expenses	36	1,822.69	4,013.35	2,052.99
	Total expenses		11,326.68	24,672.65	11,166.24
\mathbf{v}	(Loss)/profit before tax (III-IV)		(698.00)	496.10	5,333.96
VI	Tax expense:	37			
	(i) Current tax		416.02	118.63	1,553.00
	(ii) Deferred tax credit		(573.05)	(165.07)	(220.98)
	Net tax expense		(157.03)	(46.44)	1,332.02
	(Loss)/ profit for the year (V-VI)		(540.97)	542.54	4,001.94
VIII	Other comprehensive income				
	(i) Items that will not be reclassified to profit or loss				
	(a) Remeasurement of defined benefit plans		55.95	(8.58)	(4.46)
	(b) Income tax expense relating to above items		(14.08)	2.16	1.56
	(ii) Items that will be reclassified to profit or loss				
	(a) Changes in fair valuation of financial assets		(35.70)	105.90	-
	(b) Income tax expense relating to above items		8.98	(26.65)	
	Other comprehensive income (i + ii)		15.15	72.83	(2.90)
IX	Total comprehensive income for the year (VII+VIII)		(525.82)	615.37	3,999.04
X	Earnings per equity share	38			
	Basic (in ₹)		(8.84)	8.87	79.49
	Diluted (in ₹)		(8.84)	8.87	71.66

The accompanying notes form an integral part of these Reformatted Standalone Financial Informations.

This is Reformatted Standalone Statement of Profit and Loss referred to in our report of even date.

For Hem Sandeep & Co

Chartered Accountants Firm's registration no.: 009907N

For and on behalf of the Board of Directors

Ajay Sardana Partner Membership No.: 089011	Pinank Jayant Shah Whole Time Director & Chief Executive Officer DIN: 07859798	Ajit Kumar Mittal Director DIN: 02698115	Rajeev Lochan Agrawal Chief Financial Officer	Manish Rustagi Company Secretary
Place: New Delhi	Place: Mumbai	Place: Mumbai	Place: Gurugram	Place: Gurugram
Date: 25 March 2022	Date: 25 March 2022	Date: 25 March 2022	Date: 25 March 2022	Date: 25 March 2022

	Particulars	For the year ended 31 March 2021	For the year ended 31 March 2020	For the year ended 31 March 2019
	Cash flow from operating activities:			
	Net profit/(loss) before tax	(698.00)	496.10	5,333.96
	Adjustments for :	(*******)		.,
	Depreciation and amortisation	570.72	780.20	189.08
	Impairment on financial instruments	1,539.34	8,162.52	1,030.13
	Provision for gratuity and compensated absences	44.88	126.31	35.87
	Interest on lease liabilities	167.40	247.89	-
	(Profit)/loss on fair value changes	(305.58)	141.52	(75.35)
	Gain on sale of loan portfolio through assignment	3,575.77	(3,962.13)	(298.07)
	Effective interest rate adjustment for financial instruments	222.09	265.92	(210.29)
	Share based payments to employees	(104.15)	150.42	345.37
	Operating profit before working capital changes	5,012.47	6,408.75	6,350.70
	Adjustments for:			
	Loans	2,980.67	55,420.83	(66,086.34)
	Other financial assets	1,676.57	(2,933.22)	(806.25)
	Other non financial assets	674.54	(387.44)	(440.93)
	Derivative liabilities	-	(20.94)	(47.04)
	Trade payables	(253.79)	51.94	303.15
	Other payables	610.54	119.01	145.94
	Other financial liabilities	1,809.86	(2,539.92)	(2,187.08)
	Provisions	(18.62)	2.49	44.33
	Other non financial liabilties	(300.74)	184.23	121.45
		7,179.03	49,896.98	(68,952.77)
	Cash generated from operating activities	12,191.50	56,305.73	(62,602.07)
	Income taxes paid (including tax deducted at source)	(763.60)	(956.64)	(1,613.34)
	Net cash generated from operating activities	11,427.90	55,349.09	(64,215.41)
	Cash flow from investing activities:			
	Purchase of property, plant and equipment, intangible assets	(71.60)	((42.05)	(722.40)
	under development and intangible assets	(71.68)	(642.95)	(732.40)
	Investment made in Subsidiaries and Associates	(760.65)	(8,195.26)	(357.04)
	Purchase/sale of investments (net)	(3,628.66)	(5,222.03)	(1,202.73)
	Net cash used in investing activities	(4,460.99)	(14,060.24)	(2,292.17)
		(1,100.55)	(11,000.21)	(2,2,2,11)
	Cash flow from financing activities: Proceeds from issue of equity shares (including premium)	_		25 722 49
	Repayment of preference shares (including premium)	-	-	25,722.48 (2,750.00)
	Proceeds from debt securities	5,250.00	4,182.03	78,653.97
	Repayment of debt securities	(5,714.51)	(13,750.00)	(64,641.92)
	Proceeds from borrowings other than debt securities	2,050.00	17,255.28	93,721.11
	Repayment of borrowings other than debt securities	(17,896.09)	(36,040.47)	(63,155.83)
	Payment of lease liabilities	(363.58)	(490.98)	(00)130.00)
	Dividends paid (including dividend distribution tax)	(565.56)	(2,083.87)	(557.93)
	Net cash used in financing activities	(16,674.18)	(30,928.01)	66,991.88
)	Net increase/(decrease) in cash and cash equivalents (A+B+C)	(9,707.27)	10,360.84	484.30
,	, , , ,	` '	,	
	Cash and cash equivalents at the beginning of the year	19,668.69	9,307.85	8,823.55
	B - West Colonial Col	9,961.43	19,668.69	9,307.85
	Reconciliation of cash and cash equivalents as above with other bank balances			
	Cash and Cash equivalents at the end of the year as per above	9,961.43	19,668.69	9,307.85
	Add: Fixed deposits with original maturity over 3 months	2,428.59	3,379.85	1,453.88
		_,	-,	,

¹ The above cash flow statement has been prepared under the "Indirect Method" as set out in Indian Accounting Standard (Ind AS) -7 'Statement of Cash Flows' as specified under Section 133 of the Companies Act, 2013, read with Rule 7 of the Companies (Accounts) Rules, 2014, as amended.

2 Cash and cash equivalents as at the end of the year include:			
Cash in hand	0.02	0.62	0.09
Balances with banks:			
- in current accounts	3,907.93	18,168.11	8,502.99
 in term deposits with original maturity of less than three months* 	6,053.48	1,499.96	804.77
Cash and cash equivalents at the end of the year	9,961.43	19,668.69	9,307.85

^{*[₹ 378.84} Millions (31 March 2020: ₹ 250.07 Millions, 31 March 2019: ₹ 55.67 Millions] pledged for overdraft facilities availed by the Company

The accompanying notes form an integral part of these Reformatted Standalone Financial Informations.

This is Reformatted Standalone Statement of Cash Flow Statement referred to in our report of even date.

For Hem Sandeep & Co Chartered Accountants Firm's registration no.: 009907N

Ajay Sardana Partner Membership No.: 089011	Pinank Jayant Shah Whole Time Director & Chief Executive Officer DIN: 07859798	Ajit Kumar Mittal Director DIN: 02698115	Rajeev Lochan Agrawal Chief Financial Officer	Manish Rustagi Company Secretary
Place: New Delhi	Place: Mumbai	Place: Mumbai	Place: Gurugram	Place: Gurugram
Date: 25 March 2022	Date: 25 March 2022	Date: 25 March 2022	Date: 25 March 2022	Date: 25 March 2022

³ For disclosures relating to changes in liabilities arising from financing activities, refer note 49

(Formerly known as Indiabulls Consumer Finance Limited)

ANNEXURE IV - REFORMATTED STANDALONE STATEMENT OF CHANGES IN EQUITY

(All amounts are in Indian Rupees in millions unless stated otherwise)

(A) Equity share capital (refer note 23)

Particulars	Balance as at 1	Changes during the year	Balance at 31	Changes during	Balance at 31	Changes during	
Tatteulais	April 2018	Changes during the year	March 2019	the year	March 2020	the year	Balance at 31 March 2021
Equity share capital	245.52	366.36	611.88	-	611.88	-	611.88

(B) Other equity (refer note 25)

Particulars	Securities premium	Capital redemption reserve	Reserve Fund (U/s 45-IC of RBI Act, 1934)	Share options outstanding account	Retained earnings	Change in fair value of loan assets through other comprehensive income	Other component of equity	Deemed equity contribution by Holding Company	Debenture redemption reserves	Total
Balance as at 1 April 2018	14392.32	10.00	418.68	243.98	1434.26		-	85.12		16,584.36
Profit for the year	-	-	-	-	4,001.94	-	-	-	-	4,001.94
Other comprehensive income (net of tax)	-	-	-	-	(2.90)	-	-	-	-	(2.90)
Transfer from retained earnings	-	-	799.81	-	(841.46)	-	-	-	41.65	-
Issue of equity shares Adjustment of compulsory convertible preference shares	25,356.12	-	-	-	-	-	-	-	-	25,356.12
(refer note 24)	(2,695.00)	-	-	-	-	-	-	-	-	(2,695.00)
Share based payment to employees	- '	-	-	345.37	-	-	-	-	-	345.37
Transfer to retained earnings	-	-	-	(1.28)	1.28	-	-	-	-	-
Equity component for financial guarantee	-	-	-	-	-	-	-	37.45	-	37.45
Dividends (including dividend distribution tax) during the	-	-	-	-	(557.93)	-	-	-	-	(557.93)
Balance as at 31 March 2019	37,053.44	10.00	1,218.49	588.07	4,035.19	-	-	122.57	41.65	43,069.41
Profit for the year	-	-	-	-	542.54	-	-	-	-	542.54
Other comprehensive income (net of tax)	-	-	-	-	(6.42)	79.25	-	-	-	72.83
Transfer from retained earnings	-	-	108.51	-	(108.51)	-	-	-	-	-
Transfer from debenture redemption reserve during the year	-	-	-	-	41.65	-	-	-	(41.65)	-
Share based payment to employees	-	-	-	150.42	-	-	-	-	-	150.42
Transfer to other component of equity	-	-	-	(61.04)	-	-	61.04	-	-	-
Equity component for financial guarantee	-	-	-	-	-	-	-	14.17	-	14.17
Transfer to retained earnings	-	-	-	(19.22)	19.22	-	-	-	-	-
Dividends (including dividend distribution tax) during the										
year (₹ 28.25 per share)	-	-	-	-	(2,083.87)	-	-	-	-	(2,083.87)
Balance as at 31 March 2020	37,053.44	10.00	1,327.00	658.23	2,439.80	79.25	61.04	136.74	-	41,765.50
Loss for the year	-	-	-	-	(540.97)	-	-	-		(540.97)
Other comprehensive income (net of tax)	-	-	-	-	41.87	(26.72)	-	-	-	15.15
Share based payment to employees	-	-	-	(104.15)	-	- 1	-	-	-	(104.15)
Transfer to other component of equity	-	-	-	(304.26)	-	-	304.26	-	-	- '
Equity component for financial guarantee	-	-	-	- 1	-	-	-	9.38	-	9.38
Balance as at 31 March 2021	37,053.44	10.00	1,327.00	249.82	1,940.70	52.53	365.30	146.12	-	41,144.91

The accompanying notes form an integral part of these Reformatted Standalone Financial Informations.

This is the Reformatted Standalone Statement of Changes in Equity referred to in our report of even date.

For Hem Sandeep & Co

Chartered Accountants

For and on behalf of the Board of Directors

Firm's registration no.: 009907N

Ajay Sardana Pinank Jayant Shah Ajit Kumar Mittal Rajeev Lochan Agrawal Partner Whole Time Director & Director Chief Financial Officer Membership No.: 089011 Chief Executive Officer DIN: 02698115 DIN: 07859798

Place: New Delhi Place: Mumbai Place: Mumbai Place: Gurugram Place: Gurugram Date: 25 March 2022
Manish Rustagi

Company Secretary

(Formerly known as Indiabulls Consumer Finance Limited)

ANNEXURE V - Summary of significant accounting policies and other explanatory information to Reformatted Standalone Financial Information

Dhani Loans and Services Limited (formerly known as Indiabulls Consumer Finance Limited) ('the Company') is a public limited Company incorporated under the provisions of Companies Act, 1956 and is engaged in the business of financing and investing related activities. The Company is a non-deposit accepting Non-Banking Financial Company ('NBFC-ND') and is registered as a Non-Banking Financial Company with the Reserve Bank of India ("RBI") under section 45-IA of the Reserve Bank of India Act, 1934. The Company is domiciled in India and its registered office is situated at M-62 a 63, First Floor, Connaught Place, New Delhi - 110001.

In accordance with the provisions of Section 4, 13 and 14 and other applicable provisions of the Companies Act 2013 (the 'Act'), the members of the Company at their Extraordinary General Meeting held on 2 July 2020 accorded their approval to change the name of the Company. The Company has since received a fresh certificate of incorporation consequent upon change of name from the Registrar of Companies National Capital Territory of Delhi and Haryana dated 7 July 2020 in respect of the said change. Accordingly the name of the Company was changed from "Indiabulls Consumer Finance Limited" to "Dhani Loans and Services Limited" effective from 7 July 2020.

Basis of preparation

(i) Statement of compliance

(i) The Reformatted Standalone Financial Information of the Company comprise of the Reformatted Standalone Statement of Assets and Liabilities as at 31 March 2021, 31 March 2020 and 31 March 2019, the related Reformatted Standalone Statement of Profit and Loss (including other comprehensive income), the Reformatted Standalone Statement of Cash Flows , the Reformatted Standalone Statement of Changes in Equity for the years ended 31 March 2021, 31 March 2020 and 31 March 2019, and the summary of significant accounting policies and other explanatory information (collectively, the Reformatted Standalone 'Financial Information' or 'Financial Statements') and have been extracted by the Management from the Audited Standalone Financial Statements of the Company for the year ended 31 March 2021, 31 March 2020 and 31 March 2019 ("Audited Standalone Financial

The Reformatted Standalone Financial Information have been prepared by the management in connection with the proposed issue of non convertible debentures of the Company to be listed on BSE Limited and National Stock Exchange of India (collectively the "Stock Exchanges" in accordance with the requirements of section 26 of the act, the Securities and Exchange Board of India (Issue and Listing of Non-Convertible Securities) Regulations, 2021 (the "SEBI Regulations"), issued by SEBI, in pursuance of the Securities and Exchange Board of India Act, 1992 (the "SEBI Act"), as amended from The Reformatted Standalone Financial Statements have been extracted from the Audited Standalone Financial Statements of the Company which have been prepared in accordance with the Indian Accounting Standards (IND AS) as per the Companies (Indian Accounting Standards) Rules, 2015, as amended by the Companies (Indian Accounting Standards) Rules, 2016, notified under Section 133 of the Act, other relevant provisions of the Act, guidelines issued by the RBI as applicable to an NBFCs and other accounting principles generally accepted in India. Any application guidance / clarifications/directions issued by RBI or other regulators are implemented as and when they are issued /applicable. The Company has uniformly applied the accounting policies for all the periods presented in these financial statements.

The Reformatted Standalone Financial Statements for the year ended 31 March 2021, 31 March 2020 and 31 March 2019 were authorized and approved for issue by the Board of Directors on 25 March 2022

(ii) Presentation of Standalone financial statements
The Reformatted Standalone Statement of Assets and Liabilities, Statement of Profit and Loss and Statement of Changes in Equity are prepared and presented as per presented in the format prescribed in the Division III of Schedule III of the Act. The Statement of Cash Flows has been prepared and presented as per the requirements of Ind AS. A summary of the significant accounting policies and other explanatory information is in accordance with the Companies (Indian Accounting Standards) Rules, 2015 as specified under Section 133 of the Act including applicable Indian Accounting Standards (Ind AS) and accounting principles generally accepted in India.

(iii) Historical cost convention
The standalone financial statements have been prepared on going concern basis in accordance with accounting principles generally accepted in India. Further, the standalone financial statements have been prepared on historical cost basis except for certain financial assets and financial liabilities and share based payments which are measured at fair values as explained in relevant accounting policies.

Summary of significant accounting policies

The standalone financial statements have been prepared using the significant accounting policies and measurement bases summarised as below. These policies are applied consistently for all the periods presented in the standalone financial statements.

a) Property, plant and equipment

Recognition and initial measurement

Property, plant and equipment are stated at their cost of acquisition. The cost comprises purchase price, borrowing cost if capitalization criteria are met and directly attributable cost of bringing the asset to its working condition for the intended use. Any trade discount and rebates are deducted in arriving at the purchase price. Subsequent costs are included in the asset's carrying amount or recognised as a separate asset, as appropriate, only when it is probable that future economic benefits associated with the item will flow to the Company. All other repair and maintenance costs are recognised in statement of profit and loss.

Subsequent costs are included in the asset's carrying amount or recognised as a separate asset, as appropriate, only when it is probable that future economic benefits associated with the item will flow to the Company and the cost of the item can be measured reliably. All other repair and maintenance costs are recognised in statement of profit and loss.

Subsequent measurement (depreciation method, useful lives and residual value)

Property, plant and equipment are subsequently measured at cost less accumulated depreciation and impairment losses. Depreciation on property, plant and equipment is provided on the straight line method over the useful life of the assets as prescribed under Part 'C' of Schedule II of the Act.

Asset class	Useful life
Computer equipment	3 years
Office equipment	5 years
Furniture and fixtures	10 years
Vehicles	8 years
Servers and networks	6 years
Leasehold improvements	Lower of useful life of the asset or lease term

Depreciation is calculated on pro rata basis from the date on which the asset is ready for use or till the date the asset is sold or disposed.

The residual values, useful lives and method of depreciation are reviewed at the end of each financial year.

(Formerly known as Indiabulls Consumer Finance Limited)

ANNEXURE V - Summary of significant accounting policies and other explanatory information to Reformatted Standalone Financial Information

An item of property, plant and equipment and any significant part initially recognised is derecognised upon disposal or when no future economic benefits are expected from its use or disposal. Any gain or loss arising on de-recognition of the asset (calculated as the difference between the net disposal proceeds and the carrying amount of the asset) is recognised in the statement of profit and loss, when the asset is derecognised.

b) Intangible assets

Recognition and initial measurement

Intangible assets are stated at their cost of acquisition. The cost comprises purchase price including any import duties and other taxes (other than those subsequently recoverable from taxation authorities), borrowing cost if capitalization criteria are met and directly attributable cost of bringing the asset to its working condition for the intended use.

Subsequent measurement (amortisation method useful lives and residual value)

Subsequent measurement (umortisation method, useful tives and restaud value)	
Asset class	Useful life
Software	4 - 10 years

Intangible assets are amortised from the date when the assets are available for use. The estimated useful life (amortisation period) of the intangible assets is arrived basis the expected pattern of consumption of economic benefits and is reviewed at the end of each financial year and the amortisation period is revised to reflect the changed pattern, if any.

The Company had developed a software that is used to enhance the company's business in e-wallet segment. Useful life of that software were estimated 4 year basis the expected economic benefit from the software. However, the company has reassessed the expected pattern of consumption of economic benefit basis technical estimate of the software and expect benefits will flow to the Company till 10 years.

Intangible assets under development

Intangible assets under development represents expenditure incurred in respect of intangible assets under development and are carried at cost. Cost includes development cost, borrowing costs and other direct expenditure necessary to create, produce and prepare the asset to be capable of operating in the manner intended by management. These are recognised as assets when the Company can demonstrate following recognition requirements:

- The development costs can be measured reliably
- The project is technically and commercially feasible
- The Company intends to and has sufficient resources to complete the project
- The Company has the ability to use or sell such intangible asset
- The asset will generate probable future economic benefits

Amortisation of the asset begins when development is complete and the asset is available for use.

d) Revenue recognition

Revenue (other than for those items to which Ind AS 109 Financial Instruments are applicable) is measured at fair value of the consideration received or receivable. Ind AS 115, Revenue from contracts with customers, outlines a single comprehensive model of accounting for revenue arising from contracts with customers.

The Company recognises revenue from contracts with customers based on a five step model as set out in Ind AS 115:

Step 1: Identify contract(s) with a customer: A contract is defined as an agreement between two or more parties that creates enforceable rights and obligations and sets out the criteria for every contract that must be met.

Step 2: Identify performance obligations in the contract: A performance obligation is a promise in a contract with a customer to transfer a good or service to the customer.

Step 3: Determine the transaction price: The transaction price is the amount of consideration to which the Company expects to be entitled in exchange for transferring promised goods or services to a customer, excluding amounts collected on behalf of third parties.

Step 4: Allocate the transaction price to the performance obligations in the contract: For a contract that has more than one performance obligation, the Company allocates the transaction price to each performance obligation in an amount that depicts the amount of consideration to which the Company expects to be entitled in exchange for satisfying each performance obligation.

The Company recognises revenue from the following sources:

Interest consists of consideration for the time value of money, for the credit risk associated with the principal amount outstanding during a particular period of time and for other basic lending risks and costs, as well as a profit margin. Interest income are recognised using the effective interest method ('EIR'). Calculation of the EIR includes all fees received or cost incurred that are incremental and directly attributable to the acquisition of a financial asset. Interest income is calculated by applying the EIR to the gross carrying amount of non-credit impaired financial assets.

ii. Net gain on fair value changes

The Company designates certain financial assets for subsequent measurement at fair value through profit or loss (FVTPL) or fair value through other comprehensive income (FVOCI). The Company recognises gains on fair value change of financial assets measured at FVTPL and realised gains on derecognition of financial asset measured at FVTPL and FVOCI on net basis.

(Formerly known as Indiabulls Consumer Finance Limited)

ANNEXURE V - Summary of significant accounting policies and other explanatory information to Reformatted Standalone Financial Information

iii Dividend incom

Dividend income is recognised when the Company's right to receive dividend is established by the reporting date and no significant uncertainty as to collectability exists.

in Fees and commission income

Revenue from fee and commission is measured at fair value of the consideration received or receivable. Revenue is recognised as and when the Company satisfies the associated performance obligation in accordance with the identified contract with the customers and when there is no uncertainty in the ultimate realisation/collection

v. Income from assignment

Gains arising out of direct assignment transactions comprise the difference between the interest on the loan portfolio and the applicable rate at which the direct assignment is entered into with the assignee, also known as the right of excess interest spread (EIS). The future EIS basis the scheduled cash flows on execution of the transaction, discounted at the applicable rate entered into with the assignee is recorded upfront in the statement of profit and loss and correspondingly EIS receivable is recognised under head other financial asset. EIS evaluated and adjusted for ECL and expected prepayment.

e) Borrowing costs

Borrowing costs that are directly attributable to the acquisition and/or construction of a qualifying asset, till the time such qualifying assets become ready for its intended use sale, are capitalised. Borrowing costs consists of interest and other cost that the Company incurred in connection with the borrowing of funds. A qualifying asset is one that necessarily takes substantial period of time to get ready for its intended use. All other borrowing costs are charged to the Statement of Profit and Loss as incurred basis the effective interest rate method.

f) Taxation

Tax expense recognised in Statement of Profit and Loss comprises the sum of deferred tax and current tax except to the extent it recognised in other comprehensive income or directly in equity.

Current tax comprises the tax payable or receivable on taxable income or loss for the year and any adjustment to the tax payable or receivable in respect of previous years. Current tax is computed in accordance with relevant tax regulations. The amount of current tax payable or receivable is the best estimate of the tax amount expected to be paid or received after considering uncertainty related to income taxes, if any. Current tax relating to items recognised outside profit or loss is recognised outside profit or loss (either in other comprehensive income or in equity).

Current tax assets and liabilities are offset only if there is a legally enforceable right to set off the recognised amounts, and it is intended to realise the asset and settle the liability on a net basis or simultaneously.

Deferred tax is recognised in respect of temporary differences between carrying amount of assets and liabilities for financial reporting purposes and corresponding amount used for taxation purposes. Deferred tax assets are recognised on unused tax loss, unused tax credits and deductible temporary differences to the extent it is probable that the future taxable profits will be available against which they can be used. This is assessed based on the Company's forecast of future operating results, adjusted for significant non-taxable income and expenses and specific limits on the use of any unused tax loss. Unrecognised deferred tax assets are re-assessed at each reporting date and are recognised to the extent that it has become probable that future taxable profits will allow the deferred tax asset to be recovered.

Deferred tax assets and liabilities are measured at the tax rates that are expected to apply in the year when the asset is realised or the liability is settled, based on tax rates (and tax laws) that have been enacted or substantively enacted at the reporting date. The measurement of deferred tax reflects the tax consequences that would follow from the manner in which the Company expects, at the reporting date to recover or settle the carrying amount of its assets and liabilities. Deferred tax assets and liabilities are offset only if there is a legally enforceable right to set off the recognised amounts, and it is intended to realise the asset and settle the liability on a net basis or simultaneously. Deferred tax relating to items recognised outside statement of profit and loss is recognised outside statement of profit or loss (either in other comprehensive income or in equity).

g) Employee benefits

Short-term employee benefits

Short-term employee benefits comprise of employee costs such as salaries, bonus etc. is recognised on the basis of the amount paid or payable for the period during which services are rendered by the employee.

Other long-term employee benefits

The Company also provides the benefit of compensated absences to its employees which are in the nature of long-term employee benefit plan. Liability in respect of compensated absences becoming due and expected to availed after one year from the balance sheet date is estimated in the basis of an actuarial valuation performed by an independent actuary using the projected unit credit method as on the reporting date. Actuarial gains and losses arising from past experience and changes in actuarial assumptions are charged to Statement of Profit and Loss in the year in which such gains or losses are determined.

Post-employment benefit plans are classified into defined benefits plans and defined contribution plans as under:

Defined contribution plans

The Company has a defined contribution plans namely provident fund, pension fund and employees state insurance scheme. The contribution made by the Company in respect of these plans are charged to the Statement of Profit and Loss.

Defined benefit plans

The Company has unfunded gratuity as defined benefit plan where the amount that an employee will receive on retirement is defined by reference to the employee's length of service and final salary. The liability recognised in the balance sheet for defined benefit plans as the present value of the defined benefit obligation (DBO) at the reporting date. Management estimates the DBO annually with the assistance of independent actuaries. Actuarial gains/losses resulting from re-measurements of the liability are included in other comprehensive income.

(Formerly known as Indiabulls Consumer Finance Limited)

ANNEXURE V - Summary of significant accounting policies and other explanatory information to Reformatted Standalone Financial Information

h) Share based payments

Share based compensation benefits are provided to employees via Dhani Services Limited (Formarly known as Indiabulls Ventures Limited) ('Holding Company') Employee Stock Option Plans (ESOPs). The employee benefits expense is measured using the fair value of the employee stock options and is recognised over vesting period with a corresponding increase in equity. The vesting period is the period over which all the specified vesting conditions are to be satisfied. On the exercise of the employee stock options, the employees of the Company will be allotted Holding Company's equity shares.

i) Impairment of non-financial assets

At each reporting date, the Company assesses whether there is any indication that an asset may be impaired. If any such indication exists, the Company estimates the recoverable amount of the asset. Recoverable amount is higher of an asset's net selling price and its value in use. If such recoverable amount of the asset or the recoverable amount of the cash generating unit to which the asset belongs is less than its carrying amount, the carrying amount is reduced to its recoverable amount. The reduction is treated as an impairment loss and is recognised in the Statement of Profit and Loss. If at the reporting date there is an indication that if a previously assessed impairment loss no longer exists, the recoverable amount is reassessed and the asset is reflected at the recoverable amount.

j) Impairment of financial assets

Loan assets

The Company follows a 'three-stage' model for impairment based on changes in credit quality since initial recognition as summarised below:

- Stage 1 (1-30 days) includes loan assets that have not had a significant increase in credit risk since initial recognition or that have low credit risk at the reporting
 date.
- Stage 2 (31-60 days) includes loan assets that have had a significant increase in credit risk since initial recognition but that do not have objective evidence of impairment.
- · Stage 3 (more than 90 days) includes loan assets that have objective evidence of impairment at the reporting date.

The Expected Credit Loss (ECL) is measured at 12-month ECL for Stage 1 loan assets and at lifetime ECL for Stage 2 and Stage 3 loan assets. ECL is the product of the Probability of Default, Exposure at Default and Loss Given Default, defined as follows:

Probability of Default (PD) - The PD represents the likelihood of a borrower defaulting on its financial obligation (as per "Definition of default and credit-impaired" above), either over the next 12 months (12 months PD), or over the remaining lifetime (Lifetime PD) of the obligation.

Loss Given Default (LGD) - LGD represents the Company's expectation of the extent of loss on a defaulted exposure. LGD varies by type of counterparty, type and preference of claim and availability of collateral or other credit support.

Exposure at Default (EAD) - EAD is based on the amounts the Company expects to be owed at the time of default. For a revolving commitment, the Company includes the current drawn balance plus any further amount that is expected to be drawn up to the current contractual limit by the time of default, should it occur.

Forward-looking economic information is included in determining the 12-month and lifetime PD, EAD and LGD. The assumptions underlying the expected credit loss are monitored and reviewed on an ongoing basis.

Other financial assets

In respect of its other financial assets, the Company assesses if the credit risk on those financial assets has increased significantly since initial recognition. If the credit risk has not increased significantly since initial recognition, the Company measures the loss allowance at an amount equal to 12-month expected credit losses, else at an amount equal to the lifetime expected credit losses.

When making this assessment, the Company uses the change in the risk of a default occurring over the expected life of the financial asset. To make that assessment, the Company compares the risk of a default occurring on the financial asset as at the balance sheet date with the risk of a default occurring on the financial asset as at the date of initial recognition and considers reasonable and supportable information, that is available without undue cost or effort, that is indicative of significant increases in credit risk since initial recognition. The Company assumes that the credit risk on a financial asset has not increased significantly since initial recognition if the financial asset is determined to have low credit risk at the balance sheet

Write-offs

Financial assets are written off either partially or in their entirety to the extent that there is no realistic prospect of recovery. Any subsequent recoveries are credited to impairment on financial instrument on statement of profit and loss.

k) Cash and cash equivalents

Cash and cash equivalents comprise cash on hand, demand deposits and short-term highly liquid investments (certificate of deposits) that are readily convertible into known amount of cash and which are subject to an insignificant risk of changes in value. For cash flow statement purposes, cash and cash equivalents includes bank overdrafts that are repayable on demand and form an integral part of the Company's cash management.

(Formerly known as Indiabulls Consumer Finance Limited)

ANNEXURE V - Summary of significant accounting policies and other explanatory information to Reformatted Standalone Financial Information

1) Equity investment in associate/subsidiaries

Investments representing equity interest in associate or subsidiaries is measured at cost in accordance with Ind AS 27 'Separate Financial Statements'.

m) Provisions, contingent assets and contingent liabilities

Provisions are recognised only when there is a present obligation, as a result of past events, and when a reliable estimate of the amount of obligation can be made at the reporting date. These estimates are reviewed at each reporting date and adjusted to reflect the current best estimates. Provisions are discounted to their present values, where the time value of money is material.

Contingent liability is disclosed for:

- Possible obligations which will be confirmed only by future events not wholly within the control of the Company or
- Present obligations arising from past events where it is not probable that an outflow of resources will be required to settle the obligation or a reliable estimate
 of the amount of the obligation cannot be made.

Contingent assets are neither recognised nor disclosed except when realisation of income is virtually certain, related asset is disclosed.

n) Financial instruments

A Financial instrument is any contract that gives rise to a financial asset of one entity and a financial liability or equity instrument of another entity.

Initial recognition and measurement

Financial assets and financial liabilities are recognised when the Company becomes a party to the contractual provisions of the financial instrument and are measured initially at fair value adjusted for transaction costs. Subsequent measurement of financial assets and financial liabilities is described below.

Non-derivative financial assets

Subsequent measurement

- i. Financial assets carried at amortised cost a financial asset is measured at the amortised cost if both the following conditions are met:
- · The asset is held within a business model whose objective is to hold assets for collecting contractual cash flows, and
- Contractual terms of the asset give rise on specified dates to cash flows that are solely payments of principal and interest (SPPI) on the principal
 amount outstanding.

After initial measurement, such financial assets are subsequently measured at amortised cost using the effective interest rate (EIR) method. Amortised cost is calculated by taking into account any discount or premium on acquisition and fees or costs that are an integral part of the EIR. The EIR amortisation is included in interest income in the Statement of Profit and Loss.

ii. Financial assets carried at fair value through other comprehensive income (FVOCI):

A financial asset is measured at FVOCI if both the following conditions are met:

- (a) The asset is held within a business model whose objective is to hold assets for collecting contractual cash flows and selling financial assets, and
- (b) Contractual terms of the asset give rise on specified dates to cash flows that are solely payments of principal and interest (SPPI) on the principal amount outstanding.

FVOCI instruments are subsequently measured at fair value with gains and losses arising due to changes in fair value recognised in OCI. Interest income and impairment gains or losses are recognised in the statement of profit or loss. When the financial asset is derecognised, the cumulative gain or loss previously recognised in OCI is reclassified to the statement of profit or loss.

iii. Investments in equity instruments – Investments in equity instruments which are held for trading are classified as at fair value through profit or loss (FVTPL). For all other equity instruments, the Company makes an irrevocable choice upon initial recognition, on an instrument by instrument basis, to classify the same either as at fair value through other comprehensive income (FVOCI) or fair value through profit or loss (FVTPL). Amounts presented in other comprehensive income are not subsequently transferred to profit or loss. However, the Company transfers the cumulative gain or loss within equity. Dividends on such investments are recognised in profit or loss unless the dividend clearly represents a recovery of part of the cost of the investment.

iv. Investments in mutual funds - Investments in mutual funds are measured at fair value through profit and loss (FVTPL).

De-recognition of financial assets

Financial assets (or where applicable, a part of financial asset or part of a group of similar financial assets) are derecognised (i.e. removed from the Company's balance sheet) when the contractual rights to receive the cash flows from the financial asset have expired, or when the financial asset and substantially all the risks and rewards are transferred. Further, if the Company has not retained control, it shall also derecognise the financial asset and recognise separately as assets or liabilities any rights and obligations created or retained in the transfer.

(Formerly known as Indiabulls Consumer Finance Limited)

ANNEXURE V - Summary of significant accounting policies and other explanatory information to Reformatted Standalone Financial Information

Non-derivative financial liabilities

Subsequent measurement

Subsequent to initial recognition, all non-derivative financial liabilities are measured at amortised cost using the effective interest method.

De-recognition of financial liabilities

A financial liability is de-recognised when the obligation under the liability is discharged or cancelled or expired. When an existing financial liability is replaced by another from the same lender on substantially different terms, or the terms of an existing liability are substantially modified, such an exchange or modification is treated as the de-recognition of the original liability and the recognition of a new liability. The difference in the respective carrying amounts is recognised in the Statement of Profit and Loss.

Financial guarantee

Financial guarantee contracts are recognised as financial liability at the time guarantee is issued. The liability is initially measured at fair value and subsequently measured at higher of:

- The amount of loss allowance (calculated as described in policy for impairment of financial assets)
- . The amount initially recognised less, where appropriate, cumulative amount of income recognised in accordance with principles of Ind AS.

Offsetting of financial instruments

Financial assets and financial liabilities are offset and the net amount is reported in the balance sheet if there is a currently enforceable legal right to offset the recognised amounts and there is an intention to settle on a net basis, to realise the assets and settle the liabilities simultaneously.

o) Earnings per equity share

Basic earnings per equity share is calculated by dividing the net profit or loss for the period attributable to equity shareholders (after deducting attributable taxes) by the weighted average number of equity shares outstanding during the period. The weighted average number of equity shares outstanding during the period is adjusted for events including a bonus issue.

For the purpose of calculating diluted earnings per equity share, the net profit or loss (interest and other finance cost associated) for the period attributable to equity shareholders and the weighted average number of shares outstanding during the period are adjusted for the effects of all dilutive potential equity shares.

p) Segment reporting

The Company identifies segment basis the internal organization and management structure. The operating segments are the segments for which separate financial information is available and for which operating profit/loss amounts are regularly reviewed by the CODM ('chief operating decision maker') in deciding how to allocate resources and in assessing performance.

q) Foreign currency

Functional and presentation currency

Items included in the standalone financial statement of the Company are measured using the currency of the primary economic environment in which the entity operates ('the functional currency'). The standalone financial statements have been prepared and presented in Indian Rupees (\mathfrak{T}), which is the Company's functional and presentation currency.

Transactions and balances

Foreign currency transactions are translated into the functional currency, by applying the exchange rates on the foreign currency amounts at the date of the transaction. Foreign currency monetary items outstanding at the balance sheet date are converted to functional currency using the closing rate. Non-monetary items denominated in a foreign currency which are carried at historical cost are reported using the exchange rate at the date of the transaction.

Exchange differences arising on monetary items on settlement, or restatement as at reporting date, at rates different from those at which they were initially recorded, are recognised in the Statement of Profit and Loss in the year in which they arise.

(Formerly known as Indiabulls Consumer Finance Limited)

ANNEXURE V - Summary of significant accounting policies and other explanatory information to Reformatted Standalone Financial Information

r) Classification of leases -

The Company enters into leasing arrangements for various premises. The assessment (including measurement) of the lease is based on several factors, including, but not limited to, transfer of ownership of leased asset at end of lease term, lessee's option to extend/terminate etc. After the commencement date, the Company reassesses the lease term if there is a significant event or change in circumstances that is within its control and affects its ability to exercise or not to exercise the option to extend or to terminate.

Recognition and initial measurement

At lease commencement date, the Company recognises a right-of-use asset and a lease liability on the balance sheet. The right-of-use asset is measured at cost, which is made up of the initial measurement of the lease liability, any initial direct costs incurred by the Company, an estimate of any costs to dismantle and remove the asset at the end of the lease (if any), and any lease payments made in advance of the lease commencement date (net of any incentives received).

Subsequent measurement

The Company depreciates the right-of-use assets on a straight-line basis from the lease commencement date to the earlier of the end of the useful life of the right-of-use asset or the end of the lease term. The Company also assesses the right-of-use asset for impairment when such indicators exist.

At lease commencement date, the Company measures the lease liability at the present value of the lease payments unpaid at that date, discounted using the interest rate implicit in the lease if that rate is readily available or the Company's incremental borrowing rate. Lease payments included in the measurement of the lease liability are made up of fixed payments (including in substance fixed payments) and variable payments based on an index or rate. Subsequent to initial measurement, the liability will be reduced for payments made and increased for interest. It is re-measured to reflect any reassessment or modification, or if there are changes in in-substance fixed payments. When the lease liability is re-measured, the corresponding adjustment is reflected in the right-of-use asset.

The Company has elected to account for short-term leases using the practical expedients. Instead of recognising a right-of-use asset and lease liability,

The Company has elected to account for short-term leases using the practical expedients. Instead of recognising a right-of-use asset and lease liability, the payments in relation to these are recognised as an expense in statement of profit and loss on a straight-line basis over the lease term.

s) Significant management judgement in applying accounting policies and estimation uncertainty

The preparation of the Company's standalone financial statements requires management to make judgements, estimates and assumptions that affect the reported amounts of revenues, expenses, assets and liabilities, and the related disclosures. Actual results may differ from these estimates.

Significant management judgements

Recognition of deferred tax assets – The extent to which deferred tax assets can be recognised is based on an assessment of the probability of the future taxable income against which the deferred tax assets can be utilized.

Business model assessment - The Company determines the business model at a level that reflects how groups of financial assets are managed together to achieve a particular business objective. This assessment includes judgement reflecting all relevant evidence including how the performance of the assets is evaluated and their performance measured, the risks that affect the performance of the assets and how these are managed and how the managers of the assets are compensated. The Company monitors financial assets measured at amortised cost that are derecognised prior to their maturity to understand the reason for their disposal and whether the reasons are consistent with the objective of the business for which the asset was held. Monitoring is part of the Company's continuous assessment of whether the business model for which the remaining financial assets are held continues to be appropriate and if it is not appropriate whether there has been a change in business model and so a prospective change to the

Evaluation of indicators for impairment of assets - The evaluation of applicability of indicators of impairment of assets requires assessment of several external and internal factors which could result in deterioration of recoverable amount of the assets.

(Formerly known as Indiabulls Consumer Finance Limited)

ANNEXURE V - Summary of significant accounting policies and other explanatory information to Reformatted Standalone Financial Information

Expected credit loss ('ECL') - The measurement of expected credit loss allowance for financial assets measured at amortised cost requires use of complex models and significant assumptions about future economic conditions and credit behaviour (e.g. likelihood of customers defaulting and resulting losses). The Company makes significant judgements with regard to the following while assessing expected credit loss:

- Determining criteria for significant increase in credit risk;
- Establishing the number and relative weightings of forward-looking scenarios for each type of product/market and the associated ECL; and
- Establishing groups of similar financial assets for the purposes of measuring ECL.

Provisions – At each reporting date basis the management judgment, changes in facts and legal aspects, the Company assesses the requirement of provisions against the outstanding contingent liabilities. However, the actual future outcome may be different from this judgement.

Significant estimates

Useful lives of depreciable/amortisable assets - Management reviews its estimate of the useful lives of depreciable/amortisable assets at each reporting date, based on the expected utility of the assets. Uncertainties in these estimates relate to technical and economic obsolescence that may change the utility of assets.

Defined benefit obligation (DBO) - Management's estimate of the DBO is based on a number of underlying assumptions such as standard rates of inflation, mortality, discount rate and anticipation of future salary increases. Variation in these assumptions may significantly impact the DBO amount and the annual defined benefit expenses.

Fair value measurements - Management applies valuation techniques to determine the fair value of financial instruments (where active market quotes are not available). This involves developing estimates and assumptions consistent with how market participants would price the instrument.

t) New Accounting Pronouncement

On 24 March 2021, the Ministry of Corporate Affairs ("MCA") through a notification, amended Schedule III of the Companies Act, 2013. The amendments revise Division I, II and III of Schedule III and are applicable from 1 April 2021. Key amendments relating to Division III which relate to financial statements for a Non-Banking Financial Company (NBFC) which are required to comply with Companies (Indian Accounting Standards) Rules 2015 are:

Balance Sheet

- Lease liabilities should be separately disclosed under the head 'financial liabilities', duly distinguished as current or non-current.
- Certain additional disclosures in the statement of changes in equity such as changes in equity share capital due to prior period errors and restated balances at the beginning of the current reporting period.
- Specified format for disclosure of shareholding of promoters.
- Specified format for ageing schedule of trade receivables, trade payables, capital work-in-progress and intangible asset under development.
- If a company has not used funds for the specific purpose for which it was borrowed from banks and financial institutions, then disclosure of details of where it has been used.
- Specific disclosure under 'additional regulatory requirement' such as compliance with approved schemes of arrangements, compliance with number of layers of companies, title deeds of immovable property not held in name of company, loans and advances to promoters, directors, key managerial personnel (KMP) and related parties, details of benami property held etc.

Statement of profit and loss:

- Additional disclosures relating to Corporate Social Responsibility (CSR) and undisclosed income specified under the head additional information' in the notes forming part of the standalone financial statements.

The amendments are extensive and the Company will evaluate the same to give effect to them as required by law.

(All alliounts are in ficual Rupees in fillinois unless stated otherwise)			
	As at 31 March 2021	As at	As at
Note - 4	31 Warch 2021	31 March 2020	31 March 2019
Cash and cash equivalents			
Cash on hand Balances with banks	0.02	0.62	0.09
- Current accounts	3,907.93	18,168.11	8,502.99
- Fixed deposit with original maturity of three months or less (including interest accrued)#	6,053.48	1,499.96	804.77
	9,961.43	19,668.69	9,307.85
Note - 5			
Other bank balances			
Fixed deposits with original maturity of more than 3 months (including interest accrued)#	2,428.59 2,428.59	3,379.85 3,379.85	1,453.88 1,453.88
	2,420.33	3,37 3.03	1,400.00
# The amount under lien as security against overdraft facility availed, assets securitised and bank guarantee are as follows (included above in Note - 4 and Note - 5):			
Deposits pledged with banks for overdraft facilities availed by the Company	590.18	1.041.20	774.44
Deposits pledged with banks for overdrant facilities availed by the Company Deposits pledged for securitisations	2,335.02	1,041.29 2,336.02	774.44 621.24
Deposits pledged with banks against bank guarantees	2.52	2.53	2.53
Margin money			111.33
	2,927.72	3,379.84	1,509.54
		As at	
		31 March 2021	
		At fair value through	
Note - 6	At amortised cost	other comprehensive income	Total
Loans		niconie	
Secured	7,032.52	163.31	7,195.83
Unsecured	32,792.83	1,615.11	34,407.94
Total - Gross Less: impairment loss allowance	39,825.35 (4,368.63)	1,778.42 (23.41)	41,603.77 (4,392.04)
Total - Net	35,456.72	1,755.01	37,211.73
Secured by tangible assets	7,032.52	163.31	7,195.83
Secured by other assets Unsecured	32,792.83	1,615.11	34,407.94
Total - gross	39,825.35	1,778.42	41,603.77
Less: impairment loss allowance	(4,368.63)	(23.41)	(4,392.04)
Total - net	35,456.72	1,755.01	37,211.73
v v . v			
Loans in India (i) Public sector	_	_	_
(ii) Others	39,825.35	1,778.42	41,603.77
Total - gross	39,825.35	1,778.42	41,603.77
Less: impairment loss allowance	(4,368.63)	(23.41)	(4,392.04)
Total - net	35,456.72	1,755.01	37,211.73
		As at	
		31 March 2020	
		At fair value through	m
	At amortised cost	other comprehensive	Total
Loans		income	
Secured	11,619.05	313.35	11,932.40
Unsecured	30,567.70	4,592.37	35,160.07
Total - Gross	42,186.75	4,905.72	47,092.47
Less: impairment loss allowance Total - Net	(5,268.66) 36,918.09	(28.36) 4,877.36	(5,297.02) 41,795.45
Secured by tangible assets	11,502.86	313.35	11,816.21
Secured by other assets Unsecured	116.19 30,567.70	4,592.37	116.19 35,160.07
Total - gross	42,186.75	4,592.37	47,092.47
Less: impairment loss allowance	(5,268.66)	(28.36)	(5,297.02)
Total - net	36,918.09	4,877.36	41,795.45
Loans in India			
(i) Public sector	-	_	-
(ii) Others	42,186.75	4,905.72	47,092.47
Total - gross	42,186.75	4,905.72	47,092.47
Less: impairment loss allowance Total - net	(5,268.66) 36,918.09	(28.36) 4,877.36	(5,297.02) 41,795.4 5
TOTAL - IICE	30,518.05	1,077.30	11,75.45

(Formerly known as Indiabulls Consumer Finance Limited)

ANNEXURE V - Summary of significant accounting policies and other explanatory information to Reformatted Standalone Financial Information (All amounts are in Indian Rupees in millions unless stated otherwise)

Note - 6 (Continue)		As at 31 March 2019	
	At amortised cost	At fair value through other comprehensive income	Total
Loans			
Secured	49,608.34	=	49,608.34
Unsecured	56,721.72		56,721.72
Total - Gross	1,06,330.06	-	1,06,330.06
Less: impairment loss allowance	(1,248.73)		(1,248.73)
Total - Net	1,05,081.33		1,05,081.33
		-	
Secured by tangible assets	49,430.67	-	49,430.67
Secured by other assets	177.67	-	177.67
Unsecured	56,721.72		56,721.72
Total - gross	1,06,330.06	-	1,06,330.06
Less: impairment loss allowance	(1,248.73)		(1,248.73)
Total - net	1,05,081.33		1,05,081.33
Loans in India (i) Public sector	_	_	_
(ii) Others	1,06,330.06	-	1,06,330.06
Total - gross	1,06,330.06	-	1,06,330.06
Less: impairment loss allowance	(1,248.73)	-	(1,248.73)
Total - net	1,05,081.33	-	1,05,081.33

*During the year ended 31 March 2020, the Company has entered into series of bilateral assignment transactions against outstanding loan portfolio. In the light of this, the roung the year ended 31 March 2020, the Company has entered into series of bilateral assignment transactions against outstanding loan portion. In the light of this, the management has concluded that the business model for loan against property, business installments loan and personal loan has changed from "hold to collect" to "hold to collect and sell". Accordingly, the company had reclassified its eligible portfolio from amortised category to fair value through other comprehensive income (FVOCI) category and hence recorded a fair value gain in other comprehensive income.

Note -7

Investments

As at 31 March 2021

	OI MILLII IOII							
Investments	At amortised	At fair value through	At cost	Total				
The continue of the continue o	cost	profit or loss	14 655	101111				
Mutual funds	-	13,748.28	-	13,748.28				
Debt securities	999.98	-	-	999.98				
Security receipts	-	210.10	-	210.10				
Equity instruments (refer note below)	-	_	9,312.95	9,312.95				
Total (A)	999.98	13,958.38	9,312.95	24,271.31				
(i) Investments outside India	-	_	-	-				
(ii) Investments in India	999.98	13,958.38	9,312.95	24,271.31				
Total (B)	999.98	13,958.38	9,312.95	24,271.31				
Less: Allowance for Impairment loss on Security Receipts (C)	-	177.27	-	177.27				
Total(D) = (A)-(C)	999.98	13,781.11	9,312.95	24,094.04				

As at 31 March 2020

		51 Warch 2020							
Investments	At amortised cost	At fair value through profit or loss	At cost*	Total					
Mutual funds	=	786.95	-	786.95					
Debt securities	5,000.01	5,059.89	-	10,059.90					
Equity instruments (refer note below)	-	-	8,552.30	8,552.30					
Total (A)	5,000.01	5,846.84	8,552.30	19,399.15					
(i) Investments outside India	-	-	-	•					
(ii) Investments in India	5,000.01	5,846.84	8,552.30	19,399.15					
Total (B)	5,000.01	5,846.84	8,552.30	19,399.15					
Less: Allowance for Impairment loss (C)	-	-	-	-					
Total(D) = (A)-(C)	5,000.01	5,846.84	8,552.30	19,399.15					

As at 31 March 2019

	31 March 2019								
Investments	At amortised cost	At fair value through profit or loss	At cost*	Total					
	-		-						
Mutual funds	-	5,504.59	-	5,504.59					
Debt securities	261.75	-	-	261.75					
Equity instruments (refer note below)	-	-	-	-					
Total (A)	261.75	5,504.59	-	5,766.34					
(i) Investments outside India	-	-	-	-					
(ii) Investments in India	261.75	5,504.59	-	5,766.34					
Total (B)	261.75	5,504.59	-	5,766.34					
Less: Allowance for Impairment loss (C)	-	-	-	-					
Total(D) = (A)-(C)	261.75	5,504.59	-	5,766.34					

(Formerly known as Indiabulls Consumer Finance Limited)

ANNEXURE V - Summary of significant accounting policies and other explanatory information to Reformatted Standalone Financial Information

(All amounts are in Indian Rupees in millions unless stated otherwise)

Notes:

* Equity investments in subsidiaries are measured at cost as per the provisions of Ind AS 27 on 'Separate Financial Statements'

- (i) During the year ended 31 March 2020, the Company has further acquired 9% equity stake of "TranServ Limited" (formerly known as "TranServ Private Limited"). Transerv Limited is controlled by the Company in accordance with the requirements of Ind AS 110, Consolidated Financial Statements. Further, subsequent to 31 March 2020, the Company has further acquired the remaining 58% stake in TranServ Limited making it wholly owned subsidiary of the Company.
- (ii) During the year ended 31 March 2020, the Company has invested ₹ 5,000.01 millions in Compulsorily Convertible Debentures ("CCDs") of its subsidiary Indiabulls Distribution Services Limited ("IDSL") (erstwhile fellow subsidiary of the Company), bearing coupon rate of 10% per annum. The CCDs are convertible into equity shares of IDSL at the option of the Company on or before completion of 24 months from the date of subscription. Further, the Company has invested ₹ 4,500.01 millions in the equity shares of IDSL and acquired 86% equity stake of IDSL.
- (iii) During the year ended 31 March 2020, the Company has acquired 100% holding in equity shares of Indiabulls Investment Advisors Limited ("IIAL"), (erstwhile fellow subsidiary of the Company) from Dhani Services Limited (Formarly known as Indiabulls Ventures Limited) for consideration of ₹ 55.00 millions and accordingly IIAL become a wholly owned subsidiary of the Company. Subsequent to this, the Company has further invested ₹ 3,500.00 millions in the equity share capital of IIAL.
- (iv) During the year ended 31 March 2021, the Company has acquired the remaining 58% stake in TranServ Limited for a consideration of ₹760.65 Millions and accordingly TranServ Limited become a wholly owned subsidiary of the Company.
- (v) Equity investments in subsidiaries are measured at cost as per the provisions of Ind AS 27 on 'Separate Financial Statements

(vi) Equity instruments includes the following investment in equity shares of subsidiaries

The Equity instances the following investment in equity states of substances	As at	As at	As at
Name of the Subsidiaries	31 March 2021	31 March 2020	31 March 2019
TranServ Limited	1,257.94	497.29	-
[No. of equity share 6,479,129 (31 March 2020: 2,721,257, 31March 2019: 2,137,981) face value ₹ 10 each]			
Indiabulls Distribution Services Limited	4,500.01	4,500.01	_
[No. of equity share 308,220 (31 March 2020: 308,220, 31March 2019: NIL) face value ₹ 10 each]			
Indiabulls Investment Adviser Limited	3,555.00	3,555.00	_
[No. of equity share 355,500,000 (31 March 2020: 355,500,000 , 31March 2019: NIL) face value ₹ 10 each]			
Total investment in equity instruments of subsidiaries	9,312.95	8,552.30	-

	As at 31 March 2021	As at 31 March 2020	As at 31 March 2019
Note - 8			
Other financial assets			
Receivable on assigned loans	847.99	4,451.77	298.07
Less: impairment loss allowance	(163.56)	(191.57)	-
Net receivable on assigned loans	684.43	4,260.20	298.07
Security deposits	112.06	110.58	88.64
Advances for purchase of equity shares	-	760.65	58.18
Advances to employees	23.12	65.91	16.05
Others recoverable	17.71	22.65	18.00
	837.32	5,219.99	478.94

(in another tre in material rupees in manors traces stated otherwise)				
		As at	As at	As at
Note -9		31 March 2021	31 March 2020	31 March 2019
Current tax assets (net)				
Advance income tax/tax deducted at source		1,256.94	909.37	71.35
[Net of provision for taxation]		1,256.94	909.37	71.35
N (40				
Note -10 Deferred tax assets (net)				
Deferred Tax Assets				
- Impairment loss allowance - Disallowance under Section 40A(7) of the Income-tax Act, 1961		1,168.26 35.76	1,360.86 38.93	291.59 27.19
- Disallowance under Section 43B of the Income-tax Act, 1961		18.22	22.52	10.12
- Lease equalisation reserve		-	-	-
Lease equalisation reserve Financial assets measured at amortised cost		43.77	53.16	10.99
- Financial liabilities measured at amortised cost		-	32.27	-
- Share based payments		62.88	165.66	205.94 545.83
Total (A) Less: Deferred Tax Liabilities		1,328.89	1,673.40	343.83
- Derecogntion of financial instruments measured under amortised cost category		223.17	1,122.42	103.44
Financial assets measured at amortised cost Financial assets measured at fair value through other comprehensive income		17.77	26.65	16.32
- Financial liabilities measured at amortised cost		17.67 4.16	26.65	31.77
- Depreciation and amortisation		36.04	44.42	54.97
Total (B)		281.04	1,193.49	206.50
Deferred tax assets(net) (A-B)		1,047.85	479.91	339.33
Movement of deferred tax			D	
	As at	Recognised in	Recognised in other	As at
Particulars	01 April 2020	profit and loss	comprehensive	31 March 2021
Defermed Ton Associa			income	
Deferred Tax Assets - Impairment loss allowance	1,360.86	(192.60)	_	1,168.26
- Disallowance under Section 40A(7) of the Income-tax Act, 1961	38.93	10.92	(14.08)	35.77
- Disallowance under Section 43B of the Income-tax Act, 1961	22.52	(4.30)	-	18.22
- Financial assets measured at amortised cost	53.16	(9.39)	-	43.77
- Share based payments Deferred tax liabilities	165.66	(102.78)	-	62.88
- Derecogntion of financial instruments measured under amortised cost category	(1,122.42)	899.25	-	(223.17)
- Financial liabilities measured at amortised cost	32.27	(36.43)		(4.16)
- Financial assets measured at fair value through other comprehensive income - Depreciation and amortisation	(26.65) (44.42)	8.38	8.98	(17.67)
Total (B)	479.91	573.05	(5.10)	(36.04) 1,047.86
			(2.2.7)	,,
			Recognised in	
Particulars	As at	Recognised in	other	As at
Particulars	As at 01 April 2019	Recognised in profit and loss	other comprehensive	As at 31 March 2020
Particulars Deferred tax assets			other	
Deferred tax assets - Impairment loss allowance	01 April 2019 291.59	profit and loss	other comprehensive income	31 March 2020 1,360.86
Deferred tax assets - Impairment loss allowance - Disallowance under Section 40A(7) of the Income-tax Act, 1961	01 April 2019 291.59 27.19	1,069.27 9.58	other comprehensive	31 March 2020 1,360.86 38.93
Deferred tax assets - Impairment loss allowance - Disallowance under Section 40A(7) of the Income-tax Act, 1961 - Disallowance under Section 43B of the Income-tax Act, 1961	01 April 2019 291.59 27.19 10.12	1,069.27 9.58 12.40	other comprehensive income	31 March 2020 1,360.86
Deferred tax assets - Impairment loss allowance - Disallowance under Section 40A(7) of the Income-tax Act, 1961	01 April 2019 291.59 27.19	1,069.27 9.58	other comprehensive income	31 March 2020 1,360.86 38.93 22.52
Deferred tax assets - Impairment loss allowance - Disallowance under Section 40A(7) of the Income-tax Act, 1961 - Disallowance under Section 43B of the Income-tax Act, 1961 - Lease equalisation reserve - Financial assets measured at amortised cost - Financial liabilities measured at amortised cost	291.59 27.19 10.12 10.99 (16.32) (31.77)	1,069.27 9.58 12.40 (10.99) 69.48 64.04	other comprehensive income	1,360.86 38.93 22.52 - 53.16 32.27
Deferred tax assets - Impairment loss allowance - Disallowance under Section 40A(7) of the Income-tax Act, 1961 - Disallowance under Section 43B of the Income-tax Act, 1961 - Lease equalisation reserve - Financial assets measured at amortised cost - Financial liabilities measured at amortised cost - Share based payments	291.59 27.19 10.12 10.99 (16.32)	1,069.27 9.58 12.40 (10.99) 69.48	other comprehensive income	1,360.86 38.93 22.52 - 53.16
Deferred tax assets - Impairment loss allowance - Disallowance under Section 40A(7) of the Income-tax Act, 1961 - Disallowance under Section 43B of the Income-tax Act, 1961 - Lease equalisation reserve - Financial assets measured at amortised cost - Financial liabilities measured at amortised cost	291.59 27.19 10.12 10.99 (16.32) (31.77)	1,069.27 9.58 12.40 (10.99) 69.48 64.04 (40.28)	other comprehensive income	1,360.86 38.93 22.52 - 53.16 32.27
Deferred tax assets - Impairment loss allowance - Disallowance under Section 40A(7) of the Income-tax Act, 1961 - Disallowance under Section 43B of the Income-tax Act, 1961 - Lease equalisation reserve - Financial assets measured at amortised cost - Financial liabilities measured at amortised cost - Share based payments Deferred tax liabilities - Derecogntion of financial instruments measured under amortised cost category - Financial assets measured at fair value through other comprehensive income	291.59 27.19 10.12 10.99 (16.32) (31.77) 205.94	1,069.27 9.58 12.40 (10.99) 69.48 64.04 (40.28)	other comprehensive income	1,360.86 38.93 22.52 53.16 32.27 165.66 (1,122.42) (26.65)
Deferred tax assets - Impairment loss allowance - Disallowance under Section 40A(7) of the Income-tax Act, 1961 - Disallowance under Section 43B of the Income-tax Act, 1961 - Lease equalisation reserve - Financial assets measured at amortised cost - Financial liabilities measured at amortised cost - Share based payments - Deferred tax liabilities - Derecognition of financial instruments measured under amortised cost category - Financial assets measured at fair value through other comprehensive income - Depreciation and amortisation	291.59 27.19 10.12 10.99 (16.32) (31.77) 205.94 (103.44)	1,069.27 9.58 12.40 (10.99) 69.48 64.04 (40.28) (1,018.98)	other comprehensive income	1,360.86 38.93 22.52 - 53.16 32.27 165.66 (1,122.42) (26.65) (44.42)
Deferred tax assets - Impairment loss allowance - Disallowance under Section 40A(7) of the Income-tax Act, 1961 - Disallowance under Section 43B of the Income-tax Act, 1961 - Lease equalisation reserve - Financial assets measured at amortised cost - Financial laisbilities measured at amortised cost - Share based payments Deferred tax liabilities - Derecogntion of financial instruments measured under amortised cost category - Financial assets measured at fair value through other comprehensive income	291.59 27.19 10.12 10.99 (16.32) (31.77) 205.94	1,069.27 9.58 12.40 (10.99) 69.48 64.04 (40.28)	other comprehensive income	1,360.86 38.93 22.52 53.16 32.27 165.66 (1,122.42) (26.65)
Deferred tax assets - Impairment loss allowance - Disallowance under Section 40A(7) of the Income-tax Act, 1961 - Disallowance under Section 43B of the Income-tax Act, 1961 - Lease equalisation reserve - Financial assets measured at amortised cost - Financial liabilities measured at amortised cost - Share based payments - Deferred tax liabilities - Derecognition of financial instruments measured under amortised cost category - Financial assets measured at fair value through other comprehensive income - Depreciation and amortisation - Deferred tax assets(net) (A-B)	291.59 27.19 10.12 10.99 (16.32) (31.77) 205.94 (103.44)	1,069.27 9.58 12.40 (10.99) 69.48 64.04 (40.28) (1,018.98)	other comprehensive income	1,360.86 38.93 22.52 - 53.16 32.27 165.66 (1,122.42) (26.65) (44.42)
Deferred tax assets - Impairment loss allowance - Disallowance under Section 40A(7) of the Income-tax Act, 1961 - Disallowance under Section 43B of the Income-tax Act, 1961 - Lease equalisation reserve - Financial assets measured at amortised cost - Financial liabilities measured at amortised cost - Share based payments - Deferred tax liabilities - Derecognition of financial instruments measured under amortised cost category - Financial assets measured at fair value through other comprehensive income - Depreciation and amortisation	291.59 27.19 10.12 10.99 (16.32) (31.77) 205.94 (103.44)	1,069.27 9.58 12.40 (10.99) 69.48 64.04 (40.28) (1,018.98)	comprehensive income - 2.16	1,360.86 38.93 22.52 - 53.16 32.27 165.66 (1,122.42) (26.65) (44.42)
Deferred tax assets - Impairment loss allowance - Disallowance under Section 40A(7) of the Income-tax Act, 1961 - Disallowance under Section 43B of the Income-tax Act, 1961 - Lease equalisation reserve - Financial assets measured at amortised cost - Financial liabilities measured at amortised cost - Share based payments - Deferred tax liabilities - Derecogntion of financial instruments measured under amortised cost category - Financial assets measured at fair value through other comprehensive income - Depreciation and amortisation - Deferred tax assets(net) (A-B) Movement in deferred tax assets	291.59 27.19 10.12 10.99 (16.32) (31.77) 205.94 (103.44) (54.97) 339.33	1,069.27 9.58 12.40 (10.99) 69.48 64.04 (40.28) (1,018.98) 10.55 165.07	comprehensive income	1,360.86 38.93 22.52 53.16 32.27 165.66 (1,122.42) (26.65) (44.42) 479.91
Deferred tax assets - Impairment loss allowance - Disallowance under Section 40A(7) of the Income-tax Act, 1961 - Disallowance under Section 43B of the Income-tax Act, 1961 - Lease equalisation reserve - Financial assets measured at amortised cost - Financial liabilities measured at amortised cost - Share based payments - Deferred tax liabilities - Derecogntion of financial instruments measured under amortised cost category - Financial assets measured at fair value through other comprehensive income - Depreciation and amortisation - Deferred tax assets(net) (A-B)	291.59 27.19 10.12 10.99 (16.32) (31.77) 205.94 (103.44)	1,069.27 9.58 12.40 (10.99) 69.48 64.04 (40.28) (1,018.98)	comprehensive income - 2.16	1,360.86 38.93 22.52 - 53.16 32.27 165.66 (1,122.42) (26.65) (44.42)
Deferred tax assets - Impairment loss allowance - Disallowance under Section 40A(7) of the Income-tax Act, 1961 - Disallowance under Section 43B of the Income-tax Act, 1961 - Lease equalisation reserve - Financial assets measured at amortised cost - Financial liabilities measured at amortised cost - Share based payments - Deferred tax liabilities - Derecogntion of financial instruments measured under amortised cost category - Financial assets measured at fair value through other comprehensive income - Depreciation and amortisation - Deferred tax assets(net) (A-B) Movement in deferred tax assets	291.59 27.19 10.12 10.99 (16.32) (31.77) 205.94 (103.44) (54.97) 339.33	1,069.27 9.58 12.40 (10.99) 69.48 64.04 (40.28) (1,018.98) - 10.55 165.07	comprehensive income 2.16	1,360.86 38.93 22.52 53.16 32.27 165.66 (1,122.42) (26.65) (44.42) 479.91
Deferred tax assets - Impairment loss allowance - Disallowance under Section 40A(7) of the Income-tax Act, 1961 - Disallowance under Section 43B of the Income-tax Act, 1961 - Lease equalisation reserve - Financial assets measured at amortised cost - Financial liabilities measured at amortised cost - Share based payments - Deferred tax liabilities - Derecognition of financial instruments measured under amortised cost category - Financial assets measured at fair value through other comprehensive income - Depreciation and amortisation - Deferred tax assets (A-B) Movement in deferred tax assets Particulars Deferred tax assets	291.59 27.19 10.12 10.99 (16.32) (31.77) 205.94 (103.44) (54.97) 339.33	1,069.27 9.58 12.40 (10.99) 69.48 64.04 (40.28) (1,018.98) - 10.55 165.07	comprehensive income	1,360.86 38.93 22.52 53.16 32.27 165.66 (1,122.42) (26.65) (44.42) 479.91
Deferred tax assets - Impairment loss allowance - Disallowance under Section 40A(7) of the Income-tax Act, 1961 - Disallowance under Section 43B of the Income-tax Act, 1961 - Lease equalisation reserve - Financial assets measured at amortised cost - Financial liabilities measured at amortised cost - Share based payments - Deferred tax liabilities - Derecogntion of financial instruments measured under amortised cost category - Financial assets measured at fair value through other comprehensive income - Depreciation and amortisation - Deferred tax assets(net) (A-B) Movement in deferred tax assets	291.59 27.19 10.12 10.99 (16.32) (31.77) 205.94 (103.44) (54.97) 339.33	1,069.27 9.58 12.40 (10.99) 69.48 64.04 (40.28) (1,018.98) - 10.55 165.07	comprehensive income	1,360.86 38.93 22.52 53.16 32.27 165.66 (1,122.42) (26.65) (44.42) 479.91
Deferred tax assets - Impairment loss allowance - Disallowance under Section 40A(7) of the Income-tax Act, 1961 - Disallowance under Section 43B of the Income-tax Act, 1961 - Disallowance under Section 43B of the Income-tax Act, 1961 - Lease equalisation reserve - Financial assets measured at amortised cost - Financial laisbilities measured at amortised cost - Share based payments - Deferred tax liabilities - Derecogntion of financial instruments measured under amortised cost category - Financial assets measured at fair value through other comprehensive income - Depreciation and amortisation - Deferred tax assets(net) (A-B) Movement in deferred tax assets Particulars Deferred tax assets - Impairment loss allowance - Disallowance under Section 40A(7) of the Income-tax Act, 1961 - Disallowance under Section 43B of the Income-tax Act, 1961	01 April 2019 291.59 27.19 10.12 10.99 (16.32) (31.77) 205.94 (103.44) - (54.97) 339.33 As at 31 March 2018	1,069.27 9.58 12.40 (10.99) 69.48 64.04 (40.28) (1,018.98) 10.55 165.07 Recognised in profit and loss	comprehensive income - 2.16	31 March 2020 1,360.86 38.93 22.52 - 53.16 32.27 165.66 (1,122.42) (26.65) (44.42) 479.91 As at 31 March 2019
Deferred tax assets - Impairment loss allowance - Disallowance under Section 40A(7) of the Income-tax Act, 1961 - Disallowance under Section 43B of the Income-tax Act, 1961 - Lease equalisation reserve - Financial assets measured at amortised cost - Financial liabilities measured at amortised cost - Share based payments - Deferred tax liabilities - Derecogntion of financial instruments measured under amortised cost category - Financial assets measured at fair value through other comprehensive income - Depreciation and amortisation - Deferred tax assets(net) (A-B) Movement in deferred tax assets Particulars Deferred tax assets - Impairment loss allowance - Disallowance under Section 40A(7) of the Income-tax Act, 1961 - Disallowance under Section 43B of the Income-tax Act, 1961 - Lease equalisation reserve	01 April 2019 291.59 27.19 10.12 10.99 (16.32) (31.77) 205.94 (103.44) (54.97) 339.33 As at 31 March 2018	1,069.27 9.58 12.40 (10.99) 69.48 64.04 (40.28) (1,018.98) 10.55 165.07 Recognised in profit and loss	comprehensive income - 2.16	31 March 2020 1,360.86 38.93 22.52 53.16 32.27 165.66 (1,122.42) (26.65) (44.42) 479.91 As at 31 March 2019 291.59 27.19 10.12 10.99
Deferred tax assets - Impairment loss allowance - Disallowance under Section 40A(7) of the Income-tax Act, 1961 - Disallowance under Section 43B of the Income-tax Act, 1961 - Disallowance under Section 43B of the Income-tax Act, 1961 - Lease equalisation reserve - Financial assets measured at amortised cost - Financial liabilities measured at amortised cost - Share based payments - Deferred tax liabilities - Derecogntion of financial instruments measured under amortised cost category - Financial assets measured at fair value through other comprehensive income - Depreciation and amortisation - Deferred tax assets(net) (A-B) Movement in deferred tax assets Particulars Deferred tax assets - Impairment loss allowance - Disallowance under Section 40A(7) of the Income-tax Act, 1961 - Disallowance under Section 43B of the Income-tax Act, 1961	01 April 2019 291.59 27.19 10.12 10.99 (16.32) (31.77) 205.94 (103.44) - (54.97) 339.33 As at 31 March 2018	1,069.27 9.58 12.40 (10.99) 69.48 64.04 (40.28) (1,018.98) 10.55 165.07 Recognised in profit and loss	comprehensive income - 2.16	31 March 2020 1,360.86 38.93 22.52 - 53.16 32.27 165.66 (1,122.42) (26.65) (44.42) 479.91 As at 31 March 2019
Deferred tax assets - Impairment loss allowance - Disallowance under Section 40A(7) of the Income-tax Act, 1961 - Disallowance under Section 43B of the Income-tax Act, 1961 - Lease equalisation reserve - Financial assets measured at amortised cost - Financial liabilities measured at amortised cost - Share based payments - Deferred tax liabilities - Derecogntion of financial instruments measured under amortised cost category - Financial assets measured at fair value through other comprehensive income - Depreciation and amortisation - Deferred tax assets(net) (A-B) Movement in deferred tax assets Particulars Deferred tax assets - Impairment loss allowance - Disallowance under Section 40A(7) of the Income-tax Act, 1961 - Disallowance under Section 43B of the Income-tax Act, 1961 - Lease equalisation reserve - Financial assets measured at amortised cost - Share based payments	01 April 2019 291.59 27.19 10.12 10.99 (16.32) (31.77) 205.94 (103.44) (54.97) 339.33 As at 31 March 2018	1,069.27 9.58 12.40 (10.99) 69.48 64.04 (40.28) (1,018.98) 10.55 165.07 Recognised in profit and loss 276.73 20.13 7.97 6.99 (62.26)	comprehensive income - 2.16	31 March 2020 1,360.86 38.93 22.52 53.16 32.27 165.66 (1,122.42) (26.65) (44.42) 479.91 As at 31 March 2019 291.59 27.19 10.12 10.99 (16.32)
Deferred tax assets - Impairment loss allowance - Disallowance under Section 40A(7) of the Income-tax Act, 1961 - Disallowance under Section 43B of the Income-tax Act, 1961 - Lease equalisation reserve - Financial assets measured at amortised cost - Financial lassets measured at amortised cost - Share based payments - Deferred tax liabilities - Derecogntion of financial instruments measured under amortised cost category - Financial assets measured at fair value through other comprehensive income - Depreciation and amortisation - Deferred tax assets(net) (A-B) Movement in deferred tax assets Particulars Deferred tax assets - Impairment loss allowance - Disallowance under Section 40A(7) of the Income-tax Act, 1961 - Lease equalisation reserve - Financial assets measured at amortised cost - Share based payments Deferred tax liabilities	01 April 2019 291.59 27.19 10.12 10.99 (16.32) (31.77) 205.94 (103.44) (54.97) 339.33 As at 31 March 2018	1,069.27 9.58 12.40 (10.99) 69.48 64.04 (40.28) (1,018.98) 10.55 165.07 Recognised in profit and loss 276.73 20.13 7.97 6.99 (62.26) 121.51	comprehensive income - 2.16	31 March 2020 1,360.86 38.93 22.52 53.16 32.27 165.66 (1,122.42) (26.65) (44.42) 479.91 As at 31 March 2019 291.59 27.19 10.12 10.99 (16.32)
Deferred tax assets - Impairment loss allowance - Disallowance under Section 40A(7) of the Income-tax Act, 1961 - Disallowance under Section 43B of the Income-tax Act, 1961 - Lease equalisation reserve - Financial assets measured at amortised cost - Financial liabilities measured at amortised cost - Share based payments - Deferred tax liabilities - Derecognition of financial instruments measured under amortised cost category - Financial assets measured at fair value through other comprehensive income - Depreciation and amortisation - Deferred tax assets (A-B) Movement in deferred tax assets Particulars Deferred tax assets - Impairment loss allowance - Disallowance under Section 40A(7) of the Income-tax Act, 1961 - Disallowance under Section 43B of the Income-tax Act, 1961 - Lease equalisation reserve - Financial assets measured at amortised cost - Share based payments Deferred tax liabilities - Derecognition of financial instruments measured under amortised cost - Depreciation and amortisation	01 April 2019 291.59 27.19 10.12 10.99 (16.32) (31.77) 205.94 (103.44) (54.97) 339.33 As at 31 March 2018	1,069.27 9.58 12.40 (10.99) 69.48 64.04 (40.28) (1,018.98) - 10.55 165.07 Recognised in profit and loss 276.73 20.13 7.97 6.99 (62.26) 121.51 - (103.44) (28.89)	comprehensive income - 2.16	31 March 2020 1,360.86 38.93 22.52 - 53.16 32.27 165.66 (1,122.42) (26.65) (44.42) 479.91 As at 31 March 2019 291.59 27.19 10.12 10.99 (16.32) 205.94
Deferred tax assets - Impairment loss allowance - Disallowance under Section 40A(7) of the Income-tax Act, 1961 - Disallowance under Section 43B of the Income-tax Act, 1961 - Lease equalisation reserve - Financial assets measured at amortised cost - Financial liabilities measured at amortised cost - Share based payments Deferred tax liabilities - Derecogntion of financial instruments measured under amortised cost category - Financial assets measured at fair value through other comprehensive income - Depreciation and amortisation Deferred tax assets(net) (A-B) Movement in deferred tax assets Particulars Deferred tax assets - Impairment loss allowance - Disallowance under Section 40A(7) of the Income-tax Act, 1961 - Disallowance under Section 43B of the Income-tax Act, 1961 - Lease equalisation reserve - Financial assets measured at amortised cost - Share based payments Deferred tax liabilities - Derecogntion of financial instruments measured under amortised cost	01 April 2019 291.59 27.19 10.12 10.99 (16.32) (31.77) 205.94 (103.44) - (54.97) 339.33 As at 31 March 2018 14.86 5.50 2.15 4.00 45.94 84.43 (26.08) (14.01)	1,069.27 9,58 12.40 (10.99) 69.48 64.04 (40.28) (1,018.98) 10.55 165.07 Recognised in profit and loss 276.73 20.13 7.97 6.99 (62.26) 121.51 - (103.44) (28.89) (17.76)	recomprehensive income 2.16	31 March 2020 1,360.86 38.93 22.52 53.16 32.27 165.66 (1,122.42) (26.65) (44.42) 479.91 As at 31 March 2019 291.59 27.19 10.12 10.99 (16.32) 205.94 (103.44) (54.97) (31.77)
Deferred tax assets - Impairment loss allowance - Disallowance under Section 40A(7) of the Income-tax Act, 1961 - Disallowance under Section 43B of the Income-tax Act, 1961 - Lease equalisation reserve - Financial assets measured at amortised cost - Finarcial liabilities measured at amortised cost - Share based payments Deferred tax liabilities - Derecogntion of financial instruments measured under amortised cost category - Financial assets measured at fair value through other comprehensive income - Depreciation and amortisation Deferred tax assets (A-B) Movement in deferred tax assets Particulars Deferred tax assets - Impairment loss allowance - Disallowance under Section 40A(7) of the Income-tax Act, 1961 - Disallowance under Section 43B of the Income-tax Act, 1961 - Lease equalisation reserve - Financial assets measured at amortised cost - Share based payments Deferred tax liabilities - Derecognition of financial instruments measured under amortised cost - Depreciation and amortisation	01 April 2019 291.59 27.19 10.12 10.99 (16.32) (31.77) 205.94 (103.44) (54.97) 339.33 As at 31 March 2018 14.86 5.50 2.15 4.00 45.94 84.43 (26.08)	1,069.27 9.58 12.40 (10.99) 69.48 64.04 (40.28) (1,018.98) - 10.55 165.07 Recognised in profit and loss 276.73 20.13 7.97 6.99 (62.26) 121.51 - (103.44) (28.89)	comprehensive income - 2.16	31 March 2020 1,360.86 38.93 22.52 53.16 32.27 165.66 (1,122.42) (26.65) (44.42) 479.91 As at 31 March 2019 291.59 27.19 10.12 10.99 (16.32) 205.94 (103.44) (54.97)
Deferred tax assets - Impairment loss allowance - Disallowance under Section 40A(7) of the Income-tax Act, 1961 - Disallowance under Section 43B of the Income-tax Act, 1961 - Lease equalisation reserve - Financial assets measured at amortised cost - Financial sasets measured at amortised cost - Share based payments - Deferred tax liabilities - Derecogntion of financial instruments measured under amortised cost category - Financial assets measured at fair value through other comprehensive income - Depreciation and amortisation - Deferred tax assets measured tax assets - Deferred tax assets(net) (A-B) Movement in deferred tax assets Particulars Deferred tax assets - Impairment loss allowance - Disallowance under Section 40A(7) of the Income-tax Act, 1961 - Disallowance under Section 43B of the Income-tax Act, 1961 - Lease equalisation reserve - Financial assets measured at amortised cost - Share based payments Deferred tax liabilities - Derecogntion of financial instruments measured under amortised cost - Depreciation and amortisation	01 April 2019 291.59 27.19 10.12 10.99 (16.32) (31.77) 205.94 (103.44) - (54.97) 339.33 As at 31 March 2018 14.86 5.50 2.15 4.00 45.94 84.43 (26.08) (14.01)	1,069.27 9,58 12.40 (10.99) 69.48 64.04 (40.28) (1,018.98) 10.55 165.07 Recognised in profit and loss 276.73 20.13 7.97 6.99 (62.26) 121.51 - (103.44) (28.89) (17.76)	recomprehensive income 2.16	31 March 2020 1,360.86 38.93 22.52 53.16 32.27 165.66 (1,122.42) (26.65) (44.42) 479.91 As at 31 March 2019 291.59 27.19 10.12 10.99 (16.32) 205.94 (103.44) (54.97) (31.77)
Deferred tax assets - Impairment loss allowance - Disallowance under Section 40A(7) of the Income-tax Act, 1961 - Disallowance under Section 43B of the Income-tax Act, 1961 - Lease equalisation reserve - Financial assets measured at amortised cost - Financial lassets measured at amortised cost - Share based payments - Deferred tax liabilities - Derecogntion of financial instruments measured under amortised cost category - Financial assets measured at fair value through other comprehensive income - Depreciation and amortisation - Deferred tax assets(net) (A-B) Movement in deferred tax assets Particulars Deferred tax assets - Impairment loss allowance - Disallowance under Section 40A(7) of the Income-tax Act, 1961 - Disallowance under Section 43B of the Income-tax Act, 1961 - Lease equalisation reserve - Financial assets measured at amortised cost - Share based payments Deferred tax liabilities - Derecogntion of financial instruments measured under amortised cost - Depreciation and amortisation - Financial liabilities at amortised cost	01 April 2019 291.59 27.19 10.12 10.99 (16.32) (31.77) 205.94 (103.44) - (54.97) 339.33 As at 31 March 2018 14.86 5.50 2.15 4.00 45.94 84.43 (26.08) (14.01)	1,069.27 9.58 12.40 (10.99) 69.48 64.04 (40.28) (1,018.98) 10.55 165.07 Recognised in profit and loss 276.73 20.13 7.97 6.99 (62.26) 121.51 - (103.44) (28.89) (17.76) 220.98	comprehensive income 2.16	31 March 2020 1,360.86 38.93 22.52 53.16 32.27 165.66 (1,122.42) (26.65) (44.42) 479.91 As at 31 March 2019 291.59 27.19 10.12 10.99 (16.32) 205.94 (103.44) (54.97) (31.77) 339.33
Deferred tax assets - Impairment loss allowance - Disallowance under Section 40A(7) of the Income-tax Act, 1961 - Disallowance under Section 43B of the Income-tax Act, 1961 - Lease equalisation reserve - Financial assets measured at amortised cost - Financial lassets measured at amortised cost - Share based payments - Deferred tax liabilities - Derecogntion of financial instruments measured under amortised cost category - Financial assets measured at fair value through other comprehensive income - Depreciation and amortisation - Deferred tax assets (net) (A-B) Movement in deferred tax assets Particulars Deferred tax assets - Impairment loss allowance - Disallowance under Section 40A(7) of the Income-tax Act, 1961 - Disallowance under Section 43B of the Income-tax Act, 1961 - Lease equalisation reserve - Financial assets measured at amortised cost - Share based payments Deferred tax liabilities - Derecogntion of financial instruments measured under amortised cost - Depreciation and amortisation - Financial liabilities at amortised cost	01 April 2019 291.59 27.19 10.12 10.99 (16.32) (31.77) 205.94 (103.44) - (54.97) 339.33 As at 31 March 2018 14.86 5.50 2.15 4.00 45.94 84.43 (26.08) (14.01)	1,069.27 9.58 12.40 (10.99) 69.48 64.04 (40.28) (1,018.98) 10.55 165.07 Recognised in profit and loss 276.73 20.13 7.97 6.99 (62.26) 121.51 - (103.44) (28.89) (17.76) 220.98 As at	Canal Cana	31 March 2020 1,360.86 38.93 22.52 - 53.16 32.27 165.66 (1,122.42) (26.65) (44.42) 479.91 As at 31 March 2019 291.59 27.19 10.12 10.99 (16.32) 205.94 (103.44) (54.97) (31.77) 339.33 As at
Deferred tax assets - Impairment loss allowance - Disallowance under Section 40A(7) of the Income-tax Act, 1961 - Disallowance under Section 43B of the Income-tax Act, 1961 - Lease equalisation reserve - Financial assets measured at amortised cost - Financial sasets measured at amortised cost - Share based payments - Deferred tax liabilities - Derecogntion of financial instruments measured under amortised cost category - Financial assets measured at fair value through other comprehensive income - Depreciation and amortisation - Deferred tax assets(net) (A-B) Movement in deferred tax assets Particulars Deferred tax assets - Impairment loss allowance - Disallowance under Section 40A(7) of the Income-tax Act, 1961 - Disallowance under Section 43B of the Income-tax Act, 1961 - Lease equalisation reserve - Financial assets measured at amortised cost - Share based payments Deferred tax liabilities - Derecogntion of financial instruments measured under amortised cost - Depreciation and amortisation - Financial liabilities at amortised cost Note - 11 Investment accounted for using equity method	01 April 2019 291.59 27.19 10.12 10.99 (16.32) (31.77) 205.94 (103.44) - (54.97) 339.33 As at 31 March 2018 14.86 5.50 2.15 4.00 45.94 84.43 (26.08) (14.01)	1,069.27 9.58 12.40 (10.99) 69.48 64.04 (40.28) (1,018.98) 10.55 165.07 Recognised in profit and loss 276.73 20.13 7.97 6.99 (62.26) 121.51 - (103.44) (28.89) (17.76) 220.98 As at	Canal Cana	31 March 2020 1,360.86 38.93 22.52 - 53.16 32.27 165.66 (1,122.42) (26.65) (44.42) 479.91 As at 31 March 2019 291.59 27.19 10.12 10.99 (16.32) 205.94 (103.44) (54.97) (31.77) 339.33 As at
Deferred tax assets - Impairment loss allowance - Disallowance under Section 40A(7) of the Income-tax Act, 1961 - Disallowance under Section 43B of the Income-tax Act, 1961 - Lease equalisation reserve - Financial assets measured at amortised cost - Financial lassets measured at amortised cost - Share based payments - Deferred tax liabilities - Derecogntion of financial instruments measured under amortised cost category - Financial assets measured at fair value through other comprehensive income - Depreciation and amortisation - Deferred tax assets (net) (A-B) Movement in deferred tax assets Particulars Deferred tax assets - Impairment loss allowance - Disallowance under Section 40A(7) of the Income-tax Act, 1961 - Disallowance under Section 49B of the Income-tax Act, 1961 - Disallowance under Section 40B of the Income-tax Act, 1961 - Pinancial assets measured at amortised cost - Share based payments Deferred tax liabilities - Derecogntion of financial instruments measured under amortised cost - Depreciation and amortisation - Financial liabilities at amortised cost	01 April 2019 291.59 27.19 10.12 10.99 (16.32) (31.77) 205.94 (103.44) - (54.97) 339.33 As at 31 March 2018 14.86 5.50 2.15 4.00 45.94 84.43 (26.08) (14.01)	1,069.27 9.58 12.40 (10.99) 69.48 64.04 (40.28) (1,018.98) 10.55 165.07 Recognised in profit and loss 276.73 20.13 7.97 6.99 (62.26) 121.51 - (103.44) (28.89) (17.76) 220.98 As at	Canal Cana	31 March 2020 1,360.86 38.93 22.52 - 53.16 32.27 165.66 (1,122.42) (26.65) (44.42) 479.91 As at 31 March 2019 291.59 27.19 10.12 10.99 (16.32) 205.94 (103.44) (54.97) (31.77) 339.33 As at 31 March 2019
Deferred tax assets - Impairment loss allowance - Disallowance under Section 40A(7) of the Income-tax Act, 1961 - Disallowance under Section 43B of the Income-tax Act, 1961 - Lease equalisation reserve - Financial assets measured at amortised cost - Financial lassets measured at amortised cost - Share based payments - Deferred tax liabilities - Derecogntion of financial instruments measured under amortised cost category - Financial assets measured at fair value through other comprehensive income - Depreciation and amortisation - Deferred tax assets(net) (A-B) Movement in deferred tax assets Particulars Deferred tax assets - Impairment loss allowance - Disallowance under Section 43B of the Income-tax Act, 1961 - Disallowance under Section 43B of the Income-tax Act, 1961 - Lease equalisation reserve - Financial assets measured at amortised cost - Share based payments Deferred tax liabilities - Derecogntion of financial instruments measured under amortised cost - Depreciation and amortisation - Financial liabilities at amortised cost - Depreciation and smortisation - Financial liabilities at amortised cost	01 April 2019 291.59 27.19 10.12 10.99 (16.32) (31.77) 205.94 (103.44) - (54.97) 339.33 As at 31 March 2018 14.86 5.50 2.15 4.00 45.94 84.43 (26.08) (14.01)	1,069.27 9.58 12.40 (10.99) 69.48 64.04 (40.28) (1,018.98) 10.55 165.07 Recognised in profit and loss 276.73 20.13 7.97 6.99 (62.26) 121.51 - (103.44) (28.89) (17.76) 220.98 As at	Canal Cana	31 March 2020 1,360.86 38.93 22.52 - 53.16 32.27 165.66 (1,122.42) (26.65) (44.42) 479.91 As at 31 March 2019 291.59 27.19 10.12 10.99 (16.32) 205.94 (103.44) (54.97) (31.77) 339.33 As at
Deferred tax assets - Impairment loss allowance - Disallowance under Section 40A(7) of the Income-tax Act, 1961 - Disallowance under Section 43B of the Income-tax Act, 1961 - Lease equalisation reserve - Financial assets measured at amortised cost - Financial liabilities measured at amortised cost - Share based payments - Deferred tax liabilities - Derecognition of financial instruments measured under amortised cost category - Financial assets measured at fair value through other comprehensive income - Depreciation and amortisation - Deferred tax assets (net) (A-B) Movement in deferred tax assets Particulars Deferred tax assets - Impairment loss allowance - Disallowance under Section 40A(7) of the Income-tax Act, 1961 - Disallowance under Section 43B of the Income-tax Act, 1961 - Lease equalisation reserve - Financial assets measured at amortised cost - Share based payments Deferred tax liabilities - Derecognition of financial instruments measured under amortised cost - Depreciation and amortisation - Financial liabilities at amortised cost Note - 11 Investment accounted for using equity method Investment in associate (at cost) (31 March 2021: Nil, 31 March 2020 NIL, 31 March 2019: 2,137,981) equity shares of Rs.	01 April 2019 291.59 27.19 10.12 10.99 (16.32) (31.77) 205.94 (103.44) - (54.97) 339.33 As at 31 March 2018 14.86 5.50 2.15 4.00 45.94 84.43 (26.08) (14.01)	1,069.27 9.58 12.40 (10.99) 69.48 64.04 (40.28) (1,018.98) 10.55 165.07 Recognised in profit and loss 276.73 20.13 7.97 6.99 (62.26) 121.51 - (103.44) (28.89) (17.76) 220.98 As at	Canal Cana	31 March 2020 1,360.86 38.93 22.52 - 53.16 32.27 165.66 (1,122.42) (26.65) (44.42) 479.91 As at 31 March 2019 291.59 27.19 10.12 10.99 (16.32) 205.94 (103.44) (54.97) (31.77) 339.33 As at 31 March 2019

(Formerly known as Indiabulls Consumer Finance Limited)

ANNEXURE V - Summary of significant accounting policies and other explanatory information to Reformatted Standalone Financial Information (All amounts are in Indian Rupees in millions unless stated otherwise)

Note - 12 (a) : P1	operty.	plant and	equipment
-------------	---------	---------	-----------	-----------

	Gross Block Accumulated depreciation					Net Bl	ock			
Particulars	As at	Additions	Disposals/	As at	As at	Additions	Deletion	As at	As at	As at
i articulars	01-04-2020	Additions	adjustment	31-03-2021	01-04-2020	Additions	Detetion	31-03-2021	31-03-2021	31-03-2020
Freehold land	1.30	-	-	1.30	-	-	-	-	1.30	1.30
Computers	322.03	7.53	3.67	325.89	143.19	85.25	1.12	227.32	98.57	178.84
Server and networking cost	28.72	15.33	-	44.05	2.14	6.04	0.00	8.18	35.87	26.58
Office equipment	119.14	14.81	15.22	118.73	28.70	23.66	4.26	48.10	70.63	90.44
Furniture	349.49	163.33	60.93	451.89	25.54	42.87	5.66	62.75	389.14	323.95
Vehicles	12.50	-	4.33	8.17	2.77	1.27	1.65	2.39	5.78	9.73
Total	833.18	201.00	84.15	950.03	202.34	159.09	12.69	348.74	601.29	630.84

	As at 01-04-2019	Additions	Disposals/ adjustment	As at 31-03-2020	As at 01-04-2019	Additions	Deletion	As at 31-03-2020	As at 31-03-2020	As at 31-03-2019
Freehold land	1.30	-	-	1.30	-	-	-	-	1.30	1.30
Computers	259.58	62.45	-	322.03	59.42	83.77	-	143.19	178.84	200.16
Servers and networks	-	28.72		28.72	-	2.14	-	2.14	26.58	-
Office equipment	56.16	62.98	-	119.14	8.73	19.97	-	28.70	90.44	47.43
Furniture	54.31	295.18	-	349.49	4.58	20.96	-	25.54	323.95	49.73
Vehicles	12.85	5.40	5.75	12.50	2.14	1.72	1.09	2.77	9.73	10.71
Total	384.20	454.73	5.75	833.18	74.87	128.56	1.09	202.34	630.84	309.33

Particulars	Gross block				Accumulated depreciation				Net Block	
	As at 1-Apr-18	Additions	Disposals/ adjustment	As at 31-Mar-19	As at 1-Apr-18	Additions	Deletion	As at 31-Mar-19	As at 31-Mar-19	As at 31-Mar-18
a) Property, plant and equipment										
Freehold land	-	1.30	-	1.30	-	-	-	-	1.30	-
Computers	113.77	145.81	-	259.58	12.06	47.37	-	59.42	200.16	101.72
Office equipment	22.32	33.84	-	56.16	1.41	7.32	-	8.73	47.43	20.91
Furniture	24.26	30.05	-	54.31	0.67	3.91	-	4.58	49.73	23.60
Vehicles (ii)	9.44	3.40	-	12.85	0.56	1.58	-	2.14	10.71	8.88
Total	169.80	214.40	-	384.20	14.70	60.17	-	74.87	309.33	155.10

Note - 12 (b): Right-of-use assets

	As at 01-04-2020	Additions	Disposals/ adjustment	As at 31-03-2021	As at 01-04-2020	Additions	Deletion	As at 31-03-2021	As at 31-03-2021	As at 31-03-2020
Buildings	2,614.16	850.58	1,540.14	1,924.60	404.66	305.25	-	709.91	1,214.69	2,209.50
	As at 01-04-2019	Additions	Disposals/ adjustment	As at 31-03-2020	As at 01-04-2019	Additions	Deletion	As at 31-03-2020	As at 31-03-2020	As at 31-03-2019
Buildings	-	2,614.16	-	2,614.16	-	404.66	-	404.66	2,209.50	-

(Formerly known as Indiabulls Consumer Finance Limited)

ANNEXURE V - Summary of significant accounting policies and other explanatory information to Reformatted Standalone Financial Information

(All amounts are in Indian Rupees in millions unless stated otherwise)

Note - 12 (c): Intangible Asset under Development

Note - 12 (c): Intangible Asset under De	As at 01-04-2020	Additions	Disposals/ adjustment	As at 31-03-2021	As at 01-04-2020	Additions	Deletion	As at 31-03-2021	As at 31-03-2021	As at 31-03-2020
Intangible Asset under Development	54.26	39.10	55.31	38.05	-	-	-	-	38.05	54.26
-	As at 01-04-2019	Additions	Disposals/ adjustment	As at 31-Mar-20	As at 1-Apr-19	Additions	Deletion	As at 31-Mar-20	As at 31-Mar-20	As at 31-Mar-19
Intangible Asset under Development	24.61	78.53	48.88	54.26	-	-	-	-	54.26	24.61
-	As at 01-04-2018	Additions	Disposals/ adjustment	As at 31-Mar-19	As at 1-Apr-18	Additions	Deletion	As at 31-Mar-19	As at 31-Mar-19	As at 31-Mar-18
Intangible Asset under Development	5.80	125.00	106.19	24.61	-	-	-	-	24.61	5.80
-		Gross	Block			Accumulated a	mortisation		Net Bl	ock
Note - 12 (d): Intangible assets	As at 01-04-2020	Additions	Disposals/ adjustment	As at 31-Mar-21	As at 01-Apr-20	Additions	Deletion	As at 31-Mar-21	As at 31-Mar-21	As at 31-Mar-20
Software	905.23	64.96	-	970.19	417.27	106.38		523.65	446.55	487.96
-	905.23	64.96	-	970.19	417.27	106.38	-	523.65	446.55	487.96
-	As at 01-04-2019	Additions	Disposals/ adjustment	As at 31-Mar-20	As at 1-Apr-19	Additions	Deletion	As at 31-Mar-20	As at 31-Mar-20	As at 31-Mar-19
Software Total	688.79 688.79	216.44 216.44	-	905.23 905.23	170.29 170.29	246.98 246.98	-	417.27 417.27	487.96 487.96	518.49 518.49
-	As at 1-Apr-18	Additions	Disposals/ adjustment	As at 31-Mar-19	As at 1-Apr-18	Additions	Deletion	As at 31-Mar-19	As at 31-Mar-19	As at 31-Mar-18
-	348.85	339.94		688.79	41.38	128.91	_	170.29	518.49	307.47

Refer Note No 41(ii) of notes to accounts for disclosure of capital commitments.

	As at	As at	As at
	31 March 2021	31 March 2020	31 March 2019
Note - 13			
Other non-financial assets			
Prepaid expenses	73.97	143.17	313.26
Balance with government authorities	233.63	381.11	203.10
Capital advances	20.95	127.56	180.76
Advance against assigned assets	-	230.31	-
Advances to suppliers	93.44	320.99	171.78
	421.99	1,203.14	868.90

	As at 31 Mar	rch 2021	As at 31 M	Iarch 2020	As at 31 M	arch 2019
	Notional amounts	Fair value	Notional amou	Fair value	Notional amounts	Fair value
Note - 14						
Derivative financial instruments						
Part I Index linked derivatives					1,228.22	20.94
		-		-		
Total derivative financial instruments	-	-	-	-	1,228.22	20.94
Part II						
Included in above (Part I) are derivatives held fo	r hedging and risk ma	anagement pur	pose as follows:			
i. Undesignated derivatives						
- Index linked derivatives	-	-	-	-	1,228.22	20.94
Total Derivative financial instruments	-	-	-	-	1,228.22	20.94

	As at	As at	As at
	31 March 2021	31 March 2020	31 March 2019
Note - 15			
Trade payables			
Total outstanding dues of micro enterprises and small enterprises (refer note 48)	_	-	-
Total outstanding dues of creditors other than micro enterprises and small enterprises	378.56	632.35	580.41
	378.56	632.35	580.41
Note -16			
Other payable			
Total outstanding dues of micro enterprises and small enterprises	-	-	-
Total outstanding dues of creditors other than micro enterprises and small enterprises	911.49	300.95	181.94
	911.49	300.95	181.94
Note - 17			
Debt securities (at amortised cost)			
Secured			
Non- convertible debentures	7,706.03	8,042.78	7,889.62
Commercial papers (refer note b below)	-	-	9,500.00
Total	7,706.03	8,042.78	17,389.62
	- 77.0000	070-200	
Out of above			
In India	7,706.03	8,042.78	17,389.62
Outside India	-	-	-
Total	7,706.03	8,042.78	17,389.62

Notes:

17.1. Secured redeemable no	n convertible deben	tures include:						
						As at		
	Face value		Redemption	31 March 2021				
Interest rate/Effective yield	(Amount in ₹)	Issue date	date	Number of NCDs	Amount	Impact of interest accrued and Ind AS	Total outstanding amount	
10.75%	1,000.00	8-Mar-2019	8-May-2021	37,74,710	3,774.71	24.54	3,799.25	
10.75% (Effective yield)	1,000.00	8-Mar-2019	8-May-2021	2,46,579	246.58	57.69	304.27	
10.40%	1,000.00	8-Mar-2019	8-May-2022	3,24,981	324.98	0.18	325.16	
10.90%	1,000.00	8-Mar-2019	8-May-2022	7,55,369	755.37	0.94	756.31	
10.90% (Effective yield)	1,000.00	8-Mar-2019	8-May-2022	2,35,842	235.84	54.74	290.58	
10.50%	1,000.00	8-Mar-2019	8-Mar-2024	4,70,084	470.08	(1.71)	468.37	
11.00%	1,000.00	8-Mar-2019	8-Mar-2024	2,60,712	260.71	(0.77)	259.94	
11.00% (Effective yield)	1,000.00	8-Mar-2019	8-Mar-2024	1,93,776	193.78	44.59	238.37	
10.27%	1,000.00	27-Jun-2019	27-Jun-2021	71,822	71.82	5.30	77.12	
10.25% (Effective yield)	1,000.00	27-Jun-2019	27-Jun-2021	34,800	34.80	6.28	41.08	
9.95%	1,000.00	27-Jun-2019	27-Jun-2022	1,23,709	123.71	(2.85)	120.86	
10.41%	1,000.00	27-Jun-2019	27-Jun-2022	1,22,095	122.10	7.03	129.13	
10.40% (Effective yield)	1,000.00	27-Jun-2019	27-Jun-2022	42,780	42.78	7.10	49.88	
10.13%	1,000.00	27-Jun-2019	27-Jun-2024	1,56,425	156.43	(5.76)	150.67	
10.61%	1,000.00	27-Jun-2019	27-Jun-2024	1,28,003	128.00	5.80	133.80	
10.60% (Effective yield)	1,000.00	27-Jun-2019	27-Jun-2024	43,856	43.86	6.84	50.70	
10.12%	1,000.00	6-Sep-2019	6-Sep-2021	12,129	12.13	0.68	12.81	
10.10% (Effective yield)	1,000.00	6-Sep-2019	6-Sep-2021	4,810	4.81	0.77	5.58	
9.81%	1,000.00	6-Sep-2019	6-Sep-2022	29,704	29.70	(0.005)	29.70	
10.27%	1,000.00	6-Sep-2019	6-Sep-2022	22,470	22.47	1.19	23.66	
10.25% (Effective yield)	1,000.00	6-Sep-2019	6-Sep-2022	8,556	8.56	1.35	9.91	
10.04%	1,000.00	6-Sep-2019	6-Sep-2024	37,907	37.91	(0.12)	37.79	
10.52%	1,000.00	6-Sep-2019	6-Sep-2024	1,18,099	118.10	6.04	124.14	
10.50% (Effective yield)	1,000.00	6-Sep-2019	6-Sep-2024	10,362	10.36	1.65	12.01	
9.50%	10,00,000.00	17-Nov-2020	17-May-2022	250	250.00	4.96	254.95	
Total					7,479,59	226.45	7,706,03	

(Formerly known as Indiabulls Consumer Finance Limited)
ANNEXURE V - Summary of significant accounting policies and other explanatory information to Reformatted Standalone Financial Information (All amounts are in Indian Rupees in millions unless stated otherwise)

17.1 (continued)

	Face value		Redemption		31	As at 1 March 2020	
Interest rate/Effective yield	(Amount in ₹)	Issue date	date	Number of NCDs	Amount	Impact of interest accrued and Ind AS	Total outstanding amount
10.75%	1,000.00	8-Mar-2019	8-May-2021	37,74,710	3,774.71	(7.41)	3,767.30
10.75% (Effective yield)	1,000.00	8-Mar-2019	8-May-2021	2,46,579	246.58	26.11	272.69
10.40%	1,000.00	8-Mar-2019	8-May-2022	3,24,981	324.98	(1.73)	323.25
10.90%	1,000.00	8-Mar-2019	8-May-2022	7,55,369	755.37	(3.50)	751.87
10.90% (Effective yield)	1,000.00	8-Mar-2019	8-May-2022	2,35,842	235.84	24.70	260.54
10.50%	1,000.00	8-Mar-2019	8-Mar-2024	4,70,084	470.08	(3.50)	466.58
11.00%	1,000.00	8-Mar-2019	8-Mar-2024	2,60,712	260.71	(1.76)	258.95
11.00% (Effective yield)	1,000.00	8-Mar-2019	8-Mar-2024	1,93,776	193.78	20.08	213.86
10.00% (Effective yield)	1,000.00	27-Jun-2019	31-Jul-2020	1,24,154	124.15	7.11	131.26
10.27%	1,000.00	27-Jun-2019	27-Jun-2021	71,822	71.82	3.00	74.82
10.25% (Effective yield)	1,000.00	27-Jun-2019	27-Jun-2021	34,800	34.80	1.41	36.21
9.95%	1,000.00	27-Jun-2019	27-Jun-2022	1,23,709	123.71	(5.28)	118.43
10.41%	1,000.00	27-Jun-2019	27-Jun-2022	1,22,095	122.10	4.31	126.41
10.40% (Effective yield)	1,000.00	27-Jun-2019	27-Jun-2022	42,780	42.78	1.46	44.24
10.13%	1,000.00	27-Jun-2019	27-Jun-2024	1,56,425	156.43	(7.61)	148.82
10.61%	1,000.00	27-Jun-2019	27-Jun-2024	1,28,003	128.00	3.95	131.95
10.60% (Effective yield)	1,000.00	27-Jun-2019	27-Jun-2024	43,856	43.86	1.30	45.16
10.00% (Effective yield)	1,000.00	6-Sep-2019	10-Oct-2020	5,90,347	590.35	28.39	618.74
10.12%	1,000.00	6-Sep-2019	6-Sep-2021	12,129	12.13	0.56	12.69
10.10% (Effective yield)	1,000.00	6-Sep-2019	6-Sep-2021	4,810	4.81	0.22	5.03
9.81%	1,000.00	6-Sep-2019	6-Sep-2022	29,704	29.70	(0.17)	29.53
10.27%	1,000.00	6-Sep-2019	6-Sep-2022	22,470	22.47	1.03	23.50
10.25% (Effective yield)	1,000.00	6-Sep-2019	6-Sep-2022	8,556	8.56	0.38	8.94
10.04%	1,000.00	6-Sep-2019	6-Sep-2024	37,907	37.91	(0.25)	37.66
10.52%	1,000.00	6-Sep-2019	6-Sep-2024	1,18,099	118.10	5.44	123.54
10.50% (Effective yield)	1,000.00	6-Sep-2019	6-Sep-2024	10,362	10.36	0.46	10.81
Total					7,944.09	98.70	8,042.78

Note - 17.1 (continued)

rtible debentures (payable at par unless otherwise stated) include:

					As at			
Interest rate/Effective yield	Face value	Issue date	Redemption		31	l March 2019		
interest rate/Effective yield	(Amount in ₹)	issue date	date	Number of	Amount	Impact of interest	Total outstanding	
				NCDs	Amount	accrued and Ind AS	amount	
10.60%	10,00,000.00	29-Mar-2019	29-Mar-2021	1,750	1,750.00	(57.27)	1,692.73	
10.75%	1,000.00	8-Mar-2019	8-May-2021	37,74,710	3,774.71	(38.75)	3,735.96	
10.75% (Effective yield)	1,000.00	8-Mar-2019	8-May-2021	2,46,579	246.58	(2.68)	243.90	
10.40%	1,000.00	8-Mar-2019	8-May-2022	3,24,981	324.98	(3.46)	321.52	
10.90%	1,000.00	8-Mar-2019	8-May-2022	7,55,369	755.37	(7.80)	747.57	
10.90% (Effective yield)	1,000.00	8-Mar-2019	8-May-2022	2,35,842	235.84	(2.58)	233.26	
10.50%	1,000.00	8-Mar-2019	8-Mar-2024	4,70,084	470.08	(5.04)	465.04	
11.00%	1,000.00	8-Mar-2019	8-Mar-2024	2,60,712	260.71	(2.70)	258.01	
11.00% (Effective yield)	1,000.00	8-Mar-2019	8-Mar-2024	1,93,776	193.78	(2.14)	191.64	
Total					8,012.05	(122.43)	7,889.62	

- 17.2. Non-convertible debentures is secured by way of first ranking pari-passu charge on the current assets (including investments) of the Company, both present and future; and on present and future loan assets of the Company, including all monies receivable for the principal amount and interest thereon.
- 17.3. Interest accrued on Non-convertible debenture of ₹ 75.06 millions and ₹ 41.00 millions for the FY 2019-20 and FY 2018-19 respectively has been re-grouped from Other financial liabilities to Debt securities.

17.4. Unsecured commercial papers:

Particulars	As at
ranteurars	31 March 2019
This amount is repayable in one instalment in June 2019.	500.00
This amount is repayable in one instalment in May 2019.	4,500.00
This amount is repayable in one instalment in May 2019.	1,250.00
This amount is repayable in one instalment in June 2019.	2,000.00
This amount is repayable in one instalment in May 2019.	1,250.00
Total	9,500.00

Commercial paper carries interest in the range of 8.75 % p.a. to 9.50% p.a.

	As at 31 March 2021	As at 31 March 2020	As at 31 March 2019
Note - 18			
Borrowings (other than debt securities) at amortised cost			
Secured Loans			
Term loans			
- From banks	13,954.17	22,852.58	45,332.34
- From financial institution	5,791.29	7,381.00	4,717.21
Loans from related parties			-
- Holding Company - unsecured (ii)	-	-	2,752.00
Loans repayable on demand			-
- From banks	50.00	250.77	1,472.97
Vehicle loans from bank - secured (iii)	-	-	4.73
Other Loans			-
- Securitisation liabilities	4,083.88	9,215.60	4,082.85
Total	23,879.34	39,699.95	58,362.10
Out of above			
In India	23,879.34	39,699.95	58,362.10
Outside India	-		
Total	23,879.34	39,699.95	58,362.10

18.1. Term loans from banks and financial institutions includes:

18.1. Term loans from banks and financial insti	tutions includes:		As at	
Particulars	Consuits		31 March 2021 Impact of interest	
rarticulars	Security	Amount	accrued and Ind AS	Total outstanding amount
	First pari passu charge over standard receivables			
	and current assets (including cash & cash			
with moratorium period of 12 months from the date of disbursement. Loan repayment	equivalents).	500.00	(0.12)	499.88
commencing from December 2018 with last				
instalment falling due in year 2022-23.				
Indian Overseas Bank: This loan is repayable	First pari passu charge over book debts/			
	receivables/ loan portfolio/ all current assets			
moratorium period of 48 months from the date		3,000.00	(5.43)	2,994.57
of disbursement. Loan repayment commencing	including cash & cash equivalents).		` 1	
from September 2021 with last instalment falling due in year 2022-23.				
-	First pari passu charge over receivables & current			
	assets (including cash & cash equivalents and			
moratorium period of 48 months from the date	investments).	3,000.00	(5.18)	2,994.82
of disbursement. Loan repayment commencing		3,000.00	(0.10)	2,774.02
from September 2021 with last instalment				
falling due in year 2022-23. Punjab & Sind Bank: This loan is repayable in	Tr			
2 equated annual instalments with moratorium	1 1 0			
period of 36 months from the date of			(0.50)	
disbursement. Loan repayment commencing	investments).	5,000.00	(0.58)	4,999.42
from September 2021 with last instalment				
falling due in year 2022-23.				
<u>Union Bank of India</u> : This loan is repayable in	Free Free com Sc con commune concerned			
2 equated annual instalments with moratorium period of 48 months from the date of	and current assets.			
disbursement. Loan repayment commencing		1,500.00	(2.09)	1,497.91
from June 2022 with last instalment falling due				
in year 2023-24.				
	Pari passu charge on loans and advances,			
quarterly instalments with first instalment due	` 0			
at the end of 3 months from the date of disbursement. Loan repayment commencing	cash equivalents & investment in debt mutual	153.85	(0.06)	153.79
from September 2018 with last instalment	runa).			
falling due in year 2021-22.				
National Bank for Agriculture and Rural	First pari passu charge on all present and future			
Development : This loan is repayable in five	debt receivables etc. and also future loans &			
years with instalments of ₹7,500.00 lakh each to				
be paid for the first six instalments and		1,250.00	19.78	1,269.78
instalments of ₹ 1,000.00 lakh each to be paid for the last five instalments. Loan repayment				
commencing from January 2019 with last				
instalment falling due in year 2023-24.				
	First pari passu charge on all present and future			
<u>Development</u> : This loan is repayable in five	debt receivables etc. and also future loans &			
years with instalments of ₹ 4,500.00 lakh each to	advances.			
be paid for the first six instalments and		1,200.00	18.21	1,218.21
instalments of ₹ 600.00 lakh each to be paid for				
the last five instalments. Loan repayment commencing from July 2019 with last instalment				
falling due in year 2024-25.				
National Bank for Agriculture and Rural	First pari passu charge on all present and future			
<u>Development</u> : This loan is repayable in five	debt receivables etc. and also future loans &			
years with instalments of ₹ 5,460.00 lakh each to	advances.			
be paid for the first six instalments and instalments of ₹ 728.00 lakh each to be paid for		1,456.00	22.13	1,478.13
the last five instalments. Loan repayment				
commencing from July 2019 with last instalment				
falling due in year 2024-25.				
South Indian Bank: This loan is repayable in 3				
equated instalments of ₹ 2,500 lakh each at the	receivables & other current assets (including cash &	750.00	(3.01)	746.99
end of 3rd, 4th and 5th year after a moratorium	cash equivalents and investments in debt mutual	750.00	(0.01)	7 10.55
period of 24 months.	funds).			
National Bank for Agriculture and Rural	First pari passu charge on all present and future			
Development: This loan is repayable in 20	debt receivables etc. and also future loans &	4 000 00	/o and	
equated quaterly instalments Loan repayment commencing from March 2021 with last	advances.	1,900.00	(8.03)	1,891.97
instalment falling due in year 2025-26.				
Total		19,709.85	35.62	19,745.47
1 Utai		17,/07.03	33.02	19,/43.47

Note - 18.1. (continued)

		As at 31 March 2020			
Particulars	Security	Amount	Impact of interest accrued and Ind AS	Total outstanding amount	
Canara Bank (eSyndicate Bank): This loan is repayable in 16 quarterly equated instalments with moratorium period of 12 months from the date of disbursement. Loan repayment commencing from December 2018 with last instalment falling due in year 2022-23.		625.00	(0.33)	624.67	
of disbursement. Loan repayment commencing from September 2021 with last instalment falling due in year 2022-23.	receivables/ loan portfolio/ all current assets (inculding investments in liquid mutual fund inculding cash & cash equivalents).	3,000.00	(10.84)	2,989.16	
	,	3,000.00	(10.36)	2,989.64	
2 equated annual instalments with moratorium period of 36 months from the date of disbursement. Loan repayment commencing from September 2021 with last instalment falling due in year 2022-23.	,	5,000.00	(1.18)	4,998.82	
<u>Union Bank of India</u> : This loan is repayable in 2 equated annual instalments with moratorium period of 48 months from the date of disbursement. Loan repayment commencing from June 2022 with last instalment falling due in year 2023-24.		1,500.00	(3.31)	1,496.69	
quarterly instalments with first instalment due	Pari passu charge on loans and advances, receivables & current assets (including cash and cash equivalents & investment in debt mutual fund).	461.54	(0.67)	460.87	
commence from the quarter end during which	First Pari passu charge on loans receivables, & all current assets (including cash and cash equivalents) of the company, both present and future, and on	1,000.00	(10.01)	989.99	
IndusInd Bank: This loan is repaid in one instalment in September 2020.	First Pari passu charge on loans receivables, & all current assets (including cash and cash equivalents) of the company, both present and future, and on present and future loan asset of the company.	3,000.00	(57.82)	2,942.18	
Yes bank: This loan is repayable in 18 equated monthly instalments after moratorium of 7 months. Loan repayment commencing from May 2019 with last instalment falling due in year 2020-21.	(including cash & cash equivalents).	3,888.89	(8.26)	3,880.63	
National Bank for Agriculture and Rural Development: This loan is repayable in five years with instalments of ₹ 7,500.00 lakh each to be paid for the first six instalments and instalments of ₹ 1,000.00 lakh each to be paid for the last five instalments. Loan repayment commencing from January 2019 with last instalment falling due in year 2023-24.	First pari passu charge on all present and future debt receivables etc. and also future loans & advances.	2,750.00	42.99	2,792.99	

(All amounts are in Indian Rupees in millions un	acos sured other wise,		As at	
Particulars	Security		31 March 2020	
	,	Amount	Impact of interest	Total outstanding
National Bank for Agriculture and Rural			accrued and Ind	amount
Development : This loan is repayable in five				
vears with instalments of ₹ 4,500.00 lakh each to				
be paid for the first six instalments and	First pari passu charge on all present and future			
instalments of ₹ 600.00 lakh each to be paid for	dobt receivables etc. and also future loans &	2,100.00	31.06	2,131.06
the last five instalments. Loan repayment				
commencing from July 2019 with last instalment				
falling due in year 2024-25.				
National Bank for Agriculture and Rural				
Development : This loan is repayable in five				
years with instalments of ₹ 5,460.00 lakh each to				
be paid for the first six instalments and	First pari passu charge on all present and future	2 5 40 00	20.44	
instalments of ₹ 728.00 lakh each to be paid for	debt receivables etc. and also future loans &	2,548.00	38.14	2,586.14
the last five instalments. Loan repayment				
commencing from July 2019 with last instalment				
falling due in year 2024-25.				
Yes bank : This working capital demand loan is	Pari Pasu charge on all standard current and future			
repaid in one instalment in June 2020.	book debts and receivables of the company	600.00	5.45	605.45
1	inculding other current assets			
	First pari passu charge over loans and advances,			
	receivables & other current assets (including cash &		(4.72)	745.28
	cash equivalents and investments in debt mutual	700.00	(1.72)	740.20
period of 24 months.	funds).			
Total			10.15	30,233.58

Interest rate on term loans varies from 8.15% to 10.75% per annum (31 March 2020 - 8.70% to 10.75% per annum).

		As at 31 March 2019				
Particulars	Security	Amount	Impact of interest accrued and Ind AS	Total outstanding amount		
RBL Bank: this loan is repayable in 13 quarterly equated instalments commencing from December 2017 with last instalment falling due in year 2019-20.	Pari passu charge on loans and advances, receivables & current assets (including cash and cash equivalents & investment in debt mutual fund).	269.23	(0.64)	268.59		
Canara Bank (eSyndicate Bank): This loan is repayable in 16 quarterly equated instalments with moratorium period of 12 months from the date of disbursement. Loan repayment commencing from December 2018 with last instalment falling due in year 2022-23.	First pari passu charge over standard receivables and current assets (including cash & cash equivalents).	875.00	(0.63)	874.37		
Indian Overseas Bank: This loan is repayable in 2 equated annual instalments with moratorium period of 48 months from the date of disbursement. Loan repayment commencing from September 2021 with last instalment falling due in year 2022-23.	First pari passu charge over book debts/ receivables/ loan portfolio/ all current assets (inculding investments in liquid mutual fund inculding cash & cash equivalents).	3,000.00	(16.28)	2,983.72		
Bank of Baroda (eVijaya Bank): This loan is repayable in 2 equated annual instalments with moratorium period of 48 months from the date of disbursement. Loan repayment commencing from September 2021 with last instalment falling due in year 2022-23.	First pari passu charge over receivables & current assets (including cash & cash equivalents and investments).	3,000.00	(15.55)	2,984.45		
Punjab & Sind Bank: This loan is repayable in 2 equated annual instalments with moratorium period of 36 months from the date of disbursement. Loan repayment commencing from September 2021 with last instalment falling due in year 2022-23.		5,000.00	(1.79)	4,998.21		
Union Bank of India: This loan is repayable in 2 equated annual instalments with moratorium period of 48 months from the date of disbursement. Loan repayment commencing from June 2022 with last instalment falling due in year 2023-24.		1,500.00	(0.04)	1,499,96		
RBL Bank: This loan is repayable in 13 equated quarterly instalments with first instalment due at the end of 3 months from the date of disbursement. Loan repayment commencing from September 2018 with last instalment falling due in year 2021-22.	Pari passu charge on loans and advances, receivables & current assets (including cash and cash equivalents &	769.23	(2.03)	767.20		
RBL Bank: This loan is repayable in 13 equated quarterly instalments with first instalment due at the end of 3 months from the date of disbursement. Loan repayment commencing from September 2017 with last instalment falling due in year 2020-21.	Pari passu charge on loans and advances, receivables & current assets (including cash and cash equivalents &					
commence from the quarter end during which the limit is disbursed. Loan repayment commencing from December 2018 with last instalment falling due	First Pari passu charge on loans receivables, & all current assets (including cash and cash equivalents) of the company, both present and future, and on present and future loan asset of the company	942.31	(1.59)	940.71		
in year 2021-22.		1,666.67	(28.44)	1,638.22		

(Formerly known as Indiabulls Consumer Finance Limited)
ANNEXURE V - Summary of significant accounting policies and other explanatory information to Reformatted Standalone Financial Information

(All amounts are in Indian Rupees in millions unless stated otherwise)

All amounts are in indian kupees in millions un	less stated outer wise)					
		As at 31 March 2019				
Particulars	Security	Amount	Impact of interest accrued and Ind AS	Total outstanding amount		
IndusInd Bank: This loan is repaid in one instalment in September 2019.	First Pari passu charge on loans receivables, & all current assets (including cash and cash equivalents) of the company, both present and future, and on present and future loan asset of the company.	3,000.00	0.74	3,000.74		
Yes bank: This loan is repayable in 18 equated monthly instalments after moratorium of 7 months. Loan repayment commencing from May 2019 with last instalment falling due in year 2020-21.	Pari Pasu charge on all standard current and future book debts and receivables of the company with (including cash & cash equivalents).	10,000.00	(81.56)	9,918.44		
National Bank for Agriculture and Rural Development: This loan is repayable in five years with instalments of ₹ 7,500.00 lakh each to be paid for the first six instalments and instalments of ₹ 1,000.00 lakh each to be paid for the last five instalments. Loan repayment commencing from January 2019 with last instalment falling due in year 2023-24.	First pari passu charge on all present and future debt receivables etc. and also future loans & advances.	4,250.00	60.58	4,310.58		
National Bank for Agriculture and Rural Development: This loan is repayable in five years with instalments of ₹ 5,460.00 lakh each to be paid for the first six instalments and instalments of ₹ 728.00 lakh each to be paid for the last five instalments. Loan repayment commencing from July 2019 with last instalment falling due in year 2024-25.	First pari passu charge on all present and future debt receivables etc. and also future loans & advances.	3,640.00	(6.52)	3,633.48		
Yes bank: This working capital demand loan is repaid in one instalment in Sep' 2019.	Pari Pasu charge on all standard current and future book debts and receivables of the company inculding other current assets	10,000.00	(8.15)	9,991.85		
South Indian Bank: This loan is repayable in 3 equated instalments of ₹ 2,500 lakh each at the end of 3rd, 4th and 5th year after a moratorium period of 24 months.	First pari passu charge over loans and advances, receivables & other current assets (including cash & cash equivalents and investments in debt mutual funds).	750.00	(6.44)	743.56		
lakshmi vilas bank: This loan is repayable in 2 equated annual instalments with moratorium period of 48 months from the date of disbursement. Loan repayment commencing from June 2022 with last instalment falling due in year 2023-24.	First pari passu charge on standard receivables and current assets.	1,500.00	(4.54)	1,495,46		
Total		1,300.00	(112.89)	50,049.55		

a. Secured by way of first pari-passu charge over loans and advances, receivables and current assets (including cash and cash equivalents, investments in debt mutual funds and liquid mutual funds) and future book debts.

- b. Interest rate on term loans varies from 8.00% to 10.75% per annum.
- $(ii) \ Loan from \ related \ party \ carries \ interest \ rate \ of \ 14.90\% \ per \ annum \ and \ shall \ be \ repayment \ within \ five \ years \ as \ per \ agreement.$
- (iii) Vehicle loans are secured against hypothecation of the vehicles purchased. Such loans are repayable in equated monthly instalments for a period upto five
- years. Vehicle loans carries interest rate of 7.75% per annum.

 c. Interest accrued on borrowings of ₹137.92 millions and ₹ 79.56 millions for the FY 2019-20 and FY 2018-19 respectively has been re-grouped from other financial liabilities to Borrowings (other tan debt securities).

18.2. Loans repayable on demand from banks includes:

Particulars	Security	As at 31 March 2021	As at 31 March 2020	As at 31 March 2019
Yes bank: This Cash credit facility is repayable on demand by the issuer bank.	Pari passu charge on loans and advances, receivables & current assets (including cash and cash equivalents & investment in debt mutual fund).		250.77	927.92
demand loan is repayable between 7 days to 6 Months.	Pari passu charge on loans and advances, receivables & current assets (including cash and cash equivalents & investment in debt mutual fund).	50.00	-	237.69
Axis Bank Limited: This Cash credit facility is repayable on demand by the issuer bank.	Pari passu charge on loans and advances, receivables & current assets (including cash and cash equivalents & investment in debt mutual fund).	_	-	307.36
Total	About 2020 0 200 0	50.00	250.77	1,472.97

Interest rate on loans repayable on demand from banks are 9.80% per annum (31 March 2020 - 9.50% per annum).

18.3. Securitisation liabilities:
In the course of its finance activity, the Company makes transfers of financial assets, where legal rights to the cash flows from the asset are passed to the counterparty and where the Company retains the rights to the cash flows but assumes a responsibility to transfer them to the counterparty. Securitisation liabilities

Particulars	As at	As at	As at
i dittuidis	31 March 2021	31 March 2020	31 March 2019
ICICI Bank Limited	439.39	1,732.69	4,082.85
IDFC first bank Limited	3,346.86	6,785.25	-
Axis Bank Limited	297.62	697.67	-
Total	4,083.87	9,215.61	4,082.85

Interest rate on securitisation liabilities varies from 10.00% to 12.06% per annum (31 March 2020 - 10.00% to 12.06% per annum and 31 March 2019 - 10.00% to 12.06% per annum).

(Formerly known as Indiabulls Consumer Finance Limited)
ANNEXURE V - Summary of significant accounting policies and other explanatory information to Reformatted Standalone Financial Information (All amounts are in Indian Rupees in millions unless stated otherwise)

Note - 19 Lease liability Finance lease obligations (refer note 40)	1,338.99 1,338.99	2,334.33 2,334.33	<u>-</u>
Note - 20			
Other financial liabilities			
Interest accrued on assigned loan	390.20	281.09	108.90
Temporary overdraft	-	1,088.73	3,893.26
Others			_
- Amount payable on assigned/securitised loans	2,848.96	-	-
	3 239 16	1 369 82	4 002 16

20.3. Interest accrued on debt securities and borrowings (other than debt securities) for the FY 2019-20 and FY 2018-19 have been re-grouped from Other financial liabilities to Debt Securities (refer note no.17.3.) and Borrowing (other than debt securities) (refer note no. 18 (1) (c).

Provisions Provision for employee benefits: Provision for gratuity	142.05	154.67	77.69
Provision for compensated absences		89.47	29.06
	<u> 214.44</u>	244.14	106.75
Note - 22			
Other non-financial liabilities			
Other advances			
Advance from customers	97.75	116.21	107.82
Lease equalisation reserve			31.45
Others			
Statutory dues payable	37.92	320.20	112.91
	135.67	436.41	252.18

^{20.1.} Temporary overdraft as per books represent cheques issued in excess of funds in the bank.
20.2. Amount payable on assigned/securitised loans represent the amount collected on sale down portfolio where cash flows are require to pass to the counterparty either through direct assignment or pass through credit.

(Formerly known as Indiabulls Consumer Finance Limited)
ANNEXURE V - Summary of significant accounting policies and other explanatory information to Reformatted Standalone Financial Information (All amounts are in Indian Rupees in millions unless stated otherwise)

Note - 23

Share Capital	As at		As at				
	31 March	31 March 2021		31 March 2020		As at 31 March 2019	
	Number	Amount	Number	Amount	Number	Amount	
A. Authorised							
Equity shares of face value of ₹ 10 each	8,00,00,000	800.00	8,00,00,000	800.00	8,00,00,000	800.00	
Preference Shares of face value of ₹ 10 each	55,00,000_	55.00	55,00,000	55.00			
	8,55,00,000	855.00	8,55,00,000	855.00	8,00,00,000	800.00	
B. Issued, subscribed and paid up							
Equity shares of face value of ₹ 10 each	6,11,88,000_	611.88	6,11,88,000	611.88	6,11,88,000	611.88	
	6,11,88,000	611.88	6,11,88,000	611.88	6,11,88,000	611.88	

C. Reconciliation of the shares outstanding at the beginning and at the end of the reporting year

	For the year ended		For the year	ended	For the year ended			
	31 March 2021		31 March 2020		31 March 2020		31 Marc	h 2019
Equity shares	No. of shares	Amount	No. of shares	Amount				
Opening balance at the beginning of the year	6,11,88,000	611.88	6,11,88,000	611.88	2,45,51,565	245.52		
Add: issued during the year					3,66,36,435	366.36		
Outstanding at the end of the year	6,11,88,000	611.88	6,11,88,000	611.88	6,11,88,000	611.88		

D. Terms/rights attached to equity shares

The Company has only one class of equity shares having a par value of ₹10 per share. Each holder of equity shares is entitled to one vote per share. In the event of liquidation of the company, the holders of equity shares will be entitled to received remaining assets of the company, after distribution of all preferential amounts. The distribution will be in proportion to the number of equity shares held by the shareholders.

E. Shares held by shareholders holding more than 5% shares and holding company:

Particulars	As at 31 March 2021		As at 31 March 2020		As at 31 March 2019	
Tuttering	No. of shares	% of holding	No. of shares	% of holding	No. of shares	% of holding
Dhani Services Limited (formerly known as Indiabulls Ventures Limited) and						
its nominees	6,11,88,000	100.00%	6,11,88,000	100.00%	6,11,88,000	100.00%

As per records of the Company, including its register of shareholders/members and other declarations received from shareholders regarding beneficial interest, the above shareholding represents both legal and beneficial ownerships of shares.

F. The Company has not issued any bonus shares during the current year and five years immediately preceeding current year.

G. There are no shares issued pursuant to contract without payment being received in cash, allotted as fully paid up by way of bonus issue and bought back during the last five years.

Note - 24

Instruments entirely equity in nature

	As at 31 March 2021		As at 31 Man	rch 2020	As at 31 March 2019	
	Number	Amount	Number	Amount	Number	Amount
A. Authorised Preference Shares of face value of Rs. 10 each	55,00,000 55,00,000	55.00 55.00	55,00,000 55,00,000	55.00 55.00	55,00,000 55,00,000	55.00 55.00
B. Issued, subscribed and paid up Compulsorily convertible preference shares of face value of Rs. 10 each						

C. Reconciliation of the compulsory convertible preference shares outstanding at the beginning and at the end of the reporting year

	For the year ended 31	For the year ended 31 March 2021		larch 2020	For the year ended 31 March 2019		
	No. of shares	Amount	No. of shares	Amount	No. of shares	Amount	
Balance at the beginning of the year	-	-	-	-	55,00,000	55.00	
Add: Issued during the year	-	-	-	-	-	-	
Less: Adjusted during the year*					(55,00,000)	(55.00)	
Outstanding at the end of the year		-	_	-	-	_	

D. Terms/rights attached to compulsory convertible preference shares
The Company has only one class of preference shares having a par value of Rs. 10 per share. These can be converted in equity shares at any time up to 20 years from date of issuance. These shares carry 0.001% as dividend percentage which is to be paid as and when declare and approve by Board of directors.

E. No preference shares have been bought back during the period of five years immediately preceding 31 March 2021 and 31 March 2020.

F. No preference shares have been issued for consideration other than cash during the period of five years immediately preceding 31 March 2021 and 31 March 2020.

Note - 25	As at 31 March 2021	As at 31 March 2020	As at 31 March 2019
Other equity			
Reserve Fund	1,327.00	1,327.00	1,218.49
Securities premium	37,053.44	37,053.44	37,053.44
Capital redemption reserve	10.00	10.00	10.00
Share options outstanding account	249.82	658.23	588.07
Retained earnings	1,940.70	2,439.80	4,035.19
Change in fair value of loan assets through other comprehensive income	52.53	79.25	-
Deemed equity contribution by Holding Company	146.12	136.74	122.57
Debenture redemption reserve		-	41.65
Other component of equity	365.30	61.04	-
	41,144.91	41,765.50	43,069.41

Nature and purpose of other reserve:

Reserve Fund

The reserve is created as per the provision of Section 45(IC) of Reserve Bank of India Act, 1934. This is a restricted reserve and no appropriation can be made from this reserve fund except for the purpose as may be prescribed by Reserve Bank of India.

Securities premium
Securities premium represents premium received on issue of shares. The account can be utilised in accordance with the provisions of the Act.

Capital redemption reserve
The same had been created in accordance with provisions of the Act on account of redemption of preference shares.

Share options outstanding account
The reserve is used to recognise the fair value of the options issued to employees of the Company under Holding Company's ESOP's plan.

Change in fair value of loan assets through other comprehensive income
This reserve represents gain on fair valuation of loan portfolio which are held to collect and sale.

Deemed equity contribution by Holding Company
The reserve has been created against initial measurement of financial guarantee (given by Holding Company) at fair value.

The reserve has been created against excercised amount of employee stock option (issued by Holding Company)

Note 15 Interest incinated assenting and instituted in the interest in claims. 5,711,000 15,155,000 14,177,200 14,177		For the year ended 31 March 2021	For the year ended 31 March 2020	For the year ended 31 March 2019
Internation lasests measured at marticed interval on deposits with banks 6,711 (a) 16,435 (b) 14,77 (b) Interval on deposits with banks 6,485 (b) 2,725 (b) 7,00 (b) 6,00 (b) 4,725 (b) 7,00 (b) 6,00 (b) 4,725 (b) 7,00 (b) 6,00 (b) 7,00 (b) </th <th></th> <th></th> <th>-</th> <th>-</th>			-	-
Interest on loans 6,711 mil (1972) 10,477.20				
Chumbrid (Chumbrid (Chum		6,711.04	16,435.62	14,477.22
Property	·	248.34	228.12	72.08
Property		649 53	473.25	
-Bomes 0.581 (1905) 8.50 (1905) 1.00 (1905)		049.55	473.23	0.00
General deposits 3457 100 Compulsory convertible debentures 600 1000 17.00 Commercial papers 1000 17.00 17.00 Note - 27 1000 1000 20.00 20.00 Evidend income - 40.00 20.00 20.00 Broker - 28 -				
Genematic papers 5901 (1976) 17.00 (1976) 17.00 (1976) 18.00 (1976) 18.00 (1976) 18.00 (1976) 18.00 (1976) 18.00 (1976) 18.00 (1976) 18.00 (1976) 18.00 (1976) 18.00 (1976) 18.00 (1976) 18.00 (1976) 25.00 (1976) 25.00 (1976) 25.00 (1976) 25.00 (1976) 25.00 (1976) 18.00 (19		-		
Note - 27		399.18		
Note - 27 Divided income - 493.49 253.48 Dividend income - 493.49 253.48 Dividend on investments - 493.49 253.48 Note - 28 - 252.88 - 1.83.31 Corpcious income - 383.89 - 91.38 1.83.31 Foreclosure lees and other related income - 383.89 - 91.38 1.83.31 Foreclosure lees and other related income - 383.89 - 91.38 1.83.31 Foreclosure lees and other related income - 383.89 - 91.38 1.83.31 Note - 29 Retain on fair value changes - 55.59 - 18.32	- Commercial papers			
Divided not more Dividency 493,49 253,48 Note - 28 Sees and commission income 528,28 93,58 1,183,33 Stores fiption income 252,88 93,36 1,183,31 Foreclesure lees and other related income 252,88 93,36 1,183,31 Foreclesure lees and other related income 363,59 93,36 1,183,31 Note - 29 Note and the related income 8,248,89 93,36 1,183,31 Note 29 See and other related income 8,248,89 93,36 1,183,31 Note 30 1,183,31 1,183,31 1,183,31 Note 30 1,183,31 1,180,31 1,180,31 1,180,31 1,180,31 1,180,31 1,180,31 1,180,41 1,180,41 1,180		8,008.09	17,594.50	14,670.49
Dividend on investments 494,94 253.48 Application of Sales 494,94 253.88 Note - 28 Sear dominisorin come 252.88 913.68 1.803.30 South copies of sea and other related income 252.88 913.86 1.803.30 Note - 29 Sear Sales 913.86 1.803.30 Note - 29 Sear Sales 913.86 1.803.30 To training portfolio 85.90 26.58 1.603.30 To training portfolio 25.88 1.803.30 1.407.58 To training portfolio 25.88 1.815.30 1.407.58 Investments 305.58 1.815.94 7.035.58 Bair value changes 305.58 1.815.94 7.035.58 Investment graph (loss) on fair value changes 1.007.58 1.055.58 <td>Note - 27</td> <td></td> <td></td> <td></td>	Note - 27			
Note - 28 Page 25 Pa				
Note - 28 Fees and commission income 252.88 913.60 1.83.31 Subscript on income 253.84 913.60 1.83.31 For colosure fees and other related income 253.84 913.60 1.83.31 Note - 29 The part of fair value changes 88.69 115.94 140.75 Not part of fair value changes 305.58 (115.94) 140.75 Perviatives 305.58 (115.94) 75.33 Fair value changes 305.58 (141.90) 75.33 Fair value changes 292.34 (144.90) 70.76 Fealised 292.34 (144.90) 70.76 Port value changes 292.34 (144.90) 70.76 Fealised Olon port filose of fair value changes 292.34 (144.90) 70.76 Fealised Olon port filose of fair value changes 10.01.78 6.166.90 215.80 Sel on on decognition of financial seests 10.00.78 6.166.90 215.80 Sein on sale of long portfolio 1.00.78 6.166.90 215.80 Sein on sale of long portfolio	Dividend on investments			
Separation from come conceives and other related income 52.88 (91.36 (1.83.31 1.33.31 1.33.31			493.49	253.48
Special programme (procedure) 252,88 1.83.1 1.83.1 Foreclosure fees and other related income 583.68 913.68 1,183.3 Note - 29 1.83.1 1,183.2 1,183.3 Net gain or fair value changes 8.83.2 115.94 1,075.2 In rading portfolio 9.05.8 (115.94) 1,407.5 1. Derivative 9.05.8 (115.94) 1,407.5 1. Derivative 9.035.8 (115.94) 7,53.5 1. Fair value changes 9.29.24 (144.49) 70.36 1. Proclaised 19.29.3 (144.49) 70.36 1. Proclaised 19.29.3 (144.49) 70.36 1. Unrealized 19.03.8 (141.52) 75.35 1. State and offercognition of financial assets 11.00.78 6.166.9 31.58 1. State and offercognition of financial guarante liability 1.00.78 6.166.9 21.58 1. State and offercognition of financial guarante liability 1.00.78 6.166.9 2.15 1. State and effective portion of hedges 7.45 -	Note - 28			
Porcelosure fees and other related income \$183.68 \$13.68 \$13.80 \$1.83.31 \$1.				
Note -29 Note 29 Note 29 Note 30 (1159) 1,183.31 1,180.75 3,183.31 1,183.31	•		013.86	- 1 183 31
Net gain/ (loss) on financial instruments at fair value through profitor loss and function profitor 305.8 (115.94) 1.07.0 - Investments 305.8 (115.94) 1.07.5 Derivative 305.8 (115.94) (5.81) Total net gain/ (loss) on fair value changes 305.8 (115.94) 7.03.6 Fair value changes 292.44 (144.97) 7.03.6 - Unrealised 13.24 2.97 4.96 - Unrealised 13.24 2.97 4.96 - Unrealised 1,001.8 6.166.9 7.53.5 - Very 20 - Very 20 1,001.8 6.166.9 31.86 - Unrealised 1,001.78 6.166.9 31.86 - Unrealised 1,001.78 6.166.9 31.86 - Set 20 1,001.78 6.166.9 37.86 Los on derecognition of financial sasets 1,001.78 6.166.9 37.86 Los on derecognition of financial saverage 213.84 1 2 Los on derecognition of financial saverage 7.51 2 1	Toreclosure rees and other related income			
Net gain/ (loss) on financial instruments at fair value through profitor loss and function profitor 305.8 (115.94) 1.07.0 - Investments 305.8 (115.94) 1.07.5 Derivative 305.8 (115.94) (5.81) Total net gain/ (loss) on fair value changes 305.8 (115.94) 7.03.6 Fair value changes 292.44 (144.97) 7.03.6 - Unrealised 13.24 2.97 4.96 - Unrealised 13.24 2.97 4.96 - Unrealised 1,001.8 6.166.9 7.53.5 - Very 20 - Very 20 1,001.8 6.166.9 31.86 - Unrealised 1,001.78 6.166.9 31.86 - Unrealised 1,001.78 6.166.9 31.86 - Set 20 1,001.78 6.166.9 37.86 Los on derecognition of financial sasets 1,001.78 6.166.9 37.86 Los on derecognition of financial saverage 213.84 1 2 Los on derecognition of financial saverage 7.51 2 1	N			
1407 1407	Net gain on fair value changes Net gain/(loss) on financial instruments at fair value through profit or loss			
Post privatives 1998 199	***	305 58	(115 94)	140 75
Realised 29.234 144.49 70.36 1.00	- Derivatives	-		
- Realised 292.34 (14.4%) 70.36 - Unrealised 13.24 2.97 4.99 Total net gain/(loss) on fair value changes 305.58 141.52 75.35 Note - 30 For the gain on derecogntion of financial assets Gain on sale of loan portfolio 1,001.78 6,166.90 315.80 Loss on derecognition of financial guarantee liability - - (17.4%) Note - 31 3,001.78 6,166.90 297.96 Obter conversed 2 - (17.4%) Pees received against customer acquisition 213.84 2 - Fees received against customer acquisition of financial assets (leases) 79.19 - <td></td> <td>305.58</td> <td>(141.52)</td> <td>75.35</td>		305.58	(141.52)	75.35
Tunealised 13.24 2.97 4.99 1.00	•	202.24	(144.40)	70.26
Note -30 1,001.78 6,166.90 315.80 </td <td></td> <td></td> <td>, ,</td> <td></td>			, ,	
Net gain on derecognition of financial sestes 1,001.78 6,166.90 315.08 Loss on derecognition of financial guarantee liability - - - (17.88) Loss on derecognition of financial guarantee liability - - - (17.88) Note - 31 -				
Net gain on derecognition of financial sestes 1,001.78 6,166.90 315.08 Loss on derecognition of financial guarantee liability - - - (17.88) Loss on derecognition of financial guarantee liability - - - (17.88) Note - 31 -	Note - 30			
Cain on sale of loan portfolio				
Note - 31 Chirm income 213.84	Gain on sale of loan portfolio	1,001.78	6,166.90	
Note - 31 Cother income Cother incom	Loss on derecognition of financial guarantee liability	4 004 50	- (166.00	
Other income 213.84 - - Fee received against customer acquisition 213.84 - - Provisions written back 74.51 - - Reimbursement of common expenses 79.19 - - Gain on modification/derecognition of financial assets (leases) 109.33 - - Net gain on ineffective portion of hedges - - 19.61 For they ear ended 31 March 2021 51 March 2021 To the year ended 31 March 2021 Note - 32 - - - - 19.61 Interest costs - - - - - 19.61 On financial liabilities measured at amortised cost - <td></td> <td>1,001.78</td> <td>6,166.90</td> <td>297.96</td>		1,001.78	6,166.90	297.96
Pees received against customer acquisition 213.84	Note - 31			
Provisions written back 74.51 - - Reimbursement of common expenses 79.19 - - Gain on modification/ derecognition of financial assets (leases) 109.33 - - Net gain on ineffective portion of hedges - - 19.61 476.87 - - 19.61 Note - 32 Finance costs On financial liabilities measured at amortised cost Interest on borrowings 2,421.17 4,331.48 4,246.59 Interest on before texpenses 1,004.48 1,424.72 1,093.88 Other interest expenses - 229.88 - - Interest on corporate loans - 229.88 - - Interest on lease liabilities 167.40 247.09 - - Interest on lease liabilities 167.40 247.09 - - Interest on taxes - - - - 1.23 - Others 13.65 17.48 153.99 -		212.04		
Reimbursement of common expenses 79.19 - - - - - - - - - - - - - - - - 19.61 - - - - - 19.61 - - - - 19.61 - - - 19.61 - - - 19.61 - - - 19.61 - - 19.61 - - - 19.61 - - - 19.61 - - 19.61 - - - 19.61 -			-	-
Net gain on ineffective portion of hedges 19.61			-	-
Mote - 32 For the year ended 31 March 2021 For the year ended 31 March 2020 So The year ended 31 March 2019	Gain on modification/derecognition of financial assets (leases)	109.33	-	-
For the year ended 31 March 2021 For the year ended 31 March 2020 For the year ended 31 March 2019	Net gain on ineffective portion of hedges			
Note - 32 Finance costs On financial liabilities measured at amortised cost Just 2421.17 4,331.48 4,246.59 Interest on borrowings 2,421.17 4,331.48 4,246.59 Interest on debt securities 1,004.48 1,424.72 1,093.88 Other interest expenses - 229.88 - - Interest on corporate loans - 229.88 - - Interest on securitisation transactions - 229.88 - - Interest on lease liabilities -		476.87		19.61
Finance costs On financial liabilities measured at amortised cost Interest on borrowings 2,421.17 4,331.48 4,246.59 Interest on debt securities 1,004.48 1,424.72 1,093.88 Other interest expenses - 229.88 - - Interest on corporate loans - 229.88 - - Interest on securitisation transactions 752.39 1,145.15 99.09 - Interest on lease liabilities 167.40 247.90 - - Interest on taxes - - 1.23 - Others 13.65 17.48 153.99		•	•	•
Finance costs On financial liabilities measured at amortised cost Interest on borrowings 2,421.17 4,331.48 4,246.59 Interest on debt securities 1,004.48 1,424.72 1,093.88 Other interest expenses - 229.88 - - Interest on corporate loans - 229.88 - - Interest on securitisation transactions 752.39 1,145.15 99.09 - Interest on lease liabilities 167.40 247.90 - - Interest on taxes - - 1.23 - Others 13.65 17.48 153.99	Note - 32			
Interest on borrowings 2,421.17 4,331.48 4,246.59 Interest on debt securities 1,004.48 1,424.72 1,093.88 Other interest expenses - - 229.88 - - Interest on corporate loans 752.39 1,145.15 99.09 - Interest on lease liabilities 167.40 247.90 - - Interest on taxes - - 1.23 - Others 13.65 17.48 153.99				
Interest on debt securities 1,004.48 1,424.72 1,093.88 Other interest expenses 229.88 - - Interest on corporate loans - 229.88 - - Interest on securitisation transactions 752.39 1,145.15 99.09 - Interest on lease liabilities 167.40 247.90 - - Interest on taxes - - 1.23 - Others 13.65 17.48 153.99				
Other interest expenses - Interest on corporate loans - 229.88 - - Interest on securitisation transactions 752.39 1,145.15 99.09 - Interest on lease liabilities 167.40 247.90 - - Interest on taxes - - 1.23 - Others 13.65 17.48 153.99				
- Interest on corporate loans - 229.88 - - Interest on securitisation transactions 752.39 1,145.15 99.09 - Interest on lease liabilities 167.40 247.90 - - Interest on taxes - - 1.23 - Others 13.65 17.48 153.99		1,004.40	1,424./2	1,073.00
- Interest on lease liabilities 167.40 247.90 - - Interest on taxes - - 1.23 - Others 13.65 17.48 153.99	- Interest on corporate loans			-
- Interest on taxes - - 1.23 - Others 13.65 17.48 153.99				99.09
- Others13.6517.48153.99				- 1 23
$\frac{4,359.09}{7,396.61} = \frac{5,594.78}{100}$		13.65	17.48	153.99
		4,359.09	7,396.61	5,594.78

Note -33			
Impairment on financial assets	(1=2 1=)		
Impairment allowance on loans	(451.45)	4,350.41	1,030.13
Loans written off	1,841.54 (28.01)	3,620.54 191.57	-
Impairment allowance on interest spread on assigned assets Impairment allowance on security receipts	177.26	191.57	
impairment anowance on security receipts	1,539.34	8,162.52	1,030.13
Note - 34			
Employee benefits expense	2.002.00	2 000 07	1 000 15
Salaries and wages Contribution to provident fund and other funds (refer note no. 39)	3,062.06 70.16	3,898.06 53.73	1,898.15 28.25
Share based payments to employees	(104.15)	150.41	345.37
Staff welfare expenses	6.77	76.25	27.49
	3,034.84	4,178.45	2,299.26
Note - 35			
Depreciation and amortisation	150.00	120 F/	(0.17
Depreciation on property, plant and equipment Amortisation on intangible assets	159.09 106.38	128.56 246.98	60.17 128.91
Depreciation on right-of-use assets	305.25	404.66	120.91
Depreciation on figure of documents	570.72	780.20	189.08
Note - 36			
Other expenses Repair and maintenance	9.34	17.54	13.98
Insurance	2.14	0.86	13.96
Communication costs	65.07	184.16	148.38
Printing and stationery	7.54	24.59	16.34
Lease rent	45.93	29.61	279.86
Professional charges	503.44	2,449.36	1,150.25
Auditors' remuneration - audit fees (refer note below)	4.36	3.82	6.99
Rates and taxes	8.59	28.48	6.63
Electricity expenses	22.89 368.10	41.36 495.99	22.81 91.55
Business promotion Office maintenance	90.33	127.63	88.44
Travelling expenses	135.00	125.49	42.42
Software expenses	156.99	173.85	116.56
Corporate social responsibility expenses [#]	66.23	62.66	27.25
Loss(gain) on modification/derecognition of financial assets	-	(0.63)	-
Bank charges	267.46	242.21	36.32
Web hosting charges	5.53 63.59	4.51	3.71
Loss on sale of property, plant and equipment Miscellaneous expenses	0.17	1.86	1.50
Miscentificate expenses	1,822.69	4,013.35	2,052.99
	For the year ended	For the year ended	For the year ended
	31 March 2021	31 March 2020	31 March 2019
Note - 36 (continued) Payment to statutory auditors: (including goods and services tax)			
As auditor			
- audit and limited review	3.82	3.82	6.80
- for certification	<u>0.55</u> 4.36	3.82	6.80
- in connection with issue of securities*	3.27	3.54	-
- for reimbursement of expenses	0.16	-	0.19
*recognised as transaction cost			
#Corporate social responsibility expenses The Company spent ₹ 66.23 Millions (31 March 2020 ₹ 62.66 Millions, 31 March 2019 Rs. responsibility (CSR) activities as follows:	27.25 Millions), towa	ards corporate social	
(a) Amount spent on Construction/acquisition of any asset On purpose other than above*	66.23	- 62.66	- 27.25
	00.23	02.00	21,23
(b) Amount unpaid			
Total	66.23	62.66	27.25
*Contribution towards donation/corpus fund paid to Indiabulls Foundation			

Financial Anna And Sakwice Edivited Edivited (Formerly known as Indiabulls Consumer Finance Limited)

ANNEXURE V - Summary of significant accounting policies and other explanatory information to Reformatted Standalone Financial Information (All amounts are in Indian Rupees in millions unless stated otherwise)

Tax expense			
Current tax	416.02	118.63	1,553.00
Deferred tax credit	(573.05)	(165.07)	(220.98)
Income tax expense reported in the statement of profit and loss	(157.03)	(46.44)	1,332.02
The major components of tax expense and its reconciliation to expected tax expense based on the 2020: 25.17%, 31 March 2019: Rs. 29.12%) and the reported tax expense in statement of profit and	1.1	to the Company is 25.	17% (31 March
Accounting profit/(loss) before tax expense	(698.00)	496.10	5,333.96
Income tax rate	25.17%	25.17%	29.12%
Expected tax expense	(175.67)	124.86	1,553.25
Tax effect of adjustment to reconcile expected income tax expense to reported income tax expe	ense		
Tax impact of expenses which will never be allowed	81.72	39.04	35.75
Tax impact of expenses which will be allowed	-	(170.97)	-
Tax impact on items exempt under income tax	(3.33)	(110.33)	(146.56)
Income chargeable under capital gain (difference of tax rates)	(79.33)	29.61	(145.99)
Impact of change in tax rate		47.15	41.00

Change in tax rate
The decerease of the Indian corporate tax rate from 30% to 22% is effective from 1 April 2019 (the taxation laws (Amendment) Oridinance 2019 No. 15 of 2019 dated 22 September 2019). As a result, the relevant deferred tax balances have been remeasured.

19.58

(157.03)

(5.80)

(46.44)

(5.42)

1,332.02

Others

Tax expense

Note - 37

Note - 38 Earnings per equity share

Profit/(loss) available for equity shareholders	(540.97)	542.54	4,001.94
Nominal value of equity share (₹)	10.00	10.00	10.00
Weighted-average number of equity shares for basic earnings per share	6,11,88,000	6,11,88,000	5,03,46,686
Effect of dilution:			-
Preference shares	-	-	55,00,000
Weighted-average number of equity shares used to compute diluted earnings per share	6,11,88,000	6,11,88,000	5,58,46,686
Basic earnings per share (₹)	(8.84)	8.87	79.49
Diluted earnings per share (₹)	(8.84)	8.87	71.66

(Formerly known as Indiabulls Consumer Finance Limited)
ANNEXURE V - Summary of significant accounting policies and other explanatory information to Reformatted Standalone Financial Information (All amounts are in Indian Rupees in millions unless stated otherwise)

Employee benefits

The Company has adopted Indian Accounting Standard (Ind AS) - 19 on Employee Benefit as under :

Defined contribution plans

The Company pays fixed contribution to provident fund at predetermined rates to a registered provident fund administered by the Government of India, which invests the funds in permitted securities. Both the Company and employees make predetermined contributions to the Provident Fund. The contributions are normally based on a certain proportion of the employee's salary. Amount of ₹ 70.16 Millions (31 March 2020 ₹ 53.73 Millions, 31 March 2019 Rs. 28.25 Millions) pertaining to employers' contribution to provident and other fund is recognised as an expense and included in "Employee benefits expense".

Defined benefit plans

Gratuity

The Company has a defined benefit unfunded gratuity plan. Every employee is entitled to gratuity as per the provisions of the Payment of Gratuity Act, 1972. The liability of Gratuity is recognised on the basis of actuarial valuation.

Risks associated with plan provisions

Salary increases	Actual salary increases will increase the Plan's liability. Increase in salary increase rate assumption in future valuations will also increase the
Salary increases	liability.
Investment risk	If Plan is funded then assets liabilities mismatch & actual investment return on assets lower than the discount rate assumed at the last valuation
investment risk	date can impact the liability.
Discount rate	Reduction in discount rate in subsequent valuations can increase the plan's liability.
Mortality & disability	Actual deaths & disability cases proving lower or higher than assumed in the valuation can impact the liabilities.
Withdrawals	Actual withdrawals proving higher or lower than assumed withdrawals and change of withdrawal rates at subsequent valuations can impact
Williawais	Plan's liability.

Amount recognised in the balance sheet is as under:

Particulars	As at	As at	As at
	31 March 2021	31 March 2020	31 March 2019
Present value of obligation	142.05	154.67	77.69
Fair value of plan assets	-	-	
Net obligation recognised in balance sheet as provision	142.05	154.67	77.69

Amount recognised in the statement of profit and loss is as under:

Particulars	For the year ended 31 March 2021	For the year ended 31 March 2020	For the year ended 31 March 2019
Current service cost	51.08	59.55	22.74
Past service cost including curtailment gains/losses	-	-	-
Interest cost on defined benefit obligation	9.55	7.49	1.99
Interest income on plan assets	-	-	-
Net impact on profit (before tax)	60.63	67.04	24.73

(iii) Amount recognised in the other comprehensive income:

Particulars	For the year ended	For the year ended	For the year ended
	31 March 2021	31 March 2020	31 March 2019
Actuarial (gain)/loss recognised during the year	(55.95)	8.58	4.46

(iv) Movement in the present value of defined benefit obligation recognised in the balance sheet is as under:

Particulars	For the year ended 31 March 2021	For the year ended 31 March 2020	For the year ended 31 March 2019
Present value of defined benefit obligation as at the beginning of year	154.67	77.69	15.89
Acquisition adjustment	(5.05)	7.10	32.72
Current service cost	51.08	59.54	22.74
Interest cost	9.55	7.49	1.99
Past service cost including curtailment gains/losses	-	-	-
Benefits paid	(12.25)	(5.73)	(0.11)
Actuarial loss/(gain) on obligation			-
Actuarial loss on arising from change in demographic assumption	-	0.01	-
Actuarial loss on arising from change in financial assumption	0.08	18.08	3.80
Actuarial (gain)/loss on arising from experience adjustment	(56.03)	(9.51)	0.66
Present value of defined benefit obligation as at the end of the year	142.05	154.67	77.69
Expected contribution for the next Annual reporting period	98.56	95.87	76.98

(Formerly known as Indiabulls Consumer Finance Limited)

ANNEXURE V - Summary of significant accounting policies and other explanatory information to Reformatted Standalone Financial Information (All amounts are in Indian Rupees in millions unless stated otherwise)

Actuarial assumptions

Particulars	For the year ended 31 March 2021	For the year ended 31 March 2020	For the year ended 31 March 2019
Discounting rate	6.79%	6.80%	7.65%
Future salary increase rate	5.00%	5.00%	5.00%
Retirement age (years)	60.00	60.00	60.00
Withdrawal rate	100% of IALM (2012-14)		
Ages	Withdrawal Rate		
Up to 30 years	3.00%	3.00%	3.00%
From 31 to 44 years	2.00%	2.00%	2.00%
Above 44 years	1.00%	1.00%	1.00%
Weighted average duration	22.21	21.97	22.39

(vi) Sensitivity analysis for gratuity liability

Particulars	For the year ended 31 March 2021	For the year ended 31 March 2020	For the year ended 31 March 2019
Impact of the change in discount rate			
Present value of obligation at the end of the year	142.05	154.67	77.69
- Impact due to increase of 0.50 %	(11.20)	(12.21)	(5.92)
- Impact due to decrease of 0.50 %	12.50	13.62	6.57
Impact of the change in salary increase			-
Present value of obligation at the end of the year	142.05	154.67	77.69
- Impact due to increase of 0.50 %	12.67	13.80	6.71
- Impact due to decrease of 0.50 %	(11.43)	(12.47)	(6.09)

Sensitivities due to mortality and withdrawals are not material and hence impact of change due to these is not calculated.

Sensitivities as to rate of increase of pensions in payment, rate of increase of pensions before retirement and life expectancy are not applicable.

(vii)	Maturity profile of defined benefit obligation	As at 31 March 2021	As at 31 March 2020	As at 31 March 2019
	0 to 1 year	1.63	2.13	1.47
	1 to 2 year	1.25	1.38	0.87
	2 to 3 year	1.87	1.78	0.85
	3 to 4 year	2.81	2.54	0.90
	4 to 5 year	4.56	2.94	1.04
	5 to 6 year	3.17	4.24	1.44
	6 year onwards	126.77	139.66	71.12

Other long-term employee benefit plans

The Company provides for compensated absences to its employees. The employees can carry-forward a portion of the unutilised accrued compensated absences and utilise it in future service periods or receive cash compensation on termination of employment. Since the compensated absences do not fall due wholly within twelve months after the end of the period in which the employees render the related service and are also not expected to be utilized wholly within twelve months after the end of such period, the benefit is classified as a long-term employee benefit. The Company records an obligation for such compensated absences in the period in which the employee renders the services that increase this entitlement. The scheme is unfunded and liability for the same is recognised on the basis of actuarial valuation. A provision ₹ (15.75) Millions (31 March 2020: ₹ 59.27 Millions, Rs. 15.72 Millions) for the year have been made on the basis of actuarial valuation at the year end and debited to the Statement of Profit and

(Formerly known as Indiabulls Consumer Finance Limited)

ANNEXURE V - Summary of significant accounting policies and other explanatory information to Reformatted Standalone Financial Information

(All amounts are in Indian Rupees in millions unless stated otherwise)

Note - 40

Leases

The Company has leases for office buildings. With the exception of short-term leases and leases of low-value underlying assets, each lease is reflected on the balance sheet as a right-of-use asset and a lease liability. Variable lease payments which do not depend on an index or a rate are excluded from the initial measurement of the lease liability and right of use assets. The Company classifies its right-of-use assets in a consistent manner to its property, plant and equipment.

Each lease generally imposes a restriction that, unless there is a contractual right for the Company to sublease the asset to another party, the right-of-use asset can only be

Each lease generally imposes a restriction that, unless there is a contractual right for the Company to sublease the asset to another party, the right-of-use asset can only be used by the Company. Some leases contain an option to extend the lease for a further term. The Company is prohibited from selling or pledging the underlying leased assets as security. For leases over office buildings and other premises the Company must keep those properties in a good state of repair and return the properties in their original condition at the end of the lease. Further, the Company is required to pay maintenance fees in accordance with the lease contracts.

A Lease payments not included in measurement of lease liability

The expense relating to payments not included in the measurement of the lease liability is as follows:

Particulars	For the year ended 31 March 2021	For the year ended 31 March 2020
Short-term leases	45.93	3.77
Leases of low value assets	-	
Variable lease payments	-	-

- B Total cash outflow for leases (excluding short term lease) for the year ended 31 March 2021 was ₹ 363.57 Millions (31 March 2020: ₹ 490.97 Millions).
- C The Company has total commitment for short-term leases of ₹ Nil as at 31 March 2021 (31 March 2020: ₹ Nil)

D Maturity of lease liabilities

The lease liabilities are secured by the related underlying assets. Future minimum lease payments were as follows:

31 March 2021	Minimum lease payment due								
	Within 1 year	1 - 2 Years	2 - 3 Years	3 - 4 Years	4 - 5 Years	More than 5 years	Total		
Lease Payment	309.39	290.17	265.67	264.19	278.01	436.20	1,843.63		
Interest Expense	131.42	111.54	94.51	75.99	54.22	36.96	504.64		
Net Present Value	177.97	178.63	171.16	188.20	223.79	399.24	1,338.99		

*During the year, some lease contracts were terminated/executed as a result of which the maturity amount has changed as compared to the previous financial year

31 March 2020	Minimum lease payment due						
	Within 1 year	1 - 2 Years	2 - 3 Years	3 - 4 Years	4 - 5 Years	More than 5 years	Total
Lease Payment	526.86	537.66	468.32	410.11	389.21	929.96	3,262.11
Interest Expense	229.14	195.70	159.70	130.81	100.78	111.65	927.78
Net Present Value	297.72	341.96	308.62	279.30	288.43	818.30	2,334.33

- E Variable lease payments are expensed in the period they are incurred. Expected future cash outflow as at 31 March 2021 is of Rs. Nil (31 March 2020: ₹ Nil).
- F The table below describe the nature of the company's lease activities by type of right-of -use asset recognised on balance sheet:

Right of use assets	Number of leases	Range of remaining term	Average remaining lease term	Number of leases with extension option	Number of leases with purchase option	Number of leases with termination option
As at 31 March 2021 Office Building	136	6 Months to 105 Months	48 Months	-	-	136

Right of use assets	Number of leases	Range of remaining term	Average remaining lease term	Number of leases with extension option	Number of leases with purchase option	Number of leases with termination option
As at 31 March 2020 Office Building	225	9.17 Month to 105.53 Month	82.93 Month	•	-	225

- The total future cash outflows as at 31 March 2021 for leases that had not yet commenced is of ₹ 9.56 Millions (31 March 2020: ₹ 54.36 Millions).
- H Following are the changes in the carrying value of right of use assets for the year ended:

Particulars	For the year ended 31 March 2021	For the year ended 31 March 2020	For the year ended 31 March 2019
Opening Balance	2,209.50	-	-
Reclassified on account of adoption of Ind AS 116	-	2,210.32	-
Additions	850.58	513.89	-
Deletion	1,540.14	110.05	-
Depreciation*	305.25	404.66	-
Closing Balance	1,214.69	2,209.50	-

^{*}The aggregate depreciation expense on ROU assets is included under depreciation and amortization expense in the statement of Profit and Loss.

The following is the movement in lease liabilities during the year ended:

Particulars	For the year ended 31 March 2021	For the year ended 31 March 2020	For the year ended 31 March 2019
Opening Balance	2,334.33	-	-
Adjustment on account of Ind AS 116	-	2,188.83	-
Additions	850.31	499.26	-
Finance cost accrued during the period	167.40	247.90	-
Deletion	1,649.48	110.69	-
Payment of lease liabilities	363.57	490.97	-
Closing Balance	1,338.99	2,334.33	-

(Formerly known as Indiabulls Consumer Finance Limited)

ANNEXURE V - Summary of significant accounting policies and other explanatory information to Reformatted Standalone Financial Information

(All amounts are in Indian Rupees in millions unless stated otherwise)

Impact on transition

- Effective 1 April 2019, the Company has adopted Ind AS 116 "Leases" and applied modified retrospective approach to all lease contracts existing as at 1 April 2019. On transition, the adoption of new standard resulted in recognition of lease liability of $\stackrel{?}{\stackrel{\checkmark}}$ 2,188.83 million and corresponding right of use asset of $\stackrel{?}{\stackrel{\checkmark}}$ 2,210.32 million.
- ² For contracts in place as at 1 April 2019, Company Group has elected to apply the definition of a lease from Ind AS 17 and has not applied Ind AS 116 to arrangements that were previously not identified as lease under Ind AS 17.
- 3 The Company has elected not to include initial direct costs in the measurement of the right-of-use asset for operating leases in existence at the date of initial application of Ind AS 116, being 1 April 2019.
- Instead of performing an impairment review on the right-of-use assets at the date of initial application, the Company has relied on its historic assessment as to whether leases were onerous immediately before the date of initial application of Ind AS 116.
- On transition, for leases previously accounted for as operating leases with a remaining lease term of less than 12 months and for leases of low-value assets the Group has applied the optional overaging to a country of the continuous and the optional overaging to a country of the continuous and the continuous and the continuous account of the continuous and the continuous account of the continuous account applied the optional exemptions to not recognise right-of-use assets but to account for the lease expense on a straightline basis over the remaining lease term.
- For those leases previously classified as finance leases, the right-of-use asset and lease liability are measured at the date of initial application at the same amounts as under 6 Ind AS 17 immediately before the date of initial application.
- The following is a reconciliation of total operating lease commitments at 31 March 2019 (as disclosed in the financial statements for the year ended 31 March 2019) to the lease liabilities recognised at 1 April 2019:
- 8 The following is a reconciliation of total operating lease commitments at 31 March 2019 (as disclosed in the financial statements for the year ended 31 March 2019) to the lease liabilities recognised at 1 April 2019:

Particular	Amount
Total operating lease commitments disclosed as at 31 March 2019	3,181.91
Recognition exemptions:	
Leases of low value assets	-
Leases with remaining lease term of less than 12 months	-
Variable lease payments not recognised	-
Operating lease liabilities before discounting	3,181.91
Discounting impact (using incremental borrowing rate)	(993.08)
Operating lease liabilities	2,188.83
Finance lease obligations under Ind AS 17	-
Total lease liabilities recognised under Ind AS 116 at 1 April 2019	2,188.83

Following are the changes in the carrying value of right of use assets for the year ended 31 March 2020:

Particulars	Year ended
raticulais	31 March 2020
Balance as at 1 April 2019	-
Reclassified on account of adoption of Ind AS 116	2,210.32
Additions	513.89
Deletion	110.05
Depreciation*	404.66
Balance as at 31 March 2020	2,209.50

^{*}The aggregate depreciation expense on ROU assets is included under depreciation and amortization expense in the statement of Profit and Loss.

The following is the movement in lease liabilities during the year ended 31 March 2020:

Particulars	Year ended 31 March 2020
Balance at beginning	-
Adjustment on account of Ind AS 116	2,188.83
Additions	499.26
Finance cost accrued during the period	247.89
Deletion	110.68
Payment of lease liabilities	490.97
Balance as at end	2,334.33

Note - 41

Contingent liabilities and commitments

1. Contingent natinties			
Particulars	As at 31 March 2021	As at 31 March 2020	As at 31 March 2019
Claims against the Company not acknowledged as debt;* Income tax matter in dispute	9.50	9.59	-
Total	9.50	9.59	

^{*}In respect of disputes, the Company is hopeful of succeeding in appeals and does not expect any significant liabilities to materialise.

ii. Capital commitments

(to the extent not provided for)

Particulars	As at	As at	As at
	31 March 2021	31 March 2020	31 March 2019
Estimated amount of contracts remaining to be executed on capital account and not provided for (net of capital advance paid)	15.47	59.63	115.46

(Formerly known as Indiabulls Consumer Finance Limited)

ANNEXURE V - Summary of significant accounting policies and other explanatory information to Reformatted Standalone Financial Information (All amounts are in Indian Rupees in millions unless stated otherwise)

Note - 42 Financial instruments Financial assets and liabilities

The carrying amounts of financial instruments by category are as follows:

n c' 1	N	As at	As at	As at
Particulars	Note	31 March 2021	31 March 2020	31 March 2019
Financial assets measured at fair value				
Investments measured at fair value through profit or loss	Note - 7	13,781.11	5,846.84	5,504.59
Loans measured at	Note -7	13,761.11	3,040.04	3,304.39
Fair value through other comprehensive income	Note - 6	1,755.01	4,877.36	-
		, , , , , , , , , , , , , , , , , , ,	,	
Financial assets measured at amortised cost	N	0.0(1.40	10.770.70	0.207.05
Cash and cash equivalents	Note - 4	9,961.43	19,668.69	9,307.85
Other bank balances	Note - 5	2,428.59	3,379.85	1,453.88
Investments	Note - 7	999.98	5,000.01	261.75
Loans	Note - 6	35,456.72	36,918.09	1,05,081.33
Other financial assets	Note -8	837.32	5,219.99	478.94
Financial assets measured at cost				-
Investments*	Note - 7	9,312.95	8,552.30	-
Total		74,533.11	89,463.13	1,22,088.35
Financial liabilities measured at fair value				
Derivative financial instruments	Note - 14			20.94
Financial liabilities measured at amortised cost	Note - 14	- 1	-	20.94
	Note - 15	378.56	632.35	580.41
Trade payables				
Other payables	Note - 16	911.49	300.95	181.94
Debt securities (including interest accrued)	Note - 17	7,706.03	8,042.78	17,389.62
Borrowings (other than debt securities) [including interest accrued]	Note - 18	23,879.34	39,699.95	58,362.10
Lease liabilities	Note - 19	1,338.99	2,334.33	-
Other financial liabilities	Note - 20	3,239.16	1,369.82	4,002.16
Total		37,453.57	52,380.18	80,537.17

^{*} Investment in subsidiaries are measured at cost as per Ind AS 27, 'Separate financial statements'.

Fair values hierarchy

Financial assets and financial liabilities are measured at fair value in the financial statements and are grouped into three Levels of a fair value hierarchy. The three Levels are defined based on the observability of significant inputs to the measurement, as follows:

The categories used are as follows: Level 1: Quoted prices (unadjusted) for identical instruments in an active market; Level 2: Directly (i.e. as prices) or indirectly (i.e. derived from prices) observable market inputs, other than Level 1 inputs; and

Level 3: Inputs which are not based on observable market data (unobservable inputs).

B.1 a) Financial assets and liabilities measured at fair value - recurring fair value measurements

As at 31 March 2021	Level 1	Level 2	Level 3	Total
Financial assets				
Investments at fair value through profit and loss				
Mutual fund	13,748.28	-	-	13,748.28
Security receipt	-	32.83	-	32.83
Loans measured at fair value through other comprehensive income				
Loans	-	-	1,755.01	1,755.01

As at 31 March 2020	Level 1	Level 2	Level 3	Total
Financial assets				
Investments at fair value through profit and loss				
Debt securities	5,059.90	-	-	5,059.90
Mutual funds	786.95	-	-	786.95
Loans measured at fair value through other comprehensive income				
Loans	-	-	4,877.36	4,877.36

As at 31 March 2019	Level 1	Level 2	Level 3	Total
Financial assets				
Investments at fair value through profit and loss				
Debt securities	261.75	-	-	261.75
Mutual fund	5,504.59	-	-	5,504.59
Financial liabilities at fair value through profit and loss	-			-
Derivative liability	20.94	-	-	20.94

Valuation process and technique used to determine fair value

Specific valuation techniques used to value financial instruments include:
(a) the use of quoted market prices for quoted equity instruments and debt securities.

(b) the use of quoted market prices for derivative contracts at balance sheet date.
(c) the use of net asset value for certificate of deposits and mutual funds on the basis of the statement received from investee party.

b) Movement of loans measured using unobservable inputs (Level 3):

Particulars		As at	As at
raticulais	31 March 2021	31 March 2020	31 March 2019
Balance as at 1 April 2020	4,905.72	-	-
Addition during the year	4,415.08	56,968.61	-
Disposal during the year	(7,612.58)	(52,168.79)	-
Gain recognised in statement of profit and loss	70.20	105.90	-
Balance as at 31 March 2021*	1,778.42	4,905.72	-

*The above amounts are gross carrying amounts (refer note 6)

(All amounts are in Indian Rupees in millions unless stated otherwise)

c) Sensitivity disclosure for level 3 fair value measurements:

	Fair value as at			Impact of cha	nge in rates on total	comprehensive inco	me statement
Particulars	As at 31 March 2021	As at 31 March 2020	Sensitivity	As at 31 March 2021	As at 31 March 2021	As at 31 March 2020	As at 31 March 2020
				Favourable	Unfavourable	Favourable	Unfavourable
Loans	1,778.42	4,905.72	1%	15.11	(14.61)	40.48	(39.10)

B.2 Fair value of instruments measured at amortised cost

Fair value of instruments measured at amortised cost for which fair value is disclosed is as follows, these fair values are calculated using Level 3 inputs:

Particulars	As at 31 Mar	ch 2021	As at 31 Ma	arch 2020	As at 31 March 2019	
	Carrying value	Fair value	Carrying value	Fair value	Carrying value	Fair value
Financial assets						
Cash and cash equivalents	9,961.43	9,961.43	19,668.69	19,668.69	9,307.85	9,307.85
Other bank balances	2,428.59	2,428.59	3,379.85	3,379.85	1,453.88	1,453.88
Investments	999.98	999.98	5,000.01	5,000.01	-	-
Loans	37,211.73	39,986.63	36,918.09	36,923.95	1,05,081.33	1,07,689.18
Other financial assets	837.32	789.81	5,219.99	5,555.46	478.94	476.56
Total	51,439.05	54,166.44	70,186.63	70,527.96	1,16,322.00	1,18,927.47
Financial liabilities						
Trade payables	378.56	378.56	632.35	632.35	580.41	580.41
Other payables	911.49	911.49	300.95	300.95	181.94	181.94
Debt securities	7,706.03	8,014.12	8,042.78	8,545.48	17,389.62	17,389.62
Borrowings (other than debt securities)	23,879.34	23,920.36	39,699.95	39,712.14	58,362.10	58,477.34
Lease liabilities	1,338.99	1,336.40	2,334.33	2,407.23	-	-
Other financial liabilities	3,239.16	3,239.16	1,369.82	1,369.82	4,002.16	4,002.16
Total	37,453.57	37,800.09	52,380.18	52,967.97	80,516.23	80,631.47

The management assessed that fair values of cash and cash equivalents, other financial assets and other financial liabilities approximate their respective carrying amounts largely due to the short-term maturities of these instruments. The fair value of the financial assets and liabilities is included at the amount at which the instrument could be exchanged in a current transaction between willing parties, other than in a forced or liquidation sale. The following methods and assumptions were used to estimate the fair values:

Financial instruments measured at fair value and fair value of financial instruments carried at amortized cost

Туре	Valuation technique	Significant unobservable input	Inter-relationship between significant unobservable inputs and fair value and sensitivity
Financial assets and liabilities measured at amortized cost	Discounted cash flows: The valuation model considers the present value of expected receipt/payment discounted using appropriate discounting rates	Not applicable	Not applicable
Financial assets measured at FVTPL	NAV based method.	Not applicable	Not applicable
Financial assets measured at FVOCI	Discounted cash flows: The valuation model considers the present value of expected receipt/payment discounted using appropriate discounting rates	The discount rate is the average lending rate at which the loans are disbursed	There is an inverse correlation. Higher the discount rate i.e average lending rate for the disbursed loans, lower the fair value of the assets

Note - 43 Financial risk management

As a Non-Banking Financial Company (NBFC), the Company is exposed to various risks that are related to lending business and operating environment. The principal objective in Company 's risk management processes is to measure and monitor the various risks that Company is subject to and to follow policies and procedures to address such risks. Company 's risk management framework is driven by Board and its subcommittees including the Audit Committee, the Asset Liability Management Committee and the Risk Management Committee. Company gives due importance to prudent lending practices and have implemented suitable measures for risk mitigation, which include verification of credit history from credit information bureaus, personal verification of a customer's business and residence, technical and legal verifications, conservative loan to value, and required term cover for insurance. The major types of risk Company face in businesses are liquidity risk, credit risk and interest rate risk. This note explains the sources of risk which the entity is exposed to and how the entity manages the risk and the related impact in the financial

In order to avoid excessive concentration of risk, the Company's policies and procedures include specific guidelines to focus on maintaining a diversified portfolio. Identified concentrations of credit risks are controlled and managed accordingly.

Credit risk
Credit risk
Credit risk arises from the potential that an obligor is either unwilling to perform on an obligation or its ability to perform such obligation is impaired resulting in economic loss to the Company. The Company's exposure to credit risk is influenced mainly by cash and cash equivalents, bank balances other than cash and cash equivalents, loan assets and other financial assets. The Company continuously monitors defaults of customers and other counterparties and incorporates this information

Credit risk management

Based on business environment in which the Company operates, a default on a financial asset is considered when the counter party fails to make payments within the agreed time period as per contract. The Company assesses and manages credit risk based on internal credit rating system. Internal credit rating is performed for each class of financial instruments with different characteristics. The Company assigns the following credit ratings to each class of financial assets based on the assumptions, inputs and factors specific to the class of financial assets.

- Low credit risk
- (ii) Moderate credit risk
- (iii) High credit risk

(Formerly known as Indiabulls Consumer Finance Limited)

ANNEXURE V - Summary of significant accounting policies and other explanatory information to Reformatted Standalone Financial Information

(All amounts are in Indian Rupees in millions unless stated otherwise)

The Company provides for expected credit loss based on the following:

Nature	Assets covered	Basis of expected credit loss			
Low credit risk	Cash and cash equivalents, other bank balance, loans, Investment in CCD &	12 month avnocted gradit loss			
Low Credit risk	Mutual fund, security deposits and other financial assets	12 month expected credit ioss			
Moderate credit risk	Loans	Life time expected credit loss			
High credit risk	Loans and Investment in security receipt	Life time expected credit loss or fully provided for			

Financial assets that expose the entity to credit risk*

Particulars	As at 31 March 2021	As at 31 March 2020	As at 31 March 2019
(i) Low credit risk Cash and cash equivalents	9.961.43	19,668.69	9,307.85
Other bank balances	2,428.59	3,379.85	1,453.88
Loans Investments	29,554.16 14,748.26	43,962.83 10,846.85	1,04,754.92
Other financial assets	837.32	5,219.99	478.94
(ii) Moderate credit risk Loans	7,779.47	2,220.15	733.85
(iii) High credit risk Investment	32.83	-	-
Other financial assets Loans	163.56 4,270.14	191.57 909.49	- 841.29

^{*} These represent gross carrying values of financial assets, without netting off impairment loss allowance.

Cash and cash equivalents and bank deposits
Credit risk related to cash and cash equivalents and bank deposits is managed by only placing highly rated deposits in banks and financial institutions across the country.

Other financial assets measured at amortized cost

Other financial assets measured at amortized cost includes loans to employees, security deposits, interest spread on assigned assets and other recoverable. Credit risk related to these other financial assets is managed by monitoring the recoverability of such amounts continuously.

Loans
The Company closety monitors the credit-wortniness of the porrower's through internal systems and project appraisal process (wherever applicable) to assess the credit risk and define credit limits of borrower, thereby, limiting the credit risk to pre-calculated amounts. These processes include a detailed appraisal methodology, identification of risks and suitable structuring and credit risk mitigation measures. The Company assesses increase in credit risk on an ongoing basis for the amounts loan assets that become past due and default is considered to have been occurred when amounts receivable become one year past due. The major guidelines for selection of the client includes:

- The client's income and indebtedness levels
- The client must possess the required Know Your Customer (KYC) documents
- · Client must agree to follow the rules and regulations of the Company
- · Credit bureau check In order to deal with the problem of over extension of credit and indebtedness of the client, the Company undertakes credit bureau checks for every client. The credit bureau check helps the Company in identifying clients with poor repayment histories and multiple loans.

Category*	Inputs	Assumptions
Corporate borrowers	12 Supplemental external information that could affect the	1. Recoverability assumptions for stage 3 loan assets and related assessment with
Retail borrowers	borrowers behaviour 3. Discount rate is based on internal rate of return on the	value of collateral 2. Management judgement is applied to determine the economic scenarios and the application of probability weights

^{*} The Company has used forward looking information in form of GDP growth rate and unemployment rate specific to the sector.

Assets are written off when there is no reasonable expectation of recovery. The Company continues to engage with parties whose balances are written off and attempts to enforce repayment, Recoveries made are recognised in statement of profit and loss.

Expected credit losses for financial assets other than loans

As at 31 March 2021	Estimated gross carrying amount at default	Expected credit losses	Carrying amount net of impairment provision
Cash and cash equivalents	9,961.43	-	9,961.43
Other bank balances	2,428.59	-	2,428.59
Investments	24,271.31	177.27	24,094.04
Other financial assets	1,000.88	163.56	837.32

As at 31 March 2020	Estimated gross carrying amount at default	Expected credit losses	Carrying amount net of impairment provision
Cash and cash equivalents	19,668.69	-	19,668.69
Other bank balances	3,379.85	-	3,379.85
Investments	19,399.15	-	19,399.15
Other financial assets	5,411.56	191.57	5,219.99

As at 31 March 2019	Estimated gross carrying amount at default	Expected credit losses	Carrying amount net of impairment provision
Cash and cash equivalents	9,307.85	-	9,307.85
Bank balances other than cash and cash equivalents	1,453.88	-	1,453.88
Other financial assets	478.94	-	478.94

(Formerly known as Indiabulls Consumer Finance Limited)

ANNEXURE V - Summary of significant accounting policies and other explanatory information to Reformatted Standalone Financial Information

(All amounts are in Indian Rupees in millions unless stated otherwise)

Expected credit loss for loans

Definition of default:

The Company considers default in all cases when the borrower becomes 90 days past due on its contractual payments. The Expected Credit Loss (ECL) is measured at 12-month ECL for Stage 1 loan assets and at lifetime ECL for Stage 2 and Stage 3 loan assets. ECL is the product of the probability of default, exposure at default and loss given default.

Changes in the gross carrying amount in relation to loans from beginning to end of reporting period:

Particulars	Stage 1	Stage 2	Stage 3
Gross carrying amount as at 01 April 2018	40,029.72	124.76	20.80
Assets originated	98,456.21	-	-
Net transfer between stages and de-recognition	(1,859.24)	888.34	970.90
Assets derecognised (excluding write off)	(31,871.77)	(279.25)	(150.40)
Gross carrying amount as at 31 March 2019	1,04,754.92	733.85	841.30
Assets originated	1,17,088.70	-	-
Net transfer between stages and de-recognition	(1,77,880.79)	21,467.62	11,874.16
Assets derecognised (excluding write off)	-	-	(3,620.54)
Gross carrying amount as at 31 March 2020	43,962.83	22,201.47	9,094.92
Assets originated	44,515.78	-	-
Net transfer between stages and de-recognition	(58,924.45)	(14,422.00)	(2,983.24)
Assets derecognised (excluding write off)	-		(1,841.54)
Gross carrying amount as at 31 March 2021	29,554.16	7,779.47	4,270.14

Reconciliation of loss allowance provision from beginning to end of reporting period:

Reconciliation of loss allowance	Stage 1	Stage 2	Stage 3
Loss allowance on 1 April 2018	120.92	12.53	16.71
Increase of provision due to assets originated and purchased during the year	413.52	-	-
Net transfer between stages and written back	(813.38)	218.71	594.68
Loss allowance written-off	719.72	(1.43)	(33.23)
Loss allowance as on 31 March 2019	440.77	229.81	578.15
Increase of provision due to assets originated and purchased during the year	4,369.92	-	-
Net transfer between stages and written back	(711.58)	404.58	(2,641.41)
Loss allowance written-off	-	-	2,626.77
Write - offs	- 1	-	-
Loss allowance as at 31 March 2020	4,099.11	634.39	563.52
Increase of provision due to assets originated during the year	244.34	-	-
Net transfer between stages and written back	(4,131.44)	234.33	4,240.95
Loss allowance written-off	- 1	-	(1,493.16)
Write - offs	-	1	
Loss allowance as at 31 March 2021	212.01	868.72	3,311.31

Concentration of loans

Prudent risk management involves the minimisation of concentration risk by diversifying the loan portfolio. Setting up exposure limit for particular industry, sector,

geographical area, product, etc. is essential to reduce the concentration of the loan portfolio.

Particulars	As at	As at	As at
	31 March 2021	31 March 2020	31 March 2019
Corporate borrowers	11,731.12	6,959.11	32,438.28
Retail borrowers	29,872.65	40,133.35	73,891.78
Total	41,603.77	47,092.46	1,06,330.06

Loans secured against collateral

Company's secured portfolio has security base as follows:

	Value of loans			
Particulars	As at 31 March 2021	As at 31 March 2020	As at 31 March 2019	
Secured by tangible assets	7,195.83	11.816.21	49,430.67	
Secured by other assets	- 7,155.65	116.19	177.67	

Wherever required, the Company holds other types of collateral and credit enhancements, such as cross-collateralisation on other assets of the borrower, pledge of securities, guarantees of promoters/proprietors, hypothecation of receivables via escrow account, hypothecation of receivables in other bank accounts, etc.

The Company does not physically possesses properties or other assets in its normal course of business but makes efforts toward recovery of outstanding amounts on

delinquent loans. Once contractual loan repayments are more than 90 days past due, possession of property may be initiated. Possessed property is disposed of in the manner prescribed under the regulatory guidance to recover outstanding debt.

B) Liquidity risk

Liquidity risk is the risk that the Company will encounter difficulty in meeting the obligations associated with its financial liabilities that are settled by delivering cash or another financial asset. The Company's approach to managing liquidity is to ensure as far as possible, that it will have sufficient liquidity to meet its liabilities when they

The Company maintains flexibility in funding by maintaining availability under committed credit lines. Management monitors the Company's (through Asset Liability Management Committee) liquidity positions (also comprising the undrawn borrowing facilities), matching of the financial assets and financial liabilities position and cash and cash equivalents on the basis of expected cash flows. The Company also takes into account liquidity of the market in which the entity operates.

Financing arrangements

The Company had access to the following funding facilities:

As at 31 March 2021	Total facility	Undrawn
- Expiring within one year	2,500.00	2,450.00
Total	2,500.00	2,450.00
	·	
As at 31 March 2020	Total facility	Undrawn
- Expiring within one year	650.00	399.23
Total	650.00	399.23
As at 31 March 2019	Total facility	Undrawn
- Expiring within one year	2,085.90	612.93
Total	2,085.90	612.93

(ii) Maturities of financial assets and liabilities
The tables below analyse the Company financial assets and liabilities into relevant maturity groupings based on their contractual maturities.

The amounts disclosed in the table are the contractual undiscounted cash flows:

As at 31 March 2021	Less than 1 year	1-3 years	More than 3 years	Total
Financial assets				
Cash and cash equivalents	9,961.43	-	-	9,961.43
Other bank balances	2,428.59	-	-	2,428.59
Loans	16,083.21	22,657.39	23,133.50	61,874.10
Investments	14,781.09	-	9,312.95	24,094.04
Other financial assets	892.29	238.16	71.14	1,201.59
Total undiscounted financial assets	44,146.61	22,895.55	32,517.59	99,559.75
Financial liabilities				
Debt Securities	4,671.42	3,380.57	562.07	8,614.06
Borrowings (other than debt securities)	14,200.89	11,324.58	905.57	26,431.04
Trade payables	378.56	-	-	378.56
Other payable	911.49	-	-	911.49
Lease liabilities	309.39	555.84	978.40	1,843.63
Other financial liabilities	3,239.16	-	-	3,239.16
Total undiscounted financial liabilities	23,710.91	15,260.99	2,446.04	41,417.94
Net financial assets/(liabilities)	20,435.70	7,634.56	30,071.55	58,141.81

The amounts disclosed in the table are the contractual undiscounted cash flows:

As at 31 March 2020	Less than 1 year	1-3 year	More than 3 years	Total
Financial assets				
Non-derivatives				
Cash and cash equivalents	19,668.69	-	-	19,668.69
Other bank balances	3,379.85	-	-	3,379.85
Loans	28,624.08	18,730.53	31,942.56	79,297.17
Investments	5,846.84	5,000.01	8,552.30	19,399.15
Other financial assets	4,900.09	926.80	145.51	5,972.40
Total undiscounted financial assets	62,419.55	24,657.34	40,640.37	1,27,717.26
Financial liabilities				
Non-derivatives				
Debt securities	1,552.66	6,502.06	1,739.77	9,794.49
Borrowings (other than debt securities)	21,181.12	21,953.94	1,825.91	44,960.97
Trade payables	632.35	-	-	632.35
Other payable	300.95	-	-	300.95
Lease liabilities	526.86	1,005.97	1,729.27	3,262.10
Other financial liabilities	1,369.82	-	-	1,369.82
Total undiscounted financial liabilities	25,563.76	29,461.97	5,294.95	60,320.68
Net financial assets/(liabilities)	36,855.79	(4,804.63)	35,345.42	67,396.58

As at 31 March 2019	Less than 1 year	1-3 years	More than 3 years	Total
Financial assets	•	•	•	
Non-derivatives	10.176.52	680.18		10.856.70
Cash and cash equivalent and other bank balances Loans	46,250.85	64,530.85	27.932.81	1,38,714.52
Investments	5,766.34	-	-	5,766.34
Other financial assets	225.15	206.45	181.31	612.92
Total undiscounted financial assets	62,418.87	65,417.48	28,114.12	1,55,950.47
Financial liabilities				
Non-derivatives				
Debt Securities	10,264.07	6,934.65	2,416.10	19,614.82
Borrowings other than debt securities	28,927.31	19,788.57	8,889.70	57,605.58
Trade payables	580.41	-	-	580.41
Other payable Other financial liabilities	181.94 6,200.67	1,901.12	6.89	181.94 8,108.68
Derivatives (net settled)	0,200.07	1,901.12	0.09	0,100.00
Index linked derivatives	20.94	-	-	20.94
Total undiscounted financial liabilities	46,175.35	28,624.34	11,312.69	86,112.38
Net undiscounted financial assets/(liabilities)	16,243.52	36,793.14	16,801.43	69,838.09

(Formerly known as Indiabulls Consumer Finance Limited)

ANNEXURE V - Summary of significant accounting policies and other explanatory information to Reformatted Standalone Financial Information

(All amounts are in Indian Rupees in millions unless stated otherwise)

Market risk

Market risk is the risk that the value of on and off-balance sheet positions of a financial institution will be adversely affected by movements in market rates or prices such as interest rates, foreign exchange rates, equity prices, credit spreads and/or commodity prices resulting in a loss to earnings and capital.

The Company's exposure to market risk is primarily on account of interest rate risk and price risk

Interest rate risk

Liabilities

The Company's policy is to minimise interest rate cash flow risk exposures on long-term financing. As at 31 March 2021, the Company is exposed to changes in market interest rates borrowings other than debt securities at variable interest rates.

Interest rate risk exposure

Below is the overall exposure of the Company to interest rate risk:

Particulars	As at	As at	As at
	31 March 2021	31 March 2020	31 March 2019
Fixed rate liabilities*			
Debt securities	7,619.39	7,967.72	17,348.62
Borrowings (other than debt securities)	9,875.17	16,596.59	14,701.07
Variable rate liabilities*			-
Borrowings (other than debt securities)	13,937.32	22,965.45	43,581.47
Total	31,431.88	47,529.76	75,631.16

^{*} Above borrowing amounts exclude accrued interest

Sensitivity

Below is the sensitivity of profit or loss in interest rates

Particulars	For the year ended 31 March 2021	For the year ended 31 March 2020	For the year ended 31 March 2019
Interest sensitivity*			
Interest rates – increase by 0.50%	69.69	114.83	(690.43)
Interest rates – decrease by 0.50%	(69.69)	(114.83)	(690.43)

^{*} Holding all other variables constant

Assets

The Company's term deposits and commercial paper/deposits are carried at amortised cost and are fixed rate deposits. They are therefore not subject to interest rate risk as defined in Ind AS 107, since neither the carrying amount nor the future cash flows will fluctuate because of a change in market interest rates.

Exposure
The Company's exposure price risk arises from investments held and classified in the balance sheet at fair value through profit or loss. To manage the price risk arising from investments, the Company diversifies its portfolio of assets.

The table below summarises the impact of increases/decreases of the index on the Company's profit for the period:

Impact on profit after tax

Particulars	For the year ended 31 March 2021	For the year ended 31 March 2020	For the year ended 31 March 2019
Mutual funds			
Net assets value – increase by 5%	687.41	39.35	275.23
Net assets value – decrease by 5%	(687.41)	(39.35)	(275.23)
Quoted debt securities			- 1
Market price – increase by 5%	-	253.00	13.09
Market price - decrease by 5%	_	(253.00)	(13.09)

Note -44

Capital management

- The Company's capital management objectives are
 to ensure the Company's ability to continue as a going concern
 to comply with externally imposed capital requirement and maintain strong credit ratings
- to provide an adequate return to shareholders

Management assesses the Company's capital requirements in order to maintain an efficient overall financing structure while avoiding excessive leverage. This takes into account the subordination levels of the Company's various classes of debt. The Company manages the capital structure and makes adjustments to it in the light of changes in economic conditions and the risk characteristics of the underlying assets. In order to maintain or adjust the capital structure, the Company may adjust the amount of dividends paid to shareholders, return capital to shareholders, issue new shares, or sell assets to reduce debt.

Particulars	As at 31 March 2021	As at 31 March 2020	As at 31 March 2019
Net debt*	21,623.94	28,074.04	66,443.85
Total equity	41,756.79	42,377.38	43,681.29
Net debt to equity ratio	0.52	0.66	1.52

^{*} Net debt includes debt securities + borrowings other than debt securities + interest accrued- cash & cash equivalents

Note - 45

Maturity analysis of assets and liabilities

The table below shows an analysis of assets and liabilities analysed according to when they are expected to be recovered or settled. Derivatives have been classified to mature and/or be repaid within 12 months, regardless of the actual contractual maturities.

Particulars	As	at	As at		As	at
1 atticulars	31 Mar	ch 2021	31 Marc	h 2020	31 Marc	h 2019
ASSETS	Within 12 months	After 12 months	Within 12 months	After 12 months	Within 12 months	After 12 months
Financial assets						
Cash and cash equivalents	9,961.43	-	19,668.69	-	9,307.85	
Other bank balances	2,428.59		3,379.85	-	832.64	621.24
Loans Investments	13,774.25 14,781.09	23,437.48 9,312.95	17,575.53 5,846.84	24,219.92 13,552.31	45,301.36 5,766.34	59,779.97
Other financial assets	594.73	242.59	4,392.38	827.61	196.11	282.83
Other intancial assets	41,540.09	32,993.02	50,863.29	38,599.84	61,404.30	60,684.04
Non-financial assets						
Current tax assets (net)	1,256,94	_	909.37	-	71.35	_
Deferred tax assets (net)		1,047.85	-	479.91	-	339.33
Investment accounted for using equity method	_	· -	_	-	_	357.04
Property, plant and equipment	_	601.29	_	630.84	_	309.33
Right-of-use assets	249.09	965.60	415.81	1,793.69	-	-
Intangible assets under development	-	38.05	-	54.26	-	24.61
Other intangible assets	-	446.55	-	487.96	-	518.49
Other non-financial assets	283.59	138.40	1,179.18	23.96	767.35	101.55
	1,789.62	3,237.74	2,504.36	3,470.62	838.70	1,650.35
TOTAL ASSETS	43,329.71	36,230.76	53,367.65	42,070.46	62,243.00	62,334.39
LIABILITIES AND EQUITY LIABILITIES Financial liabilities						
Derivative financial instruments Payables	-	-	-	-	20.94	-
Trade payables					-	-
(i) Total outstanding dues of micro enterprises and small				_		
enterprises	-	-	-	-	-	-
(ii) Total outstanding dues of creditors other than micro	378.56		632.35		580.41	
enterprises and small enterprises Other payables	3/8.36	-	632.33	-	- 500.41	-
(i) Total outstanding dues of micro enterprises and small						
enterprises (ii) Total outstanding dues of creditors other than micro	911.49	-	300.95	-	181.94	-
enterprises and small enterprises						-
Debt securities	4,292.44	3,413.59	825.06	7,217.72	6,748.00	10,600.62
Borrowings (other than debt securities)	14,973.23	8,906.11	17,980.40	21,719.55	27,764.25	30,518.29
Lease liabilities	177.97	1,161.02	297.73	2,036.60	-	-
Other financial liabilities	3,239.16	-	1,369.82	-	4,122.72	-
	23,972.85	13,480.72	21,406.31	30,973.87	39,418.26	41,118.91
Non-financial liabilities						
Provisions	3.55	210.89	4.50	239.64	2.34	104.41
Other non-financial liabilities	135.67	-	436.41		226.65	25.53
TOTAL LIABILITIES	139.22 24,112.07	210.89 13,691.61	440.91 21,847.22	239.64 31.213.51	228.99 39,647.25	129.94 41.248.85
-	21/112:07	10,001.01	22/02/122	01,210.01	33,027.20	11,213.00
Net equity	19,217.64	22,539.15	31,520.43	10,856.95	22,595.76	21,085.54

(Formerly known as Indiabulls Consumer Finance Limited)

ANNEXURE V - Summary of significant accounting policies and other explanatory information to Reformatted Standalone Financial Information (All amounts are in Indian Rupees in millions unless stated otherwise)

Note - 46

Operating segments General information

The Company operates in a single reportable segment i.e. financing and investing related activities, which has similar risks and returns for the purpose of Ind AS 108 "Operating segments", is considered to be the only reportable business segment. The Company derives its major revenues from financing activities and its customers are widespread. Further, The Company is operating in India which is considered as a single geographical segment.

Note - 47 Related party disclosure (a) Details of related parties:

Description of relationship Holding company Names of related parties Dhani Services Limited

Subsidiary companies
(including step-down subsidiaries)
Indiabulls Distribution Services Limited (from 26 March 2020)
Indiabulls Investment Advisors Limited (from 20 March 2020)
Indiabulls Investment Advisors Limited (from 20 March 2020)

Fellow subsidiary companies Indiabulls Distribution Services Limited (till 26 March 2020) Indiabulls Investment Advisors Limited (till 20 March 2020) Indiabulls ARC-XVII Trust

Dhani Healthcare Limited Dhani Stocks Limited

(b) Statement of transactions with related parties during the year:

	F	Iolding company	7	Subsidiaries/Fellow subsidiaries/ Step-down subsidiaries		Key management personnel			
Particulars	For the year ended 31 March 2021	For the year ended 31 March 2020	For the year ended 31 March 2019	For the year ended 31 March 2021	For the year ended 31 March 2020	For the year ended 31 March 2019	For the year ended 31 March 2021	For the year ended 31 March 2020	For the year ended 31 March 2019
Finance									
- Loans given									
(Maximum balance outstanding during the year): - Loans taken	-	6,050.00		550.00	7,100.00	3,000.00	-	-	-
(Maximum balance outstanding during the year):	-	7,002.00	9,892.00	-	-		-	-	-
Share capital			-						-
- Issue of equity shares	-	-	25,722.48	-	-		-	-	-
Investment/redemption			-						-
- Purchase of equity shares	-	55.00	-	-	-		-	-	-
- Investment in equity shares	-	-	-	-	8,000.01		-	-	-
- Redemption of compulsory convertible									
preference shares - Investment/ (redumption) in compulsorily	-	-	-	- (4.000.00)	-	2,750.00	-	-	-
convertible debentures	-	-	-	(4,000.03)	5,000.01	-	-	-	-
- Investment in security receipts	-	-	-	210.10	-		-	-	-
Assets			-						-
- Advances given		-	-		-			-	-
- Deposit for mark to margin account		-	4.26		-			-	-
Liabilities									-
- Employee benefits transfer received	-	4.39	1.38	-	5.27	20.60	-	-	-
- Employee benefits transfer paid Fixed deposits pledged	-	0.41	110.00	206.39	0.89		-	-	-
Income			110.00						· ·
- Interest income from loan	_	123.99	-	23.79	137.12	2.71	_	_]]
-Service fee		123.55		25.77	137.12	0.18	_	_	
- Interest income from Compulsorily Convertible	_	_	_	_	_	0.10			_
Debentures	_	_	_	399.18	252.06		_	_	_
- Foreclosure fees and other related income			_	1.02	202.00				_
- Fees received against customer acquisition	-	-	-	213.84	-		-	-	-
 Net gain on derecogntion of financial assets 	-	-	-	1,015.06	-		-	-	-
- Charge back for common expenses	-	-	-	79.19	-		-	-	-
Expenses			-						-
-Brokerage paid	-	1.44	2.56	-	-		-	-	-
-Interest expense -Professional charges	-	104.74	403.25	25.80	-		-	-	-
Dividend paid		1,728.56	-	23.60	_		-	_	-
Reimbursement of expenses paid/(received)	8.65	28.33	-	(66.28)	228.20	5.11	-	_	
Compensation to key management personnel	3.63	20.33	_	(00.20)	220.20	5.11		_	-
- Short term employee benefits	_	_	-	_	l .		13.68	26.71	30.40
- Sitting fees]			-	1 [1.85	1.20	2.18
- Post employee benefits- gratuity	_	_	_	-	-		0.02	0.20	1.32
- Other long-term benefits- compensated absences	_	_	_	-	-		(1.45)	0.80	1.28
- Share based payment expenses	-	-	-	-	-		(19.74)	49.34	84.43
Non convertible debentures issued	-	-	1	-	-		-	-	1.00

(c) Outstanding at year ended 31 March 2021:

	Holding company				Subsidiaries/Fellow subsidiaries			
Nature of transaction	As at	As at	As at 31 March	As at 31 March	As at	As at 31 March		
	31 March 2021	31 March 2020	2019	2021	31 March 2020	2019		
Investment in compulsorily convertible debentures	-	-		999.98	5,000.01	-		
Advance given	-	-	2,752.00	-	117.27	-		
Other payables	-	-	-	127.65	-	-		
Deposit for mark to market margin account	-	-	30.91	-	-	-		
Corporate guarantees taken	-	-	-	-	-	-		
Fixed deposits pledged (excluding interest accrued)			110.00	-	-	-		

(Formerly known as Indiabulls Consumer Finance Limited)

ANNEXURE V - Summary of significant accounting policies and other explanatory information to Reformatted Standalone Financial Information (All amounts are in Indian Rupees in millions unless stated otherwise)

During the year ended 31 March 2021, the Company has obtained borrowings from banks and financial institution, out of which ₹ 2,000.00 Millions (31 March 2020: ₹ 6,000.00 Millions, 31 March 2019: ₹ 14,390.00 Millions) is guaranteed by Dhani Services Limited (Holding Company) and guarantee released during the year amounts to ₹ 7,717.00 Millions (31 March 2020: ₹ 8,908.67 Millions, 31 March 2019: ₹ 22,500.00 Millions). The corporate guarantee outstanding as on 31 March 2021 is ₹ 13,056.00 Millions (31 March 2020: ₹ 18,773.00 Millions, 31 March 2019: ₹ 21,681.67 Millions).

Note - 48

Disclosures required under Section 22 of the Micro, Small and Medium Enterprises Development Act, 2006: Details of trade payable dues to micro and small enterprises as defined under the msmed act, 2006

	As at		As at	
Particulars	31 March	As at	31 March	
	2021	31 March 2020	2019	
(i) Principal amount remaining unpaid to any supplier as at the end of the accounting year	-	-	-	I
(ii) Interest due thereon remaining unpaid to any supplier as at the end of the accounting year	-	-	-	
(iii) The amount of interest paid along with the amounts of the payment made to the supplier beyond the appointed day	-	-	-	
(iv) The amount of interest due and payable for the year	-	-	-	
(v) The amount of interest accrued and remaining unpaid at the end of the accounting year	-	-	-	
(vi) The amount of further interest due and navelle even in the succeeding year until such date when the interest dues as above are actually naid				1

(vi) The amount of further interest due and pavable even in the succeeding year, until such date when the interest dues as above are actually paid

- The above information regarding Micro, Small and Medium Enterprises has been determined to the extent such parties have been identified on the basis of information available with the Company. This has been relied upon by the auditors.

Details of other payable dues to micro and small enterprises as defined under the msmed act, 2006

Particulars	As at 31 March 2021	As at 31 March 2020	As at 31 March 2019
(i) Principal amount remaining unpaid to any supplier as at the end of the accounting year	-	-	-
(ii) Interest due thereon remaining unpaid to any supplier as at the end of the accounting year	-	-	-
(iii) The amount of interest paid along with the amounts of the payment made to the supplier beyond the appointed day	-	-	-
(iv) The amount of interest due and payable for the year	-	-	-
(v) The amount of interest accrued and remaining unpaid at the end of the accounting year	-	-	-
(vi) The amount of further interest due and payable even in the succeeding year, until such date when the interest dues as above are actually paid	-	-	-

The above information regarding Micro, Small and Medium Enterprises has been determined to the extent such parties have been identified on the basis of information available with the Company. This has been relied upon by the auditors.

Note - 49

Reconciliation of liabilities arising from financing activities The changes in the Company's liabilities arising from financing activities can be classified as follows:

Particulars	Debt securities	Borrowings (other than debt)	Lease liabilities	Total
01-Apr-18	3,500.00	27,801.57	-	31,301.57
Cash flows:				-
- Repayment	78,653.97	93,721.11	-	1,72,375.08
- Proceeds	(64,641.92)	(63,155.83)	-	(1,27,797.75)
Non cash:				-
- Amortisation of upfront fees and others	(163.43)	(84.31)	-	(247.74)
31-Mar-19	17,348.62	58,282.54	-	75,631.16
Adjustment on account of Ind AS 116	-	-	2,188.83	2,188.83
Cash flows:				-
- Proceeds	4,182.03	17,255.28	-	21,437.31
- Repayment	(13,750.01)	(36,040.47)	(490.98)	(50,281.46)
Non cash:				-
- Amortisation of upfront fees and others	187.08	64.68	-	251.76
- Addition during the year	-	-	388.59	388.59
- Addition/(reduction) in interest accrued	75.06	137.92	-	212.98
- Others	-	-	247.89	247.89
31-Mar-20	8,042.78	39,699.95	2,334.33	50,077.06
Cash flows:				-
- Proceeds	5,250.00	2,050.00	-	7,300.00
- Repayment	(5,714.50)	(17,896.08)	(363.57)	(23,974.15)
- sepayment Non cash:				
- Amortisation of upfront fees and others	116.17	96,54		212.71
- Addition during the year	110.17	90.54	850.31	850.31
- Addition/(reduction) in interest accrued	11.58	(71.07)	- 030.31	(59.49)
- Others	- 11.50	(71.07)	(1,482.08)	(1.482.08)
31-Mar-21	7,706.03	23,879.34	1,338.99	32,924.36

(Formerly known as Indiabulls Consumer Finance Limited)

ANNEXURE V - Summary of significant accounting policies and other explanatory information to Reformatted Standalone Financial Information (All amounts are in Indian Rupees in millions unless stated otherwise)

Note - 50

Transferred financial assets A) Securitisation

In the course of its finance activity, the Company makes transfers of financial assets, where legal rights to the cash flows from the asset are passed to the counterparty and where the Company retains the rights to the cash flows but assumes a responsibility to transfer them to the counterparty.

The Company has securitized its loan assets to an unrelated and unconsolidated entities. As per the terms of the agreements, the Company is exposed to first loss default guarantee and cash collateral amounting in range of 14% to 18% of the amount securitised and therefore continues to be exposed to significant risk and rewards relating to the underlying receivables. Hence, these loan assets are not derecognised and proceeds received are presented as other financial liability.

The following tables provide a summary of financial assets that have been transferred in such a way that part or all of the transferred financial assets do not qualify for derecognition, together with the associated liabilities:

Securitisations	As at	As at	As at
Securitisations	31 March 2021	31 March 2020	31 March 2019
Gross carrying amount of securitised assets	3,172.16	8,911.25	4,219.70
Gross carrying amount of associated liabilities	4,083.88	9,215.60	4,082.86
Carrying value and fair value of securitised assets	4,893.50	9,256.79	4,311.20
Carrying value and fair value of associated liabilities	4,083.88	9,215.60	4,082.85
Net position	809.62	41.19	228.35

B) Assignment

During the year ended March 31, 2020, the Company has sold certain loans by way of direct bilateral assignment, as a source of finance. As per the terms of such deals, since the derecognition criteria as per Ind AS 109 are met, (including transfer of substantial risks and rewards) relating to assets being transferred to the buyer, the assets have been derecognised from the books of the Company.

The table below summarises the carrying amount of the derecognised financial assets measured at amortised cost and the gain/(loss) on derecognition.

Particulars	As at 31 March 2021	As at 31 March 2020	As at 31 March 2019	
Carrying amount of de-recognised financial asset	3,671.10	58,883.79	6,064.81	
Gain on sale of the de-recognised financial asset	254.97	6,166.90	315.80	

Since the Company has derecognized the above loan assets in entirety, the whole of the interest spread at the present value (discounted over the expected life of the assets) is recognised on the date of derecognition itself as interest-only strip receivable and corresponding profit on derecognition of financial assets is recognized in the Statement of Profit and Loss.

(Formerly known as Indiabulls Consumer Finance Limited)

ANNEXURE V - Summary of significant accounting policies and other explanatory information to Reformatted Standalone Financial (All amounts are in Indian Rupees in millions unless stated otherwise)

Note - 51

Fair value hedges

Risk management strategy

The use of derivatives can give rise to price risk. The use of derivative instruments is subject to limits, authorities and regular monitoring by appropriate levels of management. The limits, authorities and monitoring systems are periodically reviewed by management and the Board. The price risk on derivatives is mitigated by changes in the valuation of the underlying assets, liabilities or transactions, as derivatives are used only for risk management purposes. The Company uses derivative instruments as part of its management of exposure to fluctuations in market price of equity investments. The derivative transactions are normally in the form of futures and these are subject to the Company guidelines and policies. Hedge relationship

The Company had done investment in shares of Reliance Industries Limited. The Company enters into selling of future of Reliance Industries Limited to hedge its price risk. Gains and losses on these hedge transactions are substantially offset by the amount of gains or losses on the underlying assets. Net gains and losses are recognised in the statement of profit and loss.

Hedge ratio is the relationship between the quantity of the hedging instrument and the quantity of the hedged item. In the case, total principal payments under the transaction is hedged with futures of the equivalent amount and at the same dates. Hence the entity hedge 100% of its exposure on the transaction and is considered highly effective. The Company has entered into nifty future contracts which provide an economic hedge to a risk component of a transaction.

Other hedge related disclosures

The fair value of the Company's derivative positions recorded under derivative financial liabilities are as follows:

31-Mar-21				
Type of hedge and risk	Change in fair value of hedging instrument	Maturity date	Change in value of hedged item used as a basis of recognising hedge effectiveness	Hedge ratio
		-	-	-
Particulars	Carrying amount of derivative liabilities	Carrying amount of investments	Amount charged to statement of profit and loss	
	-	-	-	
31-Mar-20			·	
Type of hedge and risk	Change in fair value of hedging instrument	Maturity date	hedged item used as a basis of recognising hedge	Hedge ratio
	-	-		
	Carrying amount of	Carrying amount of	Amount charged to statement of profit	

31-Mar-19

Particulars

31-1 111 1-13				
Type of hedge and risk	Change in fair value of hedging instrument	Maturity date	hedged item used as a basis of recognising hedge	Hedge ratio
Equity Futures (loss)/gain	(263.39)	27th September 2018	283.01	01:01

investments

and loss

			Amount charged to
	Carrying amount of	Carrying amount of	statement of profit
Particulars	derivative liabilities	investments	and loss
Investments	-	-	19.62

derivative liabilities

Note - 52

Disclosures pursuant to paragraph 19 of Master Direction - Non-Banking Financial Company - Systemically Important Non-Deposit taking Company and Deposit taking Company (Reserve Bank) Directions, 2016 as at and for the year ended 31 March 2021:

Particulars	As at 31 Ma	As at 31 March 2021		As at 31 March 2020		arch 2019
	Amount	Amount	Amount	Amount	Amount	Amount
Liabilities Side:	Outstanding	Overdue	Outstanding	Overdue	Outstanding	Overdue
(1) Loans and advances availed by the NBFCs inclusive of interest accrued thereon but no	t paid:					
(a) Debentures : Secured	7,706.03	-	8,042.78	-	7,889.62	-
: Unsecured	-	-	-	-		-
(other than falling within the meaning of public deposits)						
(b) Deferred credits	-	-	-	-		-
(c) Term loans	19,745.46	-	30,233.58	-	50,049.55	-
(d) Inter-corporate loans and borrowing	-	-	-	-	2,752.00	-
(e) Commercial paper	-	-	-	-	9,500.00	-
(f) Public Deposits	-	-	-	-	-	-
(g) Other loans					-	-
- Loan repayable on demand	50.00	-	250.77	-	1,472.97	-
- Securitisation liabilities	4,083.88		9,215.60		-	-
- Vehicle loan	-	-	-	-	4.73	-
l						
(2) Break-up of (1)(f) above (Outstanding public deposits inclusive of interest accrued						
thereon but not paid) :						
(a) In the form of Unsecured debentures	-	-	-	-	-	-
(b) In the form of partly secured debentures i.e. debentures						
where there is a shortfall in the value of security	-	-	_	-	_	-
(c) Other public deposits	-	-	-	_	-	_

Assets side:	Amount outstanding as at 31 March 2021	Amount outstanding as at 31 March 2020	Amount outstanding as at 31 March 2019
(3) Break-up of loans and advances including bills receivables [other than those included in (4) below]:			
(a) Secured	7,195.83	11,932.40	49,608.34
(b) Unsecured	34,407.94	35,160.07	56,721.72
Less: impairment loss allowance	(4,392.04)	(5,297.02)	
Total	37,211.73	41,795.45	1,05,081.33
(4) Break up of leased assets and stock on hire and other assets counting towards asset financing activities			
(i) Lease assets including lease rentals under sundry debtors			
(a) Financial lease	-	-	-
(b) Operating lease	-	-	-
(ii) Stock on hire including hire charges under sundry debtors			
(a) Assets on hire	-	-	-
(b) Repossessed assets	-	-	-
(iii) Other loans counting towards asset financing activities			
(a) Loans where assets have been repossessed	-	-	-
(b) Loans other than (a) above	-	-	-
(5) Break-up of Investments :			
Current Investments			
1. Quoted: (i) Shares: (a) Equity	_	_	_
(i) Snares: (a) Equity (b) Preference	-	-	-
(ii) Debentures and bonds		5,059.90	261.75
(iii) Units of mutual funds	_	-	201.70
(iv) Government securities	_	_	_
(v) Others	-	-	-
2. Unquoted:			
(i) Shares: (a) Equity (b) Preference	-	-	-
(ii) Debentures and bonds	_	_	
(iii) Units of mutual funds	13,748.28	786.95	5,504.59
(iv) Government securities	-	-	-
(v) Investment in associate	-	-	-
		1	1

Assets side:	Amount outstanding as at	Amount outstanding as at	Amount outstanding as at
	31 March 2021	31 March 2020	31 March 2019
Long Term Investments			
1. Quoted:			
(i) Shares: (a) Equity	-	-	-
(b) Preference	-	-	-
(ii) Debentures and bonds	-	-	-
(iii) Units of mutual funds	-	-	-
(iv) Government securities	-	-	-
(v) Others	-	-	- 1
2. Unquoted:			
(i) Shares: (a) Equity	_	_	_
(b) Preference	_	_	_
(ii) Debentures and bonds	999.98	5,000.01	-
(iii) Units of mutual funds	-	-	-
(iv) Government securities	_	_	_
(v) Others		-	-
(a) Equity investment in subsidiries	9,312.95	8,552.30	-
(b) Investment in security receipts	32.83	-	-
(b) Investment in associate	-	-	357.04

(6) Borrower group-wise classification of all assets financed as in (3) and (4) above:

	Amount (including impairment of loss allowance)						
Category	As at 31 March 2021		As at 31 March 2020		As at 31 Ma	arch 2019	
	Secured	Unsecured	Secured	Unsecured	Secured	Unsecured	
1. Related parties							
(a) Subsidiaries	-	-	-	-	-	-	
(b) Companies in the same group	-	-	-	-	-	-	
(c) Other related parties	-	-	-	-	-	-	
2. Other than related parties*	7,195.83	34,407.94	11,932.40	35,160.07	49,608.34	56,721.72	
Total	7,195.83	34,407.94	11,932.40	35,160.07	49,608.34	56,721.72	

^{*}Includes provision against loan assets of ₹ 43,92.03 Millions (31 March 2020 ₹ 52,97.01 Millions, 31 March 2019, ₹ 1,248.73 Millions)

(7) Investor group, wise electification of all investments (current and long term) in charge and securities (both quoted and unquoted):

(7) Investor group-wise classification of all investments (current and long term) in snares and securities (both quoted and unquoted):							
Category	As at 31 M	As at 31 March 2021		As at 31 March 2020		arch 2019	
	Market Value	Book Value (net of allowance for impairment loss)	Market Value	Book Value (net of allowance for impairment loss)	Market Value	Book Value (net of allowance for impairment loss)	
1. Related parties							
(a) Subsidiaries	10,345.76	10,345.76	13,552.31	13,552.31	-	-	
(b) Companies in the same group	-	-	-	-	-	-	
(c) Other related parties	-	-	-	-	357.04	357.04	
2. Other than related parties	13,748.28	13,748.28	5,846.85	5,846.85	5,766.34	5,766.34	
Total	24,094.04	24,094.04	19,399.16	19,399.16	6,123.38	6,123.38	

(8) Other information:

	As at	As at	As at
Particulars	31 March 2021	31 March 2020	31 March 2019
(I) Gross non-performing assets			
(a) Related parties	-	-	-
(b) Other than related parties	4,270.14	909.49	841.29
(II) Net non-performing assets			-
(a) Related parties	-	-	-
(b) Other than related parties	958.83	345.98	263.14

Note -53
Disclosure pursuant to Reserve Bank of India notification DOR (NBFC).CC.PD.no 109/22.10.106/2019-20 dated 13 March 2020 pertaining to Asset Classification as per RBI norms and Income Recognition, Asset Classification and Provisioning ("IRACP") norms.

Asset Classification as per RBI Norms	Asset classification as per Ind AS 109	Gross Carrying Amount as per Ind AS	Loss Allowances (Provisions) as required under Ind AS 109	Net Carrying Amount	Provisions required as per IRACP norms	IRACP norms
(1)	(2)	(3)	(4)	(5)=(3)-(4)	(6)	(7) = (4)-(6)
Performing Assets		•				
Standard Assets	Stage 1	29,554.16	212.01	29,342.15	117.62	94.39
Statidatu Assets	Stage 2	7,779.47	868.72	6,910.75	30.91	837.81
Sub-Total	•	37,333.63	1,080.73	36,252.90	148.53	932.20
Non-Bookson Assats (NIDA)						
Non-Performing Assets (NPA) Substandard	Cr. 2	2.011.20	2.050.40	051.00	201.12	0.450.05
Doubtful - up to 1 year	Stage 3	3,811.30	2,859.40	951.90	381.13	2,478.27
1 to 3 years	Stage 3	458.84	451.91	6.93	451.64	0.27
More than 3 years	Stage 3	-	-	-	-	-
Sub-Total For Doubtful	Stage 3	458.84	451.91	6.93	451.64	0.27
Sub- 10tal For Doubtrul		438.84	451.91	0.93	451.04	0.27
Loss	Stage 3	-	-	-	-	-
Sub- Total For NPA		4,270.14	3,311.31	958.83	832.77	2,478.54
Other items such as guarantees, loan commitments, etc. which are in the scope of Ind AS 109 but not covered under current Income Recognition, Asset Classification and	Stage 1	_	-	_	_	-
Provisioning (IRACP) norms	Stage 2	-	-	-	-	-
	Stage 3	-	-	-	-	-
Sub- Total		-	-	-	-	-
	Stage 1	29,554.16	212.01	29,342.15	117.62	94.39
Total	Stage 2	7,779.47	868.72	6,910.75	30.91	837.81
A VIIIA	Stage 3	4,270.14	3,311.31	958.83	832.77	2,478.54
	Total	41,603.77	4,392.04	37,211.73	981.30	3,410.74

As at 31 March 2020

Asset Classification as per RBI Norms	Asset classification as per Ind AS 109	Gross Carrying Amount as per Ind AS	Loss Allowances (Provisions) as required under Ind AS 109*	Net Carrying Amount	Provisions required as per IRACP norms	Difference between Ind AS 109 provisions and IRACP norms
(1)	(2)	(3)	(4)	(5)=(3)-(4)	(6)	(7) = (4)-(6)
Performing Assets						
Standard Assets	Stage 1	43,962.83	4,099.11	39,863.72	175.85	3,923.26
	Stage 2	2,220.15	634.39	1,585.76		625.51
Sub- Total		46,182.98	4,733.50	41,449.48	184.73	4,548.77
Non-Performing Assets (NPA)	1					
Substandard	Stage 3	903.04	558.68	344.36	90.30	468.38
Doubtful - up to 1 year	Stage 3	6.45	4.84	1.61	6.45	(1.61)
1 to 3 years	Stage 3	- 0.40	-	-	0.40	(1.01)
More than 3 years	Stage 3	_	-	-	_	-
Sub- Total For Doubtful		6.45	4.84	1.61	6.45	(1.61)
•	lo. a			1	1	
Loss Sub-Total For NPA	Stage 3	- 000.40	-	245.05	-	466.55
	To: 4	909.49	563.52	345.97	96.75	466.77
Other items such as guarantees, loan commitments, etc. which are in the scope of Ind AS	Stage 1	-	-	-	-	-
109 but not covered under current Income Recognition, Asset Classification and	Stage 2	-	-	-	-	-
Provisioning (IRACP) norms	Stage 3	_	_	_	_	_
Sub- Total	•	-	-	-	-	-
	Stage 1	43,962.83	4,099.11	39,863.72	175.85	3,923.26
Total	Stage 2	2,220.15	634.39	1,585.76		625.51
1000	Stage 3	909.49	563.52	345.97	96.75	466.77
	Total	47,092.47	5,297.02	41,795.45	281.48	5,015.54

(Formerly known as Indiabulls Consumer Finance Limited)

ANNEXURE V - Summary of significant accounting policies and other explanatory information to Reformatted Standalone Financial Information (All amounts are in Indian Rupees in millions unless stated otherwise)

Note - 54 Additional disclosures as per Circcular Number: RBI/DNBR/2016-17/45 Master Direction DNBR.PD.008/03.10.119/2016-17, dated 1 September 2016 updated as on 17 February 2020 issued by RBI as under:
i. Disclosure for capital to risk assets ratio (CRAR):-

To a second seco		As at	As at
Items	31 March 2021	31 March 2020	31 March 2019
(i) CRAR (%)	58.24%	58.92%	37.70%
(ii) CRAR - Tier I Capital (%)	58.24%	52.66%	37.12%
(iii) CRAR - Tier II Capital (%)	0.00%	6.27%	0.58%

ii. Investments			
Particulars	As at 31 March 2021	As at 31 March 2020	As at 31 March 2019
A. Value of investments			
(I). Gross value of investments			
a) In India	24,271.31	19,399.16	6,123.38
b) Outside India	-	-	-
(II) Provision for depreciation			
a) In India	177.27	_	-
b) Outside India	-	-	-
(III) Net value of investments			
a) În India	24,094.04	19,399.16	6,123.38
b) Outside India	-	-	-
B. Movement of provisions held towards depreciation on investments.			
Opening balance	_	_	_
Add: Provisions made during the year	203.01	-	-
Less: Write-off of excess provisions during the year	25.74	-	-
Closing balance	177.27	_	-

iii. Disclosures relating to derivatives:

The Company has no investment in forward rate agreement / interest rate swaps / exchange traded interest rate (IR) derivatives during the year. (31 March 2020: $\overline{*}$ Nil, 31 March 2019: $\overline{*}$. N

iv. Disclosures relating to securitisation:
a. Outstanding amount of securitised assets as per books of the SPVs sponsored by the NBFC and total amount of exposure retained by the NBFC as on the date of balance sheet towards the Minimum Retention Requirements (MRR)

As at 31 March 2021	As at 31 March 2020	As at 31 March 2019
7	7	3
4,083.88	9,215.60	4,082.85
· ·	-	-
-	-	-
-	-	-
2,335.02	2,336.02	621.24
-	-	-
-	-	-
-	-	-
_	-	- 1
	31 March 2021 7 4,083.88	31 March 2021 31 March 2020 7 7 4,083.88 9,215.60

b. Details of Financial assets sold to Securitisation/Reconstruction Company for Asset Reconstruction

Particulars	As at	As at	As at
raticulats	31 March 2021	31 March 2020	31 March 2019
i) No. of accounts	6,99,785	-	-
ii) Aggregate value (net of provisions) of accounts sold to SC/RC	234.94	-	-
iii) Aggregate consideration	1,250.00	-	-
iv) Additional consideration realised in respect of accounts transferred in earlier years	-	-	-
v) Aggregate gain/loss over net book value	1,015.06	-	-

c. Details of Assignment transactions undertaken by NBFCs

Particulars	As at	As at	As at
Farticulars	31 March 202	1 31 March 2020	31 March 2019
i). No. of accounts (nos)	98,65	6 19,74,676	345
ii) Aggregate value (net of provisions) of accounts assigned	3,671.1	0 58,883.79	6,064.81
iii) Aggregate consideration	3,671.1	0 58,883.79	6,064.81
iv) Additional consideration realised in respect of accounts transferred in earlier years			-
v) Aggregate gain/loss over net book value		- -	_!

d. Details of non-performing financial assets purchased:

D. C. Lu	As at	As at	As at
Particulars	31 March 2021	31 March 2020	31 March 2019
i) No. of accounts purchased during the year	-	-	-
ii) Aggregate outstanding	-	-	-
iii) Of these, number of accounts restructured during the year	-	-	-
iv) Aggregate outstanding	_	_	

e. Details of non-performing financial assets sold:

Particulars	As at	As at	As at
1 attitudes	31 March 2021	31 March 2020	31 March 2019
i). No. of accounts sold	6,99,785	-	-
ii) Aggregate outstanding	673.75	-	-
iii) Aggregate consideration received	1,250.00	-	-

(v) Exposure to real estate sector:-

(.)			
Category	As at 31 March 2021	As at 31 March 2020	As at 31 March 2019
Direct exposure			
(i) Residential mortgages:			
Lending fully secured by mortgages on residential property that is or will be occupied by the borrower or that is rented (ii) Commercial real estate*:	3,400.69	5,970.24	-
Lending secured by mortgages on commercial real estates (office buildings, retail space, multipurpose commercial premises, multi-family			
residential buildings, multi-tenanted commercial premises, industrial or warehouse space, hotels, land acquisition, development and			
construction, etc.). Exposure would also include non-fund based (NFB) limits;	1,001.95	1,459.33	48,529.45
(iii) Investments in mortgage backed securities (MBS) and other securitised exposures:	-	·	
a. Residential	-	-	
b. Commercial real estate	-	-	
* as now contractual receivables at belongs shoot date			

(vi) Exposure to capital markets*

(vi) exposure to capital markets			
Particulars	As at	As at	As at
a directions	31 March 2021	31 March 2020	31 March 2019
i. direct investment in equity shares, convertible bonds, convertible debentures and units of equity-oriented mutual funds the corpus of			
which is not exclusively invested in corporate debt;	-	-	3,124.79
ii. advances against shares / bonds / debentures or other securities or on clean basis to individuals for investment in shares (including			
IPOs / ESOPs), convertible bonds, convertible debentures, and units of equity-oriented mutual funds;	_	_	_
iii. advances for any other purposes where shares or convertible bonds or convertible debentures or units of equity oriented mutual			
funds are taken as primary security;	-	116.19	175.19
iv. advances for any other purposes to the extent secured by the collateral security of shares or convertible bonds or convertible			
debentures or units of equity oriented mutual funds i.e. where the primary security other than shares / convertible bonds / convertible			
debentures / units of equity oriented mutual funds 'does not fully cover the advances;	-	-	-
v. secured and unsecured advances to stockbrokers and guarantees issued on behalf of stockbrokers and market makers;	-	-	-
vi. loans sanctioned to corporates against the security of shares / bonds / debentures or other securities or on clean basis for meeting			
promoter's contribution to the equity of new companies in anticipation of raising resources;	-	-	-
vii. bridge loans to companies against expected equity flows / issues;	-	-	-
viii. all exposures to venture capital funds (both registered and unregistered)	-	-	-
Total exposure to capital market	-	116.19	3,299.98

^{*} as per contractual receivables at balance sheet date.

vii. Maturity pattern of assets and liabilities as at 31 March 2021:

In accordance with the Reserve Bank of India ("RBI") guidelines for Assets Liability Management System in NBFC, the maturity pattern of Assets and Liabilities has been estimated based on the behavioural pattern of assets and liabilities on the basis of past data available with the Company.

	Particulars	1 day to 7 days	8 day to 14 days	15 day to 30/31 days (One	Over one month and upto 2 months	Over two months and upto 3	Over 3 months and upto 6	Over 6 months and upto 1 year	Over 1 year and upto 3 years	Over 3 years and upto 5 years	Over 5 years
	Liabilities Borrowings*	50.00	-	-	6,572.78	351.40	7,491.71	1,667.27	9,893.56	1,321.29	-
	Assets	225.00	225.00	650.00	1 200 00	1 200 00	2 790 00	7 750 00	19 500 00	2 000 00	4 702 77
Borrowings* 50.00 6,572.78 351.40 7,491.71 1,667.27 9,893.56 1,321.29 -	Investments	323.00	323.00	2 032 83	5,000,00	1,280.00			10,300.00	3,000.00	9 312 95

(Rormerly known as Indiabulls Consumer Finance Limited)

ANNEXURE V - Summary of significant accounting policies and other explanatory information to Reformatted Standalone Financial Information (All amounts are in Indian Rupees in millions unless stated otherwise)

Maturity pattern of assets and liabilities as at 31 March 2020:

Particulars	1 day to 7 days	8 day to 14 days	15 day to 30/31 days (One month)	Over one month and upto 2 months	Over two months and upto 3 months	Over 3 months and upto 6 months	Over 6 months and upto 1 year	Over 1 year and upto 3 years	Over 3 years and upto 5 years	Over 5 years
Liabilities Borrowings	553.16	-	-	553.16	1,708.70	6,821.04	3,519.90	22,152.26	3,005.93	-
Assets Advances Investments	433.22 5,846.84	433.22	912.34	1,666.12	1,674.58	5,654.28	9,029.24	20,669.96 5,000.01	4,459.86	2,159.65 8,552.30

Maturity pattern of assets and liabilities as at 31 March 2019:

Particulars	1 day to 7 days	8 day to 14 days	15 day to 30/31 days (One	Over one month to 2 months	Over 2 months to 3 months	Over 3 to 6 months	Over 6 months to 1 year	Over 1 to 3 years	Over 3 to 5 years	Over 5 years
Liabilities										
Borrowings from banks	-	-	1,493.98	7,553.39	3,768.29	16,377.29	5,872.79	22,244.56	14,165.20	72.80
Assets	-	-	-	-	-	-	-	-	-	-
Advances	928.02	928.02	1,849.60	3,901.10	3,965.09	11,977.81	22,290.07	50,596.41	9,181.03	712.92
Investments	2641.54	-	-	3,124.79	-	-	-	-	-	357.04

Note:
(a) The above borrowings exclude accrued interest.
(b) The advances comprises of gross loan portfolio, accrued interest and other Ind AS adjustments.
(c) Advances and borrowings are adjusted for moratorium granted pursuant to RBI guidelines relating to COVID-19 Regulatory Package dated 27 March 2020, 07 April 2020 and 23 May 20.

viii. Registration under other regulators

- The Company is not registered under any other regulator other than Reserve Bank of India.

ix. Penalties imposed by RBI and other Regulators
- No penalties have been imposed by RBI during the financial year 2020-21 (FY 2019-20: ₹ Nil, FY 2018-19: ₹ NIL).

x. Disclosure on frauds pursuant to RBI Master direction - The frauds detected and reported for the year amounted to $\ref{thm:property}$ 77.15 lakh (FY 2019-20: $\ref{thm:property}$ 116.24 lakh, FY 2018-19: NIL).

xi. Details of financing of parent company productsThere is no financing during the current year.

xii. Details of Single Borrower Limits (SBL) / Group Borrower Limits (GBL) exceeded

- The Company has not exceeded the single borrower limit as set as Reserve Bank of India.

xiii. Draw down from reserves

- The Company has made no drawdown from reserves.

xiv. Provision and contingencies

	For the year	For the year	For the year
Break up of 'Provisions and Contingencies shown under the head expenditure in statement of profit and loss	ended	ended	ended
	31 March 2021	31 March 2020	31 March 2019
Provision for depreciation on investment	177.26	-	-
Provision towards non-performing assets	2,747.79	(14.64)	561.45
Provision made towards income tax [net of advance tax]	-	-	-
Other provision and contingencies (with details)			-
i) Provision for compensated absences	(15.75)	59.27	15.72
ii) Provision for gratuity	60.63	67.04	24.73
Provision for other assets	(28.01)	191.57	-
Provision for Standard assets	(3,079.61)	4,062.92	53.71

xv. Concentration of advances, exposures & NPA's *

Particulars	As at 31 March 202	As at 1 31 March 2020	As at 31 March 2019
Total advances to twenty largest borrowers*	13,513.8	7,624.10	5,631.87
Percentage of advances to twenty largest borrowers to total advances of the NBFC	32.48	6 16.19%	5.30%
* as per contractual receivables at balance sheet date.			

b. Concentration of exposures

Particulars	As at 31 March 2021	As at 31 March 2020	As at 31 March 2019
Total exposures to twenty largest borrowers*	13,513.86	7,624.10	5,631.87
Percentage of exposures to twenty largest borrowers to total exposure of the NBFC on borrowers	32.48%	16.19%	5.30%
* as per contractual receivables as per balance sheet date.			

c. Concentration of NPA's

	As at	As at	As at
Particulars	31 March 2021	31 March 2020	31 March 2019
Total exposure to top four NPA accounts*	197.32	124.11	111.75
* as per contractual receivables as per balance sheet date.			

d. Sector-wise distribution of NPA's*

Particulars	% of N	PA's tototal adva	ances
	As at 31 March 2021	As at 31 March 2020	As at 31 March 2019
Agriculture & allied activities	0.00%	0.00%	0.00%
MSME	0.05%	0.22%	0.00%
Corporate borrowers	0.20%	0.19%	0.06%
Services	0.01%	0.01%	0.05%
Unsecured personal loans	1.50%	0.24%	0.14%
Auto loans	0.00%	0.00%	0.00%
Other personal loans	0.54%	0.08%	0.00%
* as per contractual receivables as per balance sheet date.			

xvi. Movement of NPAs

Particulars	As at	As at	As at
T mixtums	31 March 2021	31 March 2020	31 March 2019
a. Net NPAs to Net Advances (%)	2.50%	0.74%	0.25%
b. Movement of NPAs (Gross)			
i) Opening balance	909.50	841.30	20.80
ii) Addition during the year (net)	5,202.19	3,688.74	970.90
iii) Write off during the year	(1,841.54)	(3,620.54)	
iv) Closing balance	4,270.15	909.50	841.30
c. Movement of Net NPAs			
i) Opening balance	345.98	263.14	4.09
ii) Addition during the year (net)	961.24	1,064.21	376.22
iii) Write off during the year	(348.38)	(981.37)	(117.17)
iv) Closing balance	958.83	345.98	263.14
d. Movement of provisions for NPA (excluding provisions on standard assets)			
i) Opening balance	563.52	578.15	16.71
ii) Provision made during the year	4,240.96	2,624.53	594.68
iii) Write off of excess provisions	(1,493.16)	(2,639.17)	(33.23)
iv) Closing balance	3,311.32	563.52	578.16

xvii. Overseas assets

There are no overseas asset owned by the Company.

xviii. Off-balance Sheet SPVs sponsored
There are no SPVs which are required to be consolidated as per accounting norms.

xix. The Company has been assigned the following credit ratings:

Instruments	As at 31 March 2021	As at 31 March 2020	As at 31 March 2019
Non- convertible debentures - Public issue	CARE A+; Stable	CARE AA- ; Stable	CARE AA; Stable [Double A; Outlook: Stable]
	BWR AA/Stable	BWR AA (Stable)	BWR AA+ (Stable)
	IVR AA/ Stable	-	-
Non- convertible debentures - Privately issue	CARE A+; Stable	CARE AA- ; Stable	CARE AA; Stable [Double A; Outlook: Stable]
	BWR AA/Stable	-	-
Commercial papers	CARE A1+ BWR A1+	CARE A1+ (A One plus) BWR A1+	CARE A1+ (A One plus) BWR A1+ CRISIL A1+ ICRA A1+
Bank borrowings	CARE A+; Stable / CARE A1+	CARE AA- ; Stable / CARE A1+	CARE AA; Stable/Care A1+ [Double A; Outlook: Stable/A One Plus]
	BWR AA/Stable	BWR AA (Stable)	BWR AA+ /(Stable)
	IVR AA/ Stable	-	-

xx. Customer complaints

Particulars	For the year ended	For the year ended	For the year ended
	31 March 2021	31 March 2020	31 March 2019
No. of complaints pending at the beginning of the year	19	3	1
No. of complaints received during the year	5439	1019	211
No. of complaints redressed during the year	5193	1003	209
No. of complaints pending at the end of the year	265	19	3

(Formerly known as Indiabulls Consumer Finance Limited)

ANNEXURE V - Summary of significant accounting policies and other explanatory information to Reformatted Standalone Financial Information (All amounts are in Indian Rupees in millions unless stated otherwise)

Note - 55

Consequent to the outbreak of the COVID-19 pandemic, the Indian Government announced a lockdown in March 2020. Subsequently, the national lockdown was lifted by the Government, but regional lockdowns continue to be implemented in areas with a significant number of COVID-19 cases. The impact of COVID-19, including changes in customer behavior and pandemic fears, as well as restriction of business and individual activities led to significant volatility in global and Indian financial markets and a significant decrease in global and local economic activities. This may lead to a rise in the number of borrower defaults and consequently an increase in corresponding provisions. The extent to which COVID-19 pandemic, including the current "second wave" that has significantly increased the number of cases in India, will continue to impact the Company's performance and will depend on ongoing as well as future developments which are highly uncertain, including, among other things, any new information concerning the severity of the COVID-19 pandemic and any action to contain its spread or mitigate its impact whether government-mandated or elected by us.

The Company has recognized provisions as on 31 March 2021 towards its loan assets, based on the information available at this point of time, in accordance with the expected credit loss method. The Company believes that it has considered all the possible impact of the known events arising out of COVID-19 pandemic in the preparation of standalone financial statements. However, the impact assessment of COVID-19 is a continuing process given its nature and duration. The Company will continue to monitor any material changes to future economic conditions.

COVID 19 Regulatory Package -

(i) Asset classification and provisioning pursuant to the notification Vide:DOR.No.BP.BC.63/21.04.048/2019-20 dated 17 April 2020:

Particulars	For the year ended 31 March 2021	For the year ended 31 March 2020	For the year ended 31 March 2019
(i) Respective amounts			
in SMA/overdue	2,295.77	894.25	-
(ii) Respective amount where asset classification benefits is extended	2,284.51	894.25	-
(iii) Provisions made during the quarter ended 31 March 2020 in terms of paragraph 5 of the above circular	229.58	89.43	-
(iv) Provisions adjusted during the respective accounting periods against slippages and the residual provisions in terms of paragraph 6	-	-	-

During the year, to relieve COVID-19 pandemic related stress, the Company has invoked resolution plans for eligible borrowers based on the parameters laid down in accordance with the one-time restructuring policy approved by the Board of Directors of the Company and in accordance with the guidelines issued by the RBI on 6 August 2020

en anno anno anno anno anno anno anno an	8				
(ii) Disclosures for the year ended 31 March 2021 pursuant to RBI Notification RBI/2020-21/16 DOR.No.B	P.BC/3/21.04.04	18/2020-21 date	d 06 August 2020		
	(A)	(B)	(C)	(D)	(E)
	Number of			Additional	
	accounts	exposure to	Of (B),	funding	Increase in
	where	accounts	, ,	sanctioned, if	provisions on
	resolution	mentioned at	aggregate amount of debt	any, including	account of the
Type of borrower	plan has	(A) before	that was	between	implementatio
	been	implementati	converted into	invocation of	n of the
	implemented	on of the	other securities	the plan and	resolution
	under this	plan	other securities	implementatio	plan
	window			n	
Personal Loans	2,85,588	3,148.49	-	-	216.15
Corporate persons*	-	-	-	-	-
Of which,	-	-	-	-	-
Others	-	-	-	-	-
Total	2,85,588	3,148.49	-	_	216.15

^{*}As defined in Section 3(7) of the Insolvency and Bankruptcy Code, 2016

(iii) Disclosures for the year ended 31 March 2021 pursuant to RBI Notification RBI/2020-21/17 DOR.No.BP.BC/3/21.04.048/2020-21 dated 06 August 2020 (for restructuring of accounts of Micro, Small and Medium Enterprises (MSME) sector – Restructuring of advances having exposure less than or equal to ₹ 25 crores).

Type of borrower	Number of accounts restructured	(Amount in ₹ Million)
MSMEs	97	35.89
Total	97	35.89

(iv) Additional disclosures pursuant to para 25 of Master Direction - Non-Banking Financial Company - Systemically Important Non-Deposit taking company and Deposit taking company (Reserve Bank) Directions, 2016:

Type of Restructuring				As on 31 Marc	h 2021			As on 3	1 March 2020	
Asset Classification		Others						(Others	
Details		Standard	Sub	Doubtful	Loss	Total	Standard	Sub Standard	Doubtful	Loss
	No. of borrowers	-	-	-	-	-	-	-	-	-
Restructured Accounts at	Amount outstanding	-	-	-	-	-	-	-	-	-
the beginning of the year	Provision thereon	-	-	-	-	-	-	-	-	-
Fresh Restructuring	No. of borrowers	2,85,685	-	-	-	-	-	-	-	-
during the year	Amount outstanding	3,184.38	-	-	-	-	-	-	-	-
1 "	Provision thereon	216.15	-	-	-	-	-	-	-	-
- FB	No. of borrowers	-	-	-	-	-	-	-	-	-
restructured standard	Amount outstanding	-	-	-	-	-	-	-	-	-
category during the FY	Provision thereon	-	-	-	-	-	-	-	-	-
Restructured standard	No. of borrowers	-	-	-	-	-	-	-	-	-
advances which cease to	Amount outstanding	-	-	-	-	-	-	-	-	-
attract higher provisioning										
and / or additional risk										
weight at the end of the										
FY and hence need not be										
shown as restructured										
standard advances at the										
beginning of the next FY	n									
	Provision thereon No. of borrowers	-	-			-	-	-	-	
	No. of borrowers	-	-	-	-	-	-	-	-	-
restructured accounts	Amount outstanding	_	_	_	_	_	_	_	_	_
during the FY	Provision thereon		-							
	No. of borrowers	-	-	-	-	-	-		_	-
Write-offs of restructured	Amount outstanding	_	_	_	_	_	_	_	_	_
	Provision thereon	_	-	_	_	_	_	_	_	_
	No. of borrowers	2,79,994	_		_		-	_		-
Restructured accounts at	Amount outstanding	2,937.03			_	_	-	_	_	_
the end of the year	Provision thereon	216.15			_	_	-	_	_	_

(Formerly known as Indiabulls Consumer Finance Limited)

ANNEXURE V - Summary of significant accounting policies and other explanatory information to Reformatted Standalone Financial Information (All amounts are in Indian Rupees in millions unless stated otherwise)

(iv) The Government of India, Ministry of Finance, vide its notification dated 23 October 2020, had announced COVID-19 Relief Scheme ("the Scheme") for grant of exgratia payment being difference between compounded interest and simple interest for six months period from 1 March 2020 to 31 August 2020 to eligible borrowers as per the Scheme. The management has credited the differential interest in the borrower accounts in line with the requirement of the Scheme and does not have any impact on the standalone financial statements. The Company have received the entire amount from Government of India on 31 March 2021.

(v) In view of the Hon'ble Supreme Court of India interim order dated September 3, 2020 (Public Interest Litigation (PIL) by Gajendra Sharma Vs Union of India & ANR), no additional borrower accounts were classified as impaired (non-performing assets (NPA)), which were not declared non-performing till August 31, 2020. Basis the said interim order the Company had not classified any additional borrower account as NPA as per RBI or other regulatory prescribed norms, after August 31, 2020 which were not NPA as of August 31, 2020. The interim order granted to not declare accounts as NPA stood vacated on March 23, 2021. In accordance with the instructions in paragraph 5 of the RBI circular dated April 07, 2021 issued in this connection, the Company has complied with the asset classification of borrower accounts as per the extant RBI instructions / IRAC norms, without considering any standstill in asset classification and also done staging of the borrower accounts in accordance with the ECL model/framework under IndAS in the standalone financial statements for the year ended 31

(vi) In accordance with the instructions vide RBI circular dated April 07 2021, and the Indian Banks' Association ('IBA') advisory letter dated 19 April 2021, the Company has put in place a Board approved policy to refund / adjust the 'interest on interest' charged to borrowers during the moratorium period i.e., 1 March 2020 to 31 August 2020.

Note - 56

Additional disclosures in terms of Appendix I of Liquidity Risk Management Framework RBI/2019-20/88 DOR.NBFC (PD) CC. No.102/03.10.001/2019-20 dated 04 November 2019: i. Funding Concentration based on significant counterparty for the year ended 31 March 2021

Sr. no.	Number of Significant Counterparties		% of Total Deposits	% of Total Liabilities
1	10	23,311.13	N.A	61.66%

Funding Concentration based on significant counterparty for the year ended 31 March 2020

Sr n	no	Number of Significant Counterparties	Amount (₹ in	% of Total	% of Total
Sr. no.		Number of Significant Country arties	Million)	Deposits	Liabilities
1		12	39,101.30	N.A	73.69%

Notes:

- A "Significant counterparty" is defined as a single counterparty or group of connected or affiliated counterparties accounting in aggregate for more than 1% of the NBFC-NDSI's, NBFC-Ds total liabilities and 10% for other non-deposit taking NBFCs

ii. Top 20 large deposits

- There is no deposit outstanding as at 31 March 2021 (FY 2019-20: ₹ Nil, FY 2018-19 : NIL)

iii Ton 10 horrowings

	Amount (₹ in	% of Total
As at 31 March 2021	Million)	Borrowings
Top 10 Borrowings	23,311.13	97.89%

	Amount (₹ in	% of Total
As at 31 March 2020	Million)	Borrowings
Top 10 Borrowings	37,778.95	95.49%

iv. Funding Concentration based on significant instrument/product for the year ended 31 March 2021

Sr. no.	Particulars	Amount (₹ in	% of Total
		Million)	Liabilities
1	Non- convertible debentures	7,706.03	20.38%

S	r. no.	Particulars	Amount (₹ in	% of Total
			Million)	Liabilities
1		Non- convertible debentures	8,042.78	15.02%

Notes:

- A "significant instrument/product" is defined as a single instrument/product of group of similar instruments/products which in aggregate amount to more than 1% of the NBFC-NDSI's, NBFC-Ds total liabilities and 10% for other non-deposit taking NBFCs

v. Stock Ratios:

a. Commercial papers

- There is no commercial papers outstanding as at 31 March 2021 (FY 2019-20: ₹ Nil, FY 2018-19: ₹ NIL).

b. Non-convertible debentures (original maturity of less than one year)

There is no Non-convertible debentures with original maturity of less than one year outstanding as at 31 March 2021 (FY 2019-20: ₹ Nil, FY 2018-19: ₹ NIL).

c. Other short-term liabilities

Particulars	% of Total	% of Total	% of Total
	Public Funds	Liabilities	Assets
As at 31 March 2021	·		
Loans repayable on demand from banks	0.65%	0.13%	0.06%
	<u> </u>		
Deutin-1	0/ .CT.1.1	0/ . C.T. 1 . 1	0/ . 6 75 . 1 . 1

Particulars	% of Total Public Funds	% of Total Liabilities	% of Total Assets
As at 31 March 2020			
Loans repayable on demand from banks	3.15%	0.47%	0.26%

vi. Institutional set-up for liquidity risk management

The Board of Directors of the Company has an overall responsibility and oversight for the management of all the risks, including liquidity risk, to which the Company is exposed to in the course of conducting its business. The Board approves the governance structure, policies, strategy and the risk limits for the management of liquidity risk. The Board of Directors approves the constitution of the Risk Management Committee (RMC) for the effective supervision, evaluation, monitoring and review of various aspects and types of risks, including liquidity risk, faced by the Company. The meetings of RMC are held as warranted from time to time. Further, the Board of Directors also approves constitution of Asset Liability Committee (ALCO), which functions as the strategic decision-making body for the asset-liability management of the Company from risk-return perspective and within the risk appetite and guard-rails approved by the Board. The main objective of ALCO is to assist the Board and RMC in effective discharge of the responsibilities of asset liability management, market risk management, liquidity and interest rate risk management and also to ensure adherence to risk tolerance/limits set up by the Board. ALCO provides guidance and directions in terms of interest rate, liquidity, funding sources, and investment of surplus funds. ALCO meetings are held as warranted from time to time.

Note - 57

Disclosures of liquidity coverage ratio (LCR) in terms of Annex III of the RBI Directions, 2016

		Q4FY21	Q3FY21		Q2FY21		Q1FY21	
Particulars	Total unweighted Value	Total weighted value	Total unweighted Value	Total weighted value	Total unweighted Value	Total weighted value	Total unweighted Value	Total weighted value
Cash and Bank Balance	1,936.90	1,936.90	1,951.62	1,951.62	1,829.60	1,829.60	1,536.99	1,536.99
High Quality Liquid Assets (HQLA)	1,936.90	1,936.90	1,951.62	1,951.62	1,829.60	1,829.60	1,536.99	1,536.99
Cash outflows								
Deposits	-	-	-	-	-	-	-	-
Unsecured wholesale funding	-			-	-	-	-	
Secured wholesale funding	1,316.13	91,513.55	2,573.61	2,959.65	2,874.04	3,305.14	1,380.71	1,587.82
Additional requirements	-	-	-	-	-	-	-	-
- Outflows related to derivative exposure and other collateral requirement	-	-	-	-	-	-	-	-
- Outflows related to loss of funding on debt products	-	-	-	-	-	-	-	-
- Credit and liquidity facilities	-	-	-	-	-	-	-	-
Other contractual funding obligations	219.95	252.94	123.65	142.19	148.95	171.29	561.30	645.49
Other contingent funding obligations	-	-	-	-	-	-	-	-
Total cash outflows	1,536.08	91,766.49	2,697.26	3,101.84	3,022.99	3,476.43	1,942.01	2,233.31
Cash inflows								
Secured lending	-	-	-	-	-	-	-	-
Inflows from fully performing advances	1,237.06	927.80	1,138.60	853.95	1,479.50	1,109.63	1,679.68	1,259.76
Other cash inflows	11,717.83	8,788.37	11,754.73	8,816.05	8,802.33	6,601.75	13,199.78	9,899.84
Total cash Inflows	12,954.89	9,716.17	12,893.33	9,670.00	10,281.83	7,711.38	14,879.46	11,159.60
Total HQLA		1,936.90		1,951.62		1,829.60		1,536.99
Total net cash outflows over next 30 days (Weighted value of total cash outflow- Minimum of weighted value inflows, 75% of weighted value of total cash outflow)	e of total cash	82,050.32		775.46		869.11		558.33
Liquidity coverage ratio (%)		2.36%		251.67%		210.51%		275.28%

- 1. Unweighted Values: Inflows and Outflows within 1 month are considered as per outstanding balances that mature in 1 month
 2. Weighted values are calculated as per the applicable haircuts or stress factors
 3. Below is level of minimum LCR in terms of Annex III of the RBI Directions, 2016

	December 1,				
From	2020	2021	2022	2023	2024
Minimum LCR	30%	50%	60%	85%	100%

(Formerly known as Indiabulls Consumer Finance Limited)

ANNEXURE V - Summary of significant accounting policies and other explanatory information to Reformatted Standalone Financial Information (All amounts are in Indian Rupees in millions unless stated otherwise)

Note - 58

Employee stock option schemes:

The employees of the Company have been granted option as per the existing schemes of Dhani Services Limited ('Holding Company') Formerly known as Indiabulls Ventures Limited). On exercise, the employees will be allotted shares of the Holding Company.

A. Grants during the year:

The Holding Company has established the "Udaan Employee Welfare Trust" ("Udaan – EWT") (earlier known as Indiabulls Ventures Limited - Employees Welfare Trust" ("Trust") for the implementation and management of its employees benefit scheme viz. the "Dhani Services Limited - Employee Stock Benefit Scheme - 2019" (Scheme), for the benefit of the employees of its company and subsidiaries. Pursuant to Regulation 3(12) of the SEBI (Share Based Employee Benefits) Regulations, 2014, fully paid up equity shares of 10,400,000 lying in Trust have been appropriated towards the Scheme for grant of Share Appreciations Rights (SARs) to the employees of the holding company and its subsidiaries as permitted by SEBI. The holding company will treat these SARs as equity and therefore they will be treated as equity settled SARs and accounting has been done accordingly.

B. Employees Stock Options Schemes:

(i) Employees Stock Option Scheme - 2008 (DSL ESOP - 2008)

	DSL ESOP - 2008						
Total options under the scheme (Nos.)		2,00,0	2,00,00,000				
Options granted (Nos.)	2,00,00,000	97,00,000 (Regrant)	5,00,000 (Regrant)	8,80,600 (Regrant)			
Vesting period and percentage	Ten years, 1st Year - 15% 2nd year to 9th year - 10% each year 10th year - 5%	Five years, 20% each year	Five years, 20% each year	Five years, 20% each year			
Vesting date	25 th January each year, commencing 25 January 2010	2 nd July each year, commencing 2 July 2017	2 nd September each year, commencing 2 September 2018	25 th March each year, commencing 25 March 2019			
Exercisable period	5 years from each vesting date	5 years from each vesting date	5 years from each vesting date	5 years from each vesting date			
Exercise price (₹)	17.40	24.15	219.65	254.85			
Outstanding as at 1 April 2018 (Nos.)	12,77,866	97,00,000	5,00,000	8,80,600			
Options vested during the year (Nos.)*	-	-	-	-			
Surrendered and eligible for re-grant during the year (Nos.)	4,06,950	-	-	1,87,000			
Outstanding at the beginning of 31 March 2019 (Nos.)	8,70,916	97,00,000	5,00,000	6,93,600			
Granted/regranted during the year (Nos.)	-	-	-	-			
Forfeited during the year (Nos.)	-	10,000	5,00,000	1,52,000			
Exercised during the year (Nos.)	8,70,916	50,50,800	-	25,800			
Expired during the year (Nos.)	-		-				
Outstanding as at 31 March 2020 (Nos.)	-	46,39,200	-	5,15,800			
Vested and exercisable as at 31 March 2020 (Nos.)	-	7,69,200	-	1,92,640			
Remaining contractual life (weighted months)	-	66	-	73			
Outstanding at the beginning of 1 April 2020 (Nos.)	-	46,39,200	-	5,15,800			
Granted/ regranted during the year (Nos.)	-		-				
Forfeited during the year (Nos.)		14,400		4,29,000			
Exercised during the year (Nos.)	-	-	-	-			
Expired during the year (Nos.)	-	46.00.000	-	-			
Outstanding as at 31 March 2021 (Nos.)	-	46,39,200	-	5,15,800			
Vested and exercisable as at 31 March 2021 (Nos.)	-	26,97,000	-	- 70			
Remaining contractual life (weighted months)	-	54	-	73			

Weighted average exercise price of share during the year ended 31 March 2021: Not applicable (31 March 2020: ₹ 198.22, 31 March 2019: Not applicable).

(Formerly known as Indiabulls Consumer Finance Limited)

ANNEXURE V - Summary of significant accounting policies and other explanatory information to Reformatted Standalone Financial Information (All amounts are in Indian Rupees in millions unless stated otherwise)

Note - 58 Employee Stock Option Schemes (continued)

(ii) Employees Stock Option Scheme - 2009 (DSL - ESOP 2009)

Total options under the Scheme (Nos.)	<u>DSL ESOP - 2009</u> 2,00,00,000	DSL ESOP - 2009 2,00,00,000	DSL ESOP - 2009 2,00,00,000	<u>DSL ESOP - 2009</u> 2,00,00,000
Options granted (Nos.)	20,50,000	95,00,000 (Regrant)	1,00,00,000 (Regrant)	6,69,400 (Regrant)
Vesting period and percentage	Ten years, 10% each year	Five years, 20% each year	Five years, 20% each year	Five years, 20% each year
Vesting date	13 th April each year, commencing 13 April 2011	13 th May each year, commencing 13 May 2017	2 nd September each year, commencing 2 September 2018	25 th March each year, commencing 25 March 2019
Exercisable period	5 years from each vesting date	5 years from each vesting date	5 years from each vesting date	5 years from each vesting date
Exercise price (₹) Outstanding as at 1 April 2018 (Nos.) Options vested during the year (Nos.)*	31.35 1,50,000	16.00 71,52,500 18,30,600	219.65 99,70,000	254.85 6,69,400
Surrendered and eligible for re-grant during the year (Nos.) Outstanding at the beginning of 31 March 2019 (Nos.) Granted/regranted during the year (Nos.)	1,50,000	6,64,800 64,87,700	90,000 98,80,000	4,50,000 2,19,400
Forfeited during the year (Nos.) Exercised during the year (Nos.) Expired during the year (Nos.)	1,00,000	1,65,000 32,25,100	1,95,500 8,52,600	40,000
Outstanding as at 31 March 2020 (Nos.) Vested and exercisable as at 31 March 2020 (Nos.) Remaining contractual life (Weighted Months)	50,000 50,000 60	30,97,600 - 67	88,31,900 30,34,400 67	1,79,400 47,760 77
Outstanding at the beginning of 1 April 2020 (Nos.)	50,000	30,97,600	88,31,900	1,79,400
Granted / regranted during the vear (Nos.) Forfeited during the vear (Nos.) Exercised during the vear (Nos.) Expired during the vear (Nos.)	- - -	5,72,000 - -	61,46,300	1,79,400 - -
Outstanding as at 31 March 2021 (Nos.)	50,000	25,25,600	26,85,600	-
Vested and exercisable as at 31 March 2021 (Nos.) Remaining contractual life (Weighted Months)	50,000 48	12,62,800 55	71	-

Weighted average exercise price of share during the year ended 31 March 2021: Nil (31 March 2020: ₹ 187.29, 31 March 2019: ₹. Not applicable)

(iii) Dhani Services Limited - Employee Stock Benefit Scheme 2019 ("Scheme") ("DSL-ESBS 2019").

The Scheme has been adopted and approved pursuant to: (a) a resolution of the Board of Directors of the Holding Company at its meeting held on 22 October 2019; and (b) a special resolution of the shareholders' of the Holding Company passed through postal ballot on 4 December 2019, result of which were declared on 5 December 2019.

This Scheme comprises:

- a. Dhani Services Limited Employees Stock Option Plan 2019 ("ESOP Plan 2019")
- b. Dhani Services Limited Employees Stock Purchase Plan 2019 ("ESP Plan 2019")
- c. Dhani Services Limited Stock Appreciation Rights Plan 2019 ("SARs Plan 2019")

In accordance with the Securities and Exchange Board of India (Share Based Employee Benefits) Regulations, 2014 (the "SBEB Regulations"), the Holding Company has set up "Udaan - Employee Welfare Trust" ("Trust") for the purpose of implementation of the Scheme as per the terms of the respective Schemes as aforesaid. The Trust, in compliance with the "SBEB Regulations", is authorised to purchase upto an aggregate of 10,500,000 (One Crore Five lakh) fully paid-up equity shares, being not more than 2% (Two percent) of the fully paid-up equity share capital of the Holding Company as on the date of approval of shareholders, from the secondary market. The Holding Company has appropriated its 10,400,000 fully paid up equity shares purchased by the Trust under the Scheme.

(Formerly known as Indiabulls Consumer Finance Limited)

ANNEXURE V - Summary of significant accounting policies and other explanatory information to Reformatted Standalone Financial Information (All amounts are in Indian Rupees in millions unless stated otherwise)

Employee Stock Option Schemes (continued)

Total options under the Scheme (Nos.) Options granted (Nos.) Vesting period and percentage	DSL-ESBS 2019 1,05,00,000 1,04,00,000 Three years, 33.33% each year
Vesting date	17 th August each year, commencing 17 August 2021
Exercisable period	5 years from each vesting date
Exercise price (₹)	250.00
Outstanding at the beginning of 1 April 2020 (Nos.) Granted during the year (Nos.)	- 1,04,00,000
Forfeited during the year (Nos.)	-
Exercised during the year (Nos.)	-
Expired during the year (Nos.)	-
Surrendered and eligible for re-grant during the year (Nos.)	-
Outstanding as at 31 March 2021 (Nos.)	1,04,00,000
Vested and exercisable as at 31 March 2021 (Nos.)	-
Remaining contractual life (Weighted Months)	77

(iv) Dhani Services Limited - Employee Stock Benefit Scheme 2020 ("Scheme") ("DSL-ESBS 2020").

The Scheme has been adopted and approved pursuant to: (a) a resolution of the Board of Directors of the Holding Company at its meeting held on 23 January 2020; and (b) a special resolution of the shareholders' of the Holding Company passed through postal ballot on 20 March 2020, result of which were declared on 21 March 2020.

- a. Dhani Services Limited Employees Stock Option Plan 2020 ("ESOP Plan 2020")
 b. Dhani Services Limited Employees Stock Purchase Plan 2020 ("ESP Plan 2020")
 c. Dhani Services Limited Stock Appreciation Rights Plan 2020 ("SARs Plan 2020")

In accordance with the Securities and Exchange Board of India (Share Based Employee Benefits) Regulations, 2014 (the "SBEB Regulations"), the Company has set up "Udaan - Employees Welfare Trust" (Trust) for the purpose of implementation of the Scheme as per the terms of the respective Schemes as aforesaid. The Trust, in compliance with the "SBEB Regulations", is authorised to purchase upto an aggregate of 9,300,000 (Ninety Three lakh) fully paid-up equity shares, being not more than 2% (Two percent) of its fully paid-up equity share capital as on the date of approval of shareholders, from the secondary market. The Holding Company has not granted any options/ SARs under the said scheme as at 31 March 2021.

C. Fair Valuation:

The details of the Fair value of the options / SARs as determined by an Independent firm of Chartered Accountants, for the respective plans using the Black-Scholes Merton Option Pricing Model:-

	DSL ESOP - 2008				
	2,00,00,000	97,00,000	5,00,000	8,80,600	
	Options	Options	Options	Options	
1. F. andre andre (5)	17.40	24.15	219.65	254.85	
 Exercise price (₹) 					
2. Expected volatility *	79.00%	42.97%	46.70%	47.15%	
Expected forfeiture percentage on each vesting date	Nil	Nil	Nil	Nil	
4. Option Life (Weighted Average) (in years)	11	6	6	6	
Expected Dividends yield	22.99%	10.82%	1.27%	1.10%	
6. Risk Free Interest rate	6.50%	7.45%	6.54%	7.56%	
7. Fair value of the options (₹)	0.84	4.31	106.31	130.05	

(Formerly known as Indiabulls Consumer Finance Limited)

ANNEXURE V - Summary of significant accounting policies and other explanatory information to Reformatted Standalone Financial Information (All amounts are in Indian Rupees in millions unless stated otherwise)

Note - 58 Employee Stock Option Schemes (continued)

	DSL-ESBS	DSL ESOP - 2009			
	1,04,00,000	20,50,000	95,00,000	1,00,00,000	6,69,400
	SARs	Options	Options	Options	Options
 Exercise price (₹) 	250.00	31.35	16.00	219.65	254.85
2. Expected volatility *	68.45%	48.96%	40.74%	46.70%	47.15%
Expected forfeiture percentage on each vesting	Nil	Nil	Nil	Nil	Nil
4 Option Life (Weighted Average) (in years)	4 Years	10 Years	6 Years	6 Years	6 Years
Expected dividends yield	1.71%	6.86%	16.33%	1.27%	1.10%
Risk free interest rate	4.17%	8.05%	7.45%	6.54%	7.56%
Fair value of the options (₹)	55.49	9.39	1.38	106.31	130.05

^{*} The expected volatility was determined based on historical volatility data.

D. Share based payment expense:

The Company has recognised reversal of Share based payments expense to employees of \ge 1,04.15 Millions (31 March 2020: \ge 1,50.42 Millions, 31 March 2019 Rs. 345.37 Millions) in the statement of Profit and loss for the year ended 31 March 2021 as follows:

	For the year	For the year	For the year
	March 31, 2021	March 31, 2020	March 31, 2020
Share based payments (reversal) / expense (continuing operations)	(104.15)	150.41	345.37
Share based payments expense (discontinued operations)			
	(104.15)	150.41	345.37

(Formerly known as Indiabulls Consumer Finance Limited)

ANNEXURE V - Summary of significant accounting policies and other explanatory information to Reformatted Standalone Financial Information (All amounts are in Indian Rupees in millions unless stated otherwise)

Note - 59
As at 31 March 2021, there were no dues required to be credited to the Investor Education and Protection Fund under Section 124(5) of the Act. (31 March 2020: ₹ Nil, 31 March 2019: NIL).

In terms of our report of even date attached.

For Hem Sandeep & Co Chartered Accountants

Firm's registration no. : 009907N

For and on behalf of the Board of Directors

Pinank Jayant Shah Whole Time Director & Rajeev Lochan Agrawal Ajay Sardana Ajit Kumar Mittal Manish Rustagi Director Chief Financial Officer Company Secretary Partner Chief Executive Officer DIN: 02698115

Membership No.: 089011 DIN: 07859798

Place: New Delhi Place: Mumbai Place: Mumbai Place: Gurugram Place: Gurugram Date: 25 March 2022
DHANI LOANS AND SERVICES LIMITED (Formerly known as Indiabulls Consumer Finance Limited) ANNEXURE VI - Statement of Dividend

Dividend on Equity Shares

Particulars	For the year ended 31 March 2021	For the year ended 31 March 2020	For the year ended 31 March 2019
Equity Share Capital (₹ in million)	611.88	611.88	611.88
Face Value per Equity Share (in ₹)	10.00	10.00	10.00
Interim Dividend on Equity Shares (₹ per Equity Share)	ı	28.25	18.85
Amount of total Dividend on Equity Shares (₹ in million)	-	1,728.56	462.80
Dividend Distribution Tax (₹ in million)	-	355.31	95.13
Rate of Dividend (in %)	-	282.50%	188.50%

Dividend on Preference Shares

Particulars	For the year ended 31 March 2021	For the year ended 31 March 2020	For the year ended 31 March 2019
Preference Share Capital (₹ in million)	=	-	-
Face Value Per Preference Share (in ₹)	=	-	10.00
Interim Dividend on Preference Shares (₹ per Share)	=	-	0.00
Amount of total Dividend on Preference Shares (₹ in million)	=	-	0.00*
Dividend Distribution Tax** (₹ in million)	=	-	0.00*
Rate of Dividend (in %)	1	-	0.001%

^{*}Dividend on preference shares was ₹550 and corporate dividend tax of ₹113 for the financial year ended 31 March 2019.

For and on behalf of the Board of Directors

Pinank Jayant Shah Whole Time Director & Chief Executive Officer

DIN: 07859798

Ajit Kumar Mittal Director DIN: 02698115

Rajeev Lochan Agrawal Chief Financial Officer

Manish Rustagi **Company Secretary**

Place: Mumbai Place: Mumbai Place: Gurugram Place: Gurugram Date: 25 March 2022 Date: 25 March 2022 Date: 25 March 2022 Date: 25 March 2022

Hem Sandeep & Co.

Chartered Accountants

Independent Auditor's Review Report on Review of Unaudited Interim Consolidated Financial Information

To The Board of Directors of
Dhani Loans and Services Limited
(formerly Indiabulls Consumer Finance Limited)
M-62 & 63, First Floor,
Connaught Place,
New Delhi – 110 001, India

Subject: Proposed public issue by Dhani Loans and Services Limited (the "Company" or the "Issuer") of secured redeemable non-convertible debentures of face value of Rs. 1,000 each (the "NCDs"), aggregating up to Rs. 1,000 million ("Base Issue") with an option to retain oversubscription up to Rs. 1,000 million, aggregating up to Rs. 2,000 million ("Issue Size") ("Issue").

Dear Sirs

- 1. At your request, we have reviewed the accompanying Unaudited Interim Consolidated Financial Information of Dhani Loans and Services Limited (formerly Indiabulls Consumer Finance Limited) ("the Company" or "the Holding Company") of the Company and its subsidiaries (collectively referred to as "the Group") (refer Annexure 1 for the list of subsidiaries included in the Statement) for the quarter and nine month period ended December 31, 2021 ("the Statement"), prepared by the management of the Company in the format prescribed and pursuant to the requirements of Regulation 52 of the SEBI (Listing Obligations and Disclosure Requirements) Regulations, 2015 as amended ("Listing Regulations"), in connection with the Issue as approved by the Board of Directors in its meeting dated January 14, 2019 in accordance with the Securities and Exchange Board of India (Issue and Listing of Non-Convertible Securities) Regulations, 2021, as amended (the "SEBI NCS Regulations"), issued by the Securities and Exchange Board of India (the "SEBI"). We have initialled the Statement for identification purposes only.
- 2. This Statement, which is the responsibility of the Holding Company's Management and has been approved by the Bond Issue Committee of the Board of Directors on March 25, 2022, has been prepared in accordance with the recognition and measurement principles laid down in Indian Accounting Standard 34 "Interim Financial Reporting" ("Ind AS 34"), prescribed under Section 133 of the Companies Act, 2013, and other accounting principles generally accepted in India. Our responsibility is to issue a report on the Statement based on our review.
- 3. We conducted our review of the Statement in accordance with the Standard on Review Engagements (SRE) 2410-'Review of Interim Financial Information Performed by the Independent Auditor of the Entity', issued by the Institute of Chartered Accountants of India. This Standard requires that we plan and perform the review to obtain moderate assurance as to whether the Statement is free of material misstatement. A review of

Office: D 118, Saket, New Delhi – 110017 Phone: +91 11 4052 4636 Email: info@hemsandeep.com interim financial information consists of making inquiries, primarily of persons responsible for financial and accounting matters and applying analytical and other review procedures. A review is substantially less in scope than an audit, conducted in accordance with Standards on Auditing and consequently does not enable us to obtain assurance that we would become aware of all significant matters that might be identified in an audit. We do not express an audit opinion.

Emphasis of Matter

- 4. We draw attention to Note 3(a) to the Statement, which describes the effects of uncertainties relating to the COVID 19 pandemic outbreak on the Group's operations, that are dependent upon future developments, and the consequential impact thereof on the impairment assessment of financial assets outstanding as at December 31, 2021. Our conclusion is not modified in respect of this matter.
- 5. In respect of the subsidiary Indiabulls Distribution Services Limited, as reported by the component auditor, we draw attention to Note 3(b) of the accompanying Statement which describes the effects of uncertainties relating to COVID 19 pandemic outbreak on the subsidiary Company's operations, that are dependent upon future developments, and the impact thereof on the subsidiary Company's estimates of impairment of certain financial assets as at December 31, 2021, and that such estimates may be affected by the severity and duration of the pandemic. Our opinion is not modified in respect of this matter.
- 6. In respect of the subsidiary Indiabulls Investment Advisors Limited, as reported by the component auditor, we draw attention to Note 3(c) of the accompanying financial result which describes the effects of uncertainties relating to COVID 19 pandemic outbreak on the subsidiary Company's operations, that are dependent upon future developments, and the impact thereof on the subsidiary Company's estimates of impairment of certain financial assets as at December 31, 2021, and that such estimates may be affected by the severity and duration of the pandemic. Our opinion is not modified in respect of this matter.

Other Matters

- 7. We did not review the interim financial information of four subsidiaries included in the Statement, whose financial information reflects total revenue of Rs. 703.26 millions and Rs. 1,849.26 millions, total net profit/(loss) after tax of Rs. 105.05 millions and Rs. (374.93) millions and total comprehensive income/(loss) of Rs. 105.05 millions and Rs. (378.01) millions for the nine months period ended December 31, 2021 respectively, as considered in the Statement. Such interim financial information has been reviewed by other auditors whose review reports have been furnished by the management, and our conclusion in so far as it relates to the amounts and disclosures included in respect of these subsidiaries is based solely on the review reports of such other auditors. Our conclusion is not modified in respect of this matter with respect to our reliance on the work done by and the reports of the other auditors.
- 8. The comparative financial information of the Group for the year ended March 31, 2021, included in the Statement, was audited by M/s Walker Chandiok & Co. LLP ("the Erstwhile Auditors") who expressed an unmodified opinion on those financial statements vide their report dated June 18, 2021. Our conclusion is not modified in respect of this matter. We have not audited or reviewed any financial statements of the Group as of or for any periods prior to March 31, 2021. Accordingly, we express no

- opinion on the financial position, profit and loss (including other comprehensive income) or cash flows of the Group as of and for any periods prior to March 31, 2021.
- 9. The figures for the quarter ended December 31, 2021 and December 31, 2020 are the balancing figures between reviewed figures in respect of the half year ended September 30, 2021 and September 30, 2020 and the reviewed figures for the year to date period ended December 31, 2021 and the un-audited figures for the year to date period ended December 31, 2020 respectively. The figures for the year-to-date period ended December 31, 2020 have not been audited or reviewed by us and have been included in the Statement solely based on the information provided by the Management of the Company. Our conclusion is not modified in respect of this matter.
- 10. Based on our review conducted as stated above in paragraph 3 above and upon consideration of the review reports of other auditors referred to in paragraph 7 above, nothing has come to our attention that causes us to believe that the accompanying Statement, prepared in accordance with the recognition and measurement principles laid down in aforesaid Indian Accounting Standards and other accounting principles generally accepted in India, contains any material misstatement.
- 11. This report has been issued solely at the request of the Company's management for the purpose of inclusion in Draft Prospectus and the Prospectus in connection with the Issue in accordance with the provisions of the SEBI NCS Regulations, which requires it to submit the report with the accompanying Statement and therefore, it may not be suitable for another purpose and accordingly should not be used, referred to or distributed for any other purpose or to any other party without our prior written consent. Further, we do not accept or assume any liability or any duty of care for any other purpose for which or to any other person to whom this review report is shown or into whose hands it may come without our prior consent in writing.
- 12. We have no responsibility to update this report for events and circumstances occurring after the date of this report.

For Hem Sandeep & Co. Chartered Accountants Firm Registration No. 009907N

Ajay Sardana Partner Membership No. 089011 New Delhi, March 25, 2022 UDIN: 22089011AFXZVC4406 Annexure 1 to the Independent Auditor's Review Report on Unaudited Interim Consolidated Financial Information of Dhani Loans and Services Limited (formerly Indiabulls Consumer Finance Limited) for the quarter and nine months period ended December 31, 2021

List of entities included in the Statement

- 1. Indiabulls Investment Advisors Limited
- 2. Indiabulls Distribution Services Limited
- 3. Transerv Limited (formerly Transerv Private Limited)
- 4. Indiabulls Alternative Investments Limited

(this space has intentionally been left blank)



Dhani Loans and Services Limited (Formerly known as Indiabulls Consumer Finance Limited) (CIN: U74899DL1994PLC062407)

Statement of Unaudited Consolidated Financial Information for the Quarter and Nine-months ended 31st December 2021

	(Amount in ₹ Millions)						
	Statement of Unaudited Consolidated Final	ncial Information for	quarter and nine	months ended 31st	December 2021	•	
]	For quarter ended		For nine m	onths ended	For year ended
	Particulars	31st December	30th September	31st December	31st December	31st December	31st March 2021
	i ai ucuiai s	2021	2021	2020	2021	2020	
		(Refer Note 5)	(Unaudited)	(Refer Note 5)	(Unaudited)	(Unaudited)	(Audited)
1	Revenue from operations						
(i)	Interest income	1,159.13	1,105.39	2,193.91	3,103.98	7,405.52	8,450.44
(ii)	Fees and commission income	2,641.48	1,148.69	613.99	4,300.51	1,152.62	1,730.00
(iii)	Net gain on fair value changes	15.20	55.54	95.47	163.10	223.39	306.45
(iv)	Net gain on derecognition of financial assets	0.14	0.24	(300.68)	0.50	999.16	1,004.55
	Total revenue from operations	3,815.95	2,309.86	2,602.69	7,568.09	9,780.69	11,491.44
2	Other income	119.71	61.07	150.21	204.79	186.42	275.50
3	Total income (1+2)	3,935.66	2,370.93	2,752.90	7,772.88	9,967.11	11,766.94
	Expenses:						
(i)	Finance costs	524.76	661.87	1,143.71	1,983.10	3,613.51	4,585.00
(ii)	Fees and commission expense	316.00	230.13	258.77	799.61	364.03	519.25
(iii)	Impairment on financial assets	607.72	1,002.07	425.70	3,280.96	921.18	1,841.20
(iv)	Employee benefits expenses	737.27	650.29	962.58	2,558.51	2,320.76	3,334.05
(v)	Depreciation and amortisation	196.37	175.26	226.15	536.19	694.78	734.19
(vi)	Other expenses	563.84	665.89	325.60	1,874.77	1,572.62	2,002.20
4	Total expenses	2,945.96	3,385.51	3,342.51	11,033.14	9,486.88	13,015.89
5	Profit/(loss) before tax (3-4)	989.70	(1,014.58)	(589.61)	(3,260.26)	480.23	(1,248.95)
6	Tax expense:						
	a) Current tax	7.87	0.18	285.20	8.47	996.15	420.72
	b) Income tax of earlier years	-	0.02	-	0.02	-	-
	c) Deferred tax charge/(credit)	231.53	(268.69)	(391.11)	(793.42)	(759.11)	(511.41)
	Total tax expense	239.40	(268.49)	(105.91)	(784.93)	237.04	(90.69)
7	Profit/(loss) for the period (5-6)	750.30	(746.09)	(483.70)	(2,475.33)	243.19	(1,158.26)
8	Other comprehensive income						
	(a) Items that will not be reclassified to profit or loss	-	3.76	-	3.76	52.60	60.78
	(b) Income-tax relating to items that will not be reclassified to profit or loss	-	(0.95)	-	(0.95)	(13.24)	(15.30)
	(c) Items that will be reclassified to profit or loss	0.60	(14.70)	(36.00)	(71.40)	(51.90)	
	(d) Income-tax relating to items that will be reclassified to profit or loss	(0.15)	3.70	9.06	17.97	13.06	8.99
	Total other comprehensive income	0.45	(8.19)	(26.94)	(50.62)	0.52	18.77
9	Total comprehensive income for the period (7+8)	750.75	(754.28)	(510.64)		243.71	(1,139.49)

		l	For quarter ended		For nine me	onths ended	For year ended
	Particulars	31st December	30th September	31st December	31st December	31st December	31st March 2021
			2021	2020	2021	2020	
		(Refer Note 5)	(Unaudited)	(Refer Note 5)	(Unaudited)	(Unaudited)	(Audited)
10	Net Profit/(loss) after tax attributable to :-						
	Owners of the Holding Company	741.84	(739.55)	(464.76)	(2,476.45)	255.44	(1,115.91)
	Non controlling interests	8.46	(6.54)	(18.94)	1.12	(12.25)	(42.35)
11	Other comprehensive income attributable to :-						
	Owners of the Holding Company	0.45	(8.19)	(26.94)	(50.62)	0.52	18.77
	Non controlling interests	=	-	-	-	-	-
12	Total comprehensive income attributable to :-						
	Owners of the Holding Company	742.28	(747.74)	(491.69)	(2,527.07)	255.97	(1,097.14)
	Non controlling interests	8.47	(6.54)	(18.94)	1.12	(12.25)	(42.35)
13	Paid-up equity share capital (face value of ₹ 10 each per equity share)	611.88	611.88	611.88	611.88	611.88	611.88
14	Other equity as per Audited Balance Sheet						39,667.51
15	(Loss)/Earnings per share (EPS) (face value of ₹ 10 each per equity share)						
	*(EPS for the Quarter/Nine-Months not annualised)						
	(1) Basic (amount in ₹)	12.12*	-12.09*	-7.60*	-40.47*	4.17*	-18.24
	(2) Diluted (amount in ₹)	11.85*	-12.09*	-7.60*	-40.47*	4.17*	-18.24

Notes to the Unaudited Interim Consolidated Financial Information:

- 1 Dhani Loans and Services Limited (formerly Indiabulls Consumer Finance Limited) ('DLSL', 'the Company', 'the Holding Company') and its subsidiaries are together referred to as 'the Group' in the following notes. These Unaudited Interim consolidated financial Information of the Holding Company for the quarter and nine months ended 31st December 2021 along with the comparitive period have been approved by the Bond Issue Committee of the Board of Directors at their meeting held on 25th March 2022.
- 2 The Unaudited Interim Standalone Financial Information of the Company has been prepared in the format prescribed and pursuant to the requirements of Regulation 52 of the SEBI (Listing Obligations and Disclosure Requirements) Regulations, 2015 as amended ("Listing Regulations"), in connection with the Issue as approved by the Board of Directors in its meeting dated January 14, 2019 in accordance with the Securities and Exchange Board of India (Issue and Listing of Non-Convertible Securities) Regulations, 2021, as amended (the "SEBI NCS Regulations"), issued by the Securities and Exchange Board of India (the "SEBI"). The Stataement has been prepared by the management of the Company in accordance with the recognition and measurement principles laid down in Indian Accounting Standard 34, "Interim Financial Reporting" ("Ind AS 34"), prescribed under section 133 of the Companies Act 2013 ('the Act'), and other recognized accounting practices generally accepted in India. The disclosure and presentation requirements in accordance with Ind-AS have not been complied with since this Statement is prepared solely for the purpose of inclusion in Draft Prospectus and the Prospectus (collectively "the Offer Documents") in connection with Proposed public issue by the Company of secured redeemable non-convertible debentures of face value of ₹ 1,000 each (the "NCDs "). aggregating up to ₹ 1,000 million ("Issue Size") ("Issue"). This Statement has been prepared by the Company's management for the purpose of inclusion in Draft Prospectus and the Prospectus in connection with the Issue in accordance with the provisions of the Securities and Exchange Board of India (Issue and Listing of Non-Convertible Securities) Regulations, 2021, as amended.
- 3 a) Consequent to the outbreak of the COVID-19 pandemic, the Indian Government announced a lockdown in March 2020. Subsequently, the national lockdown was lifted by the Government, but regional lockdowns continue to be implemented in areas with a significant number of COVID-19 cases. The impact of COVID-19, including changes in customer behavior and pandemic fears, as well as restriction of business and individual activities led to significant volatility in global and Indian financial markets and a significant decrease in global and local economic activities. This may lead to a rise in the number of borrower defaults and consequently an increase in corresponding provisions. The extent to which COVID-19 pandemic, including the outbreak in December 2021 due to a new variant, that has significantly increased the number of cases in India, will continue to impact the Holding Company's performance and will depend on ongoing as well as future developments which are highly uncertain, including, among other things, any new information concerning the severity of the COVID-19 pandemic and any action to contain its spread or mitigate its impact whether government-mandated or elected by us.

The Holding Company has recognized provisions as on 31st December 2021 towards its loan assets, based on the information available at this point of time, in accordance with the expected credit loss method. The Holding Company believes that it has considered all the possible impact of the known events arising out of COVID-19 pandemic in the preparation of financial results. However, the impact assessment of COVID-19 is a continuing process given its nature and duration. The Holding Company will continue to monitor any material changes to future economic condition.

The Holding Company's capital and liquidity position remains sufficient and would continue to be the focus area for the Holding Company; accordingly, the Holding Company does not expect a stress on its liquidity situation in the immediate future.

b) In respect of Indiabulls Distribution Services Limited, a subsidiary company, the subsidiary company has assessed the impact of the Covid-19 pandemic on its business operations and financial position and based on its review of current indicators of future economic conditions, the subsidiary company has estimated and recognized expected credit loss on certain financial assets as at 31 December 2021. The impact assessment of COVID-19 is a continuing process given the uncertainties associated with its nature and duration and accordingly the impact may be different from that estimated as at the date of approval of these financial statements. The subsidiary company will continue to monitor any material changes to future economic conditions. However, since the situation is rapidly evolving, its effect on the operations of the subsidiary company may be different from that estimated as at the date of approval of these financial statements. The subsidiary company will continue to closely monitor material changes in markets and future economic conditions.

- c) In respect of Indiabulls Investment Advisors Limited, a subsidiary company, The subsidiary company has assessed the impact of the Covid-19 pandemic on its business operations and financial position and based on its review of current indicators of future economic conditions, the subsidiary company has estimated and recognized expected credit loss on certain financial assets as at 31 December 2021. The impact assessment of COVID-19 is a continuing process given the uncertainties associated with its nature and duration and accordingly the impact may be different from that estimated as at the date of approval of these financial statements. The subsidiary company will continue to monitor any material changes to future economic conditions. However, since the situation is rapidly evolving, its effect on the operations of the subsidiary company may be different from that estimated as at the date of approval of these financial statements. The subsidiary company will continue to closely monitor material changes in markets and future economic conditions.
- 4 The Government of India, Ministry of Finance, vide its notification dated 23rd October 2020, had announced COVID-19 Relief Scheme ("the Scheme") for grant of exgratia payment being difference between compounded interest and simple interest for six months period from 1st March 2020 to 31st August 2020 to eligible borrowers as per the Scheme. The management has credited the differential interest in the borrower accounts in line with the requirement of the Scheme and does not have any impact on the financial results. The Company have received the entire amount from Government of India as on 31st December 2021.
- 5 The figures for the Quarter ended 31st December 2021 and 31st December 2020 are the balancing figures between the reviewed figures for the Nine-Months ended 31st December 2021 and the un-audited figures for 31st December 2020 and the reviewed figures for the Half-year ended 30th September 2021 and 30th September 2020 respectively.
- 6 The Indian Parliament has approved the code on Social Security 2020 which would impact the contributions by the Group towards Provident Funds and Gratuity. The Ministry of Labour and Employment has released draft rules for the code on Social Security, 2020 on 13th November 2020 and has invited suggestions from stakeholders which are under active Considerations by the Ministry. The Group will assess the impact and its evaluation once the subject rules are notified and will give appropriate impact in its financial results in the period in which, the code becomes effective and the related rules to determine the financial impact are published.
- 7 The Bond Issue Committee of the Board of Directors of the Company in its meeting held on 2nd February 2022 approved and allotted 1,905,722 NCDs of face value of ₹1,000 each, aggregating to ₹1,905.72 Millions on Public issue basis.

Particulars	Amount (₹ In Millions)	Date of Issue	Date of	Listing
	(X III MIIIIOIIS)		NSE	BSE
Non-convertible debentures ('NCDs')	1,905.72	2 February 2022	4 February 2022	4 February 2022

8 The Allotment Committee of the Board of Directors of the Company in its meeting held on 16th December 2021 approved and allotted 80,08,178 Redeemable Convertible Preference Shares (RCPS) of face value of ₹10 each (Issue Price-₹765 Per RCPS), aggregating to ₹6,126.26 Millions to its Parent Company namely Dhani Services Limited.

9 Segment results

The Group's operating segments are established on the basis of those components of the group that are evaluated regularly by the Board of Directors (the 'Chief Operating Decision Maker' as defined in Ind AS 108 - 'Operating Segments'), in deciding how to allocate resources and in assessing performance. These have been identified taking into account nature of services, the differing risks and returns and the internal business reporting systems.

	1	For quarter ended		For nine me	onths ended	For the year ended
Particulars	31st December 2021	30th September 2021	31st December 2020	31st December 2021	31st December 2020	31st March 2021
	(Refer Note 5)	(Unaudited)	(Refer Note 5)	(Unaudited)	(Unaudited)	(Audited)
Segment revenue				<u> </u>		
Broking and related activities	198.58	163.42	308.25	522.61	806.43	1,047.28
Financing and related activities	3,638.96	2,195.16	1 ′ 1	7,111.45	8,976.67	10,438.11
Others	3.62	1.41	14.11	9.37	20.89	29.34
Total	3,841.16	2,359.99	2,602.70	7,643.43	9,803.99	11,514.73
Less: Inter segment revenue	(25.20)	(50.14)	-	(75.34)	(23.29)	(23.29
Total revenue from operations	3,815.96	2,309.85	2,602.70	7,568.09	9,780.70	11,491.44
Segment results						
Profit /(loss) before tax and interest expense			!			
Broking and related activities	161.64	(262.15)	122.45	(286.11)	445.45	378.15
Financing and related activities	888.72	(669.63)	(605.49)	(2,751.28)	202.03	(1,343.30
Others	1.10	(0.47)	11.00	2.32	12.13	17.5
Total	1,051.46	(932.25)	(472.04)	(3,035.07)	659.61	(947.65
(i) Less: Interest expense	50.18	72.40	99.79	193.43	125.97	230.19
(ii) (Less)/Add: Other unallocable income / (expenses)	(11.58)	(9.93)	(17.78)	(31.77)	(53.40)	(71.1
Profit/ (Loss) before tax	989.70	(1,014.58)	(589.61)	(3,260.27)	480.23	(1,248.9
Segment assets						
Broking and related activities	8,468.63	8,664.41	12,951.19	8,468.63	12,951.19	9,568.7
Financing and related activities	58,528.73	52,048.68	70,836.69	58,528.73	70,836.69	69,612.0
Unallocable segment assets	4,802.14	5,024.05	3,459.59	4,802.14	3,459.59	3,926.8
Total	71,799.50	65,737.14	87,247.47	71,799.50	87,247.47	83,107.5
Segment liabilities						
Broking and related activities	827.89	1,166.85	2,940.76	827.89	2,940.76	1,882.6
Financing and related activities	25,955.27	26,610.38	41,993.74	25,955.27	41,993.74	40,289.2
Unallocable segment liabilities	5.28	5.26	5.84	5.28	5.84	5.0
Total	26,788.44	27,782.49	44,940.34	26,788.44	44,940.34	42,176.9
Capital employed (segment assets - segment liabilities)						
Broking and related activities	7,640.74	7,497.56	10,010.43	7,640.74	10,010.43	7,686.1
Financing and related activities	32,573.46	25,438.30	28,842.95	32,576.93	28,842.95	29,322.7
Unallocable capital employed	4,796.86	5,018.79	3,453.75	4,796.85	3,453.75	3,921.7
Total	45,011.06	37,954.65	42,307.13	45,014.52	42,307.13	40,930.6

¹⁰ Non-convertible debentures of the Holding Company are secured by way of first ranking pari passu charge on the current assets (including investments) of the Holding Company, both present and future; and on present and future loan assets of the Holding Company, including all monies receivable for the principal amount and interest thereunder to the extent as stated in the information memorandum. Further, the Holding Company has maintained asset cover as stated in the information memorandum.

11 Pursuant to the RBI circular dated 12th November 2021 -"Prudential norms on Income Recognition, Assets Classification and Provisioning Pertaining to Advances- Classifications", the Company has complied with the norms with regard to classification/reclassification of loan assets.

12 Disclosures pursuant to RBI Notification - RBI/DOR/2021-22/86 DOR,STR,REC 51/21.04.048/2021-22 dated 24th September 2021

(a) Details of transfer through assignment in respect of loans not in default during the nine months ended 31 December 2021

Entity	NBFC
Count of Loan accounts Assigned	NIL
Amount (Millions) of Loan accounts Assigned	NIL
Retention of beneficial economic interest (MRR) (Rs. Millions)	NIL
Weighted Average Maturity (Residual Maturity) (Months)	NIL
Weighted Average Holding Period (Months)	NIL
Coverage of tangible security coverage	NIL
Rating-wise distribution of rated loans	NIL

(b) Details of stressed loans transferred during the nine months ended 31 December, 2021

Particulars	To Asset Re	To Asset Reconstruction Companies (ARC)		
Number of accounts	NPA	SMA	Total	
Aggregate principal outstanding of loans transferred (Rs. in Millions)	NIL	NIL	NIL	
Weighted average residual tenor of the loans transferred (in years)	NIL	NIL	NIL	
Net book value of loans transferred (at the time of transfer) (Rs. in Millions)	NIL	NIL	NIL	
Aggregate consideration (Rs. in Millions)	NIL	NIL	NIL	
Additional consideration realized in respect of accounts transferred in earlier years	NIL	NIL	NIL	
Excess provisions reversed to the Profit and Loss Account on account of sale	NIL	NIL	NIL	

(c) The Company has not acquired any stressed loan during nine months ended 31st December 2021

13 Disclosure under RBI Circular No.: RBI/2021-22/31 DOR.STR.REC.11/21.04.048/2021-22 dated 5 May 2021 Resolution Framework - 2.0 (OTR 2):

Description	Rupees in Millions except number of accounts		er of accounts
	Individual Borrowers		Small Business
	Personal Loans	Business Loans	
A) Number of requests received for invoking resolution process under Part A	29	57	-
B) Number of accounts where resolution plan has been implemented under this window	29	57	-
C) Exposure to accounts mentioned at (B) before implementation of the plan	3.77	47.05	-
(D) of (C), aggregate amount of debt that was converted into other securities	-	-	-
E) Additional funding sanctioned, if any, including between invocation of the plan and implementation	-	-	-
F) Increase in provisions on account of the implementation of the resolution plan ^	-	-	-

^ Provision as per IRAC norms

14 Hon'ble Supreme Court, in a public interest litigation (Gajendra Sharma vs Union of India & Anr), vide an interim order dated 3rd September 2020 ('interim order') has directed that accounts classified which were not declared NPA till 31st August 2020 shall not be declared as NPA till further orders. Basis the said interim order, the Holding Company, till 31 December 2020 has not classified any account as NPA, as per regulatory norms, after 31st August 2020 which was not NPA as of 31st August 2020. Such accounts have been classified as stage 3 and provisioned accordingly.

The interim order granted to not declare accounts as NPA stood vacated on March 23, 2021 vide the judgement of the Hon'ble SC in the matter of Small Scale Industrial Manufacturers Association vs. UOI & Ors. and other connected matters. In accordance with the instructions in paragraph 5 of the RBI circular no. RBI/2021-22/17DOR. STR.REC.4/21.04.048/2021-22 dated April 7, 2021, the Holding Company has carried out asset classification of the borrower accounts as per the extant RBI instructions / IRAC norms, without considering any standstill in asset classification and also done staging of the borrower accounts in accordance with ECL model / framework under Ind AS in the financial statements for the nine months ended December 31, 2021 and year ended March 31, 2021.

15 Figures for previous year/period have been regrouped, wherever necessary to make them comparable to current period.

Registered Office: M-62 & 63, First Floor, Connaught Place, New Delhi - 110001

(CIN: U74899DL1994PLC062407)

For and on behalf of Board of Directors

Place : Mumbai

Date: 25th March 2022

Pinank Shah

CEO & Whole Time Director

Hem Sandeep & Co.

Chartered Accountants

Independent Auditor's Review Report on Review of Interim Standalone Financial Information

To The Board of Directors of Dhani Loans and Services Limited (formerly Indiabulls Consumer Finance Limited) New Delhi

Subject: Proposed public issue by Dhani Loans and Services Limited (the "Company" or the "Issuer") of secured redeemable non-convertible debentures of face value of Rs. 1,000 each (the "NCDs"), aggregating up to Rs. 1,000 million ("Base Issue") with an option to retain oversubscription up to Rs. 1,000 million, aggregating up to Rs. 2,000 million ("Issue Size") ("Issue").

Dear Sirs

- 1. At your request, we have reviewed the accompanying Unaudited Interim Standalone Financial Information of Dhani Loans and Services Limited (formerly Indiabulls Consumer Finance Limited) ("the Company") for the quarter and nine months period ended December 31, 2021 ("the Statement"), prepared by the management of the Company in the format prescribed and pursuant to the requirements of Regulation 52 of the SEBI (Listing Obligations and Disclosure Requirements) Regulations, 2015 as amended ("Listing Regulations"), in connection with the Issue as approved by the Board of Directors in its meeting dated January 14, 2019 in accordance with the Securities and Exchange Board of India (Issue and Listing of Non-Convertible Securities) Regulations, 2021, as amended (the "SEBI NCS Regulations"), issued by the Securities and Exchange Board of India (the "SEBI"). We have initialled the Statement for identification purposes only.
- 2. This Statement is the responsibility of the Company's Management and has been approved by the Bond Issue Committee of the Board of Directors on March 25, 2022 and has been prepared in accordance with the recognition and measurement principles laid down in Indian Accounting Standard 34 "Interim Financial Reporting" ("Ind AS 34"), prescribed under Section 133 of the Companies Act, 2013, and other accounting principles generally accepted in India. Our responsibility is to issue a report on the Statement based on our review.
- 3. We conducted our review of the Statement in accordance with the Standard on Review Engagements (SRE) 2410-'Review of Interim Financial Information Performed by the Independent Auditor of the Entity', issued by the Institute of Chartered Accountants of India. This Standard requires that we plan and perform the review to obtain moderate assurance as to whether the Statement is free of material misstatement. A review of interim financial information consists of making inquiries, primarily of persons responsible for financial and accounting matters and applying analytical and other review procedures. A review is substantially less in scope than an audit, conducted in accordance with Standards on Auditing and consequently does not enable us to obtain assurance that we would become aware of all significant matters that might be identified in an audit. We do not express an audit opinion.

Office: D 118, Saket, New Delhi – 110017 Phone: +91 11 4052 4636 Email: info@hemsandeep.com

Emphasis of Matter

4. We draw attention to Note 4 to the Statement, which describes the effects of uncertainties relating to the COVID – 19 pandemic outbreak on the Company's operations, that are dependent upon future developments, and the impact thereof on the Company's estimates of impairment of loans to customers outstanding as at December 31, 2021 and that such estimates may be affected by the severity and duration of the pandemic and the actual credit loss could be different than that estimated as of the date of the Statement. Our conclusion is not modified in respect of this matter.

Other Matters

- 5. The comparative financial information of the Company for the year ended March 31, 2021, included in the Statement, was audited by M/s Walker Chandiok & Co. LLP ("the Erstwhile Auditors") who expressed an unmodified opinion on those financial statements vide their report dated June 18, 2021. Our conclusion is not modified in respect of this matter. We have not audited or reviewed any financial statements of the Company as of or for any periods prior to March 31, 2021. Accordingly, we express no opinion on the financial position, profit and loss (including other comprehensive income) or cash flows of the Company as of and for any periods prior to March 31, 2021.
- 6. The figures for the quarter ended December 31, 2021 and December 31, 2020 are the balancing figures between reviewed figures in respect of the half year ended September 30, 2021 and September 30, 2020 and the reviewed figures for the year to date period ended December 31, 2021 and the un-audited figures for the year to date period ended December 31, 2020 respectively. The figures for the year-to-date period ended December 31, 2020, for the quarter ended December 31, 2020 have not been audited or reviewed by us and have been included in the Statement solely based on the information provided by the Management of the Company. Our conclusion is not modified in respect of this matter.
- 7. Based on our review conducted as stated in paragraph 3 above, nothing has come to our attention that causes us to believe that the accompanying Statement, prepared in accordance with the recognition and measurement principles laid down in aforesaid Indian Accounting Standards and other accounting principles generally accepted in India, contains any material misstatement.
- 8. This report has been issued solely at the request of the Company's management for the purpose of inclusion in Draft Prospectus and the Prospectus in connection with the Issue in accordance with the provisions of the SEBI NCS Regulations, which requires it to submit the report with the accompanying Statement and therefore, it may not be suitable for another purpose and accordingly should not be used, referred to or distributed for any other purpose or to any other party without our prior written consent. Further, we do not accept or assume any liability or any duty of care for any other purpose for which or to any other person to whom this review report is shown or into whose hands it may come without our prior consent in writing.

(this space has intentionally been left blank)

9. We have no responsibility to update this report for events and circumstances occurring after the date of this report.

For Hem Sandeep & Co. Chartered Accountants Firm Registration No. 009907N

Ajay Sardana Partner Membership No. 089011 New Delhi, March 25, 2022 UDIN: 22089011AFYASQ8750



Dhani Loans and Services Limited

(Formerly known as Indiabulls Consumer Finance Limited)

(CIN: U74899DL1994PLC062407)

Statement of Unaudited Standalone Financial Information for the Quarter and Nine Months ended 31st December 2021

	(Amount in ₹ Millions)							
	Statement of Unudited Standalone Financial Information for the Quarter and Nine Months ended 31st December 2021							
	Particulars	For Quarter ended			For Nine-M	onths ended	For Year ended	
		31st December 2021	30th September 2021	31st December 2020	31st December 2021	31st December 2020	31st March 2021	
		(Refer Note 6)	(Unaudited)	(Refer Note 6)	(Unaudited)	(Unaudited)	(Audited)	
I	Revenue from operations							
(i)	Interest income	1,038.93	985.22	2,061.56	2,741.15	7,082.38	8,008.09	
(ii)	Fees and commission income	2,110.63	562.85	330.68	2,933.42	504.55	836.36	
(iii)	Net gain on fair value changes	14.25	56.48	94.19	162.82	220.01	305.58	
(iv)	Net gain on derecogntion of financial assets	-	-	(300.68)	-	999.16	1,001.78	
	Total revenue from operations	3,163.81	1,604.55	2,185.75	5,837.39	8,806.10	10,151.81	
II	Other income	124.02	70.38	136.25	217.37	378.86	476.87	
Ш	Total income (I+II)	3,287.83	1,674.93	2,322.00	6,054.76	9,184.96	10,628.68	
IV	Expenses							
(i)	Finance costs	474.59	589.47	1,044.03	1,789.68	3,491.82	4,359.09	
(ii)	Impairment on financial Instruments	525.94	520.41	422.60	2,385.96	865.09	1,539.34	
(iii)	Employee Benefits expense	684.73	604.77	750.89	2,415.04	2,066.98	3,034.84	
(iv)	Depreciation, Amortization and Impairment	159.93	138.67	187.62	426.32	572.20	570.72	
(v)	Other expenses	517.48	621.15	316.12	1,772.53	1,443.14	1,822.69	
	Total expenses (IV)	2,362.67	2,474.47	2,721.26	8,789.53	8,439.23	11,326.68	
V	Profit/(Loss) before Exceptional items and tax (III-IV)	925.16	(799.54)	(399.26)	(2,734.77)	745.73	(698.00)	
VI	Exceptional Items	-		-	-	-	-	
VII	Profit/(Loss) before Tax (V-VI)	925.16	(799.54)	(399.26)	(2,734.77)	745.73	(698.00)	
VIII	Tax expense:							
	a) Current tax	-	-	284.26	-	993.50	416.02	
	b) Deferred tax (credit)/charge	261.25	(212.13)	(419.58)	(690.37)	(788.66	(573.05)	
	Net tax expense (VIII)	261.25	(212.13)	(135.32)	(690.37)	204.84	(157.03)	
IX	Profit/(Loss) for the period/year after tax (VII-VIII)	663.91	(587.41)	(263.94)	(2,044.40)	540.89	(540.97)	
X	Other comprehensive income							
	(A) (i) Items that will not be reclassified to Statement of Profit and Loss	-	7.87	0.01	7.87	48.85	55.95	
	(ii) Income tax relating to items that will not be reclassified to statement of Profit or Loss	_	(1.98)	-	(1.98)	(12.29	(14.08)	
	(B) (i) Items that will be reclassified to statement of Profit and Loss	0.60	(14.70)	(36.00)	(71.40)	(51.90	1	
	(ii) Income tax relating to items that will be reclassified to statement of Profit and Loss	(0.15)	3.70	9.06	17.97	13.06	1	
	Total other comprehensive income (X)	0.45	(5.11)	(26.93)	(47.54)	(2.28		
XI	Total comprehensive income for the period/year (IX+X)	664.36	(592.52)	, ,	(2,091.94)	,	(525.82)	

	Particulars	For Quarter ended For Nine-M			onths ended	For Year ended	
		31st December 2021	30th September 2021	31st December 2020	31st December 2021	31st December 2020	31st March 2021
		(Refer Note 6)	(Unaudited)	(Refer Note 6)	(Unaudited)	(Unaudited)	(Audited)
XII	Paid-up equity share capital (face value of ₹ 10 each per equity share)	611.88	611.88	611.88	611.88	611.88	611.88
XIII	Other equity as per Audited Balance Sheet						41,144.91
XIV	(Loss)/earning per share (EPS) (face value of ₹ 10 each per equity share)						
	*(EPS for the Quarter/Nine-Months not annualised)						
	- Basic (amount in ₹)	10.85*	-9.60*	-4.31*	-33.41*	8.84*	-8.84
	- Diluted (amount in ₹)	10.61*	-9.60*	-4.31*	-33.41*	8.84*	-8.84

Notes to the Unaudited Interim Standalone Financial Informations:

- 1 These Unaudited Interim Standalone financial Information of Dhani Loans and Services Limited ("DLSL", "the Company") (Formerly known as Indiabulls Consumer Finance Limited) for the Quarter and Ninemonths ended 31st December 2021 along with the comparative period have been approved by the Bond Issue Committee of the Board of Directors at their meeting held on 25th March 2022.
- 2 The Unaudited Interim Standalone Financial Information of the Company has been prepared in the format prescribed and pursuant to the requirements of Regulations 52 of the SEBI (Listing Obligations and Disclosure Requirements) Regulations, 2015 as amended ("Listing Regulations"), in connection with the Issue as approved by the Board of Directors in its meeting dated January 14, 2019 in accordance with the Securities and Exchange Board of India (Issue and Listing of Non-Convertible Securities) Regulations, 2021, as amended (the "SEBI NCS Regulations"), issued by the Securities and Exchange Board of India (the "SEBI"). The Stataement has been prepared by the management of the Company in accordance with the recognition and measurement principles laid down in Indian Accounting Standard 34, "Interim Financial Reporting" ("Ind AS 34"), prescribed under section 133 of the Companies Act 2013 ('the Act'), and other recognized accounting practices generally accepted in India. The disclosure and presentation requirements in accordance with Ind-AS have not been complied with since this Statement is prepared solely for the purpose of inclusion in Draft Prospectus and the Prospectus (collectively "the Offer Documents") in connection with Proposed public issue by the Company of secured redeemable non-convertible debentures of face value of ₹ 1,000 each (the "NCDs"), aggregating up to ₹ 1,000 million ("Base Issue") with an option to retain oversubscription up to ₹ 1,000 million, aggregating up to ₹ 2,000 million ("Issue Size") ("Issue"). This Statement has been prepared by the Company's management for the purpose of inclusion in Draft Prospectus and the Prospectus in connection with the Issue in accordance with the provisions of the Securities and Exchange Board of India (Issue and Listing of Non-Convertible Securities) Regulations, 2021, as amended.
- 3 The Chief Operating Decision Maker ("CODM") reviews operations and makes allocation of resources at the Company level. Therefore, operations of the Company fall under "finance and allied activities" business only, which is considered to be the only reportable segment in accordance with the provision of Ind AS 108 "Operating Segment".
- 4 Consequent to the outbreak of the COVID-19 pandemic, the Indian Government announced a lockdown in March 2020. Subsequently, the national lockdown was lifted by the Government, but regional lockdowns continue to be implemented in areas with a significant number of COVID-19 cases. The impact of COVID-19, including changes in customer behavior and pandemic fears, as well as restriction of business and individual activities led to significant volatility in global and Indian financial markets and a significant decrease in global and local economic activities. This may lead to a rise in the number of borrower defaults and consequently an increase in corresponding provisions. The extent to which COVID-19 pandemic, including the outbreak in December 2021 due to a new variant, that has significantly increased the number of cases in India, will continue to impact the Company's performance and will depend on ongoing as well as future developments which are highly uncertain, including, among other things, any new information concerning the severity of the COVID-19 pandemic and any action to contain its spread or mitigate its impact whether government-mandated or elected by us.

The Company has recognized provisions as on 31st December 2021 towards its loan assets, based on the information available at this point of time, in accordance with the expected credit loss method. The Company believes that it has considered all the possible impact of the known events arising out of COVID-19 pandemic in the preparation of financial results. However, the impact assessment of COVID-19 is a continuing process given its nature and duration. The Company will continue to monitor any material changes to future economic condition.

The Company's capital and liquidity position remains sufficient and would continue to be the focus area for the Company; accordingly, the Company does not expect a stress on its liquidity situation in the immediate future.

- 5 The Government of India, Ministry of Finance, vide its notification dated 23rd October 2020, had announced COVID-19 Relief Scheme ("the Scheme") for grant of exgratia payment being difference between compounded interest and simple interest for six months period from 1st March 2020 to 31st August 2020 to eligible borrowers as per the Scheme. The management has credited the differential interest in the borrower accounts in line with the requirement of the Scheme and does not have any impact on the financial results. The Company has received the entire amount from Government of India as on 31st March 2021.
- 6 The figures for the Quarter ended 31st December 2021 and 31st December 2020 are the balancing figures between the reviewed figures for the Nine-Months ended 31st December 2021 and the un-audited figures for 31st December 2020 and the reviewed figures for the Half-year ended 30th September 2021 and 30th September 2020 respectively.

- The Indian Parliament has approved the code on Social Security 2020 which would impact the contributions by the Company towards Provident Funds and Gratuity. The Ministry of Labour and Employment has released draft rules for the code on Social Security, 2020 on 13th November 2020 and has invited suggestions from stakeholders which are under active Considerations by the Ministry. The Company will assess the impact and its evaluation once the subject rules are notified and will give appropriate impact in its financial results in the period in which, the code becomes effective and the related rules to determine the financial impact are published.
- 8 Non-convertible debentures are secured by way of first ranking pari passu charge on the current assets (including investments) of the Company, both present and future; and on present and future loan assets of the Company, including all monies receivable for the principal amount and interest thereunder to the extent as stated in the information memorandum. Further, the Company has maintained asset cover as stated in the information memorandum.
- 9 Pursuant to the RBI circular dated 12th November 2021 "Prudential norms on Income Recognition, Assets Classification and Provisioning Pertaining to Advances- Classifications", the Company has complied with the norms with regard to classification/reclassification of loan assets.

10 Disclosures pursuant to RBI Notification - RBI/DOR/2021-22/86 DOR,STR,REC 51/21.04.048/2021-22 dated 24th September 2021

(a) Details of transfer through assignment in respect of loans not in default during the nine months ended 31 December 2021

(a) Details of Malister amongs assignment in respect of loans not in details and into months character 2021		
Entity	NBFC	
Count of Loan accounts Assigned	NIL	
Amount (Millions) of Loan accounts Assigned	NIL	
Retention of beneficial economic interest (MRR) (Rs. Millions)	NIL	
Weighted Average Maturity (Residual Maturity) (Months)	NIL	
Weighted Average Holding Period (Months)	NIL	
Coverage of tangible security coverage	NIL	
Rating-wise distribution of rated loans	NIL	

(b) Details of stressed loans transferred during the nine months ended 31 December, 2021

articulars		To Asset Reconstruction Companies (ARC)			
Number of accounts	NPA	SMA	Total		
Aggregate principal outstanding of loans transferred (Rs. in Millions)	NIL	NIL	NIL		
Weighted average residual tenor of the loans transferred (in years)	NIL	NIL	NIL		
Net book value of loans transferred (at the time of transfer) (Rs. in Millions)	NIL	NIL	NIL		
Aggregate consideration (Rs. in Millions)	NIL	NIL	NIL		
Additional consideration realized in respect of accounts transferred in earlier years	NIL	NIL	NIL		
Excess provisions reversed to the Profit and Loss Account on account of sale	NIL	NIL	NIL		

- (c) The Company has not acquired any stressed loan during nine months ended 31st December 2021
- 11 The Bond Issue Committee of the Board of Directors of the Company in its meeting held on 2nd February 2022 approved and allotted 1,905,722 NCDs of face value of ₹1,000 each, aggregating to ₹1,905.72 Millions on Public issue basis.

Particulars	Amount	Date of Issue	Date of Listing	
	(Rs. In Millions)		NSE	BSE
Non-convertible debentures ('NCDs')	1,905.72	2 February 2022	4 February 2022	4 February 2022

12 The Allotment Committee of the Board of Directors of the in its meeting held on 16th December 2021 approved and allotted 80,08,178 Redeemable Convertible Preference Shares (RCPS) of face value of ₹10 each (Issue Price-₹765 Per RCPS), aggregating to ₹6,126.26 Millions to its Holding Company namely Dhani Services Limited.

13 Disclosure under RBI Circular No. :RBI/2021-22/31 DOR.STR.REC.11/21.04.048/2021-22 dated 5 May 2021 Resolution Framework - 2.0 (OTR 2):

Description		Rupees in Millions except number of accounts			
	Individual Borrowers		Small Business		
	Personal Loans	Business Loans			
A) Number of requests received for invoking resolution process under Part A	29	57	-		
B) Number of accounts where resolution plan has been implemented under this window		57	-		
C) Exposure to accounts mentioned at (B) before implementation of the plan	3.77	47.05	-		
(D) of (C), aggregate amount of debt that was converted into other securities	-	-	-		
E) Additional funding sanctioned, if any, including between invocation of the plan and implementation	-	-	-		
F) Increase in provisions on account of the implementation of the resolution plan ^	-	-	-		

[^] Provision as per IRAC norms

14 Hon'ble Supreme Court, in a public interest litigation (Gajendra Sharma vs Union of India & Anr), vide an interim order dated 3rd September 2020 ('interim order') has directed that accounts classified which were not declared NPA till 31st August 2020 shall not be declared as NPA till further orders. Basis the said interim order, the Company, till 31 December 2020 has not classified any account as NPA, as per regulatory norms, after 31st August 2020 which was not NPA as of 31st August 2020. Such accounts have been classified as stage 3 and provisioned accordingly.

The interim order granted to not declare accounts as NPA stood vacated on March 23, 2021 vide the judgement of the Hon'ble SC in the matter of Small Scale Industrial Manufacturers Association vs. UOI & Ors. and other connected matters. In accordance with the instructions in paragraph 5 of the RBI circular no. RBI/2021-22/17DOR. STR.REC.4/21.04.048/2021-22 dated April 7, 2021, the Company has carried out asset classification of the borrower accounts as per the extant RBI instructions / IRAC norms, without considering any standstill in asset classification and also done staging of the borrower accounts in accordance with ECL model / framework under Ind AS in the financial statements for the nine months ended December 31, 2021 and year ended March 31, 2021.

- 15 The Compliance related to disclosure of certain ratios and other financial information as required under Regulation 52 (4) of the Listing Regulations is made in Appendix 1.
- 16 The Company has, in all material respects, utilised the proceeds of issue of non convertible debt securities as stated in the respective offer documents.
- 17 Figures for previous year/period have been regrouped, wherever necessary to make them comparable to current period.

Registered Office: M-62 & 63, First Floor, Connaught Place, New Delhi - 110001

(CIN: U74899DL1994PLC062407)

For and on behalf of Board of Directors

Place : Mumbai Pinank Shah

Date: 25th March 2022

	ix -1 Dhani Loans and Services Limi	ited
	(Formerly known as Indiabulls Consumer F	
	(CIN: U74899DL1994PLC0624	,
Ado	litional Information in Compliance with the Provisions of Regulation 52(4) of the SEBI (Li	,
	Particulars	As on December 31, 2021
1	Debt Equity Ratio	, , , , , , , , , , , , , , , , , , ,
-	(Loan Funds / Own Funds)	0.38
2	Debt Service Coverage Ratio	Not Applicable, being an NBFC
3	Interest Service Coverage Ratio	Not Applicable, being an NBFC
4	Outstanding Redeemable Preference Shares (quantity and value)	
a.	Quantity	80,08,178 Redeemable Convertible Preference Shares (RCPS)
b.	Value (Rs. In Millions)	₹6,126.26 Millions
5	Capital Redemeption Reserve (Rs. In Millions)	10.00
6	Debenture Redemption Reserve (Rs. In Millions)	
7	Net worth (Rs. in Millions)	46,209.92
8	Net Profit after Tax (Rs. In Millions)	(2,044,40)
9	Earnings per Share (EPS)	
	*(EPS for the nine months not annualised)	
a.	- Basic (amount in ₹)	(33.41)
b.	- Diluted (amount in ₹)	(33.41)
10	Current Ratio	Not Applicable, being an NBFC
11	Long term debt to working capital	Not Applicable, being an NBFC
12	Bad debts to Account receivable ratio	Not Applicable, being an NBFC
13	Current liability ratio	Not Applicable, being an NBFC
14	Total debts to total assets (Debt Securities + Borrowings (Other than Debt Securities) +	0.25
	Subordinated liabilities) / Total Assets	0.25
15	Debtors turnover	Not Applicable, being an NBFC
16	Inventory turnover	Not Applicable, being an NBFC
17	Operating Margin	Not Applicable, being an NBFC
18	Net Profit/(Loss) Margin (Profit after Tax/Total Income)	
a.	For the Quarter ended 31st December 2021	20.19 %
b.	For the Nine-months ended 31st December 2021	(33.77)%
14	Sector specific equivalent ratios, as applicable	
(A)	% of Gross Non Performing Assets (Gross Stage III Loan assets/receivables / Gross loan assets/receivables)	4.96%
(B)	% of Net Non Performing Assets (Gross Stage III Loans- Impairment loss allowance for Stage III)/(Gross Loans-Impairment loss allowance for Stage III)	1.97%
(C)	Provision Coverage Ratio % ("PCR") (Impairment loss allowance for stage III/Gross stage III Loans)	61.57%
(D)	Capital to Risk-weighted Assets Ratio (Calculated as per RBI Guidelines)	67.41%
(E)	Liquidity Coverage Ratio (%) (Regulatory Requirement- 60%)	1579%

MATERIAL DEVELOPMENTS

There have been no material developments since December 31, 2021 till the date of this Draft Prospectus and there have arisen no circumstances that materially or adversely affect the operations, or financial condition or profitability or credit quality of the Company or the value of its assets or its ability to pay its liabilities within the next 12 months except as stated in the section "Financial Information" on page 193.

Our Company, on December 16, 2021, allotted 8,008,178 redeemable convertible preference shares of face value of ₹10 each ("RCPS"), at an issue price of ₹765 per RCPS (including a premium of ₹755 per RCPS), for an aggregate consideration of ₹6,126,256,170, to our Promoter, Dhani Services Limited (formerly Indiabulls Ventures Limited). Subsequently, on March 30, 2022, our Company has redeemed the 8,008,178 RCPS allotted to our Promoter at a redemption price of ₹765 per RCPS.

There has been no material indebtedness incurred by our Company and no Equity Shares has been allotted by our Company since December 31, 2021.

FINANCIAL INDEBTEDNESS

Details of the outstanding borrowings of our Company as on December 31, 2021:

S. No.	Nature of Borrowing	Amount (₹ in million)
1.	Secured Borrowings	17,357.94
2.	Unsecured Borrowings	Nil

Set forth below, is a brief summary of the borrowings by our Company as at December 31, 2021 together with a brief description of certain significant terms of such financing arrangements.

Our Company's secured term loans from banks and financial institutions as on December 31, 2021 amount to ₹12,417.05 million (as per Ind AS).

The details of the secured borrowings are set out below:

Secured Loan Facilities

S. No.	Lender Name	Facility	Sanctioned Amount (₹ i million)	Principal Amount outstanding (as per Ind-AS) (as on December 31, 2021)* (in ₹ million)	Final Maturity Date	urity		Penalty Clause
1.	Punjab and Sind Bank	TL	5,000	2,499.79	September 12, 2022	Equal annual instalments at the end of 48 th and 60 th months after a moratorium of 36 months	prepayment charges	by 0.5% or by increase of spread which comes on account of downgrading of credit risk, whichever is higher
2.	Canara Bank (e. Syndicate Bank)	TL	1,000	312.51	March 18, 2023	Repayable in 16 equal quarterly instalments after a moratorium of 1 year from the date of first release	Nil prepayment charges if prior written notice of 30 days is given,	2% - in case of delay/default in payment of instalment of interest/ other monies on their respective due dates

S. No.	Lender Name	Facility	Sanctioned Amount (₹ in million)	Principal Amount outstanding (as per Ind-AS) (as on December 31, 2021)* (in ₹ million)	Final Maturity Date	Repayment Terms	Prepayment Clause	Penalty Clause
3.	Bank of Baroda (e. Vijay Bank)	TL	3,000	1,498.49	September 28, 2022	Repayable in 2 equal annual instalments after moratorium of 3 years from 1st disbursement	else prepayment penalty of 1% is levied	• 1% - over and above the sanctioned ORI on failure to comply with perfection of security, from the date of default till the date of perfection of security Penal interest at applicable rates for the following- i) Delay in submission of stock statements ii) Non-submission of audited balance sheet, FFR, review/renewal data within stipulated time iii) Non-obtention of external credit risk rating from agency approved by RBI
4.	Indian Overseas Bank	TL	3,000	1,497.97	September 29, 2022	Equal annual installments at the end of 48 th and 60 th months after a moratorium of 36 months	Concessional interest rate to be withdrawn and 1% will be levied in case of takeover by another bank	 1% - if audited financials and certified stock statement are not submitted within stipulated time 2% - any non-compliance of sanction terms and conditions

S. No.	Lender Name	Facility	Sanctioned Amount (₹ in million)	Principal Amount outstanding (as per Ind-AS) (as on December 31, 2021)* (in ₹ million)	Final Maturity Date	Repayment Terms	Prepayment Clause	Penalty Clause
								 2% - non-perfection of security and obtention of NOC from all other lenders within stipulated time
5.	Union Bank of India	TL	1,500	1,498.87	June 18, 2023	Repayable in 2 annual instalments after moratorium of 3 years from 1st disbursement	Nil prepayment charges if paid within 30 days after each reset date else prepayment charge of 1% in case the prepayment is done on any other dates	2% - in case of any delay/default in payment of instalment of principal/ interest/ other monies on their respective due dates
6.	South Indian Bank Limited	TL	750	498.28	December 13, 2023	Principal to be repaid in 3 equal instalments of ₹250 million at the end of 3 rd , 4 th and 5 th year after a repayment holiday of 2 years	Prepayment is not allowed during the holiday period of 2 years after which prepayment charges would be nil if prepaid with 30 days' notice, else 1% penal	2% - defaults and non- compliances of any of the sanction stipulations

S. No.	Lender Name	Facility	Sanctioned Amount (₹ in million)	Principal Amount outstanding (as per Ind-AS) (as on December 31, 2021)* (in ₹ million)	Final Maturity Date	Repayment Terms	Prepayment Clause	Penalty Clause
							charges will be applicable on the entire outstanding loan amount at the time of prepayment	
7.	National Bank for Agriculture and Rural Development	TL	5,000	521.55	January 31, 2024	Repayable in five years at half yearly rests with ₹ 750 million to be paid for the first six instalments and ₹ 100 million to be paid for the last five instalments	Prepayment may be done by giving 3 days' clear notice and the same will attract prepayment charges as per the rate prevailing on the date of payment	• 1% - for non-submission of NOC from existing lenders for creating charge within 90 days from the date of release of refinance
8.	National Bank for Agriculture and Rural Development	TL	3,640	948.97	July 31, 2024	Repayable in five years at half yearly rests with ₹ 546 million to be paid for the first six instalments and ₹ 72.8 million to be paid for the last five instalments	<u>.</u>	• 1% - for non-submission of NOC from existing lenders for creating charge within 90 days from the date of release of refinance

S. No.	Lender Name	Facility	Sanctioned Amount (₹ in million)	Principal Amount outstanding (as per Ind-AS) (as on December 31, 2021)* (in ₹ million)	Final Maturity Date	Repayment Terms	Prepayment Clause	Penalty Clause
9.	National Bank for	TL	3,000	782.11	July 31, 2024	Repayable in five	the rate prevailing on the date of payment Prepayment	• 1% - for non-submission
	Agriculture and Rural Development					years at half yearly rests with ₹ 450 million to be paid for the first six instalments and ₹ 60 million to be paid for the last five instalments	may be done by giving 3 days' clear notice and the same will attract prepayment charges as per the rate prevailing on the date of payment	of NOC from existing lenders for creating charge within 90 days from the date of release of refinance
10.	National Bank for Agriculture and Rural Development	TL	2,000	1,608.31	December 31, 2024	Repayable in five years in twenty quarterly instalments of ₹ 100 million each	<u>.</u>	• 1% - for non-submission of NOC from existing lenders for creating charge within 90 days from the date of release of refinance
11.	Axis Bank Limited	FD-OD	836	Nil	-	On Demand		• 2% - in the event of non- payment of overdraft/ interest on the amount of overdue amount.

S. No.	Lender Name	Facility	Sanctioned Amount (₹ in million)	Principal Amount outstanding (as per Ind-AS) (as on December 31, 2021)* (in ₹ million)	Final Maturity Date	Repayment Terms	Prepayment Clause	Penalty Clause
12.	HDFC Bank Limited	FD-OD	250	Nil		On Demand		 2% - on overdue amount for the period account remains overdrawn due to irregularities such as non-payment of interest immediately on application, non-payment of instalments, reduction in drawing power/ limit, excess borrowings. 1% - default in complying with terms of sanction within stipulated time from the date of expiry of such time, apart from the withdrawal of facility.
13.	RBL Bank Limited	FD-OD	750	Nil		On Demand		 2% - on occurrence of such events as specified in the agreement or as may be deemed necessary in the bank's sole discretion 2% - non-submission of stock statement or financials, non-perfection of security within permitted timelines, irregularity or any other non-compliance

S. No.		Facility	Sanctioned Amount (₹ in million)	Principal Amount outstanding (as per Ind-AS) (as on December 31, 2021)* (in ₹ million)	Final Maturity Date	Repayment Terms	Prepayment Clause	Penalty Clause
14.	RBL Bank Limited	CC (sublimit of WCDL)	250	Nil		On Demand		 2% - on occurrence of such events as specified in the agreement or as may be deemed necessary in the bank's sole discretion 2% - non-submission of stock statement or financials, non-perfection of security within permitted timelines, irregularity or any other non-compliance
15.	RBL Bank Limited		2,500	750.20		On Demand		 2% - on occurrence of such events as specified in the agreement or as may be deemed necessary in the bank's sole discretion 2% - non-submission of stock statement or financials, non-perfection of security within permitted timelines, irregularity or any other non-compliance
16.	Kotak Mahindra Bank	OD/FD	15	Nil	-	On Demand	-	• Amounts unpaid on due date shall attract interest at 2.00% p.m., compounded monthly.

S. No.	Lender Name	Facility	Sanctioned Amount (₹ in million)	Principal Amount outstanding (as per Ind-AS) (as on December 31, 2021)* (in ₹ million)	Final Maturity Date	Repayment Terms	Prepayment Clause	Penalty Clause
17.	IDFC First Bank	OD/FD	50	Nil	-	On Demand	-	• 2% p.a. plus Applicable Rate of Interest due non- payment of interest/ principal or any other amount on the due date or breach of terms and conditions under the Facility/Loan Agreement and the Sanction Letter.
18.	Bank of Baroda	OD/FD	9	Nil	-	On Demand	-	• Fixed Deposit to be treated as continuing security.
19.	Yes Bank	OD/FD	100	Nil	-	On Demand	-	• Fixed Deposit to be treated as continuing security.

^{*}Includes interest accrued, if any.

Security for above loans:

First pari passu charge on (i) all the current assets (including) investments of our Company, both present and future and (ii) all current and future loan assets of our Company and all monies receivable thereunder. The minimum asset cover required to be maintained by our Company for secured loan facilities mentioned above ranges from 110% to 125%.

Secured Non-Convertible Debentures

Our Company has issued secured redeemable non-convertible debentures of which ₹3,609.77 million (as per Ind AS) is outstanding as of December 31, 2021, the details of which are set forth further below:

Face Value (in ₹)	Amount (₹ in million)
1,000	3,357.66
10,00,000	252.11
Total	3,609.77

Redemption date represents actual maturity and does not consider call/put option, except as stated below:

S. No.	Debenture Name / Series	Description (ISIN)	Tenor (In Days)	Coupon Rate	Amount (In ₹ million)	Date of Allotment	Date of Redemption	Latest Credit Rating
1.	10.40% SECURED RATED LISTED REDEEMABLE NON CONVERTIBLE DEBENTURESSERIES III	INE614X07043	1157	10.40%	327.18	March 08, 2019	May 08, 2022	BWR AA/Stable and CARE A (CWD)
2	10.90% SECURED RATED LISTED REDEEMABLE NON CONVERTIBLE DEBENTURES SERIES IV	INE614X07050	1157	10.90%	823.02	March 08, 2019	May 08, 2022	BWR AA/Stable and CARE A (CWD)
3	SECURED RATED LISTED REDEEMABLE NON CONVERTIBLE DEBENTURES SERIES V	INE614X07068	1157	10.90%	315.26	March 08, 2019	May 08, 2022	BWR AA/Stable and CARE A (CWD)
4	9.95% SECURED LISTED REDEEMABLE NON	INE614X07159	1096	9.95%	122.96	June 27, 2019	June 27, 2022	BWR AA/Stable and CARE A (CWD)

S. No.	Debenture Name / Series	Description (ISIN)	Tenor (In Days)	Coupon Rate	Amount (In ₹ million)	Date of Allotment	Date of Redemption	Latest Credit Rating
	CONVERTIBLE DEBENTURE SERIES IV							
5	10.41% SECURED LISTED REDEEMABLE NON CONVERTIBLE DEBENTURE SERIES V	INE614X07167	1096	10.41%	127.74	June 27, 2019	June 27, 2022	BWR AA/Stable and CARE A (CWD)
6	SECURED LISTED REDEEMABLE NON CONVERTIBLE DEBENTURE SERIES VI	INE614X07175	1096	10.40%	54.46	June 27, 2019	June 27, 2022	BWR AA/Stable and CARE A (CWD)
7	9.81% SECURED LISTED REDEEMABLE NON CONVERTIBLE DEBENTURE.	INE614X07241	1096	9.81%	29.87	September 06, 2019	September 06, 2022	BWR AA/Stable and CARE A (CWD)
8	10.27% SECURED LISTED REDEEMABLE NON CONVERTIBLE DEBENTURE SERIES V	INE614X07258	1096	10.27%	23.18	September 06, 2019	September 06, 2022	BWR AA/Stable and CARE A (CWD)

S. No.	Debenture Name / Series	Description (ISIN)	Tenor (In Days)	Coupon Rate	Amount (In ₹ million)	Date of Allotment	Date of Redemption	Latest Credit Rating
9	SECURED LISTED REDEEMABLE NON CONVERTIBLE DEBENTURE. SECURED LISTED REDEEMABLE NON CONVERTIBLE DEBENTURE. SERIES VI	INE614X07266	1096	10.25%	10.70	September 06, 2019	September 06, 2022	BWR AA/Stable and CARE A (CWD)
10	10.50% SECURED RATED LISTED REDEEMABLE NON CONVERTIBLE DEBENTURES SERIES VI	INE614X07076	1827	10.50%	470.55	March 08, 2019	March 08, 2024	BWR AA/Stable and CARE A (CWD)
11	11% SECURED RATED LISTED REDEEMABLE NON CONVERTIBLE DEBENTURES SERIES VII	INE614X07084	1827	11.00%	282.75	March 08, 2019	March 08, 2024	BWR AA/Stable and CARE A (CWD)
12	SECURED RATED LISTED REDEEMABLE NON CONVERTIBLE DEBENTURES SERIES VIII	INE614X07092	1827	11.00%	258.56	March 08, 2019	March 08, 2024	BWR AA/Stable and CARE A (CWD)
13	10.13% SECURED LISTED REDEEMABLE NON	INE614X07183	1827	10.13%	152.38	June 27, 2019	June 27, 2024	BWR AA/Stable and CARE A (CWD)

S. No.	Debenture Name / Series	Description (ISIN)	Tenor (In Days)	Coupon Rate	Amount (In ₹ million)	Date of Allotment	Date of Redemption	Latest Credit Rating
	CONVERTIBLE DEBENTURE SERIES VII							
14	10.61% SECURED LISTED REDEEMABLE NON CONVERTIBLE DEBENTURE SERIES VIII	INE614X07191	1827	10.61%	131.52	June 27, 2019	June 27, 2024	BWR AA/Stable and CARE A (CWD)
15	SECURED LISTED REDEEMABLE NON CONVERTIBLE DEBENTURE SERIES IX	INE614X07209	1827	10.60%	55.23	June 27, 2019	June 27, 2024	BWR AA/Stable and CARE A (CWD)
16	10.04% SECURED LISTED REDEEMABLE NON CONVERTIBLE DEBENTURE SERIES VII	INE614X07274	1827	10.04%	37.95	September 06, 2019	September 06, 2024	BWR AA/Stable and CARE A (CWD)
17	10.52% SECURED LISTED REDEEMABLE NON CONVERTIBLE DEBENTURE SERIES VIII	INE614X07282	1827	10.52%	121.37	September 06, 2019	September 06, 2024	BWR AA/Stable and CARE A (CWD)

S. No.	Debenture Name / Series	Description (ISIN)	Tenor (In Days)	Coupon Rate	Amount (In ₹ million)	Date of Allotment	Date of Redemption	Latest Credit Rating
18	SECURED LISTED REDEEMABLE NON CONVERTIBLE DEBENTURE SERIES IX	INE614X07290	1827	10.50%	12.98	September 06, 2019	September 06, 2024	BWR AA/Stable and CARE A (CWD)
19	9.50% SECURED RATED LISTED NON CONVERTIBLE REDEEMABLE DEBENTURE	INE614X07316	546	9.50%	252.11	November 17, 2020	May 17, 2022	BWR AA/Stable
		Total			3,609.77			

Security for Secured Non-Convertible Debentures:

The secured redeemable non-convertible debenture is secured by a first ranking pari-passu charge on the current assets (including investments) of our Company, both present and future; and on present and future loan assets of our Company, including all monies receivable for the principal amount and interest thereon. The minimum asset cover required to be maintained by our Company for the secured NCD is 1.00 time.

Penalty Clause for all Secured Non-Convertible Debentures

Penalty clause applicable to all secured non-convertible debentures - (i) In case of default in payment of interest and/or principal redemption on the due dates, additional interest of at least 2% per annum over the coupon rate shall be payable by our Company for the defaulting period; and (ii) Fails to create security within the stipulated time, penal interest at the rate of 2% shall be payable by our Company.

Details of Unsecured Loan Facilities:

Subordinated Debt

Nil

Perpetual Debt

Nil

Commercial Papers

The total face value of commercial papers outstanding as on December 31, 2021, is nil.

Details of corporate guarantees:

The amount of corporate guarantees issued by our Company for securitization transactions/ assignment with different assignee as on December 31, 2021 is nil.

As on December 31, 2021, the amount of corporate guarantee issued by our Company in favour of its subsidiaries, joint venture entity, group companies, etc. is nil.

Details of any other contingent liabilities as on March 31, 2021 including amount and nature of liability.

Our contingent liabilities amounted to Rs. 15.18 million in respect of direct tax litigations on a consolidated basis as at March 31, 2021.

Inter-Corporate Deposits:

Our Company has not borrowed any amount by way of inter-corporate deposits as on December 31, 2021.

Inter-Corporate Loans:

Our Company has not borrowed any amount by way of demand loans under the same management as on December 31, 2021.

Loan from Directors and Relatives of Directors:

Our Company has not raised any loan from directors and relatives of directors as on December 31, 2021.

Restrictive Covenants under our Financing Arrangements:

Many of our financing arrangements include various restrictive conditions and covenants restricting certain corporate actions and our Company is required to take the prior approval of the lenders before carrying out such activities. For instance, our Company, inter alia, is required to obtain the prior written consent in the following:

- 1. To create or permit to submit any charge, pledge, lien or other encumbrances over the receivables in favour of any other party/person;
- 2. To transfer, encumber, charge, pledge, hypothecate or mortgage the receivables in respect of the identified loans;

- 3. To undertake any guarantee obligation on behalf of any other company (including group companies) if the Company is in breach of any of the terms and conditions mentioned in the financing agreement;
- 4. To change or in way alter the capital structure of the borrowing concern;
- 5. Effect any scheme of amalgamation or reconstitution;
- 6. Implement a new scheme or expansion or take up an allied line of business or manufacture;
- 7. Enlarge the scope of the other manufacturing/trading activities, if any;
- 8. Withdraw or allow to be withdrawn any moneys brought in by the promoters and directors or relatives and friends of the promoters or directors;
- 9. Invest any funds by way of deposits, or loans or in share capital of any other concern (including subsidiaries) so long as any money is due;
- 10. To change its constitution, more particularly change in promoter, directors or in the core management team or any merger/acquisition/amalgamation;
- 11. To induct or continue with a person as a director, promoter or partner of the Company who is also a director, promoter or partner of a company that has been identified as a willful defaulter by the RBI;
- 12. To undertake any new project/ any further expansion or acquire fixed assets;
- 13. To obtain any fund bases/non fund bases credit facility from any financial institution or any other source;
- 14. To effect any change in Company's capital structure or business;
- 15. To undertake any investment activity within group companies;
- 16. To enter into any scheme of expansion programme or take up any new activities;
- 17. To invest or lend money except in the ordinary course of business or act as surety or guarantor;
- 18. To lease out or dispose of the building/ machinery/ vehicle/ other assets or any part of the building/ machinery/ vehicle/ other assets mortgaged/ hypothecated or shift of plant and machinery/ vehicle/ other assets to any other place;
- 19. To transfer, encumber, charge, alienate its movable/immovable assets (both present and future) in any manner whatsoever which materially or substantially affect the business or interest and other money, etc.;
- 20. To enter into borrowing arrangement either secured or unsecured with any other bank, financial institution, company or otherwise accept deposit;
- 21. To permit any merger, consolidation, scheme or arrangement or compromise with its creditors or shareholders or effect any scheme of amalgamation or reconstruction;
- 22. Implement any scheme of expansion/ diversification/ modernisation other than incurring routine capital expenditure;
- 23. Make any investments by way of share capital, or debentures or loan or to place deposits with any concern except giving trade credits;
- 24. Revalue its assets at any time;
- 25. Permit any transfer of the controlling interest of promoters/ directors/ partners or make drastic change in the management set up;
- 26. To grant any loans to promoters/ directors/ associates and other group companies;
- 27. Enter into contractual obligations of long term nature or affecting the borrower's financial position to any significant extent;
- 28. Increase the remuneration of directors/ partners whether by way of salary, commission, perquisite, sitting fees, etc. or make any change in the existing practice with regard to payment of remuneration, salary, perquisite, sitting fees, etc.;
- 29. To pay dividend other than out of the current year's earnings after making the due provisions applicable only in the event of default;
- 30. To pay any consideration whether by way of commission, brokerage, fees or any other form to the guarantors for giving their personal/corporate guarantee;
- 31. To make any amendment in our Company's memorandum and articles of association;
- 32. To enter into partnership, profit sharing or royalty agreement or other similar arrangement whereby its income or profits are or might be shared with any other person, firm or company or enter into any management contract or similar arrangement whereby the business and operations of the borrower are managed by any person, firm or company;
- 33. To change the registered office or the location of the borrower; and
- 34. To file any application or initiate any proceedings under the Insolvency and Bankruptcy Code, 2016.

Events of Default under our Financing Arrangements:

Set forth below, is a list of the key events that constitute a default of covenants under our facility agreements for our financing arrangements and also attract a penal interest in some cases. These include, but are not limited to:

- 1. Default in the repayments of the loans by our Company;
- 2. Entering into a composition with its creditors;
- 3. If our Company becomes bankrupt or is adjudicated as insolvent or any insolvency petition is filed against our Company;
- 4. Order or resolution passed for the winding up of our Company, or if a petition or a notice of a meeting to pass such a resolution has been initiated;
- 5. If any of the representations made by our Company in the application for granting credit facilities is found to be misleading, untrue or false;
- 6. If any instalments of the principal money, due in respect of the loans, whether payment is demanded or not, remain unpaid on the due date for payment by our Company;
- 7. Any interest due in respect of the loan remaining unpaid and in arrears after the same have become due;
- 8. Any execution, attachment or distraint being enforced or levied against the whole or any part of our Company's property;
- 9. A receiver being appointed in respect of the whole or any part of the property of our Company;
- 10. Ceasing or threatening to cease the activity/ activities for the purpose for which loans are borrowed or availed;
- 11. The occurrence of any circumstance which is prejudicial to or impairs, imperils or depreciates or is likely to depreciate the value of the security given to the bank by our Company;
- 12. The occurrence of any event or circumstances which would likely or prejudicially or adversely affect in any manner the capacity of our Company to repay our loans;
- 13. Going into liquidation, except for the purpose of amalgamation or reconstruction;
- 14. Cross default:
- 15. Failure on our Company's part to create the security as provided in the respective facility agreement;
- 16. Failure in business:
- 17. Withdrawal or modification of any governmental or regulatory license, approval, permission, authorization or consent required by the Company to perform any of its obligations under the financing agreements;
- 18. Default in perfection of securities;
- 19. Inadequate insurance;
- 20. Misutilization of loan;
- 21. Breach of any financial covenant in the financing agreements;
- 22. Invalidity or unenforceability of the documents of our Company;
- 23. Nationalisation or expropriation of our Company's assets or operations;
- 24. Downgrade in rating below present rating;
- 25. Non-compliance with RBI norms;
- 26. Change in ownership or management control of our Company; and
- 27. Diversion of funds apart from the purpose for which the respective facilities are sanctioned by the banks.

Servicing behaviour on existing debt securities, payment of due interest on due dates on term loans and debt securities:

As on the date of this Draft Prospectus, there has been no rescheduling, default/s and/or delay in payments of interest and principal of any kind of term loans, debt securities and other financial indebtedness including corporate guarantee(s) issued by our Company, in the past 3 years.

Details of any outstanding borrowing taken/ debt securities issued where taken / issued (i) for consideration other than cash, whether in whole or part, (ii) at a premium or discount, or (iii) in pursuance of an option:

There are no outstanding borrowings taken/debt securities issued were taken/issued (i) for consideration other than cash, whether in whole or in part, (ii) at a premium or discount, or (iii) in pursuance of an option as on December 31, 2021.

List of top 10 holders of non-convertible securities in terms of value (on cumulative basis) as on December 31, 2021:

S. No.	Name of Debenture Holder	Amount (In ₹ million)	% of total non- convertible securities outstanding
1.	Bank of India	500.00	14.99
2.	Indian Overseas Bank	250.00	7.50
3.	RSRTC CPF TRUST	100.00	3.0
4.	Krsna Suraj Kalra	30.00	0.90
5.	Girdharilal V Lakhi	25.00	0.75
6.	Dilipkumar Lakhi	25.00	0.75
7.	Shri Bhagwan Trust Committee	12.05	0.36
8.	Shri Swamy Atmanand Dhrmarth	10.15	0.30
9.	Shatrughan Sharma	10.00	0.30
10.	Omam Consultants Private Limited	10.00	0.30
11.	Total	972.20	

Details of rest of the borrowings (if any, including hybrid debt like FCCB, Optionally Convertible Debentures/Preference Shares) as on December 31, 2021:

The total amount of loans and advances from related parties (ICDs) outstanding as on December 31, 2021 is nil.

SECTION VI – LEGAL AND OTHER INFORMATION OUTSTANDING LITIGATIONS AND DEFAULTS

Our Company, Subsidiaries, Directors, Promoter, and Group Companies are subject to various legal proceedings from time to time, mostly arising in the ordinary course of its business. The legal proceedings are initiated by us and also by customers and other parties. These legal proceedings are primarily in the nature of (a) consumer complaints, (b) petitions pending before appellate authorities, (c) criminal complaints, (d) civil suits, and (e) tax matters. We believe that the number of proceedings which we are involved in is not unusual for a company of our size in the context of doing business in India. Except as disclosed below, there are no outstanding litigations involving our Company, Promoter, Directors, Subsidiaries, Group Companies or any other person, whose outcome would have a material adverse effect on our operations or financial position, or which may affect the Issue or an investor's decision to invest in the Issue.

For the purpose of disclosures in this Draft Prospectus, our Company has considered the following litigation as 'material' litigation:

- all pending proceedings whether civil, arbitral, tax related litigations, or otherwise of our Company, Subsidiaries, Directors (other than proceedings involving our promoter DSL), of value exceeding more than ₹212.57 million; and all pending proceedings whether civil, arbitral, tax related litigations, or otherwise, of DSL, of value exceeding more than ₹272.69 million ("Materiality Threshold"); and
- any other outstanding legal proceeding which is likely to have a material adverse effect on the financial position, profitability, and cash flows of our Company.

Save as disclosed below, there are no:

- 1. outstanding civil or tax proceedings involving the Company, Subsidiaries, Directors and Promoter in which the pecuniary amount involved is in excess of the Materiality Threshold.
- 2. outstanding actions initiated or show-cause notices issued by regulatory authorities such as SEBI or RBI or the Stock Exchanges or ministry of corporate affairs, registrar of companies or any other such similar authorities, involving the Company, its Subsidiaries, Directors and Promoter.
- 3. outstanding criminal proceedings filed by or against the Company, its Subsidiaries, Directors and Promoter.
- 4. *defaults in or non-payment of any statutory dues by the Company.*
- 5. litigations or legal actions pending or taken against the Promoter by a Government department or a statutory body during the last three years immediately preceding the year of this Draft Prospectus.
- 6. inquiries, inspections or investigations initiated or conducted under the Securities laws or Companies Act or any previous companies' law in the last three years immediately preceding the year of issue of this Draft Prospectus against our Company and our Subsidiaries and if there were any prosecutions filed (whether pending or not); fines imposed or compounding of offences done in the last three years immediately preceding the year of this Draft Prospectus for the Company and our Subsidiaries.
- 7. outstanding litigation involving our Company, Subsidiaries, Directors, Promoter, Group Companies or any other person, whose outcome could have material adverse effect on the position of our Company, or which may affect the Issue or an investor's decision to invest in the Issue.
- 8. pending proceedings initiated against our Company for economic offences.
- 9. material frauds committed against our Company in the last three years preceding the date of this Draft Prospectus and actions taken by our Company in this regard.

I. Litigation involving our Company

A. Material Civil proceedings

As on the date of this Draft Prospectus, there are no civil proceedings initiated by or against our Company.

B. Material Tax proceedings

As on the date of this Draft Prospectus, there are no tax proceedings initiated by or against our Company.

C. Criminal cases

Cases instituted by our Company

- 1. Our Company (the "Complainant") filed a criminal complaint under Section 200 of CrPC read with Section 156(3) of the CrPC against Nav Durga Roadlines and certain other persons ("Accused") in the court of Chief Metropolitan Magistrate, Patiala House, New Delhi on July 26, 2018. The complaint was filed for cheating, forgery, criminal breach of trust, causing wrongful loss through conspiracy and criminal intimidation under sections 420, 406, 468, 471, 120 B and 506 of the IPC against all the Accused. Order date, stated, current stage. The Complainant has filed a new First Information Report ("FIR") under Section 154 of the CrPC before the Connaught Place Police Station, New Delhi against the Accused alleging cheating and causing wrongful loss through conspiracy (Section 420/120 of the IPC) on July 20, 2020. The FIR is currently pending for investigation.
- 2. Our Company has filed 15 FIRs against our customers to whom loans were granted by our Company and such customers have defaulted in their respective loan repayment(s) to our Company. These FIRs have been filed in different jurisdictions and are currently pending investigation.

Cases instituted against our Company

As on the date of this Draft Prospectus, there are no criminal proceedings initiated against our Company.

D. Regulatory and Statutory proceedings

As on the date of this Draft Prospectus, there are no regulatory or statutory proceedings initiated against the Company.

E. Consumer cases

There are 29 pending consumer cases against the company in various consumer forums. These cases are currently at different stages of proceedings.

F. Proceedings under Section 138 of Negotiable Instruments Act

Our Company has initiated 51,065 proceedings aggregating to ₹2,250.36 million, against defaulting customers under the Negotiable Instruments Act, 1881. These proceedings are currently pending.

G. Details of acts of material frauds committed against our Company in the last three years, if any, and if so, the actions taken by our Company

There have been instances of fraud, which are inherent in the nature of the business of our Company. However, except as disclosed below, there is no material fraud committed against our Company in the last three years.

Particulars	April 1, 2021 to December 31,	March 31, 2021	March 31, 2020	March 31, 2019	
Nature of	Cheating and	Cheating and	Cheating and	Nil	
Frauds	Forgery	Forgery	Forgery	2711	
Aggregate amount involved (Rs. In millions)	6.84*	1.80	11.77	Nil	
Corrective actions taken by the Company	 Complaint has been filed for legal action to be taken against the fraudster Bureau suppressions initiated to rectify the credit history of a victim 				

^{*}Please note that none of the individual frauds committed against our Company exceeds Rs.0.3 million.

II. Litigation involving our Promoter, DSL

A. Material Civil proceedings

As on the date of this Draft Prospectus, there are no material civil proceedings initiated by or against DSL.

B. Material Tax proceedings

As on the date of this Draft Prospectus, there are no material tax proceedings initiated by or against DSL.

C. Criminal proceedings

- 1. Ms. Piyush Kant Vishwakarma ("**Petitioner**") filed a revision petition dated December 7, 2012, bearing number 3933/2012, before the Hon'ble High Court of Judicature at Allahabad against an order dated September 6, 2012 passed by the Additional Judicial Magistrate, Allahabad which dismissed the complaint dated January 30, 2006 filed by the Petitioner (the "**Complaint**"). The Complaint was filed by the Petitioner under Section 406, 409 418, 420 of the IPC and 200 of the CrPC against, amongst others, an ex-employee of DSL, and DSL, in relation to disagreements regarding certain transactions in his securities trading account. The matter is currently pending adjudication.
- 2. Our Promoter, DSL, in the ordinary course of business, has filed 76 criminal complaints against its clients, under Section 200 of CrPC for offence punishable under Section 420 of IPC at the Patiala House Court, New Delhi. The complaints have been admitted and the proceedings are currently pending.
- 3. Mr. Vinod Kumar Arora (the "Complaint") filed a criminal complaint in February 2008 under Section 200 of CrPC before the Court of the Metropolitan Magistrate, Patiala House Court, New Delhi, against, amongst others, an ex-employee of DSL ("Respondent 1") and DSL (collectively, the "Respondents"), alleging that the Respondents had sold certain securities of the Complainant without the Complainant's consent. An order dated March 11, 2013 was passed by Metropolitan Magistrate, New Delhi summoning the Respondents under Sections 406 and 420 of IPC. Subsequently, the Respondents filed a petition bearing number 3274/2013 on August 12, 2013 before the High Court of Delhi for quashing the Complaint. The matter is currently pending for adjudication and is listed for hearing on May 4, 2022.
- 4. A criminal appeal was filed under Section 378 of CrPC by DSL, against the order dated September 27, 2019 passed by the Hon'ble Court Patiala House, New Delhi to acquit Respondent no. 2 (Vinod Kumar Arora) from the charges under Section 138 of the Negotiable Instruments Act, 1881 in CC no. 46414/2016. The matter is pending adjudication and is listed for hearing on March 31, 2022.

D. Proceedings under Section 138 of Negotiable Instruments Act

Our Promoter, DSL, has initiated 16 proceedings against defaulting customers under the Negotiable Instruments Act, 1881. 14 of such proceedings are still pending.

- E. Other than as mentioned below, there are no litigation or legal action pending or taken by any ministry or department of the government or a statutory authority against DSL during the last three years immediately preceding the year of the issue of this Draft Prospectus and that there have been no direction issued by such ministry or department or statutory authority upon conclusion of such litigation or legal action
- 1. Adjudication proceedings were initiated against DSL pursuant to a show cause notice dated March 31, 2008 issued by SEBI ("Show Cause Notice") to DSL under Rule 4 of SEBI (Procedure for Holding Inquiry and Imposing Penalties by Adjudicating Officer) Rules, 1995. The Show Cause Notice was issued in relation to synchronized reversal trades by DSL in the futures and options segment, during February and March 2005. SEBI disposed of the adjudication proceedings by its order dated April 27, 2018.
- 2. SEBI conducted Inspection of Stock broking/ DP Operations for DSL in December 2019 and communicated its findings thereto via a letter dated April 20, 2020, alleging non-compliance with Clause A (2) and A (5) of Code of Conduct under Schedule II of SEBI (Stock Broker) Regulations, 1992, that speak about exercise of due care and skill and compliance with statutory requirements by a stock broker, and the SEBI circulars dated April 23, 2010 and August 31, 2010 on execution of power of attorney by a client in favour of the stock broker, and Clause 2.2.1 (f) and (g) of SEBI Master Circular SEBI/HO/MIRSD/DOS3/CIR/P/2018/104 dated July 04, 2018 on client due diligence.

The Stock Broking, Depository business and other business related to stock broking of DSL have been transferred to Dhani Stocks Limited, a wholly owned subsidiary of DSL by way of a slump sale, on a going concern basis through a Business Transfer Agreement (BTA) with effect from February 21, 2020 and thereafter the said business of DSL has been carried out/managed by Dhani Stocks Limited. Reply to the SEBI inspection observation was sent to SEBI by Dhani Stocks Limited on May 20, 2020 denying the allegations. Inspection of Stock broking division has been concluded by BSE and BSE vide its letter dated September 7, 2021 issued warning, advised and imposed penalty of Rs 2.02 Lacs on the observed noncompliances. Inspection of DP Operations has been concluded by NSDL and NSDL vide its letter dated September 30, 2021 issued advice and imposed penalty of Rs 50,450/- on the observed non-compliances.

- 3. SEBI has issued a Show Cause Notice dated August 20, 2020 to DSL and its Company Secretary (collectively, the "Noticees") under Section 15 I of Securities and Exchange Board of India, 1992 read with Rule 4(1) of SEBI (Procedure for Holding enquiry and imposing penalty) Rules, 1995 in the matter of Dhani Services Limited, wherein SEBI had provided their observations pursuant to an investigation conducted by them from January 1, 2017 to November 7, 2017. They had observed that there are sufficient grounds to inquire and adjudicate upon the alleged violations of the Minimum Standards for Code of Conduct to Regulate, Monitor and Report Trading by Insiders and the PTI Regulations and accordingly appointed an adjudicating officer by a communication order dated July 17, 2020 and issued this Show Cause Notice to call upon the Noticees to show cause as to why an enquiry should not be held against them. By order dated May 21, 2021 SEBI had imposed a penalty of Rs. 55 Lakhs on DSL and its Company Secretary, against which an appeal has been filed before the Securities Appellate Tribunal ("SAT"). SAT passed an interim order dated July 16, 2021, whereby it was noted that if noticees pays 50% of the penalty, the balance amount will not be recovered during the pendency of the appeal. DSL and its Company Secretary had complied with this conditional order. The appeal is now listed for April 22, 2022.
- 4. NSE had conducted regular inspection of Dhani Services Limited's Stock Broking business for the period January 1, 2017 to December 31, 2017 in the month of March 2018. Pursuant to the said inspection, NSE issued a notice to DSL on August 29, 2018 listing their observations pursuant to the inspection alleging, *inter alia*, violation of Rules 8(1)(f) and 8(3)(f) of the Securities (Contracts) Regulations Rules, 1957 that prohibit members of a stock exchange from engaging in a business other than that of securities or commodities derivatives, either as a principal or employee. DSL provided their reply to the said observations on September 6, 2018 denying the above allegations on the grounds that, *inter alia*, subscribing to equity shares of a subsidiary is different than engaging in the business of the said subsidiary and, therefore, does not amount to violation of either of the above mentioned provisions. NSE replied to the Company's reply on August 5, 2019 asking us to ensure that the non-compliances noted in their inspection do not occur in the future, and to take necessary corrective measures to ensure proper compliance with the relevant rules, bye laws and regulations of NSE and the circulars and directives issued thereunder.
 - 5. Consequent to inspection of the books of accounts and other statutory records of our Promoter from Fiscal 2015 to Fiscal 2017 by the Ministry of Corporate Affairs (MCA), our Promoter had earlier received

preliminary observation letter dated April 5, 2019 ("**Preliminary Findings Letter**"), which was responded by our Promoter on May 6, 2019 ("**Response to Preliminary Findings Letter**"). Pursuant to the Preliminary Findings Letter and the Response to Preliminary Findings Letter, our Promoter and certain of its key managerial personnel ("**KMPs**") received Show Cause Notices ("**SCNs**") from the Registrar of Companies, National Capital Territory of Delhi & Haryana (RoC) for non-compliance of certain provisions/disclosure requirements, which were on account of clerical omissions of certain disclosures of technical nature. Our Promoter and its KMPs, have filed compounding applications/ petitions in response to the SCNs received from RoC. As on the date of this Draft Prospectus, all such applications / petitions have been adjudicated and/or compounded and the compounding fees / penalties levied have been deposited with MCA by our Promoter and its KMPs.

III. Litigation involving Sameer Gehlaut, promoter of our Promoter, DSL

A. Material Civil proceedings

- Citizens Whistle Blower Forum ("CWBF") has filed a writ petition before the Hon'ble High Court of Delhi on September 6, 2017 seeking directions for investigation by the Government Authorities into alleged violations by Indiabulls Housing Finance Ltd. ("IHFL") and Mr. Sameer Gehlaut as its promoter ("Writ Petition"). The Court issued notice in the Writ Petition and has also issued notice to the CWBF on two applications filed by IHFL. One application was for initiation of perjury under Section 340 of CrPC against Prashant Bhushan (authorised representative of CWBF and signatory to the Writ Petition) for having made false statements on oath. The other application sought summary dismissal of the Writ Petition and was filed on September 27, 2019. SEBI has filed its counter affidavit to the Writ Petition on January 6, 2020, wherein it has been stated that there appears to be no specific allegations as far as non-compliance, if any, of the provisions of the SEBI Act, 1992, rules and regulations. SEBI also requested for it to be deleted from the array of parties as it was not the proper and necessary party to the proceedings. MCA, in the Counter Affidavit filed by it on November 28, 2019, has said that out of the five borrower groups pertaining to whom allegations have been made in writ, loan of three groups has already been repaid and the other two are standard accounts. Further, RBI has also filed counter affidavit on February 26, 2020 and has not found any wrongdoing. The matter is currently listed for hearing on April 13, 2022.
- b. Daiichi Sanko Company Limited (through its power of attorney holder Vinay Prakash Singh) ("Petitioner") filed a contempt petition in the Supreme Court of India against Sachin Chaudhary in his capacity as the managing director and CEO of IHFL, Sameer Gehlaut, Gagan Banga and Ashwani Kumar Hooda as the directors of IHFL, and Divyesh Bharat Kumar Shah, Pinank Shah (collectively, "Indiabulls Contemnors"), Malvinder Mohan Singh, Shivinder Mohan Singh, Vivek Singh, Japna Malvinder Singh and Aditi Shivinder Singh alleging wilful disobedience of orders dated August 31, 2017, February 15, 2018, February 23, 2018 and August 11, 2018 passed by the Supreme Court of India (collectively, "SC Orders"). Each of the SC Orders pertained to maintenance of status quo with regard to shareholding of Fortis Healthcare Holding Private Limited ("FHHPL") in Fortis Healthcare Limited ("FHHPL") and accordingly it was alleged by the Petitioner that the transfer of shares of FHL held by FHHPL kept in a depository account with Indiabulls Ventures Limited ("IVL") by use of presigned instruction slips for transfer of shares under various pre-existing loan agreements, to IHFL. Through an order dated December 18, 2019, the Supreme Court of India closed the matter against Indiabulls Contemnors on account of deposit of ₹179.34 million and personal affidavit tendering apology.

Subsequently, through an order dated February 18, 2021, the Supreme Court of India directed each of the noticee banks and financial institution, including IHFL to place on record certain information including basic documents pertaining to loans advanced, nature of securities offered in connection with loan arrangements details of shares of FHL standing in the name of FHHPL sold by such banks/financial institutions from January 2017. IHFL through its affidavit dated February 22, 2021 submitted the required information and documents with the Supreme Court of India. The Supreme Court of India has reserved its orders on the application.

B. Material Tax proceedings

As on the date of this Draft Prospectus, there are no material tax proceedings involving Mr. Sameer Gehlaut.

C. Criminal Proceedings

- a. For details in relation to complaints filed by Raghani Property Holdings Private Limited against Mr. Sameer Gehlaut, please see "- *Litigation involving our Directors*" beginning on page 218.
- Ramesh Kumar Gupta ("Complainant") filed a complaint on September 26, 2006 against Shamsher Singh Ahlawat, Prem Prakash Mirdha, Sameer Gehlaut, Karan Singh, Rajiy Rattan, Saurabh Mittal, Ashwini Omprakash Kumar, in their capacity as the directors of Indiabulls Ventures Limited (erstwhile Indiabulls Securities Limited) ("IVL"), Gagan Banga, our erstwhile director, Amit Jain in his capacity as the company secretary of IVL and other employees of IVL, in Kaithal Police Station alleging commission of offences punishable under Sections 406, 420, 467, 468, 471 and 120-B of the IPC. Subsequently, the Complainant filed a complaint in the Court of Judicial Magistrate, Kaithal (Haryana) ("CMM, Kaithal") against Indiabulls Ventures Limited, Shamsher Singh Ahlawat, Prem Prakash Mirdha, Sameer Gehlaut, Karan Singh, Rajiv Rattan, Saurabh Mittal, Ashwini Omprakash Kumar, Amit Jain, Gagan Banga, our erstwhile director, and other employees of IVL in relation to a dispute regarding alleged unauthorised trading effected in his securities trading account. Through a letter dated October 06, 2006, the allegations were denied on the grounds that (i) Sameer Gehlaut, Ashwini Omprakash Kumar, Shamsher Singh Ahlawat, Prem Prakash Mirdha, Saurabh Mittal, Karan Singh were not directors of IVL; (ii) Rajiv Rattan and Gagan Banga, our erstwhile director, were not involved in the day to day management of the trading in the accounts maintained by IVL; and (iii) Amit Jain was not the company secretary of IVL. We understand that upon completion of the investigation, a closure report has been filed by the police authorities as no cognizable offence has been made out. The matter is currently pending for closure in the CMM, Kaithal.
- c. Lease Plan India Private Limited and another ("Complainants") filed a complaint in the Court of Metropolitan Magistrate, New Delhi ("CMM, New Delhi"), against Store One Retail India Limited ("Store One"), Sameer Gehlaut, Shamsher Singh Ahlawat, Prem Prakash Mirdha, Anil Lepps, Mehul C. Johnson, Aishwarya Katoch, Mukul Bansal and Karan Singh, each impleaded in their capacity as directors of Store One (collectively, "Accused"), alleging the commission of offence punishable under Sections 406, 420 and 120-B of the IPC and seeking issuance of summons to the Accused to face trial and award compensation in terms of Section 357 of CrPC. Additionally, the Complainants filed an application dated April 24, 2012 before the Chief Judicial Magistrate, New Delhi, seeking for directions to be given to the concerned police station to register a first information report. By an order dated March 30, 2017 ("Impugned Order"), the CMM New Delhi dismissed the complaint filed before it. Subsequently, the Complainants have filed an application in the High Court of Delhi, New Delhi ("High Court of Delhi"), seeking quashing the Impugned Order and issue summons to the Accused to face trial for offences under Sections 406, 420 and 120-B the IPC. The matter is currently pending.
- d. Manisha Rajgaria ("Complainant") filed a complaint dated July 19, 2010 before the Chief Judicial Magistrate, South 24 Parganas at Alipore ("CJM, Alipore") against IHFL and Sameer Gehlaut, in his capacity as the erstwhile managing director of IHFL alleging commission of criminal breach of trust punishable under Section 406 of the IPC in relation to certain loan facilities extended by IHFL. The CJM, Alipore took cognizance of the matter and transferred the matter to the Judicial Magistrate, 10th Court, Alipore ("JM, Alipore") for disposal. By an order dated July 29, 2010 ("Impugned Order 1"), the JM, Alipore issued process against Sameer Gehlaut. The matter was last heard on August 13, 2020. Additionally, IHFL has filed an application in the High Court of Calcutta, Criminal Revisional Jurisdiction ("Calcutta High Court") seeking to, inter alia, (i) quash the Impugned Order 1 and the proceedings before the JM, Alipore; and (ii) stay the proceedings before the JM, Alipore. By an order dated June 20, 2011, the Calcutta High Court stayed the proceedings before the JM, Alipore for a period of 10 weeks. The matter is currently ongoing.

The Complainant further filed another complaint dated March 25, 2011 against IHFL, Mr. Sameer Gehlaut in his capacity as the director of IHFL and two of its former directors, Mr. Rajiv Ratan and Mr. Saurabh K Mitthal ("Accused") on grounds of alleged criminal breach of trust punishable under

Section 406 and commission of offenses punishable under Sections 420 and 120B of the IPC in relation for misappropriation of the cheques issued by the Complainant which was encashed by IHFL after the loan account was closed upon due payments made by the Complainant. The CJM, Alipore took cognizance of the matter and transferred the matter to JM, Alipore. By an order dated March 29, 2011 ("Impugned Order 2"), the JM, Alipore issued process against the Accused. Subsequently, IHFL filed an application in the Calcutta High Court seeking to, *inter alia*, (i) quash the Impugned Order 2 and the proceedings before the JM Alipore; and (ii) stay the proceedings before the JM, Alipore. By an order dated May 18, 2011, the Calcutta High Court stayed the proceedings before the JM, Alipore for a period of 8 weeks, which was further extended till disposal of revision petition vide order dated January 22, 2012.

e. Deepak Gupta Education Trust has filed a Revision petition u/s 397 of Cr.PC 1973, against state & Ors. Including Mr. Sameer Gehlaut as Respondent No. 9 Challenging the order dated November 9, 2020 in CC. No. 7193 of 2018 in the matter titled Deepak Gupta Education Trust Vs. State & Ors., wherein the LD. Metropolitan Magistrate, Patiala House Courts, New Delhi dismissed the Application of the petitioner filed U/s 156(3) of CrPC. The Complaint is filed by customer in relation to a residential unit booked by him in group housing project "Indiabulls Enigma" at sector 110 Gurugam. Wherein customer has alleged delay in handing over possession of the unit booked by him. The Revision petition is listed for June 1, 2022.

D. Statutory and Regulatory proceedings

As on the date of this Draft Prospectus, there are no statutory and regulatory proceedings initiated against the promoter of our Promoter, Mr. Sameer Gehlaut.

IV. Litigation involving our Directors

1. Brig. (Retd.) Labh Singh Sitara

A. Material Civil proceedings

As on the date of this Draft Prospectus, there are no material civil proceedings initiated against our director, Brig. (Retd.) Labh Singh Sitara.

B. Material Tax proceedings

2. As on the date of this Draft Prospectus, there are no material tax proceedings involving our director, Mr. Brig. (Retd.) Labh Singh Sitara.

C. Criminal proceedings

a. Raghani Property Holdings Private Limited (the "Complainant"), filed a criminal complaint dated April 19, 2017, under Sections 406, 409, 420 and 506 read with Sections 34 and 120B of the IPC, before the Chief Metropolitan Magistrate, Calcutta ("CMM, Calcutta") against Indiabulls Real Estate Limited, Labh Singh Sitara, Lucina Land Development Limited ("LLDL"), IHFL and the promoter, directors and key managerial persons of IHFL at the time i.e. Mr. Sameer Gehlaut, Mr. Prem Prakash Mirdha, Samesher Singh Ahlawat, Sachin Chaudhary, Ajit Kumar Mittal, Ashwini Omprakash Kumar, Kamlesh Shailesh Chandra Chakraborty, Manjari Ashok Kacker, Justice B P Singh, and our erstwhile director, Mr. Gagan Banga and others (collectively, the "Respondents") in relation to repayment of a loan extended to the Complainant. The Complainant alleged that the Respondents have entered into criminal conspiracy and have cheated the Complainant. The Complainant has also alleged that the Respondents have engaged in unilaterally modifying the terms of the "interest subvention scheme" under which the Complainant had availed loan from our Company to purchase of two apartments at "Indiabulls Greens" situated at Raigad, Maharashtra. The CMM, Calcutta took cognizance of the matter and transferred the matter to the Metropolitan Magistrate, 19th Court, Calcutta ("MM Court, Calcutta") for enquiry and disposal. By an order dated April 25, 2017 ("Impugned Order"), the MM Court, Calcutta issued summons and processes against the Respondents. Subsequently, the Respondents filed a petition in the High Court of Calcutta, Criminal Revisional Jurisdiction ("Calcutta High Court") seeking to (i) quash the Impugned Order and the proceedings before the CMM, Calcutta; and (ii) to stay the proceedings before the MM Court, Calcutta. By an order dated July 5, 2017 ("Stay Order"), the Calcutta High Court granted a stay on proceedings for

six weeks or until further orders with liberty to apply for extension of the stay order. The stay granted through the Stay Order has been periodically extended through orders of the Calcutta High Court and was last extended by the Calcutta High Court on its own motion till September 15, 2021 with liberty to parties to apply for vacation of such order. Application for extension of Stay Order has been filed.

b. Deepak Gupta Education Trust has filed a Revision peititon u/s 397 of Cr.PC 1973, against state & Ors. including Brig. (Retd.) Labh Singh Sitara as Respondent No.8 Challenging the order dated November 09, 2020 in CC. No. 7193 of 2018 in the matter titled Deepak Gupta Eductaion Trust v. State & Ors., wherein the LD. Metropolitan Magistrate, Patiala House Courts, New Delhi dismissed the Application of the petitioner filed U/s 156(3) of CrPC. The Complaint is filed by customer in relation to a residential unit booked by him in group housing project "Indiabulls Enigma" at sector 110 Gurugam. Wherein customer has alleged delay in handing over possession of the unit booked by him. The Revision Petition is listed for June 1, 2022.

D. Statutory and Regulatory proceedings

As on the date of this Draft Prospectus, there are no statutory or regulatory proceedings initiated against our director, Brig. (Retd.) Labh Singh Sitara.

E. Consumer Cases

Ms. Piyali Dey & another (the "Complainant") filed a complaint under Section 17 of the Consumer Protection Act, 1986 before the Hon'ble State Consumer Disputes Redressal Commission, Kolkata, West Bengal, against, amongst others, Vedic Realty Private Limited ("Respondent 1"), Mr. Labh Singh Sitara and our erstwhile director, Mr. Gagan Banga, in the capacity of Directors of IDSL, and IDSL (acting in the capacity of a marketing associate) (the "Respondent") (the "Complaint"). It was alleged by the Complainant that despite the payment of a consideration of ₹20,32,835 ("Consideration") in relation to the purchase of a flat from Respondent 1, there was a delay on part of the Respondent to hand over the possession of the flat. Expecting delay in possession, the Complainant has made a request for cancellation of the booking and refund of amounts paid along with interest. The reply has been filed by IDSL, Mr. Labh Singh Sitara and Mr. Gagan Banga, our erstwhile director, denying the allegations contained in the Complaint and stating that the Respondents were wrongly impleaded as parties in the matter. The matter is listed for hearing on April 29, 2022.

3. Mr. Ajit Kumar Mittal

A. Material Civil proceedings

As on the date of this Draft Prospectus, there are no material civil proceedings involving our director, Mr. Ajit Kumar Mittal.

B. Material Tax proceedings

As on the date of this Draft Prospectus, there are no material tax proceedings involving our director, Mr. Ajit Kumar Mittal.

C. Criminal proceedings

For details in relation to complaint filed by Raghani Property Holdings Private Limited against Mr. Ajit Kumar Mittal, please see "— *Litigation involving our Directors*" beginning on page 218.

D. Statutory and Regulatory proceedings

As on the date of this Draft Prospectus, there are no statutory or regulatory proceedings initiated against our director, Mr. Ajit Kumar Mittal

E. Consumer Cases

Mr. Arveen Nehraw (the "Complainant") filed a consumer complaint on March 29, 2018 (the "Complaint") before the National Consumer Disputes Redressal Commission, New Delhi ("NCDRC")

against Indiabulls Commercial Credit Limited ("ICCL") and Mr. Ajit Kumar Mittal (collectively the "Accused Persons") alleging that the Accused Persons have levied illegal foreclosure charges on the loan availed by the Complainant from them. The Complainant has, in his complaint, prayed for refund of the foreclosure charge along with interest from the date of payment to the date of disposal of the complaint. ICCL filed an application with NCDRC on November 18, 2018 seeking deletion of the name of the Directors from the array of parties to the Complaint. ICCL has also filed with the NCDRC a written statement on December 28, 2018. The matter is now listed for hearing on June 24, 2022, for filing of complainant evidence.

V. Litigation involving our Subsidiaries

1. Indiabulls Distribution Services Limited ("IDSL")

IDSL was impleaded in a writ petition as a party in the capacity of a marketing agent. The petitioner, Sanjay Gajanan Wani ("Petitioner"), had booked one flat in the project being developed by Mahavir Patwa Developers & Construction Pvt. Ltd. ("Developer"). Thereafter, due to the Developer not undertaking constructions on time, the Petitioner decided to cancel the booking. Pursuant to the said cancellation, the Petitioner demanded a refund of the initial deposit made by him, but the Developer failed to refund the said amount to the Petitioner. Aggrieved by such failure, the Petitioner filed a complaint with the Police Station and also filed a writ petition seeking direction for registration of FIR and impleading IDSL in the capacity of a marketing agent. The petition is pending adjudication and next date of hearing is yet to be notified. The Petitioner also filed a consumer complaint against, *inter alia*, the Developer and IDSL, with the State Consumer Disputes Redressal Commission, Maharashtra ("Commission") ("Complaint"), but the Commission *via* order dated December 18, 2019 ruled that the Complaint cannot be admitted against IDSL as there is no complaint of deficiency against them, and therefore only admitted the Complaint against the Developer and its directors.

VI. Litigation involving our Group Companies

1. Dhani Stocks Limited

a. Ms. Manisha Patlankar ("Petitioner/ Applicant") had filed a criminal case bearing number 431 of 2011 under Section 200 of CrPC, before the Court of the Judicial Magistrate, First Class, Kalyan. In the complaint, she alleged, amongst others, that an ex-employee of IBCL had enticed the Petitioner into opening an account with IBCL based on false representations. The petition is pending adjudication and listed on April 1, 2022. She had also initially filed an arbitration claim against Dhani Stocks Limited with MCX, Mumbai, wherein the arbitral award has been passed dismissing the claim of the Applicant.

OTHER REGULATORY AND STATUTORY DISCLOSURES

Authority for the Issue

At the meeting of the Board of Directors of our Company, held on January 14, 2019, the Directors approved the issue of NCDs to the public. Pursuant to such resolution, the present issue through this Draft Prospectus of NCDs of face value of ₹1,000 each for an amount of ₹1,000 million with an option to retain oversubscription of up to ₹1,000 million aggregating up to the ₹2,000 million was approved by the Bond Issue Committee of our Board of Directors in its meeting dated March 30, 2022.

Further, the present borrowing is within the borrowing limits under Section 180(1)(c) of the Companies Act, 2013, duly approved by the Shareholders' vide their resolution passed at their AGM held on September 20, 2018.

Prohibition by SEBI

Our Company, persons in control of our Company and/or our Directors and/or our Promoter and/or our Promoter Group have not been restrained, prohibited or debarred by SEBI from accessing the securities market or dealing in securities and no such order or direction is in force. None of our Directors and/or our Promoter, is a director or promoter of another company which is has been restrained, prohibited, or debarred by SEBI from accessing the securities market or dealing in securities.

Our Company is not in default of payment of interest or repayment of principal amount in respect of non-convertible securities, for a period of more than six-months.

None of our Directors and/or our Promoter have been declared as fugitive economic offenders.

The Company confirms that there are no fines or penalties levied by SEBI or the Stock Exchanges pending to be paid by the Company as on the date of this Draft Prospectus.

Wilful Defaulter

Our Company, our Directors and/or our Promoters have not been categorised as a wilful defaulter by the RBI, ECGC, any government / regulatory authority and/or by any bank or financial institution. None of our whole-time Directors and/or our Promoter, is a whole-time director or promoter of another company which is has been categorised as a wilful defaulter.

Disclaimer Clause of SEBI

IT IS TO BE DISTINCTLY UNDERSTOOD THAT FILINGOF OFFER DOCUMENT TO THE SECURITIES AND EXCHANGE BOARD OF INDIA (SEBI) SHOULD NOT IN ANY WAY BE DEEMED OR CONSTRUED THAT THE SAME HAS BEEN CLEARED OR APPROVED BY SEBI. SEBI DOES NOT TAKE ANY RESPONSIBILITY EITHER FOR THE FINANCIAL SOUNDNESS OF ANY SCHEME OR THE PROJECT FOR WHICH THE ISSUE IS PROPOSED TO BE MADE OR FOR THE CORRECTNESS OF THE STATEMENTS MADE OR OPINIONS EXPRESSED IN THE OFFER DOCUMENT. THE LEAD MANAGERS, EDELWEISS FINANCIAL SERVICES LIMITED AND TRUST INVESTMENT ADVISORS PRIVATE LIMITED HAVE CERTIFIED THAT THE DISCLOSURES MADE IN THE OFFER DOCUMENT ARE GENERALLY ADEQUATE AND ARE IN CONFORMITY WITH THE SEBI (ISSUE AND LISTING OF NON-CONVERTIBLE SECURITIES) REGULATIONS, 2021. THIS REQUIREMENT IS TO FACILITATE INVESTORS TO TAKE AN INFORMED DECISION FOR MAKING INVESTMENT IN THE PROPOSED ISSUE.

Disclaimer Clause of NSE

AS REQUIRED, A COPY OF THIS OFFER DOCUMENT HAS BEEN SUBMITTED TO NATIONAL STOCK EXCHANGE OF INDIA LIMITED (HEREINAFTER REFERRED TO AS NSE). NSE HAS GIVEN *VIDE* ITS LETTER REF.: [•] DATED [•], PERMISSION TO THE ISSUER TO USE THE EXCHANGE'S NAME IN THIS OFFER DOCUMENT AS ONE OF THE STOCK EXCHANGES ON WHICH THIS ISSUER'S SECURITIES ARE PROPOSED TO BE LISTED. THE EXCHANGE HAS SCRUTINIZED THIS DRAFT OFFER DOCUMENT FOR ITS LIMITED INTERNAL PURPOSE OF DECIDING ON THE MATTER OF GRANTING THE AFORESAID PERMISSION TO THIS ISSUER.

IT IS TO BE DISTINCTLY UNDERSTOOD THAT THE AFORESAID PERMISSION GIVEN BY NSE SHOULD NOT IN ANY WAY BE DEEMED OR CONSTRUED THAT THE OFFER DOCUMENT HAS BEEN CLEARED OR APPROVED BY NSE; NOR DOES IT IN ANY MANNER WARRANT, CERTIFY OR ENDORSE THE CORRECTNESS OR COMPLETENESS OF ANY OF THE CONTENTS OF THIS OFFER DOCUMENT; NOR DOES IT WARRANT THAT THIS ISSUER'S SECURITIES WILL BE LISTED OR WILL CONTINUE TO BE LISTED ON THE EXCHANGE; NOR DOES IT TAKE ANY RESPONSIBILITY FOR THE FINANCIAL OR OTHER SOUNDNESS OF THIS ISSUER, ITS PROMOTERS, ITS MANAGEMENT OR ANY SCHEME OR PROJECT OF THIS ISSUER.

EVERY PERSON WHO DESIRES TO APPLY FOR OR OTHERWISE ACQUIRE ANY SECURITIES OF THIS ISSUER MAY DO SO PURSUANT TO INDEPENDENT INQUIRY, INVESTIGATION AND ANALYSIS AND SHALL NOT HAVE ANY CLAIM AGAINST THE EXCHANGE WHATSOEVER BY REASON OF ANY LOSS WHICH MAY BE SUFFERED BY SUCH PERSON CONSEQUENT TO OR IN CONNECTION WITH SUCH SUBSCRIPTION /ACQUISITION WHETHER BY REASON OF ANYTHING STATED OR OMITTED TO BE STATED HEREIN OR ANY OTHER REASON WHATSOEVER.

Disclaimer Clause of BSE

BSE LIMITED HAS GIVEN *VIDE* ITS APPROVAL LETTER DATED [•], PERMISSION TO THIS COMPANY TO USE THE EXCHANGE'S NAME IN THIS OFFER DOCUMENT AS ONE OF THE STOCK EXCHANGES ON WHICH THIS COMPANY'S SECURITIES ARE PROPOSED TO BE LISTED. THE EXCHANGE HAS SCRUTINIZED THIS OFFER DOCUMENT FOR ITS LIMITED INTERNAL PURPOSE OF DECIDING ON THE MATTER OF GRANTING THE AFORESAID PERMISSION TO THIS COMPANY. THE EXCHANGE DOES NOT IN ANY MANNER:

- A. WARRANT, CERTIFY OR ENDORSE THE CORRECTNESS OR COMPLETENESS OF ANY OF THE CONTENTS OF THIS DRAFT OFFER DOCUMENT; OR
- B. WARRANT THAT THIS COMPANY'S SECURITIES WILL BE LISTED OR WILL CONTINUE TO BE LISTED ON THE EXCHANGE; OR
- C. TAKE ANY RESPONSIBILITY FOR THE FINANCIAL OR OTHER SOUNDNESS OF THIS COMPANY, ITS PROMOTER, ITS MANAGEMENT OR ANY SCHEME OR PROJECT OF THIS COMPANY;

AND IT SHOULD NOT FOR ANY REASON BE DEEMED OR CONSTRUED THAT THIS DRAFT OFFER DOCUMENT HAS BEEN CLEARED OR APPROVED BY THE EXCHANGE. EVERY PERSON WHO DESIRES TO APPLY FOR OR OTHERWISE ACQUIRES ANY SECURITIES OF THIS COMPANY MAY DO SO PURSUANT TO INDEPENDENT INQUIRY, INVESTIGATION AND ANALYSIS AND SHALL NOT HAVE ANY CLAIM AGAINST THE EXCHANGE WHATSOEVER BY REASON OF ANY LOSS WHICH MAY BE SUFFERED BY SUCH PERSON CONSEQUENT TO OR IN CONNECTION WITH SUCH SUBSCRIPTION/ACQUISITION WHETHER BY REASON OF ANYTHING STATED OR OMITTED TO BE STATED HEREIN OR FOR ANY OTHER REASON WHATSOEVER.

Disclaimer Clause of the RBI

THE COMPANY IS HAVING A VALID CERTIFICATE OF REGISTRATION DATED AUGUST 21, 2020 BEARING REGISTRATION NO. B-14.00909 ISSUED BY THE RESERVE BANK OF INDIA UNDER SECTION 45 IA OF THE RESERVE BANK OF INDIA ACT, 1934 TO CARRY ON THE ACTIVITIES OF A NBFC. HOWEVER, A COPY OF THIS DRAFT PROSPECTUS HAS NOT BEEN FILED WITH OR SUBMITTED TO THE RESERVE BANK OF INDIA ("RBI"). IT IS DISTINCTLY UNDERSTOOD THAT THIS DRAFT PROSPECTUS SHOULD NOT IN ANY WAY BE DEEMED OR CONSTRUED TO BE APPROVED OR VETTED BY RBI. RBI DOES NOT ACCEPT ANY RESPONSIBILITY OR GUARANTEE ABOUT THE PRESENT POSITION AS TO THE FINANCIAL SOUNDNESS OF THE ISSUER OR FOR THE CORRECTNESS OF ANY OF THE STATEMENTS OR REPRESENTATIONS MADE OR OPINIONS EXPRESSED BY THE ISSUER AND FOR DISCHARGE OF LIABILITY BY THE ISSUER. BY ISSUING THE AFORESAID CERTIFICATE OF REGISTRATION DATED AUGUST 21,

2020 TO THE ISSUER, RBI NEITHER ACCEPTS ANY RESPONSIBILITY NOR GUARANTEE FOR THE PAYMENT OF ANY AMOUNT DUE TO ANY INVESTOR IN RESPECT OF THE PROPOSED NCDS.

Disclaimer Statement of Credit Rating Agency

Disclaimer clause of Infomerics

INFOMERICS RATINGS ARE BASED ON INFORMATION PROVIDED BY THE ISSUER ON AN 'AS IS WHERE IS' BASIS. INFOMERICS CREDIT RATINGS ARE AN OPINION ON THE CREDIT RISK OF THE ISSUE / ISSUER AND NOT A RECOMMENDATION TO BUY, HOLD OR SELL SECURITIES. INFOMERICS RESERVES THE RIGHT TO CHANGE. SUSPEND OR WITHDRAW THE CREDIT RATINGS AT ANY POINT IN TIME. INFOMERICS RATINGS ARE OPINIONS ON FINANCIAL STATEMENTS BASED ON INFORMATION PROVIDED BY THE MANAGEMENT AND INFORMATION OBTAINED FROM SOURCES BELIEVED BY IT TO BE ACCURATE AND RELIABLE. THE CREDIT QUALITY RATINGS ARE NOT RECOMMENDATIONS TO SANCTION, RENEW, DISBURSE OR RECALL THE CONCERNED BANK FACILITIES OR TO BUY, SELL OR HOLD ANY SECURITY. WE, HOWEVER, DO NOT GUARANTEE THE ACCURACY, ADEQUACY OR COMPLETENESS OF ANY INFORMATION WHICH WE ACCEPTED AND PRESUMED TO BE FREE FROM MISSTATEMENT, WHETHER DUE TO ERROR OR FRAUD. WE ARE NOT RESPONSIBLE FOR ANY ERRORS OR OMISSIONS OR FOR THE RESULTS OBTAINED FROM THE USE OF SUCH INFORMATION. MOST ENTITIES WHOSE BANK FACILITIES/INSTRUMENTS ARE RATED BY US HAVE PAID A CREDIT RATING FEE, BASED ON THE AMOUNT AND TYPE OF BANK PARTNERSHIP/PROPRIETARY FACILITIES/INSTRUMENTS. IN CASE OF CONCERNS/ASSOCIATION OF PERSONS (AOPS), THE RATING ASSIGNED BY INFOMERICS IS BASED ON THE CAPITAL DEPLOYED BY THE PARTNERS/PROPRIETOR/ AOPS AND THE FINANCIAL STRENGTH OF THE FIRM AT PRESENT. THE RATING MAY UNDERGO CHANGE IN CASE OF WITHDRAWAL OF CAPITAL OR THE UNSECURED LOANS BROUGHT IN BY THE PARTNERS/PROPRIETOR/ AOPS IN ADDITION TO THE FINANCIAL PERFORMANCE AND OTHER RELEVANT FACTORS.

Disclaimer statement from CRISIL

CRISIL RESEARCH, A DIVISION OF CRISIL LIMITED (CRISIL) HAS TAKEN DUE CARE AND CAUTION IN PREPARING THIS REPORT (REPORT) BASED ON THE INFORMATION OBTAINED BY CRISIL FROM SOURCES WHICH IT CONSIDERS RELIABLE (DATA). HOWEVER, CRISIL DOES NOT GUARANTEE THE ACCURACY, ADEQUACY OR COMPLETENESS OF THE DATA / REPORT AND IS NOT RESPONSIBLE FOR ANY ERRORS OR OMISSIONS OR FOR THE RESULTS OBTAINED FROM THE USE OF DATA / REPORT. THIS REPORT IS NOT A RECOMMENDATION TO INVEST / DISINVEST IN ANY ENTITY COVERED IN THE REPORT AND NO PART OF THIS REPORT SHOULD BE CONSTRUED AS AN EXPERT ADVICE OR INVESTMENT ADVICE OR ANY FORM OF INVESTMENT BANKING WITHIN THE MEANING OF ANY LAW OR REGULATION. CRISIL ESPECIALLY STATES THAT IT HAS NO FINANCIAL LIABILITY WHATSOEVER TO THE SUBSCRIBERS/ USERS/ TRANSMITTERS/ DISTRIBUTORS OF THIS REPORT. WITHOUT LIMITING THE GENERALITY OF THE FOREGOING, NOTHING IN THE REPORT IS TO BE CONSTRUED AS CRISIL PROVIDING OR INTENDING TO PROVIDE ANY SERVICES IN JURISDICTIONS WHERE CRISIL DOES NOT HAVE THE NECESSARY PERMISSION AND/OR REGISTRATION TO CARRY OUT ITS BUSINESS ACTIVITIES IN THIS REGARD. DHANI LOANS AND SERVICES LIMITED WILL BE RESPONSIBLE FOR ENSURING COMPLIANCES AND CONSEQUENCES OF NON-COMPLIANCES FOR USE OF THE REPORT OR PART THEREOF OUTSIDE INDIA. CRISIL RESEARCH OPERATES INDEPENDENTLY OF AND DOES NOT HAVE ACCESS TO INFORMATION OBTAINED BY CRISIL RATINGS LIMITED / CRISIL RISK AND INFRASTRUCTURE SOLUTIONS LTD (CRIS), WHICH MAY, IN THEIR REGULAR OPERATIONS, OBTAIN INFORMATION OF A CONFIDENTIAL NATURE. THE VIEWS EXPRESSED IN THIS REPORT ARE THAT OF CRISIL RESEARCH AND NOT OF CRISIL RATINGS LIMITED / CRIS. NO PART OF THIS REPORT MAY BE PUBLISHED/REPRODUCED IN ANY FORM WITHOUT CRISIL'S PRIOR WRITTEN APPROVAL.

Disclaimer statement from the Issuer

THE ISSUER ACCEPTS NO RESPONSIBILITY FOR STATEMENTS MADE OTHERWISE THAN IN THIS DRAFT PROSPECTUS OR IN ADVERTISEMENT OR ANY OTHER MATERIAL ISSUED BY OR AT THE INSTANCE OF OUR COMPANY AND THAT ANYONE PLACING RELIANCE ON ANY OTHER SOURCE OF INFORMATION WOULD BE DOING SO AT THEIR OWN RISK.

Disclaimer statement from the Lead Managers

THE LEAD MANAGERS ACCEPT NO RESPONSIBILITY FOR STATEMENTS MADE OTHERWISE THAN IN THIS DRAFT PROSPECTUS OR IN ADVERTISEMENT OR ANY OTHER MATERIAL ISSUED BY OR AT THE INSTANCE OF THE COMPANY AND THAT ANYONE PLACING RELIANCE ON ANY OTHER SOURCE OF INFORMATION WOULD BE DOING SO AT THEIR OWN RISK.

Disclaimer in Respect of Jurisdiction

THE ISSUE IS BEING MADE IN INDIA, TO INVESTORS FROM CATEGORY I, CATEGORY II, CATEGORY III AND CATEGORY IV. THIS DRAFT PROSPECTUS AND THE PROSPECTUS WILL NOT, HOWEVER CONSTITUTE AN OFFER TO SELL OR AN INVITATION TO SUBSCRIBE FOR THE NCDS OFFERED HEREBY IN ANY JURISDICTION OTHER THAN INDIA TO ANY PERSON TO WHOM IT IS UNLAWFUL TO MAKE AN OFFER OR INVITATION IN SUCH JURISDICTION. ANY PERSON INTO WHOSE POSSESSION THIS DRAFT PROSPECTUS AND THE PROSPECTUS COMES IS REQUIRED TO INFORM HIMSELF OR HERSELF ABOUT, AND TO OBSERVE, ANY SUCH RESTRICTIONS.

Undertaking by the Issuer

INVESTORS ARE ADVISED TO READ THE RISK FACTORS CAREFULLY BEFORE TAKING AN INVESTMENT DECISION IN THIS ISSUE. FOR TAKING AN INVESTMENT DECISION, INVESTORS MUST RELY ON THEIR OWN EXAMINATION OF THE ISSUER AND THE OFFER INCLUDING THE RISKS INVOLVED. THE NCDs HAVE NOT BEEN RECOMMENDED OR APPROVED BY ANY REGULATORY AUTHORITY IN INDIA, INCLUDING THE SECURITIES AND EXCHANGE BOARD OF INDIA (SEBI) NOR DOES SEBI GUARANTEE THE ACCURACY OR ADEQUACY OF THIS DOCUMENT. SPECIFIC ATTENTION OF INVESTORS IS INVITED TO THE STATEMENT OF THE "RISK FACTORS" CHAPTER ON PAGE 19.

OUR COMPANY, HAVING MADE ALL REASONABLE INQUIRIES, ACCEPTS RESPONSIBILITY FOR, AND CONFIRMS THAT THIS DRAFT PROSPECTUS CONTAINS ALL INFORMATION WITH REGARD TO THE ISSUER AND THE ISSUE, THAT THE INFORMATION CONTAINED IN THIS DRAFT PROSPECTUS IS TRUE AND CORRECT IN ALL MATERIAL ASPECTS AND IS NOT MISLEADING, THAT THE OPINIONS AND INTENTIONS EXPRESSED HEREIN ARE HONESTLY HELD AND THAT THERE ARE NO OTHER FACTS, THE OMISSION OF WHICH MAKE THIS DRAFT PROSPECTUS AS A WHOLE OR ANY OF SUCH INFORMATION OR THE EXPRESSION OF ANY SUCH OPINIONS OR INTENTIONS MISLEADING.

THE COMPANY HAS NO SIDE LETTER WITH ANY DEBT SECURITIES HOLDER EXCEPT THE ONE(S) DISCLOSED IN THIS DRAFT PROSPECTUS. ANY COVENANTS LATER ADDED SHALL BE DISCLOSED ON THE STOCK EXCHANGES WEBSITES.

OUR COMPANY DECLARES THAT NOTHING IN THIS DRAFT PROSPECTUS IS CONTRARY TO THE PROVISIONS OF COMPANIES ACT, 2013 (18 OF 2013), THE SECURITIES CONTRACTS (REGULATION) ACT, 1956 AND THE SECURITIES AND EXCHANGE BOARD OF INDIA ACT, 1992 AND THE RULES AND REGULATIONS MADE THEREUNDER.

Disclosures in accordance with the DT Circular

Debenture Trustee Agreement

Our Company has entered into a Debenture Trustee Agreement with the Debenture Trustee which provides for, inter alia, the following terms and conditions:

- a) The Debenture Trustee has agreed for a lumpsum fee amounting to ₹2,00,000 and annual charges of ₹ 3,00,000 for the services as agreed in terms of the offer letter bearing reference no. 20105/CL/MUM/21-22/DEB/239 dated March 22, 2022
- b) The Debenture Trustee, either through itself or its agents / advisors / consultants, shall carry out requisite diligence to verify the status of encumbrance and valuation of the assets and whether all permissions or consents (if any) as may be required to create the security as stipulated in the Offer Documents and the applicable laws, has been obtained. For the purpose of carrying out the due diligence as required in terms of the applicable laws, the Debenture Trustee, either through itself or its agents/ advisors/ consultants, shall have the power to examine the books of account of the Company and to have the Company's assets inspected by its officers and/or external auditors/ valuers/ consultants/ lawyers/ technical experts/ management consultants appointed by the Debenture Trustee;
- c) Our Company shall provide all assistance to the Debenture Trustee to enable verification from the Registrar of Companies, sub-registrar of assurances (as applicable), CERSAI, depositories, information utility or any other authority, as may be required, where the assets and/or prior encumbrances in relation to the assets proposed to secure the NCDs, whether owned by our Company or any other person, are registered / disclosed;
- d) The Debenture Trustee shall have the power to either independently appoint, or direct our Company to (after consultation with the Debenture Trustee) appoint intermediaries, valuers, chartered accountant firms, practicing company secretaries, consultants, lawyers and other entities in order to assist in the diligence by the Debenture Trustee and the Debenture Trustee shall subsequently form an independent assessment that the assets for creation of security are sufficient to discharge the outstanding amounts on NCDs at all times. All costs, charges, fees and expenses that are associated with and incurred in relation to the diligence as well as preparation of the reports / certificates / documentation, including all out of pocket expenses towards legal or inspection costs, travelling and other costs, shall be solely borne by our Company;
- e) Our Company has undertaken to promptly furnish all and any information as may be required by the Debenture Trustee, including such information as required to be furnished in terms of the applicable laws and the Debenture Trust Deed on a regular basis;
- f) Our Company has agreed that the Issue proceeds shall be kept in the public issue account with a scheduled commercial bank and shall not be utilised by the Company until the Debenture Trust Deed and the relevant security documents are executed and until the listing and trading approval in respect of the NCDs is obtained by our Company; and
- g) The Debenture Trustee, ipso facto does not have the obligations of a borrower or a principal debtor or a guarantor as to the monies paid/invested by investors for the NCDs.

Terms of carrying out due diligence

As per the SEBI Circular "SEBI/HO/MIRSD/CRADT/CIR/P/2020/218 dated November 3, 2020 titled "Creation of Security in issuance of listed debt securities and due diligence by debenture trustee(s)", the Debenture Trustee is required to exercise independent due diligence to ensure that the assets of the Issuer are sufficient to discharge the interest and principal amount with respect to the debt securities of the Issuer at all times. Accordingly, the Debenture Trustee shall exercise due diligence as per the following process, for which our Company has consented to.

- The Debenture Trustee, either through itself or its agents / advisors / consultants, shall carry out requisite diligence to verify the status of encumbrance and valuation of the assets and whether all permissions or consents (if any) as may be required to create the security as stipulated in the offer document /disclosure document / information memorandum / private placement memorandum, have been obtained. For the purpose of carrying out the due diligence as required in terms of the Relevant Laws, the Debenture Trustee, either through itself or its agents /advisors/consultants, shall have the power to examine the books of account of the Company and to have the Company's assets inspected by its officers and/or external auditors / valuers / consultants / lawyers / technical experts / management consultants appointed by the Debenture Trustee.
- b) The Company shall provide all assistance to the Debenture Trustee to enable verification from the Registrar of Companies, Sub-registrar of Assurances (as applicable), CERSAI, depositories, information utility or

any other authority, as may be relevant, where the assets and/or encumbrances in relation to the assets of the Company or any third party security provider are registered / disclosed.

- c) Further, in the event that existing charge holders have provided conditional consent / permissions to the Company to create further charge on the assets, the Debenture Trustee shall also have the power to verify such conditions by reviewing the relevant transaction documents or any other documents executed between existing charge holders and the Company. The Debenture Trustee shall also have the power to intimate the existing charge holders about proposal of creation of further encumbrance and seeking their comments/objections, if any.
- d) Without prejudice to the aforesaid, the Company shall ensure that it provides and procures all information, representations, confirmations and disclosures as may be required in the sole discretion of the Debenture Trustee to carry out the requisite diligence in connection with the issuance and allotment of the Debentures, in accordance with the relevant laws/ applicable law.
- e) The Debenture Trustee shall have the power to either independently appoint or direct the Company to (after consultation with the Debenture Trustee) appoint intermediaries, valuers, chartered accountant firms, practicing company secretaries, consultants, lawyers and other entities in order to assist in the diligence by the Debenture Trustee. All costs, charges, fees and expenses that are associated with and incurred in relation to the diligence as well as preparation of the reports/certificates/documentation, including all out of pocket expenses towards legal or inspection costs, travelling and other costs, shall be solely borne by the Company.

Process of Due Diligence to be carried out by the Debenture Trustee

Due Diligence will be carried out as per SEBI (Debenture Trustees) Regulations, 1993, SEBI NCS Regulations and circulars issued by SEBI from time to time.

Other confirmations

The Debenture Trustee undertakes that the NCDs shall be considered as secured only if the charged asset is registered with sub-registrar and Registrar of Companies or CERSAI or depository, etc., as applicable, or is independently verifiable by the Debenture Trustee.

The Debenture Trustee confirms that they have undertaken the necessary due diligence in accordance with applicable law, including the SEBI (Debenture Trustees) Regulations, 1993, read with the SEBI circulars titled (i) "Creation of Security in issuance of listed debt securities and 'due diligence' by debenture trustee(s)" dated November 3, 2020; and (ii) "Monitoring and Disclosures by Debenture Trustee(s)" dated November 12, 2020.

BEACON TRUSTEESHIP LIMITED HAVE FURNISHED TO STOCK EXCHANGES AND SEBI A DUE DILIGENCE CERTIFICATE DATED MARCH 30, 2022, AS PER THE FORMAT SPECIFIED IN ANNEXURE A OF DT CIRCULAR AND SCHEDULE IV OF SEBI NCS REGULATIONS WHICH READS AS FOLLOWS:

- 1. WE HAVE EXAMINED DOCUMENTS PERTAINING TO THE SAID ISSUE AND OTHER SUCH RELEVANT DOCUMENTS, REPORTS AND CERTIFICATIONS.
- 2. ON THE BASIS OF SUCH EXAMINATION AND OF THE DISCUSSIONS WITH THE ISSUER, ITS DIRECTORS AND OTHER OFFICERS, OTHER AGENCIES AND ON INDEPENDENT VERIFICATION OF THE VARIOUS RELEVANT DOCUMENTS, REPORTS AND CERTIFICATIONS, WE CONFIRM THAT:
- A. THE ISSUER HAS MADE ADEQUATE PROVISIONS FOR AND/OR HAS TAKEN STEPS TO PROVIDE FOR ADEQUATE SECURITY FOR THE DEBT SECURITIES TO BE ISSUED.
- B. THE ISSUER HAS OBTAINED THE PERMISSIONS / CONSENTS NECESSARY FOR CREATING SECURITY ON THE SAID PROPERTY(IES).

- C. THE ISSUER HAS MADE ALL THE RELEVANT DISCLOSURES ABOUT THE SECURITY AND ALSO ITS CONTINUED OBLIGATIONS TOWARDS THE HOLDERS OF DEBT SECURITIES.
- D. ISSUER HAS ADEQUATELY DISCLOSED ALL CONSENTS / PERMISSIONS REQUIRED FOR CREATION OF FURTHER CHARGE ON ASSETS IN OFFER DOCUMENT AND ALL DISCLOSURES MADE IN THE OFFER DOCUMENT WITH RESPECT TO CREATION OF SECURITY ARE IN CONFIRMATION WITH THE CLAUSES OF DEBENTURE TRUSTEE AGREEMENT.
- E. ISSUER HAS DISCLOSED ALL COVENANTS PROPOSED TO BE INCLUDED IN DEBENTURE TRUST DEED (INCLUDING ANY SIDE LETTER, ACCELERATED PAYMENT CLAUSE ETC.), OFFER DOCUMENT AND GIVEN AN UNDERTAKING THAT DEBENTURE TRUST DEED WOULD BE EXECUTED BEFORE FILING OF LISTING APPLICATION.
- F. ISSUER HAS GIVEN AN UNDERTAKING THAT CHARGE SHALL BE CREATED IN FAVOUR OF DEBENTURE TRUSTEE AS PER TERMS OF ISSUE BEFORE FILING OF LISTING APPLICATION.
- G. ALL DISCLOSURES MADE IN DRAFT OFFER DOCUMENT WITH RESPECT TO THE DEBT SECURITIES ARE TRUE, FAIR AND ADEQUATE TO ENABLE THE INVESTORS TO MAKE A WELL-INFORMED DECISION AS TO THE INVESTMENT IN THE PROPOSED ISSUE.

WE HAVE SATISFIED OURSELVES ABOUT THE ABILITY OF THE ISSUER TO SERVICE THE DEBT SECURITIES.

Our Company undertakes that it shall submit the due diligence certificates from Debenture Trustee to the Stock Exchanges and SEBI as per format specified in Annexure A of the DT Circular and Schedule IV of the SEBI NCS Regulations.

Our Company and the Debenture Trustee will execute a Debenture Trust Deed specifying, *inter alia*, the powers, authorities and obligations of the Debenture Trustee and the Company, as per SEBI regulations applicable for the proposed NCD Issue.

Track record of past public issues handled by the Lead Managers

The track record of past issues handled by the Lead Managers, as required by SEBI circular number CIR/MIRSD/1/2012 dated January 10, 2012, are available at the following websites:

Name of Lead Manager	Website
Edelweiss Financial Services Limited	www.edelweissfin.com
Trust Investment Advisors Private Limited	www.trustgroup.in

Listing

The NCDs proposed to be offered through this Issue are proposed to be listed on BSE and NSE. An application has been made to the BSE and NSE for permission to deal in and for an official quotation of our NCDs. BSE has been appointed as the Designated Stock Exchange.

If permissions to deal in and for an official quotation of our NCDs are not granted by the BSE and NSE, our Company will forthwith repay, without interest, all moneys received from the Applicants in pursuance of this Draft Prospectus and the Prospectus.

Our Company shall ensure that all steps for the completion of the necessary formalities for listing and commencement of trading at the Stock Exchanges mentioned above are taken within six Working Days from the date of closure of the Issue.

For the avoidance of doubt, it is hereby clarified that in the event of under subscription to any one or more of the series, such NCDs with series shall not be listed.

Our Company shall pay interest at 15% (fifteen) per annum if Allotment is not made and refund orders/allotment letters are not dispatched and/or demat credits are not made to investors within six Working Days of the Issue Closing Date or date of refusal of the Stock Exchange(s), whichever is earlier. In case listing permission is not granted by the Stock Exchange(s) to our Company and if such money is not repaid within the day our Company becomes liable to repay it on such account, our Company and every officer in default shall, on and from expiry of such days, be liable to repay the money with interest at the rate of 15% as prescribed under Rule 3 of Companies (Prospectus and Allotment of Securities) Rules, 2014 read with Section 26 of the 2013 Act, provided that the beneficiary particulars relating to such Applicants as given by the Applicants is valid at the time of the upload of the demat credit.

Consents

Consents in writing of: (a) the Directors, (b) our Company Secretary and Compliance Officer, (c) Lead Managers, (d) the Registrar to the Issue, (e) Legal Advisor to the Issue, (f) Credit Rating Agencies, (g) CRISIL for use of their report titled 'NBFC Report 2021 dated October, 2021' (h) the Debenture Trustee, (i) Chief Financial Officer, (j) Public Issue Account Bank and/or Sponsor Bank*, (k) Refund Bank*, (l) Lead Brokers / Consortium Members* and (m) lenders have been obtained and will be filed along with a copy of the Prospectus with the ROC as required under Section 26 of the Companies Act, 2013 and such consents have not been withdrawn up to the time of delivery of the Prospectus with the ROC.

* The consents will be procured at the time of filing of the Prospectus

Our Company has received written consent dated March 30, 2022 from Hem Sandeep & Co., Chartered Accountants, to include their name as required under section 26(1) of the Companies Act, 2013 read with the SEBI NCS Regulations, in this Draft Prospectus, and as an "expert" as defined under section 2(38) of the Companies Act, 2013, to the extent and in their capacity as our Statutory Auditor, and in respect of their (i) examination reports, dated March 25, 2022 on our Reformatted Financial Statement; and (ii) their limited review reports dated March 25, 2022 on our Unaudited Interim Financial Statements, respectively, included in this Draft Prospectus and such consent has not been withdrawn as on the date of this Draft Prospectus. However, the term "expert" shall not be construed to mean an "expert" as defined under the U.S. Securities Act.

The consent from the Tax Auditor, namely, Ajay Sardana Associates, under Section 26(1) of the Companies Act, 2013 for inclusion of statement of tax benefits dated March 26, 2022, issued by them, in this Draft Prospectus has been obtained and it has not withdrawn such consent and the same will be filed with the RoC.

Our Company has appointed Beacon Trusteeship Limited as the Debenture Trustee under Regulation 8 of the SEBI NCS Regulations. The Debenture Trustee has given its consent to our Company for its appointment as Debenture Trustee to the Issue, pursuant to the SEBI NCS Regulations and for its name to be included in this Draft Prospectus, the Prospectus, and in all related advertisements, communications to the NCD holders or filings pursuant to the Issue, which is enclosed as Annexure B of the Draft Prospectus.

Expert Opinion

Except the following, our Company has not obtained any expert opinions in connection with this Draft Prospectus:

- 1. Our Company has received written consent dated March 30, 2022 from Hem Sandeep & Co., Chartered Accountants, to include their name as required under section 26(1) of the Companies Act, 2013 read with the SEBI NCS Regulations, in this Draft Prospectus, and as an "expert" as defined under section 2(38) of the Companies Act, 2013, to the extent and in their capacity as our Statutory Auditor, and in respect of their (i) examination reports, dated March 25, 2022 on our Reformatted Financial Statement; and (ii) their limited review reports dated March 25, 2022 on our Unaudited Interim Financial Statements, included in this Draft Prospectus and such consent has not been withdrawn as on the date of this Draft Prospectus. However, the term "expert" shall not be construed to mean an "expert" as defined under the U.S. Securities Act.
- 2. Our Company has received consent from Ajay Sardana Associates, to include their name as required under Section 26 (5) of the Companies Act, 2013 and as "Expert" as defined under Section 2(38) of the Companies Act, 2013 in this Draft Prospectus in respect of their statement of tax benefits dated March 26, 2022, included in this Draft Prospectus and such consent has not been withdrawn as on the date of this Draft Prospectus.

3. The above experts are not, and has not been, engaged or interested in the formation or promotion or management, of the Company and have given their written consent to the Company and has not withdrawn/will not withdraw such consent before the Prospectus will be filed with the RoC for registration.

Common form of Transfer

The Issuer undertakes that there shall be a common form of transfer for the NCDs and the provisions of the Companies Act, 2013 and all applicable laws shall be duly complied with in respect of all transfer of debentures and registration thereof.

Minimum Subscription

In terms of the SEBI NCS Regulations, for an issuer undertaking a public issue of debt securities the minimum subscription for public issue of debt securities shall be 75% of the Base Issue Size, which is Rs. 750 million. If our Company does not receive the minimum subscription of 75% of the Base Issue Size, which is Rs. 750 million, prior to the Issue Closing Date the entire subscription amount shall be unblocked in the Applicants ASBA Account within eight Working Days from the date of closure of the Issue, or such time as may be specified by SEBI. The refunded subscription amount shall be credited only to the account from which the relevant subscription amount was remitted In the event, there is a delay by the our Company in unblocking the aforesaid ASBA Account within the prescribed time limit, our Company will pay interest at the rate of 15% per annum for the delayed period.

Under Section 39(3) of the Companies Act, 2013 read with Rule 11(2) of the Companies (Prospectus and Allotment of Securities) Rules, 2014 if the stated minimum subscription amount is not received within the specified period, the application money received is to be credited only to the bank account from which the subscription was remitted. To the extent possible, where the required information for making such refunds is available with our Company and/or Registrar, refunds will be made to the account prescribed. However, where our Company and/or Registrar does not have the necessary information for making such refunds, our Company and/or Registrar will follow the guidelines prescribed by SEBI in this regard included in the Operational Circular.

Filing of this Draft Prospectus

A copy of this Draft Prospectus is filed with the Stock Exchanges in terms of SEBI NCS Regulations for dissemination on their website prior to opening of the Issue. The Draft Prospectus is also displayed on the website of the Company and the Lead Managers.

Filing of the Prospectus

The Prospectus shall be filed with the RoC in accordance with Section 26 of the Companies Act, 2013.

Debenture Redemption Reserve

In accordance with recent amendments to the Companies Act, 2013, and the Companies (Share Capital & Debentures) Rules 2014, read with Rule 16 of the SEBI Debt Regulations, any non-banking finance company that intends to issue debentures to the public are no longer required to create a DRR for the purpose of redemption of debentures. The Government, in the union budget for the Financial Year 2019-20 had announced that non-banking finance companies raising funds in public issues would be exempt from the requirement of creating a DRR.

Pursuant to the amendment to the Companies (Share Capital & Debentures) Rules 2014, notified on August 16, 2019, and as on the date of filing of this Draft Prospectus, the Company is not required to create DRR for the purpose of redemption of the NCDs. Accordingly, no debenture redemption reserve shall be created by our Company for the purpose of redemption of the NCDs or in connection with the Issue. The Company shall, as per the Companies (Share Capital & Debentures) Rules 2014 and other laws applicable from time to time, invest or deposit, as the case may be, the applicable amounts, within the specified timelines, in respect of debentures maturing during the year ending on the 31st day of March of the next year, in any one or more methods of investments or deposits stipulated under the applicable law. Provided that the amount remaining invested or deposited, as the case may be, shall not at any time fall below the specified percentage, which is presently stipulated at 15% (fifteen percent) of the amount of the debentures maturing during the year ending on March 31 of the next year, in any of the following instruments or such other instruments as may be permitted under the applicable laws.

- 1. in deposits with any scheduled bank, free from any charge or lien;
- 2. in unencumbered securities of the Central Government or any State Government;
- 3. in unencumbered securities mentioned in sub-clause (a) to (d) and (ee) of section 20 of the Indian Trusts Act, 1882;
- 4. in unencumbered bonds issued by any other company which is notified under sub-clause (f) of section 20 of the Indian Trusts Act, 1882:

Provided further that the amount invested or deposited as above shall not be used for any purpose other than for redemption of debentures maturing during the year referred above.

Details of Auditors to the Issue

Name of the Auditor	Address	Auditor since
Hem Sandeep & Co., Chartered Accountants	D 118 Saket, New Delhi - 110017	August 13, 2021

Change in Auditors of our Company during the last three years

Name of the Auditor	Address	Date of Appointment	Date of cessation, if applicable	Date of Resignation
Walker Chandiok & Co LLP, Chartered Accountants	L-41, Connaught Circus, New Delhi - 110001	September 29, 2017	August 13, 2021	NA
Hem Sandeep & Co., Chartered Accountants	D 118 Saket, New Delhi - 110017	August 13, 2021	NA	NA

Issue Related Expenses

The expenses of this Issue include, *inter alia*, lead management fees and selling commission to the Lead Managers, Consortium Members/Lead Broker, fees payable to debenture trustees, the Registrar to the Issue, SCSBs' commission/ fees, printing and distribution expenses, legal fees, advertisement expenses and listing fees. The Issue expenses and listing fees will be paid by our Company. For further details see, "*Objects of the Issue*" on page 84.

Recovery Expense Fund

Our Company has already created a recovery expense fund in the manner as specified by SEBI in circular no. SEBI/HO/MIRSD/CRADT/CIR/P/2020/207 dated October 22, 2020 as amended from time to time and Regulation 11 of SEBI NCS Regulations with the Designated Stock Exchange and informed the Debenture Trustee regarding the creation of such fund. The recovery expense fund may be utilised by Debenture Trustee, in the event of default by our Company under the terms of the Debenture Trust Deed, for taking appropriate legal action to enforce the security.

Kindly note, any default committed by the Company in terms of the NCDs proposed to be issued shall be reckoned at each respective International Securities Identification Number level assigned to the respective Series of NCDs under the Issue.

Underwriting

This Issue shall not be underwritten.

Reservation

No portion of this Issue has been reserved.

Utilisation of Proceeds

Our Board of Directors certifies that:

- 1. All monies received pursuant to the issue of NCDs to public shall be transferred to a separate bank account as referred to in sub-section (3) of section 40 of the Companies Act, 2013 and the SEBI NCS Regulations, and our Company will comply with the conditions as stated therein, and these monies will be transferred to Company's bank account after receipt of listing and trading approvals;
- 2. The allotment letter/intimation shall be issued, or application money shall be refunded in accordance with the applicable law failing which interest shall be due to be paid to the applicants at the rate of 15% per annum for the delayed period;
- 3. Details of all monies utilised out of the Issue shall be disclosed under an appropriate separate head in our Balance Sheet indicating the purpose for which such monies had been utilised;
- 4. Details of all unutilised monies out of issue of NCDs, if any, shall be disclosed and continued to be disclosed under an appropriate separate head in our Balance Sheet till the time any part of the proceeds of the Issue remains unutilised indicating the form of financial assets in which such unutilised monies have been invested;
- 5. The Issue proceeds shall not be utilised towards full or part consideration for the purchase or any other acquisition, *inter alia*, by way of a lease, of any immovable property;
- 6. We shall utilise the Issue proceeds only after (i) receipt of minimum subscription, i.e., 75% of the Base Issue Size pertaining to the Issue; (ii) completion of Allotment and refund process in compliance with Section 40 of the Companies Act, 2013; (iii) creation of security; (iv) obtaining requisite permissions or consents for creation of *pari passu* charge over assets sought to be provided as Security; (v) obtaining listing and trading approval as stated in this Draft Prospectus in the section titled "*Issue Structure*" on page 247;
- 7. The Issue proceeds shall be utilised in compliance with various guidelines, regulations and clarifications issued by RBI, SEBI or any other statutory authority from time to time. Further the Issue proceeds shall be utilised only for the purpose and objects stated in the Offer Documents; and
- 8. If Allotment is not made, application monies will be refunded/unblocked in the ASBA Accounts within 6 Working Days from the Issue Closing Date or such time as specified by SEBI, failing which interest will be due to be paid to the Applicants in accordance with applicable laws.

Details of previous Issues

Other than as disclosed below, our Company has not made any issue of Equity Shares and Preference Shares in the last three years:

Date of allotment	Number of equity shares allotted	Face value per equit y shar e (₹)	Premi um per equity share (₹)	Issue price per equity share (₹)	Nature of Consider ation	Cumulativ e Number of Equity Shares	Cumulative Equity Share Capital (₹)	Natu re of Allot ment
June 12, 2018	28,901,73 5	10	682	692	Cash	53,453,300	534,533,000	Right s issue
August 30, 2018	4,139,700	10	708	718	Cash	57,593,00	575,930,000	Right s issue

Date allotment	of	Number of equity shares allotted	Face value per equit y shar e (₹)	Premi um per equity share (₹)	Issue price per equity share (₹)	Nature of Consider ation	Cumulativ e Number of Equity Shares	Cumulative Equity Share Capital (₹)	Natu re of Allot ment
March 2019	15,	3,595,000	10	755	765	Cash	61,188,000	611,880,000	Prefer ential Issue

Date of allotmen t	Number of preferenc e shares allotted/ redeemed	Face value per preferenc e share (₹)	Issue price per preferenc e share (₹)	Nature of Consideratio n (Cash, Other than cash, etc.)	Nature of Allotment	Cumulativ e Number of Preference Shares	Cumulativ e Preference Share Capital (₹)
March	(5,500,000	10	-	-	Redemption	0	0
15, 2019)				of		
					preference		
					shares		
Decembe	8,008,178	10	765	Cash	Preference	8,008,178	80,081,780
r 16,					Share Issue		
2021*)					(Redeemabl		
					e		
					Convertible		
					Preference		
					Shares		
					(RCPS))		
March	8,008,178	10	765	Cash	Redemption	0	0
30, 2022					of		
					preference		
					shares		

^{*}The Company, on December 16, 2021, allotted 8,008,178 redeemable convertible preference shares of face value of \gtrless 10 each ("RCPS"), at an issue price of \gtrless 765 per RCPS (including a premium of \gtrless 755 per RCPS), for an aggregate consideration of \gtrless 6,126,256,170, to Dhani Services Limited (formerly Indiabulls Ventures Limited). For further details please see "Material Developments" on page 194 of this Draft Prospectus.

Note: Our Company has utilized the proceeds of the rights issue in line with the objects for which such rights issue funds were raised.

Our Company has made a public issuance of 6,262,053 secured redeemable non-convertible debentures of the face value of $\mathbf{\xi}$ 1,000 amounting to $\mathbf{\xi}$ 6,262.05 million, of which $\mathbf{\xi}$ 2,477.32 million (as per Ind AS) is outstanding as of December 31, 2021, the details of which are set forth further below:

Date of Opening	February 4, 2019	
Date of closing	March 1, 2019	
Total issue size	₹ 30,000 million	
Total value of NCDs allotted	₹ 6,262.05 million	
Date of allotment(s)	March 8, 2019	
Objects of the Issue (as per the prospectus)	Object	Object % of amount proposed to be

	For the purpose of onward lending, financing, and for repayment of interest and principal of existing borrowings of the Company	At least 75%				
	General corporate purposes	Maximum up to 25%				
Net utilization of Issue proceeds	Fully utilized in accordance with the objects of the issue					

Further, our Company has also made a public issuance of 847,644 secured redeemable non-convertible debentures of the face value of ξ 1,000 amounting to ξ 847.64 million, of which ξ 644.28 million (as per Ind AS) is outstanding as of December 31, 2021 the details of which are set forth further below:

Date of Opening	May 30, 2019								
Date of closing	June 21, 2019	June 21, 2019							
Total issue size	₹ 10,000 million								
Total value of NCDs allotted	₹ 847.64 million								
Date of allotment(s)	June 27, 2019								
Objects of the Issue (as per the prospectus)	Object % of amount probe								
	For the purpose of onward lending, financing, and for repayment of interest and principal of existing borrowings of the Company	At least 75%							
	General corporate purposes	Maximum up to 25%							
Net utilization of Issue proceeds	Fully utilized in accordance with the	objects of the issue							

Date of Opening	July 31, 2019								
Date of closing	August 30, 2019	August 30, 2019							
Total issue size	₹ 10,000 million								
Total value of NCDs allotted	₹ 834.38 million								
Date of allotment(s)	September 06, 2019								
Objects of the Issue (as per the prospectus)	Object	Object % of amount proposed to be							
	For the purpose of onward lending, financing, and for repayment of interest and principal of existing borrowings of the Company	At least 75%							
	General corporate purposes	Maximum up to 25%							

Net utilization of Issue proceeds	Fully utilized in accordance with the objects of the issue

Further, our Company has also made a public issuance of 1,905,722 secured redeemable non-convertible debentures of the face value of ₹ 1,000 amounting to ₹ 1905.72 million, the details of which are set forth further below:

Date of Opening	January 4, 2022							
Date of closing	January 27, 2022							
Total issue size	₹ 3,000 million							
Total value of NCDs allotted	₹ 1,905.72 million							
Date of allotment(s)	February 2, 2022							
Objects of the Issue (as per the prospectus)	Object	Object % of amount proposed to be						
	For the purpose of onward lending, financing, and for repayment of interest and principal of existing borrowings of the Company	At least 75%						
	General corporate purposes	Maximum up to 25%						
Net utilization of Issue proceeds	Fully utilized in accordance with the	objects of the issue						

Other than as mentioned above, our Company has raised funds for augmenting its capital adequacy requirements, long-term resources for meeting funding requirements for its business purposes and for general corporate purposes by way of private placement of debentures in the last three years. The funds have been fully utilized as per the objects mentioned in the respective information/private placement memorandums. In accordance with the objects of the above-mentioned issuance of debentures and equity shares on private placement basis.

Benefit/interest accruing to Promoters/ Directors out of the object of the Issue

Neither the Promoter nor the Directors of our Company are interested in the Objects of the Issue.

Details regarding the Company and other listed companies under the same management within the meaning of section 370(1B) of the Companies Act, 1956 which made any capital issue during the last three years

Other than the details as disclosed below in relation to capital issues done by DSL, promoter of our Company, during the last three years, there are no other capital issuances made by the Company and other listed companies under the same management within the meaning of section 370(1B) of Companies Act, 1956.

Dhani Services Limited (formerly Indiabulls Ventures Limited)

DSL has raised funds by way of private placement of equity shares, warrants, compulsorily convertible debentures in the last three years. The funds have been fully utilized in accordance with the objects of such issuance of equity shares, warrants, compulsorily convertible debentures on private placement basis, being Investment in the Company to meet its business requirements and support the future growth of its business and subsidiaries.

Details regarding the Company, its Subsidiaries and other listed companies which are associate companies as described under the Companies Act, 2013, which made any capital issue during the last three years.

Nil

Other than as stated in "—Details of previous Issues" on page 231, the Company has not made any capital issue during the last three years.

Details regarding the previous issues of the Subsidiaries as on the date of this Draft Prospectus:

Indiabulls Distribution Services Limited

Date of Allotment	No. of Equity	Issue Price per share	Premium per share	Nature of Allotment	Cumulative			
	shares	(Rs.)	(Rs.)		No. of Equity share	Equity Share Capital (Rs)		
March 19, 2020	3,08,220	10	14,590	Preferential Allotment	3,58,220	35,82,200		

Indiabulls Investment Advisors Limited

Date of Allotment	No. of Equity	Issue Price per	Premium per share	Nature of Allotment		
	shares	share (Rs.)	(Rs.)		No. of Equity share	Equity Share Capital (Rs)
March 20, 2020	35,00,00,000	10	Nil	Preferential Allotment	35,55,00,000	3,55,50,00,000

TranServ Limited

Date of allotme nt	Numbe r of Equity Shares allotte d	Number of Prefere nce Shares	Face valu e per Equi ty Shar e	Face value per Prefere nce Share	Premi um per Equity Share (₹)	Premiu m per Prefere nce Share (₹)	Issue price per Equi ty Shar e (₹)	Issue price per Prefere nce Share (₹)	Nature of Considerat ion	Cumulat ive Number of Equity Shares	Cumulat ive Number of Preferen ce Shares	Cumulat ive Equity Share Capital	Cumulativ e Share Premium (₹)	Nature of Allotme nt
June 30, 2018	6,78,13		10.00		34.35		44.35		Other than cash	44,88,91	1304431	4,48,89,1	67,81,23,72 5.4	Conversi on of 0.001% compuls ory converti ble debentur es
March 26, 2019	3,02,21		10.00		2.14		12.14		Cash	47,91,13 2	1304431	4,79,11,3 20	67,87,70,46 9.8	Private Placeme nt
March 26, 2019	1,96,89		10.00		34.35		44.35		Other than cash	49,88,02	NIL	4,98,80,2	68,55,34,05 5.8	Conversi on of 0.001% compuls ory converti

Date of allotme nt	Numbe r of Equity Shares allotte d	Number of Prefere nce Shares	Face valu e per Equi ty Shar e	Face value per Prefere nce Share	Premi um per Equity Share (₹)	Premiu m per Prefere nce Share (₹)	Issue price per Equi ty Shar e (₹)	Issue price per Prefere nce Share (₹)	Nature of Considerat ion	Cumulat ive Number of Equity Shares	Cumulat ive Number of Preferen ce Shares	Cumulat ive Equity Share Capital	Cumulativ e Share Premium (₹)	Nature of Allotme nt
														ble debentur es
March 26, 2019	2,25,67		10.00		120.28		130.2		Other than cash	52,13,69 6	NIL	5,21,36,9 60	71,26,77,32 3.8	Conversi on of class A 0.001% CCPS
March 26, 2019	12,65,4 39		10.00		40.00		50.00		Other than cash	64,79,13 5	NIL	6,47,91,3 50	7,63,2,94,8 83.8	Conversi on of class B 0.001% CCPS

Previous Issues by our Group Companies

Dhani Stocks Limited (formerly Indiabulls Securities Limited)

Date of allotment	No. of equity	Issue price per share	Premium per share	Nature of allotment	C	umulative
	shares allotted	(Rs.)	(Rs.)		No. of equity share	Equity share capital (Rs)
February 20, 2020	1,31,00,000	10	Nil	Preferential Allotment	1,37,00,000	13,70,00,000

Revaluation of assets

Our Company has not revalued its assets in the last five years.

Details regarding lending out of Issue proceeds of previous issues and loans advanced by the Company

A. Lending Policy

Please see "Our Business" at page 119.

B. Loans/advances to associates, entities/persons relating to Board, senior management or Promoter or group entities out of the proceeds of previous issues

Company has not provided any loans or advances to associates, entities or persons relating to the Board, senior management, or Promoters out of the proceeds of the previous issues of debt securities.

C. Types of loans

• Types of loans given by the Company as on March 31, 2021 are as follows:

S. No	Type of loans	Amount (₹ in million)	Percentage (in %)
1	Secured	7,195.83	17.30
2	Unsecured	34,407.94	82.70
	Total loan book*	41,603.77	100.00

^{*} Information required at borrower level (and not by loan account as customer may have multiple loan accounts);

• Denomination of loans outstanding by ticket size* as on March 31, 2021 are as follows:

S. No.	Ticket size	Percentage (in %)
1	Upto ₹2 lakh	47.93%
2	₹2-5 lakh	10.25%
3	₹5-10 lakh	2.91%
4	₹10-25 lakh	5.74%
5	25 -50 lakh	2.77%

S. No.	Ticket size	Percentage (in %)
6	₹50 lakh-1 crore	0.68%
7	₹1-5 crore	7.55%
8	₹5-25 crore	6.23%
9	₹25-100 crore	10.45%
10	>₹100 crore	5.48%
	Total	100%

^{*} Ticket size at the time of origination.

$\bullet\,$ Denomination of loans outstanding by LTV* as on March 31, 2021 are as follows:

S. No	LTV	Percentage of Loan Book (in %)
1	Upto 40%	15.37%
2	40-50%	36.90%
3	50-60%	36.54%
4	60-70%	6.93%
5	70-80%	4.27%
6	80-90%	0.00%
7	>90%	0.00%
	Total	100.00%

^{*} LTV at the time of origination and does not include unsecured loans AUM.

• Geographical classification of top 5 states borrower wise as on March 31, 2021 is as follows

Sr. No.	Top 5 States	Percentage of AUM (in %)
1	Maharashtra	35%
2	Delhi	16%
3	Haryana	7%
4	Gujarat	5%
5	Karnataka	5%
	Total	68%

• Types of loans according to sectoral exposure as on March 31, 2021 is as follows:

S. No	Segment- wise breakup of AUM	Percentage of AUM

7.	Capital market funding (loans against shares, margin funding) Others	0.00% 82.70%
7.	Others	82.70%
8.	Infrastructure	0.00%
9.	Real Estate (including builder loans)	2.41%
10.	Promoter funding	0.00%
11.	Any other sector (as applicable)	0.00%
11.	Ting outer sector (as approacte)	0.0070
	Total	100.00%

• Maturity profile of total loan portfolio of the Company as on March 31, 2021 is as follows:

Period	Amount (₹ in million)
1 to 7 days	325.00
8 to 14 days	325.00
15 days to 30 /31 days	650.00
Over one month to 2 months	1,290.00
Over 2 months to 3 months	1,280.00
Over 3 months to 6 months	3,780.00
Over 6 months to 1 year	7,750.00
Over 1 year to 3 years	19,458.84
Over 3 years to 5 years	3,000.00
Over 5 years	433.63
Total	38,292.47

• Details of loans overdue and classified as non – performing in accordance with the RBI guidelines as on March 31, 2021

Movement of gross NPAs*	Amount (₹ in million)
(a) Opening balance	909.50
(b) Additions during the year	5,202.19

(c) Reductions during the year	1,841.54
(d) closing balance	4,270.15

^{*}indicated the gross NPA recognition policy (Day's Past Due)

Movement of provisions for NPAs	Amount (₹ in million)
(a) Opening balance	563.52
(b) Provisions made during the year	4,240.96
(c) Write-off/write b-back of excess provisions	1,493.16
(d) closing balance	3,311.32

Movement of NPAs

Particulars	Year ended March 31, 2021	Year ended March 31, 2020	Year ended March 31, 2019
(I) Net NPAs to Net Advances (%)	2.50%	0.74%	0.25%
(II) Movement of NPAs (Gross)			
(a) Opening balance	909.50	841.30	20.80
(b) Additions during the year	5,202.19	3,688.74	970.90
(c) Reductions during the year	(1,841.54)	(3,620.54)	(150.40)
(d) closing balance	4,270.14	909.50	841.30
(III) Movement of Net NPAs			
(a) Opening balance	345.98	263.14	4.09
(b) Additions during the year	961.24	1,064.21	376.22
(c) Reductions during the year	(348.38)	(981.37)	(117.17)
(d) closing balance	958.83	345.98	263.14
IV) Movement of provisions for NPAs			
(excluding provisions on standard assets)			
(a) Opening balance	563.52	578.15	16.71
(b) Provisions made during the year	4,240.96	2,624.53	594.68
(c) Write-off/write-back of excess provisions	(1,493.16)	(2,639.17)	(33.23)
(d) Closing balance	3,311.32	563.52	578.16

•

•

• Aggregated exposure to top 20 borrowers with respect to concentration of advances as on March 31, 2021

	Amount (₹ in million)
Total Advances to twenty largest borrowers (₹ in million)	13,513.86
Percentage of Advances to twenty largest borrowers to Total Advances to our Company (%)	32.48%

• Aggregated exposure to top 20 borrowers with respect to concentration of exposures as on March 31, 2021

	Amount (₹ in million)
Total Exposures to twenty largest borrowers/Customers (₹ in million)	13,513.86
Percentage of Exposures to twenty largest borrowers/Customers to Total Advances of our Company on borrowers/Customers (%)	32.48%

• Segment –wise gross NPA as on March 31, 2021

S. No	Segment- wise breakup of gross NPAs	Gross NPA (%)
1.	Mortgages (home loans and loans against property)	0.75%
2.	Gold loans	0.00%
3.	Vehicle finance	0.00%
4.	MFI	0.00%
5.	MSME & Business Loans (Unsecured)	0.00%
6.	Capital market funding (loans against shares, margin funding)	0.00%
7.	Others	9.48%
8.	Infrastructure	0.00%
9.	Real Estate (including builder loans)	0.03%
10.	Promoter funding	0.00%
11.	Any other sector (as applicable)	0.00%
	Total	10.26%

D. Concentration of Exposure and NPA as of March 31, 2021

Particulars	FY 21	FY 20	FY 19
Gross NPA / Gross Stage 3	4,270.15	909.50	841.30
Net NPA / Net Stage 3	958.83	345.98	263.14
Total Exposure to top 4 NPA accounts	197.32	124.11	111.75

ECL allowance Stage 3 on a standalone basis derived from the Reformatted Financial Statements for Fiscal 2021 was Rs.3,311.32 million.

E. Promoter Shareholding

There is no change in promoter holdings in the Company beyond the threshold level stipulated at 26% during the last financial year.

• Residual maturity profile of assets and liabilities as on March 31, 2021

(₹ in million)

	1 to 30/3 1 days (one mon th)	Over 1 mon th to 2 mon ths	Over 2 mon ths to 3 mon ths	Over 3 mon ths to 6 mon ths	Over 6 mon ths to 1 year	Over 1 year to 3 years	over 3 to 5 year s	Over 5 year s	Total
Deposits	-	-	-	-	-	-	-	-	-
Advances	1,30 0.00	1,29 0.00	1,28 0.00	3,78 0.00	7,75 0.00	19,45 8.84	3,00 0.00	433. 63	38,29 2.46
Investments	2,03 2.83	5,00 0.00	1,50 0.00	6,24 8.26	-	-	-	9,31 2.95	24,09 4.05
Foreign Currency assets	-		-	-	-	-	-	-	-
Borrowings (including liabilities against securitized assets)	400. 50	6,88 9.01	680. 00	8,37 1.69	2,92 4.47	10,99 8.40	1,32 1.29	-	31,58 5.37
Foreign Currency liabilities	-	-	-	-	-	-	-	-	-

Debentures or bonds and redeemable preference shares and other instruments issued by our Company and outstanding

Other than as stated below and the privately placed listed secured debentures disclosed under "Financial Indebtedness" on page 195, our Company does not have listed rated/ unrated, secured/ unsecured, non-convertible redeemable debentures and listed subordinated debt as on December 31, 2021.

Our Company, on December 16, 2021, allotted 8,008,178 redeemable convertible preference shares of face value of ₹10 each ("RCPS"), at an issue price of ₹765 per RCPS (including a premium of ₹755 per RCPS), for an aggregate consideration of ₹6,126,256,170, to our Promoter, Dhani Services Limited (formerly Indiabulls Ventures Limited). For further details, please see "Material Developments" on page 194 of the Draft Prospectus.

Dividend

Our Company has no stated dividend policy. The declaration and payment of dividends on our shares will be recommended by our Board of Directors and approved by our shareholders, at their discretion, and will depend on a number of factors, including but not limited to our profits, capital requirements and overall financial condition.

(a) The following table details the dividend declared by our Company on the Equity Shares for the Fiscal 2021, Fiscal 2020, and Fiscal 2019:

Particulars	Financial Performance				
T at actuars	Fiscal 2021	Fiscal 2020	Fiscal 2019		
Equity Share Capital (₹ in million)	611.88	611.88	611.88		
Face Value Per Equity Share (in ₹)	10	10	10		
Interim Dividend on Equity Shares (₹ in million)	Nil	1,728.56	462.80		
Final Dividend on Equity Shares	Nil	Nil	Nil		

Financial Performance Particulars			nce
	Fiscal 2021	Fiscal 2020	Fiscal 2019
Total Dividend on Equity Shares (₹ in million)*	Nil	1,728.56	462.80
Dividend Declared Rate (In %)	Nil	282.50	188.50
Dividend Distribution Tax (₹ in million)	Nil	355.31	95.13

^{*} Excluding dividend distribution tax

Board of the Company (the "**Board**") at its meeting held on April 25, 2019 has declared an interim dividend of ₹ 9.25 per fully paid-up Equity Share and the Board at its meeting held on January 23, 2020 has declared an interim dividend of ₹ 19.00 per fully paid up Equity Share for Fiscal 2020.

(b) The following table details the dividends declared by our Company on its Preference Shares of face value of ₹10 per preference share for the Fiscal 2021, 2020 and 2019:

Particulars	Fir	nancial Performan	ce
2 42 43 444	Fiscal 2021	Fiscal 2020	Fiscal 2019
Preference Share Capital (₹ in million)	Nil	Nil	Nil
Face Value Per Preference Share (in ₹)	Nil	Nil	10
Interim Dividend on Preference Shares (₹ in million)	Nil	Nil	0.00
Final Dividend on Preference Shares	Nil	Nil	Nil
Total Dividend on Preference Shares (₹ in million)*	Nil	Nil	0.0001
Dividend Declared Rate (In %)	Nil	Nil	0.001
Dividend Rate (In %)	Nil	Nil	0.001
Dividend Distribution Tax** (₹ in million)	Nil	Nil	0.00

^{*} Excluding dividend distribution tax

Mechanism for redressal of investor grievances

The Registrar Agreement dated March 29, 2022 between the Registrar to the Issue and our Company will provide for retention of records with the Registrar to the Issue for a period of at least three years from the last date of dispatch of the Allotment Advice, demat credit and refund orders to enable the investors to approach the Registrar to the Issue for redressal of their grievances. All grievances relating to the Issue may be addressed to the Registrar to the Issue, giving full details such as name, address of the Applicant, number of NCDs applied for, amount paid on application and the bank branch or collection center where the application was submitted.

All grievances relating to the ASBA process may be addressed to the Registrar to the Issue with a copy to either (a) the relevant Designated Branch of the SCSB where the Application Form was submitted by the ASBA Applicant, or (b) the concerned Member of the Syndicate and the relevant Designated Branch of the SCSB in the event of an Application submitted by an ASBA Applicant at any of the Syndicate ASBA Centres, giving full details such as name, address of Applicant, Application Form number, Series applied for, number of NCDs applied for, amount blocked on Application.

^{**}Dividend on preference shares is ₹550 and corporate dividend tax of ₹113 for the financial year ended March 31, 2019

All grievances related to the UPI process may be addressed to the Stock Exchange, which shall be responsible for addressing investor grievances arising from applications submitted online through the App based/ web interface platform of stock exchange or through their Trading Members. The Intermediaries shall be responsible for addressing any investor grievances arising from the applications uploaded by them in respect of quantity, price or any other data entry or other errors made by them.

The contact details of Registrar to the Issue are as follows:

KFIN Technologies Limited (formerly known as KFin Fintech Private Limited)

Selenium, Tower B,

Plot No – 31 & 32, Financial District, Nanakramguda, Serilingampally, Hyderabad

Rangareddi – 500 032, Telangana, India **Telephone No.**: +91 40 6716 2222 **Facsimile No.**: +91 40 2343 1551

Email: dhaniloans.ncdipo@kfintech.com

Investor Grievance Email: einward.ris@kfintech.com

Website: www.kfintech.com Contact Person: M. Murali Krishna

SEBI Registration Number: INR000000221

CIN: U72400TG2017PLC117649

The Registrar shall endeavour to redress complaints of the investors within three (3) days of receipt of the complaint during the currency of this MoU and continue to do so during the period it is required to maintain records under the RTA Regulations and our Company shall extend necessary co-operation to the Registrar for its complying with the said regulations. However, the Registrar shall ensure that the time taken to redress investor complaints does not exceed fifteen (15) days from the date of receipt of complaint. The Registrar shall provide a status report of investor complaints and grievances on a fortnightly basis to our Company. Similar status reports should also be provided to our Company as and when required by our Company.

The details of the person appointed to act as the Company Secretary and Compliance Officer for the purposes of this Issue are set out below:

Mr. Manish Rustagi

Company Secretary & Compliance Officer

Dhani Loans and Services Limited (formerly Indiabulls Consumer Finance Limited)

448-451, Udyog Vihar

Phase - V

Gurugram - 122 016, India

Telephone No.: + 91 124 668 5899 **Facsimile No.**: + 91 124 668 1240 **Email**: mrustagi@dhani.com

Investors may contact the Registrar to the Issue or the Compliance Officer in case of any pre-issue or post Issue related issues such as non-receipt of Allotment Advice, demat credit, refund orders, non-receipt of Debenture Certificates, transfers, or interest on application amount etc.

Reservations/ Qualifications/ Adverse Remarks or Emphasis of Matter by Auditors

There have been no reservations or qualifications or adverse remarks of auditors in respect of our Financial Statements in the last three financial years from the date of this Draft Prospectus. For details in relation to emphasis of matter, please see "*Financial Statements*" on page 193.

Pre-Issue Advertisement

Subject to Section 30 of the Companies Act, 2013, our Company will issue a statutory advertisement on or before the Issue Opening Date. This advertisement will contain the information as prescribed in Schedule V of SEBI NCS Regulations in compliance with the Regulation 30 of SEBI NCS Regulations. Material updates, if any, between the date of filing of the Prospectus with RoC and the date of release of the statutory advertisement, will be included in the statutory advertisement.

Trading

Debt securities issued by our Company, which are listed on BSE and NSE's wholesale debt market are infrequently traded with limited or no volumes. Consequently, there has been no material fluctuation in prices or volumes of such listed debt securities.

Caution

Attention of the applicants is specifically drawn to the provision of sub-section (1) of Section 38 of the Companies Act, 2013 which is reproduced below:

"Any person who:

- (a) makes or abets making of an application in a fictitious name to a company for acquiring, or subscribing for, its securities; or
- (b) makes or abets making of multiple applications to a company in different names or in different combinations of his name or surname for acquiring or subscribing for its securities; or
- (c) otherwise induces directly or indirectly a company to allot, or register any transfer of, securities to him, or to any other person in a fictitious name, shall be liable for action under section 447 of the Companies Act, 2013"

SECTION VII- ISSUE RELATED INFORMATION

ISSUE STRUCTURE

The following are the key terms of the NCDs. This chapter should be read in conjunction with and is qualified in its entirety by more detailed information in "*Terms of the Issue*" on page 252.

The NCDs being offered as part of the Issue are subject to the provisions of the SEBI NCS Regulations, the Debt Listing Agreement, and the Companies Act, 2013, the RBI Act, the terms of this Draft Prospectus, the Prospectus, the Application Form, the terms and conditions of the Debenture Trustee Agreement and the Debenture Trust Deed, and other applicable statutory and/or regulatory requirements including those issued from time to time by SEBI, RBI, the GoI, and other statutory/regulatory authorities relating to the offer, issue and listing of securities and any other documents that may be executed in connection with the NCDs.

The key common terms and conditions of the NCDs are as follows:

Issuer	Dhani Loans and Services Limited
	Secured Redeemable Non-Convertible Debentures
Type of instrument/ Name of	Secured Redeemable Non-Convertible Debentures
the security/ Seniority	
Nature of the instrument	Secured Redeemable Non-Convertible Debenture
Mode of the issue	Public issue
Eligible investors	Please see "Issue Procedure – Who can apply?" on page 269
Listing	The NCDs are proposed to be listed on NSE and BSE. BSE shall be the Designated Stock Exchange for this Issue. The NCDs shall be listed within six Working Days from the date of Issue Closure. For more information see "Other Regulatory and Statutory Disclosures" on page 221
Credit ratings	IVR AA/ Stable Outlook by Informerics
Base Issue Size	₹1,000 million
Issue Size	Public issue of secured redeemable NCDs of our Company of face value of ₹1,000 each aggregating up to ₹1,000 million, with an option to retain oversubscription up to ₹1,000 million, aggregating up to ₹2,000 million, on the terms and in the manner set forth herein
Option to retain	₹1,000 million
Oversubscription Amount	
Objects of the Issue	Please see "Objects of the Issue" on page 84
Details of utilization of the proceeds	Please see "Objects of the Issue" on page 84
Lead Managers	Edelweiss Financial Services Limited and Trust Investment Advisors Private Limited
Debenture Trustee	Beacon Trusteeship Limited
Market Lot/ Trading Lot	One NCD
Registrar	KFin Technologies Limited (formerly known as KFIN Technologies Private Limited)
Issue	Public issue by our Company of secured, rated, listed, redeemable, non-convertible debentures of face value of ₹1,000 each, aggregating up to ₹1,000 million, with an option to retain oversubscription up to ₹1,000 million aggregating to ₹2,000 million on the terms and in the manner set forth herein.
Interest rate for each category	Please see "Terms of the Issue" on page 252
of investors	
Step up/ Step down interest rates	Not applicable
Frequency of interest payment	Please see "Issue Structure – Specific Terms of NCDs" on page 250
Interest payment date	Please see "Issue Structure – Specific Terms of NCDs" on page 250
Interest type	Please see "Issue Structure – Specific Terms of NCDs" on page 250
Interest reset process	Please see "Issue Structure – Specific Terms of NCDs" on page 250
Day count basis	Actual/ Actual
Interest on application money	Please see "Terms of the Issue" on page 252
Default interest rate	Our Company shall pay interest in connection with any delay in allotment, refunds, listing, dematerialized credit, execution of Debenture Trust Deed,

	payment of interest, redemption of principal amount beyond the time limits
	prescribed under applicable statutory and/or regulatory requirements, at such
	rates as stipulated/ prescribed under applicable laws
Tenor	Please see "Issue Structure – Specific Terms of NCDs" on page 250
Redemption Date	[•]
Redemption Amount	The principal amount of the NCDs along with interest accrued on them, if
	any, as on the Redemption Date.
Redemption premium/	Not applicable
discount	
Issue Price (in ₹)	₹ 1,000 per NCD
Discount at which security is	Not applicable
issued and the effective yield	
as a result of such discount.	
Put option date	Not applicable
Put option price	Not applicable
Call option date	Not applicable
Call option price	Not applicable
Put notification time	Not applicable
Call notification time	Not applicable
Face value	₹1,000 per NCD
Minimum Application size	10 NCDs i.e., ₹10,000 (across all Series of NCDs)
and in multiples of NCD	
thereafter	
Issue opening date	[•]
Issue closing date**	[•]
Issue schedule	[•]
Pay-in date	Application Date. The entire Application Amount is payable on Application
Modes of payment	Please see "Issue Procedure – Terms of Payment" on page 251
Deemed date of Allotment	The date on which the Board or the Bond Issue Committee approves the
	Allotment of the NCDs or such date as may be determined by the Board of Directors or the Bond Issue Committee and notified to the Designated Stock
	Exchange. The actual Allotment of NCDs may take place on a date other than
	the Deemed Date of Allotment. All benefits relating to the NCDs including
	interest on NCDs shall be available to NCD Holders from the Deemed Date
	of Allotment.
Issuance mode of the	Public Issue of NCDs in dematerialised form only*
instrument	,
Trading mode of the	In dematerialised form only
instrument	,
Mode of settlement	Please refer to the chapter titled "Terms of the Issue - Payment on
	Redemption" on page 263
Minimum subscription	Minimum subscription is 75% of the Base Issue, i.e., ₹750 million
Depositories	NSDL and CDSL
Working day convention/	Working Day means all days on which commercial banks in Mumbai are open
Effect of holidays on payment	for business. If the date of payment of interest does not fall on a Working Day,
	then the interest payment will be made on succeeding Working Day (the
	"Effective Date"), however the dates of the future interest payments would
	continue to be as per the originally stipulated schedule. Payment of interest
	will be subject to the deduction of tax as per Income Tax Act or any statutory
	modification or re-enactment thereof for the time being in force. In case the
	Maturity Date (also being the last Interest Payment Date) does not fall on a
	Working Day, the payment will be made on the immediately preceding
	Working Day, along with coupon/interest accrued on the NCDs until but
	excluding the date of such payment.
Record date	excluding the date of such payment. The record date for payment of interest in connection with the NCDs or
Record date	
Record date	The record date for payment of interest in connection with the NCDs or
Record date	The record date for payment of interest in connection with the NCDs or repayment of principal in connection therewith shall be 15 Working Days

	law Provided that trading in the NCDs shall remain suspended between the aforementioned Record Date in connection with redemption of NCDs and the date of redemption or as prescribed by the Stock Exchanges, as the case may be. In case Record Date falls on a day when Stock Exchange is having a trading holiday, the immediate subsequent trading day will be deemed as the Record Date.
Seniority	Senior (to clarify, the claims of the NCD Holders shall be superior to the claims of any unsecured creditors, subject to applicable statutory and/or regulatory requirements).
All covenants of the issue (including side letters, accelerated payment clause, etc.)	Please refer to the chapter titled "Terms of the Issue" on page 252.
Asset cover and description regarding Security (where applicable) including type of security (movable/immovable/tangible etc.), type of charge (pledge/	The secured NCDs proposed to be issued will be secured by a first ranking pari passu charge, on present and future receivables and current assets of the Issuer for the principal amount and accrued interest thereon as specifically set out in and fully described in the Debenture Trust Deed. The NCDs will have a minimum asset cover of 1.25 times on the principal amount and interest thereon at all times during tenor of the NCDs.
hypothecation/ mortgage etc.), date of creation of security/ likely date of creation of security, minimum security cover, revaluation, replacement of security, interest to the debenture holder over and above the coupon rate as specified in the Trust Deed and disclosed in the Offer Document/ Information Memorandum.	The Issuer reserves the right to sell or otherwise deal with the receivables, both present and future, including without limitation to create a charge on pari passu or exclusive basis thereon for its present and future financial requirements provided that a minimum security cover of 1.25 times on the principal amount and accrued interest thereon, is maintained on such terms and conditions as the Issuer may think appropriate, without the consent of, or intimation to, the NCD Holders or the Debenture Trustee in this connection. However, if consent and/or intimation is required under applicable law, then the Issuer shall obtain such consents and/ or intimation in accordance with such law. We have received necessary consents from the relevant lenders, debenture trustees and security trustees for ceding pari passu charge in favour of the Debenture Trustee in relation to the NCDs. The NCDs shall be considered as secured only if the charged asset is registered with sub-registrar and RoC or CERSAI or Depository etc., as applicable, or is independently verifiable by the debenture trustee. For further details on date of creation of security/likely date of creation of security, minimum security cover etc, please refer to the "Terms of the Issue – Security" on page 252. Without prejudice to the aforesaid, in the event our Company fails to execute the Debenture Trust Deed within the period specified in Regulation 18 of the SEBI NCS
	Regulations or such other time frame as may be stipulated from time-to-time, our Company shall also pay interest of at least 2% (two percent) per annum to the NCD holders, over and above the interest rate on the NCDs, till the execution of the Debenture Trust Deed. The security shall be created prior to making the listing application for the NCDs with the Stock Exchange(s). The revaluation and replacement of the security shall be in accordance with the Debenture Trust Deed.
Issue documents	The security shall be created prior to making the listing application for the NCDs with the Stock Exchange(s). The revaluation and replacement of the security shall be in accordance with the Debenture Trust Deed. This Draft Prospectus and the Prospectus, read with any notices, corrigenda,
	addenda thereto, the Debenture Trust Deed and other documents, if applicable, and various other documents/ agreements/ undertakings, entered or to be entered by our Company with Lead Managers and/or other intermediaries for the purpose of this Issue including but not limited to the Issue Agreement, Debenture Trust Deed, the Debenture Trustee Agreement, the Tripartite Agreements, the Registrar Agreement. For further details, see

	"Material Contracts and Documents for Inspection" on page 305.
Conditions precedent to	Other than the conditions specified in the SEBI NCS Regulations and the
disbursement	Debenture Trust Deed, there are no conditions precedent to disbursement.
Conditions subsequent to	Other than the conditions specified in the SEBI NCS Regulations and
disbursement	Debenture Trust Deed, there are no conditions subsequent to disbursement.
Events of default / cross	Please see "Terms of the Issue – Events of Default" on page 254.
default (including manner of	
voting/conditions of joining	
Inter Creditor Agreement)	
Creation of recovery expense fund	Our Company has already created a recovery expense fund in the manner as specified by SEBI in circular no. SEBI/HO/MIRSD/CRADT/CIR/P/2020/207 dated October 22, 2020 as amended from time to time and Regulation 11 of the SEBI NCS Regulations with the Designated Stock Exchange and informed the Debenture Trustee regarding the creation of such fund. The recovery expense fund may be utilised by Debenture Trustee, in the event of default by our Company under the terms of the Debenture Trust Deed, for taking appropriate legal action to enforce the security.
Conditions for breach of	The conditions for breach of covenants will be finalised upon execution of the
covenants (as specified in	Debenture Trust Deed which shall be executed within a period specified under
Debenture Trust Deed)	Regulation 18 of SEBI NCS Regulations.
Provisions related to Cross	Please refer to the chapter titled "Terms of the Issue – Events of Default" on
Default Clause	page 254.
Roles and responsibilities of	Please see "Terms of the Issue – Trustees for the NCD Holders" on page 253
the Debenture Trustee	
Risk factors pertaining to the	Please see "Risk Factors" on page 19
issue	
Governing law and	The governing law and jurisdiction for the purpose of the Issue shall be Indian
jurisdiction	law, and the competent courts of jurisdiction in New Delhi, India,
	respectively.

^{*} In terms of Regulation 7 of the SEBI NCS Regulations, our Company will undertake this public issue of the NCDs in dematerialised form. However, in terms of section 8(1) of the Depositories Act, our Company, at the request of the Investors who wish to hold the NCDs in physical form will fulfil such request. However, trading in NCDs shall be compulsorily in dematerialized form.

** The Issue shall remain open for subscription on Working Days from 10 a.m. to 5 p.m. (Indian Standard Time) during the period indicated above, except that the Issue may close on such earlier date or extended date as may be decided by the Board of Directors of our Company or Bond Issue Committee thereof subject to receipt of necessary approvals. In the event of an early closure or extension of the Issue, our Company shall ensure that notice of the same is provided to the prospective investors through an advertisement in all the newspapers in which pre-issue advertisement and advertisement for opening or closure of the Issue have been given on or before such earlier or extended date of Issue closure. On the Issue Closing Date, the Application Forms will be accepted only between 10 a.m. and 3 p.m. (Indian Standard Time) and uploaded until 5 p.m. or such extended time as may be permitted by the BSE and NSE. Further, pending mandate requests for bids placed on the last day of bidding will be validated by 5 p.m. (Indian Standard Time) on one Working Day post the Issue Closing Date.

While the NCDs are secured to the tune of 125% of the principal and interest amount or as per the terms of offer document, in favour of Debenture Trustee, it is the duty of the Debenture Trustee to monitor that the security is maintained and the recovery of 125% of the amount shall depend on the market scenario prevalent at the time of enforcement of the security.

Please see "Issue Procedure" on page 268 for details of category wise eligibility and allotment in the Issue.

SPECIFIC TERMS OF NCDs

 $[\bullet]$

Interest and Payment of Interest

[ullet]

Day count convention

Interest shall be computed on an actual/actual basis i.e. on the principal outstanding on the NCDs as per the SEBI Operational Circular.

Please note that in case the NCDs are transferred and/or transmitted in accordance with the provisions of this Draft Prospectus read with the provisions of the Articles of Association of our Company, the transferee of such NCDs or the transferee of deceased holder of NCDs, as the case may be, shall be entitled to any interest which may have accrued on the NCDs subject to such Transferee holding the NCDs on the Record Date.

Terms of payment

The entire face value per NCDs is payable on application. The entire amount of face value of NCDs applied for will be blocked in the relevant ASBA Account maintained with the SCSB. In the event of Allotment of a lesser number of NCDs than applied for, our Company shall unblock the amount blocked on application to the Applicant, in accordance with the terms specified in "*Terms of the Issue – Manner of Payment of Interest / Refund / Redemption*" on page 261.

Participation by any of the above-mentioned Investor classes in this Issue will be subject to applicable statutory and/or regulatory requirements. Applicants are advised to ensure that they have obtained the necessary statutory and/or regulatory permissions/consents/approvals in connection with applying for, subscribing to, or seeking Allotment of NCDs pursuant to the Issue. Further, Applicants are advised to ensure that Applications made by them do not exceed the investment limits or maximum number of NCDs that can be held by them under applicable statutory and/or regulatory provisions.

The NCDs have not been and will not be registered, listed or otherwise qualified in any jurisdiction outside India and may not be offered or sold, and Applications may not be made by persons in any such jurisdiction, except in compliance with the applicable laws of such jurisdiction. In particular, the NCDs have not been and will not be registered under the U.S. Securities Act, 1933, as amended (the "Securities Act") or the securities laws of any state of the United States and may not be offered or sold within the United States or to, or for the account or benefit of, U.S. persons (as defined in Regulation S under the Securities Act) except pursuant to an exemption from, or in a transaction not subject to, the registration requirements of the Securities Act and applicable state securities laws. The Issuer has not registered and does not intend to register under the U.S. Investment Company Act, 1940 in reliance on section 3(c)(7) thereof. This Draft Prospectus may not be forwarded or distributed to any other person and may not be reproduced in any manner whatsoever, and in particular, may not be forwarded to any U.S. Person or to any U.S. address.

Applications may be made in single or joint names (not exceeding three). Applications should be made by Karta in case the Applicant is an HUF. If the Application is submitted in joint names, the Application Form should contain only the name of the first Applicant whose name should also appear as the first holder of the depository account (in case of Applicants applying for Allotment of the NCDs in dematerialized form) held in joint names. If the depository account is held in joint names, the Application Form should contain the name and PAN of the person whose name appears first in the depository account and signature of only this person would be required in the Application Form. This Applicant would be deemed to have signed on behalf of joint holders and would be required to give confirmation to this effect in the Application Form. Please ensure that such Applications contain the PAN of the HUF and not of the Karta.

In the case of joint Applications, all payments will be made out in favour of the first Applicant. All communications will be addressed to the first named Applicant whose name appears in the Application Form and at the address mentioned therein.

For further details, please see "Issue Procedure" on page 268.

TERMS OF THE ISSUE

Authority for the Issue

This Issue has been authorised by the Board of Directors of our Company pursuant to a resolution passed at their meeting held on January 14, 2019. Further, the present borrowing is within the borrowing limits under Section 180(1)(c) of the Companies Act, 2013 duly approved by the Shareholders' *vide* their resolution approved at the annual general meeting dated September 20, 2018.

Principal Terms and Conditions of this Issue

The NCDs being offered as part of the Issue are subject to the provisions of the SEBI NCS Regulations, the Act, the Memorandum and Articles of Association of our Company, the terms of this Draft Prospectus, the Application Forms, the terms and conditions of the Debenture Trust Agreement and the Debenture Trust Deed, other applicable statutory and/or regulatory requirements including those issued from time to time by SEBI/the Government of India/the Stock Exchanges, RBI and/or other statutory/regulatory authorities relating to the offer, issue and listing of securities and any other documents that may be executed in connection with the NCDs.

Ranking of NCDs

The secured NCDs would constitute secured and senior obligations of our Company and shall be first ranking *pari passu* with the existing secured creditors on all loans and advances/ book debts/ receivables, both present and future, of our Company equal to the value of a minimum 1.25 times of the debentures outstanding plus interest accrued thereon, and subject to any obligations under applicable statutory and/or regulatory requirements. The secured NCDs proposed to be issued under the Issue and all earlier issues of secured debentures outstanding in the books of our Company, shall be first ranking *pari passu* without preference of one over the other except that priority for payment shall be as per applicable date of redemption. Our Company confirms that all permissions and/or consents for creation of a *pari passu* charge on the book debts/ loans and advances/ receivables, both present and future and immovable property as stated above, have been obtained from all relevant creditors, lenders and debenture trustees of our Company, who have an existing charge over the above mentioned assets.

Our Company is required to obtain permissions or consents from the prior creditors for proceeding with this Issue. Pursuant to SEBI Circular no. SEBI/HO/MIRSD/CRADT/CIR/P/2020/218 dated November 3, 2020, our Company undertakes, inter alia, that the assets on which charge is created are already charged, the permissions or consent to create *pari passu* charge on the assets of the Company have been obtained from the earlier creditors.

Security

The secured NCDs proposed to be issued will be secured by a first ranking *pari passu* charge on present and future receivables and current assets of the Issuer for the principal amount and accrued interest thereon as specifically set out in and fully described in the Debenture Trust Deed. The secured NCDs will have a security cover of minimum 1.25 times on the principal amount and interest thereon.

The secured NCDs proposed to be issued under this Issue and all earlier secured issues of debentures, bond issuances and loans outstanding in the books of our Company having corresponding assets as security, shall rank pari passu without preference of one over the other except that priority for payment shall be as per applicable date of redemption / repayment.

The Issuer reserves the right to sell or otherwise deal with the receivables, both present and future, including without limitation to create a charge on *pari passu* or exclusive basis thereon for its present and future financial requirements, provided that a minimum-security cover of 1.25 times on the principal amount and accrued interest thereon, is maintained, on such terms and conditions as the Issuer may think appropriate, without the consent of, or intimation to, the NCD Holders or the Debenture Trustee in this connection. However, if consent and/or intimation is required under applicable law, then the Company shall obtain such consents and/or intimation in accordance with such law. We have received necessary consents from the relevant debenture trustees and security trustees for ceding *pari passu* charge in favour of the Debenture Trustee in relation to the NCDs. The security shall be created prior to making the listing application for the NCDs with the Stock Exchange(s)

Further, NCDs shall be considered as secured only if the charged asset is registered with sub-registrar and RoC or Central Registry of Securitisation Asset Reconstruction and Security Interest ("CERSAI") or Depository etc., as applicable, or is independently verifiable by the Debenture Trustee.

Pursuant to the SEBI Circular no. SEBI/HO/MIRSD/CRADT/CIR/P/2020/218 dated November 3, 2020, our Company has entered into the Debenture Trustee Agreement with the Debenture Trustee and proposes to complete the execution of the Debenture Trust Deed before making the application for listing of the NCDs for the benefit of the NCD Holders, the terms of which shall govern the appointment of the Debenture Trustee and the issue of the NCDs.

Without prejudice to the aforesaid, in the event our Company fails to execute the Debenture Trust Deed within the period specified in Regulation 18 of the SEBI NCS Regulations or such other time frame as may be stipulated from time-to-time, our Company shall also pay interest of at least 2% (two per cent) per annum to the NCD holders, over and above the interest rate on the NCDs, till the execution of the Debenture Trust Deed.

The Company, with the approval of its shareholders in terms of the resolution passed under Section 180(1)(a) of the Companies Act, 2013, has, on September 26, 2014, provided consent to the Board of Directors to create charge on the assets of the Company and creation of such security for the Issue of the NCDs are within the authority of the Board.

Debenture Redemption Reserve

In accordance with recent amendments to the Companies Act, 2013, and the Companies (Share Capital and Debentures) Rules 2014, read with Regulation16 of the SEBI NCS Regulations, any non-banking finance company that intends to issue debentures to the public are no longer required to create a DRR for the purpose of redemption of debentures. The Government, in the union budget for the Financial Year 2019-2020 had announced that non-banking finance companies raising funds in public issues would be exempt from the requirement of creating a DRR.

Pursuant to the amendment to the Companies (Share Capital and Debentures) Rules 2014, notified on August 16, 2019, and as on the date of filing of this Draft Prospectus, the Company is not required to create DRR for the purpose of redemption of the NCDs. Accordingly, no debenture redemption reserve shall be created by our Company for the purpose of redemption of the NCDs or in connection with the Issue. The Company shall, as per the Companies (Share Capital and Debentures) Rules 2014 and other laws applicable from time to time, invest or deposit, as the case may be, the applicable amounts, within the specified timelines, in respect of debentures maturing during the year ending on the 31st day of March of the next year, in any one or more methods of investments or deposits stipulated under the applicable law. Provided that the amount remaining invested or deposited, as the case may be, shall not at any time fall below the specified percentage, which is presently stipulated at 15% (fifteen percent) of the amount of the debentures maturing during the year ending on March 31 of the next year, in any of the following instruments or such other instruments as may be permitted under the applicable laws.

- 1. in deposits with any scheduled bank, free from any charge or lien
- 2. in unencumbered securities of the Central Government or any State Government;
- 3. in unencumbered securities mentioned in sub-clause (a) to (d) and (ee) of section 20 of the Indian Trusts Act. 1882:
- 4. in unencumbered bonds issued by any other company which is notified under sub-clause (f) of section 20 of the Indian Trusts Act, 1882:

Provided further that the amount invested or deposited as above shall not be used for any purpose other than for redemption of debentures maturing during the year referred above.

Face Value

The face value of each of the NCD shall be ₹1,000.

Trustees for the NCD Holders

We have appointed Beacon Trusteeship Limited to act as the Debenture Trustee for the NCD Holders in terms of Regulation 8 of the SEBI NCS Regulations and Section 71 (5) of the Companies Act, 2013 and the rules prescribed

thereunder. We and the Debenture Trustee will execute a Debenture Trust Deed, before making the application for listing of NCDs, *inter alia*, specifying the powers, authorities and obligations of the Debenture Trustee and us. The NCD Holder(s) shall, without further act or deed, be deemed to have irrevocably given their consent to the Debenture Trustee or any of its agents or authorised officials to do all such acts, deeds, matters and things in respect of or relating to the NCDs as the Debenture Trustee may in its absolute discretion deem necessary or require to be done in the interest of the NCD Holder(s). Any payment made by us to the Debenture Trustee on behalf of the NCD Holder(s) shall discharge us *pro tanto* to the NCD Holder(s).

The Debenture Trustee will protect the interest of the NCD Holders in the event of default by us in regard to timely payment of interest and repayment of principal and they will take necessary action at our cost.

Events of Default:

Subject to the terms of the Debenture Trust Deed, the Debenture Trustee at its discretion may, or if so requested in writing by the holders of at least three-fourths of the outstanding amount of the NCDs or with the sanction of a special resolution, passed at a meeting of the NCD Holders, (subject to being indemnified and/or secured by the NCD Holders to its satisfaction), give notice to our Company specifying that the NCDs and/or any particular Series of NCDs, in whole but not in part are and have become due and repayable on such date as may be specified in such notice *inter alia* if any of the events listed below occurs (and is not cured within permissible cure period(s) set out under the Debenture Trust Deed). The description below is indicative; and a complete list of events of default and its consequences will be specified in the Debenture Trust Deed:

Indicative list of Events of Default:

- (i) default is committed in payment of the principal amount of the NCDs on the due date(s);
- (ii) default is committed in payment of any interest on the NCDs on the due date(s);
- (iii) Default is committed in the performance of any other covenants, conditions or agreements on the part of the Company under the Debenture Trust Deed or the other Transaction Documents or deeds entered into between the Company and the Debenture Holder(s)/ Beneficial Owner(s)/ Debenture Trustee;
- (iv) Default is committed if any information given by the Company in the Prospectus, the Transaction Documents and/or other information furnished and/or the representations and warranties given/deemed to have been given by the Company to the Debenture Holder(s)/ Beneficial Owner(s) for financial assistance by way of subscription to the Debenture is or proves to be misleading or incorrect in any material respect or is found to be incorrect:
- (v) Default is committed if the Company is unable to pay its material debts and has admitted in writing its inability to pay its debts as they mature;
- (vi) The Company has voluntarily or involuntarily become the subject of proceedings under any bankruptcy or insolvency law or suffered any action to be taken for its reorganisation, liquidation or dissolution;
- (vii) Default is committed if extraordinary circumstances have occurred which makes it impossible for the Company to fulfill its obligations under the Debenture Trust Deed and/or the Debentures;
- (viii) The Company ceases to carry on its business or gives notice of its intention to do so;
- (ix) Default is committed if the Company a receiver or liquidator has been appointed or allowed to be appointed for any or the entire part of the undertaking of the Company;
- (x) If it becomes unlawful for the company to perform any of its obligations under any transaction document;
- (xi) Any expropriation, attachment, sequestration, distress, execution or any other creditors' process affects hypothecated properties of the Company;
- (xii) Except as stated in the Debenture Trust Deed and this Draft Prospectus, any security created at any time during the tenure of the NCDs, without prior written consent of the Debenture Trustee (if required by applicable laws) or unless otherwise provided for in the Debenture Trust Deed, the Company, attempts or purports to create

any charge, mortgage, pledge, hypothecation, lien or other encumbrance over any of the hypothecated properties; and

Any other event described as an Event of Default in the Disclosure Documents/ Prospectus and the Transaction Documents. In accordance with the circular (SEBI/HO/MIRSD/CRADT/CIR/P/2020/203) dated October 13, 2020 issued by SEBI on "Standardisation of procedure to be followed by Debenture Trustee(s) in case of 'Default' by Issuers of listed debt securities", post the occurrence of a "default", the consent of the NCD Holders for entering into an inter-creditor agreement (the "ICA") /enforcement of security shall be sought by the debenture trustee after providing a notice to the investors in the manner stipulated under applicable law. Further, the meeting of the NCD Holders shall be held within the period stipulated under applicable law. In case(s) where majority of investors express their consent to enter into the ICA, the debenture trustee shall enter into the ICA on behalf of the investors upon compliance with the conditions as stipulated in the abovementioned circular. In case consents are not received for signing the ICA, the debenture trustee shall take further action, if any, as per the decision taken in the meeting of the investors. The consent of the majority of investors shall mean the approval of not less than 75% of the investors by value of the outstanding debt and 60% of the investors by number at the ISIN level.

Regulation 51 read with the Explanation to Clause A (11) in Part B of Schedule III of the SEBI Listing Regulations, defines 'default' as non-payment of interest or principal amount in full on the pre-agreed date which shall be recognized at the first instance of delay in the servicing of any interest or principal on debt.

It is hereby confirmed, in case of an occurrence of a "default", the Debenture Trustee shall abide and comply with the procedures mentioned in the abovementioned circular (SEBI/HO/MIRSD/CRADT/CIR/P/2020/203) dated October 13, 2020 issued by SEBI.

NCD Holder not a Shareholder

The NCD Holders will not be entitled to any of the rights and privileges available to the equity and/or preference shareholders of our Company, except to the extent of the right to receive the annual reports of our Company and such other rights as may be prescribed under the Companies Act, 2013 and the rules prescribed thereunder and the SEBI Listing Regulations.

Rights of NCD Holders

Some of the significant rights available to the NCD Holders are as follows:

- 1. The NCDs shall not, except as provided in the Companies Act, 2013, our Memorandum and Articles of Association and/or the Debenture Trust Deed, confer upon the holders thereof any rights or privileges available to our Company's members/shareholders including, without limitation, the right to receive notices or annual reports of, or to attend and/or vote at any general meeting of our Company's members/shareholders. However, if any resolution affecting the rights attached to the NCDs is to be placed before the members/shareholders of our Company, the said resolution will first be placed before the concerned registered NCD Holders, for their consideration. In terms of Section 136 (1) of the Companies Act, 2013, holders of NCDs shall be entitled to a copy of the balance sheet and copy of trust deed on a specific request made to our Company.
- 2. Subject to applicable statutory/regulatory requirements and terms of the Debenture Trust Deed, including requirements of the RBI, the rights, privileges and conditions attached to the NCDs may be varied, modified and/or abrogated with the consent in writing of the holders of at least three-fourths of the outstanding amount of the NCDs or with the sanction of a special resolution passed at a meeting of the concerned NCD Holders, provided that nothing in such consent or resolution shall be operative against us, where such consent or resolution modifies or varies the terms and conditions governing the NCDs, if the same are not acceptable to us.
- 3. Subject to applicable statutory/regulatory requirements and terms of the Debenture Trust Deed, the registered NCD Holder or in case of joint-holders, the one whose name stands first in the register of debenture holders shall be entitled to vote in respect of such NCDs, either in person or by proxy, at any meeting of the concerned NCD Holders and every such holder shall be entitled to one vote on a show of hands and on a poll, his/her voting rights on every resolution placed before such meeting of the NCD Holders shall be in proportion to the outstanding nominal value of NCDs held by him/her.
- 4. The NCDs are subject to the provisions of the SEBI NCS Regulations, the Companies Act, 2013, the

Memorandum and Articles of Association of our Company, the terms of this Draft Prospectus, the Prospectus, the Application Forms, the terms and conditions of the Debenture Trust Deed, requirements of the RBI, other applicable statutory and/or regulatory requirements relating to the issue and listing, of securities and any other documents that may be executed in connection with the NCDs.

- 5. The Depositories shall maintain the up to date record of holders of the NCDs in dematerialised Form. In terms of Section 88(3) of the Companies Act, 2013, the register and index of beneficial of NCDs maintained by a Depository for any NCD in dematerialised form under Section 11 of the Depositories Act shall be deemed to be a Register of NCD holders for this purpose.
- 6. A register of NCD Holders holding NCDs in physical form pursuant to rematerialisation ("**Register of NCD Holders**") will be maintained in accordance with Section 88 of the Companies Act, 2013 and all interest and principal sums becoming due and payable in respect of the NCDs will be paid to the registered holder thereof for the time being or in the case of joint-holders, to the person whose name stands first in the Register of NCD Holders as on the Record Date. For the NCDs issued in dematerialised form, the Depositories shall also maintain the up to date record of holders of the NCDs in dematerialised Form. In terms of Section 88(3) of the Companies Act, 2013, the register and index of beneficial of NCDs maintained by a Depository for any NCDs in dematerialised form under Section 11 of the Depositories Act shall be deemed to be a Register of NCD holders for this purpose.
- 7. Subject to compliance with RBI requirements, the NCDs can be rolled over only with the consent of the holders and after providing 15 days prior notice for such roll over in accordance with Regulation 39 of the SEBI NCS Regulations. Our Company may redeem the debt securities of all the debt securities holders, who have not given their positive consent to the roll-over.

The aforementioned rights of the NCD Holders are merely indicative. The final rights of the NCD Holders will be as per the terms of the Prospectus and the Debenture Trust Deed.

Nomination facility to NCD Holder

In accordance with Rule 19 of the Companies (Share Capital and Debentures) Rules, 2014 ("Rule 19") and the Companies Act, 2013, the sole NCD holder, or first NCD holder, along with other joint NCD Holders' (being individual(s)), may nominate, in the Form No. SH.13, any one person with whom, in the event of the death of Applicant the NCDs were Allotted, if any, will vest. Where the nomination is made in respect of the NCDs held by more than one person jointly, all joint holders shall together nominate in Form No.SH.13 any person as nominee. A nominee entitled to the NCDs by reason of the death of the original holder(s), will, in accordance with Rule 19 and Section 56 of the Companies Act, 2013, be entitled to the same benefits to which he or she will be entitled if he or she were the registered holder of the NCDs. Where the nominee is a minor, the NCD holder(s) may make a nomination to appoint, in Form No. SH.14, any person to become entitled to NCDs in the event of the holder's death during minority. A nomination will stand rescinded on a sale/transfer/alienation of NCDs by the person nominating. A buyer will be entitled to make a fresh nomination in the manner prescribed. Fresh nomination can be made only on the prescribed form available on request at our Registered Office, Corporate Office or with the Registrar to the Issue.

NCD Holder(s) are advised to provide the specimen signature of the nominee to us to expedite the transmission of the NCD(s) to the nominee in the event of demise of the NCD Holder(s). The signature can be provided in the Application Form or subsequently at the time of making fresh nominations. This facility of providing the specimen signature of the nominee is purely optional.

In accordance with Rule 19, any person who becomes a nominee by virtue of the Rule 19, will on the production of such evidence as may be required by the Board, elect either:

- to register himself or herself as holder of NCDs; or
- to make such transfer of the NCDs, as the deceased holder could have made.

Further, our Board may at any time give notice requiring any nominee to choose either to be registered himself or herself or to transfer the NCDs, and if the notice is not complied with, within a period of 90 days, our Board may thereafter withhold payment of all interests or other monies payable in respect of the NCDs, until the requirements of the notice have been complied with.

For all NCDs held in the dematerialised form, nominations registered with the respective Depository Participant of the Applicant would prevail. If the investors require changing their nomination, they are requested to inform their respective Depository Participant in connection with NCDs held in the dematerialised form.

Since the allotment of NCDs will be made only in dematerialised mode, there is no need to make a separate nomination with our Company. Nominations registered with the respective Depository Participant of the Applicant would prevail. If the investors require changing their nomination, they are requested to inform their respective Depository Participant.

Applicants who have opted for rematerialisation of NCDs and are holding the NCDs in the physical form should provide required details in connection with their nominee to our Company.

Jurisdiction

Exclusive jurisdiction for the purpose of the Issue is with the competent courts of jurisdiction in New Delhi, India.

Application in the Issue

NCDs being issued through this Offer Document can be applied for, through a valid Application Form filled in by the applicant along with attachments, as applicable. Further, Applications in this Issue shall be made through the ASBA facility only.

In terms of Regulation 7 of SEBI NCS Regulations, our Company will make public issue of the NCDs in the dematerialised form only.

However, in the terms of Section 8(1) of the Depositories Act, our Company at the request of the Investors who wish to hold the NCDs in physical form will rematerialise the NCDs. However, trading of the NCDs shall be compulsorily in dematerialised form only.

Form of Allotment and Denomination of NCDs

The trading of the NCDs on the Stock Exchange shall be in dematerialised form only in multiples of one 1 (one) NCD ("Market Lot"). Allotment in the Issue to all Allottees, will be in electronic form i.e., in dematerialised form and in multiples of one NCD.

A successful Applicant can also request for the issue of NCDs certificates in the denomination of 1 (one) NCD at any time post allotment of the NCDs ("Market Lot").

It is however distinctly to be understood that the NCDs pursuant to this issue shall be traded only in demat form.

In respect of consolidated certificates, we will, only upon receipt of a request from the NCD Holder, split such consolidated certificates into smaller denominations subject to the minimum of Market Lot. No fees would be charged for splitting of NCD certificates in Market Lots, but stamp duty payable, if any, would be borne by the NCD Holder. The request for splitting should be accompanied by the original NCD certificate which would then be treated as cancelled by us.

Transfer/Transmission of NCD(s)

The NCDs shall be transferred or transmitted freely in accordance with the applicable provisions of the Companies Act, 2013. The NCDs held in dematerialised form shall be transferred subject to and in accordance with the rules/procedures as prescribed by NSDL/CDSL and the relevant DPs of the transfer or transferee and any other applicable laws and rules notified in respect thereof. The transferee(s) should ensure that the transfer formalities are completed prior to the Record Date.

In the absence of the same, interest will be paid/redemption will be made to the person, whose name appears in the register of debenture holders maintained by the Depositories. In such cases, claims, if any, by the transferees would need to be settled with the transferor(s) and not with the Issuer or Registrar. The seller should give delivery instructions containing details of the buyer's DP account to his depository participant.

Please see "Issue Structure – Interest and Payment of Interest" on page 251 for the implications on the interest applicable to NCDs held by different category of Investors on the Record Date. Pursuant to the SEBI (Listing

Obligations and Disclosure Requirements) (Fourth Amendment) Regulations, 2018 ("SEBI LODR IV Amendment"), NCDs held in physical form, pursuant to any rematerialisation, as above, cannot be transferred except by way of transmission or transposition, from December 4, 2018. However, any trading of the NCDs issued pursuant to this Issue shall be compulsorily in dematerialised form only.

Title

The NCD Holder for the time being appearing in the record of beneficial owners maintained by the Depository shall be treated for all purposes by our Company, the Debenture Trustee, the Depositories and all other persons dealing with such person as the holder thereof and its absolute owner for all purposes.

Succession

Where NCDs are held in joint names and one of the joint holders dies, the survivor(s) will be recognised as the NCD Holder(s). It will be sufficient for our Company to delete the name of the deceased NCD Holder after obtaining satisfactory evidence of his death. Provided, a third person may call on our Company to register his name as successor of the deceased NCD Holder after obtaining evidence such as probate of a will for the purpose of proving his title to the debentures. In the event of demise of the sole or first holder of the Debentures, our Company will recognise the executors or administrator of the deceased NCD Holders, or the holder of the succession certificate or other legal representative as having title to the Debentures only if such executor or administrator obtains and produces probate or letter of administration or is the holder of the succession certificate or other legal representation, as the case may be, from an appropriate court in India. The directors of our Company in their absolute discretion may, in any case, dispense with production of probate or letter of administration or succession certificate or other legal representation.

Where a non-resident Indian becomes entitled to the NCDs by way of succession, the following steps have to be complied with:

- 1. Documentary evidence to be submitted to the Legacy Cell of the RBI to the effect that the NCDs were acquired by the non-resident Indian as part of the legacy left by the deceased NCD Holder.
- 2. Proof that the non-resident Indian is an Indian national or is of Indian origin.
- 3. Such holding by a non-resident Indian will be on a non-repatriation basis.

Joint-holders

Where two or more persons are holders of any NCD(s), they shall be deemed to hold the same as joint holders with benefits of survivorship subject to other provisions contained in the Articles.

Procedure for Re-materialisation of NCDs

NCD Holders who wish to hold the NCDs in physical form may do so by submitting a request to their DP at any time after Allotment in accordance with the applicable procedure stipulated by the DP, in accordance with the Depositories Act and/or rules as notified by the Depositories from time to time. Holders of NCDs who propose to rematerialise their NCDs, would have to mandatorily submit details of their bank mandate along with a copy of any document evidencing that the bank account is in the name of the holder of such NCDs and their Permanent Account Number to our Company and the DP. No proposal for rematerialisation of NCDs would be considered if the aforementioned documents and details are not submitted along with the request for such rematerialisation.

Restriction on transfer of NCDs

There are no restrictions on transfers and transmission of NCDs allotted pursuant to this Issue. Pursuant to the SEBI LODR IV Amendment, NCDs held in physical form, pursuant to any rematerialisation, as above, cannot be transferred except by way of transmission or transposition, from December 4, 2018. However, any trading of the NCDs issued pursuant to this Issue shall be compulsorily in dematerialised form only.

Period of Subscription

ISSUE PROGRAMME	
ISSUE OPENS ON	[•]
ISSUE CLOSES ON	[•]

The Issue shall remain open for subscription on Working Days from 10 a.m. to 5 p.m. (Indian Standard Time) during the period indicated above, except that the Issue may close on such earlier date or extended date as may be decided by the Board of Directors of our Company or Bond Issue Committee thereof subject to receipt of necessary approvals. In the event of an early closure or extension of the Issue, our Company shall ensure that notice of the same is provided to the prospective investors through an advertisement in a daily national newspaper and a daily regional newspaper with wide circulation at the place where the registered office of the Company is situated on or before such earlier or extended date of Issue closure. On the Issue Closing Date, the Application Forms will be accepted only between 10 a.m. and 3 p.m. (Indian Standard Time) and uploaded until 5 p.m. or such extended time as may be permitted by BSE and NSE. Further, pending mandate requests for bids placed on the last day of bidding will be validated by 5 p.m. (Indian Standard Time) on one Working Day post the Issue Closing Date. For further details please refer to the section titled "Issue Related Information" on page 247.

Due to limitation of time available for uploading the Applications on the Issue Closing Date, Applicants are advised to submit their Application Forms one day prior to the Issue Closing Date and, no later than 3.00 p.m. (Indian Standard Time) on the Issue Closing Date. Applicants are cautioned that in the event a large number of Applications are received on the Issue Closing Date, there may be some Applications which are not uploaded due to lack of sufficient time to upload. Such Applications that cannot be uploaded will not be considered for allocation under the Issue. Application Forms will only be accepted on Working Days during the Issue Period. Neither our Company, nor the Lead Managers or Trading Members of the Stock Exchanges are liable for any failure in uploading the Applications due to failure in any software/ hardware systems or otherwise. Please note that the Basis of Allotment under the Issue will be on the basis of date of upload of each application into the electronic book of the Stock Exchanges in accordance with the SEBI Operational Circular. However, in the event of oversubscription, on such date, the allotments would be made to the applicants on proportionate basis.

Payment of Interest/Maturity Amount will be made to those Debenture Holders whose names appear in the Register of Debenture Holders (or to first holder in case of joint-holders) as on Record Date.

We may enter into an arrangement with one or more banks in one or more cities for direct credit of interest to the account of the Investors. In such cases, interest, on the Interest Payment Date, would be directly credited to the account of those Investors who have given their bank mandate.

We may offer the facility of NACH, NEFT, RTGS, Direct Credit and any other method permitted by RBI and SEBI from time to time to help Debenture Holders. The terms of this facility (including towns where this facility would be available) would be as prescribed by RBI. Please see, "- *Manner of Payment of Interest / Refund / Redemption*" on page 261.

Taxation

As per clause (ix) of Section 193 of the I.T. Act, no tax is required to be withheld on any interest payable on any security issued by a company, where such security is in dematerialised form and is listed on a recognised stock exchange in India in accordance with the Securities Contracts (Regulation) Act, 1956 (42 of 1956) and the rules made thereunder. Accordingly, no tax will be deducted at source from the interest on listed NCDs held in the dematerialised form.

However, in case of NCDs held in physical form, as per the current provisions of the IT Act, tax will not be deducted at source from interest payable on such NCDs held by the investor, if such interest does not exceed ₹5,000 in any financial year. If interest exceeds the prescribed limit of ₹5,000 on account of interest on the NCDs, then the tax will be deducted at applicable rate. However in case of NCD Holders claiming non-deduction or lower deduction of tax at source, as the case may be, the NCD Holder should furnish either (a) a declaration (in duplicate) in the prescribed form i.e. (i) Form 15H which can be given by individuals who are of the age of 60 years or more (ii) Form 15G which can be given by all applicants (other than companies, and firms), or (b) a certificate, from the Assessing Officer which can be obtained by all applicants (including companies and firms) by making an application in the prescribed form i.e. Form No.13. The aforesaid documents, as may be applicable, should be submitted at the office of the Registrar quoting the name of the sole/ first NCD Holder, NCD folio number and the distinctive

number(s) of the NCD held, at least seven days prior to the Record Date to ensure non-deduction/lower deduction of tax at source from interest on the NCD. The investors need to submit Form 15H/15G/certificate in original with the Assessing Officer for each financial year during the currency of the NCD to ensure non-deduction or lower deduction of tax at source from interest on the NCD.

Any tax exemption certificate/document, if any, must be lodged at the office of the Registrar at least seven days prior to the Record Date or as specifically required, failing which tax applicable on interest will be deducted at source on accrual thereof in our Company's books and/or on payment thereof, in accordance with the provisions of the IT Act and/or any other statutory modification, enactment or notification as the case may be. A tax deduction certificate will be issued for the amount of tax so deducted.

Subject to the terms and conditions in connection with computation of applicable interest on the Record Date, please note that in case the NCDs are transferred and/or transmitted in accordance with the provisions of this Draft Prospectus read with the provisions of the Articles of Association of our Company, the transferee of such NCDs or the deceased holder of NCDs, as the case may be, shall be entitled to any interest which may have accrued on the NCDs.

Day Count Convention

Interest shall be computed on actual/actual basis i.e., on the principal outstanding on the NCDs as per the SEBI Operational Circular.

Effect of holidays on payments

If the date of payment of interest does not fall on a Working Day, then the interest payment will be made on succeeding Working Day (the "Effective Date"), however the calculation for payment of interest will be only till the originally stipulated Interest Payment Date. The dates of the future interest payments would be as per the originally stipulated schedule. Payment of interest will be subject to the deduction of tax as per Income Tax Act or any statutory modification or re-enactment thereof for the time being in force. In case the Maturity Date (also being the last Interest Payment Date) does not fall on a Working Day, the payment will be made on the immediately preceding Working Day, along with coupon/interest accrued on the NCDs until but excluding the date of such payment. The interest/redemption payments shall be made only on the days when the money market is functioning in Mumbai.

Illustration for guidance in respect of the day count convention and effect of holidays on payments

The illustration for guidance in respect of the day count convention and effect of holidays on payments, as required by the SEBI Operational Circular will be disclosed in the Prospectus.

Application Size

Each Application should be for a minimum of 10 NCDs and multiples of one NCD thereof. The minimum Application size for each Application would be ₹10,000 (for any/all kinds of Series of NCDs either taken individually or collectively) and in multiples of ₹1,000 thereafter.

Applicants can apply for any or all types of NCDs offered hereunder (any/all series) provided the Applicant has applied for minimum application size using the same Application Form.

Applicants are advised to ensure that applications made by them do not exceed the investment limits or maximum number of NCDs that can be held by them under applicable statutory and or regulatory provisions.

Maturity and Redemption

 $[\bullet]$

Put/Call Option

Not Applicable

Form and Denomination

In case of NCDs held under different series, as specified in the Prospectus, by an NCD Holder, separate certificates will be issued to the NCD Holder for the aggregate amount of the NCDs held under each series. It is however distinctly to be understood that the NCDs pursuant to this Issue shall be traded only in dematerialised form. Further, no action is required on the part of NCD holder(s) at the time of redemption of NCDs.

Terms of Payment

The entire face value per NCDs is payable on application (except in case of ASBA Applicants). In case of ASBA Applicants, the entire amount of face value of NCDs applied for will be blocked in the relevant ASBA Account maintained with the SCSB. In the event of Allotment of a lesser number of NCDs than applied for, our Company shall refund the amount paid on application to the Applicant, in accordance with the terms of the Prospectus.

Manner of Payment of Interest / Refund / Redemption

The manner of payment of interest / refund / redemption in connection with the NCDs is set out below:

For NCDs held in physical form on account of rematerialisation

The bank details will be obtained from the Registrar to the Issue for payment of interest / refund / redemption as the case may be along with the rematerialisation request.

For NCDs applied / held in electronic form:

The bank details will be obtained from the Depositories for payment of Interest / refund / redemption as the case may be. Applicants who have applied for or are holding the NCDs in electronic form, are advised to immediately update their bank account details as appearing on the records of the depository participant. Please note that failure to do so could result in delays in credit of refunds to the Applicant at the Applicant's sole risk, and the Lead Managers, our Company nor the Registrar to the Issue shall have any responsibility and undertake any liability for the same.

The mode of interest / refund / redemption payments shall be undertaken in the following order of preference:

1. Direct Credit

Investors having their bank account with the Refund Bank, shall be eligible to receive refunds, if any, through direct credit. The refund amount, if any, would be credited directly to their bank account with the Refund Banker.

2. NACH

National Automated Clearing House which is a consolidated system of ECS. Payment of refund would be done through NACH for Applicants having an account at one of the centres specified by the RBI, where such facility has been made available. This would be subject to availability of complete bank account details including Magnetic Ink Character Recognition (MICR) code wherever applicable from the depository. The payment of refund through NACH is mandatory for Applicants having a bank account at any of the centres where NACH facility has been made available by the RBI (subject to availability of all information for crediting the refund through NACH including the MICR code as appearing on a cheque leaf, from the depositories), except where applicant is otherwise disclosed as eligible to get refunds through NEFT or Direct Credit or RTGS.

3. **RTGS**

Applicants having a bank account with a participating bank and whose interest payment/ refund/ redemption amounts exceed ₹200,000, or such amount as may be fixed by RBI from time to time, have the option to receive refund through RTGS. Such eligible Applicants who indicate their preference to receive interest payment/ refund/ redemption through RTGS are required to provide the IFSC code in the Application Form or intimate our Company and the Registrar to the Issue at least seven days prior to the Record Date. Charges, if any, levied by the Applicant's bank receiving the credit would be borne by the Applicant. In the event the same is not provided, interest payment/ refund/ redemption shall be made through NACH subject to availability of complete bank account details for the same as stated above.

4. NEFT

Payment of interest/ refunds/ redemption shall be undertaken through NEFT wherever the Applicants' banks have been assigned the Indian Financial System Code ("**IFSC**"), which can be linked to a Magnetic Ink Character Recognition ("**MICR**"), if any, available to that particular bank branch. The IFSC Code will be obtained from the website of RBI as on a date immediately prior to the date of payment of refund, duly mapped with MICR numbers. Wherever the Applicants have registered their nine digit MICR number and their bank account number while opening and operating the demat account, the same will be duly mapped with the IFSC Code of that particular bank branch and the payment of interest/ refund/ redemption will be made to the applicants through this method.

5. Registered Post/Speed Post

For all other applicants, including those who have not updated their bank particulars with the MICR code, the interest payment / refund / redemption orders shall be dispatched through speed post/ registered post.

Please note that applicants are eligible to receive payments through the modes detailed in (1), (2) (3), and (4) herein above provided they provide necessary information for the above modes and where such payment facilities are allowed / available.

Please note that our Company shall not be responsible to the holder of NCD, for any delay in receiving credit of interest / refund / redemption so long as our Company has initiated the process of such request in time.

In case of ASBA Applicants, the Registrar to the Issue will issue requisite instructions to the relevant SCSBs to unblock amounts in the ASBA Accounts of the Applicants representing the amounts to be refunded to the Applicants.

6. The Registrar to the Issue shall instruct the relevant SCSB or in case of Bids by Retail Individual Investors applying through the UPI Mechanism to the Sponsor Bank, to revoke the mandate and to unblock the funds in the relevant ASBA Account to the extent of the Application Amount specified in the Application Forms for withdrawn, rejected or unsuccessful or partially successful Applications within six Working Days of the Issue Closing Date.

Printing of Bank Particulars on Interest/ Redemption Warrants

As a matter of precaution against possible fraudulent encashment of refund orders and interest/redemption warrants due to loss or misplacement, the particulars of the Applicant's bank account are mandatorily required to be given for printing on the orders/ warrants. In relation to NCDs applied and held in dematerialised form, these particulars would be taken directly from the depositories. In case of NCDs held in physical form either on account of rematerialisation or transfer, the investors are advised to submit their bank account details with our Company / Registrar at least 7 (seven) days prior to the Record Date failing which the orders / warrants will be dispatched to the postal address of the holder of the NCDs as available in the records of our Company. Bank account particulars will be printed on the orders/ warrants which can then be deposited only in the account specified.

Loan against NCDs

Pursuant to the RBI Circular dated June 27, 2013, our Company, being an NBFC, is not permitted to extend any loans against the security of its NCDs.

Buy Back of NCDs

Our Company may, at its sole discretion, from time to time, consider, subject to applicable statutory and/or regulatory requirements, buyback of NCDs, upon such terms and conditions as may be decided by our Company.

Our Company may from time to time invite the NCD Holders to offer the NCDs held by them through one or more buy-back schemes and/or letters of offer upon such terms and conditions as our Company may from time to time determine, subject to applicable statutory and/or regulatory requirements. Such NCDs which are bought back may be extinguished, re-issued and/or resold in the open market with a view of strengthening the liquidity of the NCDs in the market, subject to applicable statutory and/or regulatory requirements.

Record Date

15 (fifteen) days prior to the relevant Interest Payment Date, relevant Redemption Date for NCDs issued under the Prospectus or as may be otherwise prescribed by the Stock Exchanges. In case of redemption of NCDs, the trading in the NCDs shall remain suspended between the record date and the date of redemption. In the event the Record Date falls on a Sunday or holiday of Depositories, the succeeding Working Day or a date notified by the Company to the Stock Exchanges shall be considered as Record Date.

Procedure for Redemption by NCD Holders

The procedure for redemption is set out below:

NCDs held in physical form pursuant to rematerialisation of NCDs:

No action would ordinarily be required on the part of the NCD Holder at the time of redemption and the redemption proceeds would be paid to those NCD Holders whose names stand in the register of debenture holders maintained by us on the Record Date fixed for the purpose of Redemption. However, our Company may require that the NCD certificate(s), duly discharged by the sole holder/all the joint-holders (signed on the reverse of the NCD certificates) be surrendered for redemption on maturity and should be sent by the NCD Holders by Registered Post with acknowledgment due or by hand delivery to our office or to such persons at such addresses as may be notified by us from time to time. NCD Holders may be requested to surrender the NCD certificates in the manner as stated above, not more than three months and not less than one month prior to the redemption date so as to facilitate timely payment.

We may at our discretion redeem the NCDs without the requirement of surrendering of the NCD certificates by the holder(s) thereof. In case we decide to do so, the holders of NCDs need not submit the NCD certificates to us and the redemption proceeds would be paid to those NCD holders whose names stand in the register of debenture holders maintained by us on the Record Date fixed for the purpose of redemption of NCDs. In such case, the NCD certificates would be deemed to have been cancelled. Also see the para "Payment on Redemption" given below.

NCDs held in electronic form:

No action is required on the part of NCD holder(s) at the time of redemption of NCDs.

Payment on Redemption

The manner of payment of redemption is set out below*.

NCDs held in physical form on account of rematerialisation

The payment on redemption of the NCDs will be made by way of cheque/pay order/ electronic modes. However, if our Company so requires, the aforementioned payment would only be made on the surrender of NCD certificates, duly discharged by the sole holder/ all the joint-holders (signed on the reverse of the NCD certificates). Despatch of cheques/ pay orders, etc. in respect of such payment will be made on the redemption date or (if so requested by our Company in this regard) within a period of 30 days from the date of receipt of the duly discharged NCD certificate.

In case we decide to do so, the redemption proceeds in the manner stated above would be paid on the redemption date to those NCD Holders whose names stand in the register of debenture holders maintained by us on the Record Date fixed for the purpose of Redemption. Hence the transferees, if any, should ensure lodgment of the transfer documents with us at least seven days prior to the Record Date. In case the transfer documents are not lodged with us at least seven days prior to the Record Date and we dispatch the redemption proceeds to the transferor, claims in respect of the redemption proceeds should be settled amongst the parties inter se and no claim or action shall lie against us or the Registrar to the Issue.

Our liability to NCD Holders towards his/their rights including for payment or otherwise shall stand extinguished from the redemption in all events and when we dispatch the redemption amounts to the NCD Holders.

Further, we will not be liable to pay any interest, income or compensation of any kind from the date of redemption of the NCDs.

NCDs held in electronic form

On the redemption date, redemption proceeds would be paid by cheque/ pay order/ electronic mode to those NCD Holders whose names appear on the list of beneficial owners given by the Depositories to us. These names would be as per the Depositories' records on the Record Date fixed for the purpose of redemption. These NCDs will be simultaneously extinguished to the extent of the amount redeemed through appropriate debit corporate action upon redemption of the corresponding value of the NCDs. It may be noted that in the entire process mentioned above, no action is required on the part of NCD Holders.

Our liability to NCD Holders towards his/their rights including for payment/ redemption in all events shall end when we dispatch the redemption amounts to the NCD Holders.

Further, we will not be liable to pay any interest, income or compensation of any kind from the date of redemption of the NCDs.

*In the event, the interest / payout of total coupon / redemption amount is a fraction and not an integer, such amount will be rounded off to the nearest integer. By way of illustration if the redemption amount is $\gtrless 1,837.5$, then the amount shall be rounded off to $\gtrless 1,838$.

Recovery Expense Fund

The Company has created a recovery expense fund and deposit an amount equal to 0.01% of the issue size subject to maximum of ₹25 lakhs towards recovery expense fund ("**Recovery Expense Fund**"/"**REF**") with the Designated Stock Exchange in the manner specified by SEBI and informed the Debenture Trustee about the same.

The Recovery Expense fund may be utilised by Debenture Trustee, in the event of default by the Company, for taking appropriate legal action to enforce the security.

Issue of Duplicate NCD Certificate(s)

If any NCD certificate(s) is/are mutilated or defaced or the cages for recording transfers of NCDs are fully utilised, the same may be replaced by us against the surrender of such certificate(s). Provided, where the NCD certificate(s) are mutilated or defaced, the same will be replaced as aforesaid only if the certificate numbers and the distinctive numbers are legible.

If any NCD certificate is destroyed, stolen or lost then upon production of proof thereof to our satisfaction and upon furnishing such indemnity/security and/or documents as we may deem adequate, duplicate NCD certificate(s) shall be issued. Upon issuance of a duplicate NCD certificate, the original NCD certificate shall stand cancelled.

Right to reissue NCD(s)

Subject to the provisions of the Companies Act, 2013, where we have fully redeemed or repurchased any NCDs, we shall have and shall be deemed always to have had the right to keep such NCDs in effect without extinguishment thereof, for the purpose of resale or re-issue and in exercising such right, we shall have and be deemed always to have had the power to resell or reissue such NCDs either by reselling or re-issuing the same NCDs or by issuing other NCDs in their place. The aforementioned right includes the right to reissue original NCDs.

Common form of transfer

Our Company undertakes that there shall be a common form of transfer for the NCDs and the provisions of the Companies Act, 2013 and all applicable laws including the FEMA and the rules and regulations thereunder shall be duly complied with in respect of all transfer of debentures and registration thereof.

Sharing of Information

We may, at our option, use on our own, as well as exchange, share or part with any financial or other information about the NCD Holders available with us, with our subsidiaries, if any and affiliates and other banks, financial institutions, credit bureaus, agencies, statutory bodies, as may be required and neither we or our affiliates nor their agents shall be liable for use of the aforesaid information.

Notices

All notices to the NCD Holder(s) required to be given by us or the Debenture Trustee shall be published in one English language newspaper having wide circulation and one regional language daily newspaper at the place where the registered office of the Company is situated and/or will be sent by post/ courier or through email or other electronic media to the Registered Holders of the NCD(s) from time to time.

Future Borrowings

We will be entitled to borrow/raise loans or avail of financial assistance in whatever form as also to issue debentures/ NCDs/other securities in any manner having such ranking in priority, pari passu or otherwise, subject to applicable consents, approvals or permissions that may be required under any statutory/regulatory/contractual requirement, and subject to the stipulated minimum security cover being maintained, and no event of default has occurred and is continuing, and change the capital structure including the issue of shares of any class, on such terms and conditions as we may think appropriate, without the consent of, or intimation to, the NCD Holders or the Debenture Trustee in this connection. However, if consent and/or intimation is required under applicable law, then the Company shall obtain such consents and/or intimation in accordance with such law.

Impersonation

As a matter of abundant caution, attention of the Investors is specifically drawn to the provisions of sub-section (1) of Section 38 of the Companies Act, 2013 which is reproduced below:

"Any person who: (a) makes or abets making of an application in a fictitious name to a company for acquiring, or subscribing for, its securities; or (b) makes or abets making of multiple applications to a company in different names or in different combinations of his name or surname for acquiring or subscribing for its securities; or (c) otherwise induces directly or indirectly a company to allot, or register any transfer of, securities to him, or to any other person in a fictitious name, shall be liable for action under section 447 of the Companies Act, 2013"

Pre-closure

Our Company, in consultation with the Lead Managers reserves the right to close the Issue at any time prior to the Issue Closing Date, subject to receipt of minimum subscription which is Rs. 750 million before the Issue Closing date. Our Company shall allot NCDs with respect to the Applications received until the time of such pre-closure in accordance with the Basis of Allotment as described herein and subject to applicable statutory and/or regulatory requirements. In the event of such early closure of the Issue, our Company shall ensure that public notice of such early closure is published on or before such early date of closure or the Issue Closing Date, as applicable, through advertisement(s) in all those newspapers in which pre-issue advertisement and advertisement for opening or closure of the issue have been given.

Minimum Subscription

In terms of the SEBI NCS Regulations, for an issuer undertaking a public issue of debt securities, the minimum subscription for public issue of debt securities shall be 75% of the Base Issue Size which is Rs. 750 million. If our Company does not receive the minimum subscription of 75% of the Base Issue Size, which is Rs. 750 million, prior to the Issue Closing Date the entire subscription amount shall be unblocked in the Applicants ASBA Account within eight Working Days from the date of closure of the Issue or such time as may be specified by SEBI. The refunded subscription amount shall be credited only to the account from which the relevant subscription amount was remitted. In the event, there is a delay, by our Company in unblocking aforesaid ASBA Accounts within the prescribed time limit, our Company will pay interest at the rate of 15% per annum for the delayed period.

Under Section 39(3) of the Companies Act, 2013 and Rule 11(2) of the Companies (Prospectus and Allotment of Securities) Rules, 2014 if the stated minimum subscription amount is not received within the specified period, the application money received is to be credited only to the bank account from which the subscription was remitted. To the extent possible, where the required information for making such refunds is available with our Company and/or Registrar, refunds will be made to the account prescribed. However, where our Company and/or Registrar does not have the necessary information for making such refunds, our Company and/or Registrar will follow the guidelines prescribed by SEBI in this regard in the SEBI Operational Circular.

Utilisation of Application Amount

The sum received in respect of the Issue will be kept in separate bank accounts until the documents for creation of security are executed and on receipt of listing and trading approval we will have access to such funds as per applicable provisions of law(s), regulations and approvals.

Utilisation of Issue Proceeds

- 1. All monies received pursuant to the issue of NCDs to public shall be transferred to a separate bank account as referred to in sub-section (3) of section 40 of the Companies Act, 2013 and the SEBI NCS Regulations, and our Company will comply with the conditions as stated therein, and these monies will be transferred to Company's bank account after receipt of listing and trading approvals;
- The allotment letter/intimation shall be issued, or application money shall be refunded in accordance with the applicable law/SEBI guidelines failing which interest shall be due to be paid to the applicants at the rate of 15% per annum for the delayed period;
- 3. Details of all utilised and unutilised monies out of the monies collected out of the Issue and previous issues made by way of public offers, if any, shall be disclosed under an appropriate separate head in our balance sheet till the time any part of the proceeds of such issue remain unutilised, indicating the purpose for which such monies have been utilised and the securities or other forms of financial assets in which such unutilized monies have been invested;
- 4. The Issue proceeds shall not be utilised towards full or part consideration for the purchase or any other acquisition, *inter alia*, by way of a lease, of any immovable property;
- 5. We shall utilise the Issue proceeds only after (i) receipt of minimum subscription, i.e., 75% of the Base Issue Size pertaining to the Issue; (ii) completion of Allotment and refund process in compliance with Section 40 of the Companies Act, 2013; (iii) creation of security; (iv) obtaining requisite permissions or consents for creation of *pari passu* charge over assets sought to be provided as Security; (v) obtaining listing and trading approval as stated in this Draft Prospectus in the section titled "*Issue Structure*" on page 247;
- 6. The Issue proceeds shall be utilised in compliance with various guidelines, regulations and clarifications issued by RBI, SEBI or any other statutory authority from time to time. Further the Issue proceeds shall be utilised only for the purpose and objects stated in the Offer Documents; and
- 7. If Allotment is not made, application monies will be refunded/unblocked in the ASBA Accounts within 6 Working days from the Issue Closing Date or such time as specified by SEBI, failing which interest will be due to be paid to the Applicants in accordance with applicable laws.

Guarantee/Letter of Comfort

The Issue is not backed by a guarantee or letter of comfort or any other document and/or letter with similar intent.

Arrangers to the Issue

There are no arrangers to the Issue.

Lien

Our Company will have the right of set-off and lien, present as well as future on the moneys due and payable to the NCD Holder, to the extent of all outstanding dues, if any by the NCD Holder to our Company, subject to applicable laws.

Lien on Pledge of NCDs

Subject to applicable laws, our Company, at its discretion, may note a lien on pledge of NCDs if such pledge of NCDs is accepted by any bank or institution for any loan provided to the NCD Holder against pledge of such NCDs as part of the funding.

Monitoring and Reporting of Utilisation of Issue Proceeds

There is no requirement for appointment of a monitoring agency in terms of the SEBI NCS Regulations. Our Board shall monitor the utilisation of the proceeds of the Issue. For the relevant quarters, our Company will disclose in our quarterly financial statements, the utilisation of the net proceeds of the Issue under a separate head along with details, if any, in relation to all such proceeds of the Issue that have not been utilised thereby also indicating investments, if any, of such unutilised proceeds of the Issue.

Procedure for Rematerialisation of NCDs

NCD Holders who wish to hold the NCDs in physical form may do so by submitting a request to their DP at any time after Allotment in accordance with the applicable procedure stipulated by the DP, in accordance with the Depositories Act and/or rules as notified by the Depositories from time to time. Holders of NCDs who propose to rematerialise their NCDs, would have to mandatorily submit details of their bank mandate along with a copy of any document evidencing that the bank account is in the name of the holder of such NCDs and their Permanent Account Number to our Company and the DP. No proposal for rematerialisation of NCDs would be considered if the aforementioned documents and details are not submitted along with the request for such rematerialisation.

Notices

All notices to the NCD Holder(s) required to be given by us or the Debenture Trustee will be sent by post/ courier or through email or other electronic media to the Registered Holders of the NCD(s) from time to time.

Filing of this Draft Prospectus

The Draft Prospectus is filed with the Stock Exchanges in terms of Regulation 27 of the SEBI NCS Regulations for dissemination on its website(s) prior to the opening of the Issue.

Filing of the Prospectus

The Prospectus shall be filed with the RoC, in accordance with Section 26 of Companies Act, 2013.

Pre-Issue Advertisement

Subject to Section 30 of the Companies Act, 2013, our Company will issue a statutory advertisement in all the newspapers on or before the Issue Opening Date. This advertisement will contain the information as prescribed in Schedule V of SEBI NCS Regulations in compliance with the Regulation 30(1) of SEBI NCS Regulations. Material updates, if any, between the date of filing of the Prospectus with the RoC and the date of release of the statutory advertisement will be included in the statutory advertisement.

ISSUE PROCEDURE

This section applies to all Applicants. Pursuant to the SEBI Operational Circular, all Applicants are required to apply for in the Issue through the ASBA process. Please note that all Applicants are required to pay the full Application Amount or ensure that the ASBA Account has sufficient credit balance such that the entire Application Amount can be blocked by the SCSB while making an Application.

In addition, specific attention is invited to SEBI Operational Circular, whereby investor may use the Unified Payment Interface ("UPI") to participate in the public issue for an amount up to $\{2,00,000, or any other investment limit, as applicable and prescribed by SEBI from time to time.$

ASBA Applicants ensure that their respective ASBA accounts can be blocked by the SCSBs, in the relevant ASBA Accounts. Applicants should note that they may submit their Applications to the Lead Managers or Members of the Syndicate or Registered Brokers at the Broker Centres or CDPs at the Designated CDP Locations or the RTAs at the Designated RTA Locations or designated branches of SCSBs as mentioned on the Application Form.

Applicants are advised to make their independent investigations and ensure that their Applications do not exceed the investment limits or maximum number of NCDs that can be held by them under applicable law or as specified in this Draft Prospectus.

The procedure mentioned in this section is subject to the Stock Exchanges putting in place the necessary systems and infrastructure for implementation of the provisions of the abovementioned circular. The Direct Online Application facility will be available for this Issue.

Retail Individual Investors should note that they may use the UPI Mechanism to block funds for application value upto ₹2,00,000, or any other investment limit, as applicable and prescribed by SEBI from time to time, submitted through the app/web interface of the Stock Exchange or through intermediaries (Syndicate members, Registered Stock Brokers, Registrar and Transfer agent and Depository Participants).

Specific attention is drawn to the SEBI Operational Circular, which provides for allotment in public issues of debt securities to be made on the basis of date of upload of each application into the electronic book of the Stock Exchanges, as opposed to the date and time of upload of each such application.

PLEASE NOTE THAT ALL TRADING MEMBERS OF THE STOCK EXCHANGES WHO WISH TO COLLECT AND UPLOAD APPLICATIONS IN THIS ISSUE ON THE ELECTRONIC APPLICATION PLATFORM PROVIDED BY THE STOCK EXCHANGES WILL NEED TO APPROACH THE RESPECTIVE STOCK EXCHANGES AND FOLLOW THE REQUISITE PROCEDURES AS MAY BE PRESCRIBED BY THE RELEVANT STOCK EXCHANGE. THE FOLLOWING SECTION MAY CONSEQUENTLY UNDERGO CHANGE BETWEEN THE DATES OF THIS DRAFT PROSPECTUS, THE ISSUE OPENING DATE AND THE ISSUE CLOSING DATE.

THE LEAD MANAGERS, THE CONSORTIUM MEMBERS AND THE COMPANY SHALL NOT BE RESPONSIBLE OR LIABLE FOR ANY ERRORS OR OMISSIONS ON THE PART OF THE TRADING MEMBERS IN CONNECTION WITH THE RESPONSIBILITIES OF SUCH TRADING MEMBERS INCLUDING BUT NOT LIMITED TO COLLECTION AND UPLOAD OF APPLICATIONS IN THIS ISSUE ON THE ELECTRONIC APPLICATION PLATFORM PROVIDED BY THE STOCK EXCHANGE. FURTHER, THE RELEVANT STOCK EXCHANGES SHALL BE RESPONSIBLE FOR ADDRESSING INVESTOR GRIEVANCES ARISING FROM APPLICATIONS THROUGH TRADING MEMBERS REGISTERED WITH SUCH STOCK EXCHANGE.

For purposes of the Issue, the term "Working Day" shall mean, all days on which commercial banks in Mumbai are open for business. In respect of announcement or bid/issue period, working day shall mean all days, excluding Saturdays, Sundays and public holidays, on which commercial banks in Mumbai are open for business. Further, in respect of the time period between the bid/issue closing date and the listing of the non-convertible securities on the stock exchanges, working day shall mean all trading days of the stock exchanges for non-convertible securities, excluding Saturdays, Sundays and bank holidays, as specified by the Board.

The information below is given for the benefit of the investors. Our Company and the Members of the Consortium /Lead Broker are not liable for any amendment or modification or changes in applicable laws or regulations, which may occur after the date of this Draft Prospectus.

PROCEDURE FOR APPLICATION

Availability of this Draft Prospectus, the Prospectus, Abridged Prospectus, and Application Forms

Please note that only ASBA Applicants shall be permitted to make an application for the NCDs.

Please note that there is a single Application Form for Applicants who are Persons Resident in India.

Physical copies of the Abridged Prospectus containing the salient features of this Draft Prospectus together with Application Forms may be obtained from:

- 1. Our Company's Registered Office and Corporate Office;
- 2. Offices of the Lead Managers;
- 3. Offices of the Consortium Members/Lead Brokers;
- 4. Registrar to the Issue
- 5. Designated RTA Locations for RTAs;
- 6. Designated CDP Locations for CDPs; and
- 7. Designated Branches of the SCSBs.

Electronic copies of this Draft Prospectus and the Prospectus along with the downloadable version of the Application Form will be available on the websites of the Lead Managers, the Stock Exchanges, SEBI and the SCSBs.

Electronic Application Forms may be available for download on the websites of the Stock Exchanges and on the websites of the SCSBs that permit submission of Applications electronically. A unique application number ("UAN") will be generated for every Application Form downloaded from the websites of the Stock Exchanges.

Our Company may also provide Application Forms for being downloaded and filled at such websites as it may deem fit. In addition, brokers having online demat account portals may also provide a facility of submitting the Application Forms virtually online to their account holders.

Trading Members of the Stock Exchanges can download Application Forms from the websites of the Stock Exchanges. Further, Application Forms will be provided to Trading Members of the Stock Exchanges at their request.

Who can apply?

The following categories of persons are eligible to apply in the Issue:

Category I	Category II	Category III	Category IV
Institutional Investors	Non-Institutional Investors	High Net-worth Individual, ("HNIs"), Investors	Retail Individual Investors
• Public financial	• Companies within the	Resident Indian	Resident Indian
institutions, scheduled	meaning of section	individuals or Hindu	individuals or Hindu
commercial banks,	2(20) of the Companies	Undivided Families	Undivided Families
Indian multilateral and	Act, 2013;	through the Karta	through the Karta
bilateral development	• Statutory Bodies/	applying for an amount	applying for an amount
financial institution	Corporations and	aggregating to above ₹1	aggregating up to and
which are authorised to	Societies registered	million across all series of	including ₹1 million
invest in the NCDs;	under the applicable	NCDs in Issue	across all series of NCDs
• Provident funds,	laws in India and		in Issue and shall include
pension funds with a	authorised to invest in		Retail Individual
minimum corpus of	the NCDs;		Investors, who have
•			submitted bid for an

Category I	Category II	Category III	Category IV
Institutional Investors	Non-Institutional Investors	High Net-worth Individual, ("HNIs"), Investors	Retail Individual Investors
₹250 million, superannuation funds and gratuity funds, which are authorised to invest in the NCDs; • Alternative Investment Funds, subject to investment conditions applicable to them under the Securities and Exchange Board of India (Alternative Investment Funds) Regulations, 2012; • Mutual Funds registered with SEBI • Resident Venture Capital Funds registered with SEBI; • Insurance Companies registered with IRDA; • State industrial development corporations; • Insurance funds set up and managed by the army, navy, or air force of the Union of India; • Insurance funds set up and managed by the Department of Posts, the Union of India; • Systemically Important Non-Banking Financial Company, a nonbanking financial company registered with the Reserve Bank of India and having a net-worth of more than ₹5,000 million as per the last audited financial statements; • National Investment Fund set up by resolution no. F. No. 2/3/2005-DDII dated	 Co-operative banks and regional rural banks Public/private charitable/ religious trusts which are authorised to invest in the NCDs; Scientific and/or industrial research organisations, which are authorised to invest in the NCDs; Partnership firms in the name of the partners; Limited liability partnerships formed and registered under the provisions of the Limited Liability Partnership Act, 2008 (No. 6 of 2009); Association of Persons; and Any other incorporated and/ or unincorporated body of persons. 		amount not more than ₹200,000 or any other investment limit, as applicable and prescribed by SEBI from time to time, in any of the bidding options in the Issue (including HUFs applying through their Karta and does not include NRIs) though UPI Mechanism.

November 23, 2005 of

Category I	Category II	Category III	Category IV
Institutional Investors	Non-Institutional Investors	High Net-worth Individual, ("HNIs"), Investors	Retail Individual Investors
the Government of India published in the Gazette of India.			

Please note that it is clarified that Persons Resident outside India shall not be entitled to participate in the Issue and any applications from such persons are liable to be rejected.

Participation of any of the aforementioned categories of persons or entities is subject to the applicable statutory and/or regulatory requirements in connection with the subscription to Indian securities by such categories of persons or entities. Applicants are advised to ensure that Applications made by them do not exceed the investment limits or maximum number of NCDs that can be held by them under applicable statutory and or regulatory provisions. Applicants are advised to ensure that they have obtained the necessary statutory and/or regulatory permissions/ consents/ approvals in connection with applying for, subscribing to, or seeking Allotment of NCDs pursuant to the Issue.

The Members of the Consortium/Lead Broker and their respective associates and affiliates are permitted to subscribe in the Issue.

Who are not eligible to apply for NCDs?

The following categories of persons, and entities, shall not be eligible to participate in the Issue and any Applications from such persons and entities are liable to be rejected:

- 1. Minors without a guardian name*(A guardian may apply on behalf of a minor. However, Applications by minors must be made through Application Forms that contain the names of both the minor Applicant and the guardian);
- 2. Foreign nationals, NRI *inter-alia* including any NRIs who are (i) based in the USA, and/or, (ii) domiciled in the USA, and/or, (iii) residents/citizens of the USA, and/or, (iv) subject to any taxation laws of the USA;
- 3. Persons resident outside India and other foreign entities;
- 4. Foreign Institutional Investors;
- 5. Foreign Portfolio Investors;
- 6. Foreign Venture Capital Investors
- 7. Qualified Foreign Investors;
- 8. Overseas Corporate Bodies; and
- 9. Persons ineligible to contract under applicable statutory/regulatory requirements.

Based on the information provided by the Depositories, our Company shall have the right to accept Applications belonging to an account for the benefit of a minor (under guardianship). In case of such Applications, the Registrar to the Issue shall verify the above on the basis of the records provided by the Depositories based on the DP ID and Client ID provided by the Applicants in the Application Form and uploaded onto the electronic system of the Stock Exchange.

The concept of Overseas Corporate Bodies (meaning any company, partnership firm, society and other corporate body or overseas trust irrevocably owned/held directly or indirectly to the extent of at least 60% by NRIs), which was in existence until 2003, was withdrawn by the Foreign Exchange Management (Withdrawal of General Permission to Overseas Corporate Bodies) Regulations, 2003. Accordingly, OCBs are not permitted to invest in the Issue.

Please refer to "- Rejection of Applications" on page 290 for information on rejection of Applications.

^{*}Applicant shall ensure that guardian is competent to contract under Indian Contract Act, 1872

Method of Applications

In terms of the SEBI Operational Circular, an eligible investor desirous of applying in this Issue can make Applications through the ASBA mechanism only.

Further, the Application may also be submitted through the app or web interface developed by Stock Exchanges wherein the Application is automatically uploaded onto the Stock Exchange bidding platform and the amount is blocked using the UPI mechanism, as applicable.

Applicants are requested to note that in terms of the SEBI Operational Circular, SEBI has mandated issuers to provide, through a recognised stock exchange which offers such a facility, an online interface enabling direct application by investors to a public issue of debt securities with an online payment facility ("Direct Online Application Mechanism"). In this regard, SEBI has, through the SEBI Operational Circular, directed recognised Stock Exchange in India to put in necessary systems and infrastructure for the implementation of the SEBI Operational Circular and the Direct Online Application Mechanism infrastructure for the implementation of the SEBI Operational Circular and the Direct Online Application Mechanism. The Direct Online Application facility will be available for this Issue as per mechanism provided in the SEBI Operational Circular.

All Applicants shall mandatorily apply in the Issue through the ASBA process only. Applicants intending to subscribe in the Issue shall submit a duly filled Application form to any of the Designated Intermediaries. Designated Intermediaries (other than SCSBs) shall submit/deliver the Application Form (except the Application Form from a Retail Individual Investor bidding using the UPI mechanism) to the respective SCSB, where such investor has a bank account and shall not submit it to any non-SCSB bank or any Escrow Bank.

Applicants should submit the Application Form only at the Bidding Centres, i.e. to the respective Members of the Syndicate at the Specified Locations, the SCSBs at the Designated Branches, the Registered Broker at the Broker Centres, the RTAs at the Designated RTA Locations or CDPs at the Designated CDP Locations. Kindly note that Application Forms submitted by Applicants at the Specified Locations will not be accepted if the SCSB with which the ASBA Account, as specified in the Application Form is maintained has not named at least one branch at that location for the Designated Intermediaries for deposit of the Application Forms. A list of such branches is available at https://www.sebi.gov.in.

The relevant Designated Intermediaries, upon receipt of physical Application Forms from ASBA Applicants, shall upload the details of these Application Forms to the online platform of the Stock Exchange and submit these Application Forms with the SCSB with whom the relevant ASBA Accounts are maintained.

An Applicant shall submit the Application Form, which shall be stamped at the relevant Designated Branch of the SCSB. Application Forms in physical mode, which shall be stamped, can also be submitted to be the Designated Intermediaries at the Specified Locations. The SCSB shall block an amount in the ASBA Account equal to the Application Amount specified in the Application Form.

Our Company, the Directors, affiliates, associates and their respective directors and officers, Lead Managers and the Registrar to the Issue shall not take any responsibility for acts, mistakes, errors, omissions and commissions etc. in relation to ASBA Applications accepted by the Designated Intermediaries, Applications uploaded by SCSBs, Applications accepted but not uploaded by SCSBs or Applications accepted and uploaded without blocking funds in the ASBA Accounts. It shall be presumed that for Applications uploaded by SCSBs, the Application Amount has been blocked in the relevant ASBA Account. Further, all grievances against Designated Intermediaries in relation to this Issue should be made by Applicants directly to the relevant Stock Exchange.

In terms of the SEBI Operational Circular, an eligible investor desirous of applying in this Issue can make Applications through the following modes:

- 1. **Through Self-Certified Syndicate Bank (SCSB) or intermediaries** (viz. Syndicate members, Registered Stock Brokers, Registrar and Transfer agent and Depository Participants)
 - a. An investor may submit Application form, with ASBA as the sole mechanism for making payment, physically at the branch of a SCSB, i.e. investor's bank. For such applications, the existing process of uploading of bid on the Stock Exchange bidding platform and blocking of funds in investors account by the SCSB would continue.

- b. An investor may submit the completed bid-cum-application form to intermediaries mentioned above along with details of his/her bank account for blocking of funds. The intermediary shall upload the bid on the Stock Exchange bidding platform and forward the application form to a branch of a SCSB for blocking of funds.
- c. An investor may submit the bid-cum-application form with a SCSB or the intermediaries mentioned above and use his / her bank account linked UPI ID for the purpose of blocking of funds, if the application value is ₹2 lakhs or less. The intermediary shall upload the bid on the Stock Exchange bidding platform. The application amount would be blocked through the UPI mechanism in this case.

2. Through Stock Exchanges (App/Web Interface)

- a. An investor may submit the bid-cum-application form through the App or web interface developed by Stock Exchanges (or any other permitted methods) wherein the bid is automatically uploaded onto the Stock Exchanges bidding platform and the amount is blocked using the UPI Mechanism.
- b. The Stock Exchanges have extended their web-based platforms i.e 'BSEDirect' and 'NSE goBID' to facilitate investors to apply in public issues of debt securities through the web based platform and mobile app with a facility to block funds through Unified Payments Interface (UPI) mechanism for application value upto Rs. 2 Lac. To place bid through 'BSEDirect' and 'NSE goBID' platform/ mobile app the eligible investor is required to register himself/ herself with BSE Direct/ NSE goBID.
- c. An investor may use the following links to access the web-based interface developed by the Stock Exchanges to bid using the UPI Mechanism: BSE: https://www.bsedirect.com; and NSE: https://www.nseindiaipo.com.
- d. The BSE Direct and NSE goBID mobile application can be downloaded from play store in android phones. Kindly search for 'BSEdirect' or 'NSE goBID' on Google Playstore for downloading mobile applications.
- e. For further details on the registration process and the submission of bids through the App or web interface, the Stock Exchanges have issued operational guidelines and circulars available at BSE and NSE:

https://www.bseindia.com/markets/MarketInfo/DispNewNoticesCirculars.aspx?page=20201228-60, https://www.bseindia.com/markets/MarketInfo/DispNewNoticesCirculars.aspx?page=20201228-61;

NSE: https://www1.nseindia.com/content/circulars/IPO46907.zip; https://www1.nseindia.com/content/circulars/IPO46867.zip

APPLICATIONS FOR ALLOTMENT OF NCDs

Details for Applications by certain categories of Applicants including documents to be submitted are summarised below.

Applications by Mutual Funds

Pursuant to the SEBI circular no. SEBI/HO/IMD/DF2/CIR/P/2019/104 dated October 1, 2019, mutual funds are required to ensure that the total exposure of debt schemes of mutual funds in a particular sector shall not exceed 20% of the net assets value of the scheme. Further, the additional exposure limit provided for financial services sector not exceeding 10% of net assets value of scheme shall be allowed only by way of increase in exposure to HFCs. However the overall exposure in HFCs shall not exceed the sector exposure limit of 20 % of the net assets of the scheme. Further, the group level limits for debt schemes and the ceiling be fixed at 10% of net assets value extendable to 15% of net assets value after prior approval of the board of trustees.

A separate Application can be made in respect of each scheme of an Indian mutual fund registered with SEBI and such Applications shall not be treated as multiple Applications. Applications made by the AMCs or custodians of a Mutual Fund shall clearly indicate the name of the concerned scheme for which Application is being made. In case of Applications made by Mutual Fund registered with SEBI, a certified copy of their SEBI registration certificate must be submitted with the Application Form. The Applications must be also accompanied by certified true copies of (i) SEBI Registration Certificate and trust deed (ii) resolution authorising investment and containing operating instructions and (iii) specimen signatures of authorised signatories. Failing this, our Company reserves the right to accept or reject any Application in whole or in part, in either case, without assigning any reason therefor.

Application by Commercial Banks, Co-operative Banks and Regional Rural Banks

Commercial Banks, Co-operative banks and Regional Rural Banks can apply in the Issue based on their own investment limits and approvals. The Application Form must be accompanied by certified true copies of their (i) memorandum and articles of association/charter of constitution; (ii) power of attorney; (iii) resolution authorising investments/containing operating instructions; and (iv) specimen signatures of authorised signatories. Failing this, our Company reserves the right to accept or reject any Application in whole or in part, in either case, without assigning any reason therefor.

Pursuant to SEBI Operational Circular, SCSBs making applications on their own account using ASBA facility, should have a separate account in their own name with any other SEBI registered SCSB. Further, such account shall be used solely for the purpose of making application in public issues and clear demarcated funds should be available in such account for ASBA applications.

Application by Systemically Important Non-Banking Financial Companies

Systemically Important Non-Banking Financial Companies can apply in the Issue based upon their own investment limits and approvals. Applications by them for Allotment of the NCDs must be accompanied by certified true copies of (i) their memorandum and articles of association/charter of constitution; (ii) power of attorney; (iii) a board resolution authorising investments; and (ii) specimen signatures of authorised signatories. Failing this, our Company reserves the right to accept or reject any Application for Allotment of the NCDs in whole or in part, in either case, without assigning any reason therefor.

Application by Insurance Companies

In case of Applications made by insurance companies registered with the Insurance Regulatory and Development Authority, a certified copy of certificate of registration issued by Insurance Regulatory and Development Authority must be lodged along with Application Form. The Applications must be accompanied by certified copies of (i) Memorandum and Articles of Association (ii) Power of Attorney (iii) Resolution authorising investment and containing operating instructions (iv) Specimen signatures of authorised signatories. Failing this, our Company reserves the right to accept or reject any Application in whole or in part, in either case, without assigning any reason, therefore.

Application by Indian Alternative Investment Funds

Applications made by Alternative Investment Funds eligible to invest in accordance with the Securities and Exchange Board of India (Alternative Investment Fund) Regulations, 2012, as amended (the "SEBI AIF Regulations") for Allotment of the NCDs must be accompanied by certified true copies of (i) SEBI registration certificate; (ii) a resolution authorising investment and containing operating instructions; and (iii) specimen signatures of authorised persons. The Alternative Investment Funds shall at all times comply with the requirements applicable to it under the SEBI AIF Regulations and the relevant notifications issued by SEBI. Failing this, our Company reserves the right to accept or reject any Application in whole or in part, in either case, without assigning any reason therefor.

Applications by Associations of persons and/or bodies established pursuant to or registered under any central or state statutory enactment

In case of Applications made by Applications by Associations of persons and/or bodies established pursuant to or registered under any central or state statutory enactment, must submit a (i) certified copy of the certificate of registration or proof of constitution, as applicable, (ii) Power of Attorney, if any, in favour of one or more persons thereof, (iii) such other documents evidencing registration thereof under applicable statutory/regulatory requirements. Further, any trusts applying for NCDs pursuant to the Issue must ensure that (a) they are authorised under applicable statutory/regulatory requirements and their constitution instrument to hold and invest in debentures, (b) they have obtained all necessary approvals, consents or other authorisations, which may be required under applicable statutory and/or regulatory requirements to invest in debentures, and (c) Applications made by them do not exceed the investment limits or maximum number of NCDs that can be held by them under applicable statutory and or regulatory provisions. Failing this, our Company reserves the right to accept or reject any Applications in whole or in part, in either case, without assigning any reason therefor.

Applications by Trusts

In case of Applications made by trusts, settled under the Indian Trusts Act, 1882, as amended, or any other statutory and/or regulatory provision governing the settlement of trusts in India, must submit a (i) certified copy of the registered instrument for creation of such trust, (ii) Power of Attorney, if any, in favour of one or more trustees thereof, (iii) such other documents evidencing registration thereof under applicable statutory/regulatory requirements. Further, any trusts applying for NCDs pursuant to the Issue must ensure that (a) they are authorised under applicable statutory/regulatory requirements and their constitution instrument to hold and invest in debentures, (b) they have obtained all necessary approvals, consents or other authorisations, which may be required under applicable statutory and/or regulatory requirements to invest in debentures, and (c) Applications made by them do not exceed the investment limits or maximum number of NCDs that can be held by them under applicable statutory and or regulatory provisions. Failing this, our Company reserves the right to accept or reject any Applications in whole or in part, in either case, without assigning any reason therefor.

Applications by Public Financial Institutions or Statutory Corporations, which are authorised to invest in the NCDs

The Application must be accompanied by certified true copies of: (i) Any Act/ Rules under which they are incorporated; (ii) Board Resolution authorising investments; and (iii) Specimen signature of authorised person. Failing this, our Company reserves the right to accept or reject any Applications in whole or in part, in either case, without assigning any reason therefor.

Applications by Provident Funds, Pension Funds, Superannuation Funds and Gratuity Fund, which are authorised to invest in the NCDs

The Application must be accompanied by certified true copies of: (i) Any Act/Rules under which they are incorporated; (ii) Power of Attorney, if any, in favour of one or more trustees thereof, (iii) Board Resolution authorising investments; (iv) such other documents evidencing registration thereof under applicable statutory/regulatory requirements; (v) Specimen signature of authorised person; (vi) certified copy of the registered instrument for creation of such fund/trust; and (vii) Tax Exemption certificate issued by Income Tax Authorities, if exempt from Tax. Failing this, our Company reserves the right to accept or reject any Application in whole or in part, in either case, without assigning any reason therefor.

Applications by National Investment Fund

The application must be accompanied by certified true copies of: (i) resolution authorising investment and containing operating instructions; and (ii) Specimen signature of authorised person. Failing this, our Company reserves the right to accept or reject any Application in whole or in part, in either case, without assigning any reason therefor.

Applications by companies, bodies corporate and societies registered under the applicable laws in India

The Application must be accompanied by certified true copies of: (i) Any Act/ Rules under which they are incorporated; (ii) Board Resolution authorising investments; and (iii) Specimen signature of authorised person. Failing this, our Company reserves the right to accept or reject any Applications in whole or in part, in either case, without assigning any reason therefor.

$Applications \ by \ Indian \ scientific \ and/or \ industrial \ research \ organisations, \ which \ are \ authorised \ to \ invest \ in \ the \ NCDs$

The Application must be accompanied by certified true copies of: (i) Any Act/ Rules under which they are incorporated; (ii) Board Resolution authorising investments; and (iii) Specimen signature of authorised person. Failing this, our Company reserves the right to accept or reject any Applications in whole or in part, in either case, without assigning any reason therefor.

Applications by partnership firms formed under applicable Indian laws in the name of the partners and Limited Liability Partnerships formed and registered under the provisions of the Limited Liability Partnership Act, 2008 (No. 6 of 2009)

The Application must be accompanied by certified true copies of: (i) Partnership Deed; (ii) Any documents evidencing registration thereof under applicable statutory/regulatory requirements; (iii) Resolution authorising investment and containing operating instructions; (iv) Specimen signature of authorised person. Failing this, our Company reserves the right to accept or reject any Applications in whole or in part, in either case, without assigning any reason therefor.

Applications under Power of Attorney

In case of Applications made pursuant to a power of attorney by Applicants who are Institutional Investors or Non Institutional Investors, a certified copy of the power of attorney or the relevant resolution or authority, as the case may be, with a certified copy of the memorandum of association and articles of association and/or bye laws must be submitted with the Application Form. In case of Applications made pursuant to a power of attorney by Applicants who are HNI Investors or Retail Individual Investors, a certified copy of the power of attorney must be submitted with the Application Form. Failing this, our Company reserves the right to accept or reject any Application in whole or in part, in either case, without assigning any reason therefor. Our Company, in its absolute discretion, reserves the right to relax the above condition of attaching the power of attorney with the Application Forms subject to such terms and conditions that our Company, the Lead Managers may deem fit.

Brokers having online demat account portals may also provide a facility of submitting the Application Forms online to their account holders. Under this facility, a broker receives an online instruction through its portal from the Applicant for making an Application on his/ her behalf. Based on such instruction, and a power of attorney granted by the Applicant to authorise the broker, the broker makes an Application on behalf of the Applicant.

APPLICATIONS FOR ALLOTMENT OF NCDs IN THE DEMATERIALISED FORM

Submission of Applications

This section is for the information of the Applicants proposing to subscribe to the Issue. The Lead Managers and our Company are not liable for any amendments or modifications or changes in applicable laws or regulations, which may occur after the date of this Draft Prospectus. Investors are advised to make their independent investigations and to ensure that the Application Form is correctly filled up. Our Company, our directors, affiliates, associates and their respective directors and officers, Lead Managers and the Registrar to the Issue shall not take any responsibility for acts, mistakes, errors, omissions and commissions etc. in relation to Applications accepted by and/or uploaded by and/or accepted but not uploaded by Members of the Consortium/Lead Brokers, Trading Members, Registered Brokers, CDPs, RTAs and SCSBs who are authorised to collect Application Forms from the Applicants in the Issue, or Applications accepted and uploaded without blocking funds in the ASBA Accounts by SCSBs. It shall be presumed that for Applications uploaded by SCSBs, the Application Amount payable on Application has been blocked in the relevant ASBA Account. The list of branches of the SCSBs at the Specified Locations named by the respective SCSBs to receive Application Forms from the Members of the Syndicate is available on the website of SEBI (https://www.sebi.gov.in/sebiweb/other/OtherAction.do?doRecognised=yes) and updated from time to time or any such other website as may be prescribed by SEBI from time to time. For more information on such branches collecting Application Forms from the Syndicate at Specified Locations, see the website of the SEBI https://www.sebi.gov.in/sebiweb/other/OtherAction.do?doRecognised=yes as updated from time to time or any such other website as may be prescribed by SEBI from time to time. The list of Registered Brokers at the Broker Centres, CDPs at the Designated CDP Locations or the RTAs at the Designated RTA Locations, respective lists of which, including details such as address and telephone number, are available at the websites of the Stock Exchanges at www.bseindia.com and www.nseindia.com. The list of branches of the SCSBs at the Broker Centres, named by the respective SCSBs to receive deposits of the Application Forms from the Registered Brokers will be available on the website of the SEBI (www.sebi.gov.in) and updated from time to time.

Applications can be submitted through either of the following modes:

1. Physically or electronically to the Designated Branches of the SCSB(s) with whom an Applicant's ASBA Account is maintained. In case of ASBA Application in physical mode, the ASBA Applicant shall submit the Application Form at the relevant Designated Branch of the SCSB(s). The Designated Branch shall verify if

sufficient funds equal to the Application Amount are available in the ASBA Account and shall also verify that the signature on the Application Form matches with the Investor's bank records, as mentioned in the ASBA Application, prior to uploading such ASBA Application into the electronic system of the Stock Exchange. If sufficient funds are not available in the ASBA Account, the respective Designated Branch shall reject such ASBA Application and shall not upload such ASBA Application in the electronic system of the Stock Exchange. If sufficient funds are available in the ASBA Account, the Designated Branch shall block an amount equivalent to the Application Amount and upload details of the ASBA Application in the electronic system of the Stock Exchange. The Designated Branch of the SCSBs shall stamp the Application Form and issue an acknowledgement as proof of having accepted the Application. In case of Application in the electronic mode, the ASBA Applicant shall submit the ASBA Application either through the internet banking facility available with the SCSB, or such other electronically enabled mechanism for application and blocking funds in the ASBA Account held with SCSB, and accordingly registering such ASBA Applications.

2. Physically through the Members of the Consortium/Lead Broker, or Trading Members of the Stock Exchanges only at the Specified Cities (Mumbai, Chennai, Kolkata, Delhi, Ahmedabad, Rajkot, Jaipur, Bangalore, Hyderabad, Pune, Vadodara and Surat), i.e. Syndicate ASBA. Kindly note that ASBA Applications submitted to the Members of the Consortium/Lead Broker or Trading Members of the Stock Exchanges at the Specified Cities will not be accepted if the SCSB where the ASBA Account, as specified in the ASBA Application, is maintained has not named at least one branch at that Specified City for the Members of the Consortium/Lead Broker or Trading Members of the Stock Exchange, as the case may be, to deposit ASBA Applications (A list of such branches is available at https://www.sebi.gov.in/sebiweb/other/OtherAction.do?doRecognised=yes).

Upon receipt of the Application Form by the Members of the Consortium/Lead Broker or Trading Members of the Stock Exchange, as the case may be, an acknowledgement shall be issued by giving the counter foil of the Application Form to the ASBA Applicant as proof of having accepted the Application. Thereafter, the details of the Application shall be uploaded in the electronic system of the Stock Exchanges and the Application Form shall be forwarded to the relevant branch of the SCSB, in the relevant Specified City, named by such SCSB to accept such ASBA Applications from the Members of the Consortium/Lead Broker or Trading Members of the Stock Exchange, the may be (A list of such branches is available https://www.sebi.gov.in/sebiweb/other/OtherAction.do?doRecognised=yes). Upon receipt of the **ASBA** Application, the relevant branch of the SCSB shall perform verification procedures including verification of the Applicant's signature with his bank records and check if sufficient funds equal to the Application Amount are available in the ASBA Account, as mentioned in the ASBA Form. If sufficient funds are not available in the ASBA Account, the relevant ASBA Application is liable to be rejected. If sufficient funds are available in the ASBA Account, the relevant branch of the SCSB shall block an amount equivalent to the Application Amount mentioned in the ASBA Application. The Application Amount shall remain blocked in the ASBA Account until approval of the Basis of Allotment and consequent transfer of the amount against the Allotted NCDs to the Public Issue Account(s), or until withdrawal/ failure of the Issue or until withdrawal/ rejection of the Application Form, as the case may be.

Applicants must note that:

- 1. Physical Application Forms will be available with the Designated Branches of the SCSBs and with the Members of the Consortium/Lead Broker and Trading Members of the Stock Exchanges at the Specified Cities; and electronic Application Forms will be available on the websites of the SCSBs and the Stock Exchanges at least one day prior to the Issue Opening Date. Application Forms will also be provided to the Trading Members of the Stock Exchanges at their request. The Application Forms would be serially numbered. Further, the SCSBs will ensure that this Draft Prospectus is made available on their websites.
- 2. The Designated Branches of the SCSBs shall accept Applications directly from Applicants only during the Issue Period. The SCSB shall not accept any Applications directly from Applicants after the closing time of acceptance of Applications on the Issue Closing Date. However, the relevant branches of the SCSBs at Specified Cities can accept Applications from the Members of the Consortium/Lead Broker or Trading Members of the Stock Exchange, as the case may be, after the closing time of acceptance of Applications on the Issue Closing Date, if the Applications have been uploaded. For further information on the Issue programme, please refer to "General Information Issue Programme" on page 73.
- 3. Application Forms directly submitted to SCSBs should bear the stamp of SCSBs, if not, the same are liable to be rejected.

Please note that ASBA Applicants can make an Application for Allotment of NCDs in the dematerialised form only.

Submission of Direct Online Applications

Please note that clarifications and/or confirmations regarding the implementation of the requisite infrastructure and facilities in relation to direct online applications and online payment facility have been sought from the Stock Exchanges.

In the event the Direct Online Application facility is implemented by the Stock Exchanges, relevant "know your customer" details of such Applicants will be validated online from the Depositories, on the basis of the DP ID and Client ID provided by them in the Application Form. On successful submission of a Direct Online Application, the Applicant will receive a system-generated unique application number ("UAN") and an SMS or an e-mail confirmation on credit of the requisite Application Amount paid through the online payment facility with the Direct Online Application. On Allotment, the Registrar to the Issue shall credit NCDs to the beneficiary account of the Applicant and in case of refund, the refund amount shall be credited directly to the Applicant's bank account. Applicants applying through the Direct Online Application facility must preserve their UAN and quote their UAN in: (a) any cancellation/withdrawal of their Application; (b) in queries in connection with Allotment of NCDs and/or refund(s); and/or (c) in all investor grievances/complaints in connection with the Issue.

As per the SEBI Operational Circular, the availability of the Direct Online Applications facility is subject to the Stock Exchanges putting in place the necessary systems and infrastructure, and accordingly the aforementioned disclosures are subject to any further clarifications, notification, modification deletion, direction, instructions and/or correspondence that may be issued by the Stock Exchanges and/or SEBI.

INSTRUCTIONS FOR FILLING-UP THE APPLICATION FORM

General Instructions

A. General instructions for completing the Application Form

- Applications must be made in prescribed Application Form only.
- Application Forms must be completed in block letters in English, as per the instructions contained in this Draft Prospectus and the Application Form.
- If the Application is submitted in joint names, the Application Form should contain only the name of the first
- Applicant whose name should also appear as the first holder of the depository account held in joint names.
- Applications should be in single or joint names and not exceeding three names, and in the same order as their Depository Participant details (in case of Applicants applying for Allotment of the Bonds in dematerialised form) and Applications should be made by Karta in case the Applicant is an HUF. Please ensure that such Applications contain the PAN of the HUF and not of the Karta. If the Application is submitted in joint names, the Application Form may contain only the name of the first Applicant whose name should also appear as first holder of the depository account held in joint names.
- Applicants applying for Allotment in dematerialised form must provide details of valid and active DP ID, Client ID and PAN clearly and without error. On the basis of such Applicant's active DP ID, Client ID and PAN provided in the Application Form, and as entered into the electronic Application system of Stock Exchanges by SCSBs, the Members of the Syndicate at the Syndicate ASBA Application Locations and the Trading Members, as the case may be, the Registrar will obtain from the Depository the Demographic Details. Invalid accounts, suspended accounts or where such account is classified as invalid or suspended may not be considered for Allotment of the NCDs.
- Applications must be for a minimum of 10 NCDs and in multiples of one NCD thereafter. For the purpose of
 fulfilling the requirement of minimum application size of 10 NCDs, an Applicant may choose to apply for
 10 NCDs of the same series or across different series. Applicants may apply for one or more series of NCDs
 Applied for in a single Application Form.
- It shall be mandatory for subscribers to the Issue to furnish their Permanent Account Number and any Application Form, without the PAN is liable to be rejected, irrespective of the amount of applied for.
- It shall be mandatory for subscribers to the Issue to furnish their Permanent Account Number and any Application Form, without the PAN is liable to be rejected, irrespective of the amount of applied for.
- If the ASBA Account holder is different from the ASBA Applicant, the Application Form should be signed by the ASBA Account holder also, in accordance with the instructions provided in the Application Form.

- Applicants should ensure that their Application Form is submitted either at a Designated Branch of a SCSB
 where the ASBA Account is maintained or with the Members of the Consortium or Trading Members of the
 stock exchange(s) at the Specified Cities, and not directly to the collecting banks (assuming that such bank
 is not a SCSB) or to the Company or the Registrar to the Issue.
- Applications through Syndicate ASBA, before submitting the physical Application Form to the Members of the Syndicate or Trading Members of the stock exchange(s), ensure that the SCSB where the ASBA Account, as specified in the ASBA Form, is maintained has named at-least one branch in that Specified City for the Members of the Syndicate or Trading Members of the stock exchange(s), as the case may be, to deposit ASBA Forms (A list of such branches is available at http://www.sebi.gov.in/sebiweb/home/list/5/33/0/0/Recognised-Intermediaries).
- If the depository account is held in joint names, the Application Form should contain the name and PAN of the person whose name appears first in the depository account and signature of only this person would be required in the Application Form. This Applicant would be deemed to have signed on behalf of joint holders and would be required to give confirmation to this effect in the Application Form.
- Applications should be made by Karta in case of HUFs. Applicants are required to ensure that the PAN details
 of the HUF are mentioned and not those of the Karta.
- Thumb impressions and signatures other than in English/Hindi/Gujarati/Marathi or any other languages specified in the 8th Schedule of the Constitution needs to be attested by a Magistrate or Notary Public or a Special Executive Magistrate under his/her seal.
- No separate receipts will be issued for the money payable on the submission of the Application Form. However, the Members of the Consortium/Lead Broker, Trading Members of the Stock Exchanges or the Designated Branches of the SCSBs, as the case may be, will acknowledge the receipt of the Application Forms by stamping and returning to the Applicants the Transaction Registration Slip ("TRS"). This TRS will serve as the duplicate of the Application Form for the records of the Applicant. Applicants must ensure that the requisite documents are attached to the Application Form prior to submission and receipt of acknowledgement from the relevant Lead Managers, Trading Member of the Stock Exchanges or the Designated Branch of the SCSBs, as the case may be.
- Every Applicant should hold valid Permanent Account Number (PAN) and mention the same in the Application Form.
- All Applicants are required to tick the relevant column of "Category of Investor" in the Application Form.
- Applicant should correctly mention the ASBA Account number and UPI ID in case applying through UPI
 Mechanism and ensure that funds equal to the Application Amount are available in the ASBA Account before
 submitting the Application Form and ensure that the signature in the Application Form matches with the
 signature in the Applicant's bank records.

The series, mode of allotment, PAN, demat account no. etc. should be captured by the relevant Members of the Consortium/Lead Broker, Trading Member of the Stock Exchanges in the data entries as such data entries will be considered for allotment.

Applicants should note that neither the Members of the Consortium/Lead Broker, Trading Member of the Stock Exchange nor Designated Branches, as the case may be, will be liable for error in data entry due to incomplete or illegible Application Forms.

Our Company would allot series [•] NCDs, as specified in the Prospectus to all valid Applications, wherein the Applicants have not indicated their choice of the relevant series of NCDs.

B. Applicant's Beneficiary Account and Bank Account Details

ALL APPLICANTS APPLYING FOR ALLOTMENT OF THE NCDS SHOULD MENTION THEIR DP ID, CLIENT ID, PAN AND UPI ID (in case applying through UPI Mechanism) IN THE APPLICATION FORM. APPLICANTS MUST ENSURE THAT THE DP ID, CLIENT ID PAN AND UPI ID GIVEN IN THE APPLICATION FORM IS EXACTLY THE SAME AS THE DP ID, CLIENT ID, PAN AND UPI ID AVAILABLE IN THE DEPOSITORY DATABASE. IF THE BENEFICIARY ACCOUNT IS HELD IN JOINT NAMES, THE APPLICATION FORM SHOULD CONTAIN THE NAME AND PAN OF BOTH THE HOLDERS OF THE BENEFICIARY ACCOUNT AND SIGNATURES OF BOTH HOLDERS WOULD BE REQUIRED IN THE APPLICATION FORM.

Applicants applying for Allotment in dematerialised form must mention their DP ID and Client ID in the Application Form and ensure that the name provided in the Application Form is exactly the same as the name in which the Beneficiary Account is held. In case the Application Form for Allotment in dematerialised form is submitted in the

first Applicant's name, it should be ensured that the Beneficiary Account is held in the same joint names and in the same sequence in which they appear in the Application Form. In case the DP ID, Client ID and PAN mentioned in the Application Form for Allotment in dematerialised form and entered into the electronic system of the Stock Exchanges do not match with the DP ID, Client ID and PAN available in the Depository database or in case PAN is not available in the Depository database, the Application Form for Allotment in dematerialised form is liable to be rejected. Further, Application Forms submitted by Applicants applying for Allotment in dematerialised form, whose beneficiary accounts are inactive, will be rejected.

On the basis of the DP ID, Client ID and UPI ID provided by the Applicant in the Application Form for Allotment in dematerialised form and entered into the electronic system of the Stock Exchange, the Registrar to the Issue will obtain from the Depositories the Demographic Details of the Applicant including PAN, address, bank account details for printing on refund orders/sending refunds through electronic mode, Magnetic Ink Character Recognition ("MICR") Code and occupation. These Demographic Details would be used for giving Allotment Advice and refunds (including through physical refund warrants, direct credit, NACH, NEFT and RTGS), if any, to the Applicants. Hence, Applicants are advised to immediately update their Demographic Details as appearing on the records of the DP and ensure that they are true and correct, and carefully fill in their Beneficiary Account details in the Application Form. Failure to do so could result in delays in dispatch/credit of refunds to Applicants and delivery of Allotment Advice at the Applicants' sole risk, and neither our Company, the Members of the Consortium/Lead Broker, Trading Members of the Stock Exchange, SCSBs, Registrar to the Issue nor the Stock Exchanges will bear any responsibility or liability for the same.

The Demographic Details would be used for correspondence with the Applicants including mailing of the Allotment Advice and printing of bank particulars on the refund orders, or for refunds through electronic transfer of funds, as applicable. Allotment Advice and physical refund orders (as applicable) would be mailed at the address of the Applicant as per the Demographic Details received from the Depositories. Applicants may note that delivery of refund orders/ Allotment Advice may get delayed if the same once sent to the address obtained from the Depositories are returned undelivered. In such an event, the address and other details given by the Applicant (other than ASBA Applicants) in the Application Form would be used only to ensure dispatch of refund orders.

Please note that any such delay shall be at such Applicants sole risk and neither our Company, the Members of the Consortium/Lead Broker, Trading Members of the Stock Exchange, SCSBs, Registrar to the Issue nor the Stock Exchanges shall be liable to compensate the Applicant for any losses caused to the Applicant due to any such delay or liable to pay any interest for such delay. In case of refunds through electronic modes as detailed in this Draft Prospectus, refunds may be delayed if bank particulars obtained from the Depository Participant are incorrect.

In case of Applications made under power of attorney, our Company in its absolute discretion, reserves the right to permit the holder of Power of Attorney to request the Registrar that for the purpose of printing particulars on the refund order and mailing of refund orders/ Allotment Advice, the demographic details obtained from the Depository of the Applicant shall be used. By signing the Application Form, the Applicant would have deemed to have authorised the Depositories to provide, upon request, to the Registrar to the Issue, the required Demographic Details as available on its records. The Demographic Details given by Applicant in the Application Form would not be used for any other purpose by the Registrar to the Issue except in relation to the Issue.

With effect from August 16, 2010, the beneficiary accounts of Applicants for whom PAN details have not been verified shall be suspended for credit and no credit of NCDs pursuant to the Issue will be made into the accounts of such Applicants. Application Forms submitted by Applicants whose beneficiary accounts are inactive shall be rejected. Furthermore, in case no corresponding record is available with the Depositories, which matches the four parameters, namely, DP ID, Client ID, PAN and UPI ID, then such Application are liable to be rejected.

Applicants should note that the NCDs will be allotted to all successful Applicants only in dematerialised form. The Application Forms which do not have the details of the Applicant's depository account, including DP ID, Client ID and PAN and UPI ID (for Retail Individual Investor Applicants bidding using the UPI mechanism), shall be treated as incomplete and will be rejected.

C. Unified Payments Interface (UPI)

Pursuant to the SEBI Operational Circular, the UPI Mechanism is applicable for public debt issues as a payment mechanism (in addition to the mechanism of blocking funds maintained with SCSBs under ASBA) for applications

by retail individual bidders through Designated Intermediaries. All SCSBs offering the facility of making applications in public issues shall also provide the facility to make applications using UPI. The Company will be required to appoint one SCSB as a Sponsor Bank to act as a conduit between the Stock Exchange and National Payments Corporation of India in order to facilitate the collection of requests and/or payment instructions of the investors.

D. Permanent Account Number (PAN)

The Applicant should mention his or her Permanent Account Number (PAN) allotted under the IT Act. For minor Applicants, applying through the guardian, it is mandatory to mention the PAN of the minor Applicant. However, Applications on behalf of the Central or State Government officials and the officials appointed by the courts in terms of a SEBI circular dated June 30, 2008 and Applicants residing in the state of Sikkim who in terms of a SEBI circular dated July 20, 2006 may be exempt from specifying their PAN for transacting in the securities market. In accordance with circular No. MRD/DOP/Cir-05/2007 dated April 27, 2007 issued by SEBI, the PAN would be the sole identification number for the participants transacting in the securities market, irrespective of the amount of transaction. Any Application Form, without the PAN is liable to be rejected, irrespective of the amount of transaction. It is to be specifically noted that the Applicants should not submit the GIR number instead of the PAN as the Application is liable to be rejected on this ground.

However, the exemption for the Central or State Government and the officials appointed by the courts and for investors residing in the State of Sikkim is subject to the Depository Participants' verifying the veracity of such claims by collecting sufficient documentary evidence in support of their claims. At the time of ascertaining the validity of these Applications, the Registrar to the Issue will check under the Depository records for the appropriate description under the PAN Field i.e. either Sikkim category or exempt category.

D. Joint Applications

Applications may be made in single or joint names (not exceeding three). In the case of joint Applications, all payments will be made out in favour of the first Applicant. All communications will be addressed to the first named Applicant whose name appears in the Application Form and at the address mentioned therein. If the depository account is held in joint names, the Application Form should contain the name and PAN of the person whose name appears first in the depository account and signature of only this person would be required in the Application Form. This Applicant would be deemed to have signed on behalf of joint holders and would be required to give confirmation to this effect in the Application Form.

E. Additional/ Multiple Applications

An Applicant is allowed to make one or more Applications for the NCDs for the same or other series of NCDs, subject to a minimum application size of ₹10,000 and in multiples of ₹1,000 thereafter as specified in this Draft Prospectus. Any Application for an amount below the aforesaid minimum application size will be deemed as an invalid application and shall be rejected. However, multiple Applications by the same individual Applicant aggregating to a value exceeding ₹10 lakhs shall be deemed such individual Applicant to be a HNI Applicant and all such Applications shall be grouped in the HNI Portion, for the purpose of determining the basis of allotment to such Applicant. However, any Application made by any person in his individual capacity and an Application made by such person in his capacity as a Karta of a Hindu Undivided family and/or as Applicant (second or third Applicant), shall not be deemed to be a multiple Application. For the purposes of allotment of NCDs under the Issue, Applications shall be grouped based on the PAN, i.e. Applications under the same PAN shall be grouped together and treated as one Application. Two or more Applications will be deemed to be multiple Applications if the sole or first Applicant is one and the same. For the sake of clarity, two or more applications shall be deemed to be a multiple Application for the aforesaid purpose if the PAN number of the sole or the first Applicant is one and the same.

Process for investor application submitted with UPI as mode of payment

- a. Before submission of the application with the intermediary, the investor would be required to have / create a UPI ID, with a maximum length of 45 characters including the handle (Example: InvestorID@bankname).
- b. An investor shall fill in the bid details in the application form along with his/ her bank account linked UPI ID and submit the application with any of the intermediaries or through the stock exchange App/ Web interface, or any other methods as may be permitted.

- c. The intermediary, upon receipt of form, shall upload the bid details along with the UPI ID on the stock exchange bidding platform using appropriate protocols.
- d. Once the bid has been entered in the bidding platform, the Stock Exchange shall undertake validation of the PAN and Demat account combination details of investor with the depository.
- e. The Depository shall validate the aforesaid PAN and Demat account details on a near real time basis and send response to stock exchange which would be shared by stock exchange with intermediary through its platform, for corrections, if any.
- f. Once the bid details are uploaded on the Stock Exchange platform, the Stock Exchange shall send an SMS to the investor regarding submission of his / her application, at the end of day, during the bidding period. For the last day of bidding, the SMS may be sent the next working day.
- g. Post undertaking validation with the Depository, the Stock Exchange shall, on a continuous basis, electronically share the bid details along with investors UPI ID, with the Sponsor Bank appointed by the issuer.
- h. The Sponsor Bank shall initiate a mandate request on the investor, i.e., request the investor to authorize blocking of funds equivalent to application amount and subsequent debit of funds in case of allotment.
- i. The request raised by the Sponsor Bank, would be electronically received by the investor as a SMS / intimation on his / her mobile no. / mobile app, associated with the UPI ID linked bank account.
- j. The investor shall be able to view the amount to be blocked as per his / her bid in such intimation. The investor shall be able to view an attachment wherein the public issue bid details submitted by investor will be visible. After reviewing the details properly, the investor shall be required to proceed to authorise the mandate. Such mandate raised by Sponsor Bank would be a one-time mandate for each application in the public issue.
- k. An investor is required to accept the UPI mandate latest by 5 pm on the third working day from the day of bidding on the stock exchange platform except for the last day of the issue period or any other modified closure date of the issue period in which case, he / she is required to accept the UPI mandate latest by 5 pm the next working day.
- 1. An investor shall not be allowed to add or modify the bid(s) of the application except for modification of either DP ID/Client ID, or PAN ID but not both. However, the investor can withdraw the bid(s) and reapply.
- m. For mismatch bids, on successful validation of PAN and DP ID/ Client ID combination during T+1 modification session, such bids will be sent to Sponsor Bank for further processing by the Exchange on T+1 day till 1 PM.
- n. The facility of re-initiation/ resending the UPI mandate shall be available only till 5 pm on the day of bidding.
- O. Upon successful validation of block request by the investor, as above, the said information would be electronically received by the investors' bank, where the funds, equivalent to application amount, would get blocked in investors account. Intimation regarding confirmation of such block of funds in investors account would also be received by the investor.
- p. The information containing status of block request (e.g. accepted / decline / pending) would also be shared with the Sponsor Bank, which in turn would be shared with the Stock Exchange. The block request status would also be displayed on the Stock Exchange platform for information of the intermediary.
- q. The information received from Sponsor Bank, would be shared by stock exchange with RTA in the form of a file for the purpose of reconciliation.
- Post closure, the Stock Exchange shall share the bid details with RTA. Further, the Stock Exchange shall also provide the RTA, the final file received from the Sponsor Bank, containing status of blocked funds or otherwise, along with the bank account details with respect to applications made using UPI ID.
- s. The allotment of debt securities shall be done as SEBI Operational Circular.

- t. The RTA, based on information of bidding and blocking received from the Stock Exchange, shall undertake reconciliation of the bid data and block confirmation corresponding to the bids by all investor category applications (with and without the use of UPI) and prepare the basis of allotment.
- u. Upon approval of the basis of allotment, the RTA shall share the 'debit' file with Sponsor bank (through Stock Exchange) and SCSBs, as applicable, for credit of funds in the public issue account and unblocking of excess funds in the investor's account. The Sponsor Bank, based on the mandate approved by the investor at the time of blocking of funds, shall raise the debit / collect request from the investor's bank account, whereupon funds will be transferred from investor's account to the public issue account and remaining funds, if any, will be unblocked without any manual intervention by investor or their bank.
- v. Upon confirmation of receipt of funds in the public issue account, the securities would be credited to the investor's account. The investor will be notified for full/partial allotment. For partial allotment, the remaining funds would be unblocked. For no allotment, mandate would be revoked and application amount would be unblocked for the investor.
- w. Thereafter, Stock Exchange will issue the listing and trading approval.
- x. Further, in accordance with the Operational Instructions and Guidelines for Making Application for Public Issue of Debt Securities through BSE Direct issued by BSE on December 28, 2020 the investor shall also be responsible for the following:
 - i. Investor shall check the Issue details before placing desired bids;
 - ii. Investor shall check and understand the UPI mandate acceptance and block of funds process before placing the bid;
 - iii. The receipt of the SMS for mandate acceptance is dependent upon the system response/ integration of UPI on Debt Public Issue System;
 - iv. Investor shall accept the UPI Mandate Requests within the stipulated timeline;
 - v. Investor shall note that the transaction will be treated as completed only after the acceptance of mandates by the investor by way of authorising the transaction by entering their UPI pin and successfully blocking funds through the ASBA process by the investor's bank;
 - vi. Investor shall check the status of their bid with respect to the mandate acceptance and blocking of funds for the completion of the transaction; and
 - vii. In case the investor does not accept the mandate within stipulated timelines, in such case their bid will not be considered for allocation.
- y. Further, in accordance with circular issued by National Stock Exchange of India Limited for Introduction of Unified Payment Interface (UPI) for Debt IPO through NSE goBID on January 05, 2021 the investor shall also be responsible for the following:
 - After successful registration & log-in, the investors shall view and check the active Debt IPO's available from IPO dashboard.
 - ii. Investors shall check the issue/series details. Existing registered users of NSE goBID shall also be able to access once they accept the updated terms and condition.
 - iii. After successfully bidding on the platform, investors shall check the NSE goBID app/psp/sms for receipt of mandate & take necessary action.
 - iv. UPI mandate can be accepted latest by 5 pm on the third working day from the day of bidding on the stock exchange platform except for the last day of the issue period or any other modified closure date of the issue period in which case, he / she is required to accept the UPI mandate latest by 5 pm the next working day.
 - v. For UPI bid the facility of re-initiation/ resending the UPI mandate shall be available only till 5 pm on the day of bidding.
 - vi. Investors can use the re-initiation/ resending facility only once in case of any issue in receipt/acceptance of mandate.
- z. The Investors are advised to read the operational guidelines mentioned for Making Application for Public Issue of Debt Securities through BSE Direct issued by BSE on December 28, 2020 and the circular issued by National Stock Exchange of India Limited for Introduction of Unified Payment Interface (UPI) for Debt IPO through

NSE goBID on January 05, 2021 before investing through the through the app/ web interface of Stock Exchange(s).

Kindly note, the Stock Exchange(s) shall be responsible for addressing investor grievances arising from Applications submitted online through the App based/ web interface platform of Stock Exchanges or through their Trading Members.

Further, the collecting bank shall be responsible for addressing any investor grievances arising from non-confirmation of funds to the Registrar despite successful realization/blocking of funds, or any delay or operational lapse by the collecting bank in sending the Application forms to the Registrar.

Do's and Don'ts

Applicants are advised to take note of the following while filling and submitting the Application Form:

Do's

- 1. Check if you are eligible to apply as per the terms of this Draft Prospectus and applicable law;
- 2. Read all the instructions carefully and complete the Application Form in the prescribed form;
- 3. Ensure that you have obtained all necessary approvals from the relevant statutory and/or regulatory authorities to apply for, subscribe to and/or seek Allotment of NCDs pursuant to the Issue.
- 4. Ensure that the DP ID, Client ID and PAN mentioned in the Application Form, which shall be entered into the electronic system of the Stock Exchange are correct and match with the DP ID, Client ID and PAN available in the Depository database. Ensure that the DP ID and Client ID are correct and beneficiary account is activated for Allotment of NCDs in dematerialised form. The requirement for providing Depository Participant details shall be mandatory for all Applicants.
- 5. Ensure that you have mentioned the correct ASBA Account number in the Application Form.
- 6. Ensure that the Application Form is signed by the ASBA Account holder in case the Applicant is not the ASBA account holder.
- Ensure that you have funds equal to the Application Amount in the ASBA Account before submitting the Application Form to the respective Designated Branch of the SCSB, or to the Designated Intermediaries, as the case may be.
- 8. Ensure that the Application Forms are submitted at the collection centres provided in the Application Forms, bearing the stamp of a Member of the Consortium or Trading Members of the Stock Exchange, as the case may be.
- 9. Before submitting the Application Form with the Designated Intermediaries ensure that the SCSB, whose name has been filled in the Application Form, has named a branch in that relevant Bidding Centre;
- 10. Ensure that you have been given an acknowledgement as proof of having accepted the Application Form;
- 11. In case of any revision of Application in connection with any of the fields which are not allowed to be modified on the electronic application platform of the Stock Exchanges as per the procedures and requirements prescribed by each relevant Stock Exchange, ensure that you have first withdrawn your original Application and submit a fresh Application. For instance, as per the notice No: 20120831-22 dated August 31, 2012 issued by the NSE, fields namely, quantity, series, application no., sub-category codes will not be allowed for modification during the Issue. In such a case the date of the fresh Application will be considered for date priority for allotment purposes.
- 12. Ensure that signatures other than in the languages specified in the Eighth Schedule to the Constitution of India is attested by a Magistrate or a Notary Public or a Special Executive Magistrate under official seal.
- 13. Ensure that you mention your PAN in the Application Form. In case of joint Applicants, the PAN of all the Applicants should be provided, and for HUFs, PAN of the HUF should be provided. Any Application Form without the PAN is liable to be rejected. Applicants should not submit the GIR Number instead of the PAN as the Application is liable to be rejected on this ground.
- 14. In case of an HUF applying through its Karta, the Applicant is required to specify the name of an Applicant in the Application Form as 'XYZ Hindu Undivided Family applying through PQR', where PQR is the name of the Karta. However, the PAN number of the HUF should be mentioned in the Application Form and not that of the Karta;
- 15. Ensure that the Applications are submitted to the Members of the Consortium/Lead Broker, Trading Members of the Stock Exchanges or Designated Branches of the SCSBs, as the case may be, before the closure of application hours on the Issue Closing Date. For further information on the Issue programme, please see "General Information Issue Programme" on page 73.

- 16. Ensure that the Demographic Details including PAN are updated, true and correct in all respects.
- 17. Permanent Account Number: Except for Application (i) on behalf of the Central or State Government and officials appointed by the courts, and (ii) (subject to SEBI circular dated April 3, 2008) from the residents of the state of Sikkim, each of the Applicants should provide their PAN. Application Forms in which the PAN is not provided will be rejected. The exemption for the Central or State Government and officials appointed by the courts and for investors residing in the State of Sikkim is subject to (a) the demographic details received from the respective depositories confirming the exemption granted to the beneficiary owner by a suitable description in the PAN field and the beneficiary account remaining in "active status"; and (b) in the case of residents of Sikkim, the address as per the demographic details evidencing the same.
- 18. All Applicants are requested to tick the relevant column "Category of Investor" in the Application Form and Tick the series of NCDs in the Application Form that you wish to apply for.
- 19. Retail individual investors using the UPI Mechanism to ensure that they submit bids upto the application value of ₹2,00,000, or any other investment limit, as applicable and prescribed by SEBI from time to time.
- 20. Investor using the UPI Mechanism should ensure that the correct UPI ID (with maximum length of 45 characters including the handle) is mentioned in the Bid cum Application Form.
- 21. Investors bidding using the UPI Mechanism should ensure that they use only their own bank account linked UPI ID to make an application in the issue and submit the application with any of the intermediaries or through the Stock Exchange App/ Web interface.
- 22. Ensure that you have correctly signed the authorisation /undertaking box in the Application Form or have otherwise provided an authorisation to the SCSB or Sponsor Bank, as applicable, via the electronic mode, for blocking funds in the ASBA Account equivalent to the Bid Amount mentioned in the Application Form, as the case may be, at the time of submission of the Bid. In case of Retail Individual Investor submitting their Bids and participating in the Offer through the UPI Mechanism, ensure that you authorise the UPI Mandate Request raised by the Sponsor Bank for blocking of funds equivalent to Bid Amount and subsequent debit of funds in case of Allotment.
- 23. Ensure that you have mentioned the correct details of ASBA Account (i.e., bank account number or UPI ID, bank name, bank branch, as applicable) in the Application Form.
- 24. In case of Retail Individual Investor submitting their Bids and participating in the Offer through the UPI Mechanism, ensure that you authorise the UPI Mandate Request raised by the Sponsor Bank for blocking of funds equivalent to Bid Amount and subsequent debit of funds in case of Allotment.
- 25. Retail Individual Investors submitting Application Form using the UPI Mechanism, should ensure that the: (a) bank where the bank account linked to their UPI ID is maintained; and (b) the Mobile App and UPI handle being used for making the Bid, are listed on the website of SEBI at www.sebi.gov.in/sebiweb/other/OtherAction.do?doRecognisedFpi=yes&intmId=40

In terms of SEBI Operational Circular, SCSBs making applications on their own account using ASBA facility, should have a separate account in their own name with any other SEBI registered SCSB. Further, such account shall be used solely for the purpose of making application in public issues and clear demarcated funds should be available in such account.

SEBI Operational Circular stipulates the time between closure of the Issue and listing at 6 (six) Working Days. In order to enable compliance with the above timelines, investors are advised to use ASBA facility only to make payment.

Don'ts:

- 1. Do not apply for lower than the minimum application size.
- Do not pay the Application Amount in cash, by cheque, by money order or by postal order or by stock invest.
- 3. Do not send Application Forms by post; instead submit the same to the Members of the Consortium/Lead Broker, sub-brokers, Trading Members of the Stock Exchanges or Designated Branches of the SCSBs, as the case may be.
- 4. Do not submit the Application Form to any non-SCSB bank or our Company.
- 5. Do not Bid on an Application Form that does not have the stamp of the relevant Designated Intermediary or the Designated Branch of the SCSB, as the case may be.
- 6. Do not fill up the Application Form such that the NCDs applied for exceeds the Issue size and/or investment limit or maximum number of NCDs that can be held under the applicable laws or regulations or maximum amount permissible under the applicable regulations.
- 7. Do not submit the GIR number instead of the PAN as the Application is liable to be rejected on this ground.
- 8. Do not submit incorrect details of the DP ID, Client ID, UPI ID and PAN or provide details for a beneficiary

- account which is suspended or for which details cannot be verified by the Registrar to the Issue.
- 9. Do not submit an Application Form using UPI ID, if the Application is for an amount more than ₹2,00,000, or any other investment limit, as applicable and prescribed by SEBI from time to time.
- 10. Do not submit a bid using UPI ID, if you are not a Retail Individual Investor.
- 11. Do not submit the Application Forms without ensuring that funds equivalent to the entire Application Amount are available for blocking in the relevant ASBA Account.
- 12. Do not submit Applications on plain paper or on incomplete or illegible Application Forms.
- 13. Do not apply if you are not competent to contract under the Indian Contract Act, 1872.
- 14. Bidding through the UPI Mechanism using the incorrect UPI handle or using a bank account of an SCSB and/or mobile applications which are not mentioned in the list provided in the SEBI.
- 15. Do not submit an Application in case you are not eligible to acquire NCDs under applicable law or your relevant constitutional documents or otherwise.
- 16. Do not submit an Application that does not comply with the securities law of your respective jurisdiction.
- 17. Do not apply if you are a person ineligible to apply for NCDs under the Issue including Applications by Persons Resident Outside India, NRI (*inter-alia* including NRIs who are (i) based in the USA, and/or, (ii) domiciled in the USA, and/or, (iii) residents/citizens of the USA, and/or, (iv) subject to any taxation laws of the USA).
- 18. Do not make an application of the NCD on multiple copies taken of a single form.
- 19. Payment of Application Amount in any mode other than through blocking of Application Amount in the ASBA Accounts shall not be accepted in the Issue.
- 20. Do not submit more than five Application Forms per ASBA Account.
- 21. If you are a Retail Individual Investor who is submitting the ASBA Application with any of the Designated Intermediaries and using your UPI ID for the purpose of blocking of funds, do not use any third party bank account or third-party linked bank account UPI ID.

Kindly note that ASBA Applications submitted to the Members of the Consortium/Lead Broker or Trading Members of the Stock Exchanges at the Specified Cities will not be accepted if the SCSB where the ASBA Account, as specified in the Application Form, is maintained has not named at least one branch at that Specified City for the Members of the Consortium/Lead Broker or Trading Members of the Stock Exchange, as the case may be, to deposit such Application Forms (A list of such branches is available at https://www.sebi.gov.in/sebiweb/other/OtherAction.do?doRecognised=yes)).

Please refer to "- Rejection of Applications" on page 290 for information on rejection of Applications.

TERMS OF PAYMENT

The entire issue price for the NCDs is payable on Application only. In case of Allotment of lesser number of NCDs than the number applied, our Company shall refund the excess amount paid on Application to the Applicant (or the excess amount shall be unblocked in the ASBA Account, as the case may be).

The ASBA Applicants shall specify the ASBA Account number in the Application Form.

For ASBA Applications submitted to the Members of the Consortium/Lead Broker or Trading Members of the Stock Exchanges at the Specified Cities, the ASBA Application will be uploaded onto the electronic system of the Stock Exchanges and deposited with the relevant branch of the SCSB at the Specified City named by such SCSB to accept such ASBA Applications from the Members of the Consortium/Lead Broker or Trading Members of the Stock Exchange, the case be (A list of such branches available as may https://www.sebi.gov.in/sebiweb/other/OtherAction.do?doRecognised=yes). The relevant branch of the SCSB shall perform verification procedures and block an amount in the ASBA Account equal to the Application Amount specified in the ASBA Application.

For ASBA Applications submitted directly to the SCSBs, the relevant SCSB shall block an amount in the ASBA Account equal to the Application Amount specified in the ASBA Application, before entering the ASBA Application into the electronic system of the Stock Exchange. SCSBs may provide the electronic mode of application either through an internet enabled application and banking facility or such other secured, electronically enabled mechanism for application and blocking of funds in the ASBA Account.

ASBA Applicants should ensure that they have funds equal to the Application Amount in the ASBA Account before submitting the ASBA Application to the Members of the Consortium/Lead Broker or Trading Members of the Stock Exchange, as the case may be, at the Specified Cities or to the Designated Branches of

the SCSBs. An ASBA Application where the corresponding ASBA Account does not have sufficient funds equal to the Application Amount at the time of blocking the ASBA Account is liable to be rejected.

The Application Amount shall remain blocked in the ASBA Account until approval of the Basis of Allotment and consequent transfer of the amount against the Allotted NCDs to the Public Issue Account(s), or until withdrawal/failure of the Issue or until withdrawal/rejection of the Application Form, as the case may be. Once the Basis of Allotment is approved, and upon receipt of intimation from the Registrar, the controlling branch of the SCSB shall, on the Designated Date, transfer such blocked amount from the ASBA Account to the Public Issue Account. The balance amount remaining after the finalisation of the Basis of Allotment shall be unblocked by the SCSBs on the basis of the instructions issued in this regard by the Registrar to the respective SCSB within 6 (six) Working Days of the Issue Closing Date. The Application Amount shall remain blocked in the ASBA Account until transfer of the Application Amount to the Public Issue Account, or until withdrawal/ failure of the Issue or until rejection of the ASBA Application, as the case may be.

An Applicant may submit the Application Form with a SCSB, or the intermediaries mentioned above and use his / her bank account linked UPI ID for the purpose of blocking of funds, if the application value is Rs.2 lac or less. The intermediary shall upload the bid on the Stock Exchange bidding platform. The application amount would be blocked through the UPI Mechanism once the mandate request has been successfully accepted by the Applicant in this case.

An Applicant may submit the Application Form through the App or web interface developed by Stock Exchanges wherein the bid is automatically uploaded onto the Stock Exchange bidding platform and the amount is blocked using the UPI Mechanism once the mandate request has been successfully accepted by the Applicant.

Payment mechanism for Direct Online Applicants

Please note that clarifications and/or confirmations regarding the implementation of the requisite infrastructure and facilities in relation to direct online applications and online payment facility have been sought from the Stock Exchanges.

Additional Instructions for Retail Individual Investors using the UPI mechanism:

- a. Before submission of the application form with the Designated Intermediary, a Retail Individual Investor shall download the mobile app for UPI and create a UPI ID (xyz@bankname) of not more than 45 characters with its bank and link it to his/ her bank account where the funds equivalent to the application amount is available.
- b. The Retail Individual Investor shall fill in the bid details in the application form along with his/ her bank account linked UPI ID and submit the application with any of the intermediaries or through the stock exchanges App/Web interface.
- c. The Designated Intermediary, upon receipt of form, shall upload the bid details along with the UPI ID on the Stock Exchange(s) bidding platform using appropriate protocols.
- d. Once the bid has been entered in the bidding platform, the Stock Exchange(s) shall undertake validation of the PAN and Demat account combination details of investor with the depository.
- e. The Depository shall validate the aforesaid PAN and Demat account details on a near real time basis and send response to Stock Exchange(s) which would be shared by the Stock Exchange(s) with the Designated Intermediaries through its platform, for corrections, if any.
- f. Once the bid details are uploaded on the Stock Exchange(s) platform, the Stock Exchange(s) shall send an SMS to the investor regarding submission of his / her application, at the end of day, during the bidding period. For the last day of bidding, the SMS may be sent the next Working Day.
- g. Post undertaking validation with the Depository, the Stock Exchange(s) shall, on a continuous basis, electronically share the bid details along with investors UPI ID, with the Sponsor Bank appointed by the Company.
- h. The Sponsor Bank shall initiate a mandate request on the investor i.e. request the investor to authorise blocking of funds equivalent to application amount and subsequent debit of funds in case of allotment.

- i. The request raised by the Sponsor Bank, would be electronically received by the investor as a SMS / intimation on his / her mobile no. / mobile app, associated with the UPI ID linked bank account.
- j. The investor shall be able to view the amount to be blocked as per his / her bid in such intimation. The investor shall be able to view an attachment wherein the bid details submitted by such investor will be visible. After reviewing the details properly, the investor shall be required to proceed to authorise the mandate. Such mandate raised by the Sponsor Bank would be a one-time mandate for each application in the Issue.
- k. The investor is required to accept the UPI mandate latest by 5 pm on the third working day from the day of bidding on the stock exchange platform except for the last day of the Issue period or any other modified closure date of the Issue period in which case, he / she is required to accept the UPI mandate latest by 5 pm the next Working Day.
- 1. The investor shall not be allowed to add or modify the bid(s) of the application except for modification of either DP ID/Client ID, or PAN ID but not both. However, the investor can withdraw the bid(s) and reapply.
- m. For mismatch bids, on successful validation of PAN and DP ID/ Client ID combination during T+1 (T being the Issue Closing Date) modification session, such bids will be sent to Sponsor Bank for further processing by the Exchange on T+1 (T being the Issue Closing Date) day till 1 pm.
- n. The facility of Re-initiation/ Resending the UPI mandate shall be available only till 5 pm on the day of bidding.
- o. Upon successful validation of block request by the investor, as above, the said information would be electronically received by the investors' bank, where the funds, equivalent to application amount, would get blocked in investors account. Intimation regarding confirmation of such block of funds in investors account would also be received by the investor.
- p. The information containing status of block request (e.g. accepted / decline / pending) would also be shared with the Sponsor Bank, which in turn would be shared with the Stock Exchange(s). The block request status would also be displayed on the Stock Exchange(s) platform for information of the intermediary.
- q. The information received from Sponsor Bank, would be shared by Stock Exchange(s) with the Registrar to the Issue in the form of a file for the purpose of reconciliation.
- r. Post closure of the Issue, the Stock Exchange(s) shall share the bid details with the Registrar to the Issue. Further, the Stock Exchange(s) shall also provide the Registrar to the Issue, the final file received from the Sponsor Bank, containing status of blocked funds or otherwise, along with the bank account details with respect to applications made using UPI ID.

SUBMISSION OF COMPLETED APPLICATION FORMS

Mode of Submission of Application Forms	To whom the Application Form has to be submitted
ASBA Applications	(i) If using physical Application Form , (a) to the Members of the Consortium/Lead Broker or Trading Members of the Stock Exchanges only at the Specified Cities ("Syndicate ASBA"), or (b) to the Designated Branches of the SCSBs where the ASBA Account is maintained; or
	(ii) If using <u>electronic Application Form</u> , to the SCSBs, electronically through internet banking facility, if available.

Please note that clarifications and/or confirmations regarding the implementation of the requisite infrastructure and facilities in relation to direct online applications and online payment facility have been sought from the Stock Exchanges.

No separate receipts will be issued for the Application Amount payable on submission of Application Form. However, the Members of the Consortium/Lead Broker Trading Members of Stock Exchanges will acknowledge the receipt of the Application Forms by stamping the date and returning to the Applicants a TRS which will serve as a duplicate Application Form for the records of the Applicant.

Electronic Registration of Applications

(a) The Members of the Consortium/Lead Broker, Trading Members of the Stock Exchanges and Designated Branches of the SCSBs, as the case may be, will register the Applications using the on-line facilities of the Stock Exchange. The Members of the Consortium/Lead Broker, our Company and the Registrar to the Issue are not responsible for any acts, mistakes or errors or omission and commissions in relation to, (i) the Applications accepted by the SCSBs, (ii) the Applications uploaded by the SCSBs, (iii) the Applications accepted but not uploaded by the SCSBs, (iv) with respect to ASBA Applications accepted and uploaded by the SCSBs without blocking funds in the ASBA Accounts, or (v) any Applications accepted both uploaded and/or not uploaded by the Trading Members of the Stock Exchange.

In case of apparent data entry error by the Members of the Consortium/Lead Broker, Trading Members of the Stock Exchange, or Designated Branches of the SCSBs, as the case may be, in entering the Application Form number in their respective schedules other things remaining unchanged, the Application Form may be considered as valid and such exceptions may be recorded in minutes of the meeting submitted to the Designated Stock Exchange. However, the series, mode of allotment, PAN, demat account no. etc. should be captured by the relevant Members of the Consortium/Lead Broker, Trading Member of the Stock Exchanges in the data entries as such data entries will be considered for allotment/rejection of Application.

- (b) The Stock Exchanges will offer an electronic facility for registering Applications for the Issue. This facility will be available on the terminals of Members of the Consortium/Lead Broker, Trading Members of the Stock Exchanges and the SCSBs during the Issue Period. The Members of the Consortium/Lead Broker and Trading Members of the Stock Exchanges can also set up facilities for off-line electronic registration of Applications subject to the condition that they will subsequently upload the off-line data file into the on-line facilities for Applications on a regular basis, and before the expiry of the allocated time on the Issue Closing Date. On the Issue Closing Date, the Members of the Consortium/Lead Broker, Trading Members of the Stock Exchanges and the Designated Branches of the SCSBs shall upload the Applications till such time as may be permitted by the Stock Exchange. This information will be available with the Members of the Consortium/Lead Broker, Trading Members of the Stock Exchanges and the Designated Branches of the SCSBs on a regular basis. Applicants are cautioned that a high inflow of high volumes on the last day of the Issue Period may lead to some Applications received on the last day not being uploaded and such Applications will not be considered for allocation. For further information on the Issue programme, please refer to "General Information Issue Programme" on page 73.
- (c) With respect to ASBA Applications submitted directly to the SCSBs at the time of registering each Application, the Designated Branches shall enter the requisite details of the Applicants in the on-line system including:
 - Application Form number
 - PAN (of the first Applicant, in case of more than one Applicant)
 - Investor category and sub-category
 - DP ID
 - Client ID
 - Series of NCDs applied for
 - Number of NCDs Applied for in each series of NCD
 - Price per NCD
 - Bank code for the SCSB where the ASBA Account is maintained
 - Bank account number
 - Application amount
- (d) With respect to ASBA Applications submitted to the Members of the Consortium/Lead Broker, or Trading Members of the Stock Exchanges only at the Specified Cities, at the time of registering each Application, the requisite details of the Applicants shall be entered in the on-line system including:

- Application Form number
- PAN (of the first Applicant, in case of more than one Applicant)
- Investor category and sub-category
- DP ID
- Client ID
- Series of NCDs applied for
- Number of NCDs Applied for in each series of NCD
- Price per NCD
- Bank code for the SCSB where the ASBA Account is maintained
- Location of Specified City
- Application amount
- (e) A system generated acknowledgement (TRS) will be given to the Applicant as a proof of the registration of each Application. It is the Applicant's responsibility to obtain the acknowledgement from the Members of the Consortium/Lead Broker, Trading Members of the Stock Exchanges and the Designated Branches of the SCSBs, as the case may be. The registration of the Application by the Members of the Consortium/Lead Broker, Trading Members of the Stock Exchanges and the Designated Branches of the SCSBs, as the case may be, does not guarantee that the NCDs shall be allocated/ Allotted by our Company. The acknowledgement will be non-negotiable and by itself will not create any obligation of any kind.
- (f) Applications can be rejected on the technical grounds listed on page 290 or if all required information is not provided or the Application Form is incomplete in any respect.
- (g) The permission given by the Stock Exchanges to use their network and software of the online system should not in any way be deemed or construed to mean that the compliance with various statutory and other requirements by our Company, the Lead Managers are cleared or approved by the Stock Exchanges; nor does it in any manner warrant, certify or endorse the correctness or completeness of any of the compliance with the statutory and other requirements nor does it take any responsibility for the financial or other soundness of our Company, the management or any scheme or project of our Company; nor does it in any manner warrant, certify or endorse the correctness or completeness of any of the contents of this Draft Prospectus; nor does it warrant that the NCDs will be listed or will continue to be listed on the Stock Exchanges.
- (h) Only Applications that are uploaded on the online system of the Stock Exchanges shall be considered for allocation/Allotment. The Members of the Consortium/Lead Broker, Trading Members of the Stock Exchanges and the Designated Branches of the SCSBs shall capture all data relevant for the purposes of finalising the Basis of Allotment while uploading Application data in the electronic systems of the Stock Exchange. In order that the data so captured is accurate the Members of the Consortium/Lead Broker, Trading Members of the Stock Exchanges and the Designated Branches of the SCSBs will be given up to one Working Day after the Issue Closing Date to modify/ verify certain selected fields uploaded in the online system during the Issue Period after which the data will be sent to the Registrar for reconciliation with the data available with the NSDL and CDSL.

REJECTION OF APPLICATIONS

Applications would be liable to be rejected on the technical grounds listed below or if all required information is not provided or the Application Form is incomplete in any respect. The Board of Directors and/or Bond Issue Committee of our Company reserves it's full, unqualified and absolute right to accept or reject any Application in whole or in part and in either case without assigning any reason thereof.

Application may be rejected on one or more technical grounds, including but not restricted to:

- i. Application by persons not competent to contract under the Indian Contract Act, 1872, as amended, except bids by Minors (applying through the guardian) having valid demat account as per demographic details provided by the Depository Participants.
- ii. Minor Applicants (applying through the guardian) without mentioning the PAN of the minor Applicant.
- iii. PAN not mentioned in the Application Form, except for Applications by or on behalf of the Central or State Government and the officials appointed by the courts and by investors residing in the State of Sikkim, provided such claims have been verified by the Depository Participants. In case of minor Applicants

- applying through guardian, when PAN of the Applicant is not mentioned.
- iv. Application Amount blocked being higher or lower than the value of NCDs Applied for. However, our Company may allot NCDs up to the number of NCDs Applied for, if the value of such NCDs Applied for exceeds the minimum Application size.
- v. Applications where a registered address in India is not provided for the Applicant.
- vi. In case of partnership firms (except LLPs), NCDs applied for in the name of the partnership and not the names of the individual partner(s).
- vii. DP ID and Client ID not mentioned in the Application Form;
- viii. GIR number furnished instead of PAN.
- ix. Applications by OCBs.
- x. Applications for an amount below the minimum application size.
- xi. Submission of more than five ASBA Forms per ASBA Account.
- xii. Applications by persons who are not eligible to acquire NCDs of our Company in terms of applicable laws, rules, regulations, guidelines and approvals.
- xiii. In case of Applications under power of attorney or by limited companies, corporate, trust etc., relevant documents are not submitted.
- xiv. Applications accompanied by Stock invest/cheque/ money order/ postal order/ cash.
- xv. If an authorisation to the SCSB or Sponsor Bank for blocking funds in the ASBA Account or acceptance of UPI Mandate Request raised has not been provided;
- xvi. Signature of sole Applicant missing, or in case of joint Applicants, the Application Forms not being signed by the first Applicant (as per the order appearing in the records of the Depository).
- xvii. Applications by persons debarred from accessing capital markets, by SEBI or any other regulatory authority.
- xviii. Date of Birth for first/sole Applicant for persons applying for Allotment not mentioned in the Application Form.
- xix. Application Forms not being signed by the ASBA Account holder, if the account holder is different from the Applicant.
- xx. Signature of the ASBA Account holder on the Application Form does not match with the signature available on the SCSB bank's records where the ASBA Account mentioned in the Application Form is maintained.
- xxi. Application Forms submitted to the Members of the Consortium/Lead Broker or Trading Members of the Stock Exchanges or Designated Branches of the SCSBs does not bear the stamp of the relevant Member of Consortium/Lead Broker or Trading Member of the Stock Exchange or Designated Branch of the SCSB, as the case may be.
- xxii. Applications not having details of the ASBA Account to be blocked.
- xxiii. In case no corresponding record is available with the Depositories that matches three parameters namely, DP ID, Client ID and PAN or if PAN is not available in the Depository database.
- xxiv. Inadequate funds in the ASBA Account to enable the SCSB to block the Application Amount specified in the Application Form at the time of blocking such Application Amount in the ASBA Account or no confirmation is received from the SCSB for blocking of funds.
- xxv. SCSB making an application (a) through an ASBA account maintained with its own self or (b) through an ASBA Account maintained through a different SCSB not in its own name or (c) through an ASBA Account maintained through a different SCSB in its own name, where clear demarcated funds are not present or (d) through an ASBA Account maintained through a different SCSB in its own name which ASBA Account is not utilised solely for the purpose of applying in public issues.
- xxvi. Applications for amounts greater than the maximum permissible amount prescribed by the regulations and applicable law.
- xxvii. Authorisation to the SCSB for blocking funds in the ASBA Account or acceptance of UPI Mandate Request raised has been not provided.
- xxviii. Applications by persons prohibited from buying, selling or dealing in shares, directly or indirectly, by SEBI or any other regulatory authority.
- xxix. Applications by any person outside India.
- xxx. Applications by other persons who are not eligible to apply for NCDs under the Issue under applicable Indian or foreign statutory/regulatory requirements.
- xxxi. Applications not uploaded on the online platform of the Stock Exchange.
- xxxii. Applications uploaded after the expiry of the allocated time on the Issue Closing Date, unless extended by the Stock Exchanges, as applicable.
- xxxiii. Application Forms not delivered by the Applicant within the time prescribed as per the Application Form, this Draft Prospectus and as per the instructions in the Application Form and this Draft Prospectus.
- xxxiv. Applications by Applicants whose demat accounts have been 'suspended for credit' pursuant to the circular

- issued by SEBI on July 29, 2010 bearing number CIR/MRD/DP/22/2010.
- xxxv. Where PAN details in the Application Form and as entered into the electronic system of the Stock Exchange, are not as per the records of the Depositories.
- xxxvi. Applications for Allotment of NCDs in dematerialised form providing an inoperative demat account number.
- xxxvii. Applications submitted to the Members of the Consortium/Lead Broker, or Trading Members of the Stock Exchanges at locations other than the Specified Cities or at a Designated Branch of a SCSB where the ASBA Account is not maintained.
- xxxviii. Applications tendered to the Trading Members of the Stock Exchanges at centers other than the centers mentioned in the Application Form.
- xxxix. Investor Category not ticked.
- xl. In case of cancellation of one or more orders (series) within an Application, leading to total order quantity falling under the minimum quantity required for a single Application.
- xli. The UPI Mandate Request is not approved by the Retail Individual Investor.
- xlii. Forms not uploaded on the electronic software of the Stock Exchange.

Kindly note that Applications submitted to the Members of the Consortium/Lead Broker, or Trading Members of the Stock Exchanges at the Specified Cities will not be accepted if the SCSB where the ASBA Account, as specified in the ASBA Form, is maintained has not named at least one branch at that Specified City for the Members of the Consortium/Lead Broker, or Trading Members of the Stock Exchange, as the case may be, to deposit ASBA Applications (A list of such branches is available at https://www.sebi.gov.in/sebiweb/other/OtherAction.do?doRecognised=yes).

For information on certain procedures to be carried out by the Registrar to the Offer for finalisation of the basis of allotment, please refer to "—*Information for Applicants*" on page 294.

BASIS OF ALLOTMENT

Basis of Allotment for NCDs

The Registrar will aggregate the Applications, based on the applications received through an electronic book from the Stock Exchange and determine the valid Application for the purpose of drawing the basis of allocation.

Allocation Ratio

The Registrar will aggregate the Applications based on the Applications received through an electronic book from the Stock Exchange and determine the valid applications for the purpose of drawing the basis of allocation. Grouping of the application received will be then done in the following manner:

Grouping of Applications and Allocation Ratio: Applications received from various applicants shall be grouped together on the following basis:

- (a) Applications received from Category I applicants: Applications received from Category I, shall be grouped together, ("Institutional Portion");
- (b) Applications received from Category II applicants: Applications received from Category II, shall be grouped together, ("Non-Institutional Portion");
- (c) Applications received from Category III applicants: Applications received from Category III, shall be grouped together, ("High Net-Worth Individual Portion").
- (d) Applications received from Category IV applicants: Applications received from Category IV, shall be grouped together, ("Retail Individual Portion").

For removal of doubt, "Institutional Portion", "Non-Institutional Portion", "High Net-Worth Individual" and "Retail Individual Portion" are individually referred to as "Portion" and collectively referred to as "Portions".

For the purposes of determining the number of NCDs available for allocation to each of the abovementioned Portions, our Company shall have the discretion of determining the number of NCDs to be Allotted over and above the Base Issue Size, in case our Company opts to retain any oversubscription in the Issue up to ₹2,000 million. The

aggregate value of NCDs decided to be allotted over and above the Base Issue Size, (in case our Company opts to retain any oversubscription in the Issue), and/or the aggregate value of NCDs up to the Base Issue Size shall be collectively termed as the "Overall Issue Size".

Basis of Allotment for NCDs

Allotments in the first instance:

- (i) Applicants belonging to the Category I, in the first instance, will be allocated NCDs up to [●]% of overall Issue Size on first come first serve basis (determined on the basis of date of receipt of each Application duly acknowledged by the Lead Managers and their respective affiliates/SCSB (Designated Branch or online acknowledgement));
- (ii) Applicants belonging to the Category II, in the first instance, will be allocated NCDs up to [●]% of overall Issue Size on first come first serve basis (determined on the basis of date of receipt of each Application duly acknowledged by the Members of the Syndicate/Trading Members/SCSB (Designated Branch or online acknowledgement));
- (iii) Applicants belonging to the Category III, in the first instance, will be allocated NCDs up to [●]% of overall Issue Size on first come first serve basis (determined on the basis of date of receipt of each Application duly acknowledged by the Members of the Syndicate/Trading Members/SCSB (Designated Branch or online acknowledgement));
- (iv) Applicants belonging to the Category IV, in the first instance, will be allocated NCDs up to [●]% of overall Issue Size on first come first serve basis (determined on the basis of date of receipt of each Application duly acknowledged by the Members of the Syndicate/Trading Members/SCSB (Designated Branch or online acknowledgement));

Allotments, in consultation with the Designated Stock Exchange, shall be made on date priority basis i.e., a first-come first-serve basis, based on the date of upload of each Application in to the electronic book with Stock Exchange, in each Portion subject to the Allocation Ratio. However, on the date of oversubscription, the Allotments would be made to the Applicants on proportionate basis.

(a) Under Subscription:

Under subscription, if any, in any Portion, priority in Allotments will be given in the following order:

- (i) Retail Individual Portion
- (ii) High Net-Worth Individual Portion
- (iii) Non-Institutional Portion;
- (iv) Institutional Portion

Within each Portion, priority in Allotments will be given on a first-come-first-serve basis, based on the date of upload of each Application into the electronic system of the Stock Exchange.

For each Portion, all Applications uploaded into the electronic book with the Stock Exchange would be treated at par with each other. Allotment would be on proportionate basis, where Applications uploaded into the Platform of the Stock Exchange on a particular date exceeds NCDs to be allotted for each Portion, respectively.

Minimum allotment of 10 NCD and in multiples of 1 (one) NCD thereafter would be made in case of each valid Application.

(b) Allotments in case of oversubscription:

In case of an oversubscription, Allotments to the maximum extent, as possible, will be made on a first-come first-serve basis and thereafter on proportionate basis, i.e. full Allotment of NCDs to the valid Applicants

on a first come first serve basis for forms uploaded up to 5 pm of the date falling 1 (one) day prior to the date of oversubscription and proportionate allotment of NCDs to the valid Applicants on the date of oversubscription (based on the date of upload of the Application on the Stock Exchange Platform, in each Portion). In case of over subscription on date of opening of the Issue, the Allotment shall be made on a proportionate basis. Applications received for the NCDs after the date of oversubscription will not be considered for Allotment.

In view of the same, the Investors are advised to refer to the website of the Stock Exchanges for details in respect of subscription.

- (c) Proportionate Allotments: For each Portion, on the date of oversubscription:
 - (i) Allotments to the Applicants shall be made in proportion to their respective Application size, rounded off to the nearest integer;
 - (ii) If the process of rounding off to the nearest integer results in the actual allocation of NCDs being higher than the Issue Size, not all Applicants will be allotted the number of NCDs arrived at after such rounding off. Rather, each Applicant whose Allotment size, prior to rounding off, had the highest decimal point would be given preference;
 - (iii) In the event, there are more than one Applicant whose entitlement remain equal after the manner of distribution referred to above, our Company will ensure that the Basis of Allotment is finalised by draw of lots in a fair and equitable manner; and
- (d) Applicant applying for more than one Series of NCDs:

If an Applicant has applied for more than one Series of NCDs, and in case such Applicant is entitled to allocation of only a part of the aggregate number of NCDs applied for, the Series-wise allocation of NCDs to such Applicants shall be in proportion to the number of NCDs with respect to each Series, applied for by such Applicant, subject to rounding off to the nearest integer, as appropriate in consultation with the Lead Managers and Designated Stock Exchange. Further, in the aforesaid scenario, wherein the Applicant has applied for all the $[\bullet]$ Series and in case such Applicant cannot be allotted all the $[\bullet]$ Series, then the Applicant would be allotted NCDs, at the discretion of the Company, the Registrar and the Lead Managers as may be decided at the time of Basis of Allotment.

All decisions pertaining to the Basis of Allotment of NCDs pursuant to the Issue shall be taken by our Company in consultation with the Lead Manager, and the Designated Stock Exchange and in compliance with the aforementioned provisions of this Draft Prospectus.

Our Company would allot Series [•] NCDs to all valid applications, wherein the Applicants have not indicated their choice of the relevant series of the NCDs.

The allotment of NCDs pursuant to this Issue shall be done within five working days from the Issue Closing Date or earlier closure date or such extended closure date as may be decided by the Board of Directors of our Company or Bond Issue Committee thereof.

Retention of oversubscription

Our Company shall have an option to retain over-subscription up to the Issue limit.

Information for Applicants

Based on the information provided by the Depositories, our Company shall have the right to accept Applications belonging to an account for the benefit of a minor (under guardianship).

Unblocking of Funds for withdrawn, rejected or unsuccessful or partially successful Applications

The Registrar shall, pursuant to preparation of Basis of Allotment, instruct the relevant SCSB to unblock the funds in the relevant ASBA Account for withdrawn, rejected or unsuccessful or partially successful Applications within 6 (six) Working Days of the Issue Closing Date.

ISSUANCE OF ALLOTMENT ADVICE

Our Company shall ensure dispatch of Allotment Advice and/ or give instructions for credit of NCDs to the beneficiary account with Depository Participants within 6 (six) Working Days of the Issue Closing Date or such time as specified by SEBI. The Allotment Advice for successful Applicants will be mailed to their addresses as per the Demographic Details received from the Depositories.

Our Company shall use best efforts to ensure that all steps for completion of the necessary formalities for commencement of trading at the Stock Exchanges where the NCDs are proposed to be listed are taken within 6 (six) Working Days from the Issue Closing Date; provided wherein, the Application Amount has been transferred to the Public Issue Account from the respective ASBA Accounts, such Application Amount shall be refunded from the Refund Account to the relevant ASBA Accounts(s) of the Applicants within 6 (six) Working Days from the Issue Closing Date, failing which our Company will become liable to refund the Application Amount along with interest at the rate of 15 (fifteen) percent per annum for the delayed period.

Our Company will provide adequate funds required for dispatch of Allotment Advice, as applicable, to the Registrar to the Issue.

OTHER INFORMATION

Withdrawal of Applications during the Issue Period

Withdrawal of Applications

Applicants can withdraw their Applications during the Issue Period by submitting a request for the same to Member of the Consortium, Trading Member of the Stock Exchanges or the Designated Branch, as the case may be, through whom the Application had been placed. In case of Applications submitted to the Member of the Consortium, or Trading Members of the Stock Exchanges at the Specified Cities, upon receipt of the request for withdrawal from the Applicant, the relevant Member of the Consortium, or Trading Member of the Stock Exchange, as the case may be, shall do the requisite, including deletion of details of the withdrawn Application Form from the electronic system of the Stock Exchange. In case of Applications submitted directly to the Designated Branch of the SCSB, upon receipt of the request for withdraw from the Applicant, the relevant Designated Branch shall do the requisite, including deletion of details of the withdrawn Application Form from the electronic system of the Stock Exchanges and unblocking of the funds in the ASBA Account directly.

Withdrawal of Applications after the Issue Period

In case an Applicant wishes to withdraw the Application after the Issue Closing Date, the same can be done by submitting a withdrawal request to the Registrar to the Issue prior to the finalisation of the Basis of Allotment.

Early Closure

Our Company, in consultation with the Lead Managers reserves the right to close the Issue at any time prior to the Closing Date, subject to receipt of minimum subscription for NCDs aggregating to 75% of the Base Issue Size which is Rs. 750 million before the Issue Closing date. Our Company shall allot NCDs with respect to the Applications received at the time of such early closure in accordance with the Basis of Allotment as described hereinabove and subject to applicable statutory and/or regulatory requirements.

If our Company does not receive the minimum subscription of 75% of Base Issue Size which is Rs. 750 million within the Issue Closing date, the entire Application Amount shall be unblocked in the relevant ASBA Account(s) of the Applicants within eight Working Days from the Issue Closing Date, or such time as may be specified by SEBI. In case of failure of the Issue due to reasons such as non-receipt of listing and trading approval from the Stock Exchanges wherein the Application Amount has been transferred to the Public Issue Account from the respective ASBA Accounts, such Application Amount shall be unblocked in the Applicants ASBA Account within two Working Days from the scheduled listing date, failing which the Company will become liable to refund the Application Amount along with interest at the rate 15 (fifteen) percent per annum from the scheduled listing date till the date of actual payment.

In the event of early closure of the Issue, our Company shall ensure that public notice of such early closure is published on or before such early date of closure or the Issue Closing Date, as applicable, through advertisement(s) in all those newspapers in which pre-issue advertisement and advertisement for opening or closure of the Issue have been given.

Revision of Applications

As per the notice No: 20120831-22 dated August 31, 2012 issued by the BSE and notice No: NSE/CML/2012/0672 dated August 7, 2012 issued by NSE, cancellation of one or more orders (series) within an Application is permitted during the Issue Period as long as the total order quantity does not fall under the minimum quantity required for a single Application. Please note that in case of cancellation of one or more orders (series) within an Application, leading to total order quantity falling under the minimum quantity required for a single Application will be liable for rejection by the Registrar.

Applicants may revise/ modify their Application details during the Issue Period, as allowed/permitted by the stock exchange(s), by submitting a written request to the Member of the Consortium / Trading Members of the Stock Exchange/ the SCSBs, as the case may be. However, for the purpose of Allotment, the date of original upload of the Application will be considered in case of such revision/modification. In case of any revision of Application in connection with any of the fields which are not allowed to be modified on the electronic Application platform of the Stock Exchange(s) as per the procedures and requirements prescribed by each relevant Stock Exchange, Applicants should ensure that they first withdraw their original Application and submit a fresh Application. In such a case the date of the new Application will be considered for date priority for Allotment purposes.

Revision of Applications is not permitted after the expiry of the time for acceptance of Application Forms on Issue Closing Date. However, in order that the data so captured is accurate, the Member of the Consortium, Trading Members of the Stock Exchanges and the Designated Branches of the SCSBs will be given up to one Working Day after the Issue Closing Date to modify/ verify certain selected fields uploaded in the online system during the Issue Period, after which the data will be sent to the Registrar for reconciliation with the data available with the NSDL and CDSL.

Depository Arrangements

We have made depository arrangements with NSDL and CDSL. Please note that Tripartite Agreements have been executed between our Company, the Registrar and both the depositories.

As per the provisions of the Depositories Act, 1996, the NCDs issued by us can be held in a dematerialised form. In this context:

- i. Tripartite agreement dated April 11, 2018 among our Company, the Registrar and CDSL and tripartite agreement dated May 18, 2017 among our Company, the Registrar and NSDL, respectively for offering depository option to the investors.
- ii. An Applicant must have at least one beneficiary account with any of the Depository Participants (DPs) of NSDL or CDSL prior to making the Application.
- iii. The Applicant must necessarily provide the DP ID and Client ID details in the Application Form.
- iv. NCDs Allotted to an Applicant in the electronic form will be credited directly to the Applicant's respective beneficiary account(s) with the DP.
- v. Non-transferable Allotment Advice/ refund orders will be directly sent to the Applicant by the Registrar to this Issue
- vi. It may be noted that NCDs in electronic form can be traded only on the Stock Exchanges having electronic connectivity with NSDL or CDSL. The Stock Exchanges have connectivity with NSDL and CDSL.
- vii. Interest or other benefits with respect to the NCDs held in dematerialised form would be paid to those NCD Holders whose names appear on the list of beneficial owners given by the Depositories to us as on Record Date. In case of those NCDs for which the beneficial owner is not identified by the Depository as on the Record Date/book closure date, we would keep in abeyance the payment of interest or other benefits, till such time that the beneficial owner is identified by the Depository and conveyed to us, whereupon the interest or benefits will be paid to the beneficiaries, as identified, within a period of 30 days.
- viii. The trading of the NCDs on the floor of the Stock Exchanges shall be in dematerialised form only.

Please also refer to "— Instructions for filling up the Application Form - Applicant's Beneficiary Account and Bank Account Details" on page 279.

Please note that the NCDs shall cease to trade from the Record Date (for payment of the principal amount and the applicable premium and interest for such NCDs) prior to redemption of the NCDs.

PLEASE NOTE THAT TRADING OF NCDs ON THE FLOOR OF THE STOCK EXCHANGES SHALL BE IN DEMATERIALISED FORM ONLY IN MULTIPLE OF ONE NCD.

Allottees will have the option to re-materialise the NCDs Allotted under the Issue as per the provisions of the Companies Act, 2013 and the Depositories Act.

Communications

All future communications in connection with Applications made in this Issue should be addressed to the Registrar to the Issue quoting the full name of the sole or first Applicant, Application Form number, Applicant's DP ID and Client ID, Applicant's PAN, number of NCDs applied for, date of the Application Form, name and address of the Lead Managers, Trading Member of the Stock Exchanges or Designated Branch, as the case may be, where the Application was submitted, and cheque/ draft number and issuing bank thereof or with respect to ASBA Applications, ASBA Account number in which the amount equivalent to the Application Amount was blocked. All grievances relating to the ASBA process may be addressed to the Registrar to the Issue, with a copy to the relevant SCSB.

Applicants may contact our Company Secretary and Compliance Officer or the Registrar to the Issue in case of any pre-Issue or post-Issue related problems such as non-receipt of Allotment Advice, refunds, or credit of NCDs in the respective beneficiary accounts, as the case may be.

Interest in case of Delay

Our Company undertakes to pay interest, in connection with any delay in allotment, demat credit and refunds, beyond the time limit as may be prescribed under applicable statutory and/or regulatory requirements, at such rates as stipulated under such applicable statutory and/or regulatory requirements.

Undertaking by the Issuer

Statement by the Board:

- (a) All monies received pursuant to the Issue of NCDs to public shall be transferred to a separate bank account as referred to in sub-section (3) of section 40 of the Companies Act, 2013.
- (b) Details of all monies utilised out of Issue referred to in sub-item (a) shall be disclosed under an appropriate separate head in our Balance Sheet indicating the purpose for which such monies had been utilised; and
- (c) Details of all unutilised monies out of issue of NCDs, if any, referred to in sub-item (a) shall be disclosed under an appropriate separate head in our Balance Sheet indicating the form in which such unutilised monies have been invested.
- (d) the details of all utilised and unutilised monies out of the monies collected in the previous issue made by way of public offer shall be disclosed and continued to be disclosed in the balance sheet till the time any part of the proceeds of such previous issue remains unutilised indicating the purpose for which such monies have been utilised, and the securities or other forms of financial assets in which such unutilised monies have been invested;
- (e) Undertaking by our Company for execution of Debenture Trust Deed;
- (f) We shall utilise the Issue proceeds only upon execution of the Debenture Trust Deed as stated in this Draft Prospectus, on receipt of the minimum subscription of 75% of the Base Issue Size and receipt of listing and trading approval from the Stock Exchange.
- (g) The Issue proceeds shall not be utilised towards full or part consideration for the purchase or any other acquisition, *inter alia* by way of a lease, of any immovable property dealing of equity of listed companies or lending/investment in group companies.
- (h) The allotment letter/intimation shall be issued or application money shall be refunded as may be specified by Securities and Exchange Board of India, or else the application money shall be refunded to the applicants forthwith, failing which interest shall be due to be paid to the applicants at the rate of 15% per annum for the delayed period.

Other Undertakings by our Company

Our Company undertakes that:

- a) Complaints received in respect of the Issue will be attended to by our Company expeditiously and satisfactorily;
- b) Necessary cooperation to the relevant credit rating agency(ies) will be extended in providing true and adequate information until the obligations in respect of the NCDs are outstanding;
- c) Our Company will take necessary steps for the purpose of getting the NCDs listed within the specified time, i.e., within 6 Working Days of the Issue Closing Date;
- d) Funds required for dispatch of refund orders/Allotment Advice will be made available by our Company to the Registrar to the Issue;
- e) Our Company will forward details of utilisation of the proceeds of the Issue, duly certified by the Statutory Auditor, to the Debenture Trustee on a half-yearly basis;
- f) Our Company will provide a compliance certificate to the Debenture Trustee on an annual basis in respect of compliance with the terms and conditions of the Issue as contained in this Draft Prospectus.
- g) Our Company shall make necessary disclosures/reporting under any other legal and regulatory requirement as may be required by our Company from time to time.
- h) Our Company will disclose the complete name and address of the Debenture Trustee in its annual report and website.
- i) If Allotment is not made, application monies will be refunded/unblocked in the ASBA Accounts within six Working Days from the Issue Closing Date or such time as specified by SEBI, failing which interest will be due to be paid to the Applicants in accordance with applicable laws;
- j) We have created a recovery expense fund in the manner as maybe specified by SEBI from time to time and inform the Debenture Trustee about the same
- k) We undertake that the assets on which charge is created, are free from any encumbrances and in cases where the assets are already charged to secure a debt, the permission or consent to create a second or pari-passu charge on the assets of the issuer has been obtained from the earlier creditor.

SECTION VIII- MAIN PROVISIONS OF ARTICLES OF ASSOCIATION OF OUR COMPANY

ARTICLES OF ASSOCIATION

OF

DHANI LOANS AND SERVICES LIMITED

PRELIMINARY

1. Article 1: The regulations contained in Table F of Schedule I shall apply to the Company except in so far as they are embodied in the following Articles, which shall be the regulations for the management of the Company, so however that the Articles shall to the extent to which they are repugnant to and/or at variance with the provisions of the Companies Act 2013, various Schedules thereto and the Rules made thereunder (collectively referred to as "Act"), be deemed to have been replaced by the relevant provisions/rules in the Act so as to be in consonance and harmony therewith.

INTERPRETATION

- 2. (1) In these regulations: -
 - (a) "The Act" means the Companies Act, 1956, as amended, from time to time.
 - (b) "The Directors" means the Directors of the Company and include persons occupying the position of Directors by what-ever name called.
 - (c) "This Seal" means the Common Seal of the Company.
 - (2) Unless the context otherwise requires, words or expressions contained in these regulations shall bear the same meaning as in the Act or any Statutory modification thereof in force.

3. **DELETED**

IV. CAPITAL

- 4. The Authorised Share Capital of the Company is such that stated in Clause V of the Memorandum of Association of the Company or altered thereat, from time to time. The company has the, Power from time to time to increase or reduce, its capital. Any of the said shares and new shares hereafter to be created may, from time to time, be divided into shares of several classes in such manner as may be provided hereinafter. The shares of each class may have or confer such preferential or other special right and privileges may be issued under such restrictions and conditions whether in regard to dividend, voting, return of capital or otherwise as shall have been assigned thereto by or under provisions of Articles of Association but so that the special rights or privileges belonging to holders of any share issued with preferred or other rights shall not be varied or abrogated or effected except with such sanction as is provided for hereinafter.
- 5. The shares shall be under the control of the Board of Directors who may allot or otherwise dispose of the same to such persons on such terms as the Board of Directors think fit and to give any persons any shares whether at par or at premium and for such consideration as the Board of Directors think fit.
- 6. Subject to these presents and the provisions of the Act, the shares of the Company whenever issued shall be under the control and the disposal of Board of Directors who may allot, issue or otherwise dispose of the same or any of them to such persons or on such terms and conditions and at such times and at par or premium or discount as they may, from time to time, think fit and proper, may also allot and issue shares in capital of the Company in payment or part payment for any property sold or transferred to or for service rendered to the Company in or about the conduct of its business and the shares which may be allotted may be issued as fully paid up shares and if so issued deemed to the fully paid up shares.

V. TRANSFER AND TRANSMISSION

- 7. Subject to these Provisions of Section 108 of the Companies Act, 1956, Any member desiring to sell any of his shares must notify to the Board of Directors of the number of shares, the value and the name of the proposed transferee and the Board of Directors must offer to other share-holders, the shares altered at the fair value and if, the offer is accepted, the shares shall be transferred to the acceptors and if the sharers of any of them are not so accepted within one month from the date of notice of Board, the members, proposing transfer shall, be at liberty, subject to Article 8 and 9 hereof, to sell and transfer the shares to any other person either at the same price or at higher price. In case of any dispute, regarding the fair value of the share it shall be decided and fixed by the company Auditor whose decision shall be final.
- 8. No transfer of shares shall be made or registered without the previous sanction of the Board of Directors, except when the transfer is made by any member of the Company to another member or to a member's spouse or child or children or his/her heirs and Directors may decline to give such sanction without assigning any reason, subject to Section 111 of the Act.
- 9. The Board of Directors may refuse to register any transfer of shares (I) where the Company has a lien on the share, or (2) where the share is not a fully paid up share, subject to Section 111 of the Act.

VI. GENERAL MEETNG

- 10. All General Meetings, other than Annual General Meeting shall be called Extra-Ordinary General Meetings.
- 11. (1) The directors may, whenever it thinks fit, call an Extra-Ordinary General Meeting.
 - (2) If at any time they are not within India, Directors capable of acting who are sufficient in number to form a quorum, any director or any two members if the company may call for an Extra-Ordinary General Meeting in the same manner, as nearly as possible, as that in which a meeting may be called by the Board.
 - (3) Subject to Sections 190, 171, and 219 of the Act, all General Meetings may be called by giving to members clear seven days' notice in writing except where such condition is waived off unanimously by all members in writing in the meeting.

VII PROCEEDINGS AT GENERAL MEETING

- 12. (1) No business shall be transacted at any General Meeting unless a quorum of members is present at the time when meeting proceeds to business.
 - (2) Subject to regulation 49 of Table 'A' at least two members present in person shall be a quorum.
- 13. The Chairman if any, of the Board of Directors shall preside as Chairman of every General Meeting of the Company.
- 14. If there is no such Chairman, or if he is not present within fifteen minutes after the time appointed for holding the meeting or is unwilling to act as Chairman of the meeting, the Directors present shall elect one of their member to be the Chairman of the meeting.
- 15. If at any meeting, no Director is willing to act as Chairman or if no Director is present within 15 (Fifteen) minutes after the time appointed for holding the meeting, the members (present shall elect one of their members to be Chairman of the meeting.
- 16. (I) The Chairman may with the consent of any meeting at which quorum is present and shall, if so directed by the meeting adjourn the meeting, from time to time and from place to place.
 - (II) No business shall be transacted at any adjourned meeting other than the business left unfinished at the meeting from which the adjournment took place.
 - (III) When a meeting is adjourned for thirty days or more notice of the adjourned meeting shall be given as in the case of an original meeting.

- (IV) Same as aforesaid, it shall not be necessary to give any notice of adjournment or of the business to be transacted at an adjourned meeting.
- 17. In case of equality of votes, whether on a show of hands or on a poll, the Chairman of the meeting at which the show of hand takes place or at which the poll is demanded, shall be entitled to a second or casting vote.
- 18. Any business other than upon which a poll has been demanded may be proceeded with, pending the taking of the poll.

VIII. DIRECTORS

- 19. The business of the Company shall be managed by the Board of Directors who may pay all expenses incurred in getting the Company registered and may exercise all such powers of the Company as are not restricted by the Act or any statutory modification thereof for the time being in force or by these Articles required to be exercised by the Company in general meeting subject nevertheless, to all regulations of these Article, to the provisions of the Act and to such regulations being not inconsistent with the aforesaid Regulation or provisions as may be prescribed by the Company in General Meeting. Nothing shall invalidate any prior act of the Directors which would have been valid if that regulation had not been made.
- 20. The First Directors of the Company shall be:
 - (1) Mr. Rajesh Kumar Malpani
 - (2) Mr. Amit Kumar Malpani
 - (3) Kamal Kishore Malpani
- 21. No person, other than a retiring Director, shall be elected as a Director (except as a first Director or Directors appointed by the Director) unless fourteen days' notice shall have been given at the Registered Office of the Company of the intention to propose himself together with a notice in writing, signed by himself signifying his willingness to be elected.
- 22. The Directors shall not be required to hold any qualification shares in the Company.
- 23. Each Directors shall receive out of the funds of the Company by way of sitting fee for his services a sum in accordance with the provision of the Companies Act 1956 and Rules made thereunder for every meeting of the Board or any Committee of Directors attended by him.
- 24. The Director shall also be paid travelling and other expenses of attending and returning from meetings of the Board of Directors (including hotel expenses) and any other expenses properly incurred by them in connection with the business of the Company. Directors may also be remunerated for any extra services done by them outside their ordinary duties as a Director, subject to the provisions of Section 314 of the Act.
- 25. If any Director, being willing shall be called upon to perform extra services or special attention for the purpose of the Company, the Company may, subject to Section 314 of the Act, remunerate such Director which is either in addition to or in substitution for remuneration to which he may otherwise be entitled.
- 26. Subject to Sections 297 and 299 of the Act, no Director shall be disqualified by his office from contracting with the Company, nor shall any such contract entered into by or on behalf of the Company, in which any Director shall be in any way interested, be avoided nor shall any Director contracting or being so interested be liable to account to the Company for any profit realized by any such contract by reason only of such Director holding that office or of fiduciary relations thereby established but it is declared that the nature of his interest must be disclosed by him at the meeting of the Directors at which the contract is determined if his interest then exists or in any other case at the first meeting of the Directors after he acquires such interest.
- 27. The Board of Directors shall have the power, at any time and from time to time, to appoint any person as Additional Director in addition to the existing Directors but so that the total number of Directors shall not be less than two and not more than twelve including nominee director at any time. Any Director, so

appointed shall hold office only till the net following Annual General Meeting but shall be eligible thereof for election as Director.

28. Subject to Section 197A of the Act, the Directors may, from time to time, appoint one or more of them to the office of Managing Director on such terms and conditions and at such remuneration as they may think fit

IX. PROCEEDINGS OF DIRECTORS

- 29. The Directors may meet together for the dispatch of business adjourn and otherwise regulate their meetings as they think fit and determine the quorum necessary for the transaction of business and the place and manner in which the meeting shall be called. At least two Directors or one third of its total strength whichever is higher, present in accordance with Section 287 of the Act, shall form a quorum. Subject to the provisions of the Act, questions arising at any meeting shall be decided by majority of votes, in case of an equality of votes, the Chairman shall have a second or casting vote.
- 30. A director may and on the request of a Director, the Secretary, if any shall at any time summon a meeting of Directors. A Director who is not in India shall not be entitled to a notice of a meeting of the Directors.
- 31. The Directors may and from time to time elect a Chairman who shall preside at the meeting of the Directors and determine the period for which he is to hold office, but if no such Chairman is elected or if at any time, the Chairman is not present the Directors present shall choose one of their numbers to be the Chairman of such meeting.
- 32. Except a resolution which the Companies Act, 1956 requires it specifically to be passed in a board meeting a resolution in writing signed by the majority of the Directors shall be as effective for all purposes as a resolution passed at a meeting of the Directors duly convened, held and constituted subject to section 289 of the Act.

X. POWERS OF THE DIRECTORS

- 33. Subject in section 292 of the Act the Board of Directors shall have the rights to delegate any of their powers to such managers, agents or other persons as they may deem fit and may at their own discretion revoke such powers.
- 34. The Board of Directors shall have powers for the engagement and dismissal of managers, engineers, clerks and assistants and shall have powers of general direction management and superintendence of the business of the Company with full power to do all such acts matters and things deemed necessary, proper or expedient for carrying on the business and concern of the Company, and to make and sign all such contracts and to draw and accept on behalf of the Company all such bills of exchange, hundies, cheques, drafts and other Government papers and instruments as shall be necessary, proper or expedient for authority and direction of the Company except only such or them as by the Act or by these presents which are expressly directed to be exercised by share-holders in the general meeting

XI. INSPECTION OF ACCOUNTS

- 35. (1) The Board shall cause proper books of accounts to be maintained under Section 209 of the Act.
 - (2) The Board of Directors shall from time to time, determine whether and to what extent and at what times and places and under what conditions or regulations all books of the Company, or any of them, shall be open to the inspection of members not being directors.
 - (3) No member (not being a director) shall have any right of inspecting any account book or document of the Company except as conferred by law or authorised by the Board of Directors or by the Company in general meetings.

XII. SECRECY

36. Every manager, auditor, trustee, member of a committee officer, servant, agent, accountant or other person employed in the business of the Company shall, if so required by the Board of Directors, before entering upon his duties, sign, declaration pledging himself to observe strict secrecy respecting all transactions of the Company with its customers and the state of accounts with individuals and in matter relating thereto and shall by such declaration pledge himself not to reveal any of the matters which may come to his knowledge in the discharge of his duties except when required to do so by the Directors or by any general meeting or by the laws of country and except so far as may be necessary in order to comply with any of the provisions in these presents or the Act.

XIII. BORROWING POWERS

- 37. Subject to section 58A and 292 of the Act, and Regulations made thereunder and Directions issued by the RBI the Board of Directors shall have the power, from time to time and at their discretion to borrow, raise or to secure the payment of any sum of money for the purpose of the Company in such manner and upon terms and condition in all respects as they think fit and in particular by the issue of debentures or bonds of the Company or by mortgage charged upon all or any of the properties of the Company both present and future including its uncalled capital for the time being.
- 37A. The Company may carry out consolidation and re-issuance of its debt securities, pursuant to and in terms of the provisions of Regulation 20A of the SEBI (Issue and Listing of Debt Securities) Regulations, 2008, as may be amended, from time to time.

XIV. OPERATION OF BANK ACCOUNTS

38. The Board of Directors shall have the power to open bank accounts to sign cheques on behalf of the Company and to operate all banking accounts of the Company and to receive payments, make endorsements, draw and accept negotiable instruments, hundies, bills or may authorise any other such person or persons to exercise such powers.

XV. BALANCE SHEET AND PROFIT AND LOSS ACCOUNT

39. The Board of Directors shall lay before each Annual General Meeting, Profit and Loss Account and Balance Sheet for the financial year of the company and Balance Sheet made upto the end of the financial year only and audited by a qualified auditor under the provisions of the Act.

XVI. AUDIT

- 40. The first auditors of the Company shall be appointed by the Board of Directors within one month after its incorporation who shall hold the office till the conclusion of first Annual General Meeting.
- 41. At each annual general meeting of the Company, the Company shall appoint auditors to hold office from the conclusion at the Annual General Meeting to the conclusion of the next Annual General Meeting.

- 42. The Board of Directors may fill up any casual vacancy by death in office of the Auditors.
- 43. The remuneration of the auditors shall be fixed by the company in the Annual General Meeting or in such manner as the company in the Annual General Meeting determine except that remuneration of the first or any auditors appointed by the Directors may be fixed by the Board of Directors.

XVII. THE SEAL

- 44. (1) The Board of Directors shall provide for the safe custody of the seal of the Company.
 - (2) The seal shall not be affixed to any instrument except by the authority of a resolution of the Board of Directors or of a Committee of the Board authorized by it in that behalf and except in the presence of one of the directors who shall sign every instrument to which the seal of the Company is so affixed. The share certificates will, however, be signed and in accordance with Rule 6 of the Companies (Issue of Share Certificates) Rules, 1960.

XVIII. WINDING UP

- 45. (1) On the winding up of the company, the liquidator may, subject to the provisions of the Act, divide amongst the members in specie or otherwise the whole or any part of the assets of the Company, whether they shall consist of property of the same kinds or not.
 - (2) For the purpose aforesaid, the liquidator may set such value as he deems fair upon any property to be divided as aforesaid and may determine how much division shall be carried out as between the members or different classes of members.
 - (3) The liquidator may, with the like sanction, vest the whole or any part of such assets in trustees upon such trusts for the benefit of the contributors as the liquidator shall, think fit but so that no member shall be compelled to accept any shares or other Securities whereon there is any liability.

XIX. INDEMNITY

46. Subject to Section 201 of the Companies Act,1956, the Chairman, Directors, Auditors, Managing Directors, and others officers for the time being or the Company and any trustees for the time being acting in relation to any of the affairs or the company and their heirs, executors shall be indemnified out of the assets and funds of the Company from or against all bonafide suits proceedings, costs, charges, losses, damages and expenses which they or any of them shall or may incur or sustain by reason of any act done or committed in or about the execution of their duties in their respective offices except those done through their willful neglect, or default. Any such officers or trustee shall not be answerable for acts, omissions, neglects or defaults of any other officer or trustee.

SECTION IX- MATERIAL CONTRACTS AND DOCUMENTS FOR INSPECTION

The following contracts (not being contracts entered into in the ordinary course of business carried on by our Company or entered into more than two years before the date of this Draft Prospectus) which are or may be deemed material have been entered or are to be entered into by our Company. These contracts and also the documents for inspection referred to hereunder, may be inspected on Working Days at the Corporate Office of our Company situated at One International Centre, Senapati Bapat Marg, Elphinstone road, Mumbai – 400 013 between 10 am to 5 pm on any Working Day (Monday to Friday) from the date of filing of this Draft Prospectus with Stock Exchanges until the Issue Closing Date.

MATERIAL CONTRACTS

- 1. Issue Agreement dated March 30, 2022 between our Company and the Lead Managers.
- 2. Registrar Agreement dated March 29, 2022 between our Company and the Registrar to the Issue.
- 3. Debenture Trustee Agreement dated March 29, 2022 executed between our Company and the Debenture Trustee.
- 4. The agreed form of the Debenture Trust Deed to be executed between the Company and the Debenture Trustee.
- 5. Tripartite agreement dated April 11, 2018 among our Company, the Registrar and CDSL.
- 6. Tripartite agreement dated May 18, 2017 among our Company, the Registrar and NSDL.

MATERIAL DOCUMENTS

- 1. Memorandum and Articles of Association of our Company, as amended to date.
- 2. Certificate of incorporation of our Company dated October 27, 1994, issued by Registrar of Companies, NCT of Delhi and Haryana.
- 3. Certificate of registration dated August 21, 2020 bearing registration number B-14.00909 issued by the Reserve Bank of India to carry on business as a non-deposit taking non-banking finance company.
- 4. Copy of shareholders resolution passed at the AGM of our Company held on September 20, 2018 under section 180 (1)(c) of the Companies Act, 2013 on overall borrowing limits of the Board of Directors of our Company.
- 5. Copy of the resolution by the Board of Directors dated January 14, 2019, approving the issue of NCDs.
- 6. Copy of the resolution passed by Bond Issue Committee at its meeting held on March 30, 2022, approving this Draft Prospectus.
- 7. Credit rating letter dated March 10, 2021 as revalidated by letters dated May 22, 2021, November 23, 2021, December 16, 2021 and March 17, 2022 and credit rating rationale dated May 27, 2021 by Infomerics Valuation and Rating Private Limited assigning a rating IVR AA/ Stable Outlook for the Issue.
- 8. Consents of the Directors, Chief Financial Officer, our Company Secretary and Compliance Officer, Lead Managers, legal advisor to the Issue, Credit Rating Agencies, Statutory Auditor(s), Registrar to the Issue and the Debenture Trustee to the Issue, to include their names in this Draft Prospectus, in their respective capacities and consents from the relevant lenders, debenture trustees and security trustees for ceding *pari passu* charge in relation to the NCDs.
- 9. Consent letter dated March 24, 2022 from CRISIL in respect of permission to use and disclose the contents (along with the extracts of the content) of the industry report titled 'NBFC Report 2021' dated October, 2021 for the section on 'Industry Overview' in this Draft Prospectus.
- 10. Consent of Ajay Sardana Associates, Tax Auditors of the Company, for inclusion of their name and statement of tax benefits dated March 26, 2022, in the form and context in which they appear in this Draft Prospectus.
- 11. Written consent dated March 30, 2022 of the Statutory Auditor of our Company, HEM Sandeep & Co, Chartered Accountants, to include their name as required under section 26(1) of the Companies Act, 2013 read with the SEBI NCS Regulations, in this Draft Prospectus, and as an "expert" as defined under section 2(38) of the Companies Act, 2013, to the extent and in their capacity as our Statutory Auditor, and in respect of their (i) examination reports, dated March 25, 2022 on our Reformatted Financial Statements; and (ii) their limited review reports on our Unaudited Interim Financial Statements, respectively, as included in this Draft Prospectus, dated March 25, 2022 and such consent has not been withdrawn as on the date of this Draft Prospectus. However, the term "expert" shall not be construed to mean an "expert" as defined under the U.S. Securities Act.
- 12. Statutory Auditor's examination report dated March 25, 2022, in relation to the Reformatted Financial Statements included therein.
- 13. The Statutory Auditor's limited review report dated March 25, 2022, in relation to the Unaudited Interim Financial Statements included therein.

- 14. Statement of tax benefits dated March 26, 2022, issued by Tax Auditors of the Company.
- 15. Annual Report of our Company for the last three Fiscals.
- 16. In-principle approval from BSE by its letter no. [●] dated [●].
- 17. In-principle approval from NSE by its letter no. [●] dated [●].
- 18. Due diligence certificate dated March 30, 2022 from the Debenture Trustee to the Issue.
- 19. Due diligence certificate dated [●] filed by the Lead Managers with SEBI.
- 20. Share purchase agreement dated March 20, 2020 between our Company, and certain shareholders of the Company and DSL along with certain of its shareholders.
- 21. Share purchase agreement dated April 1, 2020 between the promoters of TranServ and the Company.

DECLARATION

We, the Directors of the Company, hereby certify and declare that:

- a. all applicable legal requirements in connection with the Issue and the Company, including relevant provisions of the Companies Act, 2013, as amended, and the rules prescribed thereunder, to the extent applicable as on this date, the Securities Contracts (Regulation) Act, 1956, as amended, the Securities and Exchange Board of India Act, 1992, as amended, and rules, regulations, guidelines and circulars issued by the Government of India, the rules, regulations, guidelines and circulars issued by the Reserve Bank of India, and the rules, regulations, guidelines and circulars issued by Securities and Exchange Board of India including, the Securities and Exchange Board of India (Issue and Listing of Non-Convertible Securities) Regulations, 2021, as amended, the Securities and Exchange Board of India (Listing Obligations and Disclosure Requirements) Regulations, 2015, as amended, to the extent applicable, as the case may be, have been complied with;
- b. no statement made in this Draft Prospectus is contrary to the relevant provisions of any rules, regulations, guidelines and circulars as applicable to this Draft Prospectus;
- c. compliance with the Companies Act, 2013 and the rules does not imply that payment of interest or repayment of debt securities is guaranteed by the Central Government;
- d. the monies received under the Issue shall be used only for the purposes and objects indicated in this Draft Prospectus;
- e. all the disclosures and statements in this Draft Prospectus and in the attachments thereto are true, accurate, correct and complete and do not omit disclosure of any material fact which may make the statements made therein, in light of circumstances under which they were made, false or misleading;
- f. this Draft Prospectus does not contain any misstatements; and
- g. no information material to the subject matter of this form has been suppressed or concealed and whatever is stated in this Draft Prospectus is as per the original records maintained by the Promoter(s) subscribing to the Memorandum of Association and Articles of Association.

Signed by the Board of Directors of the Company

Pinank Jayant Shah DIN: 07859798

Whole-time Director and Chief Executive Officer

Ajit Kumar Mittal DIN: 02698115

Non-Executive Director

Nafees Ahmed DIN: 03496241

Non-Executive Director

Dr. Narendra Damodar Jadhav

DIN: 02435444 Independent Director

Brig. (Retd.) Labh Singh Sitara

DIN: 01724648 Independent Director **Preetinder Virk DIN:** 02398827

Non-Executive Director

Place: New Delhi Date: March 30, 2022

ANNEXURE A

For the annexure, please see the page below.



INFOMERICS VALUATON AND RATING PVT. LTD.

Integrated Financial Omnibus Metrics Research of International Corporate Systems

March 17, 2022

Mr. Pinank Shah

Chief Executive Officer,

Dhani Loans & Services Limited

M-62 & 63, First Floor, Connaught Place,

New Delhi - 110 001.

Revalidation of rating to Proposed Non-Convertible Debentures of Dhani Loans and Services Limited (DLSL)

Dear Sir.

Please refer to the Mandate contract dated **April 04, 2021** on the captioned subject and your request dated **March 17, 2022** for revalidation of the rating.

Our Rating Committee has assigned the following rating:

Instrument / Facility	Amount (INR Crore)	Rating	Rating Action
Long-Term Fund based Facilities Proposed Non-Convertible Debentures*	809.43*	IVR AA/ Stable Outlook [IVR Double A with Stable Outlook]	Revalidated
Long-Term Fund based Facilities Non-Convertible Debentures*	190.57#	IVR AA/ Stable Outlook [IVR Double A with Stable Outlook]	Assigned
Total	1000.00 (One Thousand Crore)		

^{*} The proposed NCDs of DLSL shall be through a Public Issue (not through a Private Placement) for INR 1,000 Crore.

#Out of Rs 1000 Crores, Rs 190.57 crores is issued, and Rs 809.43 Crores remains unutilised.

2. Details of the credit facilities are attached in **Annexure I.** Our rating symbols for long-term ratings and explanatory notes thereon are attached in **Annexure II.**

Corporate Office: Kanakia Wallstreet, Office No. 1105, B Wing, Off Andheri - Kurla Road, Andheri (East), Mumbai - 400093, India. Phone: +91- 22 62396023 E-mail: mumbai@infomerics.com Website: www.infomerics.com

Registered & Head Office: Flat No. 104/106/108/303, 1st Floor, Golf Apartments, Sujan Singh Park, New Delhi - 110003, (INDIA)

Phone: +91-11-24601142,24611910,24649428 Fax: +91-11-24627549 E-mail: vma@infomerics.com

CIN: U32202DL1986PTC024575



- 3. The press release for the rating(s) will be communicated to you shortly.
- 4. If the proposed long term / short term facility (if any) is not availed within a period of six months / three months respectively from the date of this letter, then the rating may please be revalidated from us before availing the facility.
- 5. The above rating is normally valid for a period of one year from the date of our **last** communication of rating to you (that is **May 27, 2022).**
- 6. A formal surveillance/review of the rating is normally conducted within 12 months from the date of initial rating/last review of the rating. However, INFOMERICS reserves the right to undertake a surveillance/review of the rating more than once a year if in the opinion of INFOMERICS, circumstances warrant such surveillance/review.
- 7. You shall provide us a No Default Statement as at the last date of the month on the first date of succeeding month without fail. The NDS shall be mailed every month to nds@Infomerics.com and to the mail id of the undersigned.
- 8. You shall provide the quarterly performance results/quarterly operational data (being submitted to Banks) to us within 6 weeks from the close of each calendar quarter for our review/monitoring.



INFOMERICS in a timely manner, for monitoring the rating assigned by INFOMERICS. In the event of failure on your part in furnishing such information, to carry out continuous monitoring of the rating of the bank facilities, INFOMERICS shall carry out the review/annual surveillance on the basis of best available information throughout the lifetime of such bank facilities as per the policy of INFOMERICS.

- 11. INFOMERICS reserves the right to withdraw/revise/reaffirm the rating assigned on the basis of new information. INFOMERICS is also entitled to publicise/disseminate such withdrawal/revision in the assigned rating in any manner considered appropriate by it, without reference to you.
- 12. Please note that INFOMERICS ratings are not recommendations to buy, sell or hold any security or to sanction, renew, disburse or recall the bank facilities. INFOMERICS do not take into account the sovereign risk, if any, attached to the foreign currency loans, and the ratings are applicable only to the rupee equivalent of these loans.
- 13. In case you require any clarification, you are welcome to communicate with us in this regard.

Thanking you,

With Regards,

Sree Harsha

Senior Manager

sree.harsha@informerics.com

Prakash Kabra

Vice President

prakash.kabra@infomerics.com



Pisciames: Infomerics ratings are based on information provided by the issuer on an 'as is where is' basis. Infomerics credit ratings are an opinion on the credit risk of the issue / issuer and not a recommendation to buy, hold or sell securities. Infomerics reserves the right to change, suspend or withdraw the credit ratings at any point in time. Infomerics ratings are opinions on financial statements based on information provided by the management and information obtained from sources believed by it to be accurate and reliable. The credit quality ratings are not recommendations to sanction, renew, disburse or recall the concerned bank facilities or to buy, sell or hold any security. We, however, do not guarantee the accuracy, adequacy or completeness of any information which we accepted and presumed to be free from misstatement, whether due to error or fraud. We are not responsible for any errors or omissions or for the results obtained from the use of such information. Most entities whose bank facilities/instruments are rated by us have paid a credit rating fee, based on the amount and type of bank facilities/instruments. In case of partnership/proprietary concerns/Association of Persons (AOPs), the rating assigned by Infomerics is based on the capital deployed by the partners/proprietor/ AOPs and the financial strength of the firm at present. The rating may undergo change in case of withdrawal of capital or the unsecured loans brought in by the partners/proprietor/ AOPs in addition to the financial performance and other relevant factors.

ANNEXURE I

1. Long-term facilities/Instrument

1.A. Proposed Long Term Instrument - Proposed NCDs*

Instrument	Amount (INR Crore)	ISIN number	Coupon	Tenure
Proposed Non- Convertible Debentures (NCD)*	809.43	N.A.	To be decided	Upto 48 months

^{*} The proposed NCDs of DLSL shall be through a Public Issue (not through a Private Placement).

1.B. Long Term Instrument - NCDs

Instrument	Amount (INR Crore)	ISIN number	Coupon	Tenure
	128.64	INE614X07324	N.A.	12 months
	3.88	INE614X07332	10.50%	24 months
N. C. W.	4.78	INE614X07340	N.A.	24 months
Non-Convertible Debentures (NCD)	7.10	INE614X07357	10.03%	24 months
Debentures (NCD)	11.40	INE614X07365	11%	36 months
	9.17	INE614X07373	N.A.	36 months
	25.60	INE614X07381	10.49%	36 months
Total	190.57			

Total Long-Term facilities/Instrument

INR 1000.00 Crore



ROTINGMERICS Rating Scale for Long Term Instruments & Borrowing Programmes

Rating Scale	Definition	
IVR AAA	Instruments with this rating are considered to offer the highest degree of safety regarding timely servicing of financial obligations. Such issuers carry lowest credit risk.	
IVR AA	Instruments with this rating are considered to offer high degree of safety regarding timely servicing of financial obligations. Such issuers carry very low credit risk.	
IVR A	Instruments with this rating are considered to offer adequate degree of safety regarding timely servicing of financial obligations. Such issuers carry low credit risk.	
IVR BBB	Instruments with this rating are considered to offer moderate degree of safety regarding timely servicing of financial obligations. Such issuers carry moderate credit risk.	
IVR BB	Instruments with this rating are considered to offer moderate risk of default regarding timely servicing of financial obligations.	
IVR B	Instruments with this rating are considered to offer high risk of default regarding timely servicing of financial obligations.	
IVR C	Instruments with this rating are considered to offer very high risk of default regarding timely servicing of financial obligations.	
IVR D	Instruments with this rating are in default or are expected to be in default soon in servicing of debt obligations.	

INFOMERICS may apply '+' (plus) or '-' (minus) signs for ratings assigned 'IVR AA' to 'IVR C' to indicate their relative standing within the category.

INFOMERICS may assign rating outlooks for ratings from IVR 'AAA' to IVR 'B'.



INFOMERICS VALUATON AND RATING PVT. LTD.

Integrated Financial Omnibus Metrics Research of International Corporate Systems

December 16, 2021

Mr. Pinank Shah

Chief Executive Officer,

Dhani Loans & Services Limited

M-62 & 63, First Floor, Connaught Place,

New Delhi - 110 001.

Revalidation of rating to Proposed Non-Convertible Debentures of Dhani Loans and Services Limited (DLSL)

Dear Sir,

Please refer to the Mandate contract dated April 04, 2021 on the captioned subject and your request dated December 14, 2021 for revalidation of the rating.

Our Rating Committee has assigned the following rating:

Instrument / Facility	Amount (INR Crore)	Rating	Rating Action
Long-Term Fund based Facilities Proposed Non-Convertible Debentures*	1000.00	IVR AA/ Stable Outlook [IVR Double A with Stable Outlook]	Revalidated
Total	1000.00 (One Thousand Crore)		

^{*} The proposed NCDs of DLSL shall be through a Public Issue (not through a Private Placement) for INR 1,000 Crore.

- Details of the credit facilities are attached in Annexure I. Our rating symbols for longterm ratings and explanatory notes thereon are attached in Annexure II.
- 3. The press release for the rating(s) will be communicated to you shortly.
- If the proposed long term / short term facility (if any) is not availed within a period of six months / three months respectively from the date of this letter, then the rating may please be revalidated from us before availing the facility.

Corporate Office: Kanakia Wallstreet, Office No. 1105, B Wing, Off Andheri - Kurla Road, Andheri (East), Mumbai - 400093, India. Phone: +91- 22 62396023 E-mail: mumbai@infomerics.com Website: www.infomerics.com

Registered & Head Office: Flat No. 104/106/108/303, 1st Floor, Golf Apartments, Sujan Singh Park, New Delhi - 110003, (INDIA)

Phone : +01 11-24601142 24611010 24640428 Fax : +91-11-24627549 F-mail : vma@infomerics.com



- 5. The above rating is normally valid for a period of one year from the date of our **initial** communication of rating to you (that is **December 15, 2022).**
- 6. A formal surveillance/review of the rating is normally conducted within 12 months from the date of initial rating/last review of the rating. However, INFOMERICS reserves the right to undertake a surveillance/review of the rating more than once a year if in the opinion of INFOMERICS, circumstances warrant such surveillance/review.
- 7. Further in terms of the mandate executed with us, you have undertaken to comply with the following:
 - a) Inform INFOMERICS before availing any new bank facility/ies and/or of any changes in the terms, conditions and/or size of the facilities rated.
 - b) Furnish all material information and any other information in a timely manner as may be required by INFOMERICS, for monitoring the Rating assigned during the tenure of the bank facilities rated by INFOMERICS.
 - c) Co-operate with and enable INFOMERICS to arrive at and maintain a true and fair rating and in particular, provide INFOMERICS with true, adequate, accurate, fair, and timely information for the purpose.
 - d) Inform INFOMERICS, in writing and in a timely manner, of any other developments which may have a direct or indirect impact on the CLIENT's debt servicing capability including any proposal for re-schedulement or postponement of the repayment programs of the dues/ debts of the CLIENT with any lender (s)/ investor (s) within seven days from the date of such developments/ proposal.
- 8. You shall provide us a No Default Statement as at the last date of the month on the first date of succeeding month without fail. The NDS shall be mailed every month to nds@Infomerics.com and to the mail id of the undersigned.
- 9. You shall provide the quarterly performance results/quarterly operational data (being submitted to Banks) to us within 6 weeks from the close of each calendar quarter for our review/monitoring.



- 10. You shall furnish all material information and any other information called for by INFOMERICS in a timely manner, for monitoring the rating assigned by INFOMERICS. In the event of failure on your part in furnishing such information, to carry out continuous monitoring of the rating of the bank facilities, INFOMERICS shall carry out the review/annual surveillance on the basis of best available information throughout the lifetime of such bank facilities as per the policy of INFOMERICS.
- 11. INFOMERICS reserves the right to withdraw/revise/reaffirm the rating assigned on the basis of new information. INFOMERICS is also entitled to publicise/disseminate such withdrawal/revision in the assigned rating in any manner considered appropriate by it, without reference to you.
- 12. Please note that INFOMERICS ratings are not recommendations to buy, sell or hold any security or to sanction, renew, disburse or recall the bank facilities. INFOMERICS do not take into account the sovereign risk, if any, attached to the foreign currency loans, and the ratings are applicable only to the rupee equivalent of these loans.
- 13. In case you require any clarification, you are welcome to communicate with us in this regard.

Thanking you,

With Regards,

Neha Mehta

Sr. Rating Analyst

nmehta@informerics.com

Prakash Kabra

Vice President

prakash.kabra@infomerics.com



Disclaimer: Infomerics ratings are based on information provided by the issuer on an 'as is where is' basis. Infomerics credit ratings are an opinion on the credit risk of the issue / issuer and not a recommendation to buy, hold or sell securities. Infomerics reserves the right to change, suspend or withdraw the credit ratings at any point in time. Infomerics ratings are opinions on financial statements based on information provided by the management and information obtained from sources believed by it to be accurate and reliable. The credit quality ratings are not recommendations to sanction, renew, disburse or recall the concerned bank facilities or to buy, sell or hold any security. We, however, do not guarantee the accuracy, adequacy or completeness of any information which we accepted and presumed to be free from misstatement, whether due to error or fraud. We are not responsible for any errors or omissions or for the results obtained from the use of such information. Most entities whose bank facilities/instruments are rated by us have paid a credit rating fee, based on the amount and type of bank facilities/instruments. In case of partnership/proprietary concerns/Association of Persons (AOPs), the rating assigned by Infomerics is based on the capital deployed by the partners/proprietor/ AOPs and the financial strength of the firm at present. The rating may undergo change in case of withdrawal of capital or the unsecured loans brought in by the partners/proprietor/ AOPs in addition to the financial performance and other relevant factors.

<u>ANNEXURE I</u>

1. Long-term facilities

1.A. Proposed Long Term Facility - Proposed NCDs*

Facility Type	Sanction Amount (INR Crore)	ISIN number	Coupon	Tenure
Proposed Non- Convertible Debentures (NCD)*	1000.00	N.A.	To be decided	Upto 48 months

^{*} The proposed NCDs of DLSL shall be through a Public Issue (not through a Private Placement) for INR 1,000 Crore.



ANNEXURE II

INFOMERICS Rating Scale for Long Term Instruments & Borrowing Programmes

Rating Scale	Definition
IVR AAA	Instruments with this rating are considered to offer the highest degree of safety regarding timely servicing of financial obligations. Such issuers carry lowest credit risk.
IVR AA	Instruments with this rating are considered to offer high degree of safety regarding timely servicing of financial obligations. Such issuers carry very low credit risk.
IVR A	Instruments with this rating are considered to offer adequate degree of safety regarding timely servicing of financial obligations. Such issuers carry low credit risk.
IVR BBB	Instruments with this rating are considered to offer moderate degree of safety regarding timely servicing of financial obligations. Such issuers carry moderate credit risk.
IVR BB	Instruments with this rating are considered to offer moderate risk of default regarding timely servicing of financial obligations.
IVR B	Instruments with this rating are considered to offer high risk of default regarding timely servicing of financial obligations.
IVR C	Instruments with this rating are considered to offer very high risk of default regarding timely servicing of financial obligations.
IVR D	Instruments with this rating are in default or are expected to be in default soon in servicing of debt obligations.

INFOMERICS may apply '+' (plus) or '-' (minus) signs for ratings assigned 'IVR AA' to 'IVR C' to indicate their relative standing within the category.

INFOMERICS may assign rating outlooks for ratings from IVR 'AAA' to IVR 'B'.



INFOMERICS VALUATON AND RATING PVT. LTD.

Integrated Financial Omnibus Metrics Research of International Corporate Systems

November 23, 2021

Mr. Pinank Shah

Chief Executive Officer,

Dhani Loans & Services Limited

M-62 & 63, First Floor, Connaught Place,

New Delhi - 110 001.

Revalidation of rating to Proposed Non-Convertible Debentures of Dhani Loans and Services Limited (DLSL)

Dear Sir,

Please refer to the Mandate contract dated April 04, 2021 on the captioned subject and your request dated November 23, 2021 for revalidation of the rating.

Our Rating Committee has assigned the following rating:

Instrument / Facility	Amount (INR Crore)	Rating	Rating Action
Long-Term Fund based Facilities Proposed Non-Convertible Debentures*	1000.00	IVR AA/ Stable Outlook [IVR Double A with Stable Outlook]	Revalidated
Total	1000.00 (One Thousand Crore)		

^{*} The proposed NCDs of DLSL shall be through a Public Issue (not through a Private Placement) for INR 1,000 Crore.

- 2. Details of the credit facilities are attached in **Annexure I**. Our rating symbols for long-term ratings and explanatory notes thereon are attached in **Annexure II**.
- The press release for the rating(s) will be communicated to you shortly.
- 4. If the proposed long term / short term facility (if any) is not availed within a period of six months / three months respectively from the date of this letter, then the rating may please be revalidated from us before availing the facility.



Corporate Office: Kanakia Wallstreet, Office No. 1105, B Wing, Off Andheri - Kurla Road, Andheri (East), Mumbai - 400093, India. Phone: +91- 22 62396023 E-mail: mumbai@infomerics.com Website: www.infomerics.com

Registered & Head Office: Flat No. 104/106/108/303, 1st Floor, Golf Apartments, Sujan Singh Park, New Delhi - 110003, (INDIA)

Phone: +91-11-24601142,24611910,24649428 Fax: +91-11-24627549 E-mail: vma@infomerics.com



The above rating is normally valid for a period of one year from the date of our initial communication of rating to you (that is November 22, 2022).

- 6. A formal surveillance/review of the rating is normally conducted within 12 months from the date of initial rating/last review of the rating. However, INFOMERICS reserves the right to undertake a surveillance/review of the rating more than once a year if in the opinion of INFOMERICS, circumstances warrant such surveillance/review.
- 7. Further in terms of the mandate executed with us, you have undertaken to comply with the following: -
 - a) Inform INFOMERICS before availing any new bank facility/ies and/or of any changes in the terms, conditions and/or size of the facilities rated.
 - b) Furnish all material information and any other information in a timely manner as may be required by INFOMERICS, for monitoring the Rating assigned during the tenure of the bank facilities rated by INFOMERICS.
 - c) Co-operate with and enable INFOMERICS to arrive at and maintain a true and fair rating and in particular, provide INFOMERICS with true, adequate, accurate, fair, and timely information for the purpose.
 - d) Inform INFOMERICS, in writing and in a timely manner, of any other developments which may have a direct or indirect impact on the CLIENT's debt servicing capability including any proposal for re-schedulement or postponement of the repayment programs of the dues/ debts of the CLIENT with any lender (s)/ investor (s) within seven days from the date of such developments/ proposal.
- 8. You shall provide us a No Default Statement as at the last date of the month on the first date of succeeding month without fail. The NDS shall be mailed every month to nds@Infomerics.com and to the mail id of the undersigned.
- 9. You shall provide the quarterly performance results/quarterly operational data (being submitted to Banks) to us within 6 weeks from the close of each calendar quarter for our review/monitoring.





- 10. You shall furnish all material information and any other information called for by INFOMERICS in a timely manner, for monitoring the rating assigned by INFOMERICS. In the event of failure on your part in furnishing such information, to carry out continuous monitoring of the rating of the bank facilities, INFOMERICS shall carry out the review/annual surveillance on the basis of best available information throughout the lifetime of such bank facilities as per the policy of INFOMERICS.
- 11. INFOMERICS reserves the right to withdraw/revise/reaffirm the rating assigned on the basis of new information. INFOMERICS is also entitled to publicise/disseminate such withdrawal/revision in the assigned rating in any manner considered appropriate by it, without reference to you.
- 12. Please note that INFOMERICS ratings are not recommendations to buy, sell or hold any security or to sanction, renew, disburse or recall the bank facilities. INFOMERICS do not take into account the sovereign risk, if any, attached to the foreign currency loans, and the ratings are applicable only to the rupee equivalent of these loans.
- 13. In case you require any clarification, you are welcome to communicate with us in this regard.

Thanking you,

With Regards,

(Neha Mehta

Sr. Rating Analyst

nmehta@informerics.com

Prakash Kabra

Vice President

prakash.kabra@infomerics.com



Disclaimer: Infomerics ratings are based on information provided by the issuer on an 'as is where is' basis. Infomerics credit ratings are an opinion on the credit risk of the issue / issuer and not a recommendation to buy, hold or sell securities. Infomerics reserves the right to change, suspend or withdraw the credit ratings at any point in time. Infomerics ratings are opinions on financial statements based on information provided by the management and information obtained from sources believed by it to be accurate and reliable. The credit quality ratings are not recommendations to sanction, renew, disburse or recall the concerned bank facilities or to buy, sell or hold any security. We, however, do not guarantee the accuracy, adequacy or completeness of any information which we accepted and presumed to be free from misstatement, whether due to error or fraud. We are not responsible for any errors or omissions or for the results obtained from the use of such information. Most entities whose bank facilities/instruments are rated by us have paid a credit rating fee, based on the amount and type of bank facilities/instruments. In case of partnership/proprietary concerns/Association of Persons (AOPs), the rating assigned by Infomerics is based on the capital deployed by the partners/proprietor/AOPs and the financial strength of the firm at present. The rating may undergo change in case of withdrawal of capital or the unsecured loans brought in by the partners/proprietor/AOPs in addition to the financial performance and other relevant factors.

ANNEXURE I

1. Long-term facilities

1.A. Proposed Long Term Facility - Proposed NCDs*

Facility Type	Sanction Amount (INR Crore)	ISIN number	Coupon	Tenure
Proposed Non- Convertible Debentures (NCD)*	1000.00	N.A.	To be decided	Upto 48 months

^{*} The proposed NCDs of DLSL shall be through a Public Issue (not through a Private Placement) for INR 1,000 Crore.

Total Long-Term facilities

INR 1000.00 Crore





ANNEXURE II

INFOMERICS Rating Scale for Long Term Instruments & Borrowing Programmes

Rating Scale	Definition	
IVR AAA	Instruments with this rating are considered to offer the highest degree of safety regarding timely servicing of financial obligations. Such issuers carry lowest credit risk.	
IVR AA	Instruments with this rating are considered to offer high degree of safety regarding timely servicing of financial obligations. Such issuers carry very low credit risk.	
IVR A	Instruments with this rating are considered to offer adequate degree of safety regarding timely servicing of financial obligations. Such issuers carry low credit risk.	
IVR BBB	Instruments with this rating are considered to offer moderate degree of safety regarding timely servicing of financial obligations. Such issuers carry moderate credit risk.	
IVR BB	Instruments with this rating are considered to offer moderate risk of default regarding timely servicing of financial obligations.	
IVR B	Instruments with this rating are considered to offer high risk of default regarding timely servicing of financial obligations.	
IVR C	Instruments with this rating are considered to offer very high risk of default regarding timely servicing of financial obligations.	
IVR D	Instruments with this rating are in default or are expected to be in default soon in servicing of debt obligations.	

INFOMERICS may apply '+' (plus) or '-' (minus) signs for ratings assigned 'IVR AA' to 'IVR C' to indicate their relative standing within the category.

INFOMERICS may assign rating outlooks for ratings from IVR 'AAA' to IVR 'B'.



Head Office-Flat No. 104/108, Golf Apartments, Sujan Singh Park New Delhi-110003.

Corporate Office:1105-B Wing, KanakiaWallstreet, Off. AndheriKurla Road,

Andheri (East), Mumbai-400093.

Email: <u>vma@infomerics.com</u>, Website: <u>www.infomerics.com</u> Phone: +91-11 24601142, 24611910, Fax: +91 11 24627549

(CIN: U32202DL1986PTC024575)

May 22, 2021

Mr. Pinank Shah

Chief Executive Officer,

Dhani Loans & Services Limited

M-62 & 63, First Floor, Connaught Place,

New Delhi - 110 001.

Dear Sir,

Credit rating for bank facilities/NCDs

After taking into account all the relevant recent developments including operational and financial performance of your company for FY20 and 9MFY21 along with your enhancement mandate contract dated **April 04, 2021.**

1. Our Rating Committee has reviewed the following rating:

Instrument/ Facility	Amount (INR Crore)	Current Rating	Rating Action
Long-Term Fund based Facilities Term Loan Cash Credit	2250.00 250.00	IVR AA/ Stable Outlook [IVR Double A with Stable Outlook]	Assigned
Long-Term Fund based Facilities Proposed Non-Convertible Debentures*	1000.00	IVR AA/ Stable Outlook [IVR Double A with Stable Outlook]	Reaffirmed
Total	3500.00		

^{*} The proposed NCDs of DLSL are through a Public Issue (not through a Private Placement) for INR 1,000 Crore.

- 2. Details of the credit facilities are attached in **Annexure I.** Our rating symbols for long-term rating and explanatory notes thereon are attached in **Annexure II.**
- 3. The press release for the rating(s) will be communicated to you shortly.
- 4. The above rating is normally valid for a **period of one year** from the date of our **initial communication of rating** to you (that is **March 10, 2021).**

Head Office-Flat No. 104/108, Golf Apartments, Sujan Singh Park New Delhi-110003.

Corporate Office:1105-B Wing, KanakiaWallstreet, Off. AndheriKurla Road, Andheri (East), Mumbai-400093.

Email: <u>vma@infomerics.com</u>, Website: <u>www.infomerics.com</u> Phone: +91-11 24601142, 24611910, Fax: +91 11 24627549

(CIN: U32202DL1986PTC024575)

- 5. If the proposed long term / short term facility (if any) is not availed within a period of six months / three months respectively from the date of this letter, then the rating may please be revalidated from us before availing the facility.
- 6. This is to mention that all the clauses mentioned in the initial rating letter (attached as Annexure III) also stand applicable. If you need any clarification, you are welcome to approach us in this regard.

Thanking you,

Yours faithfully,

Amit Bhuwania
Asst. Vice President
abhuwania@infomerics.com

Avik Podder
Asst. Vice President
apodder@infomerics.com

Encl.: As above

Disclaimer: Infomerics ratings are based on information provided by the issuer on an 'as is where is' basis. Infomerics credit ratings are an opinion on the credit risk of the issue / issuer and not a recommendation to buy, hold or sell securities. Infomerics reserves the right to change, suspend or withdraw the credit ratings at any point in time. Infomerics ratings are opinions on financial statements based on information provided by the management and information obtained from sources believed by it to be accurate and reliable. The credit quality ratings are not recommendations to sanction, renew, disburse or recall the concerned bank facilities or to buy, sell or hold any security. We, however, do not guarantee the accuracy, adequacy or completeness of any information which we accepted and presumed to be free from misstatement, whether due to error or fraud. We are not responsible for any errors or omissions or for the results obtained from the use of such information. Most entities whose bank facilities/instruments are rated by us have paid a credit rating fee, based on the amount and type of bank facilities/instruments. In case of partnership/proprietary concerns/Association of Persons (AOPs), the rating assigned by Infomerics is based on the capital deployed by the partners/proprietor/ AOPs and the financial strength of the firm at present. The rating may undergo change in case of withdrawal of capital or the unsecured loans brought in by the partners/proprietor/ AOPs in addition to the financial performance and other relevant factors.

Head Office-Flat No. 104/108, Golf Apartments, Sujan Singh Park New Delhi-110003.

Corporate Office:1105-B Wing, KanakiaWallstreet, Off. AndheriKurla Road, Andheri (East), Mumbai-400093.

Email: vma@infomerics.com, Website: www.infomerics.com Phone: +91-11 24601142, 24611910, Fax: +91 11 24627549

(CIN: U32202DL1986PTC024575)

Annexure - I

1. Long-term facilities

1.A. Secured Rupee Term Loan

Sr.	Lender	Rated Amount	Debt Repayment Terms
No.		(INR Crore)	
1.	Indian Overseas Bank	300.00	Upto 29-Sep-2022
2.	NABARD	580.60	Upto 31-Dec-2025
3.	Punjab & Sind Bank	500.00	Upto 12-Sep-2022
4.	RBL Bank Ltd.	15.38	Upto 29-Sep-2021
5.	South India Bank	75.00	Upto 14-Dec-2023
6.	Canara Bank (i.e. Syndicate Bank)	50.00	Upto 18-Mar-2023
7.	Union Bank of India	150.00	Upto 18-Jun-2023
8.	Bank of Baroda (i.e. Vijaya Bank)	300.00	Upto 28-Sep-2022
9.	Proposed	279.02	
	Total Rupee Term Loan	2250.00	

1.B. Fund based working capital limits

Sr. No.	Name of Bank	Fund Based Limits		
		CC* (INR Crore)	PCFC/ EPC* (INR Crore)	Total fund- based
1.	RBL Bank Ltd.	250.00	-	250.00
	Total	250.00	-	250.00

^{*}CC=Cash Credit, PCFC=Packing Credit in Foreign currency

1.C. Proposed Long Term Facility - Proposed NCDs*

Facility Type	Sanction Amount (INR Crore)	Tenure	
Proposed NCD*	1000.00	To be decided	

^{*} The proposed NCDs of DLSL are through a Public Issue (not through a Private Placement) for INR 1,000 Crore.

Head Office-Flat No. 104/108, Golf Apartments, Sujan Singh Park New Delhi-110003,

Corporate Office:1105-B Wing, KanakiaWallstreet, Off. AndheriKurla Road, Andheri (East), Mumbai-400093.

Email: vma@infomerics.com, Website: www.infomerics.com,

Phone: +91-11 24601142, 24611910, Fax: +91 11 24627549

(CIN: U32202DL1986PTC024575)

Annexure II

INFOMERICS Rating Scale for Long Term Instruments & Borrowing Programmes

Rating Scale	Definition
IVR AAA	Instruments with this rating are considered to offer the highest degree of safety regarding timely servicing of financial obligations. Such issuers carry lowest credit risk.
IVR AA	Instruments with this rating are considered to offer high degree of safety regarding timely servicing of financial obligations. Such issuers carry very low credit risk.
IVR A	Instruments with this rating are considered to offer adequate degree of safety regarding timely servicing of financial obligations. Such issuers carry low credit risk.
IVR BBB	Instruments with this rating are considered to offer moderate degree of safety regarding timely servicing of financial obligations. Such issuers carry moderate credit risk.
IVR BB	Instruments with this rating are considered to offer moderate risk of default regarding timely servicing of financial obligations.
IVR B	Instruments with this rating are considered to offer high risk of default regarding timely servicing of financial obligations.
IVR C	Instruments with this rating are considered to offer very high risk of default regarding timely servicing of financial obligations.
IVR D	Instruments with this rating are in default or are expected to be in default soon in servicing of debt obligations.

INFOMERICS may apply '+' (plus) or '-' (minus) signs for ratings assigned 'IVR AA' to 'IVR C' to indicate their relative standing within the category.

INFOMERICS may assign rating outlooks for ratings from IVR 'AAA' to IVR 'B'.



INFOMERICS VALUATION AND RATING PVT. LTD.

Integrated Financial Omnibus Metrics Research of International Corporate Systems

March 10, 2021

Mr. Pinank Shah

Chief Executive Officer,

Dhani Loans & Services Limited

M-62 & 63, First Floor, Connaught Place,

New Delhi - 110 001.

Dear Sir,

Assignment of rating to Proposed Non-Convertible Debentures of Dhani Loans & Services Limited (DLSL)

Please refer to the Mandate contract dated **January 22, 2021** on the captioned subject and your letter dated **March 09, 2021** accepting our rating & use thereof.

1. Our Rating Committee has assigned the following rating:

Instrument / Facility	Amount (INR Crore)	Rating	Rating Action
Long Term Fund based facilities Proposed Non-Convertible Debentures*	1000.00	IVR AA/ Stable Outlook [IVR Double A with Stable Outlook]	Assigned

^{*} The proposed NCDs of DLSL are through a Public Issue (not through a Private Placement) for INR 1,000 Crore.

- 2. Details of the credit facilities are attached in Annexure I. Our rating symbols for long-term and explanatory notes thereon are attached in Annexure II.
- 3. The press release for the rating(s) will be communicated to you shortly.
- 4. If the proposed long term / short term facility (if any) is not availed within a period of six months / three months respectively from the date of this letter, then the rating may please be revalidated from us before availing the facility.
- 5. The above rating is normally valid for a period of one year from the date of our **initial** communication of rating to you (that is **March 10, 2021**).



Rotting Sormal surveillance/review of the rating is normally conducted within 12 months from the date of initial rating/last review of the rating. However, INFOMERICS reserves the right to undertake a surveillance/review of the rating more than once a year if in the opinion of INFOMERICS, circumstances warrant such surveillance/review.

- 7. Further in terms of the mandate executed with us, you have undertaken to comply with the following:-
 - a) Inform INFOMERICS before availing any new bank facility/ies and/or of any changes in the terms, conditions and/or size of the facilities rated.
 - b) Furnish all material information and any other information in a timely manner as may be required by INFOMERICS, for monitoring the Rating assigned during the tenure of the bank facilities rated by INFOMERICS.
 - c) Co-operate with and enable INFOMERICS to arrive at and maintain a true and fair rating and in particular, provide INFOMERICS with true, adequate, accurate, fair, and timely information for the purpose.
 - d) Inform INFOMERICS, in writing and in a timely manner, of any other developments which may have a direct or indirect impact on the CLIENT's debt servicing capability including any proposal for re-schedulement or postponement of the repayment programs of the dues/ debts of the CLIENT with any lender (s)/ investor (s) within seven days from the date of such developments/ proposal.
- 8. You shall provide us with a No Default Statement as at the last date of the month on the first date of succeeding month without fail. The NDS shall be mailed every month to nds@infomerics.com and to the mail id of the undersigned.
- You shall provide the quarterly performance results/quarterly operational data (being submitted to Banks) to us within 6 weeks from the close of each calendar quarter for our review/monitoring.
- 10. You shall furnish all material information and any other information called for by INFOMERICS in a timely manner, for monitoring the rating assigned by INFOMERICS. In the event of failure on your part in furnishing such information, to carry out continuous monitoring of the rating of the bank facilities, INFOMERICS shall carry out the review/annual surveillance on the basis of best available information throughout the lifetime of such bank facilities as per the policy of INFOMERICS.



11 INFOMERICS reserves the right to withdraw/revise/reaffirm the rating assigned on the basis of new information. INFOMERICS is also entitled to publicise/disseminate such withdrawal/revision in the assigned rating in any manner considered appropriate by it, without reference to you.

- 12. Please note that INFOMERICS ratings are not recommendations to buy, sell or hold any security or to sanction, renew, disburse or recall the bank facilities. INFOMERICS do not take into account the sovereign risk, if any, attached to the foreign currency loans, and the ratings are applicable only to the rupee equivalent of these loans.
- 13. In case you require any clarification, you are welcome to communicate with us in this regard.

Thanking you,

With Regards,

Neha Mehta Rating Analyst

For Polatlank

nmehta@infomerics.com

Prakash Kahra

Prakash Kabra Vice President

prakash.kabra@infomerics.com

Disclaimer:Infomerics ratings are based on information provided by the issuer on an 'as is where is' basis. Infomerics credit ratings are an opinion on the credit risk of the issue / issuer and not a recommendation to buy, hold or sell securities. Infomerics reserves the right to change, suspend or withdraw the credit ratings at any point in time. Infomerics ratings are opinions on financial statements based on information provided by the management and information obtained from sources believed by it to be accurate and reliable. The credit quality ratings are not recommendations to sanction, renew, disburse or recall the concerned bank facilities or to buy, sell or hold any security. We, however, do not guarantee the accuracy, adequacy or completeness of any information which we accepted and presumed to be free from misstatement, whether due to error or fraud. We are not responsible for any errors or omissions or for the results obtained from the use of such information. Most entities whose bank facilities/instruments are rated by us have paid a credit rating fee, based on the amount and type of bank facilities/instruments. In case of partnership/proprietary concerns/Association of Persons (AOPs), the rating assigned by Infomerics is based on the capital deployed by the partners/proprietor/ AOPs and the financial strength of the firm at present. The rating may undergo change in case of withdrawal of capital or the unsecured loans brought in by the partners/proprietor/ AOPs in addition to the financial performance and other relevant factors.



Annexure - I

- 1. Long-term facilities
- 1.A. Proposed Long Term Facility Proposed NCDs*

Facility Type	Sanction Amount (INR Crore)	Tenure
Proposed NCD*	1000.00	To be decided

^{*} The proposed NCDs of DLSL are through a Public Issue (not through a Private Placement) for INR 1,000 Crore.

Total Long-Term facilities

INR 1000.00 Crore



Annexure II

Infomerics Dotti INFOMERICS Rating Scale for Long Term Instruments & Borrowing Programmes

Rating Scale	Definition	
IVR AAA	Instruments with this rating are considered to offer the highest degree of safety regarding timely servicing of financial obligations. Such issuers carry lowest credit risk.	
IVR AA	R AA Instruments with this rating are considered to offer high degree of safet regarding timely servicing of financial obligations. Such issuers carry ver low credit risk.	
IVR A	Instruments with this rating are considered to offer adequate degree of safety regarding timely servicing of financial obligations. Such issuers carry low credit risk.	
IVR BBB	Instruments with this rating are considered to offer moderate degree of safety regarding timely servicing of financial obligations. Such issuers carry moderate credit risk.	
IVR BB	Instruments with this rating are considered to offer moderate risk of default regarding timely servicing of financial obligations.	
IVR B	Instruments with this rating are considered to offer high risk of default regarding timely servicing of financial obligations.	
IVR C	Instruments with this rating are considered to offer very high risk of default regarding timely servicing of financial obligations.	
IVR D	Instruments with this rating are in default or are expected to be in default soon in servicing of debt obligations.	

INFOMERICS may apply '+' (plus) or '-' (minus) signs for ratings assigned 'IVR AA' to 'IVR C' to indicate their relative standing within the category.

INFOMERICS may assign rating outlooks for ratings from IVR 'AAA' to IVR 'B'.



Press Release

Dhani Loans and Services Limited [DLSL]

May 27, 2021

Rating

Sr. No.	Instrument/ Facility	Amount (INR Crore)	Rating Assigned	Rating Action
	Long-Term Fund based			
1	<u>Facilities</u>		IVR AA/ Stable Outlook	Assigned
'	Term Loan	2250.00		Assigned
	Cash Credit	250.00	[IVR Double A with Stable Outlook]	
	Long Term Fund based			
2	<u>facilities</u>		IVR AA/ Stable Outlook	Reaffirmed
	Proposed Non-	1000.00		Reallillieu
	Convertible Debentures*	1000.00	[IVR Double A with Stable Outlook]	
	Total	3500.00		

^{*} The proposed NCDs of DLSL are through a Public Issue (not through a Private Placement) for INR 1,000 Crore.

Details of facilities are in Annexure 1

Rating Rationale

The above rating of the Non-Convertible Debentures and bank facilities of Dhani Loans and Services Limited (DLSL) continues to derive strength from experienced promoters backed by reputed board members, comfortable capitalization and strong resource-raising ability, strong linkage & support from the Promoters, improved gearing parameters and improved operating income parameters. The rating is however constrained by reduction in loan portfolio, moderate asset quality, significant amount of impairment losses, impact of COVID-19 global pandemic and competitive nature of industry.

Key Rating Sensitivities:

> Upward Rating Factor:

Substantial scaling up of its operations and diversifying its loan portfolio geographically, while maintaining the asset quality indicators, adequate capital position and profitability.

0

Infomerics Ratings

Press Release

Downward Rating Factor:

Adverse movement in the collection efficiency which impacts the asset quality significantly thereby increasing the credit cost for the Company.

Detailed Description of Key Rating Drivers

Key Rating Strengths

Experienced promoters backed by reputed board members:

DLSL's promoter is Dhani Services Limited (formerly Indiabulls Ventures Limited) ('DSL').

Mr. Pinank Jayant Shah, aged 41 years, is a Whole-time Director on the Board and Chief Executive Officer of the Company. He holds a bachelor's degree in commerce from Mumbai University and a master's degree in management studies (Finance) from Jamnalal Bajaj Institute of Management Studies. He has over 18 years of experience in retail lending, corporate lending and fund raising.

He is also one of the Executive Director of the parent company DSL. All the remaining board members also well qualified and have vast experience in their respective fields and contribute significantly in the overall growth of the Company. The company shall benefit from the strong experience of its professional management team which will enable them to scale-up its operations while managing the risks inherent in this type of business.

Comfortable capitalization and strong resource-raising ability:

DLSL has comfortable capitalization primarily supported by steady capital infusion from the promoter group. The Company's Tangible Net Worth stood at INR 4263.37 Crore as at H1-FY21 as against INR 4183.52 Crore as at March 31, 2020. DLSL has been able to obtain continuous funding support from its promoters as well as investors. During the six months ended 30-Sep-2020, the Company has issued & allotted NCDs (privately placed) worth INR 500 Crore.

Considering the scale of operations as on March 31, 2020, the company is well capitalized with a CAR (%) of 58.92%. Also, it has adequately matched asset liability profile as on September 30, 2020.

0

Infomerics Ratings

Press Release

Strong linkage & support from the Promoters

Dhani Loans & Services Limited is a wholly-owned subsidiary of Dhani Services Limited (DSL) (Formerly Indiabulls Ventures Limited). Dhani Services Ltd. is a consumer business that operates through its app 'Dhani' and provides digital healthcare and digital transactional finance to its customers. The equity shares of DSL are listed on NSE and BSE and its Global Depository Receipts are listed on the Luxembourg Stock Exchange.

DSL has raised multiple rounds of capital through placement of its equity shares to specialist tech enabled investors. The last round of such capital was a raise of 80 mn USD in Sep/Oct 2020. During FY19, the Holding Company (DSL) infused equity capital of INR 2,302.75 Crore into DLSL.

Improved Gearing parameters

The Overall Gearing ratio has improved significantly from 1.75x as at FY19 to 1.14x as at FY20 & further to 0.94x as at half year ended Sep-20, as the borrowings reduced over the years.

Improved operating income parameters

The Company interest income has increased by almost 20% in FY20 from FY19. The Net Interest margin (NIM) has seen improvement given the increase in Net Interest Income while having a moderate level of loan book as on March 31, 2020. The NIM was 12.51% in FY19, which improved to 13.89% in FY20.

Key Rating Weaknesses

Reduction in loan portfolio:

Decline in loan portfolio is due to sale of loan assets by way of Assignment, subsequently resulting in de-recognition of such assets from the books of the Company. The gain on sale of loan portfolio through assignment amounted to INR 616.69 Crore in FY20.

The Company has also securitized its loan assets to unrelated entities. These loan assets are not derecognized and proceeds received are presented as other financial liability.

The own book portfolio reduced from INR 10,633 Crore (AUM – INR 11,228 Crore) as at FY19 to INR 4,710 (AUM – INR 9,626 Crore) as at FY20.



Press Release

Moderate Asset Quality:

The Gross NPAs increased in percentage terms to 1.93% in FY20 when compared to 0.80% in FY19 while the Net NPA levels stood at 0.74% in FY20 and 0.25% in FY19. This is largely due to the reduction in the portfolio size. The ability to grow its loan book while maintaining low delinquency levels remains to be seen. Given that the portfolio has grown aggressively only post lockdown (i.e. May 2020), the portfolio has not yet seen one complete cycle. The company's ability to manage the asset quality while growing its portfolio is a key rating sensitivity.

Significant amount of impairment losses

There has been a significant amount of impairment on financial assets in FY20 of INR 816.25 Crore as against INR 103.01 Crore in FY19. Out of INR 816 Crore in FY20, loans written off amounted to INR 362 Crore and Covid related provision amounted to INR 390 Crore.

Impact of COVID-19 global pandemic

COVID-19, a global pandemic has contributed to a significant decline and volatility in global & Indian markets and a significant decrease in economic activity. The Company's businesses are expected to be impacted by lower lending opportunities and decline in collection efficiencies.

However, the Company's capital & liquidity position remains strong. The Overall Gearing ratio improved from 1.14x as at Mar-20 to 0.94x as at Sep-20. Pursuant to RBI's circular, the Company had extended moratorium to its borrowers in accordance to their board approved policies. Around 28% of the loans were under moratorium. Collection Efficiency has also started improving post COVID-19. The company expects only around 5% of the loans to come under restructuring.

Competitive nature of industry:

DLSL is exposed to stiff competition from other NBFCs and banks. The lending industry focused around SMEs and small ticket loans is highly fragmented with unorganized lenders also vying for the same set of borrowers. However, DLSL's professional management and



Press Release

focused approach towards SME lending and conservative underwriting policy standards is expected to grow its business while mitigating the risks.

Analytical Approach & Applicable Criteria:

- Standalone
- Rating methodology for Financial Institutions/NBFCs
- Financial ratios and Interpretation (Financial Sector)

Liquidity: Strong

Considering the scale of operations as on March 31, 2020, the company is well capitalized with a CAR (%) of 58.92%. Also, it has adequately matched asset liability profile as on September 30, 2020. Also, it has strong cash & bank balances of INR 746.35 Crore as at December 31, 2020.

About the company

Dhani Loans and Services Limited (Formerly Indiabulls Consumer Finance Limited) (DLSL) is a non-deposit taking, systemically important, non-banking finance company (NBFC-ND-SI), registered with the Reserve Bank of India. It is a wholly owned subsidiary of Dhani Services Limited (Formerly Indiabulls Ventures Limited). DLSL primarily extends three kinds of Loans – Secured and Unsecured MSME loans and self-employed and salaried personal loans.



Press Release

Financials [DLSL - Standalone]

INR in Crore

For the year ended/ As on*	31-03-2019 (Audited)	31-03-2020 (Audited)
Total Operating Income	1,648.06	2,516.88
Interest expense	559.48	739.66
PAT	400.19	54.25
Total Debt	7,565.21	4,986.41
Tangible Net Worth	4,313.82	4,183.52
Total Loan Assets	10,508.13	4,179.55
Ratios (%)		
Overall Gearing Ratio (x)	1.75	1.14
GNPA (%)	0.80%	1.93%
NNPA (%)	0.25%	0.74%
CAR (%)	37.70%	58.92%

^{*} Classification as per Infomerics' standards

Details of Non Co-operation with any other CRA: Nil

Any other information: N.A.

Rating History for last three years:

Name of	Current	Rating (Ye	ar: 2021-22)	Rating History for the past 3 years		
Instrument/ Facility	Туре	Amount (INR Crore)	Rating	Rating assigned in 2020- 21 (12-Mar-21)	Rating assigned in 2019- 20	Rating assigned in 2018- 19
Long Term Fund based facility	Term Loan Cash Credit	2250.00 250.00	IVR AA/ Stable Outlook			
Long Term Fund based facility	Proposed NCDs*	1000.00	IVR AA/ Stable Outlook	IVR AA/ Stable Outlook		

^{*} The proposed NCDs of DLSL are through a Public Issue (not through a Private Placement) for INR 1,000 Crore.

0

Infomerics Ratings

Press Release

Note on complexity levels of the rated instrument: Infomerics has classified instruments rated by it on the basis of complexity and a note thereon is available at www.infomerics.com.

Name and Contact Details of the Analysts:

Name: Ms. Neha Mehta Tel: (022) 62396023

Email: nmehta@infomerics.com

Name: Mr. Prakash Kabra

Tel: (022) 62396023

Email: prakash.kabra@infomerics.com

About Infomerics:

Infomerics commenced rating & grading operations in April 2015 after having spent over 25 years in various segments of financial services. Infomerics is registered with the Securities and Exchange Board of India (SEBI) and accredited by Reserve Bank of India. Company's long experience in varied spectrum of financial services is helping it to fine tune its product offerings to best suit the market.

Disclaimer: Infomerics ratings are based on information provided by the issuer on an 'as is where is' basis. Infomerics credit ratings are an opinion on the credit risk of the issue / issuer and not a recommendation to buy, hold or sell securities. Infomerics reserves the right to change, suspend or withdraw the credit ratings at any point in time. Infomerics ratings are opinions on financial statements based on information provided by the management and information obtained from sources believed by it to be accurate and reliable. The credit quality ratings are not recommendations to sanction, renew, disburse or recall the concerned bank facilities or to buy, sell or hold any security. We, however, do not guarantee the accuracy, adequacy or completeness of any information which we accepted and presumed to be free from misstatement, whether due to error or fraud. We are not responsible for any errors or omissions or for the results obtained from the use of such information. Most entities whose bank facilities/instruments are rated by us have paid a credit rating fee, based on the amount and type of bank facilities/instruments. In case of partnership/proprietary concerns/Association of Persons (AOPs), the rating assigned by Infomerics is based on the capital deployed by the partners/proprietor/ AOPs and the financial strength of the firm at present. The rating may undergo change in case of withdrawal of capital or the unsecured loans brought in by the partners/proprietor/ AOPs in addition to the financial performance and other relevant factors.



Press Release

Annexure 1: Details of Facilities

Sr. No.	Name of Facility	Date of Issuan ce	Coupon Rate/ IRR	Maturity Date	Size of Facility (INR Crore)	Rating Assigned/ Outlook
1	Long Term Fund based facilities Term Loan Cash Credit		ŀ	Upto 31-Dec-2025 Revolving	2250.00 250.00	IVR AA/ Stable Outlook
2	Long Term Fund based facilities Proposed Non- Convertible Debentures*			To be decided	1000.00	IVR AA/ Stable Outlook

^{*} The proposed NCDs of DLSL are through a Public Issue (not through a Private Placement) for INR 1,000 Crore.

ANNEXURE B

For the annexure, please see the page below.



20105/CL/MUM/21-22/DEB/239

Date: 29th March, 2022

Dhani Loans and Services Limited

One International Centre, Senapati Bapat Marg Elphinstone Road, Mumbai – 400 013 Maharashtra, India

Kind Attn.: Mr Parth Talsania

Dear Sir/Ma'am,

Subject: Proposed public issue by Dhani Loans and Services Limited (the "Company" or the "Issuer") of secured redeemable non-convertible debentures of face value of Rs.1,000 each (the "NCDs"), aggregating up to Rs.1,000 million ("Base Issue") with an option to retain oversubscription up to Rs.1,000 million, aggregating up to Rs.2,000 million ("Issue Size") ("Issue").

We, the undersigned, hereby consent to act as the Debenture Trustee to the Issue pursuant to Regulation 2.2.24 of the Securities and Exchange Board of India (Issue and Listing of Non-Convertible Securities) Regulations, 2021, as amended from time to time, and to our name being inserted as the Debenture Trustee to the Issue in the Draft Prospectus to be filed with the National Stock Exchange of India Limited, BSE Limited ("Stock Exchanges") and the Securities and Exchange Board of India ("SEBI"), the Prospectus to be filed with the Registrar of Companies, National Capital Territory of Delhi and Haryana ("RoC"), SEBI and the Stock Exchanges, and the abridged prospectus, which the Company intends to issue in respect of the Issue of NCDs and also in all related advertisements and communications sent pursuant to the Issue of NCDs.

The following details with respect to us may be disclosed:

Name: Beacon Trusteeship Limited

Address: 4C & D, Siddhivinayak Chambers, Opp. MIG Cricket Club, Gandhi Nagar, Bandra (East),

Mumbai – 400 051 **Tel:** 022 - 26558759 **Fax:** 022 - 26558760

E-mail: contact@beacontrustee.co.in

Investor Grievance id: investorgrievances@beacontrustee.co.in

Website: www.beacontrustee.co.in Contact Person: Mr. Vitthal Nawandhar Compliance Officer: Mr. Kaustubh Kulkarni SEBI Registration Number: IND000000569

Logo: BEÁCON

We confirm that we are registered with the SEBI and that such registration is valid as on date of this letter. We enclose a copy of our registration certificate and declaration regarding our registration with SEBI in the required format in **Annexure A and Annexure B** respectively. We also certify that we have not been prohibited by SEBI to act as an intermediary in capital market issues. We also authorize you to deliver a copy of this letter of consent to the RoC, pursuant to the provisions of Section 26 of the Companies Act, 2013 and other applicable laws or any other regulatory authority as required by law.



We also agree to keep strictly confidential, until such time as the proposed transaction is publicly announced by the Company in the form of a press release, (i) the nature and scope of this transaction; and (ii) our knowledge of the proposed transaction of the Company.

We undertake to immediately inform the Company and Lead Managers to the Issue of any changes in respect of the matters covered in this letter till the date when the NCDs of the Company, offered, issued, and allotted pursuant to the Issue, are listed and traded on the Stock Exchanges. In absence of any such communication from us, the above information should be taken as updated information until the listing and trading of the NCDs on the Stock Exchanges, pursuant to the Issue.

This letter may be relied upon by the Company, the legal advisors in relation to the Issue and the Lead Managers in relation to the Issue and may *inter alia* be submitted to SEBI, RoC, Stock Exchanges and/or any other regulatory, statutory, governmental or legal authority.

The Company hereby agrees and undertakes to comply with the SEBI (Listing Obligations and Disclosure Requirement) Regulation, 2015; SEBI (Issue and Listing of Non-Convertible Securities) Regulation, 2021; SEBI Circular on Uniform Listing Agreement dated October 13, 2015; SEBI (Debenture Trustees) Regulations, 1993; SEBI Circular bearing reference no. SEBI/HO/MIRSD/CRADT/CIR/P/2020/230 dated November 12, 2020 and Companies Act, 2013, each as may be amended from time to time and such other applicable provisions as may be applicable from time to time and the Company agree to furnish to Debenture Trustee such information as may be required by Trustee on regular basis.

This consent letter is subject to the due diligence required to be done by the Debenture Trustee pursuant to SEBI Circular dated November 3, 2020 and the Company agrees that the Issue shall be opened only after the due diligence has been carried by the Debenture Trustee.

We also confirm that we are not disqualified to be appointed as Debenture Trustee within the meaning of Rule 18(2)(c) of the Companies (Share Capital and Debentures) Rules, 2014, as amended.

All capitalized terms not defined hereinabove shall have the same meaning as ascribed to in the Draft Prospectus and Prospectus.

Sincerely,

For Beacon Trusteeship Limited

Authorised Signatory Name: Veena Nautiyal Designation: Vice President

Annexure A





Date: 29th March, 2022

Dhani Loans and Services Limited

One International Centre, Senapati Bapat Marg Elphinstone Road, Mumbai – 400 013 Maharashtra, India

Dear Sir/Ma'am.

Subject: Proposed public issue by Dhani Loans and Services Limited (the "Company" or the "Issuer") of secured redeemable non-convertible debentures of face value of Rs.1,000 each (the "NCDs"), aggregating up to Rs.1,000 million ("Base Issue") with an option to retain oversubscription up to Rs.1,000 million, aggregating up to Rs.2,000 million ("Issue Size") ("Issue").

We hereby confirm that as on date the following details in relation to our registration with the Securities and Exchange Board of India as a Debenture Trustee is true and correct:

S. No.	Particulars	Details
1.	Permanent Registration Number	IND000000569
2.	Date of registration / date of last renewal of registration / date	12 th February, 2021
	of application for renewal of registration	
3.	Date of expiry of registration	Permanent Certificate
4.	Details of any communication from SEBI prohibiting from	NA
	acting as an intermediary	
5.	Details of any pending inquiry / investigating being conducted	NA
	by SEBI	
6.	Details of any penalty imposed by SEBI	NA

We undertake to immediately inform the Company and Lead Managers to the Issue of any changes in respect of the matters covered in this letter till the date when the NCDs of the Company, offered, issued, and allotted pursuant to the Issue, are listed and traded on the Stock Exchanges. In absence of any such communication from us, the above information should be taken as updated information until the listing and trading of the NCDs on the Stock Exchanges, pursuant to the Issue.

This letter may be relied upon by the Company, the legal advisors in relation to the Issue and the Lead Managers in relation to the Issue.

Sincerely,

For Beacon Trusteeship Limited

Authorised Signatory Name: Veena Nautiyal Designation: Vice President