

Forward-looking statement In this Annual Report we have disclosed forward-looking information to enable investors to comprehend our prospects and take informed investment decisions. This report and other statements – written and oral – that we periodically make, contain forward-looking statements that set out anticipated results based on the management's plans and assumptions. We have tried wherever possible to identify such statements by using words such as 'anticipates', 'estimates', 'expects', 'projects', 'intends', 'plans', 'believes', and words of similar substance in connection with any discussion of future performance. We cannot guarantee that these forward-looking statements will be realised, although we believe we have been prudent in our assumptions. The achievement of results is subject to risks, uncertainties and inaccurate assumptions. Should known or unknown risks or uncertainties materialise, or should underlying assumptions prove inaccurate, our actual results could vary materially from those anticipated, estimated or projected. Readers should bear this in mind.

We undertake no obligation to publicly update any forward-looking statements, whether as a result of new information, future events or otherwise.

- Corporate identity
- Our Strengths
- Highlights
- Message from the Chairman
- Industry Review
- 24 Divisional analysis
- 28 Financial analysis
- Risk management
- Board of Directors
- Notice
- Directors' Report
- Management discussion and analysis
- Corporate Governance Report
- Financial Section
- Consolidated Financial Section

The year 2011-12 was one of the most challenging for the global economy and textile industry in recent memory.

A number of buyers stayed away. Most of those who continued to buy stuck to their original volumes. Those who stuck to their original volumes preferred to negotiate around the old rates.

These realities notwithstanding, Suryalakshmi Cotton Mills reported an 11.28% topline growth.

Even as our post-tax profits were affected by high power and finance costs, our performance was considerably better than the industry average.

This annual report explains how we beat the industry average. And how we expect to continue to do so over the foreseeable future.



**Suryalakshmi Cotton** was created and managed around a simple business philosophy.

To maximise savings. To invest in production capacities. To scale revenues. To generate attractive profits. To reinvest in the business.

**This is the result:** a presence across more than 20 countries, servicing the customised needs of branded players and a high proportion of repeat customers.



# VISION

Through an integrated system of tools, techniques and training, Suryalakshmi constantly thrives to achieve and maintain the highest quality parameters in the most versatile processes.

Continuous improvement and development of its own processes are keys to the Company's survival and success over a period.

Aission

The mission of Suryalakshmi Cotton Mills is to empower the dominance of the organisation in the Indian market while we expand and develop a strong presence in the international market.

Our products, operations and services, are globally benchmarked against the best.



- Incorporated in 1962, promoted by Mr L. N. Agarwal (Chairman and Managing Director).
- Promoter holding 64.22% of equity (as on 31st March 2012)
- Captures the value chain from the manufacture of cotton yarn to denim fabric to garments.
- The Company's stocks are listed and actively traded on the Bombay and National Stock Exchanges.

#### **Presence**

- Headquartered in Secunderabad (Andhra Pradesh), India
- Denim manufacturing facility in Ramtek (Maharashtra) and two spinning units (polyester cotton and synthetic yarn) in Amanagallu (Andhra Pradesh)
- Products marketed in India and more than 20 countries (comprising Israel, Panama,

Egypt, Bangladesh, Sri Lanka, Indonesia, Mauritius, Singapore, UK, Guatemala Syria, Taiwan, Turkey, USA, among others)

#### **Pride**

- Manufacturing units certified for ISO 9001:2000 and ISO 14000
- Recognised as an export house by the Government of India
- Certified with Global Organic Textile Standard (GOTS) for organic cotton and organic exchange
- Certified for Oeko Tex Standard 100 Product Class II up to 31st December, 2012

#### **Partners**

The Company caters to the growing need of reputed brands like VF Corporation, Levis, Wal-Mart, Perry Ellis, Jones International, M&S, C&A, ASDA, George, Next, Miss Sixty, Mango, Carrefour, Sainsbury, Mothercare, Li & Fung and Woolworth, among others.

_		maget plant
	300	10. 1

Revenue	Exports	Profit after tax	EBIDTA
₹	₹	₹	₹
67,843	11,180	2,831	9,248
lacs	lacs	lacs	lacs
2011-12	2011-12	2011-12	2011-12

#### **Business Divisions**

#### 1. Yarn

Suryalakshmi Cotton commissioned a spinning unit comprising 10,000 spindles at Amanagallu (Andhra Pradesh) in 1987

The Company now has two units comprising 60,864 spindles to manufacture cotton, polyester and blended yarns

	2010-11	2011-12
Net Sales (₹ lacs)	23,063.17	26,876.37
EBIDTA (₹ lacs)	3,952.92	1,966.73
Profit before tax (₹ lacs)	2,588.48	146.18
Contribution to total revenue (%	38.38	40.19
Installed capacity (spindles)	60,864	60,864
Capacity utilisation (%)	94%	94%

#### 2. Denim

Suryalakshmi Cotton integrated forwards through a state-of-the-art denim unit in 1997 at Ramtek (Maharashtra)

The Company quadrupled its capacity to 40 million metres per annum across 15 years and has emerged as a major Indian denim manufacturer

	2010-11	2011-12
Net Sales (₹ lacs)	37,030.81	39,996.75
EBIDTA (₹ lacs)	5,753.52	7,281.55
Profit before tax (₹ lacs)	2,499.22	3,664.62
Contribution to total revenue (%)	61.62	59.81
Installed capacity	40	40
(million metres per annum)		
Capacity utilisation (%)	97%	95%

#### 3. Garments

The Company commissioned a oneof-its-kind garment unit (Installed capacity of 5,000 garments per day) in 2007 under a subsidiary called Suryakiran International Ltd.

	2010-11	2011-12
Net Sales (₹ lacs)	2,872.94	3,768.12
EBIDTA (₹ lacs)	373.66	370.43
Profit before tax (₹ lacs)	67.89	44.91
Operating capacity (garments per day)	4,000	4,000
Capacity utilisation (%)	76%	84%

# Our profit-enhancing strategy

A 25MW captive power plant (located in the coal belt area of Vidarbha) to come onstream in mid-2012 to meet the power requirements of the unit. This will result in reducing the power cost by 26%.

Being vertically integrated along the value chain, resulted in 75% of the denim division's yarn requirements being sourced captively, enabling to meet the demands of its customers faster with high-end quality products.

Captive power plant

Captive spinning

Captive yarn

Fabric

The denim plant possesses seven.Open-End machines (2280 rotors) and 10 Nos. ring frames (12000 spindles) to produce yarns. Raw materials are procured within the average distance of 400 kms.

The Company has 204 Shuttleless Air jet looms. The Company manufactured 29.16 million metres of denim, in 2011-12.

#### **Our competencies**

# Beating the industry average



**Product basket:** The Company's product range comprises mercerised, coated and colour denim. This addresses the varied requirements of diverse customers.



**Value chain:** The Company's value chain extends from yarn to denim to garments. Nearly 75% of the Company's yarn requirement for denim manufacture was produced in-house.



**Focus:** The Company periodically updates products to address emerging customer requirements in line with emerging trends. 80% of the Company's products at denim division comprised value-added products.



**Raw material proximity:** The Company secured its raw material requirements for its textile unit through a back-to-back PSF sourcing arrangement from Reliance Industries and VSF from Grasim Industries Ltd. The majority of the raw cotton required for spinning unit associated with the denim plant was sourced from within 400 kms.



**Customer relations:** The Company is engaged in product development with customers, translating into engaging relationships. Nearly 65% of the Company's revenues in 2011-12 were derived from customers with engagement extending across more than three years.



**Experience:** The promoters enjoy an experience of five decades in India's textile industry.



**Quality:** The Company's yarns enjoyed the highest quality level of Uster 5%; all manufacturing units were certified for ISO 9000:2000. The products were certified for Oeko Tex Standard 100 Product Class II.



**Environment friendly:** The Company invested in effluent management equipment a zero-discharge reverse osmosis plant with a corresponding reuse of treated effluents.



**Economies of scale:** The Company's yarn capacity (60864 spindles) and denim capacity (40 million metres per annum) represent attractive economies of scale.



**State-of-the-art-technology:** The Company invested in state-of-the-art equipment sourced from high-end manufacturers like Trutzschler, Toyota, Reed Chakwood Inc., KTM USA, among others. Nearly 40% of the Company's spinning and weaving equipment was less than five years old as on 31st March 2012.



Strong clientele: The Company caters to reputed names like VF Corporation, Levis, Wal-Mart, Perry Ellis, Jones International, M&S, C&A, ASDA, George, Next, Miss Sixty, Mango, Carrefour, Sainsbury, Mothercare, Li & Fung and Woolworth, among others.



**Enduring clients:** Over 75% customers had worked with the Company for more than three years as on 31st March, 2012.

# Net turnover (₹ in lacs) Section 12.02 (86.873.12

2009-10 2010-11 2011-12



2009-10 2010-11 2011-12

# Our growth story


Our topline grew 11.28% to ₹ 668.73 crore and total revenues grew 10.73% from ₹ 61,270.40 lacs in 2010-11 to ₹ 67,843.01 lacs in 2011-12, owing to a robust domestic and global demand for value-added denims and a strong performance of the denim segment.

Our EBIDTA margin of 13.63 % was higher than the industry average and our EPS of  $\ref{21.16}$  was creditable given the industry weakness.

In 2011-12, the denim division accounted for 59.81% of the revenues but 78.73% of the EBIDTA.

Going ahead, we expect that the sum of investments up to ₹ 200 crore will translate into revenues of ₹ 1000 crore by 2014.

# Profit after tax (₹ in lacs)




2009-10 2010-11 2011-12

# **Gross block** (₹ in lacs)



2009-10 2010-11 2011-12



2009-10 2010-11 2011-12



2009-10 2010-11 2011-12



2009-10 2010-11 2011-12



# Chairman's perspective



"At Suryalakshmi, we expect our topline to cross 1,000 crore by 2014."

I am pleased to present your Company's performance for 2011-12, coming as it did during a particularly weak time for the global economy in general and the textile industry in particular. The year under review was marked by several challenges.

These comprised a consumer preference to stagger purchases, stay with tried and tested products instead of buying new ones and restrict their overall purchase budgets.

The result was a decline in demand from existing customers as well as unprecedented inventory losses following the acquisition of raw cotton at historically high levels.

These realities notwithstanding, Suryalakshmi Cotton reported a creditable performance:

- Our topline grew 11.28% to ₹ 668.73 crore, compared with the Indian textile industry's growth of 8.5% in 2011-12
- Our EBIDTA margin of 13.63 % was higher than the industry average
- Our EPS of ₹ 21.16 was creditable given the industry weakness (₹ 26.04 in the previous year)

#### **Out-performance**

Suryalakshmi Cotton performed considerably better than the prevailing industry average for its ability to invest proactively with a long-term outlook, which was validated during the year under review:

■ We were a yarn company until 1997. Thereafter, the Company took the view that in a business that was getting increasingly competitive, the more sustainable Company of the future would be one that extended from yarn to downstream fabric manufacture,

leveraging the value from its fabric division when yarn realisations declined and leveraging the value from its varn division when varn realisations increased. During the last financial year, the selection of this business model was comprehensively validated: even as the performance of the yarn segment could not achieve its full potential on account of a sharp increase in raw material costs, the denim segment helped us recoup a lot of the lost ground. The result is that in 2010-11, the denim division accounted for 61.62% of the revenues and 59.28% of the EBITDA; in 2011-12, the denim division accounted for 59.81% of the revenues but 78.73% of the EBITDA.

- We leveraged the power of enduring relationships in the sourcing of raw cotton during the year under review, coupled with an insight into timely purchases. The combination of the two tempered the full brunt on our profit and loss account.
- ■We de-risked our sales book by venturing to pre-sell a considerable portion of our inventory at favourable realisations. The result was that when the decline happened, a sizeable proportion of our sales had been locked in at attractive terms of trade. As a result, our yarn realisation at ₹ 140.91 per kg in 2011-12 compared favourably with ₹ 139.13 per kg in the previous year. Our average denim realisation at ₹ 139.46 per metre in 2011-12 compared favourably with ₹ 116.45 per metre in the previous year.

#### **Optimism**

At Suryalakshmi, we are optimistic of our prospects for reasons that are internal and external to the Company.

Power plant: During 2012-13, our shareholders will see the impact of our first principal non-textile (and yet, synergic) integration into power generation. This 25 MW captive power plant will leverage proximate coal availability; it will suffice for the complete existing needs of the Company on the one hand and emerge as a revenue centre through merchant sales to the state electricity grid on the other hand. The attractively low cost of power generation will strengthen competitiveness through lower costs and attractive revenues, resulting in a cash payback estimated at six years.

**Business growth:** The capacity expansions that the Company invested in during the earlier years will generate volume and revenue growth during 2012-13. Yarn volumes are expected to grow 3% and denim volumes 10% during the current financial year.

Efficiency: The Company is engaged in the modernisation of its plants and the progressive replacement of old looms. The result is that the Company's revenues were derived from assets commissioned in the last five years in 2011-12, which is expected to increase to 8-10% in 2012-13. The Company expects to expand its spindle capacity at Ramtek by 30,000 spindles to cater to

growing downstream requirements.

Rupee depreciation: The Company expects to capitalise on the significant depreciation in the value of the Indian currency. In 2011-12, the Company's exports were ₹ 111.80 crore, pegged around an average dollar value of ₹ 47.50; during 2012-13, the Company expects to report a 5% increase in export volumes, strengthening its competitiveness.

International opportunity: China is gradually vacating its space as the largest cotton yarn producer in the world as it is concentrating on the production of high-value finished products. The result is that Chinese fabric manufacturers have increased their dependence on Indian cotton yarn, catalysing volumes. Meanwhile, western economies are showing signs of recovery, strengthening our prospects.

With these realities in mind, we expect the Company to report improved revenues and profits during the current financial year without altering our equity structure.

Going ahead, we expect that the sum of investments up to ₹ 200 crore will translate into revenues of ₹ 1000 crore by 2014.


Sincerely,

#### L.N. Agarwal


Chairman & Managing Director















# The Company increased investment in gross block y-o-y while repaying debt

	2007-08	2008-09	2009-10	2010-11	2011-12
Gross block addition y-o-y (₹ lakh) (Net)	2,151.81	565.23	666.49	3,116.08	1,985.02

	2007-08	2008-09	2009-10	2010-11	2011-12
Debt repayment (₹ lakh)	2,329.78	32.00	999.39	1,220.57	2,204.30
Term Loan					

#### The Company maintained its gearing, despite rising cost of funds

	2007-08	2008-09	2009-10	2010-11	2011-12
Average cost of funds (%)	11.45	10.90	10.79	10.87	12.79
- Working Capital Loan					

	2007-08	2008-09	2009-10	2010-11	2011-12
Debt-equity ratio	1.50	1.64	1.44	0.97	1.05
(Debt – Long-Term Borrowings)					




# The Company increased its realisations, despite rising raw material prices

Average raw material purchase prices (₹/Kg.)	2007-08	2008-09	2009-10	2010-11	2011-12
Cotton	49.06	58.46	54.91	83.61	76.51
Yarn	103.98	97.88	103.50	139.99	146.33
Polyster Staple Fibre	64.10	64.45	65.70	87.09	101.11
Viscose Staple Fibre	114.20	101.83	116.68	143.50	150.33

		2008-09			
Yarn realisation (₹/Kg.)	97.57	100.04	104.40	139.13	140.91

	2007-08	2008-09	2009-10	2010-11	2011-12
Denim realisation (₹/Mtr.)	70.91	84.33	89.23	116.45	139.46




#### **Overview**

The Indian textile industry is one of the major sectors of the Indian economy, accounting for 14% of the country's industrial production, 4% of GDP and 10.63% of the country's exports. This industry provides direct employment to over 35 million people. The textile sector is the second-largest employment provider after agriculture. The Indian textile industry is estimated to reach a size of USD 115 billion by the year-end with an annual growth projection of 16% (Source: Assocham). The Eleventh Five Year Plan (2007-2012) projected that India would secure a 7% share in the global textiles trade by 2012.

India is one of the most competitive manufacturers of yarn, fabric and garments the world over for the following reasons: abundant raw material availability (cotton, wool, silk, jute) and workforce. Despite a large growing market, the presence of a large number of small scale players makes the Indian textile industry highly competitive, making it imperative to increase productivity and innovation.

#### **Industry scenario**

Strong demand, lower input costs to boost profitability: A steep rise in cotton prices in cotton season 2010-11 strengthened raw material costs. The imposition of an excise duty on branded garments increased apparel prices in 2011-12. The combination of the two impacted apparel exports and the domestic offtake of fabrics, yarns and fibres. Margins declined due to limited pricing flexibility. Lower projected cotton prices in 2012-13 could increase textile product demand, strengthening

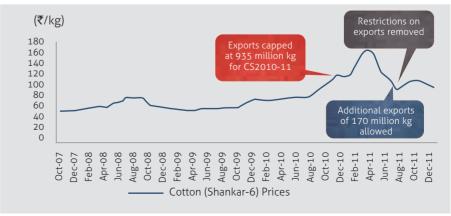


profitability.

Readymade garments: In 2011,

higher apparel prices led to an 8% growth (in value terms) in the domestic market and increased exports by 14%; in volume terms, domestic demand grew by just 1% and exports declined by 3%. As raw material prices are likely to fall in 2012, apparel prices are expected to decline by 2-3% which could catalyse sales; domestic and export volumes are expected to grow 5% each in 2012.

#### Domestic cotton prices corrected from record highs





#### Fashion statement

Jeans remain to be a staple part of the clothing group known for its different shades ranging from blue to tie dye. The simple jean cloth has evolved into many different styles, however its purpose remains true to its origins.

The first pair of blue jeans was created in 1873 by Levi Strauss & Co, as working pants for men. The purpose of these pairs of pants was to be both durable and comfortable.

As time went on, jeans took on as a fashion statement. The start of the millennium brought a new wave of fashion into the denim industry as designers began playing with new styles, such as ripped and acid-washed ieans.

Cotton varn and cotton: After declining 6% in 2011-12, cotton yarn oftake is expected to post a CAGR of 5-6% during 2012-13 and 2013-14. Domestic demand is expected (60% of overall demand in 2011-12) to drive growth; exports could gradually recover following rupee deprecation. Lower demand and inventory losses due to a sharp correction in cotton and cotton yarn prices severely hit spinners' profitability in 2011-12; operating margins are estimated to have plunged from 18% in 2010-11 to 8-10% in 2011-12. As end-product demand revives and cotton costs decline, margins are expected to improve.

Man-made fibres (MMF): In 2011-12, the domestic consumption of viscose and polyester staple fibres increased by 1.5-2%, whereas the consumption of viscose and polyester filament yarns declined by 7% each. The consumption of MMF is expected to recover to a CAGR of 5-6% over the

next two years. Polyester manufacturers struggled to pass on high raw material costs due to sluggish demand and declining cotton prices during 2011-12. Operating margins are estimated to have plunged by 500-600 bps to 6-7% during the year. The pressure on spreads is expected to continue and operating margins are expected to remain flat at 7-8% in 2012-13.

#### The denim market

Over the years, denim has emerged as one of the more contemporary and yet enduring fashion statements, recognised for style at one end and utility at the other. While the Indian denim market has been growing by 10% per year, the international order book has risen 10 to 15%. India added about 100 million metres of capacity a year; the country's denim capacity is estimated at around 800 million metres, with an annual production of around 650 million metres. India sells around 300 million metres per annum of denim

whereas denim export comprises around 170 -180 million metres per annum. Menswear comprises around 75% of denim products sold in India, followed by women's wear (15%) and kids wear (10%). Denim jeans per capita consumption in India is only about 0.3 jeans.

Increasing incomes, growing fashion consciousness, wider organised retail and deeper brands penetration into smaller towns and the advent of international buying houses bode well for the fast-growing 'premium' jeans category. Even though India's denim manufacturing capacity is expected to grow to one billion metres per annum by 2013, per capita denim consumption would still be below one metre, promising attractively sustainable growth.

Most Indian denim players are operating their capacities at optimum levels and plan to expand, which is in stark contrast to China, the world's largest denim manufacturer and exporter, which has reduced its denim manufacturing capacities on account of declining competitiveness stemming from increase in power and labour cost and appreciation in the value of Chinese yuan. While the Chinese yuan appreciated against the US dollar over the last year, the Indian rupee depreciated significantly, resulting in a 10-15%



increase in the export order book of Indian denim manufacturers.

Going forward, with China expected to further reduce its denim production, a large chunk of international denim demand is expected to shift to India, Bangladesh and Pakistan. Further, Indian denim manufacturers possess a proven track record in manufacturing quality, fashion denim as against denim manufacturers in Bangladesh and Pakistan who largely produce commodity denim.

#### **Growth drivers**

**Government initiatives:** The Government of India embarked on two initiatives to catalyse India's textile sector growth: permitted 100% foreign direct investment in textiles under the automatic route;

sanctioned 40 textile parks with world-class infrastructure facilities in nine states, with the government contributing US\$ 320 million under the Scheme for Integrated Textile Park (SITP).

**E-marketing:** The Central Cottage Industries Cooperation of India (CCIE) and the Handicrafts and Handlooms Export Corporation of India (HHEC) developed e-marketing platforms to simplify marketing. A number of marketing initiatives were undertaken to promote niche handloom and handicraft products through 600 pan-Indian events.

**Skill development:** As per the Twelfth Five Year Plan, the Integrated Skill Development Scheme expects to train over 2,675,000 people within five years, covering all sub-sectors

(textiles, apparel, handicrafts, handlooms, jute and sericulture, among others).

**Technical textiles:** The Indian technical textiles market has been growing at 11.25% per annum with an estimated size of US\$8.25 billion.

**Growth in exports:** Following an entry into Latin America, Africa and more Asian countries, India's textiles industry crossed its 2011-12 export target of US\$33 billion. The textile industry is expected to register exports of US\$38 billion in 2012-13.

#### Impact of Budget, 2012

- The exemption of new automated shuttle looms from customs duty is expected to boost capacity addition.
- The hike in excise duty on branded readymade garments from 10% to 12% coupled with an increase in abetment from 55% to 70% will result in a net decline in the effective excise duty from 4.5% to 3.6%
- With falling cotton prices and a proposed reduction in effective excise duty, the cost of cotton-based branded readymade garments is expected to decline.
- The Technological Upgradation Funds Scheme (TUFS) received proposals for an allocation of

₹ 15,886 crore of concessional loans for the Twelfth Five Year Plan period against the allocation of ₹ 15,404 crore during the Eleventh Five Year Plan.

#### **Outlook**

Overall demand outlook for the textile industry for 2012-13 is expected to remain moderate with volatile commodity prices and exchange rates being key industry challenges. The prospects of cotton spinning units is expected to improve with a projected decline in cotton prices leading to a revival in demand for cotton yarn and increase in capacity utilisation across the cotton textile value chain.

Following urbanisation, growing households and increasing disposable incomes, the demand for denim fabric is expected to remain healthy. However, with the US and EU accounting for more than 70% of Indian apparel exports, concerns over the economic health of these countries could affect Indian apparel exporters. The man-made fibre industry is expected to grow at a moderate 5-6%. However, a recent increase in input prices owing to an increase in crude oil prices and stable cotton prices could limit MMF growth prospects.

Denim jeans per capita consumption in India is only about 0.3 jeans.



#### **Business segments**

### Yarn



#### **Overview**

Suryalakshmi produces world-class cotton, polyester and blended yarns across two facilities in Amanagallu (Andhra Pradesh). The Company has grown from an installed capacity of 6,000 spindles in 1962 to 60,864 spindles, adding more than 44,736 spindles in the last six years. The Company's brand comprises an ability to deliver world-class product quality,

timely delivery, effectiveness on the customer's looms and investment in cutting-edge spindles.

#### Technology

Over the years, the Company invested in cutting-edge equipment comprising Trutzschler blow-room lines and cards, Laxmi high-speed combers, auto-leveller draw frames and speed and ring frames. The

Company imported Schlafhorst and Murata autoconers as well as an Elgi Welker yarn conditioning unit. This complement translated into high quality yarn. As a result, the Company has improved yarn realisations by over 1%.

For the spinning unit integrated with denim manufacture, the Company invested in OE spinning from Trutzschler, ring spinning from Zinser, lycra spinning from Pinter and compact spinning from RoCoS. On the processing side, Suryalakshmi possessed rope dyeing from Morrison, sheet dyeing from Jupiter, finishing from KTM and Morrison.

#### Quality

The Company's products are at par with Uster standards, the spinning benchmark worldwide.

The Company's average spindle age is 5.3 years, producing optimum results.

#### Raw material

A major portion of this segment's production comprises synthetic blended yarn, consuming raw materials like polyester staple fibre, viscose staple fibre and raw cotton. The Company secured its raw material requirements through a back-to-back PSF sourcing arrangement from Reliance Industries and VSF from Grasim Industries Ltd. The majority of the Company's raw cotton was sourced from within 400 kms; occasionally, the Company imported raw cotton depending on cost, availability and quality.

#### **Initiatives**

During 2011-12, profit from this division was affected following a sharp decline in realisations compared with a relatively lower decline in raw material prices. Fibre prices declined compared with the previous year, but the corresponding decline in realisations was sharper compared with fibre, threatening viability.

The Company strengthened this business through the following initiatives:

- The Company strengthened its input-output ratio; the division reduced hard waste by over 1%
- The division added an automatic bale plucker, auto doffer and ring frames to enhance quality; reduce dependence on scarce labour resources; the optimisation of certain spares (cots, aprons, rings, travelers, among others) is under implementation
- The Company entered into longterm contracts with major Indian raw material suppliers
- The Company rationalised manufacturing costs through optimised manpower, stores inventory and expenses, waste reduction and declining power consumption to offset an increase in overall costs following an increase in volumes by 10%
- The Company implemented energy conservation methods towards improving power factor to 1 (power factor at 1 as on 31st March, 2012)

The Company has grown from an installed capacity of 6,000 spindles in 1962 to 60,864 spindles

#### **Business segments**





#### **Overview**

The Company established a state-ofthe-art denim unit in 1997 as a forward extension from yarn manufacture. Gradually, the Company quadrupled its capacity in 15 years to 40 million metres per annum. Today, the Company is the third-largest single-site denim fabric manufacturer in India.

The denim manufacturing unit is vertically integrated, making it possible to accelerate product

development with a product mix benchmarked with evolving trends. The Company ensures that stringent processes are followed: skilled workforce, latest technology and extensive environment compliances. This translated into growing orders from brands like, Levis, VF, and Wal-Mart, among others.

The Company's other reputed international customers comprise George, Kohls and Jordache, among others, associated with the Company

for more than three years. Nearly 15% of the Company's production was exported in 2011-12.

#### **Technology**

The Company invested in the best denim manufacturing technologies. The Company, for weaving, invested in high-speed Toyota Airjet weaving machines with central computer control. The Company has state-of-the-art international technologies which are the best considering the industry's prospects.

#### Quality

The Company invested in a well-equipped physical fabric testing lab and spinning lab with the latest testing instruments like HVI, Uster quantum, Hunter lab and online shrinkage analyser, among others, ensuring a high raw material to final finished fabric quality. To strengthen the product, the Company invested in multi-stage quality control and quality process control systems, strengthening its service excellence.

The Company's plant was approved by GOTS for organic denims, certified by Oekotex, testifying that products were free from hazardous chemicals; the products were certified by ISO and EMS 14000 by SQC for environmental standards. The plant was approved by BSR for social responsibility.

To maintain process and quality parameters, a regular audit was conducted at each manufacturing stage. The plant was audited by various customers coupled with annual audits by several quality certification authorities, translating into improved customer satisfaction.

#### Raw material

The majority of the raw cotton required for this plant was sourced from ginning factories within 400 kms. In view of the seasonal availability of material; the Company maintained a peak cotton inventory of

nearly three months in volume in March, declining to 12 days during the course of the year.

#### **Initiatives**

The denim segment accounted for 60% of the Company's revenues during the year under review. The Company strengthened its business through the following initiatives during the year under review:

- Procured internationally accepted
   Amsler and Caipo slub making
   machines to enhance the special
   effect of its yarn used in
   manufacturing denim
- Installed one Long Chain Beamer machine to increase capacity and produce different yarn varieties
- Improved weaving strength by introducing Japanese Eurotech high speed Airjet weaving machine
- Ongoing installation of a compact spinning machine from German manufacturer Rotocraft to improve yarn quality and another Lycra attachment machine from Pinter to increase the capacity of Elastane yarn
- The average age of the Company's looms is 4.2 years. The Company replaced 56 old looms with 59 new looms corresponding to superior operational speeds, value-added products and increased production per loom
- Superior waste recovery system to enhance material utilisation

- Enhanced sales to agencies who export garments
- Took steps to enhance fashion contemporariness and value-added products
- Introduced several value-added products, accounting for more than 80% of denim revenues in 2011-12

#### **Outlook**

Going ahead, the Company expects to enhance the production of value-added products and extend its global footprint. The Company aims to add more customers in Europe, the US and South America. The Company is reaching more global brands with innovative products. The Company expects a 20% growth in its international business in 2012-13.

#### Locational advantage

- · Abundant availability of workmen
- A proximate 220 KVA express feeder power line
- Adequate water supply
- Proximity to the abundant availability of raw cotton and coal
- Equidistant in transporting finished material across prominent Indian markets
- Benefits like refund of valueadded tax paid on purchases of raw materials and other stores, exemption of electricity duty, among others

# Finance review



#### Revenue

Net sales grew 11.28% from ₹ 60,093.98 lacs in 2010-11 to ₹ 66,873.12 lacs in 2011-12, owing to a robust domestic and global demand for value-added denims and a strong performance of the denim segment. Other income declined 17.56% from ₹ 1,176.42 lacs in 2010-11 to ₹ 969.89 lacs in 2011-12, owing to a decline in export benefits.

#### Product-wise sales mix

Yarn division: Sales grew by 16.53% from ₹ 23,063.17 lacs in 2010-11 to ₹ 26,876.37 lacs in 2011-12, owing to

increased sales volume. Production increased by 14.67%. However, it was affected by frequent power cuts and shut downs. The yarn manufacturing division operated at 94% capacity utilisation in 2011-12. Average yarn realisation was ₹ 140.91 per kg during the year under review compared with ₹ 139.13 per kg during the previous year. The division contributed 40.19% to the Company's total revenue in 2011-12 (38.38% in the previous year).

**Denim division:** This segment's sales grew 8% from ₹ 37,030.81 lacs in

2010-11 to ₹ 39,996.75 lacs in 2011-12 due to increased sales coupled with increased realisations derived from the Company's focus on valueadded products. Production was affected marginally owing to shutdowns on account of loom modernisation. Average denim realisation was ₹ 139.46 per metre during the year under review compared with ₹ 116.45 per metre during the previous year. Revenues from this division accounted for 59.81% of the Company's total revenue (61.62% in the previous year).

#### Revenue by geographies

Exports: The Company's exports grossed ₹ 11,179.51 lacs in 2011-12 against ₹ 14,299.30 lacs in the previous year. Exports accounted for 16.72 % of the Company's revenues in 2011-12 (23.79% in the previous year). Exports declined owing to a slowdown in foreign markets and government controls on yarn export.

Domestic: The Company's domestic revenues amounted to ₹ 55,693.60 lacs against ₹ 45,794.68 lacs in 2010-11 and contributed to 83.28% of the Company's net sales (76.21% in the previous year). The Company increased its pan-India distributor base for wider market coverage.

#### **Operating expenditure**

Total operating expenditure increased 13.63% from ₹ 51,563.84 lacs in 2010-11 to ₹ 58,594.74 lacs in 2011-12. Total operating cost as a proportion of total revenues was 86.37% in 2011-12 against 84.16% in 2010-11, owing to increased raw material expenses. The Company's key cost expenses were as follows:

Raw materials: Raw material consumption increased 19.63% from ₹ 35,427.53 lacs in 2010-11 to

₹ 42,382.21 lacs in 2011-12 in line with increased production. Raw material cost as a proportion of total expenses increased from 68.71% in 2010-11 to 72.33% in 2011-12.

Power and fuel: This cost grew 19.36% from ₹ 4,460.91 lacs in 2010-11 to ₹ 5,324.39 lacs owing to a complete utilisation of the increased yarn and denim capacities as well as increased power tariffs (cost per unit of power increased 15.44% over the previous year).

Employee: The Company strengthened its employee base, increasing employee costs by 15.44% from ₹ 2,687.71 lacs in 2010-11 to ₹ 3,102.92 lacs in 2011-12.

#### Margins

Owing to a weaker industry scenario, the Company reported marginally lower margins. EBIDTA margin stood at 13.63% in 2011-12 against 15.84% in 2010-11; net profit margin stood at 4.17% against 5.68% in 2010-11. The decline in margins was not as extensive as that suffered by the rest of the textiles industry for reasons of integration and value-addition.

Total capital employed in the business increased 20.2% from ₹ 46,542.33 lacs as on 31st March, 2011 to ₹ 55,945.76 lacs as on 31st March, 2012, largely due to an increase in reserves and surplus owing to healthy profits. Return on capital employed stood at 13.25% in 2011-12 against 17.61% in 2010-11, indicating a strong business model.

Networth grew 22.01% from ₹ 14,780.96 lacs as on 31st March, 2011 to ₹ 18,033.76 lacs as on 31st March, 2012, owing to an increase in reserves and surplus as a result of healthy profits. Return on networth (RONW) stood at 17.25% in 2011-12 against 27.19% in the previous year on account of a decline in profits.

Share capital comprised of 14,522,290 equity shares of ₹ 10 each fully paid-up and 4,00,000 0.1% Cumulative Redeemable Preference Shares of ₹ 100 each.

The promoters converted 11,60,000 warrants issued by preferential allotment at ₹ 135 per share compared with the prevailing market price of ₹ 65 per share, indicating the confidence of the management in the Company's prospects.

Debt management: The Company's loan portfolio increased 21.9% from ₹ 28,731.84 lacs as on 31st March, 2011 to ₹ 35,023.82 lacs as on 31st March, 2012 on account of the captive power plant being work-in-progress during the year under review. The Company repaid ₹ 3,058.20 lacs of debt during the

#### Sources of funds

Net worth	Return on capital employed	Debt-equity ratio	Book-value per share
22.01%	13.25%	1.05	₹124.18
Growth over	As on 31st	As on 31st	As on 31st
2010-11	March, 2012	March, 2012	March, 2012

year under review.

Long-term loans accounted for 54.15% of the overall loan; shortterm loans accounted for 45.85%. Of the total debt, 69% of the Company's long-term bank borrowing was under the concessional TUF scheme launched by the Indian Government to strengthen the competitiveness of the country's textiles sector. Only 21.06% of the Company's long term bank debt comprised foreign currency borrowings. The average cost of the Company's debt was 9.23% in 2011-12 compared with 8.38% in the previous year.

Interest: Interest expense increased 28.13% from ₹ 2,326.41 lacs as on 31st March, 2011 to ₹ 2,980.96 lacs as on 31st March, 2012, owing to increase in interest rates and loss on account of exchange fluctuations. Interest cover was 3.10 as on 31st March, 2012 against 4.17 in the previous year.

#### **Application of funds**

The Company's gross block increased 4.81% from ₹ 41255.57 lacs as on 31st March, 2011 to ₹ 43240.59 lacs as on 31st March, 2012. Net tangible assets increased 4.64% from ₹ 24,407.48 lacs as on 31st March,

2011 to ₹ 25,540.78 lacs as on 31st March, 2012, owing to the purchase of plant and machinery and replacement of looms while intangible net block (comprising software) increased from ₹ 15.91 lacs as on 31st March, 2011 to ₹ 32.14 lacs as on 31st March, 2012. Accumulated depreciation as a proportion of gross block was 40.86% in 2011-12 as against 40.8% in 2010-11.

Capital work in progress: Capital work in progress grew 789.80% from ₹ 1,015.69 lacs as on 31st March, 2011 to ₹ 9,037.71 lacs as on 31st March, 2012, owing to in-process commissioning of the 25 MW power plant.

**Investments:** Investments grew 61.45% from ₹ 470.94 lacs as on 31st March, 2011 to ₹ 760.36 lacs as on 31st March, 2012. Non-current investment comprised investment in subsidiary Survakiran Ltd. amounting at ₹ 447.97 lacs, which remained unchanged over the previous year. Current investment increased to ₹ 312.39 lacs as on 31st March, 2012 from ₹ 22.97 lacs as on 31st March, 2011, owing to investments in mutual funds.

#### Working capital

The Company's working capital outlay decreased 0.28% to ₹ 20574.66 lacs as on 31st March, 2012. Working capital as a proportion of total capital employed was 36.78% as on 31st March, 2012 against 44.33% as on 31st March, 2011.

Trade receivables: Sundry debtors increased 36.72% from ₹ 7,639.46 lacs as on 31st March, 2011 to ₹ 10,444.91 lacs as on 31st March, 2012, owing to increased business. The Company's receivables cycle increased from 46 days of turnover equivalent in 2010-11 to 56 days in 2011-12, owing to stronger terms of trade.

Loans and advances: Loans and advances declined 13.15% from ₹ 3.142.17 lacs as on 31st March 2011 to ₹ 2,728.82 lacs as on 31st March 2012, owing to lower advance payments made to purchase raw materials and stores.

Trade payables: Trade payables declined by 22.24% from ₹ 4,650.48 lacs as on 31st March, 2011 to ₹ 3,616.03 lacs as on 31st March, 2012 owing to the reduced inventory levels.

#### Tax

The Company's tax burden declined 39% from ₹ 1607.09 lacs as on 31st March, 2011 to ₹ 980.25 lacs as on 31st March, 2012 following a decline in profits, MAT credit adjustment and provision for deferred tax

	2011-12	2010-11
Current ratio	1.18	1.26
Quick ratio	0.73	0.71

## **De-RISKING OUR BUSINESS**

RISK IS AN EXPRESSION OF THE UNCERTAINTY ABOUT EVENTS AND THEIR POSSIBLE OUTCOMES THAT COULD HAVE A MATERIAL IMPACT ON PERFORMANCE AND PROSPECTS. AS A RESPONSIBLE CORPORATE, THE MANAGEMENT ENDEAVOURS TO MINIMISE RISKS AND MAXIMISE RETURNS.

Inability to keep pace with changing fashion trends can hamper the Company's growth

- The Company's dedicated team stays in regular touch with the evolving needs of downstream companies and labels
- The Company creates finishes and shades in line with these emerging trends
- The Company takes steps to enhance fashion contemporariness and value added products
- 80% of the Company's revenue from the denim segment comprised value-added products

Inadequate raw material availability could affect business sustainability

- The Company's Ramtek unit is proximate to cotton growing pockets; most of its raw cotton requirements were sourced from within 400 kms
- The Company sourced large raw cotton requirements from Cotton Corporation of India, ensuring timely availability at a reasonable cost
- The Company's polyester yarns were sourced from large organised manufacturers like Reliance Industries and Grasim

An inability to provide products of the right quality could affect the Company's brand

- The Company reinforced its quality systems and processes; 100% of the Company's looms were of the sophisticated shuttleless variety; the Company's spinning equipment was sourced from reputable companies like LMW, Morata Auto Coner and Batliboi, among others
- The Company's products are at par with Uster standards
- All its manufacturing units are certified for ISO 9000:2000. The products are certified for Oeko Tex Standard Product Class II
- The denim plant is certified by ISO and EMS 14000 by SQC for environmental standards

An inability to keep pace with fast-changing technologies could affect product acceptability

- Over the years, the Company invested in cutting-edge equipment, translating into high quality of yarn and denim fabric
- Nearly 20% of the Company's gross block was commissioned in the last five years, indicating technology contemporariness
- The Company invested ₹ 57.68 crore in modernisation in the three years leading to 2011-12, enhancing product and process quality

Increasing power costs can affect margins and profits

- The Company embarked on the process to commission a 25MW thermal power plant in 2012-13
- The power plant will not only provide the Company's captive needs but will also leave an additional quantum for merchant sale to the state electricity grid
- Proximity to coal mines will ensure an ease in securing the input needs of the power plant
- Following the commissioning of this power plant, the Company expects to rationalise its power sourcing cost from ₹ 4.71 per unit to ₹ 3.50 per unit.

# Board of Directors

#### L N Agarwal, Chairman and Managing Director

Sri L.N.Agarwal has vast experience in all facets of cotton and synthetic textile industry spanning over five decades. He is the Chairman and Managing Director of the Company and floated the flagship Company Survalakshmi Cotton Mills Limited in 1962. He was instrumental in floating the other Companies viz., Survavanshi Spinning Mills Limited, Surya Jyothi Spinning Mills Limited and Suryalata Spinning Mills Limited.

#### Paritosh K Agarwal, Managing Director

Sri Paritosh K Agarwal, a graduate, is the Managing Director of the Company. He has adequate exposure in all the aspects of textile industry having acquired hands on experience in marketing, exports and production in the group Companies. He played a major role in setting up the Denim Division and building up the export business of the Company and has extensively travelled abroad and acquired deep knowledge of the international markets.

#### R. Surender Reddy

Sri R. Surender Reddy has wide experience in business and politics. He was a Member of Parliament for four terms and was also a Member of Legislative Assembly (Andhra Pradesh) for four terms. He was also on the Boards of Andhra Bank and A.P. State Financial Corporation. He has been the Chairman of Hyderabad Race Club for several years and is very well known in corporate circles.

#### Dr. Akkineni Nageswara Rao

Dr. Akkineni Nageswara Rao is a Cine Artiste of international reputation who has been honoured with a Dada-Saheb Phalke Award and Padma Vibhushan by the Government of India. He is a very well respected person in the Culture and Art Circles and also has wide experience in industry and commerce.

#### R. S. Vidya Sagar

Sri R. S. Vidya Sagar (Nominee Director, IDBI), B.Tech (Electronics & Tele.comm), joined IDBI as a Manager in 1988 and served in various capacities in Project Appraisal, Liabilities, Stressed Assets Management, Regulatory Compliance, Risk Management and Corporate Banking. He has attended an International Banking Seminar in Rome, Italy. Presently he is General Manager, BPR & CMO at Corporate Office.

#### **Navrang Lal Tibrewal**

Sri Navrang Lal Tibrewal is an Advocate by profession and was appointed as a Judge of the Rajasthan High Court in 1990. He was appointed as the acting Chief Justice of Rajasthan High Court in May, 1998 and was subsequently appointed as the Governor of Rajasthan and he retired as such in January, 1999.

#### R. S. Agarwal

Sri R. S. Agarwal is a Chemical Engineer by profession and was with Industrial Development Bank of India for nearly three decades and has retired as Executive Director in October, 2002. He has extensive experience and wide knowledge in the field of Project Finance.

#### H. L. Ralhan

Sri H. L. Ralhan is the Chief Executive of the Company's Denim Division and has been instrumental in its setting up and growth. He is a Textile Technologist by profession.

#### V.S.V. Rao

Sri V.S.V. Rao (Nominee Director, IFCI Ltd.) is a Post Graduate in Law with additional qualifications in Industrial Relations and Personnel Management. He had varied experience in Financial Institutions and is currently heading the Legal Department of IFCI Ltd, as its Legal Advisor.

#### *<u>Notice</u>*

NOTICE is hereby given that the 49th Annual General Meeting of the Members of Suryalakshmi Cotton Mills Limited will be held on Saturday, the 29th September, 2012 at "Triveni" Hotel Kamat Lingapur, 1-10-44/2, Chikoti gardens, Begumpet, Hyderabad 500 016 at 10.30 a.m. to transact the following business.

- To receive, consider and adopt the Statement of Profit and Loss for the year ended 31st March, 2012 and Balance Sheet as on that date and the reports of the Directors and Auditors thereon.
- 2. To declare Dividend on the Preference Shares of the Company for the year ended 31st March 2012.
- 3. To declare Dividend on Equity shares of the Company for the year ended 31st March, 2012.
- 4. To appoint a Director in the place of Mr. R Surender Reddy who retires by rotation and being eligible, offers himself for reappointment.
- 5. To appoint a Director in the place of Mr. N.L. Tibrewal who retires by rotation and being eligible, offers himself for reappointment.
- 6. To appoint auditors and fix their remuneration.

#### **SPECIAL BUSINESS**

7. TO CONSIDER, AND IF THOUGHT FIT, TO PASS THE FOLLOWING RESOLUTION WITH OR WITHOUT MODIFICATION(S) AS A SPECIAL RESOLUTION:

"RESOLVED THAT in supersession of the Resolution passed by the Members in the 48th Annual General Meeting held on 29.09.2011 and subject to the provisions of sections 198, 255, 269, 309, 314 and other applicable provisions if any of the Companies Act, 1956 read with schedule XIII thereof as amended upto date, and the consent of the Term Lenders, the consent of the Company be and is hereby accorded to the appointment of Mr. H.L. Ralhan as Director and Chief Executive (Denim Division) who shall be liable to retirement by rotation and to revision in the remuneration payable to Mr. H.L. Ralhan for the

- remaining period of the term of his employment i.e. from 01.04.2012 to 29.01.2016 as under:
- a) Basic Pay and Allowances at ₹ 2,31,000/- per month.
- b) Medical reimbursement and Leave Travel Allowance as per Company's rules.
  - In addition to the above Mr. H.L. Ralhan shall be entitled to the following perquisites.

#### CATEGORY - A

- Contributions by the Company to Provident Fund, Superannuation Fund or Annuity Fund as per the rules of the Company.
- ii) Payment of gratuity subject to an amount equal to half month's salary for each completed year of service.

#### **CATEGORY - B**

- i) The company shall provide a Car with driver and a telephone at the residence.
- ii) Car for use on Company's business and telephone and other communication facilities at residence will not be considered as perquisites.
  - "RESOLVED FURTHER THAT Mr. H.L. Ralhan when reappointed as a Director immediately on retirement by rotation, shall continue to hold his office of Director and Chief Executive, Denim Division and such reappointment shall not be deemed to constitute a break in his appointment as Director & Chief Executive, Denim Division.
  - "RESOLVED FURTHER THAT in the absence of or inadequacy of profits in any year Mr. H.L. Ralhan be paid the above remuneration as minimum remuneration subject to provisions of Paragraph 1(A) of Section II, Part II of Schedule XIII of the Companies Act, 1956."
- **8.** TO CONSIDER, AND IF THOUGHT FIT, TO PASS THE FOLLOWING RESOLUTION WITH OR WITHOUT MODIFICATION(S) AS A SPECIAL RESOLUTION:
  - **"RESOLVED THAT** pursuant to Section 163 and other applicable provisions, if any, of the Companies Act,

1956, the Company hereby approves that the Register of Members, the index of members and copies of Annual Returns along with the copies of certificates and documents or any or more of them, required to be annexed thereto under Section 160 and 161 of the said Act, be kept at the office of the Company's Registrars and Transfer Agents, M/s. Karvy Computer Share Private Limited, Plot No. 17-24, Vittal Rao Nagar, Madhapur,

Hyderabad - 500081 with effect from 1st October, 2012 instead of being kept at the Registered Office of the Company."

"RESOLVED FURTHER THAT the Company Secretary of the Company be and is hereby authorised to take all such steps as may be necessary, desirable or expedient to give effect to this resolution."

By order of the Board

Secunderabad 17th May, 2012 **E.V.S.V. Sarma**Company Secretary

# Explanatory Statement pursuant to Section 173 (2) of the Companies Act, 1956

#### **Reappointment of Retiring Directors**

As required by clause 49 of the Listing Agreement on Corporate Governance particulars of the Directors being reappointed are provided hereunder:

#### Item No 4

#### Mr. R.Surender Reddy

Mr. R. Surender Reddy has wide experience in business and politics. He was a Member of Parliament for four terms and was also a Member of Legislative Assembly (Andhra Pradesh) for four terms. He was also on the Boards of Andhra Bank and A.P. State Financial Corporation. He has been the Chairman of Hyderabad Race Club for several years and is very well known in Corporate circles.

Names of the companies in which he is a Director.

- 1. Suryalata Spinning Mills Limited.
- 2. Hyderabad Race Club
- 3. Suryavanshi Spinning Mills Ltd.
- 4. Suryakiran International Ltd.
- 5. Surana Ventures Ltd.
- 6. Bhagyanagar India Ltd.
- 7. Lakshmi Finance & Industries Corpn. Ltd.

No. of shares held by Sri R. Surender Reddy in the Company – 28000.

#### Item No 5

#### Mr. N L Tibrewal

Mr. Navrang Lal Tibrewal is an Advocate by profession and was appointed as a Judge of the Rajasthan High Court in 1990. He was appointed as the acting Chief Justice of Rajasthan High Court in May, 1998 and was subsequently appointed as the Governor of Rajasthan and he retired as such in January, 1999.

#### Names of the companies in which he is a Director.

- 1. Jaipur Stock Exchange Ltd.
- 2. Suryakiran International Limited

No. of shares held by Sri N.L. Tibrewal in the Company – Nil.

#### Item No 7

#### Mr. H.L. Ralhan

Mr. H.L. Ralhan was reappointed as a Director and Chief Executive Denim Division with effect from 30.01.2011 on a remuneration of ₹ 1,95,000/- per month PLUS perquisites. The Board of Directors in their meeting on 17.05.2012 felt this remuneration needs to be revised with effect from 01.04.2012 to ₹ 2,31,000/- plus perquisites considering the various relevant factors. This proposed revision has been approved by the Remuneration Committee in its meeting held on 17.05.2012. Sri H L Ralhan will be liable to retirement by rotation in order to comply with the provisions of Sec 255 of the Companies Act, 1956. However, when reappointed as a Director immediately on retirement by rotation, he shall continue to hold his office of

Director and Chief Executive , Denim Division and such reappointment shall not be deemed to constitute a break in his appointment as Director & Chief Executive, Denim Division.

Except Mr. H.L. Ralhan no other Director is interested in this resolution.

No. of shares held by Mr. H.L.Ralhan in the Company - 650.

#### Item No 8

The statutory records of the company namely register of members, index of members, copies of Annual returns etc. of the company are presently being kept at the office of the Company Registrars and Transfer Agents namely Satguru Management Consultants Pvt. Ltd, Plot No.15, Road No.1, Hindi Nagar Colony, Punjagutta, Behind Sai Baba Temple, Hyderabad - 500 034. Consequent to the change in the registrars and transfer agents from Satguru Management Consultants to Karvy Computershare Private Limited, it is proposed to maintain the records at the office of Karvy Computershare Private Limited, Plot No 17-24, Vittalrao Nagar, Madhapur, Hyderabad - 500 081 with effect from 01.10.2012. The approval of the members by a special resolution is required for keeping such records at any place other than the registered office of the company. The Board recommends the approval of the resolution by the members.

None of the Directors is interested in any way in this resolution.

#### **NOTES:**

- 1. The register of members and share transfer books will be closed from 22nd September, 2012 to 29th September, 2012 (both days inclusive) for the purpose of Annual General Meeting and Dividend.
- 2. A member entitled to attend the meeting is entitled to appoint a proxy to attend and vote instead of himself and such proxy need not be a member of the Company.
- 3. Proxies in order to be effective must be received by the Company not less than 48 hours before the meeting.
- 4. The shareholders desiring any further information as regards the accounts are requested to write to the Company so as to reach it at least one week prior to the date of the meeting for consideration of the management to deal at the meeting.
- 5. Unclaimed dividends of the following years will be transferred to the Investor Education & Protection Fund set up by the Central Government on the dates mentioned against them:

For the Financial Year	Date of declaration	Due for transfer on
2004 - 2005	10.09.2005	17.10.2012
2005 - 2006	31.07.2006	06.09.2013
2009 - 2010	29.09.2010	05.11.2017
2010 - 2011 (interim)	28.01.2011	06.03.2018
2010 - 2011 (final)	29.09.2011	05.11.2018

Members who have not encashed their dividend warrants pertaining to the above years may have their warrants revalidated by sending them to the Registered Office of the Company.

- 6. The Companies Act, 1956 provides for the facility of nomination to the holders of Shares/Debentures/Fixed Deposits in a Company. Accordingly, members can avail the facility of nomination in respect of their holding either singly or jointly. Members desiring to avail this facility are requested to fill up the prescribed nomination form and send the same to the Registered Office of the Company.
- 7. The shares of the Company continue to be listed on the Stock Exchanges at Mumbai and on the National Stock Exchange and the Company has paid upto date all the listing fees to these exchanges.
- 8. Members are requested to notify immediately any change in their addresses to the Company.
- 9. The members are requested to bring their copy for the annual report with them at the time of attending Annual General Meeting.

By order of the Board

Secunderabad 17th May, 2012 **E.V.S.V. Sarma**Company Secretary

# DIRECTORS' REPORT

То

#### **The Members**

Your Directors are pleased to present their Forty Ninth Annual Report on the business and operations of the Company and the financial results for the year ended 31st March 2012.

Financial results (₹ in lacs)

	2011	-2012	2010	0-2011
Gross profit before finance costs, depreciation, amortisation expense & tax		9,248.27		9,706.56
Less : Finance costs	2,980.96		2,326.41	
: Depreciation and amortisation expense	2,456.51	5,437.47	2,292.45	4,618.86
Profit before prior year adjustment		3,810.80		5,087.70
Prior year adjustment (Net)		-		111.93
Profit before tax for the year		3,810.80		4,975.77
LESS : Provision for income tax for the year		850.00		1,025.00
LESS : Deferred tax liability		130.25		470.16
Profit after tax		2,830.55		3,480.61
ADD : Profit brought forward from last year		3,525.11		955.64
		6,355.66		4,436.25
Interim dividend on equity share capital		-		133.62
Dividend on Preference share capital		0.49		0.67
Dividend on Equity share capital		363.06		200.43
Corporate dividend tax		58.97		54.82
Transferred to general reserve		300.00		400.00
Preference capital redemption reserve		-		121.60
Profit transferred to balance sheet		5,633.14		3,525.11
		6,355.66		4,436.25

NOTE: Figures are regrouped based on Revised Schedule VI requirements.

#### **Operations**

The gross revenue of the Company at ₹ 678.43 crores for the year ended 31st March 2012 has registered an increase of 10.73% over the previous year. However, the profit after tax (PAT) at ₹ 28.31 crores shows a decline of around 18.70%. There is overall increase in production with the yarn production showing a growth of around 15% though denim

has shown a marginal decline of 2%. The yarn production would have been higher but for the frequent power cuts and shutdowns in this spinning division at Amanagallu. The production in denim is slightly low on account of the loss of production time during installation of new looms. The profit before finance costs, depreciation, amortisation & tax at ₹ 92.48 crores is down by 4.72% compared with the

previous year. The profits are lower mainly on account of reduced margins due to the increased raw material prices. The cost of cotton in the spinning division has been higher by around 23% and in denim division by around 19%. The cost of PSF has also been high at around 16%. The year has also seen a highly volatile situation in cotton prices inflicting severe losses on the industry. The sales realisation has however been marginally higher at around 4% in the spinning division and the export realisation of yarn has in fact been lower due to restrictions in yarn exports during part of the year. The sales realisation in denim has been better than last year, although during the year itself the average realisation declined towards the end of the year. In denim exports, though the average realisation is higher, volume declined steeply on account of intense competition from other countries. The power cost was higher during the year together with power cuts in the spinning division leading to higher cost of production. The industry was also badly affected by the steep increases in the cost of finance during the year.

However, you will be pleased to know that your Company's performance is better than the industry average.

#### **Dividend**

The Directors are pleased to recommend a dividend of 25% (₹2.50 per share) on the equity share capital of the Company. (Previous year ₹2.50, including interim dividend ₹1 per share).

#### **Capital expenditure**

During the year under review the Company incurred capital expenditure of ₹116.57 crores.

#### **Exports**

The exports during the year was ₹111.80 crores, declining by 22% from the previous year. The export of yarn registered an increase of 23% though denim exports declined by around 15%. The exports scenario was affected by a variety of factors like recession in the foreign markets, the Eurozone crisis, the intervention by the government in imposing restrictions on yarn export, intense competition from other countries, and a beneficial impact due the weakening of the rupee. However, the Company forayed into Latin American markets and began selling fashion

denims thus paving the way for bigger business in the future. New brands were added to the Company's portfolio in the American markets, while strengthening relations with the existing ones. The Company is confident of registering a handsome increase both in volume and value terms during the current year on account of the new product development and its presence in the high-end denim market. Also, the Company engaged reputed Italian designers to enhance its high fashion collection.

#### **Further issue of Capital**

The Company issued 11,60,000 equity shares at a price of ₹135 per share to the promoters by way of preferential allotment of the shares pursuant to the approvals granted by the Company in the General Meeting. The funds received against the issue of these shares of ₹15.66 crores were utilised to set up a 25 MW captive power plant in the denim division at Ramtek.

During the year the Company has redeemed 2,71,600 Cumulative Redeemable Preference Shares issued to IFCI.

#### **Future outlook**

The government is taking various steps to stabilise the industry including measures to increase the export of textile and clothing as India's share of exports to the world markets is far behind that of the other countries.

The Company is confident of doing well despite the unfavourable industry scenario, in view of the brightening situation in the denim market and development of new products in the high-end segment of the market. The Company is planning to set up a 30,000 spindle unit in Ramtek at a cost of ₹ 100 crores to further improve the profitability of the denim unit and also avail of the capital incentives and interest subsidies in addition to TUFs benefit in Maharashtra. The unit is expected to be commissioned during the current year. The Company's 25 MW captive power plant in Ramtek is nearing completion and is expected to be commissioned soon.

#### **Directors**

During the year, Mr. B. Rama Rao has been withdrawn and Mr. R. S. Vidyasagar has been nominated by IDBI as its Nominee Director.

Mr. R. Surender Reddy and Mr. N. L. Tibrewal will retire at the ensuing Annual General Meeting and being eligible, offer themselves for reappointment.

#### **Corporate Governance**

As per the revised Clause 49 of the Listing Agreement on Corporate Governance, Management Discussion and Analysis Report forms part of the annual report. Further, a separate report on Corporate Governance together with the Certificate from the Auditors of the Company regarding compliance of Corporate Governance also forms part of the Annual Report.

#### **Directors' Responsibility Statement**

The Board of Directors of the Company confirms:

- 1. That in the preparation of the annual accounts, the applicable accounting standards have been followed and there has been no material departure;
- 2. That the selected accounting policies were applied consistently and the Directors made judgments and estimates that are reasonable and prudent so as to give a true and fair view of the state of affairs of the Company as at 31st March 2012 and of the profit of the Company for the year ended on that date.
- 3. That proper and sufficient care has been taken for the maintenance of adequate accounting records in accordance with the provisions of the Companies Act, 1956 for safeguarding the assets of the Company and for preventing and detecting fraud and other irregularities.
- 4. That the annual accounts have been prepared on a going concern basis

#### **Subsidiary**

In accordance with the general circular issued by the Ministry of Corporate Affairs, Government of India, the Balance Sheet, Profit and Loss Account and other documents of the Subsidiary Company is not being attached with the Balance Sheet of the Company. The Company will make available the Annual Accounts of the subsidiary company and the related detailed information to any member of the Company who may be interested in

obtaining the same. The annual accounts of the subsidiary company will also be kept open for inspection at the Registered Office of the Company and that of the respective subsidiary company. The Consolidated Financial Statements presented by the Company include the financial results of its subsidiary company. The information required to be furnished of the subsidiary company is provided elsewhere in the Annual Report.

#### **Auditors**

The Auditors M/s. Brahmayya & Co, retire at the ensuing Annual General Meeting and are eligible for reappointment.

# Conservation of energy, technology absorption, foreign exchange earnings and outgo

The details as required under the Companies (Disclosure of Particulars in the Report of Board of Directors) Rules, 1988 are given at Annexure-I.

#### **Deposits**

There are no overdue deposits as on 31st March 2012

#### **Employees**

Periodic training programmes to develop a skilled workforce are undertaken like personality development programmes, yoga camps. Employee participation in district/state level sports events, among others is also encouraged.

An integrated woman-oriented programme trains women to undertake skilled jobs at its units.

The information required under Section 217 (2A) of the Companies Act, 1956 read with the Companies (Particulars of Employees) Rules, 1975 is given in Annexure – II.

#### **Acknowledgements**

The Board of Directors are pleased to place on record their appreciation of the cooperation and support extended by All-India financial institutions, banks and various state and Central government agencies.

The Board also wishes to place on record its appreciation of the valuable services rendered by the employees of the Company.

By order of the Board

L.N. Agarwal

Chairman and Managing Director

# **Annexure I to Directors' Report**

Details as required under Companies (Disclosure of Particulars in the Report of Board of Directors) Rules, 1988 read with clause (e) of sub-section (1) of Section 217 of the Companies Act, 1956.

#### A. Conservation of energy

#### (a) Energy conservation measures taken:

An energy audit was undertaken by a firm of consultants to improve upon the energy conservation measures. The recommendations from the audit were implemented. The Company's consumption of energy per unit of production is

one of the lowest in the industry.

- (b) Additional investments and proposals, if any, being implemented for reduction of consumption of energy Nil
- (c) Impact of the measures at (a) and (b) above for reduction of energy consumption and consequent impact on the cost of production of goods.

The above measures reduced the cost of production.

(d) Total energy consumption and energy consumption per unit of production as per Form A is given below:

Form - A
Form for disclosure of particulars with respect to conservation of energy

A. Power and fuel consumption	2011-12	2010-11
1. Electricity		
a) Purchased		
Units (000)	89,903	89,196
Total amount (₹ lacs)	4,237	3,642
Rate/Unit (₹)	4.71	4.08
b) Own generation		
Units (000)	27	188
Unit per ltr. of diesel oil	2.91	3.12
Cost/Unit (₹)	16.17	13.19
2. Coal (₹ in lacs)	875	760
3. Furnace oil	-	_
4. Others/internal Generators	4	25
4. Others/LPG	207	34
B. Consumption per Unit of production		
Electricity (No. of units)		
Per kg/Yarn	2.10	2.54
Per metre/Fabric	1.72	1.86
Furnace Oil	-	-
Coal(specify quality)	-	-
Others (specify)	-	-
Grand Total	5,324	4,461

#### **B. Technology absorption**

(e) Efforts made in technology absorption as per Form B:

#### Form - B

#### B. Form for disclosure of particulars with respect to absorption

#### Research and Development (R&D):

1.	Specific areas in which R & D carried out by the Company.	:	The Company has introduced R & D in development of value-added products.
2.	Benefits derived as a result of the above R&D	:	New value-added products were developed.
3.	Future plan of action	:	To further develop more value-added products and improve their quality.
4.	Expenditure on R&D		
	(i) Capital	:	₹6,74,460
	(ii) Recurring	:	₹65,88,003
	(iii) Total	:	₹72,62,464
	(iv) Total R&D expenditure as a percentage of total turnover	:	0.1%

Technology absorption, adaptation and innovation 1. Efforts, in brief, made towards technology absorption, adaptation and innovation 2. Benefits derived as a result the above efforts, e.g., improvement, cost, reduction, product development, import substitution among others 3. In case of imported technology (imported during the last five years reckoned from the beginning of the financial year) following information may be furnished. (a) Technology imported : Nil (b Year of import : Not applicable (c) Has technology been fully absorbed : Not applicable (d) If not fully absorbed, areas where this has not taken : Not applicable place, reasons therefore and future plans of action

## C. Foreign exchange earnings and outgo

f) Activities relating to exports; initiatives taken to increase : exports; development of new export markets for production and service and export plans.

g) Total foreign exchange used and earned :		(₹ in lacs)
	2011-12	2010-11
i) Foreign exchange earned		
FOB value of exports	10,964	13,963
CIF value of exports	11,180	14,299
ii) Foreign Exchange used		
a) Commission on export sales	80	103
b) Foreign travel expenses	19	13
c) Raw material	24	108
d) Plant & machinery	2673	878
e) Stores & spares	1170	1114
f) Interest	77	-
h) Foreign technical and consultancy services	34	24

# **Annexure II to Directors' Report**

Information pursuant to Section 217 (2A) of the Companies Act, 1956 read with Companies (particulars of employees) Rules, 1975 and forming part of the Directors' Report for the year ended 31st March 2012.

Name	Age (years)	Qualification	Date of employment	Designation	Remuneration (₹)	Experience (years)	Last employment
Sri L.N.Agarwal	78	Under graduate	22.06.2009	Chairman and Managing Director	86,43,400	51	Chairman and Managing Director, Suryalakshmi Cotton Mills Limited
Sri Paritosh K.Agarwal	39	Graduate	21.06.2005	Managing Director	75,76,100	19	Executive Director, Suryalakshmi Cotton Mills Limited

#### Note:

Remuneration as shown above includes Salary, Commission, Company's contribution to Provident Fund, Reimbursement of Medical Expenses, Leave Travel Assistance and other perquisites.

# **Management** DISCUSSION and analysis

## Forming part of the annual report discusses below the following matters with reference to the Company's core business namely, yarn and denim.

#### Industry structure, development and product-wise performance

The Company manufactures cotton, polyster and blended yarns in its spinning division at Amanagallu in Mahabubnagar District, Andhra Pradesh and denim fabric at its denim division at Village Nagardhan, near Ramtek, Maharashtra.

The textile industry has an overwhelming presence in the economic life of the country. It contributes about 14% to industrial production, 4% to the GDP and 17% to the country's foreign exchange earnings, and is the largest employer, next only to agriculture providing direct employment to about 38 million people. The Indian textile industry is varied, with the hand-spun and hand-woven sector at one end of the spectrum, and the capital-intensive, sophisticated mill sector at the other. The decentralised power-looms/hosiery and knitting sector form the largest section of the textiles sector. The yarn industry comprises 3,044 mills (including SSI) with an installed spindleage of about 39.50 million. Three-fourths of the production in the spinning industry is from the private sector and the balance from the cooperative/ public sector units. The total denim capacity in India is about 650 million metres and there are about 23 players in the denim market.

#### Yarn

Yarn production in the country declined last year and spinning capacity is operating at around 60 to 70%. There is some increase in the Company's yarn production of around 15% and the cotton cost in the spinning division was higher by around 23%. The PSF cost was also high at around 16%. The year also witnessed an increase in cotton prices leading to severe losses in the spinning division. The export realisations for yarn was infact lower on account of restrictions in yarn exports during part of the year. The power cost was higher during the year together with power cuts in the spinning division leading to higher cost of production.

#### **Denim**

Originally, denim was made into work clothing, overalls and jeans but presently it is also used to make purses, skirts and other fashionable clothing. Denim has become a symbol of modern culture. The Indian denim market is on a high growth path with a growth rate in the range of 8 to 12 %. The per capita consumption of denim wear in India is much below the world consumption rate, leaving a wide gap for the industry to exploit. The main growth driver is the presence of a young population. The domestic sales realisation in denim is better than the previous year. The Company's denim exports declined by 15% but the Company forayed into the Latin American markets and began selling fashion denims thus paving the way for bigger business in future. New brands were added to the Company's portfolio in the American markets while strengthening relations with existing ones. The Company is confident of registering a significant increase both in volume and value terms during the current year.

#### Opportunities and threats, risks and concerns

To strengthen the industry, the government is considering various measures like restructuring the massive debt accumulated by textile firms, schemes like modified TUFs, the scheme for integrating textile parks, among others. However, there is still more to be done in terms of infrastructure, energy costs, hidden costs of doing business, interest rate regime, among others.

The government is also taking several steps to increase the export of textiles and clothing as India's share of exports to the world markets lags behind other countries.

However, the Company is confident of doing well despite these difficulties in view of the brightening situation in the denim market and the development of new products in the high-end segment of the market. The Company's 25 MW captive power plant in Ramtek is expected to be commissioned before the end of September 2012.

# **Internal Control Systems and their adequacy**

The Company has an adequate internal control system commensurate with the size and complexity of the organisation. The Company has undertaken a comprehensive review of all internal control systems to take care of the needs of the expanding size of the Company and also upgrade the IT support systems. A system of internal audit to meet the statutory requirement as well as to ensure proper implementation of management and accounting controls is in place. The Audit Committee periodically reviews the adequacy of the internal audit functions.

# Material developments in human resources/industrial relations including the number of people employed

There are no material developments in human resources. The industrial relations have been generally satisfactory. The Company constantly reviews manpower requirements and has a well-equipped department to take care of the requirements. The total number of people employed by the Company is 3,538.

### Discussion on financial performance

#### Operations

The Company's turnover at ₹ 678.43 crores for the year ended 31st March 2012 registered an increase of 10.73% over the previous year. However, the profit after tax (PAT) at ₹ 28.31 crores shows a decline of around 18.70%. There is

an overall increase in production with yarn production showing a growth of around 15% despite denim showing a marginal decline of 2%. Yarn production was affected by frequent power cuts and shut downs in the spinning division at Amanagallu. Denim production is slightly low owing to the modernisation of looms. The profit before interest depreciation and tax at Rs. 92.48 crores is down by 4.72% compared with the previous year. Profits are lower mainly on account of reduced margins due to increased raw material prices. The cotton cost in the spinning division was higher by around 23% and in the denim division by around 19%. The PSF cost was also high at around 16%. The year also witnessed a highly volatile situation in cotton prices leading to severe losses to the industry. The sales realisation has however been only marginally higher at around 4% in the spinning division and the export realisation of yarn was lower owing to restrictions in yarn exports during part of the year. Denim sales realisations were better than last year although average realisations declined towards the end of the year. Despite average realisations being higher in denim exports, volumes declined steeply on account of intense competition from other countries. The power cost was higher during the year together with power cuts in the spinning division leading to higher cost of production. The industry was also badly affected by steep increases in the cost of finance during the year.

#### **Note**

Readers are advised to kindly note that the above discussion contains statements about risks, concerns, opportunities, among others, which are valid only at the time of making the statements. A variety of factors known/unknown expected or otherwise may influence the financial results. These statements are not expected to be updated or revised to take care of any changes in underlying presumptions.

Readers may therefore appreciate the context in which these statements are made before making use of the same.

# Corporate Governance

# Report

#### 1. Brief statement on the Company's philosophy on code of governance

Suryalakshmi's corporate culture means working proactively to meet the expectations of its customers, shareholders, employees, business associates, the society at large and in complying with the dictates of the regulatory framework both in letter and spirit. The Company believes Corporate Governance is an effective instrument for realising this corporate aim and accordingly endeavours to function with integrity in a transparent environment.

#### 2. Board of Directors

a) Composition and category of Directors as on 31st March 2012/Number of other Board of Directors or Committees of which Member/Chairman.

Name of Directors	Category	No. of other Directorships in public limited Companies	No. of other Board Committees of which Member	No. of other Board Committees of which Chairman
L.N.Agarwal	Chairman & Managing Director–Promoter/ Executive	1	NIL	NIL
Paritosh K.Agarwal	Managing Director – Promoter/ Executive	1	NIL	NIL
R.Surender Reddy	Non-Executive – Independent	7	2	7
Dr.A.Nageswara Rao	Non-Executive – Independent	3	2	1
R. S. Vidyasagar	Non-Executive – IDBI Nominee – Independent	1	1	NIL
Navrang Lal Tibrewal	Non-Executive – Independent	2	3	NIL
R.S.Agarwal	Non-Executive – Independent	6	4	2
H.L.Ralhan	Executive – Non-promoter	NIL	NIL	NIL
V.S.V.Rao	IFCI Nominee Non-Executive – Independent	1	NIL	NIL

#### b) Attendance of each Director at the Board of Directors Meeting and the last Annual General Meeting.

Names of Directors	No. of Board Meetings attended during the period 01.04.2011 to 31.03. 2012	Attendance at the last Annual General Meeting held on 29.09.2011
L.N.Agarwal	4	Present
Paritosh K.Agarwal	3	Present
R.Surender Reddy	3	Present
Dr.A.Nageswara Rao	4	Absent
B.Rama Rao	1	Absent
Navrang Lal Tibrewal	4	Absent
R.S.Agarwal	4	Absent
H.L.Ralhan	3	Absent
V S V Rao	4	Absent
R. S. Vidyasagar	2	Absent

#### **Reappointment of retiring Directors**

As required by Clause 49 of the Listing Agreement on Corporate Governance particulars of the Directors being reappointed are provided hereunder.

#### Mr. R. Surender Reddy

Mr. R. Surender Reddy has wide experience in business and politics. He was a Member of Parliament for four terms and was also a Member of Legislative Assembly (Andhra Pradesh) for four terms. He was also on the Boards of Andhra Bank and Andhra Pradesh State Financial Corporation. He has been the Chairman of Hyderabad Race Club for several years and is well known in the corporate circle.

#### Names of the companies in which he is a Director/Chairman

- 1. Suryalata Spinning Mills Limited
- 2. Hyderabad Race Club
- 3. Suryavanshi Spinning Mills Ltd
- 4. Survakiran International Ltd
- 5. Surana Ventures Ltd
- 6. Bhagyanagar India Ltd
- 7. Lakshmi Finance & Industries Corpn. Ltd

#### Mr. N. L. Tibrewal

Mr. Navrang Lal Tibrewal is an advocate by profession and was appointed as a judge at the Rajasthan High Court in 1990. He was appointed as the acting Chief Justice of Rajasthan High Court in May, 1998 and was subsequently appointed as the Governor of Rajasthan and he retired in January, 1999.

#### Names of the companies in which he is a Director.

- 1. Jaipur Stock Exchange Ltd.
- 2. Suryakiran International Limited

#### 3. Audit Committee

#### a. Brief description of terms of reference

- i. Oversight of the Company's financial reporting process and disclosure of financial information.
- Review of financial statements before submission to Board.
- iii. Review of adequacy of internal control systems and internal audit functions.
- iv. Review of Company's financial and risk management policies.

#### b. Composition, name of members and Chairperson

1.	Mr. R.Surender Reddy	– Chairman, Non-Executive & Independent
2.	Mr. B.Rama Rao	– Member, IDBI Nominee & Independent
	(Nomination withdrawn by I	DBI w.e.f. 10th August 2011)
3.	Mr. R.S.Agarwal	– Member, Non-Executive & Independent
4.	Mr. R. S. Vidyasagar	– Member, IDBI Nominee & Independent
	(Nominated by IDBI with eff	ect from 10th August 2011)
5.	Mr. N. L. Tibrewal	– Member, Non-Executive & Independent
	(Nominated with effect from	n. 7th May 2011)

#### c. Meetings and attendance during the year

During the financial year 31/03/2012 – four Audit Committee meetings were held on 07/05/2011, 16/07/2011, 29/10/2011 and 07/02/2012

Name	No. of meetings attended
R. S. Agarwal	4
R. Surender Reddy	3
B. Rama Rao	1
R. S. Vidyasagar	2
N. L. Tibrewal	4

#### 4. Remuneration Committee

#### a) Brief description of terms of reference.

To formulate a remuneration policy and approve the remuneration or revision in the remuneration payable to the Executive Directors.

#### b) Composition, Name of members and Chairperson

1. Mr. Navrang Lal Tibrewal	- Chairman - Non-Executive – Independent	
2. Mr. R.S. Agarwal	- Member - Non-Executive – Independent	
3. Mr. R. S. Vidyasagar	- Member - Non-Executive – Independent	

#### c) Attendance during the year

During the financial year 31/03/2012, Remuneration Committee meetings held were – Nil.

#### d) Remuneration policy

To periodically review the remuneration package of Wholetime Directors and recommend suitable revision to the Board.

#### e) Details of remuneration to all the Directors, as per format in main report.

(During 1st April 2011 to 31st March 2012)

Name	Designation	Salary and commission (₹)	Perquisites (₹)	Total (₹)
L N Agarwal	Chairman & Managing Director	72,00,000	14,43,400	86,43,400
Paritosh K Agarwal	Managing Director	63,00,000	12,76,100	75,76,100
H.L.Ralhan	Director & Chief Executive (Denim Division)	23,40,000	3,67,279	27,07,279

#### **Sitting fees**

Name	Designation	Amount (₹)
R. Surender Reddy	Director	22,500
Navrang Lal Tibrewal	Director	30,000
Dr. A. Nageswara Rao	Director	20,000
R. S. Agarwal	Director	30,000
B. Rama Rao	Nominee – IDBI	7,500
V. S. V. Rao	Nominee (IFCI)	20,000
R. S. Vidyasagar	Nominee – IDBI	15,000

The Company does not have any stock option plan or performance linked incentive for the Executive Directors. The appointments are made for a period of five years on the terms and conditions in the respective resolution passed by the members in the General Meetings, which do not provide for severance fees.

# 5. Shareholders' / Investors' Grievance Committee

- a) Name of Non-Executive Director heading the Committee
  - Mr. Navrang Lal Tibrewal
- Name and designation of Compliance Officer.
   Mr. E.V.S.V.Sarma, Company Secretary.
- c) Number of shareholders complaints received so far.
   No. of complaints received for the fourth quarter Nil
   No. of complaints received for the year ended
   31/03/2012 6
- d) Number not solved to the satisfaction of shareholders-Nil
- e) Number of pending share transfers- Nil

#### 6. General Body Meetings

a) Location and time, where last three AGMs held.

Financial year	Date	Venue	Time
2008-2009	30/09/2009	Rajdhani Hall, 1st Flr, Lions Bhavan Behind LIC & HDFC Bank, Near Paradise Circle, S.D. Road, Secunderabad-3	11.30 AM
2009-2010	29/09/2010	Rajdhani Hall, 1st Flr, Lions Bhavan Behind LIC & HDFC Bank, Near Paradise Circle, S.D. Road, Secunderabad-3	10.30 AM
2010-2011	29/09/2011	"Triveni" Hotel Kamat Lingapur, 1-10-44/2, Chikoti gardens, Begumpet, Hyderabad 500 016.	10.30 AM

# b) Special resolutions passed at the last 3 Annual General Meetings

- 1. At the AGM held on 30/09/2009 Approving the reappointment of Mr. L. N. Agarwal, Chairman and Managing Director.
- 2. At the AGM held on 29/09/2010 -
- i. Revising the remuneration to Mr. L. N. Agarwal
- ii. Revising the remuneration to Mr. Paritosh K. Agarwal
- iii. Resolution giving consent to holding of Office or place

- of profit by Mrs. Padmini Agarwal
- iv. Revising the remuneration payable to Mr. H. L. Ralhan
- 3. At the AGM held on 29/09/2011 -

Reappointment of Mr. H. L. Ralhan as Director and Chief Executive – Denim Division.

c) Whether special resolutions were put through postal ballot last year, details of voting pattern.

No

#### 7. Disclosures

a) Disclosures on materially significant related party transactions i.e., transactions of the Company of material nature, with its promoters, the Directors or the management, their subsidiaries or relatives, among others, that may have potential conflict with the interests of Company at large.

Name of the party	Relationship	Nature of transaction	Current Year Amount (₹)
Mr. L.N Agarwal Chairman & Managing Director	Key Management	<ul><li>a) Remuneration</li><li>b) Interest</li><li>c) Commission</li></ul>	62,43,400 1,61,490 24,00,000
Mr. P K Agarwal Managing Director	Key Management	a) Remuneration b) Interest c) Commission	54,76,100 90,871 21,00,000
Mr. L N Agarwal (HUF)	Key Management	Interest	1,67,793
Mr. H L Ralhan Director	Key Management	Remuneration	27,07,279
Mrs. Sathyabhamabai	Wife of Shri L N Agarwal	Interest	10,75,644
Mrs. Padmini Agarwal	Wife of Shri P K Agarwal	Interest	5,61,032
Kum Aparna Agarwal	Daughter of Shri P K Agarwal	Interest	5,90,908
Master Vedanth Agarwal	Son of Shri P K Agarwal	Interest	4,97,605
M/s Suryalata Spinning Mills Ltd	Enterprise in which the relatives of Key Management personnel are interested	Purchase of Rawmaterial Sale of raw material	23,07,680 23,07,680
M/s Suryakiran International Ltd.,	Subsidary	Sale of DEPB licenses Purchase of FMS licences Sale of Fabric Others	7,45,585 9,28,244 15,00,48,349
M/s Suryajyothi Spinning Mills Ltd.,	Enterprise in which the relatives of Key Management personnel are interested	Sale of Yarn Sale of Fabric Purchase of raw material	96,75,180 49,33,209 49,33,209
M/s Suryavanshi Industries Ltd	Enterprise in which the relatives of Key Management personnel are interested	Cost of Machinery Cotton purchases	2,08,13,496
M/s Jayman Dealers Pvt. Ltd	Enterprise in which the relatives of Key Management personnel are interested	Interest Rent	4,95,518 60,000
M/s SVP Distributors Pvt. Ltd.,	Enterprise in which the relatives of Key Management personnel are interested	Interest	22,89,646

#### b) CEO / CFO Certification

In terms of Clause 49(V) of the Listing Agreement, the Certificate duly signed by Managing Director and Vice President (Finance) of the Company was placed before the Board of Directors along with the financial statements for the year ended 31st March 2012, at its meeting held on 17th May 2012.

#### c) Particulars of Cost Auditor:

Name : Ms. K. Aruna Prasad,

Cost Accountant,

Membership No : 11816 "Krishna", Plot 802/2,

D.No. 28, 64th Street, 10th Sector, K.K. Nagar, Chennai 600 078 (TN)

Due date of filing Cost Audit Report

For the year 2010-11 : 27/09/2011

Actual date of filing

the report : 27/09/2011

The Cost Audit Report for the relevant financial year viz 2011-12 will be filed within the prescribed time.

- d) Details of non-compliance by the Company, penalties, strictures imposed on the Company by Stock Exchange or SEBI or any statutory authority, on any matter related to capital markets, during the last three years.

  NIL
- e) Details of compliance with mandatory requirements and adoption of non-mandatory requirements.

Mandatory requirements: All complied with.

#### Non-mandatory requirements:

- i. The Board: The Board is headed by an Executive Chairman.
- ii) Remuneration Committee: Please refer to the Clause 4 above.
- iii) Shareholder Rights: Half-yearly reports are not being sent to each household of shareholders as shareholders

- are intimated through the press and the Company's website www.suryalakshmi.com.
- iv) Audit qualifications: There are no audit qualifications in the report.
- v) Training of Board members: The Company shall work out a plan for training its Board members.
- vi) Mechanism for evaluating Non-Executive Board members: Not yet evolved.
- vii) Whistle Blower Policy: Not yet established.

#### f) Proceeds from Preferential Issues:

The proceeds from the preferential issues of 11,60,000 equity shares of the promoters at a price of Rs. 135 per share have been utilised towards the 25 MW captive power project at the Company's denim division.

#### g) Shares held by Non-Executive Directors:

1.	Mr. R. Surender Reddy	28,000
2.	Mr. R. S. Agarwal	1903
3.	Mr. N. L. Tibrewal	Nil
4.	Dr. Akkineni Nageswara Rao	666
5.	Mr. V. S. V. Rao	Nil
6.	Mr. R. S. Vidyasagar	Nil

#### 8. Means of communication

#### a) Quarterly results.

Quarterly report is not sent to each household of shareholders as shareholders are intimated through the press and the Company's website www.suryalakshmi.com

# **b)** Quarterly results are normally published in newspapers The quarterly results are usually published in Financial

Express and Andhra Prabha.

### c) Any website, where displayed

www.suryalakshmi.com

#### d) & e) Whether it also displays official news releases and the presentations made to institutional investors or to the analysts.

The website shall be used for this purpose, when the occasion arises.

#### 9. General shareholder information

a) AGM: Date, time and venue
Date : 29th September, 2012

Time : 10.30 a.m.

Venue : Triveni, Kamat Lingapur Hotel,

1-10-44/2, Chikoti Gardens, Begumpet, Hyderabad 500 016

#### b) Financial year

1st April to 31st March following

#### c) Date of book closure

22nd September, 2012 to 29th September, 2012

### d) Dividend payment date

On or after 5th October, 2012

#### e) Listing on stock exchanges and stock code

The Company's shares are listed in the following stock exchanges

Name of the stock exchange	Code	Address
The National Stock Exchange	SURYALAXMI	Exchange Plaza, 5th Floor, Plot No.C/1, G Block, Bandra-Kurla Complex, Bandra (E) Mumbai – 400 051
Bombay Stock Exchange Limited	521200	Phiroze Jeejeebhoy Towers, Dalal Street, Mumbai – 400 001

f) Market Price Data: High, low during each month in last financial year and performance in comparison to broad-based indices such as BSE sensex, CRISIL index, among others

Month	National Stock Exchange		The Stock Exchange, Mumbai			
	Share p	orice (₹)	Share p	orice (₹)	Sensex	
	High	Low	High	Low	High	Low
April, 2011	103.50	84.10	104.00	83.65	19,811.14	18,976.19
May, 2011	84.00	67.00	98.70	77.60	19,253.87	17,786.13
June, 2011	98.00	76.65	80.50	67.05	18,873.39	17,314.38
July, 2011	74.00	65.05	73.95	65.25	19,131.70	18,131.86
August, 2011	67.85	50.15	67.85	50.05	18,440.07	15,765.53
September, 2011	69.00	53.10	70.65	52.00	17,211.80	15,801.01
October, 2011	68.85	56.55	68.55	56.15	17,908.13	15,745.43
November, 2011	72.90	50.45	68.00	51.00	17,702.26	15,478.69
December, 2011	57.80	45.05	59.45	44.10	17,003.71	15,135.86
January, 2012	56.00	51.00	58.50	42.25	17,258.97	15,358.02
February, 2012	68.10	54.70	68.00	52.00	18,523.78	17,061.55
March, 2012	60.00	50.30	61.90	50.55	18,040.69	16,920.61

#### g) Registrar and Transfer Agents

Karvy Computershare Pvt. Ltd.
Plot No.17 to 24, Vittal Rao Nagar, Madhapur,
Hyderabad 500 081 (A.P.) India
Ph # +91 040 44655208

#### h) Share transfer system

The share transfers are processed and the share certificates are returned to the shareholders within a maximum period of 30 days from the date of receipt, subject to the documents being valid and complete in all respects.

#### i) Shareholding pattern as on 31.03.2012.

Particulars	No. of shares	% of holding
Promoters	93,26,889	64.22
Mutual funds	11,900	0.08
Banks and financial institutions	1,52,857	1.05
FII's	2,70,000	1.86
Private corporate bodies	12,83,818	8.84
NRI's	64,038	0.44
Indian public	34,12,788	23.51
Total	1,45,22,290	100.00

#### Distribution of shareholding

As on 31st March 2012

Nominal value	Holders		Amount		
	Number	% to total	In₹	% to total	
Upto 5000	6,555	85.87	88,03,990	6.06	
5001 - 10000	530	6.94	42,00,170	2.89	
10001 - 20000	259	3.39	39,80,190	2.74	
20001 - 30000	94	1.23	24,12,700	1.66	
30001 - 40000	43	0.56	15,25,190	1.05	
40001 - 50000	30	0.39	13,96,130	0.96	
50001 - 100000	54	0.71	38,60,020	2.66	
100001 - above	69	0.90	11,90,44,510	81.97	
Total	7,634	100.00	14,52,22,900	100.00	

#### j) Dematerialisation of shares and liquidity

The Company's shares are available for dematerialisation on both the depositories i.e, National Securities Depository Limited (NSDL) and Central Depository Services (India) Limited (CDSL) 1,43,30,660 shares amounting to 98.68% of the capital have been dematerialised by investors as on 31st March 2012.

ISIN: INE713B01026

Address of Registrars for dematerialistion of shares.

Karvy Computershare Pvt. Ltd.

Plot No.17 to 24, Vittal Rao Nagar, Madhapur,

Hyderabad 500 081 (A.P.) India

Ph # +91 040 44655208

#### k) Outstanding GDRs/ADRs/Warrants or any Convertible instruments, conversion date and likely impact on equity

NOT APPLICABLE as the Company has not issued any of the above instruments.

#### l) Plant Locations

#### Yarn Division

Amanagallu, Mahabubnagar Dist. Andhra Pradesh - 509 321

#### Denim Division

Ramtek Mauda Road, Village Nagardhan, Tehsil Ramtek, Nagpur. Maharashtra - 440 010

#### m) Address for correspondence:

i. for transfer/dematerialisation of shares, change of address of members and other queries relating to the shares of the Company:

B

ii. Any queries relating to dividend, annual reports, among others

The Company Secretary, Suryalakshmi Cotton Mills Limited, 6th Floor, Surya Towers, 105, S.P.Road, Secunderabad – 500 003. Phone No(s): 040 - 30571600.

Fax No : 040 - 27846854.

Email ID: cs@suryalakshmi.com

The above report has been approved by the Board of Directors in their meeting held on 17th May 2012

### **Declaration**

As provided under Clause 49 of the Listing Agreement with the stock exchanges, all board members and senior management personnel affirmed compliance with Suryalakshmi Cotton Mills Limited Code of Conduct for the year ended 31st March 2012.

for Suryalakshmi Cotton Mills Limited

Secunderabad

17.05.2012

L.N. AgarwaL

Chairman and Managing Director

# Auditors' Certificate on compliance of Corporate Governance

#### To the members of Suryalakshmi Cotton Mills Limited, Secunderabad, A.P.

We have examined the compliance of conditions of Corporate Governance by SURYALAKSHMI COTTON MILLS LIMITED, for the year ended 31st March 2012 as stipulated in Clause 49 of the Listing Agreement of the Company with stock exchanges in India.

The compliance of the conditions of Corporate Governance is the responsibility of the management. Our examination was limited to the procedures and implementation thereof, adopted by the Company for ensuring the compliance of the conditions of Corporate Governance. It is neither an audit nor an expression of an opinion on the financial statements of the Company.

In our opinion and to the best of our information and according to the explanations given to us, the Company has complied with the conditions of Corporate Governance as stipulated in the above Listing Agreement.

We state that in respect of investor grievances received during the year ended 31st March2012, no investor grievances are pending against the Company as on 17th May 2012 as per the records maintained by the Company and presented to the Investors/Shareholders Grievance Committee. We further state that such compliance is neither an assurance as to the future viability of the Company nor the efficiency or effectiveness with which the management has conducted the affairs of the Company.

for **Brahmayya & Co.,**Chartered Accountants

Firm Registration No. 000513S

K.S. Rao

Place: Hyderabad

Date: 17.05.2012

Partner

(Membership no.15850)



### **Auditors' Report**

То

The Members of

#### SURYALAKSHMI COTTON MILLS LIMITED, SECUNDERABAD.

- We have audited the attached Balance Sheet of SURYALAKSHMI COTTON MILLS LIMITED, SECUNDERABAD, (A.P) as at 31st March, 2012 and also the Statement of Profit and Loss and the Cash Flow Statement for the year ended on that date annexed thereto. These financial statements are the responsibility of the Company's Management. Our responsibility is to express an opinion on these financial statements based on our audit.
- 2. We conducted our audit in accordance with the auditing standards generally accepted in India. Those Standards require that we plan and perform the audit to obtain reasonable assurance about whether the financial statements are free of material misstatement. An audit includes examining, on a test basis, evidence supporting the amounts and disclosures in the financial statements. An audit also includes assessing the accounting principles used and significant estimates made by management, as well as evaluating the overall financial statement presentation. We believe that our audit provides a reasonable basis for our opinion.
- 3. As required by the Companies (Auditors' Report) Order, 2003, issued by the Government of India in terms of subsection (4A) of Section 227 of the Companies Act, 1956, we enclose in the Annexure a statement on the matters specified in paragraphs 4 and 5 of the said Order.
- 4. Further to our comments in the Annexure referred to above, we report that:
  - We have obtained all the information and explanations which to the best of our knowledge and belief were necessary for the purposes of our audit.
  - ii. In our opinion, proper books of account as required by law have been kept by the Company so far as appears from our examination of those books.
  - iii. The Balance Sheet, Statement of Profit and Loss and Cash Flow statement dealt with by this report are in

- agreement with the books of account.
- iv. In our opinion, the Balance Sheet, Statement of Profit and Loss and Cash Flow Statement dealt with by this report comply with the accounting standards referred to in sub-section (3C) of Section 211 of the Companies Act, 1956;
- v. On the basis of written representations received from the Directors, as on 31st March, 2012 and taken on record by the Board of Directors, we report that, none of the Directors is disqualified as on 31st March, 2012 from being appointed as a Director in terms of clause (g) of sub-section (1) of Section 274 of the Companies Act, 1956;
- vi. In our opinion and to the best of our information and according to the explanations given to us, the said accounts read in conjunction with the Schedules annexed therewith, give the information required by the Companies Act, 1956, in the manner so required and give a true and fair view in conformity with the accounting principles generally accepted in India:
  - a) in the case of the Balance Sheet, of the state of affairs of the Company as at 31st March, 2012;
  - b) in the case of the Statement of Profit and Loss, of the Profit of the Company for the year ended on that date: and
  - c) in the case of Cash Flow Statement, of the cash flows for the year ended on that date.

for **BRAHMAYYA** & **CO**. *Chartered Accountants*.

Firm Registration No.000513S

**K. S. Rao** *Partner*Membership No.15850

Place: Hyderabad Date : May 17, 2012

#### **Annexure**

Re: Suryalakshmi Cotton Mills Limited, Secunderabad. Referred to in paragraph 3 of our report of even date,

- a) The Company has maintained proper records showing full particulars, including quantitative details and situation of fixed assets.
  - b) As explained to us, the management has physically verified most of the fixed assets during the year and there is a regular programme of verification which, in our opinion, is reasonable having regard to the size of the Company and the nature of the assets. No material discrepancies were noticed on such verification.
  - c) The plant and machinery disposed off during the year by the company is not substantial and hence, it has not affected the going concern status of the Company.
- 2. a) The inventory has been physically verified during the year by the management. In our opinion, the frequency of verification is reasonable.
  - b) In our opinion, the procedures of physical verification of inventories followed by the management are reasonable and adequate in relation to the size of the company and the nature of its business.
  - c) The Company is maintaining proper records of inventory. The discrepancies noticed on physical verification between the physical stocks and book records were not material.
- a) The Company has not granted any loans, secured or unsecured to Companies, firms or other parties covered in the register maintained under Section 301 of the Companies Act, 1956.
  - b) In view of our comment in paragraph 3(a) above, 4 (iii) (b), (c) & (d) of the aforesaid order are not applicable to the Company.
  - c) During the year, the Company had taken unsecured loans from 8 parties covered in the register maintained under section 301 of the Companies Act, 1956 and the maximum amount involved during the year was ₹ 291.00 Lakhs.
  - d) In our opinion the rate of interest and other terms and conditions on which loans have been taken from the other parties listed in the register maintained under section 301 of the Companies Act, 1956 are not prima facie prejudicial to the interest of the Company.

- e) The Company is regular in payment of the principal amount and interest thereon as stipulated.
- 4. In our opinion and according to the information and explanations given to us, there are adequate internal control systems commensurate with the size of the Company and the nature of its business with regard to purchase of inventory and fixed assets and with regard to sale of goods and services. During the course of our audit, we have not observed any continuing failure to correct major weaknesses in internal control system.
- 5. a) In our opinion and according to the information and explanations given to us, we are of the opinion that the particulars of contracts or arrangements referred to in section 301 of the Companies Act, 1956 have been entered in the register to be maintained under that section.
  - b) In our opinion and according to the information and explanations given to us, the transactions made in pursuance of contracts or arrangements entered in the register maintained under section 301 of the Companies Act,1956 have been made at prices which are reasonable having regard to prevailing market prices at the relevant time.
- 6. In our opinion and according to the information and explanations given to us, the Company has complied with the provisions of Sections 58A, 58AA and other relevant provisions of the Companies Act, 1956 and the Companies (Acceptance of Deposits) Rules, 1975 with regard to the deposits accepted from the public.
- 7. In our opinion, the Company has an internal audit system commensurate with its size and nature of its business.
- 8. We have broadly reviewed the books of account relating to materials, labour and other items of cost maintained by the company pursuant to the Rules made by the Central Government for the maintenance of cost records under section 209(1)(d) of the Companies Act, 1956 in respect of yarn and fabric and are of the opinion that prima facie the prescribed accounts and records have been made and maintained.
- a) According to the records the Company is regular in depositing with appropriate authorities undisputed statutory dues including Provident Fund, Investor



- Education and Protection Fund, Employees' State Insurance, Income-tax, Sales Tax, Wealth Tax, Service Tax, Custom Duty, Excise Duty, Cess and other material statutory dues applicable to it.
- According to the information and explanations given to us, no undisputed amounts payable in respect of Income-Tax, Wealth Tax, Service Tax, Sales Tax, Customs Duty, Excise Duty and Cess were in arrears, as
- at 31st March, 2012 for a period of more than six months from the date they became payable.
- c) According to the records of the Company and the information and explanations given to us, the dues of Sales Tax, Income Tax, Custom Duty, Wealth Tax, Service Tax, Excise Duty, Cess, which have not been deposited on account of any dispute are as follows.

Nature of amount	Amount (₹ in Lacs)*	Period to which the	Forum where dispute is pending
		amount relates	
Excise Duty	78.50	2004-05	Customs, Excise, Service Tax Appellate Tribunal, Mumbai.
Excise Duty	32.89	2005-06	CESTAT, Mumbai
VAT	29.37	2005-06 & 2006-07	Dy Commissioner (CT), Hyderabad
TPS	3307.33	2004-05	Jt.DGFT, Hyderabad
Customs Duty	559.37	2004-05	DRI, Hyderabad

<sup>\*</sup> Net of pre-deposit paid in getting the stay/appeal admitted

- 10. The Company has no accumulated losses as at the end of the financial year. The Company has not incurred any cash losses during the financial year covered by our audit and the immediately preceding financial year.
- 11. In our opinion and according to the information and explanations given to us, the Company has not defaulted in repayment of dues to any financial institutions and banks.
- 12. The Company has not granted any loans and advances on the basis of security by way of pledge of shares, debentures and other securities.
- 13. The Company is not a chit fund or a nidhi/mutual benefit fund/society. Therefore, the provisions of clause 4(xiii) of the Companies (Auditor's Report) Order, 2003 are not applicable to the Company.
- 14. The Company is not dealing or trading in shares, securities, debentures and other investments. Therefore, the provisions of clause 4(xiv) of the Companies (Auditor's Report) Order, 2003 are not applicable to the Company.
- 15. According to the information and explanations given to us, the Company has given guarantee for ₹5.00 crores to its subsidiary M/s.Suryakiran International Ltd for the loan taken from State Bank of India.
- 16. In our opinion and according to the information and explanations given to us the term loans were applied for the purpose for which the loans were raised.

- 17. In our opinion and according to the information and explanations given to us the funds raised on short-term basis have not been used for long-term investment.
- 18. During the year, the Company has issued 11,60,000 Equity Shares of ₹ 10/- each at a premium of ₹ 125/- per equity share by preferential allotment to the parties and companies covered in the Register maintained under section 301 of the Companies Act, 1956.
- 19. During the year, the Company has not issued any debentures and therefore the question of creating security or charge in respect thereof does not arise.
- 20. During the year, the Company has not made any public issue and therefore the question of disclosing the end use of money raised by public issue does not arise.
- 21. Based upon the audit procedures performed and according to the information and explanations given to us, we report that no fraud on or by the Company has been noticed or reported during the year.

Place: Hyderabad

Date: May 17, 2012

for BRAHMAYYA & CO.

Chartered Accountants.

Firm Registration No.000513S

**K. S. Rao** *Partner* Membership No.15850

## Balance Sheet as at 31st March, 2012

(Figures in ₹ Lakhs)

Particulars	Note	As at	As at
	No.	31.03.2012	31.03.2011
EQUITY AND LIABILITIES			
Shareholders' funds:			
Share capital	1	2,029.53	2,185.13
Reserves and surplus	2	16,404.23	12,546.20
Money received against share warrants		-	783.00
		18,433.76	15,514.33
Non-current liabilities:			
Long-term borrowings	3	18,961.37	13,991.06
Deferred tax liabilities (Net)		2,488.18	2,357.92
Long-term provisions	4	210.61	131.35
		21,660.16	16,480.33
Current liabilities:			
Short-term borrowings	5	12,312.86	12,531.10
Trade payables		3,616.03	4,650.48
Other current liabilities	6	5,432.25	3,446.38
Short-term provisions	7	988.86	701.05
		22,350.00	21,329.01
Total		62,443.92	53,323.67
ASSETS			
Non-current assets:			
Fixed assets	8		
(i) Tangible assets		25,540.78	24,407.48
(ii) Intangible assets		32.14	15.91
(iii) Capital work-in-progress		9,037.71	1,015.69
Non-current investments	9	447.97	447.97
Long-term loans and advances	10	269.42	209.93
		35,328.02	26,096.98
Current assets:			
Current investments	11	312.39	22.97
Inventories	12	10,356.27	11,986.04
Trade receivables	13	10,444.91	7,639.46
Cash and cash equivalents	14	600.23	970.17
Short-term loans and advances	15	2,459.40	2,932.24
Other current assets	16	2,942.70	3,675.81
		27,115.90	27,226.69
Total		62,443.92	53,323.67

The notes referred to above, form an integral part of these financial statements.

per Our Report of even date

for **Brahmayya** & **Co**Chartered Accountants

Firm Registration No. 000513S

K. S. Rao Partner

Membership No.15850

Place : Hyderabad Date : 17.05.2012 P. S. Subramanyam
Vice President (Finance)

E.V.S.V. Sarma
Company Secretary

For and on behalf of the Board
L. N. Agarwal

Chairman & Managing Director

P. K. Agarwal Managing Director

Navrang Lal Tibrewal

Director



# Statement of Profit and Loss for the year ended 31st March, 2012

(Figures in ₹ Lakhs)

Particulars	Note	Current Year	Previous Year		
	No.	31.03.2012	31.03.2011		
Revenue from operations	17	66,873.12	60,093.98		
Other income	18	969.89	1,176.42		
Total Revenue (I + II)		67,843.01	61,270.40		
Expenses:					
Cost of materials consumed	19	42,382.21	35,427.53		
Purchases of Stock-in-Trade		_	321.92		
Changes in inventories of finished goods	20	-323.98	164.69		
work-in-progress and Stock-in-Trade					
Employee benefits expense	21	3,102.92	2,687.71		
Finance costs	22	2,980.96	2,326.41		
Depreciation and amortization expense	23	2,456.51	2,292.45		
Other expenses	24	13,433.59	12,961.99		
Total expenses		64,032.21	56,182.70		
Profit before tax		3,810.80	5,087.70		
Tax expense :					
(1) Current tax		850.00	1,025.00		
(2) For earlier years		_	111.93		
(3) Deferred tax		130.25	470.16		
Sub-Total - Tax expense :		980.25	1,607.09		
Profit for the period, after tax		2,830.55	3,480.61		
Earnings per equity share:					
(1) Basic		21.16	26.04		
(2) Diluted		19.49	26.04		

The notes referred to above, form an integral part of these financial statements.

per Our Report of even date

for Brahmayya & Co

**Chartered Accountants** 

Firm Registration No. 000513S

For and on behalf of the Board

L. N. Agarwal

Chairman & Managing Director

K. S. Rao

Partner

Membership No.15850

Place : Hyderabad

Date: 17.05.2012

P. S. Subramanyam

Vice President (Finance)

E.V.S.V. Sarma

Company Secretary

Managing Director

P. K. Agarwal

Navrang Lal Tibrewal Director

(Figures in ₹ Lakhs)

Particulars	As at 31 March, 2012		As at 31 March, 2011	
	Number	₹	Number	₹
Note 1 SHARE CAPITAL				
Authorised				
Equity Shares of ₹ 10 each	25,000,000	2,500.00	25,000,000	2,500.00
0.1% Cumulative Redeemable Preference shares of ₹ 100 each	672,000	672.00	672,000	672.00
	25,672,000	3,172.00	25,672,000	3,172.00
Issued				
Equity Shares of ₹ 10 each	21,051,556	2,105.16	19,891,556	1,989.16
0.1% Cumulative Redeemable Preference shares of ₹ 100 each	672,000	672.00	672,000	672.00
	21,723,556	2,777.16	20,563,556	2,661.16
Subscribed & Paid up				
Equity Shares of ₹ 10 each	14,522,290	1,452.23	13,362,290	1,336.23
0.1% Cumulative Redeemable Preference shares of ₹ 100 each	400,000	400.00	671,600	671.60
	14,922,290	1,852.23	14,033,890	2,007.83
Forfeited Shares :		177.30		177.30
Total	14,922,290	2,029.53	14,033,890	2,185.13

- (a) 80,32,267/- Equity shares of ₹ 10 each are allotted as fully paid up by way of Bonus shares by capitalisation of reserves.
- (b) 400,000 0.1% Cumulative Redeemable Preference shares of ₹ 100 each are allotted as fully paid up without payment being received in cash as per the scheme of restructuring package with IDBI.
- (c) Disclosure pursuant to Note no. 6(A)(d) of Part I of Schedule VI to the Companies Act, 1956

Particulars	Equity	Shares	Preference Shares		
	31.03.2012	31.03.2011	31.03.2012	31.03.2011	
Shares outstanding at the beginning of the year	13,362,290	13,362,290	671,600	671,600	
Shares Issued during the year	1,160,000	_	_	_	
Shares redeemed / bought back during the year	_	_	271,600	_	
Shares outstanding at the end of the year	14,522,290	13,362,290	400,000	671,600	

(d) Disclosure pursuant to Note no. 6(A)(g) of Part I of Schedule VI to the Companies Act, 1956 (if more than 5%)

Name of Shareholder	As at 31 M	arch, 2012	As at 31 March, 2011		
	No. of	% of	No. of	% of	
	Shares held	Holding	Shares held	Holding	
Smt. Satyabhama Bai	3023032	20.82%	2580832	19.31%	
Sri Paritosh Agarwal	1478472	10.18%	1258272	9.42%	
Sri L N Agarwal	1364516	9.40%	1164916	8.72%	
Master Vedanth Agarwal	1065356	7.34%	909506	6.81%	
Smt. Padmini Agarwal	971815	6.69%	829665	6.21%	



# Notes forming part of the Financial Statements (Contd.) as at 31st March, 2012 (Figures in ₹ Lakhs)

			Figures in₹ Lakhs,
Pa	rticulars	As at	As at
		31.03.2012	31.03.2011
N	ote 2 RESERVES & SURPLUS		
а.	Capital Redemption Reserve		
	At the commencement of the year	2.09	2.09
	Closing Balance	2.09	2.09
b.	Securities Premium Account		
	At the commencement of the year	5,404.51	5,404.51
	Add : on issue of Equity Shares	1,450.00	_
	Closing Balance	6,854.51	5,404.51
C.	Investment Allowance Reserve (Utilised)		
	At the commencement of the year	109.41	109.41
	Closing Balance	109.41	109.41
d.	Export Allowance Reserve		
	At the commencement of the year	2.67	2.67
	Closing Balance	2.67	2.67
e.	Preference Capital Redemption Reserve		
	At the commencement of the year	671.60	671.60
	Closing Balance	671.60	671.60
f.	Special capital incentive		
	At the commencement of the year	30.00	30.00
	Closing Balance	30.00	30.00
g.	General Reserve		
	At the commencement of the year	2,800.81	2,400.81
	(+) Current Year Transfer	300.00	400.00
	Closing Balance	3,100.81	2,800.81
h.	Surplus		
	At the commencement of the year	3,525.11	955.64
	Add : For the current year	2,830.55	3,480.61
	Less : Proposed Dividend on Equity Shares	363.06	200.43
	Proposed Dividend on Preference Shares	0.49	0.67
	Interim Dividend	_	133.62
	Corporate Dividend Tax	58.97	54.82
	Preference Capital Redemtion Reserve	-	121.60
	Transfer to General Reserve	300.00	400.00
	Closing Balance	5,633.14	3,525.11
	Total	16,404.23	12,546.20

(Figures in ₹ Lakhs)

Pa	ticulars	As at 31.03.2012	As at 31.03.2011
No	te 3 LONG TERM BORROWINGS	-	
SEC	URED	-	
A)			
(1)	Term loans		
	from banks (Under TUFS)		
	(a) IDBI Bank Ltd TUF Scheme-I	-	61.51
	(b) IDBI Bank Ltd 1	55.69	63.94
	(c) IDBI Bank Ltd 2	433.09	497.25
	(d) IDBI Bank Ltd TUF Scheme-II	3,764.00	4,966.50
	(e) IDBI Bank Ltd 3	47.85	55.22
	(f) IFCI Ltd II	-	_
	(g) State Bank of India - TUFS - I	1,685.00	2,167.00
	(h) State Bank of India - TUFS - II	2,526.00	3,249.00
	(i) State Bank of Mysore - TUFS	691.00	860.00
	(j) Andhra Bank	1,196.26	1,211.01
	(k) State Bank of Travancore	1,949.11	_
	(I) State Bank of Hyderabad - TUFS	1,478.02	-
(ii)	Foreign Currency Loans :	-	-
	(a) IDBI Bank Ltd ECB (USD 9 Million)	4,290.12	-
		18,116.14	13,131.43

#### Note

- 1. The Loans referred at (a) to (f), (h) to (i) above are secured by mortgage of (present & future) movable and immovable properties of the Company on first charge pari passu basis and guaranteed by two Directors of the Company in their personal capacities.
- 2. The Loan referred at (j) above is secured by mortgage of the fixed assets created by virtue of the said term loan for the present movable and immovable properties of the Company on first charge pari passu basis.
- 3. The Loan referred to in (g) above is secured by hypothecation of specified plant and machinery as per the scheme and guaranteed by two Directors of the Company.
- 4. The Loan referred to in (i)-(k) & (ii)-(a) are secured by pari passu first charge on the entire fixed assets (movable & immovable, present & future) of the Company & second pari passu charge on the current assets of the Company with existing term lenders, guaranteed by two Directors of the Company.
- 5. The Loan referred to in (i)-(l) is secured by pari passu first charge on the entire fixed assets (present & future) of the Company & second pari passu charge on the current assets of the Company with existing term lenders, guaranteed by two Directors of the Company.

#### Terms of Repayment:

Pa	rticulars	Sanction Date	Rate of Interest	Quarterly Instalments
а.	IDBI - TUF Scheme - 1	31.03.2004	13.00%	3
b.	IDBI-1	04.12.1997	10.25%	23
C.	IDBI-2	28.09.1995	10.25%	23
d.	IDBI Tuf Scheme -II	15.12.2005	9.88%	15
е	IDBI-3	28.09.1995	14.25%	23
f.	SBI-TUF Scheme-1	12.08.2005	14.25%	16
g.	SBI-TUF Scheme-II	25.01.2006	14.25%	16
h.	SBM-TUF Scheme	28.04.2006	15.25%	16
i.	Andhra Bank - TUF Scheme	04.09.2010	15.00%	27
j.	SBH under TUF Scheme	13.07.2011	15.00%	24
k.	SBT	22.06.2011	14.50%	35
l.	IDBI Bank (ECB)	12.07.2011	6 MONTH LIBOR +300	23
			BASIC POINTS	



(Figures in ₹ Lakhs)

As at	As at				
31.03.2012	31.03.2011				
12.19	7.97				
12.19	7.97				
2.00	2.00				
39.00	36.00				
109.00	274.00				
488.00	339.50				
638.00	651.50				
195.04	200.16				
195.04	200.16				
18,961.37	13,991.06				
	31.03.2012 12.19 12.19 2.00 39.00 109.00 488.00 638.00 195.04 195.04				

# The Salestax deferment liability amounting to ₹ 195.04 lakhs shown under unsecured loans above, is due for repayment as under

Year	Amount ₹ Lakhs	Repayment due on
1999-2000	29.88	01.04.2013
2000-2001	28.73	01.04.2014
2001-2002	22.28	01.04.2015
2002-2003	20.52	01.04.2016
2003-2004	7.85	01.04.2017
2004-2005	3.27	01.04.2018
2006-2007	5.14	01.04.2020
2007-2008	0.41	01.04.2021
2008-2009	19.56	01.04.2022
2009-2010	57.40	01.04.2023
Total	195.04	

(Figures in ₹ Lakhs)

		(Figures in C Lakins)
Particulars	As at	As at
	31.03.2012	31.03.2011
Note 4 LONG TERM PROVISIONS		
(a) Provision for employee benefits		
Gratuity (unfunded)	153.40	74.79
Leave Encashment (unfunded)	57.21	56.56
Total	210.61	131.35

(Figures in ₹ Lakhs)

	(Figures in ₹ Lakhs)	
Particulars	As at	As at
	31.03.2012	31.03.2011
Note 5 SHORT TERM BORROWINGS		
Secured		
(a) Loans repayable on demand from banks		
(I) State Bank of India		
Cash Credit	848.86	5,349.34
Packing Credit	1,912.69	2,069.20
SLC	500.00	400.00
STL	2,000.00	_
WCDL FCNRB	2,302.04	_
(II) State Bank of Hyderabad		
Cash Credit	322.44	876.97
Packing Credit	459.56	753.69
Packing Credit in Foreign Currency	298.70	_
SLC	300.00	300.08
STL	600.00	_
(III) State Bank of Mysore		
Cash Credit	59.50	1,195.12
STL	1,000.00	-
Packing Credit	303.19	-
(IV) IDBI Bank Ltd.		
Cash Credit	866.34	843.66
Packing Credit	-	500.00
STL	500.00	-
	12,273.32	12,288.06

All Working Capital loans are secured by hypothecation of stocks of raw materials, yarn, fabric, stock-in-process, stores and spares and book debts and by a second mortgage over the (present and future) movable & immovable properties of the Company on paripassu basis and further guaranteed by two Directors of the Company in their personal capacities.

	1	
(b) Other loans and advances		
Vehicle Hire Purchase Loan	22.29	20.54
from Kotak Mahindra Prime Limited		
	22.29	20.54
Unsecured		
(a) Loans and advances from related parties		
Fixed Deposits from related parties	17.25	222.50
	17.25	222.50
Total	12,312.86	12,531.10



(Figures in ₹ Lakhs)

		rigures in R. Lakns)
Particulars	As at 71.07.2012	As at
	31.03.2012	31.03.2011
Note 6 OTHER CURRENT LIABILITIES		
(a) Current maturities of long-term debt		
Term Loan under TUFS from Bank		
(a) IDBI Bank Ltd TUF Scheme-I	61.51	92.51
(b) IDBI Bank Ltd 1	8.25	8.25
(c) IDBI Bank Ltd 2	64.16	64.16
(d) IDBI Bank Ltd TUF Scheme-II	1,202.50	1,072.50
(e) IDBI Bank Ltd 3	7.36	7.36
(f) IFCI Ltd II	-	81.34
(g) State Bank of India - TUFS - I	482.00	321.75
(h) State Bank of India - TUFS - II	723.00	482.25
(i) State Bank of Mysore - TUFS	169.00	21.00
(j) Andhra Bank	212.72	53.18
(k) State Bank of Travancore	200.00	-
(I) State Bank of Hyderabad - TUFS	300.00	-
(ii) Foreign Currency Loans :		
(a) IDBI Bank Ltd ECB (USD 9 Million)	313.97	-
	3,744.47	2,204.30
(b) Interest accrued but not due on borrowings	138.48	126.31
(c) Unpaid dividends	10.21	10.78
(d) Creditors for Capital purchases	390.46	168.99
(e) Other payables	960.91	658.90
(f) Other payables - Statutory dues	98.47	106.82
(g) Advances received against sales	84.14	164.89
(h) Sales tax deferment payable	5.11	5.39
	1,687.78	1,242.08
Total	5,432.25	3,446.38
Note 7 SHORT TERM PROVISIONS		
(a) Provision for employee benefits		
Salary & Reimbursements	203.40	206.15
Contribution to PF & ESI	16.99	14.75
Gratuity (Funded)	24.00	_
Bonus Payable	150.87	148.07
(b) Others (Specify nature)		
Proposed Preference Shares dividend	0.49	0.67
Proposed Equity Shares dividend	363.06	200.43
Corporate Dividend Tax	58.98	32.63
Provision for Income Tax (Net)	171.07	98.35
Total	988.86	701.05

Note 8 FIXED ASSETS (Figures in ₹ Lakhs)

D:	Particulars Gross Block Accumulated Depreciation						Not F	Net Block			
	וונונטומוס	ļ				<del></del>					
		Balance	Additions	Disposals	As at	Balance I	Depreciation	On	Balance	Balance	Balance
		as at 1			31 March	as at 1	charge for	disposals	31 March	31 March	as at 1 april
		April 2011			2012	April 2011	the year		2012	2012	2011
a.	Tangible Assets										
	Land	318.19	64.49	_	382.68	-	-	-	_	382.68	318.19
	Buildings :										
	Factory Buildings	4,894.11	72.17		4,966.28	1,074.68	164.60		1,239.28	3,727.00	3,819.43
	Non–Factory Buildings	1,597.40	149.84		1,747.24	214.87	27.44		242.31	1,504.93	1,382.53
	Township	455.94	121.36		577.30	26.69	7.56		34.25	543.05	429.25
	Plant and Equipment:										
	Workshop Equipment	7.16	0.66		7.82	2.03	0.33		2.36	5.46	5.13
	Plant and Machinery	30,855.32	2,831.26	1,631.93	32,054.65	14,425.28	2,011.54	1,550.33	14,886.49	17,168.16	16,430.04
	Testing Equipment	315.86	6.74		322.60	94.65	14.91		109.56	213.04	221.21
	Electrical Installations	2,100.53	19.56		2,120.09	689.33	100.17		789.50	1,330.59	1,411.20
	Weighing Machines	26.89	0.83		27.72	13.89	1.15		15.04	12.68	13.00
	Water Works	176.86	278.88		455.74	26.90	13.96		40.86	414.88	149.96
	Furniture and Fixtures	217.52	24.78		242.30	122.02	19.59		141.61	100.69	95.50
	Vehicles	146.09	35.66	18.23	163.52	47.73	17.19	8.92	56.00	107.52	98.36
	Data Processing Equipment	108.10	6.36		114.46	74.42	9.94		84.36	30.10	33.68
	Total	41,219.97	3,612.59	1,650.16	43,182.40	16,812.49	2,388.38	1,559.25	17,641.62	25,540.78	24,407.48
b.	Intangible Assets										
	Computer software	35.60	22.59	_	58.19	19.69	6.36	-	26.05	32.14	15.91
	Total	35.60	22.59	-	58.19	19.69	6.36	-	26.05	32.14	15.91
c.	Capital Work In Progress	1,015.69	11,657.20	3,635.18	9,037.71	-	-	-	-	9,037.71	1,015.69
	Total	1,015.69	11,657.20	3,635.18	9,037.71	-	-	-	-	9,037.71	1,015.69
	Total (a+b+c)	42,271.26	15,292.38	5,285.34	52,278.30	16,832.18	2,394.74	1,559.25	17,667.67	34,610.63	25,439.08
	Less : Internal Transfers		3,635.18	3,635.18	-						
	Total	42,271.26	11,657.20	1,650.16	52,278.30	16,832.18	2,394.74	1,559.25	17,667.67	34,610.63	25,439.08
	Previous Year	38,190.61	4,130.77	50.12	42,271.26	14,674.67	2,204.54	47.04	16,832.18	25,439.08	23,515.94

(Figures in ₹ Lakhs)

Particulars	As at	As at
	31.03.2012	31.03.2011
Note 9 NON-CURRENT INVESTMENTS		
At Cost - Non-Trade - Unquoted :		
Investment in Subsidiary Company		
22,69,860 Equity shares @ ₹ 10/- each in	447.97	447.97
Suryakiran International Limited		
Total	447.97	447.97

(Aggregate amount of unquoted investments - ₹ 447.97 Lakhs)

50.92% Investment in Subsidiary Company, M/s. Suryakiran International Limited

Note 10 LONG TERM LOANS AND ADVANCES			
a.	Deposits Recoverable	269.31	209.82
	(Unsecured considered good)		
	(Telephone, APSEB Electricity, Coal Deposit & other deposits)		
b.	Security Deposit	0.11	0.11
	(Secured, considered good)		
	(NSC pledged as security for ₹ 1000/- with		
	Central Excise Dept. & ₹ 10,000/- with Sales Tax Dept.)		
		269.42	209.93



(Figures in ₹ Lakhs)

		(1.19 011 05 111 ( 20111115)
Particulars	As at	As at
	31.03.2012	31.03.2011
Note 11 CURRENT INVESTMENTS		
(At Cost - Traded - Quoted)		
(a) Investment in Equity instruments		
1,02,100 Equity Shares of ₹ 10/- each in Suryavanshi Spinning Mills Ltd.	105.19	105.19
Less : Provision for dimunition in the value of Investments	92.94	82.22
	12.25	22.97
(b) Investments in Mutual Funds		
SBI Mutual Fund	300.14	_
Total	312.39	22.97

(Aggregate market value of Quoted investments - ₹ 312.39 Lakhs (Previous Year ₹ 22.97 Lakhs)

N	ote 12 INVENTORIES		
(Va	alued and certified by the Management)		
а.	Raw Materials	4,088.70	6,531.90
	(Valued at cost on weighted average basis)		
b.	Stores and spares	1,449.74	960.29
	(Valued at cost on weighted average basis)		
C.	Finished goods	2,805.62	1,975.25
	(Valued at lower of cost or net realisable value basis)		
b.	Work-in-progress	1,998.82	2,503.34
	(Valued at lower of cost or net realisable value basis)		
g.	Others - Cotton & PV Waste (at realisable value)	13.39	15.26
	Total	10,356.27	11,986.04
De	etails of Raw Materials :		
Со	tton	3,507.38	5,002.02
Ya	rn	274.34	839.04
Ро	lyster Staple Fibre	226.61	646.62
Vis	scose Staple Fibre	80.37	44.22
То	tal	4,088.70	6,531.90

Note 13 TRADE RECEIVABLES		
Receivables for a period exceeding six months		
Unsecured, considered good	389.68	140.98
Unsecured, considered doubtful	60.27	60.27
Less: Provision for doubtful debts	-60.27	-60.27
	389.68	140.98
Receivables for a period less than six months		
Unsecured, considered good	10,055.23	7,498.48
	10,055.23	7,498.48
Total	10,444.91	7,639.46
Trade Receivable stated above include debts due by:		
Subsidiary Company	1,090.05	789.48
	1,090.05	789.48

(Figures in ₹ Lak		Figures in ₹ Lakhs)
Particulars	As at	As at
	31.03.2012	31.03.2011
Note 14 CASH AND CASH EQUIVALENTS		
a. Balances with Banks		
With Scheduled Banks	335.80	29.60
b. Cash on hand	17.85	20.94
c. Balance with Banks against Dividends payments	10.21	10.78
d. Balance with Banks against Margin Money / Guarantees	224.25	218.89
e. Fixed Deposits	12.11	689.95
f. Post office Savings Bank	0.01	0.01
Total:	600.23	970.17
Note 15 SHORT-TERM LOANS AND ADVANCES		
(Unsecured considered good)		
a. Advances for Capital purchases	703.29	656.80
(Plant & Machinery to be received in FY 2012-13)	703.27	0,0.00
b. Advances for purchases of Raw Material & Stores	490.54	1,511.33
c. Advances to Staff	28.64	27.18
d. Other Advances	1,236.93	736.93
<u> </u>	2,459.40	2,932.24
Disclosure pursuant to Note No. R (iv) of Part I of Schedule VI to the Companies Act, 1956		
Other officers of the Company *	18.87	20.15
	18.87	20.15
Note 16 OTHER CURRENT ASSETS		
TED Refund receivable	531.26	219.68
Interest subsidy receivable	298.23	620.53
Deposits recoverable	137.27	690.70
Claims/Other Receivable	1,381.14	1,161.59
Export Benefit Entitlement Receivable	388.31	633.23
Pre-paid expenses	125.90	39.62
Excise Duty Refund Receivable	45.16	207.29
Balance With Central Excise Department	2.93	12.37
Accrued interest	32.50	29.03
Miscellaneous Expenses	_	61.77
(To the extent not written off)		
	2,942.70	3,675.81



(Fiaures in ₹ Lakhs)

		(Figures in ₹ Lakns)		
Particulars	Current Year	Previous Year		
	31.03.2012	31.03.2011		
Note 17 SALE OF PRODUCTS				
Yarn	26,995.31	23,320.82		
Fabric	39,587.89	36,538.79		
Waste	455.31	547.73		
Total Sales :	67,038.51	60,407.34		
Less:				
Excise duty	165.39	313.36		
Total	66,873.12	60,093.98		
Note 18 OTHER INCOME				
Interest Income	51.85	36.81		
	51.85 0.58	36.81 0.09		
Interest Income				
Interest Income Dividend Income	0.58	0.09		
Interest Income Dividend Income Export Benefit entitlement	0.58 835.08	0.09 1,035.34		
Interest Income Dividend Income Export Benefit entitlement Excess provisions written back	0.58 835.08 35.38	0.09 1,035.34 0.85		
Interest Income Dividend Income Export Benefit entitlement Excess provisions written back Packing & Forwarding collection charges	0.58 835.08 35.38 12.92	0.09 1,035.34 0.85 18.43		
Interest Income Dividend Income Export Benefit entitlement Excess provisions written back Packing & Forwarding collection charges Scrap Sales	0.58 835.08 35.38 12.92	0.09 1,035.34 0.85 18.43 16.90		
Interest Income Dividend Income Export Benefit entitlement Excess provisions written back Packing & Forwarding collection charges Scrap Sales Profit on sale of Assets	0.58 835.08 35.38 12.92	0.09 1,035.34 0.85 18.43 16.90 18.13		

Particulars	Currer	Previous Year		
	31 Mar	ch 2012	31 March 2011	
Note 19 COST OF MATERIALS CONSUMED				
Opening Stock		6,531.89		3,061.41
Add : Purchases		39,939.02		38,954.31
		46,470.91		42,015.72
Less : Cost of Raw materials sold		-		56.30
Less : Closing Stock		4,088.70		6,531.89
Total Cost of materials consumed :		42,382.21		35,427.53
Imported and Indigeneous Raw Materials consumed:				
Indigeneous	99.67%	42,243.54	99.64%	35,301.07
Imported	0.33%	138.67	0.36%	126.46
Total:	100%	42,382.21	100%	35,427.53
Details of Raw Material Consumed :				
Cotton		15,469.31		12,938.85
Yarn		7,010.22		7,964.18
Polyster Staple Fibre		17,594.32		12,935.14
Viscose Staple Fibre		2,308.36		1,585.81
Grey Fabric		-		3.55
Total:		42,382.21		35,427.53

Particulars	Current Year Previous Year		
- di dicatara	31 March 2012	31 March 2011	
	52.101,2022	<b>32.101611.2022</b>	
Note 20	_		
CHANGES IN INVENTORIES OF FINISHED GOODS,			
WORK-IN-PROGRESS AND STOCK-IN-TRADE			
(INCREASE)/DECREASE IN STOCKS			
OPENING STOCKS:			
Yarn	570.23	674.83	
Fabric	1,405.02	1,858.23	
Work-in-process	2,503.34	2,105.29	
Cotton Waste	15.26	20.19	
	4,493.85	4,658.54	
CLOSING STOCKS:			
Yarn	742.91	570.23	
Fabric	2,062.71	1,405.02	
Work-in-process	1,998.82	2,503.34	
Cotton Waste	13.39	15.26	
	4,817.83	4,493.85	
(INCREASE)/DECREASE IN STOCKS	-323.98	164.69	
Note 21 EMPLOYEE BENEFITS EXPENSE  (a) Salaries and incentives	2,620.66	2,364.01	
(a) Salaries and incentives	2,620.66	2,364.01	
(b) Contributions to Provident Fund	158.96	128.42	
(c) Gratuity fund contributions	112.61	31.02	
(d) Contributions to Employee State Insurance	20.69	15.80	
(e) Staff welfare expenses	190.00	148.46	
Total	3,102.92	2,687.71	
Note 22 FINANCE COST			
Interest expense	2,705.22	2,063.37	
Other borrowing costs	120.79	262.92	
Net loss on foreign currency transactions & translation	154.95	0.12	
Total	2,980.96	2,326.41	
Note 23 DEPRECIATION AND AMORTISATION EXPENSE			
Depreciation	2,394.74	2,204.54	
Amortisation expense	61.77	87.91	
Total	2,456.51	2,292.45	



Dawkiestlawe	(Figures in ₹ Lakhs)  Current Year Previous Year				
Particulars		31 March 2012		31 March 2011	
	31 Marc	11 2012	21 Maici	12011	
Note 24 OTHER EXPENSES					
Stores & spare parts consumption:					
Consumable Stores	631.19		675.02		
Dyes and Chemicals	3,483.62		3,784.11		
Packing Material Consumed	487.52	4,602.33	437.10	4,896.23	
Power & Fuel :					
Electricity Charges	4,419.10		3,641.60		
Fuel Consumed	905.29	5,324.39	819.31	4,460.91	
Rent		7.48		7.90	
Security Charges		23.78		18.69	
Rates & Taxes		530.14		458.92	
Printing & Stationery		27.21		26.99	
Postage, Telegrams & Telephones		44.97		62.10	
Travelling & Conveyance		140.73		131.20	
Directors' Sitting fees & Travelling expenses		6.04		5.71	
Advertisements		12.42		15.05	
Expenses on Sales		843.21		894.18	
Commission on Sales		169.26		307.66	
Insurance		70.94		78.31	
Legal & Professional Charges		47.76		83.28	
Payments to auditors :					
As auditor:	1.69		1.66		
for taxation matters	0.56		0.55		
for Certification	1.53	3.78	1.01	3.22	
Repairs to : Buildings	68.13		46.63		
Machinery	790.70		759.34		
Other Assets	29.57	888.40	26.83	832.80	
Vehicle Maintenance		31.19		26.62	
Miscellaneous Expenses		286.71		296.31	
Donations		22.87		15.51	
Loss on sale of assets		29.08		0.17	
Bad debts and Debit Balances written off		1.06		2.26	
Investments written off		10.72		_	
Claims written off		_		34.33	
Other Manufacturing expenses		119.85		125.32	
Managerial remuneration		189.27		178.32	
Total		13,433.59		12,961.99	
Imported and Indigeneous Stores & spare parts consumption :					
Indigeneous	75.65%	3,481.57	78.01%	3,819.47	
Imported	24.35%	1,120.76	21.99%	1,076.77	
Total:	100%	4,602.33	100%	4,896.23	

Note 25  NOTES FORMING PART OF BALANCE SHEET AS AT 31ST MARCH, 2012  AND STATEMENT OF PROFIT AND LOSS FOR THE YEAR ENDED ON THAT DATE.  1. Contingent Liabilities not provided for  a) Contracts to be executed on capital accounts.  b) Against Foreign & Inland Letters of Credit  c) Against Bank Guarantees  763.37  129.67  d) Against Bills discounted  e) Demand from Central Excise Department in connection with the clearance of the goods disputed by the Company and allowed by the Commissioner  Appeals, Nagpur in Company's favour. However the department has preferred an appeal against the Commissioner's order.	Partic	ulars	As at 31.03.2012	As at 31.03.2011
NOTES FORMING PART OF BALANCE SHEET AS AT 31ST MARCH, 2012 AND STATEMENT OF PROFIT AND LOSS FOR THE YEAR ENDED ON THAT DATE.  1. Contingent Liabilities not provided for a) Contracts to be executed on capital accounts. 5557.80 11532.39 b) Against Foreign & Inland Letters of Credit 257.05 96.44 c) Against Bank Guarantees 763.37 129.67 d) Against Bills discounted 2308.17 4489.84 e) Demand from Central Excise Department in connection with the clearance of the goods disputed by the Company and allowed by the Commissioner Appeals, Nagpur in Company's favour. However the department has preferred an appeal against the Commissioner's order. f) Demand against Reversal of Excise duty on Finished goods and Cenvat 78.50 78.	Note	25	51.05.2012	J1.0J.2011
AND STATEMENT OF PROFIT AND LOSS FOR THE YEAR ENDED ON THAT DATE.  1. Contingent Liabilities not provided for  a) Contracts to be executed on capital accounts.  b) Against Foreign & Inland Letters of Credit  c) Against Bank Guarantees  763.37  129.67  d) Against Bills discounted  e) Demand from Central Excise Department in connection with the clearance of the goods disputed by the Company and allowed by the Commissioner  Appeals, Nagpur in Company's favour. However the department has preferred an appeal against the Commissioner's order.  f) Demand against Reversal of Excise duty on Finished goods and Cenvat  Credit involved in the stock of inputs while opting for the Central Excise  Notification No.30/2004. Company's appeal was allowed by Appellate  Commissioner of Customs & Central Excise, Nagpur. However, the Central Excise Department has filed an appeal against the above Order with CESTAT  g) Disputed demand from sales tax department on Input tax credit, Appeal remanded by Appellate Dy. Commissioner (CT). Pending for verification & orders with Dy./Asst. Commissioner (CT), Begumpet Division, Hyderabad  h) Disputed demand from sales tax department on subjecting the turnover of unit at Maharashtra to tax along with the turnover of Andhra Pradesh and set off.The company has filed appeal before STAT(A.P),Hyderabad against				
1. Contingent Liabilities not provided for a) Contracts to be executed on capital accounts. 5557.80 11532.39 b) Against Foreign & Inland Letters of Credit 257.05 96.44 c) Against Bank Guarantees 763.37 129.67 d) Against Bills discounted 2308.17 4489.84 e) Demand from Central Excise Department in connection with the clearance of the goods disputed by the Company and allowed by the Commissioner Appeals, Nagpur in Company's favour. However the department has preferred an appeal against the Commissioner's order. f) Demand against Reversal of Excise duty on Finished goods and Cenvat Credit involved in the stock of inputs while opting for the Central Excise Notification No.30/2004. Company's appeal was allowed by Appellate Commissioner of Customs & Central Excise, Nagpur. However, the Central Excise Department has filed an appeal against the above Order with CESTAT g) Disputed demand from sales tax department on Input tax credit, Appeal remanded by Appellate Dy. Commissioner (CT). Pending for verification & orders with Dy./Asst. Commissioner (CT), Begumpet Division, Hyderabad h) Disputed demand from sales tax department on subjecting the turnover of unit at Maharashtra to tax along with the turnover of Andhra Pradesh and set off.The company has filed appeal before STAT(A.P),Hyderabad against				
a) Contracts to be executed on capital accounts.  b) Against Foreign & Inland Letters of Credit  c) Against Bank Guarantees  d) Against Bills discounted  e) Demand from Central Excise Department in connection with the clearance of the goods disputed by the Company and allowed by the Commissioner Appeals, Nagpur in Company's favour. However the department has preferred an appeal against the Commissioner's order.  f) Demand against Reversal of Excise duty on Finished goods and Cenvat Credit involved in the stock of inputs while opting for the Central Excise Notification No.30/2004. Company's appeal was allowed by Appellate Commissioner of Customs & Central Excise, Nagpur. However, the Central Excise Department has filed an appeal against the above Order with CESTAT  g) Disputed demand from sales tax department on Input tax credit, Appeal remanded by Appellate Dy. Commissioner (CT). Pending for verification & orders with Dy./Asst. Commissioner (CT), Begumpet Division, Hyderabad  h) Disputed demand from sales tax department on subjecting the turnover of unit at Maharashtra to tax along with the turnover of Andhra Pradesh and set off.The company has filed appeal before STAT(A.P),Hyderabad against				
b) Against Foreign & Inland Letters of Credit c) Against Bank Guarantees 763.37 129.67 d) Against Bills discounted 2308.17 2308.17 4489.84 e) Demand from Central Excise Department in connection with the clearance of the goods disputed by the Company and allowed by the Commissioner Appeals, Nagpur in Company's favour. However the department has preferred an appeal against the Commissioner's order. f) Demand against Reversal of Excise duty on Finished goods and Cenvat Credit involved in the stock of inputs while opting for the Central Excise Notification No.30/2004. Company's appeal was allowed by Appellate Commissioner of Customs & Central Excise, Nagpur. However, the Central Excise Department has filed an appeal against the above Order with CESTAT g) Disputed demand from sales tax department on Input tax credit, Appeal remanded by Appellate Dy. Commissioner (CT). Pending for verification & orders with Dy./Asst. Commissioner (CT), Begumpet Division, Hyderabad h) Disputed demand from sales tax department on subjecting the turnover of unit at Maharashtra to tax along with the turnover of Andhra Pradesh and set off.The company has filed appeal before STAT(A.P),Hyderabad against		·	5557.00	11572.70
c) Against Bank Guarantees 763.37 129.67 d) Against Bills discounted 2308.17 4489.84 e) Demand from Central Excise Department in connection with the clearance of the goods disputed by the Company and allowed by the Commissioner Appeals, Nagpur in Company's favour. However the department has preferred an appeal against the Commissioner's order. f) Demand against Reversal of Excise duty on Finished goods and Cenvat Credit involved in the stock of inputs while opting for the Central Excise Notification No.30/2004. Company's appeal was allowed by Appellate Commissioner of Customs & Central Excise, Nagpur. However, the Central Excise Department has filed an appeal against the above Order with CESTAT g) Disputed demand from sales tax department on Input tax credit, Appeal remanded by Appellate Dy. Commissioner (CT). Pending for verification & orders with Dy./Asst. Commissioner (CT), Begumpet Division, Hyderabad h) Disputed demand from sales tax department on subjecting the turnover of unit at Maharashtra to tax along with the turnover of Andhra Pradesh and set off.The company has filed appeal before STAT(A.P),Hyderabad against	- /			
d) Against Bills discounted e) Demand from Central Excise Department in connection with the clearance of the goods disputed by the Company and allowed by the Commissioner Appeals, Nagpur in Company's favour. However the department has preferred an appeal against the Commissioner's order.  f) Demand against Reversal of Excise duty on Finished goods and Cenvat Credit involved in the stock of inputs while opting for the Central Excise Notification No.30/2004. Company's appeal was allowed by Appellate Commissioner of Customs & Central Excise, Nagpur. However, the Central Excise Department has filed an appeal against the above Order with CESTAT g) Disputed demand from sales tax department on Input tax credit, Appeal remanded by Appellate Dy. Commissioner (CT). Pending for verification & orders with Dy./Asst. Commissioner (CT), Begumpet Division, Hyderabad h) Disputed demand from sales tax department on subjecting the turnover of unit at Maharashtra to tax along with the turnover of Andhra Pradesh and set off.The company has filed appeal before STAT(A.P),Hyderabad against				
e) Demand from Central Excise Department in connection with the clearance of the goods disputed by the Company and allowed by the Commissioner Appeals, Nagpur in Company's favour. However the department has preferred an appeal against the Commissioner's order.  f) Demand against Reversal of Excise duty on Finished goods and Cenvat Credit involved in the stock of inputs while opting for the Central Excise Notification No.30/2004. Company's appeal was allowed by Appellate Commissioner of Customs & Central Excise, Nagpur. However, the Central Excise Department has filed an appeal against the above Order with CESTAT  g) Disputed demand from sales tax department on Input tax credit, Appeal remanded by Appellate Dy. Commissioner (CT). Pending for verification & orders with Dy./Asst. Commissioner (CT), Begumpet Division, Hyderabad  h) Disputed demand from sales tax department on subjecting the turnover of unit at Maharashtra to tax along with the turnover of Andhra Pradesh and set off.The company has filed appeal before STAT(A.P),Hyderabad against				
the goods disputed by the Company and allowed by the Commissioner Appeals, Nagpur in Company's favour. However the department has preferred an appeal against the Commissioner's order.  f) Demand against Reversal of Excise duty on Finished goods and Cenvat Credit involved in the stock of inputs while opting for the Central Excise Notification No.30/2004. Company's appeal was allowed by Appellate Commissioner of Customs & Central Excise, Nagpur. However, the Central Excise Department has filed an appeal against the above Order with CESTAT  g) Disputed demand from sales tax department on Input tax credit, Appeal remanded by Appellate Dy. Commissioner (CT). Pending for verification & orders with Dy./Asst. Commissioner (CT), Begumpet Division, Hyderabad  h) Disputed demand from sales tax department on subjecting the turnover of unit at Maharashtra to tax along with the turnover of Andhra Pradesh and set off.The company has filed appeal before STAT(A.P),Hyderabad against			2308.17	4489.84
Appeals, Nagpur in Company's favour. However the department has preferred an appeal against the Commissioner's order.  f) Demand against Reversal of Excise duty on Finished goods and Cenvat Credit involved in the stock of inputs while opting for the Central Excise Notification No.30/2004. Company's appeal was allowed by Appellate Commissioner of Customs & Central Excise, Nagpur. However, the Central Excise Department has filed an appeal against the above Order with CESTAT  g) Disputed demand from sales tax department on Input tax credit, Appeal remanded by Appellate Dy. Commissioner (CT). Pending for verification & orders with Dy./Asst. Commissioner (CT), Begumpet Division, Hyderabad  h) Disputed demand from sales tax department on subjecting the turnover of unit at Maharashtra to tax along with the turnover of Andhra Pradesh and set off.The company has filed appeal before STAT(A.P),Hyderabad against	e)	Demand from Central Excise Department in connection with the clearance of	78.50	78.50
has preferred an appeal against the Commissioner's order.  f) Demand against Reversal of Excise duty on Finished goods and Cenvat  Credit involved in the stock of inputs while opting for the Central Excise  Notification No.30/2004. Company's appeal was allowed by Appellate  Commissioner of Customs & Central Excise, Nagpur. However,  the Central Excise Department has filed  an appeal against the above Order with CESTAT  g) Disputed demand from sales tax department on Input tax credit,  Appeal remanded by Appellate Dy. Commissioner (CT). Pending  for verification & orders with Dy./Asst. Commissioner (CT),  Begumpet Division, Hyderabad  h) Disputed demand from sales tax department on subjecting the turnover  of unit at Maharashtra to tax along with the turnover of Andhra Pradesh and  set off.The company has filed appeal before STAT(A.P),Hyderabad against		the goods disputed by the Company and allowed by the Commissioner		
f) Demand against Reversal of Excise duty on Finished goods and Cenvat Credit involved in the stock of inputs while opting for the Central Excise Notification No.30/2004. Company's appeal was allowed by Appellate Commissioner of Customs & Central Excise, Nagpur. However, the Central Excise Department has filed an appeal against the above Order with CESTAT  g) Disputed demand from sales tax department on Input tax credit, Appeal remanded by Appellate Dy. Commissioner (CT). Pending for verification & orders with Dy./Asst. Commissioner (CT), Begumpet Division, Hyderabad  h) Disputed demand from sales tax department on subjecting the turnover of unit at Maharashtra to tax along with the turnover of Andhra Pradesh and set off.The company has filed appeal before STAT(A.P),Hyderabad against		Appeals, Nagpur in Company's favour. However the department		
Credit involved in the stock of inputs while opting for the Central Excise Notification No.30/2004. Company's appeal was allowed by Appellate Commissioner of Customs & Central Excise, Nagpur. However, the Central Excise Department has filed an appeal against the above Order with CESTAT  g) Disputed demand from sales tax department on Input tax credit, Appeal remanded by Appellate Dy. Commissioner (CT). Pending for verification & orders with Dy./Asst. Commissioner (CT), Begumpet Division, Hyderabad  h) Disputed demand from sales tax department on subjecting the turnover of unit at Maharashtra to tax along with the turnover of Andhra Pradesh and set off.The company has filed appeal before STAT(A.P),Hyderabad against		has preferred an appeal against the Commissioner's order.		
Notification No.30/2004. Company's appeal was allowed by Appellate Commissioner of Customs & Central Excise, Nagpur. However, the Central Excise Department has filed an appeal against the above Order with CESTAT  g) Disputed demand from sales tax department on Input tax credit, Appeal remanded by Appellate Dy. Commissioner (CT). Pending for verification & orders with Dy./Asst. Commissioner (CT), Begumpet Division, Hyderabad  h) Disputed demand from sales tax department on subjecting the turnover of unit at Maharashtra to tax along with the turnover of Andhra Pradesh and set off.The company has filed appeal before STAT(A.P),Hyderabad against	f)	Demand against Reversal of Excise duty on Finished goods and Cenvat	32.89	32.89
Commissioner of Customs & Central Excise, Nagpur. However, the Central Excise Department has filed an appeal against the above Order with CESTAT  g) Disputed demand from sales tax department on Input tax credit, Appeal remanded by Appellate Dy. Commissioner (CT). Pending for verification & orders with Dy./Asst. Commissioner (CT), Begumpet Division, Hyderabad  h) Disputed demand from sales tax department on subjecting the turnover of unit at Maharashtra to tax along with the turnover of Andhra Pradesh and set off.The company has filed appeal before STAT(A.P),Hyderabad against		Credit involved in the stock of inputs while opting for the Central Excise		
Commissioner of Customs & Central Excise, Nagpur. However, the Central Excise Department has filed an appeal against the above Order with CESTAT  g) Disputed demand from sales tax department on Input tax credit, Appeal remanded by Appellate Dy. Commissioner (CT). Pending for verification & orders with Dy./Asst. Commissioner (CT), Begumpet Division, Hyderabad  h) Disputed demand from sales tax department on subjecting the turnover of unit at Maharashtra to tax along with the turnover of Andhra Pradesh and set off.The company has filed appeal before STAT(A.P),Hyderabad against		· · · · · · ·		
the Central Excise Department has filed an appeal against the above Order with CESTAT  g) Disputed demand from sales tax department on Input tax credit, Appeal remanded by Appellate Dy. Commissioner (CT). Pending for verification & orders with Dy./Asst. Commissioner (CT), Begumpet Division, Hyderabad  h) Disputed demand from sales tax department on subjecting the turnover of unit at Maharashtra to tax along with the turnover of Andhra Pradesh and set off.The company has filed appeal before STAT(A.P),Hyderabad against				
an appeal against the above Order with CESTAT  g) Disputed demand from sales tax department on Input tax credit, Appeal remanded by Appellate Dy. Commissioner (CT). Pending for verification & orders with Dy./Asst. Commissioner (CT), Begumpet Division, Hyderabad  h) Disputed demand from sales tax department on subjecting the turnover of unit at Maharashtra to tax along with the turnover of Andhra Pradesh and set off.The company has filed appeal before STAT(A.P),Hyderabad against		<u>.                                    </u>		
g) Disputed demand from sales tax department on Input tax credit, Appeal remanded by Appellate Dy. Commissioner (CT). Pending for verification & orders with Dy./Asst. Commissioner (CT), Begumpet Division, Hyderabad h) Disputed demand from sales tax department on subjecting the turnover of unit at Maharashtra to tax along with the turnover of Andhra Pradesh and set off.The company has filed appeal before STAT(A.P),Hyderabad against		·		
Appeal remanded by Appellate Dy. Commissioner (CT). Pending for verification & orders with Dy./Asst. Commissioner (CT), Begumpet Division, Hyderabad  h) Disputed demand from sales tax department on subjecting the turnover of unit at Maharashtra to tax along with the turnover of Andhra Pradesh and set off.The company has filed appeal before STAT(A.P),Hyderabad against	σ)		58.74	58.74
for verification & orders with Dy./Asst. Commissioner (CT), Begumpet Division, Hyderabad  h) Disputed demand from sales tax department on subjecting the turnover of unit at Maharashtra to tax along with the turnover of Andhra Pradesh and set off.The company has filed appeal before STAT(A.P),Hyderabad against	6/	· · · · · · · · · · · · · · · · · · ·	50.74	50.74
Begumpet Division, Hyderabad  h) Disputed demand from sales tax department on subjecting the turnover of unit at Maharashtra to tax along with the turnover of Andhra Pradesh and set off.The company has filed appeal before STAT(A.P),Hyderabad against				
h) Disputed demand from sales tax department on subjecting the turnover of unit at Maharashtra to tax along with the turnover of Andhra Pradesh and set off.The company has filed appeal before STAT(A.P),Hyderabad against				
of unit at Maharashtra to tax along with the turnover of Andhra Pradesh and set off.The company has filed appeal before STAT(A.P),Hyderabad against	b\			
set off.The company has filed appeal before STAT(A.P),Hyderabad against	n)	, , , , , , , , , , , , , , , , , , ,		
the revised demand issued by the DC(CT), Begumpet Division, Hyderabad. 28.82 28.82		· · · · · · · · · · · · · · · · · · ·		
		the revised demand issued by the DC(CT), Begumpet Division, Hyderabad.	28.82	28.82

- 2. The legal proceedings againt M/s.Rajvir Industries Ltd., for the recovery of the balance outstanding in the books of the compnay of ₹ 236.93 lakhs (Previous year ₹ 236.93 lakhs) are pending.
- 3. Claim against the company not acknowledged as debts:

  M/s Rajvir Industries Limited has filed a suit against the company claiming export incentives allegedly due to them amounting to ₹ 295.70 Lakhs relating to export performance of erstwhile Mahabubnagar Unit of the periods prior to demerger. The Company has been advised that the claim is not admissible and is taking adequate steps to resist the claim.
- 4. Three cases have been filed against the Company for amounts totaling to ₹ 1348 lakhs in respect of three cheques allegedly issued by the company. These claims are being resisted on the plea that these cheques have been misused and in the absence of any legally enforceable debt or liability the company has been advised that the complaints are not maintainable and no liability is likely to arise.
- 5. Rajvir Industries Ltd., has filed an application before the Hon,ble High court of Andhra Pradesh for modification of the Order of the High Court in the scheme of arrangement for transfer of the liability of ₹ 1000 lakhs to the company. The application has been dismissed with costs by the High Court and the applicant has preferred an appeal before the High Court which is pending.
- 6. An order has been received from the office of DGFT Hyderabad for alleged violation of Target plus scheme to recover ₹ 3807 lakhs including interest and penalties. Apart from this a penalty of ₹ 25 lakhs each on CMD and MD and ₹ 5 lakhs on some other Directors of the company has been imposed. The High Court of Andhra Pradesh has granted an interim stay on the dismissal of the appeal by the Company. The Company in compliance with the orders of the High Court has paid ₹ 500 lakhs to DGFT, Hyderabad. (The Company has already paid ₹ 500 lakhs to DRI in the same matter). A show cause notice on the same issue was issued by DRI. The Company has been advised that no liability is likely to arise under the notice as the allegations are unfounded and the company is taking adequate steps to defend itself.



Pa	rticulars	Current Year 31.03.2012	Previous Year 31.03.2011
No	ote 25 (Contd.)		
7.	Expenditure in Foreign Currency during the year on account of :		
	i) Interest	77.18	0.00
	ii) Commission on Export Sales	80.26	102.92
	iii) Foreign Travel (Excluding tickets purchased in India)	19.32	13.46
	iv) Foreign Technical & Consultancy services	20.34	23.95
	v) Others	13.80	0.00
		210.90	140.33
8.	Value of Imports calculated on CIF basis in respect of :		
	i) Plant and Machinery - Imported (CIF Value)	2672.69	878.22
	ii) Rawmaterials (CIF Value)	23.64	108.14
	iii) Stores and Spares (CIF Value)	1169.72	1113.63
		3866.05	2099.99
9.	Earnings in Foreign Exchange		
	FOB Value of Exports	10964.36	13963.05
10	. Composition of Net Deferred Tax Liability		
	DEFERRED TAX LIABILITIES		
	Depreciation	2565.29	2363.66
	Deferred Revenue Expenses	0.00	14.28
		2565.29	2377.94
	DEFERRED TAX ASSETS		
	Provision for Doubtful Debts & Others	19.55	20.02
	Provision for Gratuity	57.56	0.00
		77.11	20.02
	Deferred Tax Liability (Net)	2488.18	2357.92

11. Information about business segments

/		_		
(Fiaures	110	ナ	I alpha	
II IUUI ES	IIII	`	LUKIISI	

Particulars	Current Year	Previous Year
	31.03.2012	31.03.2011
1. SEGMENT REVENUE		
Spinning	26876.37	23063.17
Denim	39996.75	37030.81
Total	66873.12	60093.98
2. SEGMENT RESULTS		
Spinning	1269.60	3370.50
Denim	5522.16	4043.61
Total	6791.76	7414.11
3. INTEREST	2980.96	2326.41
4. PROFIT / LOSS BEFORE TAX	3810.80	5087.70
5. OTHER INFORMATION SEGMENT ASSETS		
Spinning	17538.67	19329.09
Denim	33944.18	32735.14
Power Project & others	10961.07	1197.67
Total	62443.92	53261.90
6. SEGMENT LIABILITIES		
Spinning	2397.21	1793.41
Denim	3767.34	4916.47
Power Project & others	333.61	9.69
Total	6498.16	6719.57
7. CAPITAL EXPENDITURE		
Spinning	313.42	2278.97
Denim	3257.28	675.72
Power Project & others	64.48	211.52
Total	3635.18	3166.21
8. DEPRECIATION & AMORTISATION EXPENSE		
Spinning	697.12	568.98
Denim	1759.39	1723.47
Total	2456.51	2292.45



### 12. Related Party Disclosure

Related party disclosure as required by AS-18 "Related party disclosure" are given under:

### a) Transactions during the year

Name of the Party	Relationship	Nature of	Current Year	Previous Year
		Transaction	31.03.2012	31.03.2011
Shri L N Agarwal	Key Management	a) Remuneration	62.43	57.77
Chairman & Managing Director		b) Interest (Gross)	1.61	2.24
		c) Commission	24.00	21.10
Shri P K Agarwal	Key Management	a) Remuneration	54.76	55.70
Managing Director		b) Interest (Gross)	0.91	1.60
		c) Commission	21.00	21.36
Shri L N Agarwal (HUF)	Key Management	b) Interest (Gross)	1.68	1.31
Shri H L Ralhan	Key Management	a) Remuneration	27.07	22.38
Director				
Smt Sathyabhamabai	Wife of Shri L N Agarwal	a) Interest (Gross)	10.76	20.98
Smt Padmini Agarwal	Wife of Shri P K Agarwal	a) Interest (Gross)	5.61	11.90
Kum Aparna Agarwal	Daughter of Shri P K Agarwal	a) Interest (Gross)	5.91	3.87
Master Vedanth Agarwal	Son of Shri P K Agarwal	a) Interest (Gross)	4.98	4.93
M/s Suryalata Spinning Mills Ltd	Enterprise in which the	a) Purchase of R.M.	23.08	28.60
	relatives of Key Management	b) Sale of R.M.	23.08	0.00
	personnel are interested			
M/s Suryakiran International Ltd.,	Subsidiary	a) Sale of Fabric	1500.48	1258.70
		b) Sale of DEPB Lic.	7.46	7.61
		c) Purch. of FMS Lic	9.28	-
M/s Suryajyothi Spinning Mills Ltd	Enterprise in which the	a) Sale of Yarn	96.75	0.39
	relatives of Key Management	b) Sale of Fabric	-	0.18
	personnel are interested	c) Purchase of Fabric	-	271.59
		d) Sale of RM	49.33	-
		e) Purchase of RM	49.33	-
M/s Suryavanshi Spinning Mills Ltd	Enterprise in which the	a) Sale of PSF	-	0.45
	relatives of Key Management			
	personnel are interested			
M/s Suryavanshi Industries Ltd	Enterprise in which the	a) Cotton Purchases	208.13	389.19
	relatives of Key Management			
	personnel are interested			
M/s. Jayman Dealers Pvt Ltd.	Enterprise in which the	a) Claim of Fabric	-	8.50
	relatives of Key Management	b) Interest (Gross)	4.96	-
	personnel are interested	c) Rent	0.60	-
M/s.SVP Distributors Pvt. Ltd.	Enterprise in which the	a) Interest (Gross)	22.90	19.88
	relatives of Key Management			
	personnel are interested			

Note 25 (Contd.)

12	Palatad	Darty	Disclosure	(Contd)
IZ.	Related	Party	Disclosure	(Corita.)

Name of the Party	Relationship Nature of		(Figures in ₹ Lo Current Year Previous Y		
Name of the Farty	Retationship	Transaction	31.03.2012	31.03.2011	
		Hallsaction	31.03.2012	31.03.2011	
b) Payable as at 31.03.2012					
Shri L N Agarwal	Key Management	a) Remuneration (Net)	4.70	2.50	
Chairman & Managing Director	ney management	b) Interest (net)	0.33	0.75	
Chairman o Managing Director		c) Unsecured Loan	37.00	21.00	
		d) Commission	16.58	21.10	
Shri P K Agarwal	Key Management	a) Remuneration (Net)	4.40	2.35	
Managing Director	inely riunegement	b) Interest (net)	0.02	0.54	
		c) Unsecured Loan	2.00	15.00	
		d) Commission	14.51	21.36	
Shri L N Agarwal (HUF)	Key Management	a) Interest (net)	0.33	0.45	
		b) Deposits	38.50	20.50	
Shri H L Ralhan	Key Management	Remuneration (Net)	1.42	1.30	
Director					
Smt Sathyabhamabai	Wife of Shri L N Agarwal	a) Interest (net)	0.18	7.04	
		b) Deposits	22.00	196.75	
Smt Padmini Agarwal	Wife of Shri P K Agarwal	a) Interest (net)	0.10	4.06	
		b) Deposits	10.00	160.50	
Kum Aparna Agarwal	Daughter of Shri P K Agarwal	a) Interest (net)	6.62	1.31	
		b) Deposits	55.75	44.75	
Master Vedanth Agarwal	Son of Shri P K Agarwal	a) Interest (net)	-	1.67	
		b) Deposits	-	74.00	
M/s. Jayman Dealers Pvt Ltd.	Enterprise in which the	a) Interest (net)	4.46	-	
	relatives of Key Management	b) Rent	0.60	-	
	personnel are interested	c) Deposits	48.00	-	
S. V. P. Distributors Pvt Ltd.	Enterprise in which the	a) Interest (net)	20.61	17.89	
	relatives of Key Management	b) Deposits	440.00	339.50	
	personnel are interested				
M/s Suryavanshi Industries Ltd.	Enterprise in which the	a) Purchase of RM	32.36	-	
	relatives of Key Management				
	personnel are interested				
c) Receivable as at 31-03-2012					
M/s Suryakiran International Ltd.,	Subsidiary Company	Sale of Fabric	1340.49	977.96	
		and others			
M/s Suryavanshi Industries Ltd	Enterprise in which the	Sale of Raw Material	0.00	10.81	
	relatives of Key Management				
	personnel are interested				
M/s. Jayman Dealers Pvt Ltd.	Enterprise in which the	Claim of Fabric	0.00	8.50	
	relatives of Key Management				
	personnel are interested				



Note 25 (Contd.)

#### 13. Employee Benefits: Gratuity

Consequent to the adoption of Accounting Standard on Employees Benefits (AS-15) (Revised 2005) issued by the Institute of Chartered Accountants of India, the following disclosures have been made as required by the Standard for Actuarial valuation of Gratuity

(Figures in ₹ Lakhs)

		(rigules ill C Lukiis,
Particulars	As at	As at
	31.03.2012	31.03.2011
Table showing changes in present value of obligations	As on 31/03/2012	As on 31/03/2011
Present value of obligations as at beginning of year	181.33	1,131.70
Interest cost	14.51	10.53
Current Service Cost	27.98	22.50
Benefits Paid	(16.35)	(8.38)
Actuarial gain / (Loss) on obligations	57.70	24.98
Present value of obligations as at end of year	265.17	181.33
2. Table showing changes in the fair value of plan assets	As on 31/03/2012	As on 31/03/2011
Fair value of plan assets at beginning of year	81.28	41.90
Expected return on plan assets	6.84	4.77
Contributions	6.00	42.99
Benefits Paid	(16.35)	(8.38)
Actuarial gain / (Loss) on Plan assets	Nil	Nil
Fair value of plan assets at the end of year	77.77	81.28
3. Table showing fair value of plan assets	As on 31/03/2012	As on 31/03/2011
Fair value of plan assets at beginning of year	81.28	41.90
Actual return on plan assets	6.84	4.77
Contributions	6.00	42.99
Benefits Paid	(16.35)	(8.38)
Fair value of plan assets at the end of year	77.77	81.28
Funded status	187.40	(100.05)
Excess of Actual over estimated return on plan assets	Nil	Nil
(Actual rate of return = Estimated rate of return as		
ARD falls on 31st March)		
4. Assumptions	As on 31/03/2012	As on 31/03/2011
Discount rate	8%	8%
Salary Escalation	4%	4%

### Employee Benefits: Actuarial valuation of Leave encashment

Consequent to the adoption of Accounting Standard on Employees Benefits (AS-15) (Revised 2005) issued by the Institute of Chartered Accountants of India, the following disclosures have been made as required by the Standard for Actuarial valuation of Leave encashment.

Profit & Loss Account (Figures in ₹ Lakhs)

		( )
Particulars	2011-12	2010-11
Current Service cost	0.19	5.71
Interest Cost on benefit obligation	4.53	2.99
Expected return on plan assets	Nil	Nil
Net Actuarial (gain). Loss recognised in the year	18.28	26.46
Past service cost	Nil	Nil
Net Benefit expense	23.00	35.16
Actual return on Plan assets		
Balance Sheet		
Details of provision for Leave		
Change in the present value of the defined benefit obligation are as follows:		
Opening defined benefit obligation	56.56	37.41
Interest Cost	4.53	2.99
Current Service cost	0.19	5.71

Note 25 (Contd.)

Profit & Loss Account (Contd.)		(Figures in ₹ Lakhs)
Particulars	2011-12	2010-11
Benefits Paid	(22.35)	(16.01)
Actuarial (gains) / losses on obligation	18.28	26.46
Closing defined benefit obligation	57.21	56.56
The principal assumptions used in determining leave and post employment medical benefit		
Obligations for the company's plans are shown below :		
Assumptions	%	%
Salary Rise	4	4
Discount rate	8	8
Attrition Rate	1	1

### 14. Basic Earnings per share as per Accounting Standard No. 20

(Figures in ₹ Lakhs)

Particulars	Current Year	Previous year
Profit after Tax	2830.55	3480.61
Less : Dividend on Preferance Share Capital with dividend tax there on	0.57	0.79
	2829.98	3479.83
Weighted average Number of Equity Shares	133.75	133.62
Diluted Number of Equity Shares	145.22	133.62
Basic Earnings per share	21.16	26.04
Diluted Earnings per share	19.49	26.04

- **15.** Pursuant to Scheme of restructuring package of Term Loans the Company has alloted 0.1% Cumulative Redeemable Preference Shares of ₹ 100/- each on 28th October, 2002 to IDBI and IFCI. Out of which the company has redeemed ₹ 271.60 Lakhs on 31.07.2011 to IFCI & the balance of ₹ 400 Lakhs to be redeemed to IDBI before May,2012.
- **16.** In the opinion of the Board, the current assets and loans & advances have a value on realisation in the ordinary course of business atleast equal to the amount at which they are stated.
- 17. Vide Notification No.30/09.07.2004 of the Central Excise Department we can opt for zero rate of duty by not taking Cenvat credit on Inputs and vide Tariff rate (Previous year under Notification No.29/09.07.2004) of Central Excise Department option can be exercised for payment of duty on Final products by taking credit on inputs and capital items. Accordingly in case of Denim Fabric and Cotton yarn the Company has opted for Zero rate of duty and not availed Cenvat credit on the purchase of inputs and capital items, where as in case of polyster / viscose / blended yarn we have taken cenvat credit on part of the rawmaterial which are used for production of polyster / viscose / blended yarn meant for export, and cleared the material for export on payment of duty.
- 18. There was a major fire accident in spinning department of denim division at Ramtek, Nagapur district, Maharashtra state during January, 2008, in which the Building, Plant & Machinery, Electrical Installations and stocks were totally damaged. The factory was fully insured under reinstatement policy for fixed assets and under declaration policy for stocks. The Company's Insurance claim is processed and settled partly. The Company received an amount of ₹ 2609 lakhs from the Insurance Company including salvage. The part claim of ₹ 490 lakhs which is still to be settled by the Insurance Company is shown under Claims receivable.
- **19.** The company has given corporate guarantee to its subsidary M/s SuryaKiran International Limited, to the extent of ₹ 500 Lakhs.
- 20. Consequent to the Notification under the Companies Act, 1956, the financial statements for the year ended 31st March,2012 are prepared under Revised Schedule VI accordingly. The Previous year's figures also have been reclassified to conform to this year's classification.

#### Note 26 SIGNIFICANT ACCOUNTING POLICIES

#### 1. Accounting Convention:

The financial statements are prepared under historical cost convention and on accrual basis in accordance with the generally accepted accounting principles.



### Note 26 SIGNIFICANT ACCOUNTING POLICIES (Contd.)

#### 2 Fixed Assets:

Fixed Assets are stated at cost net of depreciation provided in the statements. Cost of acquisition of Fixed Assets is inclusive of all direct and indirect expenditure up to the date of commercial use. Depreciation is provided on straight line method in accordance with the rates prescribed under Schedule XIV of the Companies Act, 1956

#### 3 Inventories:

Rawmaterial and Stores and Spares valued at cost on weighted average basis. Stock-in-process and Finished Goods are valued at lower of cost or net realisable value.

The Excise Duty payable on finished / Saleable goods is accounted for on clearence of goods from the factory premises.

#### 4. Investments:

Investments are stated at cost and diminution in the value, which is permanent in nature, is provided for.

#### 5. Contingent Liabilities and Provisions:

All Contingent liabilities are indicated by way of a note and will be paid / provided on crystalisation.

#### 6. Retirement Benefits:

Provident Fund contribution is charged to the Profit and Loss Account as and when the contributions are due In respect of Gratuity, the Company has covered the gratuity liability by obtaining the group gratuity policy. The premium charged by Life Insurance Corporation of India is paid as stipulated and charged to Profit and Loss Account. Leave encashment provision is made as per actuarial valuation.

#### 7. Foreign Exchange Transactions:

- a) Export Sales are intially accounted at the exchange rate prevailing on the date of documentation/invoicing and the same is adjusted with the difference in the rate of exchange arising on actual receipt of proceeds in foreign exchange.
- b) Earnings in foreign currency other than export sales are accounted for at the rate of conversion on the date of realisation.
- c) Imports of material / capital equipment are accounted at the rates at which the actual payments are made.
- d) Assets and liabilities arising out of foreign exchange transactions are translated at the rates of exchange ruling on the date of Balance Sheet and are suitably adjusted to the appropriate Revenue/Capital account.

#### 8. Impairment of Assets

An asset is treated as impaired when the carrying cost of asset exceeds its recoverable value. An impairment loss is charged to Profit and Loss Account in the year in which an asset is identified as impaired. The impairment loss recognised in prior accounting periods, is reversed if there has been a change in the estimate of recoverable amount.

### 9. Sales:

Sales represents the amount receivable for goods sold including excise duty and VAT/CST thereon. Incentives on export sales are recognised as income on accrual basis.

### 10. Provision for taxation:

Provision for taxation for the year is based on tax liability computed in accordance with relevant tax rates and tax laws as at the Balance Sheet date. Provision for deferred tax is made for all timing differences arising between taxable income and accounting income at rates that have been enacted or substantively enacted as at the Balance Sheet date. Deferred tax assets are recognised only if there is a reasonable certainity that they will be realised and are reviewed for the appropriateness of their respective carrying value at each Balance Sheet date.

per Our Report of even date

for **Brahmayya & Co** Chartered Accountants

Firm Registration No. 000513S

For and on behalf of the Board

L. N. Agarwal

Chairman & Managing Director

K. S. Rao Partner

Membership No.15850

Place: Hyderabad Date: 17.05.2012 P. S. Subramanyam
Vice President (Finance)

E.V.S.V. Sarma Company Secretary P. K. Agarwal Managing Director

Navrang Lal Tibrewal

Director

# Cash Flow Statement for the year ended 31st March, 2012

/		~		\
(Fiaures	1 m	7	101	vhcl
II IUUI ES	IIII	\	LUI	(11)

		(Higures III \ Lukiis)
Particulars	Current Year	Previous Year
	31.03.2012	31.03.2011
A. CASH FLOW FROM OPERATING ACTIVITIES		
NET: PROFIT /(LOSS) BEFORE TAX	3810.80	5087.70
Adjustment for		
Add: Depreciation & Amortisation expense	2456.51	2292.45
Finance costs	2980.96	2326.41
Debit balance written off	1.06	2.26
Loss on sale of assets	29.09	0.17
Dimunition / (Increase) in Value of Current investments	10.72	-1.89
	9289.14	9707.10
Less: Interest Income	51.85	36.81
: Excess provision written back	35.38	0.85
Profit on sale of assets	-	18.13
	87.23	55.79
Operating profit before working capital changes	9201.91	9651.31
Adjustment for changes in :		
Decrease / (Increase) in Inventories	1629.77	-3010.80
(Increase) in Trade Receivables	-2771.12	-2113.08
(Increase)/Decrease in Long Term Loans and advances	-59.49	190.06
(Increase)/Decrease in Short Term Loans and advances	472.84	-1531.97
(Increase)/Decrease in Other Current Assets	674.81	-1324.08
Increase/(Decrease) in Trade & other payables	-494.79	1387.21
Cash generated from Operations	8653.93	3248.65
Income tax (Net)	-777.28	-1043.44
Net cash generated from operating activites (A)	7876.65	2205.21
B. CASH FLOW FROM INVESTING ACTIVITIES:		
Sale of fixed assets	61.82	21.04
Interest received	48.37	30.57
Acquisition of fixed assets	-11657.20	-4130.77
Purchase of Current investments	-300.13	0.00
Net cash used in Investing activites (B)	-11847.14	-4079.15



### Cash Flow Statement (Contd.) as at 31st March, 2012

(Figures in ₹ Lakhs)

Particulars	Current Year	Previous Year
	31.03.2012	31.03.2011
C. CASH FLOW FROM FINANCING ACTIVITES		
Increase in Share capital and Share premium	1566.00	0.00
Redemption of Preference Share Capital	-271.60	0.00
Share Warrant Application Money (appropriated)/received	-783.00	783.00
Proceeds from Term Loans	8729.19	1264.18
(Decrease)/Increase in bank borrowings	-14.74	4625.34
Proceeds from Hire purchase loan	26.51	25.93
Proceeds from other unsecured borrowings	609.50	270.75
Repayment of Term Loan	-2204.30	-1220.57
Repayment of Hire Purchase loan	-20.54	-9.61
Repayment of other unsecured borrowings	-833.37	-489.75
Finance costs paid	-2968.80	-2286.66
Dividend paid	-201.68	-264.20
Dividend Distribution Tax paid	-32.62	-44.50
Net cash generated in Financing Activities (C)	3600.55	2653.91
Net (Decrease)/Increase in cash and cash equivalents (A+B+C)	-369.94	779.97
Cash/Cash Equivalents at the Beginning of the year	970.17	190.20
Cash/Cash Equivalents at the end of the period	600.23	970.17

The notes referred to above, form an integral part of these financial statements.

per Our Report of even date

for **Brahmayya** & **Co** *Chartered Accountants* 

Firm Registration No. 000513S

K. S. Rao Partner

Membership No.15850

Place: Hyderabad Date: 17.05.2012 P. S. Subramanyam
Vice President (Finance)

E.V.S.V. Sarma
Company Secretary

For and on behalf of the Board

L. N. Agarwal

Chairman & Managing Director

P. K. Agarwal Managing Director

Navrang Lal Tibrewal

Director

# Statement pursuant to section 212 of the Companies Act., 1956 relating to Subsidiaries

1	Name of the Cubaidian.	Compliant International Ital
	Name of the Subsidiary	Suryakiran International Ltd
2	Financial year of the Subsidiary ended on	31st March 2012
3	Shares of the Subsidiary held by the Company on the above date:	
	a) Number of shares	22,69,860
	Face Value	Equity shares of ₹10 each
	b) Extent of Holding	50.92%
4	Net aggregate amount of profits/(losses) of the Subsidiary for the above	
	financial year so far as they concern members of the Company	
	a) dealt with in the accounts of the Company	
	for the year ended 31st March, 2012	NIL
	b) not dealt with in the accounts of the Company	
	for the year ended 31st March 2012	₹22.86 Lakhs
5	Net aggregate amount of profits / (losses) for previous years of the	
	Subsidiary, since it became a subsidiary so far as they concern	
	members of the Company	
	a) Dealt with in the accounts of the Company	
	for the year ended 31st March 2011	NIL
	b) Not dealt with in the accounts of the Company	
	for the year ended 31st March 2011	₹ (169.90) Lakhs
6	Change in the interest of the Company in the subsidiary between the	
	end of the financial year of the subsidiary and that of the Company.	NIL
7	Material changes between the end of the financial year of the Subsidiary	
	and end of the financial year of the Company in respect of the Subsidiary's	
	fixed assets, investments, lending and borrowing for the purpose other	
	than meeting their current liabilities.	NIL
8	Remarks	NIL

For and on behalf of the Board

L. N. Agarwal

Chairman & Managing Director

P. S. Subramanyam

Vice President (Finance)

P. K. Agarwal

Managing Director

Place : Hyderabad Date : 17.05.2012 E.V.S.V. Sarma

Company Secretary

Navrang Lal Tibrewal

Director



### Consolidated Auditors' Report

To

The Board of Directors of

SURYALAKSHMI COTTON MILLS LIMITED, SECUNDERABAD.

On the consolidated financial statements of Suryalakshmi Cotton Mills Limited and its subsidiary, Suryakiran International Limited.

We have examined the attached Consolidated Balance Sheet of Suryalakshmi Cotton Mills Limited and its subsidiary Suryakiran International Limited as at 31st March, 2012, the Consolidated Statement of Profit and Loss and the Consolidated Cash Flow statement for the year ended on that date, annexed thereto.

These Consolidated Financial Statements are the responsibility of Suryalakshmi Cotton Mills Limited's management. Our responsibility is to express an opinion on these Consolidated Financial Statements based on our audit. We have conducted our audit in accordance withauditing standards generally accepted in India. Those Standards require that we plan and perform the audit to obtain reasonable assurance about whether the financial statements are prepared, in all material respects, in accordance with an identified financial reporting framework and are free of material misstatement. An audit includes examining, on a test basis, evidence supporting the amounts and disclosures in the financial statements. An audit also includes assessing the accounting principles used and significant estimates made by management, as well as evaluating the overall financial statement presentation. We believe that our audit provides a reasonable basis for our opinion.

We report that the Consolidated Financial Statements have been prepared by the Company in accordance with the requirements of Accounting Standard (AS) 21, Consolidated Financial Statements, issued by the Institute of Chartered Accountants of India and on the basis of the separate audited financial statements of Suryalakshmi Cotton Mills Limited and Suryakiran International Limited, included in the Consolidated Financial Statements.

On the basis of the information and explanations given to us and on consideration of the separate Audit Reports on individual audited financial statements of Suryalakshmi Cotton Mills Limited and its subsidiary, we are of opinion that:

- a) the Consolidated Balance Sheet gives a true and fair view of the consolidated state of affairs of Suryalakshmi Cotton Mills Limited and its subsidiary as at 31st March, 2012;
- the Consolidated Statement of Profit and Loss gives a true and fair view of the consolidated results of operations of Suryalakshmi Cotton Mills Limited and its subsidiary for the year ended on that date; and
- c) the Consolidated Cash Flow Statement gives a true and fair view of the consolidated cash flows of Suryalakshmi Cotton Mills Limited and its subsidiary for the year ended on that date.

for BRAHMAYYA & CO.

Chartered Accountants. Firm Registration No.000513S

K. S. Rao

Place: Hyderabad

Partner

Date: May 17, 2012 Membership No. 15850

# Consolidated Balance Sheet as at 31st March, 2012

(Figures in ₹ Lakhs)

No.   31.03.2012   31.03.2011	Particulars	Note	As at	As at
Share capital         1         2,229,53         2,385,13           Reserves and surplus         2         16,257,19         12,376,30           Money received against share warrants         —         783,00           Minority Interest         2A         293,67         271,63           Non-current liabilities         —         15,368,78           Defered tax liabilities (Net)         2,488,18         2,557,92           Long-term provisions         4         230,61         14,060           Current liabilities         22,909,37         17,867,30           Current liabilities         2         22,909,37         17,867,30           Current liabilities         5         12,410,60         12,901,43           Tarde payables         3,803,91         4,867,29         14,867,29         17,267,30         17,267,30         17,267,30         17,267,30         17,272,27         17,265,30         17,272,24,30,30         17,265,30         17,273,23         17,265,30         17,273,23         17,273,23         17,273,23         17,273,23         17,273,23         17,273,23         17,273,23         17,273,23         17,273,23         18,272,27,273,23         18,272,27,273,23         18,272,27,273,23         18,272,27,273,23         11,272,273,23         18,272,273,23		No.	31.03.2012	31.03.2011
Share capital         1         2,229,53         2,385,13           Reserves and surplus         2         16,257,19         12,376,30           Money received against share warrants         -         7,83,00           Minority Interest         2A         293,67         271,63           Minor-current liabilities         -         27,09,58         15,368,78           Deferred borrowings         3         20,190,58         15,368,78           Deferred tax liabilities (Net)         2,488,18         2,357,92           Long-term provisions         4         230,61         140,60           Current liabilities         -         22,909,37         17,867,30           Current liabilities         5         12,410,60         12,901,43           Trade payables         5         12,410,60         12,901,43           Trade payables         3,803,91         4,867,29           Other current liabilities         6         5,824,64         3,899,96           Short-term provisions         7         1,026,39         737,23           Total         6         5,824,64         3,899,96           Short-term provisions         7         1,026,39         737,23           Tixed assets         8	EQUITY AND LIABILITIES			
Reserves and surplus         2         16,257.19         12,376.30           Money received against share warrants         -         783.00           Minority Interest         2A         293.67         271.63           Non-current liabilities         -         15,548.43           Long-term borrowings         3         20,190.58         15,368.78           Deferred tax liabilities (Net)         2,488.18         2,357.92           Long-term provisions         4         230.61         140.60           Current liabilities         -         22,909.37         17,867.30           Current liabilities         5         12,410.60         12,901.43           Trade payables         5         12,410.60         12,901.43           Trade payables         5         12,410.60         12,901.43           Trade payables         6         5,824.64         3,899.96           Short-term provisions         7         1,026.39         737.23           Short-term provisions	Shareholders' funds			
Money received against share warrants         —         783.00           Minority Interest         2A         293.67         271.63           Non-current liabilities         2         293.67         271.63           Long-term borrowings         3         20,190.58         15,368.78         26,488.18         2,357.92           Long-term provisions         4         230.61         140.60         22,909.37         17,867.30           Current liabilities         22,909.37         17,867.30         20,143         3,803.91         4,867.29 <td>Share capital</td> <td>1</td> <td>2,229.53</td> <td>2,385.13</td>	Share capital	1	2,229.53	2,385.13
Minority Interest   2A   293.67   271.63   271.63   293.67   271.63   271.63   293.67   271.63   271.63   293.67   271.63   271.63   293.67   271.63   271	Reserves and surplus	2	16,257.19	12,376.30
Minority Interest         2A         293.67         271.63           Non-current liabilities         3         20,190.58         15,368.78           Deferred tax liabilities (Net)         2,488.18         2,357.92           Long-term provisions         4         230.61         140.60           Current liabilities           Short-term borrowings         5         12,410.60         12,901.43           Trade payables         3,803.91         4,867.29           Other current liabilities         6         5,824.64         3,899.96           Short-term provisions         7         1,026.39         737.23           Short-term provisions         7         1,026.39         737.23           Total         64,755.30         56,089.27           ASSETS         8         7         1,026.39         737.23           ASSETS         8         8         8         9         2,7760.17         26,730.91         1,015.69         1,015.69         1,015.69         1,015.69         1,015.69         1,015.69         1,015.69         1,015.69         1,015.69         1,015.69         1,015.69         1,015.69         1,015.69         1,015.69         1,015.69         1,015.69         1,015.69         1,015.69	Money received against share warrants		-	783.00
Non-current liabilities			18,486.72	15,544.43
Deferred tax liabilities (Net)	Minority Interest	2A	293.67	271.63
Deferred tax liabilities (Net)         2,488.18         2,357.92           Long-term provisions         4         230.61         140.60           Current liabilities         22,909.37         17,867.30           Short-term borrowings         5         12,410.60         12,901.43           Trade payables         3,803.91         4,867.29           Other current liabilities         6         5,824.64         3,899.96           Short-term provisions         7         1,026.39         737.23           Total         64,755.30         56,089.27           ASSETS           Non-current assets         8           (i) Tangible assets         8           (i) Tangible assets         39.00         15,91           (ii) Intangible assets         39.00         15,91           (iii) Capital work-in-progress         9,037.71         1,015.69           Long-term loans and advances         9         280.73         219.63           Other non-current assets         10         142.56         171.31           Current assets         11         312.38         2.297           Inventories         12         11,536.10         13,291.48           Trade receivables         13	Non-current liabilities			
Long-term provisions         4         23.061         140.00           Current liabilities         Current liabilities           Short-term borrowings         5         12,410.60         12,901.43           Trade payables         3,803.91         4,867.29           Other current liabilities         6         5,824.64         3,899.96           Short-term provisions         7         1,026.39         737.23           Total         64,755.30         56,089.27           ASSETS         8         8           Fixed assets         8         8           (i) Tangible assets         8         27,760.17         26,730.91           (ii) Intangible assets         39.00         15.91           (iii) Capital work-in-progress         9,037.71         1,015.69           Long-term loans and advances         9         280.73         219.63           Other non-current assets         10         142.56         171.31           Current investments         11         312.38         2.97           Inventories         11         312.38         2.97           Inventories         13         9,740.01         7,016.15           Cash and cash equivalents         14         616	Long-term borrowings	3	20,190.58	15,368.78
Current liabilities         22,999.37         17,867.30           Current liabilities         5         12,410.60         12,901.43           Trade payables         3,803.91         4,867.29           Other current liabilities         6         5,824.64         3,899.96           Short-term provisions         7         1,026.39         737.23           Cay,065.54         22,405.91           Total         64,755.30         56,089.27           ASSETS           Non-current assets         8           (i) Tangible assets         8           (ii) Tangible assets         27,760.17         26,730.91           (iii) Capital work-in-progress         8         9,037.71         1,015.69           Long-term loans and advances         9         280.73         219.63           Other non-current assets         10         142.56         171.31           Current assets         1         37,260.17         28,153.45           Current investments         11         312.38         22.97           Inventories         12         11,536.10         13,291.48           Trade receivables         13         9,740.01         7,016.15	Deferred tax liabilities (Net)		2,488.18	2,357.92
Current liabilities         Short-term borrowings         5         12,410.60         12,901.43           Trade payables         3,803.91         4,867.29           Other current liabilities         6         5,824.64         3,899.96           Short-term provisions         7         1,026.39         737.23           Total         64,755.30         56,089.27           ASSETS           Non-current assets         8           Fixed assets         8           (i) Tangible assets         27,760.17         26,730.91           (ii) Intangible assets         39.00         15.91           (iii) Capital work-in-progress         9,037.71         1,015.69           Long-term loans and advances         9         280.73         219.63           Other non-current assets         10         142.56         171.31           Current assets         11         312.38         22.97           Inventories         12         11,536.10         13,291.48           Trade receivables         13         9,740.01         7,016.15           Cash and cash equivalents         14         616.39         983.13           Short-term loans and advances         15         2,236.76         2,773.98	Long-term provisions	4	230.61	140.60
Short-term borrowings         5         12,410.60         12,901.43           Trade payables         3,803.91         4,867.29           Other current liabilities         6         5,824.64         3,899.96           Short-term provisions         7         1,026.39         737.23           Total         64,755.30         56,089.27           Non-current assets         8           Fixed assets         8           (i) Tangible assets         27,760.17         26,730.91           (ii) Intangible assets         39.00         15.91           (iii) Capital work-in-progress         9,037.71         1,015.69           Long-term loans and advances         9         280.73         219.63           Other non-current assets         10         142.56         171.31           Current investments         11         312.38         22.97           Inventories         12         11,536.10         13,291.48           Trade receivables         13         9,740.01         7,016.15           Cash and cash equivalents         14         616.39         983.13           Short-term loans and advances         15         2,236.76         2,773.98           Other current assets			22,909.37	17,867.30
Trade payables         3,803.91         4,867.29           Other current liabilities         6         5,824.64         3,899.96           Short-term provisions         7         1,026.39         737.23           23,065.54         22,405.91           Total         64,755.30         56,089.27           Non-current assets           Fixed assets         8	Current liabilities			
Other current liabilities         6         5,824.64         3,899.96           Short-term provisions         7         1,026.39         737.23           23,065.54         22,405.91           Total         64,755.30         56,089.27           ASSETS           Non-current assets           Fixed assets         8           (i) Tangible assets         27,760.17         26,730.91           (ii) Intangible assets         39.00         15.91           (iii) Capital work-in-progress         9,037.71         1,015.69           Long-term loans and advances         9         280.73         219.63           Other non-current assets         10         142.56         171.31           Current assets         11         312.38         22.97           Inventories         11         312.38         22.97           Inventories         12         11,536.10         13,291.48           Trade receivables         13         9,740.01         7,016.15           Cash and cash equivalents         14         616.39         983.13           Short-term loans and advances         15         2,236.76         2,773.98           Other current assets         16	Short-term borrowings	5	12,410.60	12,901.43
Short-term provisions         7         1,026.39         737.23           Total         64,755.30         56,089.27           ASSETS         8         Section of Section	Trade payables		3,803.91	4,867.29
Total         23,065.54         22,405.91           ASSETS         64,755.30         56,089.27           Non-current assets         8         Section of the proof	Other current liabilities	6	5,824.64	3,899.96
Total         64,755.30         56,089.27           ASSETS         Non-current assets         Secondary           Fixed assets         8         Contract of the contract of	Short-term provisions	7	1,026.39	737.23
ASSETS         Non-current assets       8         Fixed assets       8         (i) Tangible assets       27,760.17       26,730.91         (iii) Intangible assets       39.00       15.91         (iiii) Capital work-in-progress       9,037.71       1,015.69         Long-term loans and advances       9       280.73       219.63         Other non-current assets       10       142.56       171.31         Current assets       2       37,260.17       28,153.45         Current investments       11       312.38       22.97         Inventories       12       11,536.10       13,291.48         Trade receivables       13       9,740.01       7,016.15         Cash and cash equivalents       14       616.39       983.13         Short-term loans and advances       15       2,236.76       2,773.98         Other current assets       16       3,053.49       3,848.10         27,495.13       27,935.82			23,065.54	22,405.91
Non-current assets         8           Fixed assets         27,760.17         26,730.91           (ii) Tangible assets         39.00         15.91           (iii) Intangible assets         9,037.71         1,015.69           Long-term loans and advances         9         280.73         219.63           Other non-current assets         10         142.56         171.31           Current assets         0         37,260.17         28,153.45           Current investments         11         312.38         22.97           Inventories         12         11,536.10         13,291.48           Trade receivables         13         9,740.01         7,016.15           Cash and cash equivalents         14         616.39         983.13           Short-term loans and advances         15         2,236.76         2,773.98           Other current assets         16         3,053.49         3,848.10	Total		64,755.30	56,089.27
Fixed assets       8         (i) Tangible assets       27,760.17       26,730.91         (ii) Intangible assets       39.00       15.91         (iii) Capital work-in-progress       9,037.71       1,015.69         Long-term loans and advances       9       280.73       219.63         Other non-current assets       10       142.56       171.31         Current assets         Current investments       11       312.38       22.97         Inventories       12       11,536.10       13,291.48         Trade receivables       13       9,740.01       7,016.15         Cash and cash equivalents       14       616.39       983.13         Short-term loans and advances       15       2,236.76       2,773.98         Other current assets       16       3,053.49       3,848.10         27,495.13       27,495.13       27,935.82	ASSETS			
(i) Tangible assets       27,760.17       26,730.91         (ii) Intangible assets       39.00       15.91         (iii) Capital work-in-progress       9,037.71       1,015.69         Long-term loans and advances       9       280.73       219.63         Other non-current assets       10       142.56       171.31         Current assets         Current investments       11       312.38       22.97         Inventories       12       11,536.10       13,291.48         Trade receivables       13       9,740.01       7,016.15         Cash and cash equivalents       14       616.39       983.13         Short-term loans and advances       15       2,236.76       2,773.98         Other current assets       16       3,053.49       3,848.10         27,495.13       27,935.82	Non-current assets			
(ii) Intangible assets       39.00       15.91         (iii) Capital work-in-progress       9,037.71       1,015.69         Long-term loans and advances       9       280.73       219.63         Other non-current assets       10       142.56       171.31         Current assets         Current investments       11       312.38       22.97         Inventories       12       11,536.10       13,291.48         Trade receivables       13       9,740.01       7,016.15         Cash and cash equivalents       14       616.39       983.13         Short-term loans and advances       15       2,236.76       2,773.98         Other current assets       16       3,053.49       3,848.10         27,495.13       27,935.82	Fixed assets	8		
(iii) Capital work-in-progress       9,037.71       1,015.69         Long-term loans and advances       9       280.73       219.63         Other non-current assets       10       142.56       171.31         Current assets         Current investments         Inventories       11       312.38       22.97         Inventories       12       11,536.10       13,291.48         Trade receivables       13       9,740.01       7,016.15         Cash and cash equivalents       14       616.39       983.13         Short-term loans and advances       15       2,236.76       2,773.98         Other current assets       16       3,053.49       3,848.10         27,495.13       27,935.82	(i) Tangible assets		27,760.17	26,730.91
Long-term loans and advances       9       280.73       219.63         Other non-current assets       10       142.56       171.31         37,260.17       28,153.45         Current assets         Current investments       11       312.38       22.97         Inventories       12       11,536.10       13,291.48         Trade receivables       13       9,740.01       7,016.15         Cash and cash equivalents       14       616.39       983.13         Short-term loans and advances       15       2,236.76       2,773.98         Other current assets       16       3,053.49       3,848.10         27,495.13       27,935.82			39.00	15.91
Other non-current assets         10         142.56         171.31           Current assets         37,260.17         28,153.45           Current investments         11         312.38         22.97           Inventories         12         11,536.10         13,291.48           Trade receivables         13         9,740.01         7,016.15           Cash and cash equivalents         14         616.39         983.13           Short-term loans and advances         15         2,236.76         2,773.98           Other current assets         16         3,053.49         3,848.10           27,495.13         27,935.82	(iii) Capital work-in-progress		9,037.71	1,015.69
Current assets     37,260.17     28,153.45       Current investments     11     312.38     22.97       Inventories     12     11,536.10     13,291.48       Trade receivables     13     9,740.01     7,016.15       Cash and cash equivalents     14     616.39     983.13       Short-term loans and advances     15     2,236.76     2,773.98       Other current assets     16     3,053.49     3,848.10       27,495.13     27,935.82	Long-term loans and advances	9	280.73	219.63
Current assets         11         312.38         22.97           Inventories         12         11,536.10         13,291.48           Trade receivables         13         9,740.01         7,016.15           Cash and cash equivalents         14         616.39         983.13           Short-term loans and advances         15         2,236.76         2,773.98           Other current assets         16         3,053.49         3,848.10           27,495.13         27,935.82	Other non-current assets	10	142.56	171.31
Current investments         11         312.38         22.97           Inventories         12         11,536.10         13,291.48           Trade receivables         13         9,740.01         7,016.15           Cash and cash equivalents         14         616.39         983.13           Short-term loans and advances         15         2,236.76         2,773.98           Other current assets         16         3,053.49         3,848.10           27,495.13         27,935.82			37,260.17	28,153.45
Inventories         12         11,536.10         13,291.48           Trade receivables         13         9,740.01         7,016.15           Cash and cash equivalents         14         616.39         983.13           Short-term loans and advances         15         2,236.76         2,773.98           Other current assets         16         3,053.49         3,848.10           27,495.13         27,935.82	Current assets			
Trade receivables       13       9,740.01       7,016.15         Cash and cash equivalents       14       616.39       983.13         Short-term loans and advances       15       2,236.76       2,773.98         Other current assets       16       3,053.49       3,848.10         27,495.13       27,935.82	Current investments	11	312.38	22.97
Cash and cash equivalents       14       616.39       983.13         Short-term loans and advances       15       2,236.76       2,773.98         Other current assets       16       3,053.49       3,848.10         27,495.13       27,935.82	Inventories	12	11,536.10	13,291.48
Short-term loans and advances         15         2,236.76         2,773.98           Other current assets         16         3,053.49         3,848.10           27,495.13         27,935.82	Trade receivables	13	9,740.01	7,016.15
Other current assets         16         3,053.49         3,848.10           27,495.13         27,935.82	Cash and cash equivalents	14	616.39	983.13
27,495.13 27,935.82	Short-term loans and advances	15	2,236.76	2,773.98
	Other current assets	16	3,053.49	
Total 64,755.30 56,089.27				
	Total		64,755.30	56,089.27

The notes referred to above, form an integral part of these financial statements.

per Our Report of even date

for **Brahmayya** & **Co** *Chartered Accountants* 

Firm Registration No. 000513S

P. S. Subramanyam
Vice President (Finance)

P. K. Agarwal Managing Director

L. N. Agarwal

For and on behalf of the Board

Chairman & Managing Director

Partner
Membership No.15850

Place : Hyderabad Date : 17.05.2012

K. S. Rao

E.V.S.V. Sarma Company Secretary Navrang Lal Tibrewal

Director



Consolidated Statement of Profit and Loss for the year ended 31st March, 2012
(Figures in ₹ Lakhs)

		(Figures in ₹ Lakhs,		
Particulars	Note	Current Year	Previous Year	
	No.	31.03.2012	31.03.2011	
Revenue from operations	17	69,140.75	61,708.22	
Other income	18	1,061.57	1,315.33	
Total Revenue		70,202.32	63,023.55	
Expenses:				
Cost of materials consumed	19	42,446.09	35,508.87	
Purchases of Stock-in-Trade		_	321.92	
Changes in inventories of finished goods,	20	-248.48	-340.23	
work-in-progress and Stock-in-Trade				
Employee benefits expense	21	3,787.19	3,248.80	
Finance costs	22	3,166.89	2,495.30	
Depreciation and amortization expense	23	2,596.11	2,429.33	
Other expenses	24	14,598.81	14,203.96	
Total expenses		66,346.61	57,867.95	
Profit before tax		3,855.71	5,155.60	
Tax expense:				
(1) Current tax		850.00	1,025.00	
(2) For earlier years		_	111.93	
(3) Deferred tax		130.25	470.16	
Sub-Total - Tax expense :		980.25	1,607.09	
Profit for the period, after tax		2,875.46	3,548.51	
Less : Minority Interest		22.04	33.32	
Net Profit after taxes & minority interest		2,853.42	3,515.19	
Earnings per equity share:				
(1) Basic		21.33	26.30	
(2) Diluted		19.64	26.30	

The notes referred to above, form an integral part of these financial statements.

per Our Report of even date

for Brahmayya & Co **Chartered Accountants** 

Firm Registration No. 000513S

L. N. Agarwal

Chairman & Managing Director

For and on behalf of the Board

K. S. Rao Partner

Membership No.15850

Place: Hyderabad Date: 17.05.2012 P. S. Subramanyam Vice President (Finance)

E.V.S.V. Sarma Company Secretary P. K. Agarwal Managing Director

Navrang Lal Tibrewal Director

(Figures in ₹ Lakhs)

Particulars	As at 31 M	arch, 2012	2012 As at 31 March, 2011		
	Number	₹	Number	₹	
Note 1 SHARE CAPITAL					
Authorised					
Equity Shares of ₹ 10 each	25,000,000	2,500.00	25,000,000	2,500.00	
0.1% Cumulative Redeemable Preference shares of ₹ 100 each	672,000	672.00	672,000	672.00	
5% Non-cumulative Redeemable Preference shares of ₹ 100 each	200,000	200.00	200,000	200.00	
	25,872,000	3,372.00	25,872,000	3,372.00	
Issued					
Equity Shares of ₹ 10 each	21,051,556	2,105.16	19,891,556	1,989.16	
0.1% Cumulative Redeemable Preference shares of ₹ 100 each	672,000	672.00	672,000	672.00	
5% Non-cumulative Redeemable Preference shares of ₹ 100 each	200,000	200.00	200,000	200.00	
	21,923,556	2,977.16	20,763,556	2,861.16	
Subscribed & Paid up					
Equity Shares of ₹ 10 each	14,522,290	1,452.23	13,362,290	1,336.23	
0.1% Cumulative Redeemable Preference shares of ₹ 100 each	400,000	400.00	671,600	671.60	
5% Non-cumulative Redeemable Preference shares of ₹ 100 each	200,000	200.00	200,000	200.00	
	15,122,290	2,052.23	14,233,890	2,207.83	
Forfeited Shares :		177.30		177.30	
Total	15,122,290	2,229.53	14,233,890	2,385.13	

- (a) 80,32,267/- Equity shares of ₹ 10 each are allotted as fully paid up by way of Bonus shares by capitalisation of reserves.
- (b) 400,000 0.1% Cumulative Redeemable Preference shares of ₹ 100 each are allotted as fully paid up without payment being received in cash as per the scheme of restructuring package with IDBI.
- (c) 200,000 5% Non-Cumulative Redeemable Preference shares of ₹ 100 each are allotted as fully paid up.
- (d) Disclosure pursuant to Note no. 6(A)(d) of Part I of Schedule VI to the Companies Act, 1956.

Particulars	Equity Shares		0.1% Cum. Red.		5% Non-0	Cum. Red.		
		Preference Shares Preferen		Preference Shares		Preference Shares		ce Shares
	31.03.2012	31.03.2011	31.03.2012	31.03.2011	31.03.2012	31.03.2011		
Shares outstanding	13,362,290	13,362,290	671,600	671,600	200,000	200,000		
at the beginning of the year								
Shares Issued during the year	1,160,000	_	_	_	_	_		
Shares redeemed /bought	_	_	271,600	_	-	_		
back during the year								
Shares outstanding at the end of the year	14,522,290	13,362,290	400,000	671,600	200,000	200,000		

(d) Disclosure pursuant to Note no. 6(A)(g) of Part I of Schedule VI to the Companies Act, 1956 (if more than 5%)

Name of Shareholder	As at 31 M	larch 2012	As at 31 March 2011		
	No. of	% of	No. of	% of	
	Shares held	Holding	Shares held	Holding	
Smt. Satyabhama Bai	3023032	20.82%	2580832	19.31%	
Sri P. K. Agarwal	1478472	10.18%	1258272	9.42%	
Sri L N Agarwal	1364516	9.40%	1164916	8.72%	
Master Vedanth Agarwal	1065356	7.34%	909506	6.81%	
Smt. Padmini Agarwal	971815	6.69%	829665	6.21%	



The test of the consenses of managements (corresponding to the consenses)				
Particulars		As at	As at	
		31.03.2012	31.03.2011	
No	ote 2 RESERVES & SURPLUS			
a.	Capital Redemption Reserve			
	At the commencement of the year	2.09	2.09	
	Closing Balance	2.09	2.09	
b.	Securities Premium Account			
	At the commencement of the year	5,404.51	5,404.51	
	Add : on issue of Equity Shares	1,450.00	-	
	Closing Balance	6,854.51	5,404.51	
C.	Investment Allowance Reserve (Utilised)			
	At the commencement of the year	109.41	109.41	
	Closing Balance	109.41	109.41	
d.	Export Allowance Reserve			
	At the commencement of the year	2.67	2.67	
	Closing Balance	2.67	2.67	
e.	Preference Capital Redemption Reserve			
	At the commencement of the year	671.60	671.60	
	Closing Balance	671.60	671.60	
f.	Special capital incentive			
	At the commencement of the year	30.00	30.00	
	Closing Balance	30.00	30.00	
g.	General Reserve			
	At the commencement of the year	2,800.81	2,400.81	
	(+) Current Year Transfer	300.00	400.00	
	Closing Balance	3,100.81	2,800.81	
h.	Surplus		· · · · · · · · · · · · · · · · · · ·	
	At the commencement of the year	3,355.21	751.17	
	Add : For the current year	2,853.42	3,515.19	
	Less : Proposed Dividend on Equity Shares	363.06	200.44	
	Proposed Dividend on Preference Shares	0.49	0.67	
	Interim Dividend	_	133.62	
	Corporate Dividend Tax	58.98	54.82	
	Preference Capital Redemtion Reserve	_	121.60	
	Transfer to General Reserve	300.00	400.00	
	Closing Balance	5,486.10	3,355.21	
	Total	16,257.19	12,376.30	
_				
-Nc	ote 2A MINORITY INTEREST			
_	are Capital	218.79	218.79	
	curity Premium	213.59	213.59	
	fit / (Loss)	(138.71)	(160.75)	
		293.67	271.63	

(Figures in ₹ Lakhs)

		rigares in C Eakins)	
Particulars	As at	As at	
	31.03.2012	31.03.2011	
Note 3 LONG TERM BORROWINGS			
SECURED			
A)			
(I) Term loans			
from banks (Under TUFS)			
(a) IDBI Bank Ltd TUF Scheme-I	_	61.51	
(b) IDBI Bank Ltd 1	55.69	63.94	
(c) IDBI Bank Ltd 2	433.09	497.25	
(d) IDBI Bank Ltd TUF Scheme-II	3,764.00	4,966.50	
(e) IDBI Bank Ltd 3	47.85	55.22	
(f) IFCI Ltd II	-	_	
(g) State Bank of India - TUFS - I	1,685.00	2,167.00	
(h) State Bank of India - TUFS - II	2,526.00	3,249.00	
(i) State Bank of Mysore - TUFS	691.00	860.00	
(j) State Bank of India (Subsidiary)	844.50	1,085.49	
(k) Andhra Bank	1,196.26	1,211.01	
(I) State Bank of Travancore	1,949.11	_	
(m) State Bank of Hyderabad - TUFS	1,478.02	_	
(ii) Foreign Currency Loans :			
(a) IDBI Bank Ltd ECB (USD 9 Million)	4,290.12	-	
	18,960.64	14,216.92	

#### Note:

- 1. The Loans referred at (a) to (f), (h) to (i) above are secured by mortgage of (present & future) movable and immovable properties of the Company on first charge pari passu basis and guaranteed by two Directors of the Company in their personal capacities.
- 2. The Loan referred at (j) above is secured by mortgage of present and future movable and immovable properties of the subsidiary Company and guaranteed by two Directors of the Company.
- 3. The Loan referred at (k) above is secured by mortgage of the fixed assets created by virtue of the said term loan for the present movable and immovable properties of the Company on first charge pari passu basis.
- 4. The Loan referred to in (g) above is secured by hypothecation of specified plant and machinery as per the scheme and guaranteed by two Directors of the Company.
- 5. The Loan referred to in (i)-(l) & (ii)-(a) are secured by pari passu first charge on the entire fixed assets (movable & immovable, present & future) of the Company & second pari passu charge on the current assets of the Company with existing term lenders, guaranteed by two Directors of the Company.
- 6. The Loan referred to in (i)-(m) is secured by pari passu first charge on the entire fixed assets (present & future) of the Company & second pari passu charge on the current assets of the Company with existing term lenders, guaranteed by two Directors of the Company.

#### Terms of Repayment:

Pai	ticulars	Sanction Date	Rate of Interest	Quarterly Instalments
а.	IDBI - TUF Scheme - 1	31.03.2004	13.00%	3
b.	IDBI-1	04.12.1997	10.25%	23
C.	IDBI-2	28.09.1995	10.25%	23
d.	IDBI Tuf Scheme -II	15.12.2005	9.88%	15
e.	IDBI-3	28.09.1995	14.25%	23
f.	SBI-TUF Scheme-1	12.08.2005	14.25%	16
g.	SBI-TUF Scheme-II	25.01.2006	14.25%	16
h.	SBM-TUF Scheme	28.04.2006	15.25%	16
i.	State Bank of India TUFS	14.11.2005	15.25%	15
j.	Andhra Bank - TUF Scheme	04.09.2010	15.00%	27
k.	SBH under TUF Scheme	13.07.2011	15.00%	24
l.	SBT	22.06.2011	14.50%	35
m.	IDBI Bank (ECB)	12.07.2011	6 MONTH LIBOR +300 BASIC POINTS	23



(Figures in ₹ Lakhs)

Particulars	As at 31.03.2012	As at 31.03.2011
	31.03.2012	31.03.2011
Note 3 LONG TERM BORROWINGS (Contd.)		
Other loans and advances	-	
b) Vehicle Hire Purchase Loan	12.19	7.97
from Kotak Mahindra Prime Limited		
Hire Purchase Loan above are secured by hypothecation of the respective asset and		
guaranteed by one of the Directors of the Company		
Terms of Repayment : Monthly instalments	12.19	7.97
Unsecured		
c) Other Long Term Borrowings		
(I) Deposits		
From others Fixed deposits	2.00	2.00
(II) Loans and advances from related parties		
Unsecured Loan from Directors	75.09	71.20
Fixed Deposits from related parties	109.00	274.00
Inter-corporate Deposits	836.62	596.53
	1,022.71	943.73
d) Deferred Sales Tax Liability	195.04	200.16
	195.04	200.16
Total (a+b+c+d):	20,190.58	15,368.78

The Salestax deferment liability amounting to ₹ 195.04 lakhs shown under unsecured loans above, is due for repayment as under.

Year	Amount ₹ Lakhs	Repayment due on
1999-2000	29.88	01.04.2013
2000-2001	28.73	01.04.2014
2001-2002	22.28	01.04.2015
2002-2003	20.52	01.04.2016
2003-2004	7.85	01.04.2017
2004-2005	3.27	01.04.2018
2006-2007	5.14	01.04.2020
2007-2008	0.41	01.04.2021
2008-2009	19.56	01.04.2022
2009-2010	57.40	01.04.2023
Total	195.04	

Particulars	As at	As at
	31.03.2012	31.03.2011
Note 4 LONG TERM PROVISIONS		
(a) Provision for employee benefits		
Gratuity (unfunded)	161.83	74.79
Leave Encashment (unfunded)	68.78	65.81
Total	230.61	140.60

(Figures in ₹ Lakhs)

		(Figures in C Lakns)		
Particulars	As at	As at		
	31.03.2012	31.03.2011		
Note 5 SHORT TERM BORROWINGS				
Secured				
(a) Loans repayable on demand from banks				
(I) State Bank of India				
Cash Credit	881.51	5,683.70		
Packing Credit	1,977.78	2,105.17		
SLC	500.00	400.00		
STL	2,000.00	-		
WCDL FCNRB	2,302.04	_		
(II) State Bank of Hyderabad				
Cash Credit	322.44	876.97		
Packing Credit	459.56	753.69		
Packing Credit in Foreign Currency	298.70	_		
SLC	300.00	300.08		
STL	600.00	_		
(III) State Bank of Mysore				
Cash Credit	59.50	1,195.12		
STL	1,000.00	_		
Packing Credit	303.19	-		
(IV) IDBI Bank Ltd.				
Cash Credit	866.34	843.66		
Packing Credit	_	500.00		
STL	500.00	-		
	12,371.06	12,658.39		

All Working Capital loans are secured by hypothecation of stocks of raw materials, yarn, fabric, stock-in-process, stores and spares and book debts and by a second mortgage over the (present and future) movable & immovable properties of the Company and its subsidiary on pari-passu basis and further guaranteed by two Directors of the Company in their personal capacities.

(b) Other loans and advances		
Vehicle Hire Purchase Loan	22.29	20.54
from Kotak Mahindra Prime Limited		
	22.29	20.54
Unsecured		
(a) Loans and advances from related parties		
Fixed Deposits from related parties	17.25	222.50
	17.25	222.50
Total	12,410.60	12,901.43



		Figures in ₹ Lakhs)
Particulars	As at 71.07.2012	As at
	31.03.2012	31.03.2011
Note 6 OTHER CURRENT LIABILITIES		
(a) Current maturities of long-term debt		
Term Loan under TUFS from Bank		
(a) IDBI Bank Ltd TUF Scheme-I	61.51	92.51
(b) IDBI Bank Ltd 1	8.25	8.25
(c) IDBI Bank Ltd 2	64.16	64.16
(d) IDBI Bank Ltd TUF Scheme-II	1,202.50	1,072.50
(e) IDBI Bank Ltd 3	7.36	7.36
(f) IFCI Ltd II	-	81.34
(g) State Bank of India - TUFS - I	482.00	321.75
(h) State Bank of India - TUFS - II	723.00	482.25
(i) State Bank of Mysore - TUFS	169.00	21.00
(j) State Bank of India (Subsidiary)	241.00	243.50
(k) Andhra Bank	212.72	53.18
(l) State Bank of Travancore	200.00	_
(m) State Bank of Hyderabad - TUFS	300.00	
(ii) Foreign Currency Loans :		
(a) IDBI Bank Ltd ECB (USD 9 Million)	313.97	_
	3,985.47	2,447.80
(b) Interest accrued but not due on borrowings	154.06	143.58
(c) Unpaid dividends	10.21	10.78
(d) Creditors for Capital purchases	390.46	168.99
(e) Other payables	1,073.79	770.86
(f) Other payables - Statutory dues	105.63	125.85
(g) Advances received against sales	99.91	226.72
(h) Sales tax deferment payable	5.11	5.39
(ii) Suces tax determent payable	1,839.17	1,452.16
Total	5,824.64	3,899.96
Total	5,024.04	5,099.90
Note 7 SHORT TERM PROVISIONS		
(a) Provision for employee benefits		
Salary & Reimbursements	238.36	241.53
Contribution to PF & ESI	20.89	16.73
Gratuity (Funded)	24.00	_
Bonus Payable	150.87	148.07
(b) Others (Specify nature)	-	_
Proposed Preference Shares dividend	0.49	0.67
Proposed Equity Shares dividend	363.06	200.43
Corporate Dividend Tax	58.98	32.63
Provision for Income Tax (Net)	169.74	97.17
Total	1,026.39	737.23

Note 8 FIXED ASSETS	(Figures in ₹ Lakhs)

Particulars		Gross	Block		Accumulated Depreciation			Net E	Net Block		
	Balance	Additions	Disposals	As at	Balance	Depreciation	On	Balance	Balance	Balance	
	as at 1			31 March	as at 1	charge for	disposals	31 March	31 March	as at 1 april	
	April 2011			2012	April 2011	the year		2012	2012	2011	
a. Tangible Assets											
Land	371.22	64.49		435.71	_	_	_	_	435.71	371.22	
Buildings:											
Factory Buildings	5,431.12	72.17	-	5,503.29	1,146.97	182.53	-	1,329.50	4,173.79	4,284.15	
Non–Factory Buildings	2,090.92	149.84	-	2,240.76	241.96	35.48	-	277.44	1,963.32	1,848.96	
Township	455.94	121.36	-	577.30	26.69	7.56	-	34.25	543.05	429.25	
Plant and Equipment :											
Workshop Equipment	7.16	0.66	-	7.82	2.03	0.33	-	2.36	5.46	5.13	
Plant and Machinery	32,182.41	2,833.98	1,631.93	33,384.46	14,683.42	2,074.66	1,550.34	15,207.74	18,176.72	17,498.99	
Testing Equipment	315.86	6.74	-	322.60	94.65	14.91	-	109.56	213.04	221.21	
Electrical Installations	2,338.73	20.27	_	2,359.00	737.28	111.49	-	848.77	1,510.23	1,601.45	
Weighing Machines	26.89	0.83	_	27.72	13.89	1.15	-	15.04	12.68	13.00	
Water Works	185.30	278.88	_	464.18	27.33	14.10	-	41.43	422.75	157.97	
Furniture and Fixtures	276.24	24.94	_	301.18	135.96	23.47	-	159.43	141.75	140.28	
Office equipment	12.75	1.20	-	13.95	3.96	0.85	-	4.81	9.14	8.79	
Vehicles	155.74	35.66	18.23	173.17	49.91	18.11	8.92	59.10	114.07	105.83	
Data Processing Equipment	129.82	7.34	_	137.16	85.14	13.56	-	98.70	38.46	44.68	
Total	43,980.10	3,618.36	1,650.16	45,948.30	17,249.19	2,498.20	1,559.26	18,188.13	27,760.17	26,730.91	
b. Intangible Assets											
Computer software	35.60	30.48	-	66.08	19.69	7.39	-	27.08	39.00	15.91	
Total	35.60	30.48	-	66.08	19.69	7.39	-	27.08	39.00	15.91	
c. Capital Work In Progress	1,015.69	11,670.86	3,648.84	9,037.71	-	-	-	-	9,037.71	1,015.69	
Total	1,015.69	11,670.86	3,648.84	9,037.71	-	-	-	-	9,037.71	1,015.69	
Total (a+b+c)	45,031.39	15,319.70	5,299.00	55,052.08	17,268.88	2,505.59	1,559.26	18,215.21	36,836.88	27,762.51	
Less : Internal Transfers		3,648.84	3,648.84								
Total :	45,031.39	11,670.86	1,650.16	55,052.08	17,268.88	2,505.59	1,559.26	18,215.21	36,836.88	27,762.51	
Previous Year	40,883.16	4,198.35	50.12	45,031.39	15,003.25	2,312.67	47.04	17,268.88	27,762.51	25,879.91	

(Fic	ures	in	₹	Lakhs

		,
Particulars	As at	As at
	31.03.2012	31.03.2011
Note 9 LONG TERM LOANS AND ADVANCES		
a. Deposits Recoverable	280.62	219.52
(Unsecured considered good)		
(Telephone, APSEB Electricity, Coal Deposit & other deposits)		
b. Security Deposit	0.11	0.11
(Secured, considered good)		
(NSC pledged as security for ₹ 1000/- with Central Excise Dept.		
& ₹ 10,000/- with Sales Tax Dept.)		
	280.73	219.63

### Note 10 OTHER NON-CURRENT ASSETS

Note 10 OTHER NON CORRENT ASSETS		
I. Miscellaneous Expenses :		
(To the extent not written off or adjusted)		
(a) Preliminary Expenses	0.40	0.60
Less : Written off during the year	-0.20	-0.20
Sub-Total (a)	0.20	0.40
(b) Pre-operative expenses :	0.19	0.29
Less : Written off during the year	-0.10	-0.10
Sub-Total (b)	0.09	0.19
(c) Trial Run Expenses :	170.72	199.17
Less : Written off during the year	-28.45	-28.45
Sub-Total (c)	142.27	170.72
Total (a+b+c)	142.56	171.31



(Figures i	in₹	Lakl	hs)
------------	-----	------	-----

Particulars	As at	As at
	31.03.2012	31.03.2011
Note 11 CURRENT INVESTMENTS		
(At Cost - Traded - Quoted)		
(a) Investment in Equity instruments		
1,02,100 Equity Shares of ₹ 10/- each in Suryavanshi Spinning Mills Ltd.	105.19	105.19
Less : Provision for dimunition in the value of Investments	92.94	82.22
	12.25	22.97
(b) Investments in Mutual Funds		
SBI Mutual Fund	300.13	_
Total	312.38	22.97

(Aggregate market value of Quoted investments - ₹ 312.39 Lakhs (Previous Year ₹ 22.97 Lakhs)

No	Note 12 INVENTORIES				
(Va	lued and certified by the Management)				
а.	Raw Materials	4,216.08	6,715.64		
	(Valued at cost on weighted average basis)				
b.	Stores and spares	1,584.72	1,089.02		
	(Valued at cost on weighted average basis)				
C.	Finished goods	3,253.98	2,328.94		
	(Valued at lower of cost or net realisable value basis)				
b.	Work-in-progress	2,467.93	3,142.62		
	(Valued at lower of cost or net realisable value basis)				
g.	Others - Cotton & PV Waste (at realisable value)	13.39	15.26		
	Total	11 536 10	17 201 48		

Note 13 TRADE RECEIVABLES			
Receivables for a period exceeding six months			
Unsecured, considered good	112.55	137.22	
Unsecured, considered doubtful	60.27	60.27	
Less: Provision for doubtful debts	-60.27	-60.27	
	112.55	137.22	
Receivables for a period less than six months			
Unsecured, considered good	9,627.46	6,878.93	
	9,627.46	6,878.93	
Total	9,740.01	7,016.15	

No	Note 14 CASH AND CASH EQUIVALENTS				
a.	Balances with Banks				
	With Scheduled Banks	344.42	37.38		
b.	Cash on hand	20.85	22.12		
C.	Balance with Banks against Dividends payments	10.21	10.78		
d.	Balance with Banks against Margin Money / Guarantees	228.79	222.89		
e.	Fixed Deposits	12.11	689.95		
f.	Post office Savings Bank	0.01	0.01		
	Total	616.39	983.13		

		(Figures in ₹ Lakhs)
Particulars	As at	As at
	31.03.2012	31.03.2011
Note 15 SHORT-TERM LOANS AND ADVANCES		
(Unsecured considered good)		
a. Advances for Capital purchases	703.29	656.80
(Plant & Machinery to be received in 2012-13)		
b. Advances for purchases of Raw Material & Stores	264.84	1,351.48
c. Advances to Staff	31.70	28.77
d. Other Advances	1,236.93	736.93
	2,236.76	2,773.98
Disclosure pursuant to Note no.R (iv) of Part I of Schedule VI to the Companies Act, 1956  Other officers of the Company *	21.60	21.68
- Carlet officers of the company	21.60	21.68
Note 16 OTHER CURRENT ASSETS		
TED Refund receivable	531.26	219.68
Interest subsidy receivable	327.67	
Deposits reserverable		687.07
Deposits recoverable	139.30	687.07 692.74
Claims/Other Receivable	139.30 1,408.85	
<u>'</u>		692.74
Claims/Other Receivable	1,408.85	692.74 1,204.29
Claims/Other Receivable Export Benefit Entitlement Receivable	1,408.85 433.90	692.74 1,204.29 689.24
Claims/Other Receivable Export Benefit Entitlement Receivable Pre-paid expenses	1,408.85 433.90 131.32	692.74 1,204.29 689.24 43.87
Claims/Other Receivable Export Benefit Entitlement Receivable Pre-paid expenses Excise Duty Refund Receivable	1,408.85 433.90 131.32 45.16	692.74 1,204.29 689.24 43.87 207.29
Claims/Other Receivable Export Benefit Entitlement Receivable Pre-paid expenses Excise Duty Refund Receivable Balance With Central Excise Department	1,408.85 433.90 131.32 45.16 2.93	692.74 1,204.29 689.24 43.87 207.29 12.37



Particulars	Current Year 31.03.2012	Previous Year
	31.03.2012	
		31.03.2011
Note 17 SALE OF PRODUCTS		
Yarn	26,995.31	23,320.82
Fabric	38,087.40	35,280.09
Waste	455.31	547.73
Garments	4,225.97	2,896.59
Total Sales :	69,763.99	62,045.23
Other operating revenues	-	-
Less:		
Excise duty	623.24	337.01
Total	69,140.75	61,708.22
Note 18 OTHER INCOME		
Interest Income	53.43	37.62
Dividend Income	0.58	0.09
Export Benefit entitlement	890.64	1,144.62
Excess provisions written back	36.08	2.33
Packing & Forwarding collection charges	12.92	18.42
Scrap Sales	51.47	34.84
Profit on sale of Assets	-	18.13
Increase in value of investments	-	1.89
Miscellaneous Receipts	16.45	57.39
Total	1,061.57	1,315.33
Note 19 COST OF MATERIALS CONSUMED		
Opening Stocks	6,715.64	3,211.49
Add : Purchases	39,946.53	39,069.32
	46,662.17	42,280.81
Less : Cost of Raw materials sold	-	56.30
Less : Closing Stocks	4,216.08	6,715.64
	42,446.09	35,508.87

		(Figures in ₹ Lakhs,
Particulars	Current Year	Previous Year
	31.03.2012	31.03.2011
Note 20 CHANGES IS INVENTORIES OF FINISHED GOODS, WORK-IN-PROGRESS AND STOCK-IN-TRADE		
(INCREASE)/DECREASE IN STOCKS		
OPENING STOCKS:		
Yarn	570.23	674.84
Fabric	1,405.03	1,858.23
Garments	353.68	162.18
Work-in-process	3,142.62	2,431.15
Cotton Waste	15.26	20.19
	5,486.82	5,146.59
CLOSING STOCKS:		
Yarn	742.91	570.23
Fabric	2,062.71	1,405.03
Garments	448.36	353.68
Work-in-process	2,467.93	3,142.62
Cotton Waste	13.39	15.26
	5,735.30	5,486.82
(INCREASE)/DECREASE IN STOCKS	-248.48	-340.23
Note 21 EMPLOYEE BENEFITS EXPENSE  (a) Salaries and incentives	3,240.17	2,888.80
(b) Contributions to Provident Fund	185.94	152.78
(c) Gratuity fund contributions	121.04	31.01
(d) Contributions to Employee State Insurance	20.95	15.80
(e) Staff welfare expenses	219.09	160.41
Total	3,787.19	3,248.80
Note 22 FINANCE COST		
Interest expense	2,888.07	2,228.45
Other borrowing costs	123.95	267.17
Net gain/loss on foreign currency transactions & translation	154.87	-0.33
Total	3,166.89	2,495.30
Note 23 DEPRECIATION AND AMORTISATION EXPENSE		
Depreciation	2,505.59	2,312.67
Amortisation expense	90.52	116.66
	2,596.11	2,429.33



(Figures in ₹ La Particulars Current Year Previous Year					
Particulars		31 March 2012		31 March 2011	
	31 Marc	n 2012	31 Marci	1 2011	
Note 24 OTHER EXPENSES					
Stores & spare parts consumption :					
Consumable Stores	1,120.22		1,190.38		
Dyes and Chemicals	3,561.94		3,868.26		
Packing Material Consumed	556.80	5,238.96	540.55	5,599.19	
Power & Fuel:					
Electricity Charges	4,484.12		3,700.73		
Fuel Consumed	913.58	5,397.70	825.72	4,526.45	
Rent		12.50		14.01	
Security Charges		42.11		19.71	
Rates & Taxes		611.03		504.05	
Printing & Stationery		34.21		35.07	
Postage, Telegrams & Telephones		53.33		73.48	
Travelling & Conveyance		154.37		145.97	
Directors' Sitting fees & Travelling expenses		6.15		5.95	
Advertisements		12.42		15.05	
Expenses on Sales		969.87		1,027.98	
Commission on Sales		195.70		338.36	
Insurance		74.71		86.14	
Legal & Professional Charges		80.16		104.23	
Payments to auditors :					
As auditor :	2.13		2.10		
for taxation matters	0.73		0.71		
for Certification	1.53	4.39	1.01	3.82	
Repairs to : Buildings		68.13		46.79	
: Machinery		798.08		791.96	
: Other Assets		31.14		28.42	
Vehicle Maintenance		67.72		68.73	
Miscellaneous Expenses		322.73		329.78	
Donations		22.91		15.51	
Loss on sale of assets		29.09		0.17	
Bad debts and Debit Balances written off		1.09		2.27	
Investments written off		10.72		_	
Claims written off		-		34.33	
Other Manufacturing expenses		155.32		197.14	
Managerial remuneration		204.27		189.40	
Total		14,598.81		14,203.96	

Parti	icula	ars	As at	As at
			31.03.2012	31.03.2011
Note	25			
NOTE	ES FO	ORMING PART OF BALANCE SHEET AS AT 31ST MARCH, 2012		
		TEMENT OF PROFIT AND LOSS FOR THE YEAR ENDED ON THAT DATE.		
1. (	Cont	ingent Liabilities not provided for		
	a)	Contracts to be executed on capital accounts.	5557.80	11532.39
Ŀ	b)	Against Foreign Letters of Credit & Inland Letter of Credit	257.05	96.44
	c)	Against Bank Gaurantees	767.37	133.67
	d)	Against Bills discounted	2308.17	4489.84
	e)	Demand from Central Excise Department in connection with the clearance	78.50	78.50
		of the goods disputed by the Company and allowed by the Commissioner		
		Appeals, Nagpur in Company's favour. However the department		
		has preferred an appeal against the Commissioner's order.		
f	f)	Demand against Reversal of Excise Duty on Finished Goods and	32.89	32.89
		Cenvat Credit involved in the stock of inputs while opting for the Central		
		Excise Notification No. 30/2004. Company's appeal was allowed by		
		Appellate Commissioner of Customs & Central Excise, Nagpur. However,		
		the Central Excise Department has filed an appeal against		
		the above Order with CESTAT.		
	g)	Disputed demand from sales tax department on input tax credit,	58.74	58.74
		Appeal remanded by Appellate Dy. Commissioner,(CT). Pending for		
		verification & orders with Dy./Asst.Commissioner (CT),		
		Begumpet Division, Hyderabad.		
ŀ	h)	Disputed demand from sales tax department on subjecting the turnover of	28.82	28.82
		unit at Maharashtra to tax along with the turnover of Andhra Pradesh and		
		setoff. The appeal filed before STAT(A.P) by the company was partly		
		allowed and the balance was remanded for verification by the department.		

- 2. The legal proceedings againt M/s.Rajvir Industries Ltd., for the recovery of the balance outstanding in the books of the compnay of ₹ 236.93 lakhs (Previous year ₹ 236.93 lakhs) are pending.
- 3. Claim against the company not acknowledged as debts: M/s Rajvir Industries Limited has filed a suit against the company claiming export incentives allegedly due to them amounting to ₹ 295.70 Lakhs relating to export performance of erstwhile Mahabubnagar Unit of the periods prior to demerger. The Company has been advised that the claim is not admissible and is taking adequate steps to resist the claim.
- 4. Three cases have been filed against the Company for amounts totaling to ₹ 1348 lakhs in respect of three cheques allegedly issued by the company. These claims are being resisted on the plea that these cheques have been misused and in the absence of any legally enforceable debt or liability the company has been advised that the complaints are not maintainable and no liability is likely to arise.
- 5. Rajvir Industries Ltd., has filed an application before the Hon,ble High court of Andhra Pradesh for modification of the Order of the High Court in the scheme of arrangement for transfer of the liability of ₹ 1000 lakhs to the company. The application has been dismissed with costs by the High Court and the applicant has preferred an appeal before the High Court which is pending.
- 6. An order has been received from the office of DGFT Hyderabad for alleged violation of Target plus scheme to recover ₹ 3807 lakhs including interest and penalties. Apart from this a penalty of ₹ 25 lakhs each on CMD and MD and ₹ 5 lakhs on some other Directors of the company has been imposed. The High Court of Andhra Pradesh has granted an interim stay on the dismissal of the appeal by the Company. The Company in compliance with the orders of the High Court has paid ₹ 500 lakhs to DGFT, Hyderabad. (The Company has already paid ₹ 500 lakhs to DRI in the same matter). A show cause notice on the same issue was issued by DRI. The Company has been advised that no liability is likely to arise under the notice as the allegations are unfounded and the company is taking adequate steps to defend itself.



Note 25 (Contd.)

### 11. Related Party Disclosure

Related party disclosure as required by AS-18 "Related party disclosure" are given under:

### a) Transactions during the year

Name of the Party	Relationship	Nature of	Current Year	Previous Year
		Transaction	31.03.2012	31.03.2011
Shri L N Agarwal	Key Management	a) Remuneration	62.43	57.77
Chairman & Managing Director		b) Interest (Gross)	2.00	2.63
		c) Commission	24.00	21.10
Shri P K Agarwal	Key Management	a) Remuneration	54.76	55.70
Managing Director		b) Interest (Gross)	1.51	2.20
		c) Commission	21.00	21.36
Shri L N Agarwal (HUF)	Key Management	Interest (Gross)	1.68	1.31
Shri H L Ralhan	Key Management	Remuneration	27.07	22.38
Director				
Smt Sathyabhamabai	Wife of Shri L N Agarwal	Interest (Gross)	10.76	20.98
Smt Padmini Agarwal	Wife of Shri P K Agarwal	a) Interest (Gross)	5.61	11.90
		b) Remuneration	15.00	11.08
Kum Aparna Agarwal	Daughter of Shri P K Agarwal	Interest (Gross)	5.91	3.87
Master Vedanth Agarwal	Son of Shri P K Agarwal	Interest (Gross)	4.98	4.93
Smt Sabita Jain	Daughter of Shri LN Agarwal	Office Rent	4.20	4.20
M/s. Suryalata Spinning Mills Ltd.	Enterprises in which the relatives	a) Purchase of	23.08	28.60
	of key management personnel	Raw material		
	are interested	b) Sale of	23.08	0.00
		Raw material		
M/s. Suryajyothi Spinning Mills Ltd.	Enterprises in which the relatives	a) Sale of Yarn	96.75	0.39
	of key management personnel	b) Sale of Fabric	0.00	0.18
	are interested	c) Purchase of Fabric	0.00	271.59
		d) Sale of RM	49.33	0.00
		e) Purchase of RM	49.33	0.00
M/s. Suryavanshi Spinning Mills Ltd.	Enterprises in which the relatives	Sale of PSF	0.00	0.45
	of key management personnel			
	are interested			
M/s. Suryavanshi Industries Ltd.	Enterprises in which the relatives	Cotton Purchases	208.13	389.19
	of key management personnel			
	are interested			
M/s. Jayman Dealer Pvt Ltd.	Enterprises in which the relatives	a) Claim of Fabric	0.00	8.50
	of key management personnel	b) Interest (Gross)	5.87	0.00
	are interested	c) Rent	0.60	0.00
M/s. S V P Distributors Pvt Ltd.	Enterprises in which the relatives	Interest (Gross)	36.75	33.24
	of key management personnel			
	are interested			
b) Balance as at 31-03-2012 (Payable)				
Shri L N Agarwal	Key Management	a) Remuneration	4.70	2.50
Chairman & Managing Director	Rey Handgement	b) Interest (net)	11.85	11.92
Chairman o Managing Director		c) Unsecured Loan	43.50	27.50
		d) Commission	16.58	21.10
Shri P K Agarwal	Key Management	a) Remuneration	4.40	2.35
Managing Director	Rey Planagement	b) Interest (net)	8.08	8.06
Handsing Director		c) Unsecured Loan	12.00	25.00
		d) Commission	14.51	21.36
Shri L N Agarwal (HUF)	Key Management	a) Interest (net)	0.33	0.45
Jill Liv Agaiwat (1101)	Key Management	b) Deposits	38.50	20.50
		υ υεροσίο	30.50	20.50

Note 25 (Contd.)

11. Related Party Disclosure (Contd.)

				(Figures in ₹ Lakhs)
Name of the Party	Relationship	Nature of	Current Year	Previous Year
		Transaction	31.03.2012	31.03.2011
Shri H L Ralhan	Key Management	Remuneration	1.42	1.30
Director				
Smt Sathyabhamabai	Wife of Shri L N Agarwal	a) Interest (net)	0.18	7.04
		b) Deposits	22.00	196.75
Smt Padmini Agarwal	Wife of Shri P K Agarwal	a) Interest (net)	0.10	4.06
		b) Remuneration	6.39	9.47
		c) Deposits	10.00	160.50
Kum Aparna Agarwal	Daughter of Shri P K Agarwal	a) Interest (net)	6.62	1.31
		b) Deposits	55.75	44.75
Master Vedanth Agarwal	Son of Shri P K Agarwal	a) Interest (net)	0.00	1.67
		b) Deposits	0.00	74.00
Smt Sabita Jain	Daughter of Shri LN Agarwal	Office Rent	3.05	1.89
M/s. S V P Distributors Pvt Ltd.	Enterprises in Which the relatives	a) Interest (net)	51.90	46.42
	of key management personnel	b) Deposits	719.50	568.00
	are interested			
M/s. Jayman Dealer Pvt Ltd.	Enterprises in Which the relatives	a) Interest (net)	5.28	0.00
	of key management personnel	b) Deposits	85.00	0.00
	are interested	c) Rent	0.60	0
M/s. Suryavanshi Industries Ltd.	Enterprise in which the relatives	Purchase of R.M.	32.36	0.00
	of Key Management personnel			
	are interested.			
c) Receivable as at 31.03.2012				
M/s. Suryavanshi Industries Ltd.	Enterprise in which the relatives	Sale of Raw Material	0.00	10.81
	of Key Management personnel			
	are interested.			
M/s. Jayman Dealer Pvt Ltd.	Enterprises in Which the relatives	Claim of Fabric	0.00	8.50
	of key management personnel			
	are interested			

- 8. Pursuant to Scheme of restructuring package of Term Loans the Company has alloted 0.1% Cumulative Redeemable Preference Shares of ₹ 100/- each on 28th October, 2002 to IDBI and IFCI. Out of which the company has redeemed ₹ 271.60 Lakhs on 31.07.2011 to IFCI & the balance of ₹ 400 Lakhs to be redeemed to IDBI before May,2012.
- 9. In the opinion of the Board, the current assets and loans & advances have a value on realisation in the ordinary course of business atleast equal to the amount at which they are stated.
- 10. Vide Notification No.30/09.07.2004 of the Central Excise Department we can opt for zero rate of duty by not taking Cenvat credit on Inputs and vide Tariff rate (Previous year under Notification No.29/09.07.2004) of Central Excise Department option can be exercised for payment of duty on Final products by taking credit on inputs and capital items. Accordingly in case of Denim Fabric and Cotton yarn the Company has opted for Zero rate of duty and not availed Cenvat credit on the purchase of inputs and capital items, where as in case of Polyster yarn we have taken cenvat credit on part of the rawmaterial which are used for production of polyster yarn meant for export, and cleared the material for export on payment of duty.
- 11. There was a major fire accident in spinning department of denim division at Ramtek, Nagapur district, Maharashtra state during January, 2008, in which the Building, Plant & Machinery, Electrical Installations and stocks were totally damaged. The factory was fully insured under reinstatement policy for fixed assets and under declaration policy for stocks. The Company's Insurance claim is processed and settled partly. The Company received an amount of ₹ 2609 lakhs from the Insurance Company including salvage. The part claim of ₹ 490 lakhs which is still to be settled by the Insurance Company is shown under Claims receivable.



### Note 25 (Contd.)

- **12.** Repayment of 2,00,000 5% Non-Cumulative redeemable Preference Shares of ₹ 100/- each redeemable on 21st December, 2021
- 13. Trial Run Expenditure of ₹ 2,84,52,771/- treated as Deferred Revenue Expenditure, to be written of in 10 years.
- 14. Consequent to the Notification under the Companies Act, 1956, the financial statements for the year ended 31st March,2012 are prepared under Revised Schedule VI accordingly. The Previous year's figures also have been reclassified to conform to this year's classification.

#### Note 26 SIGNIFICANT ACCOUNING POLICIES TO THE CONSOLIDATED BALANCE SHEET AND STATEMENT OF PROFIT AND LOSS:

#### 1. Principles of Consolidation:

The Consolidated financial statements relate to Suryalakshmi Cotton Mills Limited ("the Company") and its Subsidiary Company Suryakiran International Limited.

The Consolidated financial statements have been prepared on the following basis.

- a) The financial statement of the Company and its Subsidiary Company are combined on a line-by-line basis by adding together the book value of like items of assets, liabilities, income and expenses, after fully eliminating intra group balances and/or transactions resulting in unrealized profits or losses in accordance with Accounting Standard (AS-21) "Consolidated Financial Statements" issued by the Institute of Chartered Accountants of India.
- b) Minority Interest's share of net profit/(loss) of consolidated subsidiary for the year is identified and adjusted against the income of the group in order to arrive at the net income attributable to Shareholders of the Company.
- c) Minority Interest's share of net assets of consolidated subsidiary for the year is identified and presented in the consolidated balance sheet separate from liabilities and the equity of the Company's Shareholde₹
- d) As far as possible, the consolidated financial statements are prepared using uniform accounting policies for like transactions and other events in similar circumstances and are presented in the same manner as the Company's separate financial statements.

### 2. Accounting Convention:

The financial statements are prepared under historical cost convention in accordance with the normally accepted accounting principles.

#### 3. Fixed Assets:

Fixed Assets are stated at cost net of depreciation provided in the statements. Cost of acquisition of Fixed Assets is inclusive of all direct and indirect expenditure up to the date of commercial use.

Depreciation is provided on straight line method in accordance with the rates prescribed under Schedule XIV of the Companies Act, 1956

### 4. Inventories:

Inventories are valued at the lower of cost and net realisable value. Cost of raw materials and stores & spares are computed by using weighted average method.

#### 5 Investments:

Investments are stated at cost and dimininution / increase in the value, which is permanent in nature, is provided for.

### 6. Contingent Liabilities and Provisions:

All Contingent liabilities are indicated by way of a note and will be paid/provided on crystallisation.

#### 7. Retirement Benefits:

All the employees are eligible for retirement benefits like Provident Fund and Leave encashment. Contribution to Provident Fund are made at preascertained rate and remitted to the concerned authorities on accrual basis. Leave encashment is provided on the basis of actuarial valuation. In respect of Gratuity, the Company has covered the gratuity liability by obtaining the group gratuity policy. The premium charged by Life Insurance Corporation of India is paid as stipulated and charged to Profit and Loss Account. In respect of subsidiary Company employees, provision is made towards gratuity liabilities on the basis of acturial valuation.

### Note 26 SIGNIFICANT ACCOUNING POLICIES TO THE CONSOLIDATED BALANCE SHEET AND STATEMENT OF PROFIT AND LOSS (Contd.)

#### 8. Foreign Exchange Transactions:

- a) Export Sales are intially accounted at the exchange rate prevailing on the date of documentation/invoicing and the same is adjusted with the difference in the rate of exchange arising on actual receipt of proceeds in foreign exchange.
- b) Earnings in foreign currency other than export sales are accounted for at the rate of conversion on the date of realisation.
- c) Imports of material / capital equipment are accounted at the rates at which the actual payments are made.
- d) Assets and liabilities arising out of foreign exchange transactions are translated at the rates of exchange ruling on the date of Balance Sheet and are suitably adjusted to the appropriate Revenue/Capital account.

#### 9. Impairment of Assets:

An asset is treated as impaired when the carrying cost of asset exceeds its recoverable value. An impairment loss is charged to Profit and Loss Account in the year in which an asset is identified as impaired. The impairment loss recognised in prior accounting periods is reversed if there has been a change in the estimate of recoverable amount.

#### 10 Sales:

Sales represents the amount receivable for goods sold including excise duty and VAT/CST thereon. Incentives on export sales are recognised as income on accrual basis.

#### 11 Provision for taxation:

Provision for taxation for the year is based on tax liability computed in accordance with relevant tax rates and tax laws as at the Balance Sheet date. Provision for deferred tax is made for all timing differences arising between taxable income and accounting income at rates that have been enacted or substantively enacted as at the Balance Sheet date. Deferred tax assets are recognised only if there is a reasonable certainity that they will be realised and are reviewed for the appropriateness of their respective carrying value at each Balance Sheet date.

#### 12 Miscellaneous Expenditure

Miscellaneous Expenses is written off over a period of 10 years commencing from 2003-04 in respect of Preliminary and Preoperative Expenses and from 2007-08 in respect of Trial Run Expenses.

per Our Report of even date

for **Brahmayya** & **Co**Chartered Accountants

Firm Registration No. 000513S

K. S. Rao Partner

Membership No.15850

Place : Hyderabad Date : 17.05.2012 For and on behalf of the Board

L. N. Agarwal

Chairman & Managing Director

P. S. Subramanyam P. Vice President (Finance) M.

E.V.S.V. Sarma
Company Secretary

P. K. Agarwal Managing Director

Navrang Lal Tibrewal

Director



# Consolidated Cash Flow Statement for the year ended 31st March, 2012

	Figures in ₹ Lo			
Pa	orticulars	Current Year	Previous Year	
		31.03.2012	31.03.2011	
A.	CASH FLOW FROM OPERATING ACTIVITIES			
	NET: PROFIT /(LOSS) BEFORE TAX	3,855.71	5,155.60	
	Adjustment for			
	Add: Depreciation & Amortisation expense	2,596.11	2,429.33	
	Finance costs	3,163.72	2,491.03	
	Debit balance written off	1.09	2.27	
	Loss on sale of assets	29.09	0.17	
	Dimunition / (Increase) in Value of Current investments	10.72	(1.89)	
		9,656.44	10,076.51	
	Less: Interest Income	53.43	37.62	
	Excess provision written back	35.38	0.85	
	Profit on sale of assets	-	18.13	
		88.81	56.60	
	Operating profit before working capital changes	9,567.63	10,019.91	
	Adjustment for changes in :			
	Decrease / (Increase) in Inventories	1,755.38	(3,537.51)	
	(Increase) in Trade Receivables	(2,689.56)	(2,004.21)	
	(Increase)/Decrease in Long Term Loans and advances	(61.10)	190.05	
	(Increase)/Decrease in Short Term Loans and advances	537.22	(1,327.05)	
	(Increase)/Decrease in Other Current Assets	736.16	(1,351.40)	
	Increase/(Decrease) in Trade & other payables	(568.47)	1,489.63	
	Cash generated from Operations	9,277.26	3,479.42	
	Income tax (Net)	(777.43)	(1,043.46)	
	Net cash generated from operating activites (A)	8,499.83	2,435.96	
B.	CASH FLOW FROM INVESTING ACTIVITIES:			
	Sale of fixed assets	61.82	21.04	
	Interest received	50.11	31.09	
	Acquisition of fixed assets	(11,670.86)	(4,198.35)	
	Purchase of Current investments	(300.13)	_	
	Net cash used in Investing activites (B)	(11,859.06)	(4,146.22)	

# Consolidated Cash Flow Statement (Contd.) as at 31st March, 2012

(Figures in ₹ Lakhs)

Particulars	Current Year	Previous Year	
	31.03.2012	31.03.2011	
C. CASH FLOW FROM FINANCING ACTIVITES			
Increase in Share capital and Share premium	1,566.00	_	
Redemption of Preference Share Capital	(271.60)	_	
Share Warrant Application Money (appropriated)/received	(783.00)	783.00	
Proceeds from Term Loans	8,729.19	1,264.19	
(Decrease)/Increase in bank borrowings	(287.33)	4,593.52	
Proceeds from Hire purchase loan	26.51	25.93	
Proceeds from other unsecured borrowings	711.68	290.10	
Repayment of Term Loan	(2,447.80)	(1,227.57)	
Repayment of Hire Purchase loan	(20.54)	(9.61)	
Repayment of other unsecured borrowings	(843.06)	(491.18)	
Finance costs paid	(3,153.25)	(2,447.40)	
Dividend paid	(201.68)	(264.20)	
Dividend Distribution Tax paid	(32.63)	(44.50)	
Net cash generated in Financing Activities (C)	2,992.49	2,472.28	
Net (Decrease)/Increase in cash and cash equivalents (A+B+C)	(366.74)	762.02	
Cash/Cash Equivalents at the Beginning of the year	983.13	221.11	
Cash/Cash Equivalents at the end of the period	616.39	983.13	

The notes referred to above, form an integral part of these financial statements.

per Our Report of even date

for **Brahmayya & Co** *Chartered Accountants*Firm Registration No. 000513S

K. S. Rao Partner Membership No.15850

Place: Hyderabad Date: 17.05.2012 L. N. Agarwal Chairman & Managing Director

P. S. Subramanyam Vice President (Finance)

E.V.S.V. Sarma Company Secretary P. K. Agarwal Managing Director

For and on behalf of the Board

Navrang Lal Tibrewal Director



# National ECS / Electronic Clearing Service (ECS) FOR PAYMENT OF DIVIDEND

#### To the shareholders

The Company has introduced NECS / Electronic Clearing Service (ECS) for payment of dividend. This would facilitate shareholders to obtain the dividend electronically and the payment would consequently be faster and loss of dividend instrument in postal transit would be eliminated.

Under this method, the Company would issue payment instructions to the Clearing House of Reserve Bank of India through the bankers of the Company. The Clearing House would furnish to the service branches of the destination banks branchwise credit reports indicating the beneficiary details such as names of the branches where the accounts are maintained, the names of the beneficiaries, account type, account numbers and the respective amounts. The service branch would in turn pass on the advices to the concerned branches of their bank, which would credit the beneficiary's accounts on the appointed date. An advice of remittance would be sent by the Company to the shareholders opting for electronic transfer.

Considering the benefits derived in NECS/ECS for payment of dividend, shareholders are advised to avail this facility. Securities & Exchange Board of India and the Department of Company Affairs, Government of India, have made it mandatory on the part of the companies to offer NECS/ECS facility, wherever the said facility is available.

Presently, NECS/ECS facility is available at sixteen centres of the

Reserve Bank of India viz., Ahmedabad, Bangalore, Kolkata, Chandigarh, Chennai, Guwahati, Hyderabad, Jaipur, Kanpur, Mumbai, Nagpur, New Delhi, Patna, Pune and Thiruvananthapuram. This facility is available only for payment upto a maximum amount of ₹5 lacs.

Shareholders holding shares in physical form wishing to participate in this scheme may please fill in the NECS/ECS Mandate Form printed overleaf in legible English, sign and return the same to the Company immediately at its Registered Office/ Registrar & Transfer Agent. Please note that the information provided by you should be accurate and complete in all respects and duly certified by your bankers. In lieu of the bank certification, you may attach a blank cancelled cheque or a photocopy of a cheque for verification of the particulars provided by you in the NECS/ECS Mandate Form.

The shareholders holding shares in electronic form in the depository system are requested to forward the NECS/ECS particulars to their depository participant for incorporation in their records. The depository would forward the required information to the Company at the time of payment of Dividend

In case you require any clarification / assistance, please feel free to contact the Company.

E.V.S.V. Sarma Company Secretary



Regd. Office: Surya Towers, 6th Floor, 105, S.P.Road, Secunderabad-500 003

Name of the first / sole Shareholder	
Ledger Folio No.	
Particulars	of bank account of first /sole Shareholder
Name of the Bank	
Name of the Branch	
Bank Branch Address	
9 Digit code number of the Bank and Brai appearing on the MICR cheque issued by	
Type of the Account	Savings Current Cash Credit
Account No. (as appearing on the cheque	e book)
Ledger No./Ledger Folio No. (if appearing cheque book / passbook)	on the
In lieu of the bank certificates to be obtain to you by your banker, for verification of t	ned as under, please attach a blank cancelled cheque or a photocopy of a cheque issued the particulars provided herein.
Effective Date	
changes in the above particulars. If the painformation or beyond the control of the	In above are correct and complete. I undertake to inform you promptly any subsequent yment transaction is delayed or not effected at all for reasons of incomplete or incorrect Company, I will not hold Suryalakshmi Cotton Mills Limited responsible. I have read the large the responsibility expected of me as a participant under the Scheme.
Place :	Signature of the Shareholder *
(*as per specimen signature)	
	Banker's Certification
Certified that the particulars furnished abo	ove are correct as per our records.
Banker's Seal	Signature of the Authorized
Date :	Signature of the Authorised





### SURYALAKSHMI COTTON MILLS LTD.

Regd. Office: Surya Towers, 6th Floor, 105, S.P.Road, Secunderabad-500 003

### **ATTENDANCE SLIP**

	9th Annual General Meeting, 2	29th September, 2012,	at 10.30 a.m.	
Regd Folio No			* DP ID	
No of Shares Held			* Client ID	
Name of the Shareholder				
Name of Proxy				
Signature of Member / Prox	,			
I hereby record my presence a Chikoti Gardens, Begumpet, I	t 49th Annual General Meeting lyderabad - 500016.			ingapur Hotel, 1-10-44/2 Attending the meeting
	If N	Лember, please sign he	 re	If Proxy, please sign here
	ned and handed over at the M ed to bring copy of the Annual	· ·		e Slip will be issued at the
-	ling shares in electronic form.		,	
Re	<b>SURYALAKSHM</b> gd. Office : Surya Towers, 6th F		_	0 003
	PRC	XY FORM		
Folio No:			* DP ID	
'			* Client ID	
/We		'	,	
Of				peing a member / member(s) of
Suryalakshmi Cotton Mil	LS LIMITED hereby appoint			of
	or failing			of
				o attend and vote for me/us on
my/our behalf at the 49th An thereof.	nual General Meeting of the Co	ompany to be held on 2	29th September,	2012 and at any adjournment
As witness my/our hand(s) th	sday of	2012		Affix 30 paise Revenue

**Note**: The proxy form must be deposited at the registered Office of the Company, not less than 48 hours before the time for holding meeting.

Stamp



Signed by the said



Notes

Notes

# Corporate Information

### Board of Directors

Sri L.N. Agarwal Chairman and Managing Director

Sri Paritosh K. Agarwal Managing Director

Sri R. Surender Reddy Dr. A. Nageswara Rao Sri Navrang Lal Tibrewal

Sri R.S. Agarwal

Sri R.S. Vidyasagar Nominee - IDBI Bank Limited

Sri H L Ralhan Director and Chief Executive (Denim Division)

Sri V.S.V. Rao Nominee - IFCI

### Company Secretary

Sri E.V.S.V.Sarma

### Vice-President (Finance)

Sri P.S.Subramanyam

### **Auditors**

M/s.Brahmayya & Co Hyderabad

### Bankers

State Bank of India Industrial Finance Branch Hyderabad State Bank of Hyderabad

Commercial Branch Secunderabad State Bank of Mysore

Sarojini Devi Road, Secunderabad **IDBI Bank Limited** 

Saidapet, Chennai.

### Registered Office

6th Floor, Surya Towers 105, S.P.Road

Secunderabad – 500 003

Phone Nos: (040) 27819856/57, 30571600

Fax No: (040) 27846854

Website: www.suryalakshmi.com

#### **Factories**

Yarn Division Amanagallu Mahabubnagar District

Andhra Pradesh - 509 321

Denim Division Village Nagardhan Tehsil Ramtek Nagpur Maharashtra - 440 010

### Registrar & Transfer Agent

Karvy Computershare Private Limited, Plot No 17-24, Vittalrao Nagar, Madhapur, Hyderabad - 500 081

Phone Nos: (040) 44655208



6th Floor, Surya Towers, 105, S.P.Road, Secunderabad – 500 003