### Date: 02.09. 2022

To,

To,

The Listing Department,	The Listing Department
BSE Limited	National Stock Exchange of India Limited
Phiroze Jeejeebhoy Towers,	Exchange Plaza, Plot No. C/1, G Block,
Dalal Street,	Bandra-Kurla Complex
Mumbai - 400 001.	Bandra (East), Mumbai-400 051.

Scrip Code : 532613

**Trading Symbol : VIPCLOTHNG** 

Dear Sir/Madam,

# Sub: Submission of Notice of the 32<sup>nd</sup> Annual General Meeting of the Company along with the Annual Report.

Pursuant to Regulation 34(1) of the SEBI Listing Obligations and Disclosure Requirements) Regulations 2015, please find enclosed herewith the Notice of 32<sup>nd</sup> Annual General Meeting (AGM) along with the Annual Report of the Company for the financial year 2021-22.

The AGM is scheduled to be held on Friday, September 23, 2022 at 11.30 a.m. through Video Conferencing ("VC")/ Other Audio Visual Means ("OAVM").

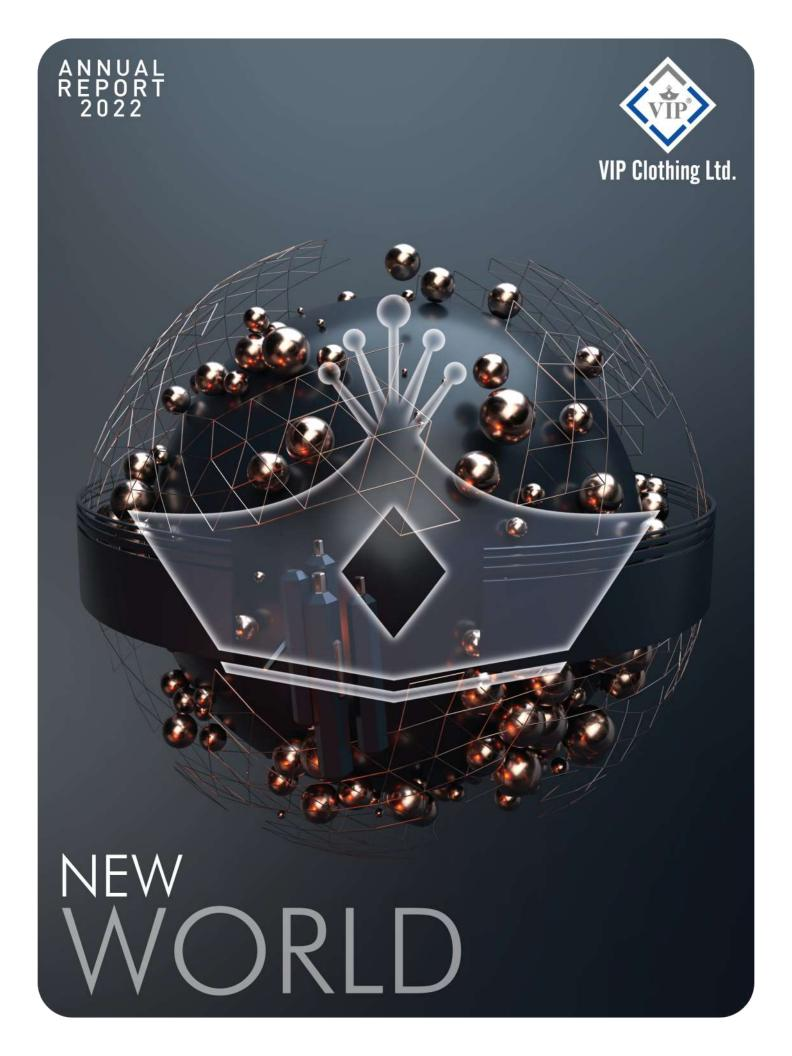
The Notice of AGM along with the Annual Report for the financial year 2021-22 is also available on the website of the Company.

This is for your information and record.

Thanking you.

Yours faithfully, For VIP Clothing Limited

ARCHANA MUNGUNTI Company Secretary Membership No.: A31071



# TRANSFORMING THROUGH DIGITALIZATION

# VISION To be in every Indian's

Wardrobe and Go Global

# MISSION

Join hands together to become an International Symbol of Excellence through continuous Customer Satisfaction, Innovations, Manpower Developments, Productivity Improvement, Quality Improvement, Cost Reduction and Time Managements.









PERFECT FIT & FRESHNESS ALL DAY



LIGHT IN WEIGHT & SKIN FRIENDLY \*Long Lasting Fragrance



60

# LIME FRAGRANT VEST

( www.vipinners.com ( VIP.Innerwear ) VIP\_Innerwear ( vipinnerwear ) vipinnerwear The actual colour, print and design on the garment could vary from the image.

ARRIVAL







PERFECT FIT & FRESHNESS ALL DAY



LIGHT IN WEIGHT & SKIN FRIENDLY \*Long Lasting Fragrance

**∲** 

R



( www.vipinners.com ( VIP.Innerwear ) VIP\_Innerwear vipinnerwear vipin






**BONUS KNITSHRUNK** 

\*Prevents Odour. Requires fewer washes: The actual colour, print and design on the garment could vary from the image 🌐 www.vipinners.com 👍 VIP.Innerwear 💟 VIP\_Innerwear 🥘 vipinnerwear



# **EXPERIENCE** LIKE NEVER $\prec$ PRESENTING MILANO BRIEF



**ELASTIC** 

FIT FABRIC LEADER LEADER LEADER

The actual colour, print and design on the garment could vary from the image.



## **Corporate Information**

### **Board of Directors**

Sunil J. Pathare Kapil J. Pathare Gopal Sehjpal Chetan Sheth Robin Banerjee Meher Castelino Chairman & Managing Director Whole Time Director Independent Director Independent Director Independent Director Independent Director

### **Chief Financial Officer**

Devendra Vyas

### **Company Secretary**

Archana Mungunti

### **Statutory Auditor**

M/s. M S K A & Associates, Chartered Accountants

### **Internal Auditor**

M/s. Haribhakti & Co. LLP Chartered Accountants

### **Bankers**

State Bank of India IDBI Bank Limited HDFC Bank Limited

### **Registered Office**

C-6, Road No.22, MIDC, Andheri (East), Mumbai 400 093. Phone :+ 91 22 28257624/27/33,40209000 Fax :+ 91 22 28371023/24 E-mail :investor.relations@viporg.com Website: http://www.vipclothing.in CIN : L18101MH1991PLC059804

### **Registrar & Transfer Agent**

Link Intime India Private Limited C-101, 247 Park, L B S Marg, Vikhroli (West), Mumbai - 400 083 Phone : + 91 22 49186000 Fax : + 91 22 49186060 Email : rnt.helpdesk@linkintime.co.in

### Contents

Corporate Information		1
Notice		2
Directors' Report		9
Corporate Governance Report		31
Management Discussion & Analysis		45
Auditors' Report		48
Balance Sheet		56
Statement of Profit & Loss		57
Cash Flow Statement		58
Notes to the Financial Statements		61
Financial Highlights	<sup>,</sup>	103

### **Plant Location**

Stitching Units	: 92/94, New GIDC, Umbergaon, Gujarat – 396171.
	: SF – 125/126/127, Appachimarmadam, Thingalur, Erode, Tamil Nadu – 638055.
Wind Mill	: Chinnakkully Village, Pappamaptty Panchayat, Coimbatore, Tamil Nadu – 641016.

### Chinnakkully Village, Pappamaptty Panchayat, Coimbatore, Tamil Nadu – 6410

### 32<sup>nd</sup> ANNUAL GENERAL MEETING

Day : Friday Date : 23<sup>rd</sup> September, 2022. Time : 11.30 a.m. Through Video Conferencing (VC) / Other Audio Visual Means (OAVM)



# NOTICE

NOTICE is hereby given that the 32nd Annual General Meeting of the Members of VIP Clothing Limited will be held on **Friday, 23rd day of September, 2022 at 11.30 a.m.** through Video Conferencing (VC)/ Other Audio Visual Means (OAVM), to transact the following business:

### ORDINARY BUSINESS:

### 1. Adoption of Financial Statements

To receive, consider and adopt the Audited Financial Statements for the Financial Year ended on March 31, 2022 and the Reports of the Directors and Auditors thereon.

### 2. Appointment of Director

To appoint a Director in place of Mr. Kapil J. Pathare (DIN: 01089517), who retires by rotation in terms of Section 152(6) of the Companies Act, 2013 and being eligible, offers himself for re-appointment.

By order of the Board of Directors For VIP Clothing Limited

Place: Mumbai Date: August 12, 2022 -/Sunil J. Pathare Chairman & Managing Director (DIN: 00192182)

### NOTES:

### I. GENERAL INFORMATION

- The Ministry of Corporate Affairs ('MCA') has vide its circular No. 2/2022 dated May 05, 2022, in continuation to its previous General Circulars (including General Circular No. 21/2021 dtd. 14th December, 2021) issued in respect to allowing Companies to hold AGM through video conferencing or other audio-visual means, has allowed the companies to organize AGM through Video Conferencing / Other Audio Visual Means in the year 2022 on or before 31st December, 2022 in accordance with the requirements laid down in Para 3 & 4 of General Circular Nos. 20/2020 dated 05.05.2020.
- 2. Since the AGM is being held through VC / OAVM, physical attendance of Members has been dispensed with. Accordingly, the facility for appointment of proxies will not be available for the AGM and hence the Proxy Form and Attendance Slip including Route Map are not annexed to this Notice.
- 3. In accordance with, the Circular No. 20/2020 dated 5th May, 2020 issued by MCA and Circular No. SEBI/HO/CFD/ CMD1/CIR/P/2020/79 dated 12th May, 2020 issued by SEBI, owing to the difficulties involved in dispatching of physical copies of the financial statements (including Report of Board of Directors, Auditor's report or other documents required to be attached therewith), such statements including the Notice of AGM are being sent in electronic mode to Members whose e-mail address is registered with the Company or the Depository Participant(s).
- 4. Members attending the AGM through VC/ OAVM shall be counted for the purpose of reckoning the quorum under Section 103 of the Act.
- 5. The Register of Members and Share Transfer Books of the Company will remain closed from **Friday**, **September 16**, **2022 to Friday**, **September 23**, **2022**. (both days inclusive)
- 6. Link Intime India Private Limited ("LIIPL") will be providing facility for voting through remote e-Voting, participation in the AGM through VC/OAVM facility and e-Voting during the AGM.
- 7. Pursuant to the provisions of Section 124(6) of the Companies Act, 2013 and Rule 6 of the Investor Education and Protection Fund Authority (Accounting, Audit, Transfer and Refund) Rules, 2016, as amended from time to time ("Rules"), the Company is mandatorily required to transfer all such shares respect of which dividend(s) has not been en-cashed or claimed by the shareholder(s) for last 7 (Seven) consecutive years or more to the Demat Account of IEPF Authority set up by the Central Government. A list of such shareholders is displayed on the website of the Company www.vipclothing.in. The Company has also sent individual communication through its RTA to the concerned shareholders.

In view of this, Members are requested to claim their unclaimed dividend from the Company which was declared in **FY 2014-15** immediately but not later than **September 24, 2022** failing which the above shares will get transferred to Demat Account of IEPF Authority.

Unclaimed dividend and shares which are transferred to IEPF authority earlier can be claimed by making an application to the IEPF Authority in Form No. IEPF - 5 available on www.iepf.gov.in.



- SEBI has mandated the submission of Permanent Account Number (PAN) by every securities market participant. Members holding shares in electronic form are therefore requested to submit their PAN to the DP with whom they maintain their demat accounts. Members holding shares in physical form should submit their PAN to Registrar and Share Transfer Agent, Link Intime India Private Limited or Company.
- Members holding shares in electronic form are requested to intimate immediately about any change in their Residential address or bank mandates to their Depository Participants with whom they are maintaining their demat accounts. Members holding shares in physical form are requested to intimate any change of address or bank mandate immediately to the Company at its Registered Office or to our Registrar and Share Transfer Agent, Link Intime India Private Limited, C-101, 247 Park, LBS Marg, Vikhroli (West), Mumbai –400083.
- 10. Members who have not registered their e-mail addresses so far, are requested to register their e-mail address for receiving all communications including Annual Report, Notices, Circulars etc., from the Company with their Depository Participants or with our Registrar and Share Transfer Agent, Link Intime India Private Limited.
- 11. Members desirous of obtaining any information concerning accounts of the Company are requested to address their queries to the Company at least Seven days prior the date of the meeting, through email on investor.relations@viporg.com. The same will be replied accordingly.
- 12. Members may be aware, that the Equity Shares of the Company have been sub-divided from one equity shares of `10/- each to 5 equity shares of `2/- each, in terms of Resolution passed by the Members of the Company at the Extra Ordinary General Meeting of the Company held on February 1, 2006. The Members who are still holding their share certificate of `10/- each of the Company required to exchange the same with new equity shares of `2/- each by sending the same to the Company's Registrar & Transfer Agent, Link Intime India Private Limited, since the old Share Certificate of `10/- each are no longer tradable.
- 13. In case of joint holders attending the AGM, the Member whose name appears as the first shareholder in the order of names as per the Register of Members of the Company will be entitled to vote.
- 14. The Notice of the 32nd AGM along with Annual Report for the financial year 2021-22, is available on the website of the Company namely www.vipclothing.in, websites of the Stock Exchanges, i.e. BSE Limited and National Stock Exchange of India Limited namely www.bseindia.com and www.nseindia.com respectively, and on the website of Link Intime India Private Limited namely https://instavote.linkintime.co.
- 15. As per Regulation 40 of the SEBI Listing Regulations, as amended, securities of listed companies can be transferred only in dematerialized form with effect from April 1, 2019, except in case of request received for transmission or transposition and re-lodged transfers of securities. Therefore, Members holding shares in physical form are requested to dematerialize shares held in physical form at the earliest available opportunity.
- 16. A brief profile of the Director retiring by rotation and proposed to be re-appointed at this AGM, nature of his expertise in specific functional areas, names of companies in which he holds directorship and Membership/Chairmanship of Board Committee(s), shareholding and relationship between Directors and Key Managerial Personnel as stipulated under Regulation 36 of SEBI Listing Regulations are provided in Annexure to this Notice.
- 17. To prevent fraudulent transactions, Members are advised to exercise due diligence and notify the Company of any changes in address or any intimation regarding demise of any Member as soon as possible. Members are also advised not to leave their demat account(s) dormant for long. Periodic statement of holdings should be obtained from the concerned Depository Participant and holdings should be verified.
- 18. Section 72 of the Companies Act, 2013, provides for Nomination by the Shareholders of the Company in the prescribed forms which are available on the website of the Company "www.vipclothing.in" shareholders requested to avail this facility.

### II. INSTRUCTIONS FOR ATTENDING THE AGM AND ELECTRONIC VOTING

### A. GENERAL INFORMATION

- Pursuant to provisions of Section 108 of the Companies Act, 2013 and Rule 20 of the Companies (Management and Administration) Rules, 2014, as amended by the Companies (Management and Administration) Amendment Rules, 2015 and Regulation 44 of SEBI (Listing Obligations and Disclosures Requirements), 2015 ("Listing Regulations"), the Company is pleased to provide members, the facility to exercise their vote at the 32nd AGM by electronic means and the business may be transacted through e-Voting services. The facility of casting the votes by the members using an electronic voting system ("remote e-Voting") will be provided by our RTA i.e, Link Intime India Private Limited.
- Corporate Members are requested to send a scanned copy (PDF/JPEG format) of the a certified copy of the Board Resolution authorising their representative to attend the AGM through VC/OAVM on their behalf and vote through remote e-Voting at the Meeting.
- 3. Mr. Rakesh Sanghani or on failing of him Mr. Marmik Patel, Practising Company Secretary from M/s. RS & MP Associates (Unique Code No. P2017MH061400) has been appointed as the Scrutinizer to scrutinize the e-Voting in a fair and transparent manner.
- 4. The Scrutinizer shall, after the conclusion of e-Voting at the AGM, first count the votes cast during the meeting, thereafter unblock the votes cast through remote e-Voting and shall make, not later than 48 hours of conclusion of the meeting, a Consolidated Scrutinizer's Report of the total votes cast in favour or against, if any, to the Chairman or a person authorised by him in writing, who shall countersign the same.



- 5. The Results declared along with the report of the Scrutinizer shall be placed on the website of the Company www.vipclothing.in and on the website of Link Intime India Private Limited https://instavote.linkintime.co.in. The Company shall simultaneously forward the results to National Stock Exchange of India Limited and BSE Limited, where the shares of the Company are listed.
- 6. The Members who have cast their vote by remote e-voting prior to the AGM may also attend/ participate in the AGM through VC / OAVM but shall not be entitled to cast their vote again.
- 7. The voting rights of Members shall be in proportion to their shares in the paid-up equity share capital of the Company as on the cut-off date.
- 8. Any person, who acquires shares of the Company and becomes a Member of the Company after sending of the Notice and holding shares as of the cut-off date, may obtain the login ID and password by sending a request at evoting@linkintime.co.in. However, if he/she is already registered with LIIPL for remote e-voting then he/she can use his/her existing User ID and password for casting the vote.

### B. INSTRUCTIONS FOR REMOTE E-VOTING AND E-VOTING DURING THE AGM

- The remote e-Voting period commence on Tuesday, September 20, 2022 at 10.00 a.m. and ends on Thursday, September 22, 2022 at 5.00 p.m. During this period, Members of the Company holding shares either in physical form or in dematerialized form as on the (Cut-off date) Friday, September 16, 2022 may cast their vote electronically. The e-Voting module shall be disabled by Link Intime India Private Limited for voting thereafter. Once the vote on resolution is casted by the Member, he shall not be allowed to change it subsequently.
- 2. The details of the process and manner for voting electronically are mentioned below:

### **REMOTE E-VOTING INSTRUCTIONS FOR SHAREHOLDERS:**

As per the SEBI circular dated December 9, 2020, individual shareholders holding securities in demat mode can register directly with the depository or will have the option of accessing various ESP portals directly from their demat accounts.

### Login method for Individual shareholders holding securities in demat mode is given below:

### 1. Individual Shareholders holding securities in demat mode with NSDL

- I. Existing IDeAS user can visit the e-Services website of NSDL viz... https://eservices.nsdl.com either on a personal computer or on a mobile. On the e-Services home page click on the "Beneficial Owner" icon under "Login"" which is available under 'IDeAS' section, this will prompt you to enter your existing User ID and Password. After successful authentication, you will be able to see e-Voting services under Value added services. Click on "Access to e-Voting" under e-Voting services and you will be able to see e-Voting page. Click on company name or e-Voting service provider name i.e. LINKINTIME and you will be re-directed to "InstaVote" website for casting your vote during the remote e-Voting period.
- II. If you are not registered for IDeAS e-Services, option to register is available at https://eservices.nsdl.com Select "Register Online for IDeAS Portal" or click at https://eservices.nsdl.com/SecureWeb/IdeasDirectReg.jsp
- III. Visit the e-Voting website of NSDL. Open web browser by typing the following URL: https://eservices.nsdl.com either on a personal computer or on a mobile. Once the home page of e-Voting system is launched, click on the icon "Login" which is available under 'Shareholder/Member' section. A new screen will open. You will have to enter your User ID (i.e. your sixteen-digit demat account number hold with NSDL), Password/OTP and a Verification Code as shown on the screen. After successful authentication, you will be redirected to NSDL Depository site wherein you can see e-Voting page. Click on company name or e-Voting service provider name i.e. LINKINTIME and you will be redirected to "InstaVote" website for casting your vote during the remote e-Voting period.

### 2. Individual Shareholders holding securities in demat mode with CDSL

- I. Existing users who have opted for Easi / Easiest, can login through their user id and password. Option will be made available to reach e-Voting page without any further authentication. The URL for users to login to Easi / Easiest are https://web.cdslindia.com/myeasi/home/login or www.cdslindia.com and click on New System Myeasi.
- II. After successful login of Easi/Easiest the user will be able to see the E Voting Menu. The Menu will have links of e-Voting service provider i.e. LINKINTIME. Click on LINKINTIME and you will be redirected to "InstaVote" website for casting your vote during the remote e-Voting period.
- III. If the user is not registered for Easi/Easiest, option to register is available at https://web.cdslindia.com/myeasi/Registration/ EasiRegistration.
- IV. Alternatively, the user can directly access e-Voting page by providing demat account number and PAN No. from a link in www.cdslindia.com home page. The system will authenticate the user by sending OTP on registered Mobile & Email as recorded in the demat Account. After successful authentication, user will be provided links for the respective ESP i.e. LINKINTIME. Click on LINKINTIME and you will be redirected to "InstaVote" website for casting your vote during the remote e-Voting period.



### 3. Individual Shareholders (holding securities in demat mode) login through their depository participants

You can also login using the login credentials of your demat account through your Depository Participant registered with NSDL/CDSL for e-Voting facility. Upon logging in, you will be able to see e-Voting option. Click on e-Voting option, you will be redirected to NSDL/CDSL Depository site after successful authentication, wherein you can see e-Voting feature. Click on company name or e-Voting service provider name i.e. LINKINTIME and you will be redirected to "InstaVote" website for casting your vote during the remote e-Voting period.

# Login method for Individual shareholders holding securities in physical form/ Non-Individual Shareholders holding securities in demat mode is given below:

Individual Shareholders of the company, holding shares in physical form / Non-Individual Shareholders holding securities in demat mode as on the cut-off date for e-voting may register for e-Voting facility of Link Intime as under:

- 1. Open the internet browser and launch the URL: https://instavote.linkintime.co.in
- 2. Click on "Sign Up" under 'SHARE HOLDER' tab and register with your following details: -

### A. User ID:

Shareholders holding shares in physical form shall provide Event No + Folio Number registered with the Company. Shareholders holding shares in NSDL demat account shall provide 8 Character DP ID followed by 8 Digit Client ID; Shareholders holding shares in CDSL demat account shall provide 16 Digit Beneficiary ID.

### B. PAN:

Enter your 10-digit Permanent Account Number (PAN) (Shareholders who have not updated their PAN with the Depository Participant (DP)/ Company shall use the sequence number provided to you, if applicable.

### C. DOB/DOI:

Enter the Date of Birth (DOB) / Date of Incorporation (DOI) (As recorded with your DP / Company - in DD/MM/YYYY format)

### D. Bank Account Number:

Enter your Bank Account Number (last four digits), as recorded with your DP/Company.

\*Shareholders holding shares in **physical form** but have not recorded 'C' and 'D', shall provide their Folio number in 'D' above

\*Shareholders holding shares in NSDL form, shall provide 'D' above

- Set the password of your choice (The password should contain minimum 8 characters, at least one special Character (@!#\$&\*), at least one numeral, at least one alphabet and at least one capital letter)
- Click "confirm" (Your password is now generated).
- 3. Click on 'Login' under 'SHARE HOLDER' tab.
- 4. Enter your User ID, Password and Image Verification (CAPTCHA) Code and click on 'Submit'.

### Cast your vote electronically:

- 1. After successful login, you will be able to see the notification for e-voting. Select 'View' icon.
- 2. E-voting page will appear.
- 3. Refer the Resolution description and cast your vote by selecting your desired option 'Favour / Against' (If you wish to view the entire Resolution details, click on the 'View Resolution' file link).
- 4. After selecting the desired option i.e. Favour / Against, click on '**Submit**'. A confirmation box will be displayed. If you wish to confirm your vote, click on '**Yes**', else to change your vote, click on 'No' and accordingly modify your vote.

### Guidelines for Institutional shareholders:

Institutional shareholders (i.e. other than Individuals, HUF, NRI etc.) and Custodians are required to log on the e-voting system of LIIPL at https://instavote.linkintime.co.in and register themselves as '**Custodian / Mutual Fund / Corporate Body'**. They are also required to upload a scanned certified true copy of the board resolution /authority letter/power of attorney etc. together with attested specimen signature of the duly authorised representative(s) in PDF format in the '**Custodian / Mutual Fund / Corporate Body'** login for the Scrutinizer to verify the same.

### Helpdesk for Individual Shareholders holding securities in physical mode/Institutional shareholders:

Shareholders facing any technical issue in login may contact Link Intime INSTAVOTE helpdesk by sending a request at enotices@linkintime.co.in or contact on: - Tel: 022-49186000.



### Helpdesk for Individual Shareholders holding securities in demat mode:

Individual Shareholders holding securities in demat mode may contact the respective helpdesk for any technical issues related to login through Depository i.e. NSDL and CDSL.

Login type	Helpdesk details
Individual Shareholders holding securities in demat mode with NSDL	Members facing any technical issue in login can contact NSDL helpdesk by sending a request at evoting@nsdl.co.in or call at toll free no.: 1800 1020 990 and 1800 22 44 30
Individual Shareholders holding securities in demat mode with CDSL	Members facing any technical issue in login can contact CDSL helpdesk by sending a request at helpdesk.evoting@cdslindia.com or contact at 022-23058738 or 22-23058542-43.

### Individual Shareholders holding securities in Physical mode has forgotten the password:

If an Individual Shareholders holding securities in Physical mode has forgotten the USER ID [Login ID] or Password or both then the shareholder can use the "Forgot Password" option available on the e-Voting website of Link Intime: https://instavote.linkintime.co.in

### Click on 'Login' under 'SHARE HOLDER' tab and further Click 'forgot password?'

Enter User ID, select Mode and Enter Image Verification code (CAPTCHA). Click on "SUBMIT".

In case shareholders is having valid email address, Password will be sent to his / her registered e-mail address. Shareholders can set the password of his/her choice by providing the information about the particulars of the Security Question and Answer, PAN, DOB/DOI, Bank Account Number (last four digits) etc. as mentioned above. The password should contain minimum 8 characters, at least one special character (@!#\$&\*), at least one numeral, at least one alphabet and at least one capital letter.

User ID for Shareholders holding shares in Physical Form (i.e. Share Certificate): Your User ID is Event No + Folio Number registered with the Company

### Individual Shareholders holding securities in demat mode with NSDL/CDSL has forgotten the password:

Shareholders who are unable to retrieve User ID/ Password are advised to use Forget User ID and Forget Password option available at abovementioned depository/depository participants website.

- It is strongly recommended not to share your password with any other person and take utmost care to keep your password confidential.
- For shareholders/ members holding shares in physical form, the details can be used only for voting on the resolutions contained in this Notice.
- During the voting period, shareholders/ members can login any number of time till they have voted on the resolution(s) for a particular "Event".

### Process and manner for attending the Annual General Meeting through InstaMeet:

- 1. Open the internet browser and launch the URL: https://instameet.linkintime.co.in
  - Select the "Company" and 'Event Date' and register with your following details: -
  - A. Demat Account No. or Folio No: Enter your 16 digit Demat Account No. or Folio No
  - Shareholders/members holding shares in CDSL demat account shall provide 16 Digit Beneficiary ID
  - Shareholders/ members holding shares in NSDL demat account shall provide 8 Character DP ID followed by 8 Digit Client
    ID
  - Shareholders/ members holding shares in physical form shall provide Folio Number registered with the Company
  - **B. PAN:** Enter your 10-digit Permanent Account Number (PAN) (Members who have not updated their PAN with the Depository Participant (DP)/ Company shall use the sequence number provided to you, if applicable.
  - C. Mobile No.: Enter your mobile number.
  - D. Email ID: Enter your email id, as recorded with your DP/Company.
  - Click "Go to Meeting" (You are now registered for InstaMeet and your attendance is marked for the meeting).



### Instructions for Shareholders to Speak during the Annual General Meeting:

- 1. Shareholders/ Members who would like to express their views / ask questions during the meeting may register themselves as a speaker by sending their request mentioning their names, demat account number / folio number, email id, mobile number at investor.relations@viporg.com from Friday, September 16, 2022, 10.00 A.M. to Tuesday, September 20, 2022, 5.00 P.M.
- 2. Those shareholders / members who have registered themselves as a speaker will only be allowed to express their views/ask questions during the meeting. The Company reserves the right to restrict the number of speakers depending on the availability of time for the 32nd AGM.
- 3. Shareholders will get confirmation on first cum first basis depending upon the provision made by the client.
- 4. Shareholders will receive "speaking serial number" once they mark attendance for the meeting.
- 5. Other shareholder may ask questions to the panellist, via active chat-board during the meeting.
- 6. Please remember speaking serial number and start your conversation with panellist by switching on video mode and audio of your device.

Shareholders are requested to speak only when moderator of the meeting/ management will announce the name and serial number for speaking.

### Instructions for Shareholders to Vote during the Annual General Meeting through InstaMeet:

Once the electronic voting is activated by the scrutinizer/moderator during the meeting, shareholders/members who have not exercised their vote through the remote e-voting can cast the vote as under:

- 1. On the Shareholders VC page, click on the link for e-Voting "Cast your vote".
- 2. Enter your 16 digit Demat Account No. / Folio No. and OTP (received on the registered mobile number/ registered email Id) received during registration for InstaMEET and click on 'Submit'.
- 3. After successful login, you will see "Resolution Description" and against the same the option "Favour/Against" for voting.
- 4. Cast your vote by selecting appropriate option i.e. "Favour/Against" as desired. Enter the number of shares (which represents no. of votes) as on the cut-off date under 'Favour/Against'.
- After selecting the appropriate option i.e. Favour/Against as desired and you have decided to vote, click on "Save". A confirmation box will be displayed. If you wish to confirm your vote, click on "Confirm", else to change your vote, click on "Back" and accordingly modify your vote.
- 6. Once you confirm your vote on the resolution, you will not be allowed to modify or change your vote subsequently.

**Note:** Shareholders/ Members, who will be present in the Annual General Meeting through InstaMeet facility and have not casted their vote on the Resolutions through remote e-Voting and are otherwise not barred from doing so, shall be eligible to vote through e-Voting facility during the meeting. Shareholders/ Members who have voted through Remote e-Voting prior to the Annual General Meeting will be eligible to attend/ participate in the Annual General Meeting through InstaMeet. However, they will not be eligible to vote again during the meeting.

Shareholders/ Members are encouraged to join the Meeting through Tablets/ Laptops connected through broadband for better experience.

Shareholders/ Members are required to use Internet with a good speed (preferably 2 MBPS download stream) to avoid any disturbance during the meeting.

Please note that Shareholders/ Members connecting from Mobile Devices or Tablets or through Laptops connecting via Mobile Hotspot may experience Audio/Visual loss due to fluctuation in their network. It is therefore recommended to use stable Wi-Fl or LAN connection to mitigate any kind of aforesaid glitches. In case shareholders/ members have any queries regarding login/ e-voting, they may send an email to instameet@linkintime.co.in or contact on: - Tel: 022-49186175.

By order of the Board of Directors For VIP Clothing Limited

Place: Mumbai Date: August 12, 2022 -/Sunil J. Pathare Chairman & Managing Director (DIN: 00192182)



# **PROFILE OF DIRECTOR BEING RE-APPOINTED**

Details of Directors seeking appointment/re-appointment at the Annual General Meeting (Pursuant to Regulation 36(3) of the SEBI (LODR) Regulation 2015) and Secretarial Standard -2.

Name of the Director	Mr. Kapil Pathare
Date of Birth/Age	05th September, 1979, 42 Years
Qualification	B.Com, MBA
Brief resume including nature of expertise	Mr. Kapil Jaykumar Pathare is the Promoter and the Whole time Director of our Company. He holds a Bachelor"s degree in Commerce from University of Mumbai obtained in June, 1999 and a Masters in Business Administration (Entrepreneurship and Family Business) degree from Narsee Monjee Institute of Management Studies obtained in August, 2002. He looks after the overall production activities of the Company. Mr. Kapil J. Pathare is having vast knowledge on manufacturing process, production and quality control in the hosiery industry.
Recognition or awards	<ul> <li>Bharat Nirman Award for Young Entreprenur, New Delhi.</li> <li>Business Award Summit, JW Marriott, Baku, Azerbaijan.</li> <li>Leaders Award – Brand of the year 2021.</li> <li>National Business Excellence &amp; Achiever's Award 2021 awarded by Governor Shri Bhagat Singh Koshyari.</li> </ul>
Relationship with other Directors	Younger brother of Mr. Sunil Pathare, Chairman and Managing Director.
Directorship held in other listed companies	NIL
Membership/Chairmanship of Committees of other listed companies	NIL
No of shares held in the Company as on March 31, 2022	1,48,15,548 Equity shares

# **DIRECTORS' REPORT**

### To, THE MEMBERS VIP CLOTHING LIMITED

The Directors of your Company are pleased to present, the 32nd Annual Report, on the working and the progress of the Company, along with audited financial statement of the Company for the financial year ended on **March 31**, **2022** and Report of the Auditors thereon.

### 1. FINANCIAL RESULTS

	Current Year Ended March 31, 2022	Previous Year Ended March 31, 2021
Revenue from Operations	18,175.31	14,305.23
OtherIncome	375.13	206.61
Profit before Interest & finance charge, Depreciation & Income Tax	898.71	504.46
Interest & Finance charges	(925.84)	(1,090.38)
Depreciation	(384.82)	(393.40)
Profit/(Loss) Before Tax (Before Exceptional Income)	(411.95)	(979.32)
Exceptional (Loss)/Income	-	-
Profit/(Loss) Before Tax after Exceptional (loss)/income	(411.95)	(979.32)
(Income Tax)	· · · · · ·	( )
Provision for Income tax Expense for prior periods	-	-
Deferred Tax	(190.63)	(874.77)
Profit/(Loss) from continuing operations	(221.32)	(104.55)
Profit/(Loss) from discontinued operations		-
Profits/(Loss) for the year	(221.32)	(104.55)
Other Comprehensive income (net of tax)	21.79	2.32
Cashflow Hedge through other Comprehensive income (net of tax)	(18.45)	(52.00)
Total Comprehensive Income attributable to owners of Company	(217.98)	(154.23)
Profit Brought forward	(419.42)	(317.21)
Deletion for the year on account of transition – INDAS-116	-	-
Profit available for appropriation	(618.95)	(419.42)
Appropriation		
Dividend and Tax on dividend		-
Closing balance in retain earnings	(618.95)	(419.42)

### 2. OPERATIONS

Revenue from operations for the financial year 2021-22 stood to ₹ 181.75 Crore as against ₹ 143.05 Crore in the previous financial year 2020-21. There was an increase in the revenue by 27% as compared to the previous year.

The Earnings before Interest, Tax, Depreciation and Amortisation (EBITDA) during the current year stood around 5% as against the 4% in the previous year.

The Net loss for the financial year 2021-22, stood around ₹2.21 Crore as against the Net Loss of ₹1.04 Crore in the previous financial year 2020-21.

### 3. DIVIDEND

Due to loss in the financial year 2021-22, the Board has not recommended any dividend on Equity Share Capital for the financial year ended on March 31, 2022.

### 4. TRANSFER TO RESERVE

Due to loss in the current and previous financial year, no amount has been transferred to General Reserve for current and previous financial year.

### 5. SHARE CAPITAL

During the year under review there is no change in share capital of the Company.



(₹in Lakhs)



### 6. SUBSIDIARY

The Company does not have any Subsidiary Company.

### 7. FIXED DEPOSIT

During the year, the Company has not accepted any fixed deposits under the Companies Act, 2013.

### 8. CORPORATE GOVERNANCE

As per Schedule V read with Regulation 34(3) of the SEBI (Listing Obligations and Disclosure Requirements) Regulations, 2015, a separate section on Corporate Governance practice followed by the Company, together with the certificate from Company's Auditors Confirming the compliance on Corporate Governance forms an integral part of this report.

### 9. EXTRACT OF ANNUAL RETURN

The details forming part of the extract of the Annual Return in Form MGT-9 as on March 31, 2022, as per required under Section 92 of the Companies Act, 2013, have been appended as Annexure – A to this Report.

### 10. NUMBER OF MEETING OF THE BOARD

The Board of Directors met 4 (Four) times during the financial year 2021-22. The intervening gap between the Meetings was within the period prescribed under the Companies Act, 2013. The details of the Board Meetings and the attendance of the Directors are provided in the Corporate Governance Report.

### 11. VIGIL MECHANISM / WHISTLE BLOWER POLICY

The Company believes in conducting its affairs in a fair and transparent manner by adopting the highest standards of professionalism, honesty, integrity and ethical behaviour. In order to achieve the same, the Company has formulated a Whistle Blowers Policy to provide a secure environment and to encourage all employees and Directors of the Company, Members, customers, vendors and/ or third party intermediaries to report unethical, unlawful or improper practices, acts or activities in the Company if any and to prohibit managerial personnel from taking any adverse action against those employees who report such practices in good faith. The Whistle Blower Policy is available on the website of the Company at www.vipclothing.in.

### 12. NOMINATION AND REMUNERATION POLICY

The Board of Directors has framed a policy which lays down a framework in relation to remuneration of Directors, Key Managerial Personnel and Senior Management of the Company. This policy also lays down criteria for selection and appointment of Board Members. The policy is available on the website of the Company www.vipclothing.in.

### 13. RELATED PARTY TRANSACTIONS

All the Related Party Transactions entered by the Company during the year under review were in the ordinary course of business, on arm's length basis and in accordance with the provisions of the Act read with the Rules issued thereunder and the SEBI (Listing Obligations and Disclosure Requirements) Regulations, 2015. There were no material related party transactions during the year under review. Accordingly, no transactions are being reported in Form AOC-2 in terms of Section 134 of the Act read with Rule 8 of the Companies (Accounts) Rules, 2014.

### 14. CORPORATE SOCIAL RESPONSIBILITY

The details about the initiatives taken by the Company on Corporate Social Responsibility (CSR) activities during the year are as per the annexure attached to the Companies (Corporate Social Responsibility Policy) Rules, 2014 have been appended as Annexure – B to this Report. The policy is available on the website of the Company www.vipclothing.in.

### 15. RISK MANAGEMENT POLICY AND INTERNAL ADEQUACY

The Company has formed a Risk Management Committee in accordance with the requirements of Regulation 21 of SEBI (Listing Obligations and Disclosure Requirements), Regulations, 2015. The Committee is responsible for reviewing the risk management plan and ensuring its effectiveness.

The Company's internal control systems are commensurate with the nature of its business and the size and complexity of operations. These systems are routinely tested and certified by Statutory as well as Internal Auditors' and cover all offices, factories and key business areas, significant audit observations and follow up actions thereon are reported to the Audit Committee. The Audit Committee reviews adequacy and effectiveness of the Company's internal control environment and monitors the implementation of audit recommendations, including those relating to strengthening of the Company's risk management systems.

# 16. DISCLOSURE UNDER THE SEXUAL HARASSMENT OF WOMEN AT WORKPLACE (PREVENTION, PROHIBITION AND REDRESSAL) ACT, 2013

The Company strongly believes in providing a safe and harassment free workplace for each and every individual working for the Company through various interventions and practices. It is the continuous endeavour of the Management of the Company to create and provide an environment to all its employees that is free from discrimination and harassment including sexual harassment. The Company has constituted Internal Complaints Committee (ICC).

During the year under review, no complaints pertaining to sexual harassment were received by the Committee.

### 17. DIRECTORS RESPONSIBILITY STATEMENT

To the best of knowledge and belief and according to the information and explanation obtained by them, the Directors make the following statement in terms of Section 134(3)© of the Companies Act, 2013 that:

- (a) in the preparation of the annual accounts of the Company for the financial year ended on March 31, 2022, the applicable accounting standards have been followed along with proper explanation relating to material departures;
- (b) the Directors have selected such accounting policies and applied them consistently and made judgments and estimates that are reasonable and prudent so as to give a true and fair view of the state of affairs of the Company as at March 31, 2022 and of the loss of the Company for the year ended on March 31, 2022;
- (c) the Directors have taken proper and sufficient care for the maintenance of adequate accounting records in accordance with the provisions of the Companies Act, 2013 for safeguarding the assets of the Company and for preventing and detecting fraud and other irregularities;
- (d) the Directors have prepared the annual accounts on a going concern basis;
- (e) the Directors have laid down internal financial controls to be followed by the Company and that such internal financial controls are adequate and operating effectively;
- (f) the Directors have devised proper systems to ensure compliance with the provisions of all applicable laws and that such systems are adequate and operating effectively.

### 18. SIGNIFICANT AND MATERIAL ORDERS PASSED BY THE REGULATORS OR COURTS OR TRIBUNALS

No significant and material orders were passed by the Regulators/Courts/Tribunals during the year which would impact the going concern status of the Company's future operations.

### **19. AUDITORS**

M/s. MSKA & Associates, Chartered Accountants, Mumbai, [Firm Registration No. 105047W], the Statutory Auditors of the Company, were appointed by the Shareholders at their meeting held on September 24, 2021 for a period of 5 years i.e. up to conclusion of Thirty Sixth Annual General Meeting.

Accordingly, the Auditors have given the audit report for the year ended on March 31, 2022. The said Auditors' Report does not contain any qualifications, reservations or adverse remarks.

### 20. COST RECORD AND COST AUDIT

There has been no notification till date, covering our industry for the purpose of maintenance of Cost Accounting Records and Cost Audit for the financial year 2021-22.

### 21. SECRETARIAL AUDIT

Pursuant to the provisions of Section 204 of the Companies Act, 2013 and Rules made thereunder, the Company has appointed Mr. Rakesh Sanghani, Practicing Company Secretary (FCS No. 7647) (C.P.No.6302) to undertake the Secretarial Audit of the Company.

The Secretarial Audit Report for the financial year ended on March 31, 2022 is appended as Annexure – C to this Report. There are no qualifications, reservations or adverse remarks in the report.

### 22. BOARD OF DIRECTORS AND KEY MANAGERIAL PERSONNEL

There has been no change in the composition of Board of Directors of the Company during the year under review.

### **Retirement by rotation**

Pursuant to Section 152(6) of the Companies Act, 2013, Mr. Kapil J. Pathare would retire by rotation at the forthcoming AGM and being eligible, offers himself for re-appointment.



### Key Managerial Personnel

Pursuant to the provisions of Section 203 of the Companies Act, 2013, the Company has the following Key Managerial Personnel:

- 1. Mr. Sunil J. Pathare Chairman & Managing Director
- 2. Mr. Kapil J. Pathare Whole-time Director
- 3. Mr. Devendra Vyas Chief Financial Officer
- 4. Mrs. Archana Mungunti Company Secretary & Compliance officer

### 24. BOARD INDEPENDENCE

The Board of the Company as on March 31, 2022 consisted of 6 (Six) Directors out of which 4 (Four) are Independent Directors and 2 (Two) are Executive Directors.

All the Independent Directors have given declarations that they meet the criteria of Independence mentioned under Regulation 16(b) of Chapter IV of SEBI's (Listing Obligations and Disclosure Requirements) Regulations, 2015 and Section 149(6) of the Companies Act, 2013.

### 25. PERFORMANCE EVALUATION OF BOARD

Pursuant to the provisions of the Companies Act, 2013 and SEBI's (Listing Obligations and Disclosure Requirements) Regulations, 2015 and SEBI circular no. SEBI/HO/CFD/CMD/CIR/P/2017/004 dated January 5, 2017, the Board carried out an annual evaluation of performance of its own and it's Committees and the Directors individually. At the meeting of Independent Directors held on February 09, 2022 and as per the criteria specified by SEBI all the relevant factors for evaluating the performance of the Committees and of the Board was discussed.

### 26. PARTICULARS OF LOANS, GUARANTEES OR INVESTMENTS

The Company has not given any Loans, Guarantees and also not made any Investments under Section 186 of the Companies Act, 2013.

### 27. FAMILIARISATION PROGRAMMES FOR DIRECTORS

Pursuant to Section 149 read with Schedule IV, Part III of the Companies Act, 2013 and Regulation 25 of the SEBI's (Listing Obligations and Disclosure Requirements) Regulations, 2015, the Company familiarizes its Independent Directors on their roles, rights, responsibilities, nature of the industry in which the Company operates, business model of the Company and its products as a regular practice.

### 28. STATUTORY INFORMATION

The information on conservation of energy, technology absorption and foreign exchange earnings and outgo pursuant to Section 134(3)(m) of the Companies Act, 2013 read with Rule 8(3) of the Companies (Account) Rules, 2014 is given in Annexure – D to this report.

The information required under Section 197(12) of the Companies Act, 2013 read with Sub Rule 2 and 3 of Rule 5 of the Companies (Appointment and Remuneration of Managerial Personnel) Rules, 2014 and forming part of the Directors Report for the year ended on March 31, 2022 is given in a separate Annexure - E to this Report.

None of the Employees of the Company are in receipt of Rupees One Crore and Two Lakhs per annum or Rupees Eight Lakhs and Fifty Thousand per month during the year under review.

None of the employees listed in the said Annexure are a relative of any Director of the Company. None of the employees hold (by himself or along with his spouse and dependent children) more than two per cent of the Equity Shares of the Company.

The Business Responsibility Reporting as required by Regulation 34(2)(f) of Chapter IV of SEBI's (Listing Obligations and Disclosure Requirements) Regulations, 2015, is not applicable to your Company for the financial year ending on March 31, 2022.

### 29. CREDIT RATING

The Credit Rating rationale as on October 28, 2021, CRISIL has affirmed the following rating with respect to the Credit Bank Facilities availed by the Company as follows;

Total Bank Loan Facilities Rated	₹ 123.4 Crores
Long Term Rating	CRISIL BB/Stable (Reaffirmed and outlook revised to 'Stable')
Short Term Rating	CRISIL A4+ (Reaffirmed)



### 30. LISTING

Equity shares of the Company are listed on the BSE Limited (BSE) and National Stock Exchange of India Limited (NSE) and listing fees have been paid accordingly.

### **31. ACKNOWLEDGEMENT**

The Directors of your Company acknowledge with deep sense of appreciation the encouragement, support and co-operation received by the Company from its Bankers viz. State Bank of India, IDBI Bank Limited, HDFC Bank Limited and BSE Limited, National Stock Exchange of India Limited, Members; Suppliers and Esteemed Customers of the Company.

### **32. CAUTIONARY STATEMENT**

Statement made in the Annual Report including those stated under the caption "Management Discussion and Analysis" describing the Company's plan, projections and expectations may constitute "forward looking statement" within the meaning of applicable laws and regulations. Actual results may differ materially from those either expressed or implied.

For and on behalf of the Board

Place: Mumbai Date: May 30, 2022 Sd/-Sunil J. Pathare Chairman & Managing Director (DIN: 00192182)



### **ANNEXURE - A**

### MGT – 9

# EXTRACT OF ANNUAL RETURN

As on Financial Year ended on 31.03.2022 (Pursuant to Section 92(3) of the Companies Act, 2013 and rule 12(1) of the Companies (Management & Administration Rules, 2014)

### I. REGISTRATION & OTHER DETAILS

1	CIN	L18101MH1991PLC059804
2	Registration Date	January 14, 1991
3	Name of the Company	VIP Clothing Limited
4	Category/Sub-Category of the Company	Company limited by Shares/Indian Non-government Company
5	Address of the Registered Office & Contact Details	C-6, Road No.22, MIDC, Andheri (East), Mumbai – 400 093, Maharashtra, Tel : 022-28257624/27/33, 40209000, Email: <u>investor.relations@viporg.com</u> Website: <u>www.vipclothing.in</u>
6	Whether listed company	Yes
7	Name, Address & Contact details of the Registrar & Transfer Agent	Link Intime India Private Limited C-101, 247 Park, L B S Marg, Vikhroli (West), Mumbai – 400 083 Tel : +91 22 49186000 Fax : +91 22 49186060 Email: rnt.helpdesk@linkintime.co.in

### II. PRINCIPAL BUSINESS ACTIVITIES OF THE COMPANY

Sr. N	Name and Description of Main Products	NIC Code of the Products/Services	% to total turnover of the Company
1	Hosiery Product	14309	100%

### III. PARTICULARS OF HOLDING, SUBSIDIARY AND ASSOCIATE COMPANIES

There are no Holding, Subsidiary and Associate Companies.

### IV. SHARE HOLDING PATTERN (EQUITY SHARE CAPITAL BREAKUP AS PERCENTAGE OF TOTAL EQUITY)

### i) CATEGORY-WISE SHARE HOLDING

Cat	tegory of Shareholders	No. of Sh	No. of Shares held at the beginning of the year				No. of Shares held at the end of the year			
		Demat	Physical	Total	% of Total Shares	Demat	Physical	Total	% of Total Shares	during the year
Α.	Promoters									
1)	Indian									
a)	Individual / HUF	43791374	-	43791374	53.02	40824038	-	40824038	49.42	(3.59)
b)	Central Govt.	-	-	-	-	-	-	-	-	-
c)	State Govt(s)	-	-	-	-	-	-	-	-	-
d)	Bodies Corporate	-	-	-	-	-	-	-	-	-
e)	Banks / FI	-	-	-	-	-	-	-	-	-
f)	Any Other	-	-	-	-	-	-	-	-	-
i)	Body Corporate	30000	-	30000	0.03	80000	-	80000	0.10	0.07
Sub	o Total (A)(1):	43821374	-	43821374	53.05	40904038	-	40904038	49.52	(3.53)



Category of Shareholders	No. of Sha	ares held at th	e beginning o	of the year	No. of Shares held at the end of the year				% Change during
	Demat	Physical	Total	% of Total Shares	Demat	Physical	Total	% of Total Shares	the year
2) Foreign									
a) NRIs Individual	-	-	-	-	-	-	-	-	-
b) Other Individuals	-	-	-	-	-	-	-	-	-
c) Bodies Corporate	-	-	-	-	-	-	-	-	-
d) Banks/FI	-	-	-	-	-	-	-	-	-
e) Any Other	-	-	-	-	-	-	-	-	-
Sub Total (A)(2)	-	-	-	-	-	-	-	-	-
Total Shareholding of Promoter (A)= (A)(1)+(A)(2)	43821374	-	43821374	53.05	40904038	-	40904038	49.52	(3.53)
B. Public Shareholding									
1) Institutions									
a) Mutual Funds/UTI	875	-	875	-	875	-	875	0.00	-
b) Venture Capital Funds	-	-	-	-	-	-	-	-	-
c) Alternate Investment Funds	-	-	-	-	-	-	-	-	-
d) Foreign Venture Capital Investors	-	-	-	-	-	-	-	-	-
e) Foreign Portfolio Investor	222026	-	222026	0.27	300872	-	300872	0.36	0.09
f) Financial Institutions / Banks	-	-	-	-	-	-	-	-	-
g) Insurance Companies	-	-	-	-	-	-	-	-	-
h) Provident Funds/ Pension Funds	-	-	-	-	-	-	-	-	-
I) Any Other (Specify)	-	-	-	-	-	-	-	-	-
Sub Total (B)(1):-	222901	-	222901	0.27	301747	-	301747	0.36	0.09
2) Central Government / State Government (s) / President of India Central Government / State Government (s)	-	-	-	-	-	-	-	-	-
Sub Total (B) (2)	-	-	-	-	-	-	-	-	-
3) Non-Institutions									
a) Individuals									
<ol> <li>Individual shareholders holding nominal share capital up to Rs. 1 lakhs.</li> </ol>	16911578	512619	17424197	21.10	23919000	475435	24394435	29.53	8.44
<li>ii) Individual shareholders holding nominal share capital in excess of Rs. 1 lakhs.</li>	5186456	341250	5527706	6.69	10386960	341250	10728210	12.99	6.30
b) NBFCs registered with RBI	-	-	-	-	-	-	-	-	-
c) Employee Trusts	-	-	-	-	-	-	-	-	-
d) Overseas Depositories(holding									
DRs) (balancing figure)	-	-	-	-	-	-	-	-	-
e) Any Other (Specify)									
i) Trusts	500	-	500	0.00	500	-	500	-	-
ii) Hindu Undivided Family	1552571	-	1552571	1.88	1796443	-	1796443	2.18	0.30
iii) Non Resident Indians (Non Repat)	200741	-	200741	0.24	342640	-	342640	0.41	0.17
iv) Non Resident Indians (Repat)	275546	1750	277296	0.34	409281	1750	411031	0.50	0.16
v) Clearing Member	6340656	-	6340656	7.68	148276	-	148276	0.18	(7.50)
vi) Bodies Corporate	6409083	82687	6491770	7.86	2704067	82687	2786754	3.37	(4.49)
vii) IEPF	736807	-	736807	0.89	782445	-	782445	0.94	0.05
Sub Total (B)(3)	37613938	938306	38552244	46.71	40489612	901122	41390734	50.11	3.40
Total Public Shareholding(B)= (B)(1)+(B)(2)+(B)(3)	37836839	938306	38775145	46.95	40791359	901122	41692481	50.48	3.53
Total (A)+(B)	81658213	938306	82596519	100.00	81695397	901122	82596519	100	-
C) Non Promoter - Non Public									
<ol> <li>Custodian/DR Holder</li> <li>Employee Benefit Trust (under SEBI (Share based Employee Benefit) Regulations, 2014)</li> </ol>	-	-	-	-	-	-	-	-	-
Grand Total (A+B+C)	81658213	938306	82596519	100.00	81695397	901122	82596519	100	





### ii) Shareholding of Promoters (including Promoter Group)

Sr	Shareholders Name	Shareholdin	a at the begin	ning of the year	Shareho			
No.		No of Shares	% of total Shares of the Company	% of Shares	No. of shares	•	% of Shares Pledged/ encumbered to total shares	% change during the year
1	Sunil Jaykumar Pathare	1,67,42,008	20.27	-	1,67,42,008	20.27	-	-
2	Kapil Jaykumar Pathare	1,48,15,548	17.94	-	1,48,15,548	17.94	-	-
3	Jaykumar Khanderao Pathare*	1,15,500	0.14	-	-	-	-	(0.14)
4	Lalita Jaykumar Pathare	1,03,07,937	12.48	-	7338652	8.88	-	(3.60)
5	Heena Sunil Pathare	8,34,443	1.01	-	8,34,443	1.01	-	-
6	Ashwini Kapil Pathare	6,87,138	0.83	-	6,87,138	0.83	-	-
7	Kanishk Sunil Pathare	288800	0.35	-	406249	0.49	-	0.14
8	Maxwell Capital Management Private Limited	30,000	0.03	-	80000	0.10	-	-
	Total	4,38,21,374	53.05	-	40904038	49.52	-	0.07

\*1,15,500 Equity Shares of the Company held by Late Shri Jaykumar Pathare were transmitted to Mrs. Lalita Jaykumar Pathare.

### iii) Changes in promoters' shareholding (including Promoter Group)

Sr No.	Name & Type of Transaction	Shareholding a of the		Cumulative Shareholding during the year	
		No. of Shares	% of total shares of the company	No. of Shares	% of total shares of the company
1	SUNIL JAYKUMAR PATHARE				
	At the beginning of the year	16742008	20.27	16742008	20.27
		0.00	0.00	0.00	0.00
	At the end of the year			16742008	20.27
2	KAPIL JAYKUMAR PATHARE				
	At the beginning of the year	14815548	17.94	14815548	17.94
		0.00	0.00	0.00	0.00
	At the end of the year			14815548	17.94
3	LALITA JAYKUMAR PATHARE				
	At the beginning of the year	10307937	12.48	10307937	12.48
	22.02.2022	(100000)	(1.21)	9307937	11.27
	23.02.2022	(583199)	(0.71)	8724738	10.56
	25.02.2022	(205806)	(0.25)	8518932	10.31
	02.03.2022	(1045780)	(1.27)	7473152	9.05
	03.03.2022	(250000)	(0.30)	7223152	8.75
	04.03.2022 (by way of Transmission)	115500	0.14	7338652	8.88
	At the end of the year			7338652	8.88
4	HEENA SUNIL PATHARE				
	At the beginning of the year	834443	1.01	834443	1.01
		0.00	0.00	0.00	0.00
	At the end of the year			834443	1.01



Sr No.	Name & Type of Transaction	Shareholding a of the		Cumulative Shareholding during the year	
		No. of Shares	% of total shares of the company	No. of Shares	% of total shares of the company
5	ASHWINI KAPIL PATHARE				
	At the beginning of the year	687138	0.83	687138	0.83
		0.00	0.00	0.00	0.00
	At the end of the year			687138	0.83
6	KANISHK SUNIL PATHARE				
	At the beginning of the year	288800	0.35	288800	0.35
	08.09.2021	27000	0.03	315800	0.38
	08.11.2021	43000	0.05	358800	0.43
	09.11.2021	10000	0.01	368800	0.45
	10.11.2021	12449	0.01	381249	0.46
	11.11.2021	15000	0.02	396249	0.48
	17.11.2021	10000	0.01	406249	0.49
	At the end of the year			406249	0.49
7	JAYKUMAR KHANDERAO PATHARE	115500	0.14	0	0
	At the beginning of the year	0	0.00	0	0.00
	Trasmission (dt.21.02.2022)	(115500)	(0.14)	0.00	0.00
	At the end of the year			0	0.00
8	MAXWELL CAPITAL MANAGEMENT PRIVATE LIMITED				
	At the beginning of the year	50000	0.06	50000	0.06
	06.09.2021	30000	0.04	80000	0.10
	At the end of the year			80000	0.10

### iv) Shareholding pattern of top ten shareholders (other than Directors, Promoters and Holders of GDR and ADRs):

Sr No.	For each of the Top 10 Shareholders	Shareholding at the beginning of the year		Cumulative Shareholding during the year	
	Name & Type of Transaction	No. of Shares	% of total shares of the company	No. of Shares	% of total shares of the company
1	MUKESH GOBINDRAM KIMTANI				
	At the beginning of the year	0	0	0	0
	25.02.2022	1606231	1.94	1606231	1.94
	04.03.2022	1000000	1.21	2606231	3.16
	11.03.2022	250000	0.30	2856231	3.46
	At the end of the year			2856231	3.46
2	CHETAN KANTILAL MEHTA				
	At the beginning of the year	0	0	0	0
	11.02.2022	200	0.00	200	0.00
	18.02.2022	254879	0.31	255079	0.31
	25.02.2022	16000	0.02	271079	0.33
	04.02.2022	37365	0.05	308444	0.37



### iv) Shareholding pattern of top ten shareholders (other than Directors, Promoters and Holders of GDR and ADRs):

Sr No.	For each of the Top 10 Shareholders	Shareholding a of the			Shareholding the year
	Name & Type of Transaction	No. of Shares	% of total shares of the company	No. of Shares	% of total shares of the company
	11.03.2022	89270	0.11	397714	0.48
	18.03.2022	102139	0.12	499853	0.61
	25.03.2022	221490	0.27	721343	0.87
	31.03.2022	99657	0.12	821000	0.99
	At the end of the year	0	0	821000	0.99
3	INVESTOR EDUCATION AND PROTECTION FUND AUTHORITY MINISTRY OF CORPORATE AFFAIRS				
	At the beginning of the year	736807	0.89	0	0
	10.12.2021	45638	0.06	782445	0.95
	At the end of the year	0	0	782445	0.95
4	JOHAR H ZOJWALLA				
	At the beginning of the year	669372	0.81	0	0
	At the end of the year	0	0	669372	0.81
5	RVB ENTERPRISES LLP				
	At the beginning of the year	500000	0.61	0	0
	At the end of the year	0	0	500000	0.61
6	TASNEEM JOHAR ZOJWALLA				
	At the beginning of the year	384975	0.47		
	At the end of the year			384975	0.47
7	SURENDRA N SANGHAVI				
	At the beginning of the year	0	0	0	0
	07.01.2022	136107	0.16	136107	0.16
	14.01.2022	(69000)	(0.08)	67107	(0.08
	18.02.2022	(22807)	(0.03)	44300	0.05
	11.03.2022	47140	0.06	91440	0.11
	18.03.2022	124060	0.15	215500	0.26
	25.03.2022	105627	0.13	321127	0.39
	31.03.2022	7	0.00	321134	0.39
	At the end of the year			321134	0.39



### iv) Shareholding pattern of top ten shareholders (other than Directors, Promoters and Holders of GDR and ADRs):

Sr No.	For each of the Top 10 Shareholders	Shareholding a of the		Cumulative Shareholding during the year	
	Name & Type of Transaction	No. of Shares	% of total shares of the company	No. of Shares	% of total shares of the company
8	KUNAL GOVIND KATARIA				
	At the beginning of the year	0	0	0	0
	18.02.2022	238000	0.29	238000	0.29
	25.02.2022	47000	0.06	285000	0.35
	04.03.202	25000	0.03	310000	0.38
	At the end of the year	0	0	310000	0.38
9	PREMIER INVESTMENT FUND LIMITED				
	At the beginning of the year	222026	0.27	0	0
	At the end of the year	0	0	222026	0.27
10	VT CAPITAL MARKET PRIVATE LIMITED				
	At the beginning of the year	3853765	4.67		
	28.05.2021	(376808)	(0.46)	3476957	4.21
	04.06.2021	(394381)	(0.48)	3082576	3.73
	11.06.2021	(576237)	(0.70)	2506339	3.03
	18.06.2021	(71542)	(0.09)	2434797	2.95
	25.06.2021	(85990)	(0.10)	2348807	2.84
	30.06.2021	(37805)	(0.05)	2311002	2.80
	02.07.2021	(11002)	(0.01)	2300000	2.78
	09.07.2021	(89077)	(0.11)	2210923	2.68
	16.07.2021	(910923)	(1.10)	1300000	1.57
	23.07.2021	(1264500)	(1.53)	35500	0.04
	05.11.2021	(20000)	(0.02)	15500	0.02
	At the end of the year	0	0	15500	0.02



### v) Shareholding of Directors and Key Managerial Personnel:

Sr No.	Name & Type of Transaction	Shareholding a of the		Cumulative Shareholding during the year	
		No. of shares	% of total shares of the company	No. of shares	% of total shares of the company
1	Sunil J. Pathare				
	At the beginning of the year	16742008	20.27	16742008	20.27
	Bought during the year	0.00	0.00	0.00	0.00
	Sold during the year	0.00	0.00	0.00	0.00
	at the end of the year			16742008	20.27
2	Kapil J. Pathare				
	At the beginning of the year	14815548	17.94	14815548	17.94
	Bought during the year	0.00	0.00	0.00	0.00
	Sold during the year	0.00	0.00	0.00	0.00
	at the end of the year			14815548	17.94

Note:

1) There are no shares held by the Key Managerial Personnel except Mr. Sunil J. Pathare and Mr. Kapil J. Pathare.

2) Paid up No. of Equity Share Capital of the Company (Face Value Rs.2.00) at the end of the year is 8,25,96,519 Equity Shares

### V. Indebtedness of the Company including interest outstanding/accrued but not due for payment.

				(₹ in Lakhs)
Particulars	Secured Loans excluding deposits	Unsecured Loans	Deposits	Total Indebtedness
Indebtedness at the beginning of the financial year				
i) Principal Amount	8,892.70	-	-	8,892.70
ii) Interest due but not paid	-	-	-	-
iii) Interest accrued but not due	-	-	-	-
Total (i+ii+iii)	8,892.70	-	-	8,892.70
Change in Indebtedness during the financial year				
*Addition	1,086.36	230.00	-	1,316.36
*Reduction		180.00	-	180.00
Net Change	1,086.36	50.00	-	1,136.36
Indebtedness at the end of the financial year				
i) Principal Amount	9,934.03	50.00	-	9,984.03
ii) Interest due but not paid	45.03	-	-	45.03
iii) Interest accrued but not due	-	-	-	-
Total (i+ii+iii)	9,979.06	50.00	-	10,029.06



### VI. Remuneration of Directors and Key Managerial Personnel

### A. Remuneration to Managing Director, Whole-time Directors and/or Manager;

Sr	Particulars of Remuneration	Name of M	Name of MD/WTD/Manager		
No		CMD	WTD		
		Sunil J. Pathare	Kapil J. Pathare		
1	Gross Salary				
	a) Salary as per provisions contained in section 17(1) of the Income-tax Act,1961	71.10	58.72	129.82	
	b) Value of perquisites u/s. 17(2) Income-tax Act, 1961	0.26	0.26	0.52	
	c) Profits in lieu of salary under section 17(3) Income- tax Act, 1961	-	-	-	
2	Stock Option	-	-	-	
3	Swear Equity	-	-	-	
4	Commission	-	-	-	
	- as % of profit	-	-	-	
	- others, specify	-	-	-	
5	Others, please specify	-	-	-	
	Total (A)	71.36	58.98	130.34	
	Ceiling as per the Act	(10% of the net profit of the Company calculated as per Section 198 of the Companies Act, 2013)			

### В. Remuneration to other Directors :

Sr	Particulars of Remuneration		<b>Total Amount</b>			
No		Gopal Sehjpal	Chetan Sheth	Robin Banerjee	Meher Castelino	
1.	Independent Directors					
	* Fees for attending board committee meeting	1.00	1.00	1.00	1.00	4.00
	* Commission	-	-	-	-	-
	* Others, please specify	-	-	-	-	-
	Total (1)	1.00	1.00	1.00	1.00	4.00
2.	Other Non-Executive Directors					
	* Fees for attending board committee meeting	-	-	-	-	-
	* Commission	-	-	-	-	-
	* Others, please specify	-	-	-	-	-
	Total (2)	-	-	-	-	-
	Total (B)=(1+2)	1.00	1.00	1.00	1.00	4.00
	Ceiling as per the Act	(1% of the net p Act, 2013)	rofit of the Compa	any calculated as p	er Section 198 of th	e Companies
	Total Managerial Remuneration (A + B)					134.34
	Overall Ceiling as per the Act	(11% of the net   Act, 2013)	profit of the Comp	any calculated as p	per Section 198 of th	ne Companies



### C. Remuneration to Key Managerial Personnel other than MD/Manager/WTD:

Sr	Particulars of Remuneration	Key Manageri	al Personnel	Total
No		Chief Finance Officer	Company Secretary	Amount
		Devendra Vyas	Archana Mungunti	
1	Gross Salary			
	a) Salary as per provisions contained in section 17(1) of the Income-tax Act,1961	31.07	7.63	38.70
	b) Value of perquisites u/s. 17(2) Income-tax Act, 1961	15.15	0.08	15.23
	c) Profits in lieu of salary under section 17(3) Income-tax Act, 1961	-	-	-
2	Stock Option	-	-	-
3	Swear Equity	-	-	-
4	Commission	-	-	-
5	Others, please specify	-	-	-
	Total (A)	46.22	7.71	53.93

### VII) Penalties/punishment/compounding of offences :

There were no penalties/punishment/compounding of offences for breach of any section of the Companies Act against the Company or its directors or other officer in default, if any, during the year.

For and on behalf of the Board

Sd/-

Sunil J. Pathare Chairman & Managing Director (DIN 00192182)

Place: Mumbai Date : May 30, 2022



### ANNEXURE - B

### ANNUAL REPORT ON CORPORATE SOCIAL RESPONSIBILITY ACTIVITIES

### 1. A brief outline of the Company's CSR Policy, including overview of projects to be undertaken:

The main objective of CSR policy is to lay down guidelines to make CSR a key business process for sustainable development of the Society. It aims at supplementing the role of the Government in enhancing welfare measures of the society based on the immediate and long term social & environmental consequences of their activities. The CSR Policy is available on the website of the Company at www.vipclothing.in. Due to losses in Previous years the Company had not undertaken any activities under CSR.

### 2. Composition of CSR Committee:

The Company has constituted a Corporate Social Responsibility Committee in accordance with Section 135 of the Companies Act, 2013. The Board has authority to reconstitute this Committee from time to time. The Committee shall consist of minimum three members with at least one Independent Director. The present constitution of the CSR Committee is as follows:

Mr. Sunil Pathare	-	Chairman of the Committee
Mr. Kapil Pathare	-	Member of the Committee
Mr. Gopal Sehjpal	-	Member of the Committee
Mr. Chetan Sheth	-	Member of the Committee
Mrs. Meher Castelino	-	Member of the Committee

3.	Average net profit of the Company for last three financial years (2019-2021)	:	NotApplicable
4.	$\label{eq:prescribed} CSRexpenditure(2\%oftheamountasinitemno.3)(2019\text{-}2021)$	:	Nil
5.	Details of CSR amount spent during the financial year (2021-22)	:	Nil

6. The CSR Committee of the Company hereby confirms that the implementation and monitoring of CSR Policy, is in compliance with CSR objectives and Policy of the Company.

### For VIP Clothing Limited

### For and on behalf of the Corporate Social Responsibility Committee VIP Clothing Limited

Sd/-

Sunil J. Pathare Chairman & Managing Director (DIN: 00192182)

Place: Mumbai Date: May 30, 2022 Sd/-

Sunil J. Pathare Chairman of the Corporate Social Responsibility Committee



### ANNEXURE - C

# Form No. MR-3

SECRETARIAL AUDIT REPORT FOR THE FINANCIAL YEAR ENDED MARCH 31, 2022 [Pursuant to section 204(1) of the Companies Act, 2013 and Rule No.9 of the Companies (Appointment and Remuneration Personnel) Rules, 2014]

To, **The Members,** VIP CLOTHING LIMITED

I have conducted the Secretarial Audit of the compliance of applicable statutory provisions and the adherence to good corporate practices by **VIP CLOTHING LIMITED** (hereinafter called "the Company"). Secretarial Audit was conducted in a manner that provided me a reasonable basis for evaluating the corporate conducts/statutory compliances and expressing my opinion thereon.

Based on my verification of the Company's books, papers, minute books, forms and returns filed and other records maintained by the Company and made available to us electronically in view of prevailing circumstances due to outbreak of pandemic COVID-19 and also the information provided by the Company, its officers, agents and authorized representatives during the conduct of Secretarial Audit, I hereby report that in my opinion, the Company has, during the audit period covering the financial year ended on **March 31, 2022** complied with the statutory provisions listed hereunder and also that the Company has proper Board-processes and compliance mechanism in place to the extent, in the manner and subject to the reporting made hereinafter:

I have examined the books, papers, minute books, forms and returns filed and other records maintained by the Company for the financial year ended on March 31, 2022 according to the provisions of:

- 1) The Companies Act, 2013 ('the Act') and the rules made thereunder;
- 2) The Securities Contracts (Regulation) Act, 1956 ('SCRA') and the rules made thereunder;
- 3) The Depositories Act, 1996 and the Regulations and Bye-laws framed thereunder;
- 4) Foreign Exchange Management Act, 1999 and the rules and regulations made thereunder to the extent of Foreign Direct Investment;
- 5) The following Regulations and Guidelines prescribed under the Securities and Exchange Board of India Act, 1992 ('SEBI Act'):
  - a) The Securities and Exchange Board of India (Listing Obligations and Disclosure Requirement) Regulations, 2015;
  - b) The Securities and Exchange Board of India (Substantial Acquisition of Shares and Takeovers) Regulations, 2011;
  - c) The SEBI (Prohibition of Insider Trading) Regulations, 2015;
  - d) The Securities and Exchange Board of India (Issue of Capital and Disclosure Requirements) Regulations, 2009; Not applicable to the Company for the financial year under review
  - e) The Securities and Exchange Board of India (Share Based Employee Benefits) Regulations, 2014;
  - f) The Securities and Exchange Board of India (Issue and Listing of Debt Securities) Regulations, 2008; Not applicable to the Company for the financial year under review
  - g) The Securities and Exchange Board of India (Registrars to an Issue and Share Transfer Agents) Regulations, 1993 regarding the Companies Act and dealing with client;
  - h) The Securities and Exchange Board of India (Delisting of Equity Shares) Regulations, 2009; Not applicable to the Company for the financial year under review and
  - i) The Securities and Exchange Board of India (Buyback of Securities) Regulations, 1998; Not applicable to the Company for the financial year under review

I further report that, having regard to the compliance system prevailing in the Company and on examination of the relevant documents and records in pursuance thereof, on test-check basis, the Company has complied with the following laws applicable specifically to the Company, as informed to me i.e.:

- a) The Employees' Provident Funds and Miscellaneous Provisions Act, 1952
- b) Employees State Insurance Act, 1948
- c) The Payment of Gratuity Act, 1972
- d) The Factories Act, 1948
- e) The Minimum Wages Act, 1948



- f) Workmen's Compensation Act, 1923
- g) Industrial Disputes Act, 1947
- h) The Air (Prevention and Control of Pollution) Act, 1981
- i) The Water (Prevention and Control of Pollution) Act, 1974
- j) Legal Metrology Act, 2009

I have also examined compliance with the applicable clauses of the Secretarial Standard – 1 and Secretarial Standard – 2 as issued by The Institute of Company Secretaries of India.

During the year under review the Company has complied with the provisions of the Act, Rules, Regulations, Guidelines, Standards, etc. mentioned above except the following:

- I). As per Regulation 17(2) of the Securities and Exchange Board of India (Listing Obligations and Disclosure Requirement) Regulations, 2015, there should not be gap of more than 120 days between two consecutive Board Meetings and two consecutive Audit Committee Meetings. However, there was gap of more than 120 days between two consecutive Board Meetings and two consecutive Audit Committee Meetings respectively during the Quarter-I of FY 2021-22.
- ii). The Corporate Governance Report submitted by the Company for the quarter ended September 30, 2021 had a typo-error mistake and the reporting on the category of the Director Mrs. Meher Castelino was erroneously selected & reported as Non-Executive Non-Independent Director.
- iii). As per Secretarial Standard-1 as issued by The Institute of Company Secretaries of India, the draft minutes for the Board Meeting dated: February 09, 2022 was circulated to the Board Members beyond 15 (Fifteen) days on February 24, 2022.
- iv). The proceeding of the meetings and the minutes of the Board meetings and the Committee meetings held via Video Conference / Audio & Video Mode are not in adherence to the requirements of the Rule 3 of the Companies (Meetings of Board & its Powers) Rules, 2014.
- v). The Company has not filed eForm CFSS for reporting of eForms filed by the Company under the Company Fresh Start Scheme 2020.

### I further report that:

The Board of Directors of the Company is duly constituted with proper balance of Executive Directors, Non-Executive Directors and Independent Directors.

Adequate notice is given to all Directors to schedule the Board Meetings, agenda and detailed notes on agenda were sent at least seven days in advance and in case of shorter notice, the Company has complied with the proviso of Section 173(3) of the Companies Act, 2013 and a system exists for seeking and obtaining further information and clarifications on the agenda items before the meeting and for meaningful participation at the meeting.

Majority decision is carried through and there were no instances where dissenting members' views were required to be captured and recorded as part of the minutes.

I further report that there are adequate systems and processes in the Company commensurate with the size and operations of the Company to monitor and ensure compliance with applicable laws, rules, regulations and guidelines.

I further report that during the audit period there were no instances of:

- i). Public/Preferential issue of shares / debentures / sweat equity.
- ii). Redemption / Buy-back of securities
- iii). Major decisions taken by the members in pursuance to Section 180 of the Companies Act, 2013
- iv). Merger/amalgamation/reconstruction, etc.
- v). Foreign technical collaborations

Place: Mumbai Date: May 30, 2022 Rakesh Sanghani Practising Company Secretary FCS No. 7647 C P No.: 6302 UDIN:F007647D000454467

This Report is to be read with my letter of even date which is annexed as 'Annexure - I' and forms an integral part of this report.



To, The Members, VIP CLOTHING LIMITED (Formerly known as Maxwell Industries Limited)

My report of even date is to be read along with this letter.

- 1. The Company's Management is responsible for preparation and maintenance of secretarial records and for devising proper systems to ensure compliance with the provisions of applicable laws and regulations.
- 2. My responsibility is to express an opinion on secretarial records, standards and procedures followed by the Company with respect to secretarial compliances. I believe that audit evidence and information obtained from the Company's management is adequate and appropriate for me to provide a basis for my opinion.
- 3. I have followed the audit practices and process as were appropriate to obtain reasonable assurance about the correctness of the contents of the Secretarial records. The verification was done on test basis to ensure that correct facts are reflected in Secretarial records. I believe that the process and practices, I followed provide a reasonable basis for my opinion.
- 4. I have not verified the correctness and appropriateness of financial records and Books of Accounts of the Company and for the same I have relied on the report of Statutory Auditors.
- 5. Wherever required, I have obtained the Management representation about the Compliance of laws, rules and regulations and happening of events etc.
- 6. The Compliance of the provisions of Corporate and other applicable laws, rules, regulations, standards is the responsibility of management. My examination was limited to the verification of procedure on test basis.
- 7. The Secretarial Audit report is neither an assurance as to the future viability of the Company nor of the efficiency or effectiveness with which the management has conducted the affairs of the Company.

Rakesh Sanghani Practising Company Secretary FCS No. 7647 C P No.: 6302 UDIN:F007647D000454467

Place: Mumbai Date: May 30, 2022



### ANNEXURE - D

Disclosure of Particulars with respect to conservation of Energy, Technology Absorption and Foreign Exchange Earnings and Outgo required under section 134(3)(m) of the Companies Act, 2013 read with rule 8(3) of the Companies (Accounts) Rules, 2014.

### A. CONSERVATION OF ENERGY

The Company continued to emphasize on the conservation and optimal utilisation of energy at all the manufacturing unit of the Company. Maintenance of all plant, machinery and equipment are continuously serviced, updated, overhauled and maintained them in good condition. This has impact on lesser energy consumption.

The Company continued its efforts towards effective utilisation of energy for reduction in power consumption. The Company has the wind mill in Edyaarpalayam (Tamil Nadu) and availing the benefit on energy consumption at its Thingalur (Tamil Nadu) Stitching unit.

Total energy consumption and energy consumption per unit of production in respect of Industries specified in scheme thereto:

	Year ended	Year ended
	31 March, 2022	31 March, 2021
Units Consumed (In Lakhs)	6.55	5.72
Units Consumed per kg. of Production	0.75	0.81

### **B. TECHNOLOGYABSORPTION**

Efforts are made in technology absorption to the extent applicable.

### I. Research & Development and Quality Control

1. Specific area in which R & D and Quality Control were carried out to achieve the Company's vision by way of:

### 1.1 Improving operational efficiency:

- The Company has continued to maintain the state of art machinery at its both stitching units for its fabric laying and automatic fabric cutting. This will have reduction in wastage and optimise the consumption of fabric.
- Continuous monitoring to avoid wastage of fabric and other accessories and optimize the manufacturing operations
  at the stitching floor on the basis of time and motion study.
- Modification of specification in the field of Raw Material and Packing Material to further improve the quality of our end product.
- Due to Quality Control inspection at all manufacturing unit, resulted in improvised quality of end product.
- Improved the supply chain.
- **1.2** New product and packing development and way forward:
  - Development of new range of product in across all the brands of the Company.
  - Improvised packing of VIP and Frenchie product.

### II. Technology absorption, adaptation and innovation:

### 1. Efforts in brief, made towards Technology Absorption, Adaptation and Innovation:

Imparting training to personnel in various manufacturing techniques by Indian experts and suppliers of Plant and Machinery.

### 2. Benefit derived as a result of the above efforts:

- Increase in productivity
- Power saving
- Manpower cost reduction
- Raw material cost reduction
- Production wastage reduction

### C. FOREIGN EXCHANGE EARNING AND OUTGOING

The Company has earned ₹ 1420.86 lakhs (Previous year ₹ 1155.76 lakhs) from exports during the year. The total amount of outgo on account of foreign exchange utilised by the Company amounted to ₹ 49.72 lakhs (Previous year ₹ 93.60 lakhs).

For and on behalf of the Board

-/Sunil J. Pathare Chairman & Managing Director (DIN: 00192182)



### ANNEXURE - E

Disclosures pursuant to Rule (5)1 of The Companies (Appointment and Remuneration of Managerial Personnel), 2014

1. The ratio of the remuneration of each director to the median remuneration of the employees of the company for the Financial Year 2021-22:

The ratio of the remuneration between:-

Name of Director	Ratio of remuneration of each Director/ to median remuneration of employees
Mr. Sunil J. Pathare	23.09
Mr. Kapil J. Pathare	19.09
Mr. Robin Banerjee	0.32
Mr. Chetan Sheth	0.32
Mr. Gopal Sehjpal	0.32
Mrs. Meher Castelino	0.32

(Remuneration includes sitting fees paid to Independent Directors)

2. The percentage increase/decrease in remuneration of each director, Chief Financial Officer, Chief Executive Officer, Company Secretary or Manager, if any, in the financial year:

Directors : Mr. Sunil Pathare : 15 % and Mr. Kapil Pathare : 15 %, Chief Financial Officer: 26.35 %.

3. The percentage increase/decrease in the median remuneration of employees in the Financial Year:

FY 2020-21: (0.39)%

4. The number of permanent employees on the rolls of Company:

345 Employees + 690 Workers (they are covered under Payment of Wages Act) - As on March 31, 2022.

5. Average percentile increase already made in the salaries of employees other than the managerial personnel in the last Financial Year and its comparison with the percentile increase in the managerial remuneration and justification thereof and point out if there are any exceptional circumstances for increase in the managerial remuneration:

Average percentage increase:

FY: April 2021 - March 2022

M6 & above (Managerial Level) total rise in CTC: 5.51 %

E1 & Below total rise in CTC: 3.83 %

6. The ratio of the remuneration of the highest paid director to that of the employees who are not directors but received remuneration in excess of the highest paid director during the year.

NIL

7. Affirmation that the remuneration is as per the Remuneration Policy of the Company:

It is affirmed that the remuneration paid is as per the Remuneration Policy for Directors, Key Managerial Personnel and other employees, adopted by the Company.

For and on behalf of the Board of Directors

-/Sunil J. Pathare Sunil J. Pathare Chairman & Managing Director (DIN: 00192182)

# INFORMATION PURSUANT TO SECTION 197 OF THE COMPANIES ACT, 2013

Pursuant to the provisions of sub-section (12) of Section 197 of the Companies Act, 2013, read with sub rule 2 & 3 of rule 5 the Companies (Appointment and Remuneration of Managerial Personnel) Rules, 2014, the statement relating to the particulars of employees forming part of this Report is given below:

Top ten employees in terms of remuneration the Financial Year 2021-22:-

Name	Sunil Pathare	Kapil Pathare	Bhushan Patel	Devendra Vyas	Amit Mhatre	Manmeet Bhasin	Sunny Thukral	Rupal Ambetkar	Ashik Shah	T Promod Reddy
Designation	Chairman & Managing Director	Whole-time Director	Business Head - Sales (SBU-VIP)	Chitef Finance Controller	Business Head – Sales (SBU-FRN	National Sales Manager – Modern Trade, Retail & E- Commerce & CSD	Head- Sourcing (Accessories, Packaging) & Logistics	Executive Asst. To CMD & Logistics Head	National Head – WHSLE & Head. MBO Retail	Dy. General Manager - Operations
Remuneration Received during F.Y. 2021-22 (in lakhs)	76.54	63.95	50.64	45.00	45.00	24.36	19.50	17.00	16.50	16.32
Name of employment , whether contractual or otherwise	Appointed for period of 3 years, liable to retire by rotation	Appointed for period of 3 years, liable to retire by rotation	Permanent	Permanent	Permanent	Permanent	Permanent	Permanent	Permanent	Permanent
Nature of duties	Overall administration of business	Overall administration of operation	Sales	Accounts & taxation	Sales	Modern Trade, Retail & E- Commerce	Sourcing (Accessories, Packaging) & Logistics	Overview of EA to CMD, Logistics & Debtors Management.	Sales	Operations in Thingalur Factory
Qualification	B.com	B.com, MBA	B.com, MBA	M.com ,CA	B.com	B.com	B.com	BSC	B.SC, MBA	B.com
Experience	Nearly three decades of extensive experience in Marketing , Production , Operations , Sales ,	Nearly three decades of extensive experience in Operations , & general Business administration.	More than two decades of experience in the field of Sales field of Sales Accounting, MIS & Audit.	Nearly two decades of experience in the field of Costing , Accounting , MIS & Audit.	More than two decades of experience in the field of Sales.	More than two decades of experience in the field of Institutional Sales.	Nearly two decades of experience in the field of Sourcing, MerchandsIng of accessories.	One decade of experience in EA	More than two decades of experience in the field of Sales.	More than two decades of experience in the field of Manufacturing & Operations.
Age (in years)	50.09	42.07	49.04	46.07	48.07	49.01	40.02	38.02	48.07	50.11
Last Employment		•	Page Garments Export Pvt Ltd	Kanchan International Ltd	Daiki Brands Pvt . India Pvt Ltd	MSH - Sarees Pvt Ltd	Shop CJ (Star CJ) Networks India Limited	Danone Narang Beverages pvt Itd		
Date of Commencement of Employment	01.01.1992	31.10.2002	23.08.2018	14.03.2012	15.06.2016	02.05.2017	25.10.2017	09.12.2014	15.02.1997	18.08.1994
No of Shares	1,67,42,008	1,48,15,548		•						
% of Paid up Share Capital	20.27	17.94								
Relationship with other Directors	Elder Brother of Kapil Pathare	Younger Brother of Sunil Pathare		•						

# **VIP CLOTHING LIMITED**





### **ANNEXURE - F**

#### CERTIFICATE OF NON-DISQUALIFICATION OF DIRECTORS

[Pursuant to Regulation 34(3) and Schedule V Para C clause (10)(i) of the SEBI (Listing Obligations and Disclosure Requirements) Regulations, 2015]

To, The Members, VIP Clothing Limited C-6, Road No.22, MIDC Andheri (East), Mumbai – 400093

I have examined the relevant registers, records, forms, returns and disclosures received from the Directors of **VIP Clothing Limited**, having **CIN: L18101MH1991PLC059804** and having registered office at C-6, Road No.22, MIDC, Andheri (East), Mumbai – 400093 (hereinafter referred to as the 'Company'), produced before me by the Company for the purpose of issuing this Certificate, in accordance with Regulation 34(3) read with Schedule V Para-C sub-Clause 10(i) of the Securities and Exchange Board of India (Listing Obligations and Disclosure Requirements) Regulations, 2015.

In my opinion and to the best of my information and according to the verification (including Directors identification Number (DIN) status at the portal www.mca.gov.in) as considered necessary and explanations furnished to me by the Company & its officers to me physically and electronically, I hereby certify that none of the Directors on the Board of the Company as stated below for the Financial Year ending on **March 31, 2022** have been debarred or disqualified from being appointed or continuing as Directors of Companies by the Securities and Exchange Board of India, Ministry of Corporate Affairs or any such other Statutory Authority:

Sr. No.	Name of Directors	Designation	DIN
1.	Mr. Sunil Jaykumar Pathare	Chairman & Managing Director	00192182
2.	Mr. Kapil Jaykumar Pathare	Whole time Director	01089517
3.	Mr. Gopal Sehjpal	Independent Director	00175975
4.	Mr. Chetan Sheth	Independent Director	00202723
5.	Mr. Robin Banerjee	Independent Director	00008893
6.	Mrs. Meher Castelino	Independent Director	07121874

Ensuring the eligibility for the appointment / continuity of every Director on the Board is the responsibility of the management of the Company. My responsibility is to express an opinion on these based on my verification. This certificate is neither an assurance as to the future viability of the Company nor of the efficiency or effectiveness with which the management has conducted the affairs of the Company.

### Rakesh Sanghani

**Practising Company Secretary** FCS: 7647 CP No.: 6302 UDIN: F007647D000633525

Date: July 16, 2022 Place: Mumbai



### **CORPORATE GOVERNANCE REPORT**

The Board of Directors present the Company's Report on Corporate Governance pursuant to the Securities and Exchange Board of India (Listing Obligations and Disclosure Requirements) Regulations, 2015 ('Listing Regulations') as amended for the year ended March 31, 2022.

### 1. THE COMPANY'S PHILOSOPHY ON CODE OF GOVERNANCE

The Company is committed to corporate transparency, accountability, responsibility, fairness and lays emphasis on business ethics in all its dealings. The Company believes in meeting its obligations to all its stakeholders, including amongst others, customers, employees and the community in which the Company operates.

Corporate Governance is a process that aims to meet Stakeholder's aspirations and social expectations. It's not a discipline imposed by a regulator, rather a culture that guides the Board, Management and Employees to function towards best interest of Stakeholders.

#### 2. BOARD OF DIRECTORS

#### a. Governance Structure:

The Board has been constituted, in compliance with the Companies Act, 2013 and the Companies (Appointment and Qualification of Directors) Rule, 2014, and Regulation 34(3) of Listing Regulations. The Board is entrusted with an ultimate responsibility of the Management, Directions and Performance of the Company. As its primary role is fiduciary in nature, the Board provides leadership, strategic guidance, objective and independent view to the Company's management while discharging its responsibilities, thus ensuring that the management adheres to ethics, transparency and disclosures.

The Board has constituted the following Committees viz., Audit Committee, Nomination and Remuneration Committee, Stakeholders' Relationship Committee, Corporate Social Responsibility (CSR) Committee and Risk Management Committee. Each of the said Committee has been mandated to operate within a given framework.

#### b. Change in Board of Directors:

During the year under review there was no change in the Board of Directors of the Company.

#### c. Composition of Board:

As on 31st March 2022, the Board of Directors comprises of 6 (Six) Directors, out of which 2 (Two) are Promoter/Executive Directors and 4 (Four) are Non-Executive/Independent Directors including a Woman Director. The Non-executive Directors are eminent professionals, having considerable professional experience in their respective fields.

#### d. Board Meetings:

Four meetings of Board of Directors were held during the year ended 31st March, 2022. These were held on 30.06.2021, 10.08.2021, 01.11.2021 and 09.02.2022. The intervening gap between the Meetings was within the period prescribed under the Companies Act, 2013.

# e. The details of composition of the Board, number of other Directorship, Chairmanship / Membership of Committee of each Director in other Companies, attendance of directors at the board meeting and Previous Annual General Meeting are as follows;

Name of Directors and DIN	Category of Director	Directorships in other Indian Listed Companies (excluding VIP)	No. of Board Committees (excluding VIP)		No. of Board Meetings attended during the	Attendance at the last AGM held on 24.09.2021	Directorship in other listed entities (Category of
			As Member	As Chairman	FY 2021-2022		Directorship)
Mr. Sunil J. Pathare DIN : 00192182	Promoter / Executive Director / Chairman & Managing Director	-	-	-	4	Yes	-
Mr. Kapil J. Pathare DIN : 01089517	Promoter / Executive Director / Whole-time Director	-	-	-	4	Yes	-



Name of Directors and DIN	Category of Director	Directorships in other Indian Listed Companies (excluding VIP)	No. of Board Committees (excluding VIP)		No. of Board Meetings attended during the	Attendance at the last AGM held on 24.09.2021	Directorship in other listed entities (Category of
			As Member	As Chairman	FY 2021-2022		Directorship)
Mr. Gopal Sehjpal DIN :00175975	Independent Director	1	1	3	4	Yes	Lovable Lingerie Limited (Independent Director)
Mr. Chetan Sheth DIN : 00202723	Independent Director	-	-	-	4	Yes	-
Mr. Robin Banerjee DIN : 00008893	Independent Director	2	2	1	4	Yes	Caprihance India Limited (Managing Director) Rossari Biotech Limited (Independent Director)
Mrs. Meher Castelino DIN : 07121874	Independent Director	1	2	-	4	No	Rossari Biotech Limited (Independent Director)

#### f. Disclosure of relationships between directors inter-se:

Mr. Sunil J. Pathare is an elder brother of Mr. Kapil J. Pathare. Except for this there is no inter-se relationship among the Directors.

#### g. Number of shares and convertible instruments held by non-executive directors:

None of the Non-Executive/Independent Directors hold any shares in the Company.

#### h. Familiarisation programmes for Directors:

The details of familiarization program held for the Independent Directors are available on the website of the Company at www.vipclothing.in.

## i. The Board has identified the following skills/expertise/ competencies fundamental for the effective functioning of the Company which are currently available with the Board:

Global Business	Understanding of global business dynamics, across various geographical markets, industry verticals and regulatory jurisdictions.
Strategy and Planning	Appreciation of long-term trends, strategic choices and experience in guiding and leading management teams to make decisions in uncertain environments.
Governance	Experience in developing governance practices, serving the best interests of all stakeholders, maintaining board and management accountability, building long-term effective stakeholder engagements and driving corporate ethics and values.
Technical	Skills and specialist knowledge to assist the ongoing aspects of the Board's role.
Industry	Experience and knowledge of the industry in which the organization operates in.



#### Core Skills / Expertise / Competencies of the Board:

Core skills / competencies /	/ Name of Directors								
expertise	Mr. Sunil J Pathare	Mr. Kapil J Pathare	Mr. Gopal Sehjpal	Mr. Chetan Sheth	Mr. Robin Banerjee	Mrs. Meher Castelino			
Leadership / Operational									
experience	$\checkmark$	$\checkmark$	$\checkmark$	$\checkmark$	$\checkmark$	$\checkmark$			
Strategic Planning		$\checkmark$	$\checkmark$	$\checkmark$	$\checkmark$	$\checkmark$			
Sector / Industry Knowledge		$\checkmark$	$\checkmark$	$\checkmark$	$\checkmark$	$\checkmark$			
& Experience, Research &									
Development and Innovation									
Technology	$\checkmark$	$\checkmark$	$\checkmark$		$\checkmark$	$\checkmark$			
Financial, Regulatory / Legal		$\checkmark$			$\checkmark$	$\checkmark$			
& Risk Management									
Corporate Governance	$\checkmark$	$\checkmark$	$\checkmark$	$\checkmark$	$\checkmark$	$\checkmark$			

#### j. Declaration of Independence given by Independent Directors:

All the Independent Directors of the Company have declared that, they meet the criteria of independence as prescribed under Regulation 16(1)(b) of the Listing Regulations and Section 149 of the Act and having given necessary confirmations received from the Independent Directors, the Board of Directors confirms the same.

#### 3. AUDIT COMMITTEE:

#### a) Terms of Reference:

The terms of reference of the Audit Committee are aligned with the terms of reference provided under section 177(4) of the Companies Act, 2013, Regulation 18(3) of the Listing Regulations.

#### b) Composition of Audit Committee and Number of meeting attended:

The Composition of Audit Committee is in compliance with the requirements of Section 177 of the Companies Act, 2013 and Regulation 18 of the Listing Regulations. During the financial year Audit Committee met 4 (Four) times on 30.06.2021, 10.08.2021, 01.11.2021 and 09.02.2022.

The Composition of Audit Committee and the number of meetings attended were as under:

Name of Members	Designation	Status	No. of n	neetings
			Held	Attended
Mr. Gopal Sehjpal	Chairman	Independent Director	4	4
Mr. Chetan Sheth	Member	Independent Director	4	4
Mr. Robin Banerjee	Member	Independent Director	4	4
Mr. Sunil J. Pathare	Member	Executive Director	4	4

Mrs. Archana Mungunti is Company Secretary to the Committee.

#### 4. NOMINATION AND REMUNERATION COMMITTEE:

#### a) Terms of Reference:

The terms of reference of the Nomination and Remuneration Committee are aligned with the terms of reference provided under Section 178 of the Companies Act, 2013, Regulation 19(4) of the Listing Regulations.

#### b) Composition of Nomination & Remuneration Committee and number of meetings attended:

The composition of Nomination and Remuneration Committee is in compliance with the requirements of Section 178 of the Companies Act, 2013 and Regulation 19 of the Listing Regulations. During the financial year Nomination and Remuneration Committee met 2 (Two) times on 30.06.2021 and 09.02.2022.

Annual Report 2021-22

Name of Members	Designation	Status	No. of meetings	
			Held	Attended
Mr. Chetan Sheth	Chairman	Independent Director	2	1
Mr. Gopal Sehjpal	Member	Independent Director	2	2
Mrs. Meher Castelino	Member	Independent Director	2	2
Mr. Robin Banerjee	Member	Independent Director	2	2

The Composition of Nomination and Remuneration Committee and the number of meetings attended were as under:

Mrs. Archana Mungunti is Company Secretary to the Committee.

#### Performance evaluation criteria for Independent Director C)

Performance evaluation of all directors (including Independent Directors) had been undertaken on the basis of guidance note issued by SEBI.

#### **REMUNERATION OF DIRECTORS:** 5.

### a) Criteria of making payment to non-executive director:

The Non-Executive/Independent Directors were paid the sittings fees for attending the Meeting of Board and Committee. The company has not granted any stock options to its non-executive / independent directors.

#### b) **Remuneration of Director:**

(₹ in Lakhs)

Name of Director	Relationship with other Director/s	Relationship with the company	Sitting Fees	Salary / Perquisites	Commission	Total
Mr. Sunil J. Pathare	Elder brother of Mr. Kapil J. Pathare	Promoter	-	84.73	-	84.73
Mr. Kapil J. Pathare	Younger brother of Mr. Sunil J. Pathare	Promoter	-	70.92	-	70.92
Mr. Gopal Sehjpal	None	Independent Director	1.00	-	-	1.00
Mr. Chetan Sheth	None	Independent Director	1.00	-	-	1.00
Mr. Robin Banerjee	None	Independent Director	1.00	-	-	1.00
Mrs. Meher Castelino	None	Independent Director	1.00	-	-	1.00

#### 6. STAKEHOLDERS RELATIONSHIP COMMITTEE:

#### Terms of Reference: a)

The terms of reference of the Stakeholders Relationship Committee are aligned with the terms of reference provided under Section 178 of the Companies Act, 2013, Regulation 20(4) of the Listing Regulations.

### b) Composition of Stakeholders Relationship Committee and number of meetings attended:

The composition of Stakeholders Relationship Committee is in compliance with the requirements of Section 178 of the Companies Act, 2013 and Regulation 20 of the Listing Regulations. During the financial year Stakeholders Relationship Committee met 4 (Four) times on 30.06.2021, 10.08.2021, 01.11.2021 and 09.02.2022.





Responsibility Committee met (1) once during the last financial year on 09.02.2022. The details are as follows:

Name of Members	Designation	Status	No. of n	neetings
			Held	Attended
Mr. Sunil J. Pathare	Chairman	Executive Director	1	1
Mr. Kapil J. Pathare	Member	Executive Director	1	1
Mr. Chetan Sheth	Member	Independent Director	1	1
Mr. Gopal Sehjpal	Member	Independent Director	1	1
Mrs. Meher Castelino	Member	Independent Director	1	1

Mrs. Archana Mungunti, Company Secretary to the Committee.

#### 8. **RISK MANAGEMENT COMMITTEE:**

#### The Role of Risk Management Committee is as follows: a)

- Implementation of Risk Management System and Framework; i)
- Reviewing the Company's financial and risk management policies; ii)
- iii) Assessing risk and minimizing the procedure;
- Framing, implementing and monitoring the risk management plan of the Company. iv)

#### Composition of Risk Management Committee and number of meetings attended: b)

The composition of Risk Management Committee is in compliance with the requirements of Regulation 21 of the Listing Regulations.



Name of Members	Designation	Status	No. of meetings		
			Held	Attended	
Mrs. Meher Castelino	Chairperson	Independent Director	4	4	
Mr. Gopal Sehjpal	Member	Independent Director	4	4	
Mr. Chetan Sheth	Member	Independent Director	4	3	
Mr. Robin Banerjee	Member	Independent Director	4	3	
Mr. Sunil J. Pathare	Member	Executive Director	4	4	
Mr. Kapil J. Pathare	Member	Executive Director	4	4	

The Composition of Stakeholders Relationship Committee and the number of meetings attended were as under:

Mrs. Archana Mungunti is Company Secretary to the Committee.

#### c)

d from shareholders. The statement is as follows:

Particulars	<b>Complaints Received</b>	Complaints Redressed	Pending
Non-Receipt of Share Certificate(s) - Transfer	0	0	0
Non- Receipt of Dividend /Interest /Redemption	0	0	0
Total	0	0	0

#### CORPORATE SOCIAL RESPONSIBILITY COMMITTEE: 7.

#### a) Terms of Reference:

The terms of reference of Corporate Social Responsibility Committee are aligned with the terms of reference provided under Section 135 of the Companies Act, 2013.

#### b) Composition of Corporate Social Responsibility Committee and number of meetings attended:

The Composition of the Committee is in compliance with the Section 135 of the Companies Act, 2013. The Corporate Social

)	Number of shareholders' complaints received so far:
	During the financial year ended on March 31, 2022, No complaints were received

Name of Members	Designation	Designation Status		neetings
			Held	Attended
rs. Meher Castelino	Chairperson	Independent Director	4	4
r. Gopal Sehjpal	Member	Independent Director	4	4
r. Chetan Sheth	Member	Independent Director	4	3
r. Robin Banerjee	Member	Independent Director	4	3
r. Sunil J. Pathare	Member	Executive Director	4	4







The Risk Management Committee met (1) once during the last financial year on 09.02.2022. The details are as follows:

Name of Members	Designation Status		No. of meetings	
			Held	Attended
Mr. Sunil J. Pathare	Chairman	Executive Director	1	1
Mr. Kapil J. Pathare	Member	Executive Director	1	1
Mr. Chetan Sheth	Member	Independent Director	1	1
Mr. Gopal Sehjpal	Member	Independent Director	1	1
Mrs. Meher Castelino	Member	Independent Director	1	1

Mrs. Archana Mungunti is Company Secretary to the Committee.

#### 9. MEETING OF INDEPENDENT DIRECTORS:

Pursuant to the Code of Independent Directors under the Companies Act, 2013 and as per the requirement of Regulation 25 of the Listing Regulation, separate meeting of the Independent Director of the Company was held on February 09, 2022. The attendance details as under:

Name of Members	ame of Members Designation Status		No. of meetings	
			Held	Attended
Mr. Robin Banerjee	Chairman	Independent Director	1	1
Mr. Gopal Sehjpal	Member	Independent Director	1	1
Mr. Chetan Sheth	Member	Independent Director	1	1
Mrs. Meher Castelino	Member	Independent Director	1	1

## 10. INTERNAL COMPLAINT COMMITTEE PURSUANT TO THE SEXUAL HARASSMENT OF WOMEN AT WORKPLACE (PREVENTION, PROHIBITION AND REDRESSAL) ACT, 2013:

The Company has framed an Anti-Sexual Harassment Policy in line with the requirements of the Sexual Harassment of Women at Workplace (Prevention, Prohibition and Redressal) Act, 2013.

The Company has constituted Internal Complaints Committee (ICC) to redress the complaints received regarding sexual harassment. During the year under review, no complaints were received by the Committee.

#### **11. GENERAL BODY MEETING:**

- i) General Meeting :
  - a) Annual General Meeting :

#### Details of last three Annual General Meetings as follows:

Financial Year	AGM	Venue	Date	Time	Special Resolution if passed
2020-21	31 <sup>st</sup> AGM	Through Video Conferencing / Other Audio Visual Means	September 24, 2021	11.30 a.m.	NIL
2019-20	30 <sup>th</sup> AGM	Through Video Conferencing / Other Audio Visual Means	September 24, 2020	11.30 a.m.	NIL
2018-19	29 <sup>th</sup> AGM	Goldfinch Hotel, Plot No.34/21, Central Road, MIDC, Andheri (East), Mumbai – 400 093	September 26, 2019	11.00 a.m.	<ol> <li>Continuation of Directorship of Mrs. Meher Castelino.</li> <li>Re-appointment of Mrs. Meher Castelino as an Independent Director of the Company for a second term.</li> </ol>



#### b) Extraordinary General Meeting:

No extraordinary General Meeting was held during the financial year 2019-20.

#### ii) Postal Ballot:

No special resolution was required to be passed through postal ballot last year.

#### 12. OTHER DISCLOSURE:

- i) The Company's transaction with related parties, as per requirement of Indian Accounting Standard 24, are disclosed in notes forming part of the Financial statements in this Annual Report. All transactions entered into with Related Parties as defined under the Companies Act, 2013 and Regulation 23 of the Listing Regulations during the financial year 2021-22 were undertaken in compliance with the aforesaid regulatory provisions which is available on the website of the Company at www.vipclothing.in.
- ii) There were no materially significant transactions with related parties during the financial year which were in conflict with the interest of the Company.
- iii) The Company is having the policy on materiality in relation to group companies which is available on the website of the Company at www.vipclothing.in.
- iv) The Company had not entered into any other transactions of material nature with its Promoters, Directors or the Management, their relatives etc., which may have potential conflict with the interests of the Company at large.
- v) Secretarial Audit was carried out by a qualified Practicing Company Secretary to reconcile the total admitted capital with National Securities Depositories Limited (NSDL) and Central Depositories Services Limited (CDSL) and the total issued and listed capital. The Secretarial Audit Report confirms that the total issued / paid up capital is an agreement with the total number of dematerialized shares held with NSDL and CDSL.
- vi) None of the Directors of the Company is disqualified as per provision of Section 164(2) of sub-clause (a) or (b) of the Companies Act, 2013.
- vii) The Company has not accepted any public deposits and no amount on account of public deposit was outstanding as on March 31, 2022.
- viii) There has been no non-compliance by the Company on any matter. Hence, the question of penalties or strictures being imposed by SEBI or the Stock Exchanges or any other statutory authority does not arise.
- ix) Listing fees for the financial year 2022-23 have been paid to the Stock Exchanges on which the shares of the Company are listed.
- x) The disclosures of the compliance with Corporate Governance requirements specified in Regulation 17 to 27 of the SEBI Regulations, and clauses (b) to (i) of sub-regulation (2) of Regulation 46 shall be made in the section on Corporate Governance of the annual report.
- xi) The Company has a Whistle Blower Policy to report genuine concerns or grievances. As per Regulation 46 of SEBI Listing Regulation, the Whistle Blower Policy has been posted on the website of the Company (www.vipclothing.in). The Audit Committee shall oversee the Vigil Mechanism. No director or employees of the Company has been denied access to audit committee.
- xii) The Company has complied with all the applicable Indian Accounting Standards.
- xiii) The Internal Auditors directly report to the Audit Committee.
- xiv) The Audit Report contains unmodified audit opinion.
- xv) Details of total fees paid to the Statutory Auditors of the Company are given in in notes forming part of the Financial statements in this Annual Report.
- xvi) There were no shares lying in unclaimed suspense account under Regulation 39 and Schedule VI of Listing Regulations as on March 31, 2022.
- xvii) The Members of the Board and Senior Management Personnel have affirmed compliance with the code of conduct applicable to them during the year ended March 31, 2022. The Annual Report of the Company contains a certificate by the Chairman and Managing Director, on the compliance declaration received from all the members of the board.

#### xviii)COMPLIANCE WITH MANDATORY / NON MANDATORY REQUIREMENTS:

a) The Company has complied with all the applicable mandatory requirements of the Listing Regulations.



- b) The Company has also adopted the non-mandatory requirements as specified in the Listing Regulations regarding unmodified financial statements.
- c) Policies adopted by the company are available on the website: www.vipclothing.in

#### 13. MEANS OF COMMUNICATION:

The Company communicates with its Shareholders through its Annual Report, General Meetings and disclosure through web site. Information and latest updates and announcement regarding the Company can be accessed at Company's website www.vipclothing.in

a) Quarterly Results: The quarterly, half-yearly and annual financial results of the Company are published in leading newspapers in India which includes business standard, English and Hindi edition and Sakal for Marathi edition. These results are submitted to the stock exchanges within the stipulated time. The quarterly results for the quarters of the financial year 2021-22 was published in the below mentioned news papers on the following dates:

Quarterly Results	Newspaper and publishing dates	
	Business Standard (English+ Hindi edition)	Sakal (Regional Language)
June 30, 2021	11.08.2021	11.08.2021
September 30, 2021	02.11.2021	02.11.2021
December 31, 2021	10.02.2022	10.02.2022
March 31, 2022	31.05.2022	31.05.2022

- b) Website: The Company's website www.vipclothing.in contains a separate section on 'Investor Relation' where shareholders information is available.
- c) Presentations to institutional investors and analysts: Details of presentation (if any) made to institutional investors or to the analysts are made available on the website of the Company at www.vipclothing.in
- d) SEBI Complaint Redress System (SCORES): SCORES is a system implemented by SEBI which enables investors to lodge their complaints electronically on the SEBI Website. All complaints received if any through SECORES are resolved in a timely manner by the Company.
- e) NSE Electronic Application Processing System (NEAPS) and BSE Corporate Compliance & Listing Centre (BSE Listing Centre): NEAPS and BSE Listing Centre are web based application systems for enabling corporate to undertake electronic filing of various periodic compliance related filings like shareholding pattern, results, etc;.
- f) Compliance under discretionary requirements under the Listing Regulations:
  - i) Shareholders Rights: The quarterly financial results are uploaded on the website for the members of the Company at www.vipclothing.in.
  - ii) Modified opinion(s) in audit report: Companies financial statements are with unmodified audit opinion.
  - iii) Reporting of internal auditor: Internal Auditors of the Company directly report to the Audit Committee on functional matters.

#### g) Transfer of Unclaimed Dividend and Shares to the Investor Education and Protection Fund ('IEPF')

Pursuant to the provisions of Section 124(6) of the Companies Act, 2013 and Rule 6 of the Investor Education and Protection Fund Authority (Accounting, Audit, Transfer and Refund) Rules, 2016, as amended from time to time ("Rules"), the Company is mandatorily required to transfer all such shares respect of which dividend(s) has not been en-cashed or claimed by the shareholder(s) for last 7 (Seven) consecutive years or more to the Demat Account of IEPF Authority set up by the Central Government. A list of such shareholders is displayed on the website of the Company www.vipclothing.in. The Company has also sent individual communication through its RTA to the concerned shareholders.

In view of this, Members are requested to claim their unclaimed dividend from the Company which was declared in **FY 2014-15** immediately but not later than **September 24**, **2022** failing which the above shares will get transferred to Demat Account of IEPF Authority.

Unclaimed dividend and shares which are transferred to IEPF authority earlier can be claimed by making an application to the IEPF Authority in Form No. IEPF - 5 available on www.iepf.gov.in.



#### 14 GENERAL SHAREHOLDERS INFORMATION

Annual General Meeting is proposed to be held on Friday, the 23rd day of September, 2022 at 11.30 a.m. through Video Conferencing (VC) / Other Audio Visual Means (OAVM).

A)		<ul> <li>April 1, 2022 to March 31, 2023</li> <li>Results for quarter ended June 30, 2022- Second week of August, 2022</li> <li>Results for quarter ended September 30, 2022-Second week of November, 2022</li> <li>Results for quarter ended December 31, 2022-Second week of February, 2023</li> <li>Audited Results for year ended March 31, 2023 - May, 2023</li> </ul>
	Annual Results	: May, 2023
C)	Book Closure	: 16/09/2022 to 23/09/2022 (Both days inclusive)
D)	Dividend Payment	: -
E)	Registered office of Company	: C-6, Road No. 22, MIDC, Andheri (East) Mumbai – 400 093.
F)	Registrar & Transfer Agent	: Link Intime India Private Limited, C-101, 247 Park, LBS Marg, Vikhroli (West), Mumbai - 400 083
G)	Listing of Equity Share on Stock Exchanges	: The BSE Limited (BSE) Phiroze Jeejeebhoy Towers Dalal Street, Mumbai- 400 001.
		The National Stock Exchange of India Limited (NSE) Exchange Plaza, C-1, Block G, Bandra Kurla Complex, Bandra (E), Mumbai – 400 051.
H)	Stock code	: 532613 (BSE) VIPCLOTHNG (NSE)
I)	ISIN	: INE450G01024

#### J) Stock Market Data

Month	BSE Lt	d. (BSE)	National Stock Exchang	National Stock Exchange of India Limted (NSE)		
	High (in ₹)	Low (in ₹)	High (in ₹)	Low (in ₹)		
April, 2021	14.43	11.76	14.50	11.60		
May,2022	17.20	12.65	17.20	12.80		
June, 202	19.45	16.20	19.10	16.10		
July, 2021	27.80	16.00	27.60	15.80		
August, 2021	25.45	16.00	25.70	16.00		
September, 2021	19.80	16.60	19.50	16.45		
October, 2021	19.20	16.00	19.10	16.05		
November, 2021	23.50	16.50	23.45	16.60		
December, 2021	23.25	18.05	23.25	18.05		
January, 2022	31.65	21.80	31.40	21.75		
February, 2022	28.35	20.70	28.25	20.50		
March, 2022	26.95	22.05	26.90	22.40		

Source: Website of the BSE Limited and National Stock Exchange of India Limited.

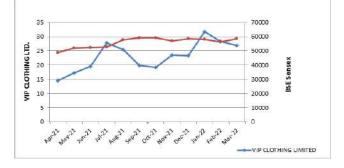


### Distribution of Shareholders as on March 31, 2022

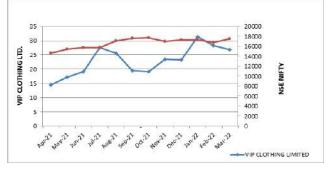
Slab of n	o of S	Shareholding	No. of Share holders	% of Shareholders	No. of shares held	% of total shares held
1	-	500	25152	74.37	3951569	4.78
501	-	1000	3969	11.74	3365792	4.08
1001	-	2000	2255	6.67	3591024	4.35
2001	-	3000	751	2.22	1945281	2.36
3001	-	4000	344	1.02	1259916	1.52
4001	-	5000	386	1.14	1844718	2.23
5001	-	10000	484	1.43	3648333	4.42
10001	-	*****	477	1.41	62989886	76.26
Total			33818	100	82596519	100

#### Share price performance in comparison to broad based indices – BSE Sensex and NSE Nifty

Share price performance relative to BSE Sensex based on the share price on March 31, 2022.



Share price performance relative to Sensex based on the share price on March 31, 2022.



(Sources: compiled from data available on BSE & NSE website)



#### K) Shareholding pattern as on March 31, 2022

Category	No. of Share held	% of total shares held
1. Indian Promoters & Person Acting in Concert	4,09,04,038	49.52
Sub-total	4,09,04,038	49.52
2.1 Mutual Funds & UTI	875	0.00
2.2 Foreign portfolio investors	3,00,872	0.36
Sub-total	3,01,747	0.36
3.1 Bodies Corporate	27,86,754	3.37
3.2 IEPF	7,82,445	0.95
3.3 Indian Public	3,51,22,645	42.52
3.4 Trust	500	0.00
3.5 NRIs. / NRNs.	7,53,671	0.91
3.6 Clearing Members	1,48,276	0.18
3.7 Hindu Undivided Family	17,96,443	2.18
3.8 NBFCs registered with RBI	0	0
Sub-total	41,39,07,734	50.12
Grand Total	8,25,96,519	100.00

#### L). Dematerialization of Shares:

About 98.91 % of the shares of the Company have been dematerialized as on March 31, 2022. The Company has entered into an agreement with National Securities Depository Limited (NSDL), Central Depository Services (India) Limited (CDSL) whereby shareholders can dematerialized their shares. The equity shares of the Company are traded at BSE Limited and National Stock Exchange of India Limited.

Reconciliation of share capital audit report of the Company obtained from Practising Company Secretary has been submitted to Stock Exchanges within stipulated time.

#### No. of shares held in dematerialized and physical mode:

	No. of Shares	% of shares
Holding in dematerialized form	8,16,95,397	98.91
Holding in physical form	9,01,122	1.09
Total	8,25,96,519	100.00

The names and addresses of the Depositories are as under:

#### 1. National Securities Depository Ltd.

Add: Trade World, 4th Floor, Kamala Mills Compound, Senapathi Bapat Marg, Lower Parel, Mumbai - 400 013.

#### 2. Central Depository Services (India) Limited

Add: Phiroze Jeejeebhoy Towers, 28th Floor, Dalal Street, Mumbai - 400 023.

#### M). Share Transfer System:

Applications for transfer of shares held in physical form are received at the office of the Registrar and Transfer Agents of the Company. Investors Grievance Committee approves valid transfers of shares and share certificates duly endorsed are dispatched within the prescribed time.

Shares held in dematerialized form are electronically traded in the Depository and the Registrars and Share Transfer Agents of the Company periodically receive from the depository the beneficiary holdings so as to enable them to update the records and to send all corporate communications, dividend warrants, etc.



#### N) Plant Locations of VIP Clothing Limited:

Factory Location	Activity
(i) Chinnakkully Village, Pappampatti Panchayat, Coimbatore, Tamil Nadu - 641016.	Wind Mill
*(ii) Plot No. 92/94, New GIDC, Umbergaon, Valsad, Gujarat - 396 171.	Stitching Unit
(iii) S. F. No. 125, 126 & 127, Appachimarmadam, Thingalur, Erode, Tamil Nadu – 638 055.	Stitching Unit

Note:\*In the Board meeting dated 30th May, 2022 the Board of directors of the Company has approved the Memorandum of Understanding with regards to Asset Monetization by way of Sale of leasehold rights in respect of Umbergaon Plot, situated within the Village limits of Daheri, Taluka-Umbergaon, District-Valsad.

#### O) Address for Investors Correspondence:

Shareholders correspondence should be addressed to our Registrar & Transfer Agents at the following address:

Link Intime India Pvt Ltd.	:	C-101, 247 Park, L.B.S. Marg, Vikhroli (West), Mumbai - 400 083. Tel No 022 49186000 Fax No 022 49186060 Email: rnt.helpdesk@linkintime.co.in

For transfer, dematerialisation or any other query regarding the shares in physical form and any other general queries please contact to our registrar and for shares held in dematerialised form please contact to your Depository Participants.

In case of difficulty investors are advised to correspond with the Company Secretary at the Registered Office of the Company at the following address:

VIP Clothing Limited

C-6, Road No. 22, MIDC, Andheri (East), Mumbai – 400093 Tel No.: 022 28257624 Fax No.: 022 28371023 Email:investor.relations@viporg.com

#### DECLARATION OF COMPLIANCE WITH CODE OF CONDUCT OF THE COMPANY

The Board has laid down a Code of Conduct and Ethics for the Board Members and Senior Management Personnel of the Company. All Board Members and Senior Management Personnel have affirmed compliance with the Code of Conduct for financial year 2021-22. Requisite declaration signed by the Chairman & Managing Director to this effect is given below;

"I hereby confirm that the Company has obtained from all the members of the Board and Senior Management Personnel, affirmation that they have complied with the Codes of Conduct and Ethics for Directors and Senior Management of the Company in respect of the financial year 2021-22."

Place: Mumbai Date: May 30, 2022 Sd/-Sunil J. Pathare Chairman & Managing Director (DIN: 00192182)



### **COMPLIANCE CERTIFICATE**

To The Board of Directors **VIP Clothing Limited** Mumbai

Sub: Compliance Certificate under Regulation 17(8) of the SEBI (Listing Obligations and Disclosure Requirements) Regulations, 2015.

I, Sunil Pathare, Chairman and Managing Director of VIP Clothing Limited hereby certify that as per the Regulation 17(8) of the SEBI (Listing Obligations and Disclosures Requirements) Regulations, 2015:

- (a) We have reviewed financial statements and the cash flow statement for the year ended March 31, 2022 and that to the best of our knowledge and belief:
  - (i) these statements do not contain any materially untrue statement or omit any material fact or contain statements that might be misleading;
  - (ii) these statements together present a true and fair view of the listed entity's affairs and are in compliance with existing accounting standards, applicable laws and regulations.
- (b) There are, to the best of our knowledge and belief, no transactions entered into by the Company during the year which are fraudulent, illegal or violative of the Companies code of conduct.
- (c) We accept responsibility for establishing and maintaining internal controls for financial reporting and that we have evaluated the effectiveness of internal control systems of the listed entity pertaining to financial reporting and we have disclosed to the auditors and the audit committee, deficiencies in the design or operation of such internal controls, if any, of which we are aware and the steps they have taken or propose to take to rectify these deficiencies.
- (d) We have indicated to the auditors and the Audit committee;
  - 1. The significant changes in internal control over financial reporting during the year;
  - 2. The significant changes in accounting policies during the year and that the same have been disclosed in the notes to the financial statements; and
  - 3. The instances of significant fraud of which we have become aware and the involvement therein, if any, of the management or an employee having a significant role in the Company's internal control system over financial reporting.

Place: Mumbai Date: May 30, 2022 Sunil J. Pathare Chairman & Managing Director (DIN 00192182) Devendra Vays Chief Financial Officer

#### **CERTIFICATE ON CORPORATE GOVERNANCE**

Certificate from Rakesh Sanghani, Practising Company Secretary, confirming compliance with the conditions of Corporate Governance as stipulated under the Listing Regulations, is attached to the Board's Report forming part of Annual Report.



#### PRACTISING COMPANY SECRETARIES' CERTIFICATE ON COMPLIANCE OF CONDITIONS OF CORPORATE GOVERNANCE:

[Schedule V of the Securities and Exchange Board of India (Listing Obligations and Disclosure Requirements) Regulations, 2015]

To The Members, VIP Clothing Limited C-6, Road No.22, MIDC Andheri (East), Mumbai – 400093

We have examined the compliance of conditions of Corporate Governance by VIP Clothing Limited having CIN: L18101MH1991PLC059804 and having registered office at C-6, Road No.22, MIDC, Andheri (East), Mumbai – 400093 (hereinafter referred to as the 'Company'), produced before me by the Company for the year ended on 31st March 2022 for the purpose of issuing this Certificate in accordance with Schedule V of the Securities and Exchange Board of India (Listing Obligations and Disclosure Requirements) Regulations, 2015.

The compliance of conditions of Corporate Governance as stipulated in the Listing Regulations, issued by the Securities and Exchange Board of India is the responsibility of the management alongwith the Board of Directors. The preparation of the Corporate Governance Report is the responsibility of the Management of the Company including the preparation and maintenance of all relevant supporting records and documents. This responsibility also includes the design, implementation and maintenance of internal control relevant to the preparation and presentation of the Corporate Governance Report.

Our examination was limited to review of procedures and implementations thereof adopted by the Company for ensuring the compliance of the conditions of the corporate. It is neither an audit nor an expression of an opinion of the financial statements of the Company.

In our opinion and to the best of our information and according to explanations given to us and the representation made by the Directors and the Management, we hereby certify that the Company has complied with the conditions of Corporate Governance as stipulated in

Schedule V of the SEBI (Listing Obligations and Disclosure Requirements) Regulations, 2015 subject to the following:

- I). As per Regulation 17(2) of the Securities and Exchange Board of India (Listing Obligations and Disclosure Requirement) Regulations, 2015, there should not be gap of more than 120 days between two consecutive Board Meetings and two consecutive Audit Committee Meetings. However, there was gap of more than 120 days between two consecutive Board Meetings and two consecutive Audit Committee Meetings respectively during the Quarter-I of FY 2021-22.
- ii). The Corporate Governance Report submitted by the Company for the quarter ended September 30, 2021 had a typo-error mistake and the reporting on the category of the Director Mrs. Meher Castelino was erroneously selected & reported as Non-Executive Non-Independent Director.

The Company, in furtherance to the above, intimated that there was a typo-error mistake and the reporting on the category of the Director – Mrs. Meher Castelino. The designation was erroneously selected & reported as Non-Executive Non-Independent Director.

The Company had submitted revised Corporate Governance Report for the quarter ended September 30, 2021 on November 09, 2021.

iii). The National Stock Exchange of India had, on March 21, 2022, sought clarification from the Company on under the undermentioned observation for the Shareholding pattern submitted by the Company for the quarter ended December 31, 2021:

'Entity covered as promoter/promoter group in System Driven Disclosures (SDD) for Insider Trading (as per SEBI circular dated September 09, 2020), however not appearing as promoter/promoter group as per Table II of shareholding pattern (SHP) or vice-versa'

The Company, in response to the above, intimated that at the time of uploading the data in System driven disclosure the option of mentioning the shareholding details whether in Demat or Physically was not available. The other details as required were filled in and the file was uploaded accordingly.

We further state that this report is neither an assurance as to the further viability of the Company nor the efficiency of effectiveness with which the management has conducted the affairs of the Company.

This report is addressed to and provided to the members of the Company solely for the purpose of enabling it to comply with its obligations under the Listing Regulations and should not be used by any other person or for any other purpose. Accordingly, we do not accept or assume any liability or any duty of care or for any other purpose or to any other party to whom it is shown or into whose hands it may come without our prior consent in writing.

### Rakesh Sanghani

Practising Company Secretary FCS No. 7647 C P No.: 6302

#### UDIN: F007647D000761961

Place: Mumbai Date: 08/08/2022



## MANAGEMENT DISCUSSION AND ANALYSIS

#### OVERVIEW

The textile industry is one of the oldest industries in India since the ancient age. Different types of textile fibres are produced in India, among which cotton, jute, silk, and wool are the major ones. Both skilled officials and unskilled labourers are needed to run this business smoothly. Thus, the textile industry serves as the platform offering a huge number of employment opportunities to eligible people in India. The products of the **Indian textile** industry with the traditional designs and textures are very popular all over the world. People associated with this industry hope to see a great comeback in coming years, overcoming the setback during the past 2 years due to the pandemic situation.

#### SEVERAL OBSTACLES FACED BY THE INDIAN TEXTILE INDUSTRY RECENTLY

The Indian government imposed GST with higher rates on industries. So, the textile industry now finds it harder to pay the taxes on their sales. Therefore, business owners are quite agitated due to its negative impact. Cotton textile is the major player in the Indian textile industry. The price of cotton has risen too much now, which is a major setback for textile industry owners. They find it hard to maintain their supply chain due to this price hike. The high cost of power in India is another hindrance to textile production. Most modern machines are power-driven, which raises the overall production costs for business owners. Unfavourable government policies in India also obstructed the growth of the textile industry.

#### USEFUL MEASURES TAKEN BY THE GOVERNMENT FOR THE INDIAN TEXTILE INDUSTRY

Fortunately, the Indian government has taken a series of positive steps to support the textile industry in this country. The Union Ministry of Textiles is more active in developing the textile industry, by constant coordination with business owners of this sector. The Union Budget for 2022 – 23 also announced some benefits that can help in the growth of the **Indian textile** industry.

The Indian government has allowed 100% Foreign Direct Investment (FDI) in the textile industry. The National Technical Textiles Mission was proposed in the Union Budget for 2020 -21. It will be active till 2023 – 24 with an estimated expense of Rs 1480 crore for the betterment of the textile industry.

#### THE FUTURE OF THE INDIAN TEXTILE INDUSTRY IN 2022 AND BEYOND

India is now recognized as the largest producer of cotton and jute garments in the world. There is tough competition from China, Bangladesh, Pakistan, and Vietnam for exporting textile products in the global market. However, the **Indian textile industry** still manages for a comeback even after the decline of the business in 2020 – 21. Since the textile industry not only comprises large textile mills and high-end garment boutiques, self-employed artisans from rural areas are also promoted through various schemes. All garment manufacturing units are returning to the normal state though at a slow pace at present.

#### THE EVOLUTION & GROWTH OF INNERWEAR MARKET IN INDIA

Today, the innerwear segment in India has witnessed unprecedented growth, all thanks to demand of stylish, sensuous and premium quality. The innerwear category has broadened from being a basic requirement to designer wear with emphasis on styling and comfort. The women's innerwear or the lingerie growth story in India is at its most promising phase right now with increasing demand for stylish, sensuous and premium innerwear. The Indian lingerie is no more a hush- hush segment but a more evolved one which has attracted a large number of women openly demanding for the most attractive and innovative piece with uber confidence. This has also given the brands an opportunity to play with designs, cuts, colours, styles, etc. Besides innovation, conscious brands and even consumers have also begun to explore innerwear ranges which are eco-friendly. Not only for brands – both established and start-ups – innerwear category is yielding great sales numbers for even e-commerce marketplaces.

#### KEY MARKET DYNAMICS AND GROWTH DRIVERS

The Company since long engaged in the manufacture and marketing of innerwear under brand name VIP, Frenchie, Feelings and Leader. In Previous two years Company has also launched Mask, dhoti-Leisurewear and brand Brat for children. The Company has strong recall value of brand in the market with robust sales channel from distribution & wholesales to modern trade, institution, e-commerce and retail store sales channel to cater the needs of the consumer. The growth of innerwear segment, in India, can be attributed to the introduction of various international brands and other regional players.

The preference for visually appealing intimate apparel among fashion-conscious customers, especially women, is driving the global intimate apparel market growth. The increase in the number of working women, the rise in demand from developing countries, and the recovery from the negative impacts of the pandemic are some of the drivers of the market growth. The demand for luxury, premium, and high-fashion women's intimate apparel products has also increased. Such factors will propel the growth of the market during the forecast period.

The present market trends show an inclination amongst Indian consumers to spend more on innerwear, leading to aggressive growth of this category especially in premium and luxury price segments. The recent mode of retailing through online channels has permeated into the innerwear category as well giving it much exposure to the consumers.



It is evident that Indian innerwear industry has come a long way in last decade and perception of today's consumer towards innerwear has changed. The category is no more considered a basic necessity but a fashion indulgence which gives confidence and feel good factor.

- i. Growing Indian middle class- moving up ladder Rising disposable income, economic growth and dual income households has led in the emergence of a middle class which is ready to spend and experiment with fashion and style. With more income to spend the middle class has become more brand conscious. This has led to higher value and volume.
- **ii.** Change from need driven to aspiration driven buying The recent consumer trends show that price is not the most important criteria anymore for this segment. For evolving consumers, looking good has become an important aspect of life. Therefore, spending on apparel, personal care and grooming is on the rise. Occasion specific products like seamless bras, strapless bras, padded bras, bralettes, etc. are being sought. There has been a rising demand for functionality based women's innerwear like shapewear, tummy tuckers, etc. for women desiring a slimmer look; non-wired brassieres for woman facing comfort issues after prolonged use of wired ones; and sports bras suitable for physically active women.
- iii. Emergence of online retail channels The emergence of online retail channels has bolstered sales of innerwear among the youth. The fashion conscious women residing in tier I, II cities with limited access to brick and mortar stores are most benefitted through the emergence of online retail in innerwear segment. It has been witnessed that women are the key buyers of innerwear available on online channels.

#### **RISK AND CONCERNS**

The Company is exposed to various types of risks associated with business of the Company, which will be internal as well as external risk. One of the key risks faced by the Company in today's scenario is the fluctuations in the price of raw material. Any increase in prices of raw materials could create a strain on the operating margins of the Company. We operate in a highly competitive market with competitors who may have better ability to spend more aggressively on advertisement and marketing and more flexibility to respond to changing business and economic conditions.

Further, there are regional or smaller competitors who have certain advantages over us. An increase in the amount of competition that we face could have a material adverse effect on our market share and sales.

The Company has in place Risk Management procedure to identify and evaluate the risk on a regular basis. The Company has the Risk Management committee, who brain-storm on the various risks associated with the Company. The details of risk committee have been mentioned in the Corporate Governance report.

### INTERNAL CONTROL SYSTEM AND ADEQUACY

The Company has implemented adequate procedure and internal controls which provide reasonable assurance regarding reliability of financial reporting and preparation of financial statement. The Company has a regular check on expenses including capital expenditure. The Management considers and takes appropriate action on the recommendations made by the Statutory Auditors, Internal Auditors and the Audit Committee of the Company.


In addition, the software solutions such as SAP, Distributor Management System, field assistance and number of other robust system provides the Company to control over various business processes, increases productivity, better inventory management, promotes quality, reduced material cost, effective human resources management, reduced overheads boosts profits, plan its sales, production and monitor and control the processes in case any deviation.

#### HUMAN RESOURCE & INDUSTRIAL RELATIONS

As on March 31, 2022 the Company had 1035 people (Employees 345 + Workers 690) working directly and indirectly with the Company. The industrial relations in all units of the Company continue to be cordial. The skills, experience and passion of our people facilitate deeper customer understanding and engaging relationships and strengthen our brand value as a preferred employer. We continue to step up efforts to accelerate our value-based growth strategy and the overall development of human capital. We nurture our people by investing in their empowerment through learning and development, wellness, and safety besides providing contemporary workplace facilities.







#### **Key Financial Ratios**

Particulars	2021-22	2020-21	Change (%)
Return on Net Worth (%)	-1.63%	-1.14%	-43.11
Return on Capital Employed (%)	3.26%	0.71%	-357.23
Basic EPS (after exceptional items) in `	-0.27	-0.13	-107.69
Debtors Turnover	3.01	2.63	-14.64
Inventory Turnover	1.27	1.00	-26.76
Interest Coverage Ratio	0.56	0.10	-444.90
Current Ratio	1.41	1.42	0.22
Debt Equity Ratio	0.10	0.03	-283.18
Operating Profit Margin (%)	2.88%	2.08%	-38.35
Net Profit Margin (%)	-1.22%	-0.73%	-66.63

#### ON BEHALF OF THE BOARD OF DIRECTORS For VIP Clothing Limited

Sd/-

**SUNIL J. PATHARE** 

Chairman and Managing Director DIN: 00192182

Place: Mumbai Date: May 30, 2022





## **INDEPENDENT AUDITOR'S REPORT**

#### To the Members of VIP Clothing Limited

#### **Report on the Audit of the Financial Statements**

#### Opinion

We have audited the financial statements of VIP Clothing Limited ("the Company"), which comprise the Balance Sheet as at March 31, 2022, and the Statement of Profit and Loss, Statement of Changes in Equity and Statement of Cash Flows for the year then ended, and notes to the financial statements, including a summary of significant accounting policies and other explanatory information.

In our opinion and to the best of our information and according to the explanations given to us, the aforesaid financial statements give the information required by the Companies Act, 2013 ("the Act") in the manner so required and give a true and fair view in conformity with the Indian Accounting Standards prescribed under section 133 of the Act read with Companies (Indian Accounting Standards) Rules, 2015 as amended and other accounting principles generally accepted in India, of the state of affairs of the Company as at March 31, 2022, and loss, changes in equity and its cash flows for the year ended on that date.

#### **Basis for Opinion**

We conducted our audit in accordance with the Standards on Auditing (SAs) specified under section 143(10) of the Act. Our responsibilities under those Standards are further described in the Auditor's Responsibilities for the Audit of the Financial Statements section of our report. We are independent of the Company in accordance with the Code of Ethics issued by the Institute of Chartered Accountants of India (ICAI) together with the ethical requirements that are relevant to our audit of the financial statements under the provisions of the Act and the Rules thereunder, and we have fulfilled our other ethical responsibilities in accordance with these requirements and the Code of Ethics. We believe that the audit evidence we have obtained is sufficient and appropriate to provide a basis for our opinion.

#### **Key Audit Matters**

Key audit matters are those matters that, in our professional judgment, were of most significance in our audit of the financial statements for the year ended March 31, 2022. These matters were addressed in the context of our audit of the financial statements as a whole, and in forming our opinion thereon, and we do not provide a separate opinion on these matters.

We have determined that there are no key audit matters to communicate in our report.

#### Information Other than the Financial Statements and Auditor's Report thereon

The Company's Board of Directors is responsible for the other information. The other information comprises the information included in the Management report, Chairman's statement, Director's report etc but does not include the financial statements and our auditor's report thereon.

Our opinion on the financial statements does not cover the other information and we do not express any form of assurance conclusion thereon.

In connection with our audit of the financial statements, our responsibility is to read the other information and, in doing so, consider whether the other information is materially inconsistent with the financial statements or our knowledge obtained in the audit or otherwise appears to be materially misstated. If, based on the work we have performed, we conclude that there is a material misstatement of this other information, we are required to report that fact. We have nothing to report in this regard.

#### Responsibilities of Management and Those Charged with Governance for the Financial Statements

The Company's Board of Directors is responsible for the matters stated in section 134(5) of the Act with respect to the preparation of these financial statements that give a true and fair view of the financial position, financial performance, changes in equity and cash flows of the Company in accordance with the accounting principles generally accepted in India, including the Accounting Standards specified under section 133 of the Act. This responsibility also includes maintenance of adequate accounting records in accordance with the provisions of the Act for safeguarding of the assets of the Company and for preventing and detecting frauds and other irregularities; selection and application of appropriate accounting policies; making judgments and estimates that are reasonable and prudent; and design, implementation and maintenance of adequate internal financial controls, that were operating effectively for ensuring the accuracy and completeness of the accounting records, relevant to the preparation and presentation of the financial statement that give a true and fair view and are free from material misstatement, whether due to fraud or error.

In preparing the financial statements, the Board of Directors is responsible for assessing the Company's ability to continue as a going concern, disclosing, as applicable, matters related to going concern and using the going concern basis of accounting unless the Board of Directors either intends to liquidate the Company or to cease operations, or has no realistic alternative but to do so.



Those Board of Directors are also responsible for overseeing the Company's financial reporting process.

#### Auditor's Responsibilities for the Audit of the Financial Statements

Our objectives are to obtain reasonable assurance about whether the financial statements as a whole are free from material misstatement, whether due to fraud or error, and to issue an auditor's report that includes our opinion. Reasonable assurance is a high level of assurance, but is not a guarantee that an audit conducted in accordance with SAs will always detect a material misstatement when it exists. Misstatements can arise from fraud or error and are considered material if, individually or in the aggregate, they could reasonably be expected to influence the economic decisions of users taken on the basis of these financial statements.

We give in "Annexure A" a detailed description of Auditor's responsibilities for Audit of the Financial Statements.

#### **Other Matter**

The Ind AS financial statements of the Company for the year ended March 31, 2021, were audited by predecessor auditor whose report dated June 30, 2021 expressed an unmodified opinion on those statements.

Our opinion is not modified in respect of this matter.

#### **Report on Other Legal and Regulatory Requirements**

- 1. As required by the Companies (Auditor's Report) Order, 2020 ("the Order"), issued by the Central Government of India in terms of sub-section (11) of section 143 of the Act, we give in "Annexure B" a statement on the matters specified in paragraphs 3 and 4 of the Order, to the extent applicable.
- 2. As required by Section 143(3) of the Act, we report that:
  - (a) We have sought and obtained all the information and explanations which to the best of our knowledge and belief were necessary for the purposes of our audit.
  - (b) In our opinion, proper books of account as required by law have been kept by the Company so far as it appears from our examination of those books.
  - (c) The Balance sheet, the Statement of profit and loss, the Statement of changes in equity and the Statement of cash flow dealt with by this Report are in agreement with the books of account.
  - (d) In our opinion, the aforesaid financial statements comply with the Accounting Standards specified under Section 133 of the Act, read with Rule 7 of the Companies (Accounts) Rules, 2014.
  - (e) On the basis of the written representations received from the directors as on March 31, 2022 taken on record by the Board of Directors, none of the directors are disqualified as on March 31, 2022 from being appointed as a director in terms of Section 164 (2) of the Act.
  - (f) With respect to the adequacy of the internal financial controls with reference to financial statements of the Company and the operating effectiveness of such controls, refer to our separate Report in "Annexure C".
  - (g) With respect to the other matters to be included in the Auditor's Report in accordance with Rule 11 of the Companies (Audit and Auditors) Rules, 2014, in our opinion and to the best of our information and according to the explanations given to us:
    - i. The Company has disclosed the impact of pending litigations on its financial position in its financial statements Refer Note 48 to the financial statements;
    - ii. The Company did not have any long-term contracts including derivative contracts for which there were any material foreseeable losses.
    - iii. There has been no delay in transferring amounts, required to be transferred, to the Investor Education and Protection Fund by the Company.
    - iv. (1) The Management has represented that, to the best of it's knowledge and belief, no funds have been advanced or loaned or invested (either from borrowed funds or share premium or any other sources or kind of funds) by the Company to or in any other persons or entities, including foreign entities ("Intermediaries"), with the understanding, whether recorded in writing or otherwise, that the Intermediary shall, directly or indirectly lend or invest in other persons or entities identified in any manner whatsoever by or on behalf of the Company ("Ultimate Beneficiaries") or provide any guarantee, security or the like on behalf of the Ultimate Beneficiaries.



- (2) The Management has represented that, to the best of it's knowledge and belief, no funds have been received by the Company from any persons or entities, including foreign entities (Funding Parties), with the understanding, whether recorded in writing or otherwise, as on the date of this audit report, that the Company shall, directly or indirectly, lend or invest in other persons or entities identified in any manner whatsoever by or on behalf of the Funding Party ("Ultimate Beneficiaries") or provide any guarantee, security or the like on behalf of the Ultimate Beneficiaries.
- (3) Based on the audit procedures performed that have been considered reasonable and appropriate in the circumstances, and according to the information and explanations provided to us by the Management in this regard nothing has come to our notice that has caused us to believe that the representations under sub-clause (i) and (ii) of Rule 11(e) as provided under (1) and (2) above, contain any material misstatement.
- v. The Company has neither declared nor paid any dividend during the year.
- 3. As required by the Companies (Amendment) Act, 2017, in our opinion, according to information, explanations given to us, the remuneration paid by the Company to its directors is within the limits laid prescribed under Section 197 of the Act and the rules thereunder.

For M S K A & Associates Chartered Accountants ICAI Firm Registration No. 105047W

Place: Mumbai Date: May 30, 2022 Amrish Vaidya Partner Membership No. 101739 UDIN: 22101739AJWLHI7777



#### ANNEXURE A TO THE INDEPENDENT AUDITOR'S REPORT ON EVEN DATE ON THE FINANCIAL STATEMENTS OF VIP CLOTHING LIMITED

#### Auditor's Responsibilities for the Audit of the Financial Statements

As part of an audit in accordance with SAs, we exercise professional judgment and maintain professional skepticism throughout the audit. We also:

- Identify and assess the risks of material misstatement of the financial statements, whether due to fraud or error, design and perform
  audit procedures responsive to those risks, and obtain audit evidence that is sufficient and appropriate to provide a basis for our
  opinion. The risk of not detecting a material misstatement resulting from fraud is higher than for one resulting from error, as fraud may
  involve collusion, forgery, intentional omissions, misrepresentations, or the override of internal control.
- Obtain an understanding of internal control relevant to the audit in order to design audit procedures that are appropriate in the circumstances. Under section 143(3)(i) of the Act, we are also responsible for expressing our opinion on whether the Company has internal financial controls with reference to financial statements in place and the operating effectiveness of such controls.
- Evaluate the appropriateness of accounting policies used and the reasonableness of accounting estimates and related disclosures made by management.
- Conclude on the appropriateness of management's use of the going concern basis of accounting and, based on the audit evidence
  obtained, whether a material uncertainty exists related to events or conditions that may cast significant doubt on the Company's ability
  to continue as a going concern. If we conclude that a material uncertainty exists, we are required to draw attention in our auditor's
  report to the related disclosures in the financial statements or, if such disclosures are inadequate, to modify our opinion. Our
  conclusions are based on the audit evidence obtained up to the date of our auditor's report. However, future events or conditions may
  cause the Company to cease to continue as a going concern.
- Evaluate the overall presentation, structure and content of the financial statements, including the disclosures, and whether the financial statements represent the underlying transactions and events in a manner that achieves fair presentation.

We communicate with those charged with governance regarding, among other matters, the planned scope and timing of the audit and significant audit findings, including any significant deficiencies in internal control that we identify during our audit.

We also provide those charged with governance with a statement that we have complied with relevant ethical requirements regarding independence, and to communicate with them all relationships and other matters that may reasonably be thought to bear on our independence, and where applicable, related safeguards.

From the matters communicated with those charged with governance, we determine those matters that were of most significance in the audit of the financial statements for the year ended March 31, 2022 and are therefore, the key audit matters. We describe these matters in our auditor's report unless law or regulation precludes public disclosure about the matter or when, in extremely rare circumstances, we determine that a matter should not be communicated in our report because the adverse consequences of doing so would reasonably be expected to outweigh the public interest benefits of such communication.

For M S K A & Associates Chartered Accountants ICAI Firm Registration No. 105047W

Place: Mumbai Date: May 30, 2022 Amrish Vaidya Partner Membership No. 101739 UDIN: 22101739AJWLHI7777



#### ANNEXURE B TO INDEPENDENT AUDITORS' REPORT OF EVEN DATE ON THE FINANCIAL STATEMENTS OF VIP CLOTHING LIMITED FOR THE YEAR ENDED MARCH 31, 2022

[Referred to in paragraph 1 under 'Report on Other Legal and Regulatory Requirements' in the Independent Auditors' Report]

- i. (a) A. The Company has maintained proper records showing full particulars including quantitative details and situation of Property, Plant and Equipment.
  - B. The Company has maintained proper records showing full particulars of intangible assets.
  - (b) All the Property, Plant and Equipment have not been physically verified by the management during the year but there is a regular programme of verification which, in our opinion, is reasonable having regard to the size of the Company and the nature of its assets. No material discrepancies were noticed on such verification.
  - (c) According to the information and explanations given to us and on the basis of our examination of the records of the Company, the title deeds of immovable properties (other than properties where the company is the lessee and the lease agreements are duly executed in favour of the lessee) as disclosed in the financial statements are held in the name of the Company.
  - (d) According to the information and explanations given to us, the Company has not revalued its property, plant and Equipment (including Right of Use assets) and its intangible assets. Accordingly, the requirements under paragraph 3(i)(d) of the Order are not applicable to the Company.
  - (e) According to the information and explanations given to us, no proceeding has been initiated or pending against the Company for holding benami property under the Benami Transactions (Prohibition) Act, 1988 and rules made thereunder. Accordingly, the provisions stated in paragraph 3(i) (e) of the Order are not applicable to the Company.
- ii. (a) The inventory has been physically verified during the year by the management. In our opinion, the frequency of verification, coverage & procedure of such verification is reasonable and appropriate. The discrepancies noticed on physical verification of inventory as compared to book records were not 10% or more in aggregate for each class of inventory.
  - (b) The Company has been sanctioned working capital limits in excess of Rs. 5 crores in aggregate from Banks on the basis of security of current assets. Quarterly statements filed with such Banks are in agreement with the books of account.
- iii. According to the information explanation provided to us, the Company has not made any investments in, provided any guarantee or security or granted any loans or advances in the nature of loans, secured or unsecured, to companies, firms, Limited Liability Partnerships or any other parties. Hence, the requirements under paragraph 3(iii) of the Order are not applicable to the Company.
- iv. In our opinion and according to the information and explanations given to us, the Company has not either directly or indirectly, granted any loan to any of its directors or to any other person in whom the director is interested, in accordance with the provisions of section 185 of the Act and the Company has not made investments through more than two layers of investment companies in accordance with the provisions of section 186 of the Act. Accordingly, provisions stated in paragraph 3(iv) of the Order are not applicable to the Company.
- v. In our opinion and according to the information and explanations given to us, the Company has not accepted any deposits from the public within the meaning of Sections 73, 74, 75 and 76 of the Act and the rules framed there under.
- vi. The provisions of sub-section (1) of section 148 of the Act are not applicable to the Company as the Central Government of India has not specified the maintenance of cost records for any of the products of the Company. Accordingly, the provisions stated in paragraph 3 (vi) of the Order are not applicable to the Company.
- vii. (a) According to the information and explanations given to us and the records of the Company examined by us, in our opinion, undisputed statutory dues including goods and services tax, provident fund, employees' state insurance, income-tax, cess have generally been regularly deposited with the appropriate authorities though there has been a slight delay in a few cases.

According to the information and explanations given to us, no undisputed amounts payable in respect of provident fund, employees' state insurance, income-tax, goods and service tax, cess and other statutory dues were outstanding, at the year end, for a period of more than six months from the date they became payable.



(b) According to the information and explanation given to us and examination of records of the Company, the outstanding dues of income-tax, goods and service tax, customs duty, cess and any other statutory dues on account of any dispute, are as follows:

Name of the statute	Nature of dues	Amount (in Rs. Lakhs)	Period to which the amount relates	Forum where dispute is pending
TNVAT Act, 2006	Value Added Tax	195.46	2001-02	High Court of Chennai
TNVAT Act, 2006	Value Added Tax	5.43	2001-02	Deputy Commercial Tax Office - Tamil Nadu
TNVAT Act, 2006	Value Added Tax & Central Sales Tax	802.77	2002-03	Deputy Commercial Tax Office - Tamil Nadu
Central Sales Tax Act, 1956	Central Sales Tax	7.28	2005-06	Deputy Commercial Tax Office – Delhi
Income Tax Act, 1961	Income Tax	31.51	2011-12	Asst Commissioner of Income Tax- Kalyan
Goods and Service Tax Act, 2017	Goods and Service Tax	76.86	2017-18	Deputy Commissioners of Goods and Service Tax
Goods and Service Tax Act, 2017	Goods and Service Tax	23.35	2018-19	Deputy Commissioners of State Tax

- viii. According to the information and explanations given to us, there are no transactions which are not accounted in the books of account which have been surrendered or disclosed as income during the year in Tax Assessment of the Company. Also, there are no previously unrecorded income which has been now recorded in the books of account. Hence, the provision stated in paragraph 3(viii) of the Order is not applicable to the Company.
- ix. (a) In our opinion and according to the information and explanations given to us, the Company has not defaulted in repayment of loans or borrowings or in payment of interest thereon to any lender.
  - (b) According to the information and explanations given to us and on the basis of our audit procedures, we report that the Company has not been declared wilful defaulter by any bank or financial institution or government or any government authority.
  - (c) In our opinion and according to the information explanation provided to us, money raised by way of term loans during the year have been applied for the purpose for which they were raised.
  - (d) According to the information and explanations given to us, and the procedures performed by us, and on an overall examination of the financial statements of the Company, we report that no funds raised on short-term basis have been used for long-term purposes by the Company.
  - (e) The Company does not have any subsidiary, associate or joint venture, hence reporting under the clause (ix)(e) of the order is not applicable to the Company.
  - (f) The Company does not have any subsidiary, associate or joint venture, hence reporting under the clause (ix)(f) of the order is not applicable to the Company.
- x. (a) The Company did not raise any money by way of initial public offer or further public offer (including debt instruments) during the year. Accordingly, the provisions stated in paragraph 3 (x)(a) of the Order are not applicable to the Company.
  - (b) According to the information and explanations given to us and based on our examination of the records of the Company, the Company has not made any preferential allotment or private placement of shares or fully, partly or optionally convertible debentures during the year. Accordingly, the provisions stated in paragraph 3 (x)(b) of the Order are not applicable to the Company.
- xi. (a) During the course of our audit, examination of the books and records of the Company, carried out in accordance with the generally accepted auditing practices in India, and according to the information and explanations given to us, we have neither come across any instance of material fraud by the Company nor on the Company.
  - (b) We have not come across of any instance of material fraud by the Company or on the Company during the course of audit of the financial statement for the year ended March 31, 2022, accordingly the provisions stated in paragraph (xi)(b) of the Order is not applicable to the Company.
  - (c) We have taken into consideration the whistle blower complaints received by the Company during the year while determining the nature, timing and extent of audit procedures.
- xii. In our opinion and according to the information and explanations given to us, the Company is not a Nidhi Company. Accordingly, the provisions stated in paragraph 3(xii) (a) to (c) of the Order are not applicable to the Company.



- xiii. According to the information and explanations given to us and based on our examination of the records of the Company, transactions with the related parties are in compliance with sections 177 and 188 of the Act, where applicable and details of such transactions have been disclosed in the financial statements as required by the applicable accounting standards.
- xiv. (a) In our opinion and based on our examination, the Company has an internal audit system commensurate with the size and nature of its business.
  - (b) We have considered internal audit reports issued by internal auditors during our audit.
- xv. According to the information and explanations given to us, in our opinion during the year the Company has not entered into non-cash transactions with directors or persons connected with its directors and hence, provisions of section 192 of the Act are not applicable to company. Accordingly, the provisions stated in paragraph 3(xv) of the Order are not applicable to the Company.
- xvi. (a) In our opinion, the Company is not required to be registered under section 45 IA of the Reserve Bank of India Act, 1934 and accordingly, the provisions stated in paragraph clause 3 (xvi)(a) of the Order are not applicable to the Company.
  - (b) In our opinion, the Company has not conducted any Non-Banking Financial or Housing Finance activities without any valid Certificate of Registration from Reserve Bank of India. Hence, the reporting under paragraph clause 3 (xvi)(b) of the Order are not applicable to the Company
  - (c) The Company is not a Core investment Company (CIC) as defined in the regulations made by Reserve Bank of India. Hence, the reporting under paragraph clause 3 (xvi) (c) of the Order are not applicable to the Company.
  - (d) The Company does not have more than one CIC as a part of its group. Hence, the provisions stated in paragraph clause 3 (xvi)(d) of the Order are not applicable to the Company.
- xvii. Based on the overall review of financial statements, Company has incurred cash losses amounting to Rs. 402.36 lakhs during the immediately preceding financial year but has not incurred any cash losses during the current financial year.
- xviii. There has been no resignation of the statutory auditors during the year. Hence, the provisions stated in paragraph clause 3 (xviii) of the Order are not applicable to the Company.
- xix. According to the information and explanations given to us and based on our examination of financial ratios, ageing and expected date of realisation of financial assets and payment of liabilities, other information accompanying the financial statements, our knowledge of the Board of Directors and management plans, we are of the opinion that no material uncertainty exists as on the date of audit report and the Company is capable of meeting its liabilities existing at the date of balance sheet as and when they fall due within a period of one year from the balance sheet date.
- xx. According to the information and explanations given to us, the provisions of section 135 of the Act are not applicable to the Company. Hence, the provisions of paragraph (xx)(a) to (b) of the Order are not applicable to the Company.
- xxi. According to the information and explanations given to us, the Company does not have any Subsidiary, Associate or Joint Venture. Accordingly, reporting under clause 3(xxi) of the Order is not applicable.

For M S K A & Associates Chartered Accountants ICAI Firm Registration No. 105047W

Place: Mumbai Date: May 30, 2022 Amrish Vaidya Partner Membership No. 101739 UDIN: 22101739AJWLHI7777



#### ANNEXURE C TO THE INDEPENDENT AUDITOR'S REPORT OF EVEN DATE ON THE FINANCIAL STATEMENTS OF VIP CLOTHING LIMITED

[Referred to in paragraph 2(f) under 'Report on Other Legal and Regulatory Requirements' in the Independent Auditors' Report of even date to the Members of VIP Clothing Limited on the Financial Statements for the year ended March 31, 2022]

### Report on the Internal Financial Controls under Clause (i) of Sub-section 3 of Section 143 of the Companies Act, 2013 ("the Act")

#### Opinion

We have audited the internal financial controls with reference to financial statements of VIP Clothing Limited ("the Company") as of March 31, 2022 in conjunction with our audit of the financial statements of the Company for the year ended on that date.

In our opinion, the Company has, in all material respects, an adequate internal financial controls with reference to financial statements and such internal financial controls with reference to financial statements were operating effectively as at March 31, 2022, based on the internal control with reference to financial statements criteria established by the Company considering the essential components of internal control stated in the Guidance Note on Audit of Internal Financial Controls Over Financial Reporting issued by the Institute of Chartered Accountants of India (ICAI) (the "Guidance Note").

#### Management's Responsibility for Internal Financial Controls

The Company's Management is responsible for establishing and maintaining internal financial controls based on the internal control with reference to financial statements criteria established by the Company considering the essential components of internal control stated in the Guidance Note. These responsibilities include the design, implementation and maintenance of adequate internal financial controls that were operating effectively for ensuring the orderly and efficient conduct of its business, including adherence to Company's policies, the safeguarding of its assets, the prevention and detection of frauds and errors, the accuracy and completeness of the accounting records, and the timely preparation of reliable financial information, as required under the Act.

#### Auditors' Responsibility

Our responsibility is to express an opinion on the Company's internal financial controls with reference to financial statements based on our audit. We conducted our audit in accordance with the Guidance Note and the Standards on Auditing, issued by ICAI and deemed to be prescribed under section 143(10) of the Act, to the extent applicable to an audit of internal financial controls. Those Standards and the Guidance Note require that we comply with ethical requirements and plan and perform the audit to obtain reasonable assurance about whether adequate internal financial controls with reference to financial statements was established and maintained and if such controls operated effectively in all material respects.

Our audit involves performing procedures to obtain audit evidence about the adequacy of the internal financial controls with reference to financial statements and their operating effectiveness. Our audit of internal financial controls with reference to financial statements included obtaining an understanding of internal financial controls with reference to financial statements, assessing the risk that a material weakness exists, and testing and evaluating the design and operating effectiveness of internal control based on the assessed risk. The procedures selected depend on the auditor's judgement, including the assessment of the risks of material misstatement of the financial statements, whether due to fraud or error.

We believe that the audit evidence we have obtained is sufficient and appropriate to provide a basis for our audit opinion on the Company's internal financial controls with reference to financial statements.

#### Meaning of Internal Financial Controls With reference to Financial Statements

A Company's internal financial control with reference to financial statements is a process designed to provide reasonable assurance regarding the reliability of financial reporting and the preparation of financial statements for external purposes in accordance with generally accepted accounting principles. A Company's internal financial control with reference to financial statements includes those policies and procedures that (1) pertain to the maintenance of records that, in reasonable detail, accurately and fairly reflect the transactions and dispositions of the assets of the company; (2) provide reasonable assurance that transactions are recorded as necessary to permit preparation of financial statements in accordance with generally accepted accounting principles, and that receipts and expenditures of the company are being made only in accordance with authorizations of management and directors of the company; and (3) provide reasonable assurance regarding prevention or timely detection of unauthorized acquisition, use, or disposition of the company's assets that could have a material effect on the financial statements.

#### Inherent Limitations of Internal Financial Controls With reference to financial statements

Because of the inherent limitations of internal financial controls with reference to financial statements, including the possibility of collusion or improper management override of controls, material misstatements due to error or fraud may occur and not be detected. Also, projections of any evaluation of the internal financial controls with reference to financial statements to future periods are subject to the risk that the internal financial control with reference to financial statements may become inadequate because of changes in conditions, or that the degree of compliance with the policies or procedures may deteriorate.

For M S K A & Associates Chartered Accountants ICAI Firm Registration No. 105047W

Place: Mumbai Date: May 30, 2022 Amrish Vaidya Partner Membership No. 101739 UDIN: 22101739AJWLHI7777



### **Balance Sheet as at March 31, 2022**

	(Amount in INR lakhs, unless otherwise sta		
	Notes	As at	As at
		March 31, 2022	March 31, 2021
ASSETS			
Non-current assets	-		
Property, plant and equipment	3	3,194.19	3,427.46
Right of use assets	3	248.04	323.18
Other intangible assets	4	6,937.86	6,938.40
Financial assets	_	0.05	0.05
Investments	5	0.25	0.25
Loans	6	9.86	6.98
Other financial assets	7	99.98	97.78
Other non-current assets	8	7.00	10.82
Total non-current assets		10,497.18	10,804.87
Current assets			
Inventories	9	9,230.90	7,668.41
Financial assets	10		
Trade receivables	10	6,041.41	6,036.28
Cash and cash equivalents	11	133.82	429.41
Bank balances other than cash and cash equivalent	12	372.37	344.13
Loans	13	8.09	7.34
Other financial assets	14	14.92	9.83
Current tax assets (net)	15	42.78	34.09
Other current assets	16	2,134.01	1,680.11
Total current assets		17,978.30	16,209.60
Total assets		28,475.48	27,014.47
EQUITY AND LIABILITIES			
Equity			
Equity share capital	17	1,651.93	1,651.93
Other equity	18	11,687.31	11,853.29
Total equity		13,339.24	13,505.22
Liabilities			
Non-current liabilities			
Financial liabilities			
Borrowings	19	1,002.88	312.58
Lease Liabilities	38	133.95	207.00
Other financial liabilities	20	552.89	636.50
Provisions	21	33.83	33.83
Employee benefit obligation	22	72.67	64.27
Deferred tax liabilities (net)	35	627.14	817.77
Total non-current liabilities		2,423.36	2,071.95
Current liabilities			
Financial liabilities			
Borrowings	23	9,026.18	8,580.12
Lease Liabilities	38	173.60	177.29
Trade payables	24		
<ul> <li>i) total outstanding dues of micro enterprises and small enterprises</li> </ul>		814.14	9.72
ii) total outstanding dues of creditors other than micro enterprises and small enterprises		2,327.09	2,228.66
Other financial liabilities	25	319.49	373.32
Employee benefit obligation	22	7.66	24.60
Other current liabilities	26	44.72	43.59
Total current liabilities		12,712.88	11,437.30
Total liabilities		15,136.24	13,509.25
Total equity and liabilities		28,475.48	27,014.47
Summary of significant accounting policies	2		
The accompanying notes 1 to 52 are an integral part of the financial statements.	<u> </u>		

As per our report of even date For M S K A & Associates Chartered Accountants Firm Registration No.:105047W

Amrish Vaidya Partner Membership No: 101739

Place: Mumbai Date: May 30, 2022 Devendra Vyas Chief Financial Officer (M.No. ACA - 150498)

Archana Mungunti

Company Secretary (M.No.ACS-31071) For and on behalf of the Board of Directors of VIP Clothing Limited CIN: L1810MH1991PLC059804

Sunil J. Pathare Chairman & Managing Director (DIN: 00192182) Kapil J. Pathare Whole Time Director (DIN: 01089517)

Place: Mumbai Date: May 30, 2022

Annual Report 2021-22



## Statement of Profit and Loss for the year ended March 31, 2022

(Amount in INR lakhs, unless otherwise stated)

	,	,	,
	Notes	Year ended March 31, 2022	Year ended March 31, 2021
Income			
Revenue from operations	27	18,175.31	14,305.23
Other income	28	375.13	206.61
Total income		18,550.44	14,511.84
Expenses			
Cost of raw material consumed	29	12,357.25	6,639.70
Purchase of Stock-in-trade		416.80	182.00
Changes in inventories of finished goods, stock-in-trade and work-in-progress	30	(2,012.75)	1,671.10
Employee benefits expense	31	1,761.50	1,710.64
Finance costs	32	925.84	1,090.38
Depreciation and amortization expense	33	384.82	393.40
Knitting and processing charges		2,301.73	1,668.80
Freight expenses		697.45	473.40
Other expenses	34	2,129.75	1,661.74
Total expenses		18,962.39	15,491.16
Loss before tax		(411.95)	(979.32)
Tax expense	35		
Current tax		-	-
Deferred tax benefit		(190.63)	(874.77)
Total tax expense		(190.63)	(874.77)
Loss for the year		(221.32)	(104.55)
Other comprehensive income			
Items that will not be reclassified to profit or loss			
Remeasurement on defined benefit liability (net of tax)		21.79	2.32
Items that will be reclassified subsequently to profit or loss			
Fair value of cash flow hedges through other comprehensive income (net of tax)		(18.45)	(52.00)
Other comprehensive income for the year, net of tax		3.34	(49.68)
Total comprehensive income for the year		(217.98)	(154.23)
	26		
Earnings per share	36	(0.07)	(0.40)
Basic		(0.27)	(0.13)
Diluted		(0.27)	(0.13)
Summary of significant accounting policies The accompanying notes 1 to 52 are an integral part of the financial statements.	2		

As per our report of even date For M S K A & Associates Chartered Accountants Firm Registration No.:105047W

Amrish Vaidya Partner Membership No: 101739

Place: Mumbai Date: May 30, 2022 Devendra Vyas Chief Financial Officer (M.No. ACA - 150498)

Archana Mungunti Company Secretary (M.No.ACS-31071) For and on behalf of the Board of Directors of VIP Clothing Limited CIN: L1810MH1991PLC059804

Sunil J. Pathare Chairman & Managing Director (DIN: 00192182) Kapil J. Pathare Whole Time Director (DIN: 01089517)

Place: Mumbai Date: May 30, 2022

Annual Report 2021-22



# Statement of cash flows for the year ended March 31, 2022 (Amount in INR lakhs, unless otherwise stated)

	Year ended March 31, 2022	Year ended March 31, 2021
A. CASH FLOW FROM OPERATING ACTIVITIES		
Loss before tax from:		
Continuing operations before exceptional items	(411.95)	(979.32)
Discontinued operations	-	-
Loss before tax including discontinued operations	(411.95)	(979.32)
Adjustments for:		
Depreciation and amortization expenses	384.82	392.96
Unrealised foreign exchange loss (net)	58.30	-
Gain on cancellation of lease	(6.64)	-
Provision for bad and doubtful debts	250.11	301.39
Gain / (loss) on sale of property, plant and equipment (net)	3.28	(3.40)
Re-measurement of defined benefit plans	28.73	3.11
Interest income	(15.18)	(18.91)
Rental income	(19.29)	(16.96)
Finance cost	765.33	1,152.02
Liabilities / sundry balances no longer required written back	(168.14)	-
	1,281.32	1,810.21
Operating profit before working capital changes	869.37	830.89
Changes in working capital		
(Increase) / decrease in inventories	(1,562.49)	1,568.73
Increase in trade receivables	(241.20)	(1,476.02)
(Increase) / decrease in loans	(3.62)	25.13
(Increase) / decrease in other financial assets	(1.75)	2.93
Increase in other current assets	(455.47)	(121.07)
Increase in trade payables	1,050.64	60.34
Decrease in provisions	(37.27)	(230.25)
Decrease in other financial liabilities	(137.44)	(68.85)
Increase / (Decrease) in other current liabilities	1.14	(3.93)
Decrease in working capital	(1,387.46)	(242.99)
Cash generated from / (used in) operations	(518.09)	587.90
Direct taxes paid (net)	(8.69)	(8.27)
Cash flow from exceptional items	(0.00)	(0.2.)
Net cash generated from / (used in) operating activities (A)	(526.78)	579.63
B. CASH FLOW FROM INVESTING ACTIVITIES		
Payment for purchase property, plant and equipment (net)	(6.96)	(51.91)
Investment in fixed deposits with maturity of more than three months	(28.24)	(101.47)
Rent received	(28.24) 19.29	(101.47)
Interest received	18.39	18.91
Net cash generated from / (used in) investing activities (B)	2.48	(117.51)



### Statement of cash flows for the year ended March 31, 2022

(Amount in INR lakhs, unless otherwise stated)

	Year ended March 31, 2022	Year ended March 31, 2021
C. CASH FLOW FROM FINANCING ACTIVITIES		
Proceeds from short-term borrowings (net)	1,115.18	986.06
Proceeds from non current other financial liabilities (net)	-	50.94
Lease rentals paid against lease liability	(195.93)	(160.84)
Finance cost paid	(690.54)	(1,090.38)
Net cash generated from / (used in) financing activities (C)	228.71	(214.22)
Net increase / (decrease) in cash and cash equivalents (A+B+C)	(295.59)	247.90
Cash and cash equivalents at the beginning of the year	429.41	181.51
Cash and cash equivalents at the end of the year	133.82	429.41
Cash and cash equivalents comprise (Refer note 11)		
(a) Cash on hand	0.08	0.09
(b) Balances with banks		
(i) In current accounts	133.74	429.32
Total cash and cash equivalents at end of the year	133.82	429.41

(i) Figures in brackets represent cash outflow.

(li) The above Cash Flow Statement has been prepared under indirect method as set out in Ind AS-7-Cash Flow Statement notified under the Section 133 of the Companies Act, 2013.

As per our report of even date **For M S K A & Associates** Chartered Accountants Firm Registration No.:105047W

Amrish Vaidya Partner Membership No: 101739

Place: Mumbai Date: May 30, 2022 Devendra Vyas Chief Financial Officer (M.No. ACA - 150498)

Archana Mungunti Company Secretary (M.No.ACS-31071) For and on behalf of the Board of Directors of VIP Clothing Limited CIN: L1810MH1991PLC059804

Sunil J. Pathare Chairman & Managing Director (DIN: 00192182)

Place: Mumbai Date: May 30, 2022 Kapil J. Pathare Whole Time Director (DIN: 01089517)



### Statement of changes in equity for the year ended March 31, 2022

(Amount in INR lakhs, unless otherwise stated)

#### A. EQUITY SHARE CAPITAL:

Particulars	March 31, 2022		March 31, 2021	
	No. of shares	Amount	No. of shares	Amount
Equity shares of INR 2/- each issued, subscribed and fully paid				
Balance as at April 1, 2021	8,25,96,519	1,651.93	8,25,96,519	1,651.93
Changes in equity share capital during the year	-	-	-	-
Balance as at March 31, 2022	8,25,96,519	1,651.93	8,25,96,519	1,651.93

#### B. OTHER EQUITY:

For the year ended March 31, 2022

Particulars	Reserves and Surplus Effective			Effective	Total	
	Capital Redemption Reserve	Securities Premium	General Reserve	Retained Earnings	portion of Cash Flow Hedges	
Balance as at April 1, 2021	4,035.00	7,472.40	817.30	(419.41)	(52.00)	11,853.29
Profit for the year	-	-	-	(221.32)	-	(221.32)
Additions for the year	-	-	-	-	-	-
Deletions for the year	-	-	-	-	52.00	52.00
Other comprehensive income	-	-	-	21.79	(18.45)	3.34
Total Comprehensive Income	-	-	-	(199.53)	33.55	(165.98)
Balance as at March 31, 2022	4,035.00	7,472.40	817.30	(618.94)	(18.45)	11,687.31

#### For the year ended March 31, 2021\*

Particulars	Reserves and Surplus Effective			Effective	Total	
	Capital Redemption Reserve	Securities Premium	General Reserve	Retained Earnings	portion of Cash Flow Hedges	
Balance as at April 1, 2020	4,035.00	7,472.40	817.30	(317.21)	-	12,007.49
Profit for the year	-	-	-	(104.52)	-	(104.52)
Addition for the year	-	-	-	-	-	-
Deletions for the year	-	-	-	-	-	-
Other comprehensive income	-	-	-	2.32	(52.00)	(49.68)
Total Comprehensive Income	-	-	-	(102.20)	(52.00)	(154.20)
Balance as at March 31, 2021	4,035.00	7,472.40	817.30	(419.41)	(52.00)	11,853.29

\* There are no changes in other equity due to prior period errors

Summary of significant accounting policies 2

The accompanying notes 1 to 52 are an integral part of the financial statements.

As per our report of even date **For M S K A & Associates** Chartered Accountants Firm Registration No.:105047W

Amrish Vaidya Partner Membership No: 101739

Place: Mumbai Date: May 30, 2022 Devendra Vyas Chief Financial Officer (M.No. ACA - 150498)

Archana Mungunti Company Secretary (M.No.ACS-31071) For and on behalf of the Board of Directors of VIP Clothing Limited CIN: L1810MH1991PLC059804

Sunil J. Pathare Chairman & Managing Director (DIN: 00192182)

Place: Mumbai Date: May 30, 2022 Kapil J. Pathare Whole Time Director (DIN: 01089517)



### (Amount in INR lakhs, unless otherwise stated)

#### 1. General information

VIP Clothing Limited (the 'Company') is domiciled in India. The Company was incorporated on January 14, 1991. The Company's Identification No. is L18101MH1991PLC059804. The Company's registered office is at C-6, Road No. 22, MIDC, Andheri (East), Mumbai- 400093. The Company is a leading Manufacturer, Marketing and Distributor of Men's and Women's innerwear and socks under the brand name VIP, Frenchie, Feelings, Leader and Brat. The equity shares of Company are listed on Bombay Stock Exchange (BSE) and National Stock Exchange (NSE).

#### 2. Significant accounting policies

Significant accounting policies adopted by the Company are as under:

#### 2.1 Basis of preparation of financial statements

#### a) Statement of Compliance with Ind AS

These financial statements have been prepared in accordance with Indian Accounting Standards "(Ind AS)" notified under Section 133 of the Companies Act, 2013 (the "Act") read with the Companies (Indian Accounting Standards) Rules, 2015 (as amended from time to time) and presentation requirements of Division II of Schedule III to the Act (Ind AS compliant Schedule III), as applicable to the financial statements.

The financial statements have been prepared on accrual & going concern basis. Accounting policies have been consistently applied to all the years presented except where a newly issued accounting standard is initially adopted or a revision to an existing accounting standard requires a change in the accounting policy hitherto in use.

#### b) Basis of measurement

The financial statements have been prepared on a historical cost convention on accrual basis, except for defined benefit plans -plan assets measured at fair value and certain other financial assets and financial liabilities.

#### c) Current/non-current classification

The Company has ascertained its operating cycle as twelve months for the purpose of current/ non-current classification of its assets and liabilities. The Company presents its assets and liabilities in the balance sheet based on current/ non-current classification.

An asset is treated as current when it is:

- Expected to be realised or intended to be sold or consumed in normal operating cycle
- Held primarily for the purpose of trading
- Expected to be realised within twelve months after the reporting period, or
- Cash or cash equivalent unless restricted from being exchanged or used to settle a liability for at least twelve months
  after the reporting period.

All other assets are classified as non-current.

A liability is current when:

- It is expected to be settled in normal operating cycle
- It is held primarily for the purpose of trading
- It is due to be settled within twelve months after the reporting period, or
- There is no unconditional right to defer the settlement of the liability for at least twelve months after the reporting period

#### d) Use of estimates

The preparation of financial statements in conformity with Ind AS requires the management to make estimate and assumptions that affect the reported amount of assets and liabilities as at the balance sheet date, reported amount of revenue and expenses for the year and disclosures of contingent liabilities as at the balance sheet date. The estimates and assumptions used in the accompanying financial statements are based upon the Management's evaluation of the relevant facts and circumstances as at the date of the financial statements. Actual results could differ from these estimates. Estimates and underlying assumptions are reviewed on a periodic basis. Revisions to accounting estimates, if any, are recognised in the year in which the estimates are revised and in any future years affected. Refer Note 2.22 for detailed discussion on estimates and judgments.

#### e) Rounding off of amounts

The financial statements are reported in Indian Rupee which is functional currency of the Company and all the values are rounded to the nearest lakhs (INR 00,000).

#### 2.2 Property, plant and equipment

Freehold land is carried at acquisition cost and is not depreciated. All other items of property, plant and equipment are stated at acquisition cost less accumulated depreciation and impairment, if any. Acquisition cost includes expenditure that is directly attributable to the acquisition of the items.



### (Amount in INR lakhs, unless otherwise stated)

Spare parts are recognised when they meet the definition of property, plant and equipment, otherwise, such items are classified as inventory.

Subsequent costs are included in the asset's carrying amount or recognised as a separate asset, as appropriate, only when it is probable that future economic benefits associated with the item will flow to the Company and the cost of the item can be measured reliably. The carrying amount of any component accounted for as a separate asset is derecognised when replaced. All other repairs and maintenance are charged to Statement of Profit and Loss during the year in which they are incurred.

An item of property, plant and equipment is derecognized upon disposal or when no future economic benefits are expected to arise from the continued use of the asset. Any gain or loss arising on the disposal or retirement of an item of property, plant and equipment, determined as the difference between the sales proceeds and the carrying amount of the asset, is recognized in the Statement of Profit and Loss

Advances paid towards the acquisition of property, plant and equipment outstanding at each balance sheet date is classified as capital advances under other non-current assets and the cost of assets which are not ready for intended use before such date are disclosed under 'Capital work-in-progress'.

#### Depreciation methods, estimated useful lives

Depreciation is recognized (other than on capital work-in-progress) on a straight line method over the estimated useful lives of assets. Depreciation on assets acquired/purchased, sold/discarded during the year is provided on a pro-rata basis from the date of each addition till the date of sale/retirement. Depreciation on sale from property plant and equipment is provided up to the date preceding the date of sale, deduction as the case may be. The estimated useful lives of assets are stated below:

Particulars	Useful Life (in years)	
Leasehold improvement*	Lease period	
Building	30 years	
Plant and Machinery	15 years	
Furniture and Fixtures	10 years	
Vehicles	8 years	
Office equipment	5 years	
Electrical installations and equipment	10 years	
Computers:	·	
-Servers	6 years	
-End user devices such as, desktops, laptops etc.	3 years	

\*Leasehold improvements are amortised over the lease period, which corresponds with the useful lives of the assets.

Based on the technical expert's assessment of useful life, certain items of property plant and equipment are being depreciated over useful lives different from the prescribed useful lives under Schedule II to the Companies Act, 2013. Management believes that such estimated useful lives are realistic and reflect fair approximation of the period over which the assets are likely to be used.

Depreciation methods, useful lives and residual values are reviewed periodically at each financial year end and adjusted prospectively, if any, as appropriate.

#### 2.3 Other intangible assets

Other intangible assets are stated at cost of acquisition net of recoverable taxes less accumulated amortisation/ depletion and impairment loss, if any. The cost comprises of purchase price and any cost directly attributable to bringing the asset to its working condition for the intended use.

Expenditure incurred on acquisition of intangible assets which are not ready to use at the reporting date is disclosed under "Intangible assets under development".

An intangible asset shall be recognized if, and only if: (a) it is probable that the expected future economic benefits that are attributable to the asset will flow to the entity; and (b) the cost of the asset can be measured reliably. The entity assesses the probability of expected future economic benefits using reasonable and supportable assumptions that represent management's best estimate of the set of economic conditions that will exist over the useful life of the asset. An intangible asset is measured initially at cost.

Indefinite-life intangible assets comprises of brands for which there is no foreseeable limit to the period over which they are expected to generate net cash inflows. These are considered to have an indefinite life, given the durability of the brands and the level of marketing support. For indefinite-life intangible assets, the assessment of indefinite life is reviewed annually to determine whether it continues.

#### Amortisation method and periods

Amortisation is charged on a straight-line basis over the estimated useful lives. The estimated useful lives and amortisation method are reviewed at the end of each annual reporting period, with the effect of any changes in the estimate being accounted for on a prospective basis.



### (Amount in INR lakhs, unless otherwise stated)

The Company amortises intangible assets (definite useful life) over their estimated useful lives using the straight-line method. The estimated useful lives of intangible assets are as follows:

Other intangible assets	Estimated useful life
Computer software	6 years

Indefinite-life intangible assets i.e. brands are not amortised but are tested for impairment on an annual basis.

#### 2.4 Impairment of non-financial assets

Property, plant and equipment and intangible assets with finite life are evaluated for recoverability whenever there is any indication that their carrying amounts may not be recoverable. If any such indication exists, the recoverable amount (i.e. higher of the fair value less cost to sell and the value-in-use) is determined on an individual asset basis unless the asset does not generate cash flows that are largely independent of those from other assets. In such cases, the recoverable amount is determined for the cash generating unit (CGU) to which the asset belongs.

If such assets are considered to be impaired, the impairment to be recognised in the Statement of Profit and Loss is measured by the amount by which the carrying value of the assets exceeds the estimated recoverable amount of the asset. An impairment loss is reversed in the statement of profit and loss if there has been a change in the estimates used to determine the recoverable amount. The carrying amount of the asset is increased to its revised recoverable amount, provided that this amount does not exceed the carrying amount that would have been determined (net of any accumulated amortization or depreciation) had no impairment loss been recognised for the asset in prior years.

For non-financial assets, an assessment is made at each reporting period end or whenever triggering event occurs as to whether there is any indication that previously recognised impairment losses may no longer exist or may have decreased. If such indication exists, the Company makes an estimation of the recoverable amount.

A previously recognised impairment loss is reversed only if there has been a change in the estimations used to determine the asset's recoverable amount since the last impairment loss was recognised. If that is the case the carrying amount of the asset is increased to its recoverable amount. That increased amount cannot exceed the carrying amount that would have been determined, net of depreciation, or had no impairment loss been recognised for the asset in prior years.

#### 2.5 Foreign currency transactions

#### a) Functional and presentation currency

Items included in the financial statements are measured using the currency of the primary economic environment in which the entity operates ('the functional currency'). The financial statements are presented in Indian rupee (INR), which is the Company's functional and presentation currency.

#### b) Transactions and balances

On initial recognition, all foreign currency transactions are recorded by applying to the foreign currency amount the exchange rate between the functional currency and the foreign currency at the date of the transaction. Gains/losses arising out of fluctuation in foreign exchange rate between the transaction date and settlement date are recognised in the Statement of Profit and Loss.

All monetary assets and liabilities in foreign currencies are restated at the year end at the exchange rate prevailing at the year end and the exchange differences are recognised in the Statement of Profit and Loss.

#### 2.6 Fair value measurement

The Company measures financial instruments, such as, derivatives at fair value at each balance sheet date.

Fair value is the price that would be received to sell an asset or paid to transfer a liability in an orderly transaction between market participants at the measurement date. The fair value measurement is based on the presumption that the transaction to sell the asset or transfer the liability takes place either:

- In the principal market for the asset or liability, or
- In the absence of a principal market, in the most advantageous market for the asset or liability accessible to the Company.

The Company uses valuation techniques that are appropriate in the circumstances and for which sufficient data are available to measure fair value, maximizing the use of relevant observable inputs and minimizing the use of unobservable inputs. The Company's management determines the policies and procedures for fair value measurement such as derivative instrument.

All assets and liabilities for which fair value is measured or disclosed in the financial statements are categorized within the fair value hierarchy, described as follows, based on the lowest level input that is significant to the fair value measurement as a whole:

- ▶ Level 1 Quoted (unadjusted) market prices in active markets for identical assets or liabilities
- Level 2 Valuation techniques for which the lowest level input that is significant to the fair value measurement is directly or indirectly observable
- Level 3 Valuation techniques for which the lowest level input that is significant to the fair value measurement is unobservable.



#### (Amount in INR lakhs, unless otherwise stated)

#### 2.7 Revenue Recognition

The Company has adopted Ind AS 115 "Revenue from Contracts with Customers" with modified retrospective approach. Ind AS 115 establishes a five-step model to account for revenue arising from contracts with customers and requires that revenue to be recognized at an amount that reflects the consideration to which an entity expects to be entitled in exchange for transferring goods or services.

Revenue is measured at the fair value of the consideration received or receivable. Amounts disclosed as revenue are net of returns, trade allowances, rebates, Goods and service tax and amounts collected on behalf of third parties

#### Sale of goods

Revenue from sale of goods is recognized at the point in time when control of the goods is transferred to the customer. The revenue is measured on the basis of the consideration defined in the contract with customer, including variable consideration, such as discounts, or other contractual reductions.

#### Sale of services

The Company recognises revenue as or when the performance obligation in relation the service is satisfied by the Company based on terms of the agreements with customers and there are no unfulfilled obligations.

Revenue in excess of invoices are classified as unbilled revenue, while invoicing in excess of revenue are classified income received in advance.

Insurance claims are recognised when its amount can be measured reliably, and ultimate collection is reasonably certain.

Interest income is recognised on a basis of effective interest method as set out in Ind AS 109, Financial Instruments, and where no significant uncertainty as to measurability or collectability exists.

#### Other operating revenue - export incentives

Export Incentives under various schemes are accounted in the year of export on accrual basis when there is no uncertainty in receiving the same.

#### 2.8 Taxes

Tax expense for the year, comprising current tax and deferred tax, are included in the determination of the net profit or loss for the year.

#### a) Current income tax

Current tax assets and liabilities are measured at the amount expected to be recovered or paid to the taxation authorities. The tax rates and tax laws used to compute the amount are those that are enacted or substantively enacted, at the yearend date. Current tax assets and tax liabilities are offset where the entity has a legally enforceable right to offset and intends either to settle on a net basis, or to realize the asset and settle the liability simultaneously.

#### b) Deferred tax

Deferred income tax is provided in full, using the balance sheet approach, on temporary differences arising between the tax bases of assets and liabilities and their carrying amounts in financial statements. Deferred income tax is also not accounted for if it arises from initial recognition of an asset or liability in a transaction other than a business combination that at the time of the transaction affects neither accounting profit nor taxable profit (tax loss). Deferred income tax is determined using tax rates (and laws) that have been enacted or substantially enacted by the end of the year and are expected to apply when the related deferred income tax asset is realised or the deferred income tax liability is settled.

Deferred tax assets are recognised for all deductible temporary differences and unused tax losses only if it is probable that future taxable amounts will be available to utilize those temporary differences and losses.

Management periodically evaluates positions taken in tax returns with respect to situations in which applicable tax regulation is subject to interpretation. It establishes provisions where appropriate on the basis of amounts expected to be paid to the tax authorities.

Deferred tax assets and liabilities are offset when there is a legally enforceable right to offset current tax assets and liabilities and when the deferred tax balances relate to the same taxation authority.

Current and deferred tax is recognised in Statement of Profit and Loss, except to the extent that it relates to items recognised in other comprehensive income or directly in equity. In this case, the tax is also recognised in other comprehensive income or directly in equity, respectively.

Minimum Alternate Tax credit is recognised as deferred tax asset only when and to the extent there is convincing evidence that the Company will pay normal income tax during the specified period. Such asset is reviewed at each Balance Sheet date and the carrying amount of the MAT credit asset is written down to the extent there is no longer a convincing evidence to the effect that the Company will pay normal income tax during the specified period.



#### (Amount in INR lakhs, unless otherwise stated)

#### 2.9 Leases

The Company's lease asset classes primarily consist of leases for Buildings and Plant & Machineries. The Company assesses whether a contract is or contains a lease, at inception of a contract. A contract is, or contains, a lease if the contract conveys the right to control the use of an identified asset for a period of time in exchange for consideration. To assess whether a contract conveys the right to control the use of an identified asset, the Company assesses whether:

- (i) The contract involves the use of an identified asset
- (ii) The Company has substantially all of the economic benefits from use of the asset through the period of the lease and
- (iii) The Company has the right to direct the use of the asset.

At the date of commencement of the lease, the Company recognises a right-of-use asset ("ROU") and a corresponding lease liability for all lease arrangements in which it is a lessee, except for leases with a term of twelve months or less (short-term leases) and leases of low value assets. For these short-term and leases of low value assets, the Company recognises the lease payments as an operating expense on a straight-line basis over the term of the lease

The right-of-use assets are initially recognised at cost, which comprises the initial amount of the lease liability adjusted for any lease payments made at or prior to the commencement date of the lease plus any initial direct costs less any lease incentives. They are subsequently measured at cost less accumulated depreciation and impairment losses, if any. Right-of-use assets are depreciated from the commencement date on a straight-line basis over the shorter of the lease term and useful life of the underlying asset.

The lease liability is initially measured at the present value of the future lease payments. The lease payments are discounted using the interest rate implicit in the lease or, if not readily determinable, using the incremental borrowing rates. The lease liability is subsequently remeasured by increasing the carrying amount to reflect interest on the lease liability, reducing the carrying amount to reflect the lease payments made.

A lease liability is remeasured upon the occurrence of certain events such as a change in the lease term or a change in an index or rate used to determine lease payments. The remeasurement normally also adjusts the leased assets.

Lease liability and ROU asset have been separately presented in the Balance Sheet and lease payments have been classified as financing cash flows.

#### 2.10 Inventories

Inventories are valued at the lower of cost and net realisable value. Costs incurred in bringing each product to its present location and condition are accounted for as follows:

Raw materials, packaging materials and stores and spare parts are valued at lower of cost and net realizable value. Cost includes purchase price, (excluding those subsequently recoverable by the enterprise from the concerned revenue authorities), freight inwards and other expenditure incurred in bringing such inventories to their present location and condition. In determining the cost, weighted average cost method is used.

Work in progress, manufactured finished goods and traded goods are valued at the lower of cost and net realisable value. Cost of work in progress and manufactured finished goods is determined on the weighted average basis and comprises direct material, cost of conversion and other costs / overheads incurred in bringing these inventories to their present location and condition. Cost of traded goods is determined on a weighted average basis.

Provision of obsolescence on inventories is considered on the basis of management's estimate based on demand and market of the inventories.

Net realizable value is the estimated selling price in the ordinary course of business, less the estimated cost of completion and the estimated costs necessary to make the sale.

The comparison of cost and net realizable value is made on item by item basis.

#### 2.11 Provisions and contingent liabilities

Provisions are recognised when there is a present obligation as a result of a past event, it is probable that an outflow of resources embodying economic benefits will be required to settle the obligation and there is a reliable estimate of the amount of the obligation. Provisions are measured at the best estimate of the expenditure required to settle the present obligation at the Balance sheet date.

If the effect of the time value of money is material, provisions are discounted using a current pre-tax rate that reflects, when appropriate, the risks specific to the liability. When discounting is used, the increase in the provision due to the passage of time is recognised as a finance cost.

Contingent liabilities are disclosed when there is a possible obligation arising from past events, the existence of which will be confirmed only by the occurrence or non-occurrence of one or more uncertain future events not wholly within the control of the Company or a present obligation that arises from past events where it is either not probable that an outflow of resources will be required to settle or a reliable estimate of the amount cannot be made.



#### (Amount in INR lakhs, unless otherwise stated)

#### 2.12 Cash and cash equivalents

Cash and cash equivalent in the balance sheet comprise cash at banks, cash on hand and short-term deposits net of bank overdraft with an original maturity of three months or less, which are subject to an insignificant risk of changes in value.

For the purposes of the cash flow statement, cash and cash equivalents include cash on hand, cash in banks and short-term deposits net of bank overdraft.

#### 2.13 Borrowing costs

Borrowing costs directly attributable to the acquisition, construction or production of an asset that necessarily takes a substantial period of time to get ready for its intended use or sale are capitalised as part of the cost of the asset. All other borrowing costs are expensed in the period in which they occur. Borrowing costs consist of interest and other costs that an entity incurs in connection with the borrowing of funds. Borrowing cost also includes exchange differences to the extent regarded as an adjustment to the borrowing costs.

#### 2.14 Financial instruments

A financial instrument is any contract that gives rise to a financial asset of one entity and a financial liability or equity instrument of another entity. Financial assets and financial liabilities are recognised when an entity becomes a party to the contractual provisions of the instrument.

#### a) Financial assets

#### i. Initial recognition and measurement

At initial recognition, financial asset is measured at its fair value plus, in the case of a financial asset not at fair value through profit or loss, transaction costs that are directly attributable to the acquisition of the financial asset. Transaction costs of financial assets carried at fair value through profit or loss are expensed in profit or loss.

#### ii. Subsequent measurement

For purposes of subsequent measurement, financial assets are classified in following categories:

- a) at amortised cost; or
- b) at fair value through other comprehensive income; or
- c) at fair value through profit or loss.

The classification depends on the entity's business model for managing the financial assets and the contractual terms of the cash flows.

Amortised cost: Assets that are held for collection of contractual cash flows where those cash flows represent solely payments of principal and interest are measured at amortised cost. Interest income from these financial assets is included in finance income using the effective interest rate method (EIR).

Fair value through other comprehensive income (FVOCI): Assets that are held for collection of contractual cash flows and for selling the financial assets, where the assets' cash flows represent solely payments of principal and interest, are measured at fair value through other comprehensive income (FVOCI). Movements in the carrying amount are taken through OCI, except for the recognition of impairment gains or losses, interest revenue and foreign exchange gains and losses which are recognised in Statement of Profit and Loss. When the financial asset is derecognised, the cumulative gain or loss previously recognised in OCI is reclassified from equity to Statement of Profit and Loss and recognised in other gains/ (losses). Interest income from these financial assets is included in other income using the effective interest rate method.

Fair value through profit or loss: Assets that do not meet the criteria for amortised cost or FVOCI are measured at fair value through profit or loss. Interest income from these financial assets is included in other income

Equity instruments: All equity investments in scope of Ind AS 109 are measured at fair value. Equity instruments which are held for trading and contingent consideration recognised by an acquirer in a business combination to which Ind AS103 applies are classified as at FVTPL. For all other equity instruments, the Company may make an irrevocable election to present in other comprehensive income subsequent changes in the fair value. The Company makes such election on an instrument- by-instrument basis. The classification is made on initial recognition and is irrevocable.

If the Company decides to classify an equity instrument as at FVTOCI, then all fair value changes on the instrument, excluding dividends, are recognised in the OCI. There is no recycling of the amounts from OCI to P&L, even on sale of investment. However, the Company may transfer the cumulative gain or loss within equity.

Equity instruments included within the FVTPL category are measured at fair value with all changes recognised in the profit and loss.



#### (Amount in INR lakhs, unless otherwise stated)

#### iii. Impairment of financial assets

In accordance with Ind AS 109, Financial Instruments, the Company applies expected credit loss (ECL) model for measurement and recognition of impairment loss on financial assets that are measured at amortised cost and FVOCI.

For recognition of impairment loss on financial assets and risk exposure, the Company determines that whether there has been a significant increase in the credit risk since initial recognition. If credit risk has not increased significantly, 12-month ECL is used to provide for impairment loss. However, if credit risk has increased significantly, lifetime ECL is used. If in subsequent years, credit quality of the instrument improves such that there is no longer a significant increase in credit risk since initial recognition, then the entity reverts to recognizing impairment loss allowance based on 12-month ECL.

Life time ECLs are the expected credit losses resulting from all possible default events over the expected life of a financial instrument. The 12 month ECL is a portion of the lifetime ECL which results from default events that are possible within 12 months after the year end.

ECL is the difference between all contractual cash flows that are due to the Company in accordance with the contract and all the cash flows that the entity expects to receive (i.e. all shortfalls), discounted at the original EIR. When estimating the cash flows, an entity is required to consider all contractual terms of the financial instrument (including prepayment, extension etc.) over the expected life of the financial instrument. However, in rare cases when the expected life of the financial instrument cannot be estimated reliably, then the entity is required to use the remaining contractual term of the financial instrument.

ECL impairment loss allowance (or reversal) recognised during the year is recognised as income/expense in the statement of profit and loss. In balance sheet ECL for financial assets measured at amortised cost is presented as an allowance, i.e. as an integral part of the measurement of those assets in the balance sheet. The allowance reduces the net carrying amount. Until the asset meets write off criteria, the Company does not reduce impairment allowance from the gross carrying amount.

#### iv. Derecognition of financial assets

A financial asset is derecognised only when

- a) the rights to receive cash flows from the financial asset is transferred or
- b) retains the contractual rights to receive the cash flows of the financial asset but assumes a contractual obligation to pay the cash flows to one or more recipients.

Where the financial asset is transferred then in that case financial asset is derecognised only if substantially all risks and rewards of ownership of the financial asset is transferred. Where the entity has not transferred substantially all risks and rewards of ownership of the financial asset, the financial asset is not derecognised.

#### b) Financial liabilities

#### i. Initial recognition and measurement

Financial liabilities are classified, at initial recognition, as financial liabilities at fair value through profit or loss and at amortised cost, as appropriate.

All financial liabilities are recognised initially at fair value and, in the case of borrowings and payables, net of directly attributable transaction costs.

#### ii. Subsequent measurement

The measurement of financial liabilities depends on their classification, as described below:

#### Financial liabilities at fair value through profit or loss

Financial liabilities at fair value through profit or loss include financial liabilities held for trading and financial liabilities designated upon initial recognition as at fair value through profit or loss. Separated embedded derivatives are also classified as held for trading unless they are designated as effective hedging instruments. Gains or losses on liabilities held for trading are recognised in the Statement of Profit and Loss.

#### Loans and borrowings

After initial recognition, interest-bearing loans and borrowings are subsequently measured at amortised cost using the EIR method. Gains and losses are recognised in Statement of Profit and Loss when the liabilities are derecognised as well as through the EIR amortization process. Amortised cost is calculated by taking into account any discount or premium on acquisition and fees or costs that are an integral part of the EIR. The EIR amortization is included as finance costs in the Statement of Profit and Loss.

#### iii. Derecognition of financial liabilities

A financial liability is derecognised when the obligation under the liability is discharged or cancelled or expires. When an existing financial liability is replaced by another from the same lender on substantially different terms, or the terms



#### (Amount in INR lakhs, unless otherwise stated)

of an existing liability are substantially modified, such an exchange or modification is treated as the derecognition of the original liability and the recognition of a new liability. The difference in the respective carrying amounts is recognised in the Statement of Profit and Loss as finance costs.

#### c) Offsetting financial instruments

Financial assets and liabilities are offset and the net amount is reported in the balance sheet where there is a legally enforceable right to offset the recognised amounts and there is an intention to settle on a net basis or realize the asset and settle the liability simultaneously. The legally enforceable right must not be contingent on future events and must be enforceable in the normal course of business and in the event of default, insolvency or bankruptcy of the Company or the counterparty.

#### d) Derivative Instruments and Hedge Accounting

#### **Derivative financial instruments**

The Company enters into a derivative financial instrument such as foreign exchange forward contracts to manage its exposure to foreign exchange rate risks.

Derivatives are initially recognised at fair value at the date the derivative contracts are entered into and are subsequently remeasured to their fair value at the end of each reporting year. The resulting gain or loss is recognised in Statement of Profit and Loss immediately unless the derivative is designated and effective as a hedging instrument, in which event the timing of the recognition in Statement of Profit and Loss depends on the nature of the hedge item.

#### **Hedge Accounting**

The Company designates certain hedging instruments, which include derivatives in respect of foreign currency as either cash flow hedge or fair value hedge. Hedges of foreign currency risk on firm commitments are accounted for as cash flow hedges.

At the inception of the hedge relationship, the entity documents the relationship between the hedging instrument and the hedged item, along with its risk management objectives and its strategy for undertaking various hedge transactions. Furthermore, at the inception of the hedge and on an ongoing basis, the Company documents whether the hedging instrument is highly effective in offsetting changes in fair values or cash flows of the hedged item attributable to hedged risk.

#### (i) Fair value hedges

Changes in fair value of the designated portion of derivatives that qualify as fair value hedges are recognised in the Statement of Profit and Loss immediately, together with any changes in the fair value of the hedged asset or liability that are attributable to the hedged risk. The change in the fair value of the designated portion of hedging instrument and the change in the hedged item attributable to hedged risk are recognised in the Statement of Profit and Loss in the line item relating to the hedged item.

The Company designates only the spot component for derivative instruments in fair value Hedging relationship. The Company defers changes in the forward element of such instruments in hedging reserve and the same is amortised over the period of the contract.

When the Company designates only the intrinsic value of the option as the hedging instrument, it account for the changes in the time value in OCI. This amount is be removed from OCI and recognised in P&L, either over the period of the hedge if the hedge is time related, or when the hedged transaction affects P&L if the hedge is transaction related.

Hedge accounting is discontinued when the hedging instrument expires or is sold, terminated, or exercised, or when it no longer qualifies for hedge accounting. For fair value hedges relating to items carried at amortised cost, the fair value adjustment to the carrying amount of the hedged item arising from the hedged risk is amortised to profit and loss from that date.

#### (ii) Cash flow hedges

The effective portion of changes in fair value of derivatives and non-derivatives that are designated and qualify as cash flow hedges is recognised in other comprehensive income and accumulated under the heading of cash flow hedging reserve. The gain or loss relating to the ineffective portion is recognised immediately in Statement of profit and loss.

Amounts previously recognised in other comprehensive income and accumulated in equity relating to effective portion as described above are reclassified to profit and loss in the years when the hedged item affects profit and loss, in the same line as the recognised hedged item. However, when the hedged forecast transaction results in the recognition of a non-financial asset or a non-financial liability, such gains or losses are transferred from equity (but not as a reclassification adjustment) and included in the initial measurement of the cost of the non-financial asset or non-financial liability.



#### (Amount in INR lakhs, unless otherwise stated)

Hedge accounting is discontinued when the hedging instrument expires or is sold, terminated, or exercised, or when it no longer qualifies for hedge accounting. Any gain or loss recognised in other comprehensive income and accumulated in equity at that time remains in equity and is recognised when the forecast transaction is ultimately recognised in profit and loss. When a forecast transaction is no longer expected to occur, the gain or loss accumulated in equity is recognised immediately in profit and loss.

#### 2.15 Employee benefits

#### a) Short-term obligations

Liabilities for wages and salaries, including non-monetary benefits that are expected to be settled wholly within 12 months after the end of the year in which the employees render the related service are recognised in respect of employees' services up to the end of the year and are measured at the amounts expected to be paid when the liabilities are settled. The liabilities are presented as current employee benefit obligations in the balance sheet.

#### b) Other long-term employee benefit obligations

#### i. Defined contribution plan

Provident Fund: Contribution towards provident fund is made to the regulatory authorities, where the Company has no further obligations. Such benefits are classified as Defined Contribution Schemes as the Company does not carry any further obligations, apart from the contributions made on a monthly basis which are charged to the Statement of Profit and Loss.

Employee's State Insurance Scheme: Contribution towards employees' state insurance scheme is made to the regulatory authorities, where the Company has no further obligations. Such benefits are classified as Defined Contribution Schemes as the Company does not carry any further obligations, apart from the contributions made on a monthly basis which are charged to the Statement of Profit and Loss.

#### ii. Defined benefit plans

Gratuity (funded): The Company provides for gratuity, a defined benefit plan (the 'Gratuity Plan") covering eligible employees in accordance with the Payment of Gratuity Act, 1972. The Gratuity Plan provides a lump sum payment to vested employees at retirement, death, incapacitation or termination of employment, of an amount based on the respective employee's salary. The Company's liability is actuarially determined (using the Projected Unit Credit method) at the end of each year. Actuarial losses/gains are recognised in the other comprehensive income in the year in which they arise.

#### iii. Other long-term employee benefit obligations

Compensated Absences: Accumulated compensated absences, which are expected to be availed or encashed within 12 months from the end of the year are treated as short term employee benefits. The obligation towards the same is measured at the expected cost of accumulating compensated absences as the additional amount expected to be paid as a result of the unused entitlement as at the year end.

Accumulated compensated absences, which are expected to be availed or encashed beyond 12 months from the end of the year end are treated as other long term employee benefits. The Company's liability is actuarially determined (using the Projected Unit Credit method) at the end of each year. Actuarial losses/gains are recognised in the statement of profit and loss in the year in which they arise.

#### 2.16 Contributed equity

Equity shares are classified as equity share capital. Incremental costs directly attributable to the issue of new shares or options are shown in equity as a deduction, net of tax, from the proceeds.

#### 2.17 Earnings per share

Basic earnings per share is calculated by dividing the net profit or loss for the year attributable to equity shareholders by the weighted average number of equity shares outstanding during the year. Earnings considered in ascertaining the Company's earnings per share is the net profit or loss for the year after deducting preference dividends and any attributable tax thereto for the year. The weighted average number of equity shares outstanding during the year and for all the years presented is adjusted for events, such as bonus shares, other than the conversion of potential equity shares that have changed the number of equity shares outstanding, without a corresponding change in resources.

For the purpose of calculating diluted earnings per share, the net profit or loss for the year attributable to equity shareholders and the weighted average number of shares outstanding during the year is adjusted for the effects of all dilutive potential equity shares.

#### 2.18 Segment reporting

Operating segments are reported in a manner consistent with the internal reporting provided to the chief operating decision maker. The Company has only one reporting segment i.e. Hosiery and others. Hence no separate segment information has been furnished in the financial statements.



#### (Amount in INR lakhs, unless otherwise stated)

#### 2.19 Government grant

Grant from the Government are recognised at their fair value where there is reasonable assurance that the grant will be received and the Company will comply with all attached conditions and grants will be received.

Government grants relating to the purchase of PPE are included in non-financial liabilities as deferred income and are credited to the Statement of Profit and Loss on straight line basis over the expected lives of related assets and presented within other income.

#### 2.20 Dividends

Provision is made for the amount of any dividend declared, being appropriately authorized and no longer at the discretion of the entity, on or before the end of the reporting period but not distributed at the end of the reporting period.

#### 2.21 Recent accounting development

Ministry of Corporate Affairs ("MCA") notifies new standard or amendments to the existing standards. On March 23, 2022, MCA amended the Companies (Indian Accounting Standards) Amendment Rules, 2022, applicable from April 1, 2022, as below:

#### Ind AS 103 – Reference to Conceptual Framework

The amendments specify that to qualify for recognition as part of applying the acquisition method, the identifiable assets acquired and liabilities assumed must meet the definitions of assets and liabilities in the Conceptual Framework for Financial Reporting under Indian Accounting Standards (Conceptual Framework) issued by the Institute of Chartered Accountants of India at the acquisition date. The Company does not expect the amendment to have any significant impact in its financial statements.

#### Ind AS 16 - Property Plant and Equipment

The amendment clarifies that excess of net sale proceeds of items produced over the cost of testing, if any, is not to be recognised in the profit or loss but is to be deducted from the directly attributable costs considered as part of cost of an item of property, plant, and equipment. The Company is in the process of evaluating the impact of this amendment.

#### Ind AS 37 – Provisions, Contingent Liabilities and Contingent Assets.

The amendments specify that the 'cost of fulfilling' a contract comprises the 'costs that relate directly to the contract'. Costs that relate directly to a contract can either be incremental costs of fulfilling that contract (examples would be direct labour, materials) or an allocation of other costs that relate directly to fulfilling contracts (an example would be the allocation of the depreciation charge for an item of property, plant and equipment used in fulfilling the contract). The amendment is essentially a clarification and the Company does not expect the amendment to have any significant impact in its financial statements.

#### Ind AS 109 - Financial Instruments

The amendment clarifies that while performing the '10 percent test' for derecognition of a financial liability, for computing the discounted present value of the cash flows under the new terms, for determining fees paid net of fees received, a borrower should include only fees paid or received between borrower and lender, including fees paid or received by either the borrower or lender on the other's behalf. This amendment is under Annual Improvements to Ind AS (2021). The Company does not expect the above amendment/improvement to have any significant impact on its financial statements.

#### 2.22 Significant accounting judgments, estimates and assumptions

The preparation of financial statements requires management to make judgments, estimates and assumptions that affect the reported amounts of revenues, expenses, assets and liabilities, and the accompanying disclosures, and the disclosure of contingent liabilities. Uncertainty about these assumptions and estimates could result in outcomes that require a material adjustment to the carrying amount of assets or liabilities affected in future years.

#### **Estimates and assumptions**

The key assumptions concerning the future and other key sources of estimation uncertainty at the year-end date, that have a significant risk of causing a material adjustment to the carrying amounts of assets and liabilities within the next financial year, are described below. The Company based its assumptions and estimates on parameters available when the financial statements were prepared. Existing circumstances and assumptions about future developments, however, may change due to market changes or circumstances arising that are beyond the control of the Company. Such changes are reflected in the assumptions when they occur.

#### a) Taxes

Deferred tax assets are recognised for unused tax losses to the extent that it is probable that taxable profit will be available against which the losses can be utilized. Significant management judgment is required to determine the amount of deferred tax assets that can be recognised, based upon the likely timing and the level of future taxable profits together with future tax planning strategies.

#### b) Useful lives of property, plant and equipment

The Company reviews the estimated useful lives of property, plant and equipment at the end of each reporting period. During the current year, the directors have determined that no changes are required to the useful lives of assets



#### (Amount in INR lakhs, unless otherwise stated)

#### c) Provision for litigations and contingencies

The provision for litigations and contingencies are determined based on evaluation made by the management of the present obligation arising from past events the settlement of which is expected to result in outflow of resources embodying economic benefits, which involves judgements around estimating the ultimate outcome of such past events and measurement of the obligation amount. Due to the judgements involved in such estimations the provisions are sensitive to the actual outcome in future periods

#### d) Defined benefit plans and other long-term benefits (gratuity benefits and leave encashment)

The cost of the defined benefit plans such as gratuity and leave encashment are determined using actuarial valuations. An actuarial valuation involves making various assumptions that may differ from actual developments in the future. These include the determination of the discount rate, future salary increases and mortality rates. Due to the complexities involved in the valuation and its long-term nature, a defined benefit obligation is highly sensitive to changes in these assumptions. All assumptions are reviewed at each year end.

The principal assumptions are the discount and salary growth rate. The discount rate is based upon the market yields available on government bonds at the accounting date with a term that matches that of liabilities. Salary increase rate takes into account of inflation, seniority, promotion and other relevant factors on long term basis. For details refer Note 37.

#### e) Impairment of non-financial assets

In assessing impairment, management estimates the recoverable amount of each asset or cash-generating units based on expected future cash flows and uses an interest rate to discount them. Estimation uncertainty relates to assumptions about future operating results and the determination of a suitable discount rate.

#### f) Provision against obsolete and slow-moving inventories

The Company reviews the condition of its inventories and makes provision against obsolete and slow-moving inventory items which are identified as no longer suitable for sale or use. Company estimates the net realisable value for such inventories based primarily on the latest invoice prices and current market conditions. The Company carries out an inventory review at each balance sheet date and makes provision against obsolete and slow-moving items. The Company reassesses the estimation on each balance sheet date.

#### g) Impairment of financial assets

The Company assesses impairment based on expected credit losses (ECL) model on trade receivables. The Company uses a provision matrix to determine impairment loss allowance on the portfolio of trade receivables. The provision matrix is based on its historically observed default rates over the expected life of the trade receivable and is adjusted for forward looking estimates. At every reporting date, the historical observed default rates are updated and changes in the forward-looking estimates are analysed.



(Amount in INR lakhs, unless otherwise stated)

#### 3 Property, plant and equipment

		Gross	block			Depreciation			Net Block
Particulars	As at April 1, 2021	Additions/ Adjustments	Deductions/ Adjustments	As at March 31, 2022	As at April 1, 2021	For the year	Deductions/ Adjustments	As at March 31, 2022	As at March 31, 2022
Owned assets									
Leasehold Land	42.24	-	-	42.24	6.52	0.44	-	6.96	35.28
Freehold Land	1,290.83	-	-	1,290.83	-	-	-	-	1,290.83
Building Warehouse	5.88	-	-	5.88	5.35	0.23	-	5.58	0.30
Building Factory	1,885.94	-	(4.53)	1,881.41	720.34	63.57	(1.22)	782.69	1,098.72
Plant and Machinery	2,191.73	-	(0.74)	2,190.99	1,420.88	140.30	(0.71)	1,560.47	630.52
Furniture and Fixtures	72.33	-	-	72.33	42.41	6.53	-	48.94	23.39
Office Equipment	80.01	1.46	-	81.47	58.11	6.75	-	64.86	16.61
Vehicles	160.99	-	-	160.99	72.29	13.80	-	86.09	74.90
Electrical Installation	8.63	-	-	8.63	3.67	0.43	-	4.10	4.53
Computers	201.38	5.56	-	206.94	182.93	4.90	-	187.83	19.11
Right-of-use Assets									
Building	497.10	149.37	(95.38)	551.09	191.39	137.35	(25.69)	303.05	248.04
Plant and equipment	29.95	-	(29.95)	-	12.48	9.98	(22.46)	-	-
Total	6,467.01	156.39	(130.60)	6,492.80	2,716.37	384.28	(50.08)	3,050.57	3,442.23

		Gross	block			Depreciation			Net Block
Particulars	As at April 1, 2020	Additions/ Adjustments	Deductions/ Adjustments	As at March 31, 2021	As at April 1, 2020	For the year	Deductions/ Adjustments	As at March 31, 2021	As at March 31, 2021
Owned assets									
Leasehold Land	42.24	-	-	42.24	6.10	0.44	(0.02)	6.52	35.72
Freehold Land	1,290.83	-	-	1,290.83	-	-	-	-	1,290.83
Building Warehouse	5.88	-	-	5.88	4.90	0.45	-	5.35	0.53
Building Factory	1,885.94	-	-	1,885.94	656.73	63.61	-	720.34	1,165.61
Plant and Machinery	2,191.73	-	-	2,191.73	1,245.59	175.29	-	1,420.88	770.85
Furniture and Fixtures	72.33	-	-	72.33	35.15	7.26	-	42.41	29.92
Office Equipment	78.76	1.25	-	80.01	50.68	7.43	-	58.11	21.90
Vehicles	178.30	54.61	(71.92)	160.99	129.16	11.47	(68.34)	72.29	88.70
Electrical Installation	8.28	0.35	-	8.63	3.27	0.40	-	3.67	4.95
Computers	198.70	2.68	-	201.38	176.07	6.86	-	182.93	18.44
Right-of-use Assets									
Building	434.23	67.49	(4.62)	497.10	89.73	106.28	(4.62)	191.39	305.71
Plant and equipment	29.95	-	-	29.95	2.50	9.98	-	12.48	17.47
Total	6,417.17	126.38	(76.54)	6,467.01	2,399.88	389.46	(72.98)	2,716.37	3,750.64

#### 3.1 Property, plant and equipment hypothecated as charge against borrowings.

Refer to Note 23 for information on property, plant and equipment hypothecated as charge against borrowings by the Company

#### 3.2 Revaluation of Assets

During the year, the Company has not revalued Property, Plant and Equipment

# **VIP CLOTHING LIMITED**



# Notes forming part of the financial statements for the year ended March 31, 2022 (Amount in INR lakhs, unless otherwise stated)

#### **4** Other intangible assets

	Gross block					Amortisation			
Particulars	As at April 1, 2021	Additions/ Adjustments	Deductions/ Adjustments	As at March 31, 2022	As at April 1, 2021	For the year	Deductions/ Adjustments	As at March 31, 2022	As at March 31, 2022
Computer Software	268.63	-	-	268.63	254.05	0.54	-	254.59	14.04
License/Brands	6,923.82	-	-	6,923.82	-	-	-	-	6,923.82
Total	7,192.45	-	-	7,192.45	254.05	0.54	-	254.59	6,937.86

	Gross block				Amortisation				
Particulars	As at April 1, 2020	Additions/ Adjustments	Deductions/ Adjustments	As at March 31, 2021	As at April 1, 2020	For the year	Deductions/ Adjustments	As at March 31, 2021	As at March 31, 2021
Computer Software	268.63	-	-	268.63	250.11	3.94	-	254.05	14.58
License/Brands	6,923.82	-	-	6,923.82	-	-	-	-	6,923.82
Total	7,192.45	-	-	7,192.45	250.11	3.94	-	254.05	6,938.40

There were no intangible under development, whose completion is overdue or has exceeded its cost compared to its original pan during the year ended March 31, 2021 and 4.1 March 31, 2022.

#### **5 Financial Assets- Investments**

Particulars	As at March 31, 2022	As at March 31, 2021
Investment in equity instruments (fully paid-up)		
Unquoted equity shares		
250 (March 31, 2021 - 250) equity shares of ₹100 each fully paid-up in		
Saraswat Co-operative Bank Ltd.	0.25	0.25
Total (equity instruments)	0.25	-
Current	-	-
Non- Current	0.25	0.25
	0.25	0.25
Aggregate amount of quoted investments	-	-
Aggregate market value of quoted investments	-	-
Aggregate amount of unquoted investments	0.25	0.25
Aggregate amount of impairment in value of investments	-	-

#### 6 Non- current financial assets - Loans

Particulars	As at March 31, 2022	
Other loans		
Secured considered good		
Loans/advances to employees	9.86	6.98
Total	9.86	6.98



# Notes forming part of the financial statements for the year ended March 31, 2022 (Amount in INR lakhs, unless otherwise stated)

#### 7 Other financial assets

Particulars	As at March 31, 2022	As at March 31, 2021
Security deposits	89.82	87.68
In Fixed deposit accounts with maturity for more than 12 months from balance sheet date.	8.10	10.10
Others		
Advance payment towards gratuity fund (refer note 37)	2.06	-
	99.98	97.78

#### 8 Other non-current assets

Particulars	As at March 31, 2022	As at March 31, 2021
Prepaid rent	7.00	10.82
Total other non-current other assets	7.00	10.82

#### 9 Inventories\*

Particulars	As at March 31, 2022	As at March 31, 2021
Raw material in stock	1,855.91	2,358.95
Packing material in stock	536.95	484.16
Work in progress in stock	1,853.46	1,579.33
Finished goods in stock	3,804.23	1,844.81
Stock in Trade	1,180.35	1,401.16
	9,230.90	7,668.41

\*Hypothecated as charge against borrowings refer note 23

#### 10 Trade receivables

Particulars	As at March 31, 2022	As at March 31, 2021
Secured, considered good	547.09	625.56
Unsecured Considered good	5,494.32	5,410.72
Trade receivables which have significant increase in credit risk	301.16	310.00
	6,342.57	6,346.28
Less-Allowance for bad and doubtful debts	(301.16)	(310.00)
	6,041.41	6,036.28
Further classified as:		
Receivable from related parties	-	-
Receivable from others	6,041.41	6,036.28
	6,041.41	6,036.28



(Amount in INR lakhs, unless otherwise stated)

#### Ageing of Trade Receivables As on March 31, 2022

Particulars	Not	Outstan	ding for fol	lowing per	iods from d	lue date of r	eceipts
	Due	Less than 6 months	6 months - 1 year	1-2 years	2-3 years	More than 3 years	Total
(i) Undisputed – considered good	2,947.25	1,524.49	194.01	480.25	338.44	298.70	5,783.16
<ul> <li>(ii) Undisputed – which have significant increase in credit risk</li> </ul>	-	-	-	-	-	301.16	301.16
(iii) Undisputed – credit impaired	-	-	-	-	-	-	-
(iv) Disputed – considered good	-	0.02	-	0.11	41.86	216.26	258.25
<ul> <li>(v) Disputed – which have significant increase in credit risk</li> </ul>	-	-	-	-	-	-	-
(vi) Disputed – credit impaired	-	-	-	-	-	-	-
Less: Allowance for bad and doubtful debts (Disputed + Undisputed)	-	-	-	-	-	(301.16)	(301.16)
Total	2,947.25	1,524.51	194.01	480.36	380.30	514.96	6,041.41

Particulars	Not	Outstan	ding for fo	llowing per	iods from c	lue date of r	eceipts
	Due	Less than 6 months	6 months - 1 year	1-2 years	2-3 years	More than 3 years	Total
(i) Undisputed – considered good	2,793.80	1,339.56	408.72	651.91	368.55	325.02	5,887.56
<ul> <li>(ii) Undisputed – which have significant increase in credit risk</li> </ul>	-	-	-	-	-	310.00	310.00
(iii) Undisputed – credit impaired	-	-	-	-	-	-	-
(iv) Disputed – considered good	-	-	-	-	16.00	132.71	148.72
<ul> <li>(v) Disputed – which have significant increase in credit risk</li> </ul>	-	-	-	-	-	-	-
(vi) Disputed – credit impaired	-	-	-	-	-	-	-
Less: Allowance for bad and doubtful debts (Disputed + Undisputed)	-	-	-	-	-	(310.00)	(310.00)
Total	2,793.80	1,339.56	408.72	651.91	384.56	457.73	6,036.28

Note: Secured trade receivables are secured against security deposits from customers.

#### 11 Cash and cash equivalents

Particulars	As at March 31, 2022	As at March 31, 2021
Balances with banks:		
in current accounts	129.91	423.82
in earmarked balances with banks - Unpaid dividend <sup>^</sup>	3.33	5.50
Fixed deposits with maturity of less than 3 months	0.50	_
Cash on hand	0.08	0.09
	133.82	429.41

^ Unpaid dividend would be transferred to Investors Education and Protection Fund as per statutory requirements as and when due



(Amount in INR lakhs, unless otherwise stated)

#### 12 Bank balances other than Cash and cash equivalent

Particulars	As at March 31, 2022	As at March 31, 2021
In Fixed deposit with maturity for more than 3 months but less than 12 months from balance		
sheet date^	372.37	344.13
	372.37	344.13

<sup>^</sup>The Company has kept as a margin of fixed deposits to the extent of Rs.18.28 lakhs (March 31, 2021 of INR 18.44 lakhs) with banks for bank guarantees as lien.

#### 13 Current financial assets - Loans

Particulars	As at March 31, 2022	
Loans		
Secured considered good		
Loans/advances to employee	8.09	7.34
Total	8.09	7.34

#### 14 Other financial assets

Particulars	As at March 31, 2022	
Security deposits	8.25	-
Interest accrued on fixed deposits	6.62	9.83
Derivatives forward assets (forward contract)	0.05	-
	14.92	9.83

#### 15 Current tax assets

Particulars	As at March 31, 2022	As at March 31, 2021
Advance income tax (net of provisions amounting INR Nil (March 31, 2021: Nil))	42.78	34.09
	42.78	34.09

#### **16 Other current assets**

Particulars	As at March 31, 2022	As at March 31, 2021
Advance to suppliers	247.20	104.04
Balance with Government authorities		
Sales tax refund receivable	427.88	427.87
GST receivables	1,301.69	1,019.88
Export incentive receivables	101.64	51.43
Prepaid expenses	55.60	76.89
	2,134.01	1,680.11



(Amount in INR lakhs, unless otherwise stated)

# Notes forming part of the financial statements for the year ended March 31, 2022

#### 17 Share capital

#### (A) Equity shares

Particulars	As at March 31, 2022	As at March 31, 2021
Authorized		
15,00,00,000 (March 31, 2021: 15,00,00,000) Equity Shares of Rs.2/- each	3,000.00	3,000.00
	3,000.00	3,000.00
Issued, subscribed and paid up		
8,25,96,519 (March 31, 2021: 8,25,96,519) equity shares of Rs.2/- each fully paid	1,651.93	1,651.93
Total	1,651.93	1,651.93

#### (i) Reconciliation of equity shares outstanding at the beginning and at the end of the year

	March 31, 2022		March 31, 2021	
	No. of shares	Amount	No. of shares	Amount
Outstanding at the beginning of the year	8,25,96,519	1,651.93	8,25,96,519	1,651.93
Add: Issued during the year	-	-	-	-
Outstanding at the end of the year	8,25,96,519	1,651.93	8,25,96,519	1,651.93

#### (ii) Rights, preferences and restrictions attached to shares

**Equity Shares:** The Company has two class of shares one is equity shares having par value of INR 2 per share. Each shareholder is entitled to one vote per share held. They entitle the holders to participate in dividends and dividend, if any declared is payable in Indian Rupees. The dividend proposed by the Board of Directors is subject to the approval of the shareholders in the ensuing Annual General Meeting.

In the event of liquidation of the Company, the holders of equity shares will be entitled to receive remaining assets of the Company, after distribution of all preferential amounts. The distribution will be in proportion to the number of equity shares held by the shareholders.

#### (iii) Details of shares held by shareholders holding more than 5% of the aggregate shares in the Company

Name of shareholder	March 3	March 31, 2022		March 31, 2021	
	No. of shares	% of holding in the class	No. of shares	% of holding in the class	
Equity shares of INR 2 each fully paid					
Sunil J. Pathare	1,67,42,008	20.27%	1,67,42,008	20.27%	
Kapil J. Pathare	1,48,15,548	17.94%	1,48,15,548	17.94%	
Lalita J. Pathare	73,38,652	8.88%	1,03,07,937	12.48%	
Edelweiss Broking Limited	-	-	60,00,300	7.26%	

#### (iv) Details of Shares held by Promoters at the end of the year

Promoter name		March 31, 2022 March 31, 2021		l		
	No. of shares	% of total shares	% Change during the year	No. of shares	% of total shares	% Change during the year
Sunil Jaykumar Pathare	1,67,42,008	20.27%	0%	1,67,42,008	20.27%	0%
Kapil Jaykumar Pathare	1,48,15,548	17.94%	0%	1,48,15,548	17.94%	0%
Total	3,15,57,556	38.21%	0%	3,15,57,556	38.21%	0%

(v) No class of shares have been issued as bonus shares or for consideration other than cash by the Company during the period of five years immediately preceding the current year end.

(Vi) No class of shares have been bought back by the Company during the period of five years immediately preceding the current year end.



(Amount in INR lakhs, unless otherwise stated)

#### (B) Preference shares

Particulars	As at March 31, 2022	As at March 31, 2021
Authorized 45,00,000 (March 31, 2021: 45,00,000) Preference Shares of Rs.100/- each	4,500.00	4,500.00
	4,500.00	4,500.00

The Company has preference share capital having a par value of INR 100 per share, referred to herin as preference share capital

#### **18 Other equity**

Particulars	As at March 31, 2022	As at March 31, 2021
Capital redemption reserve	4,035.00	4,035.00
Securities premium	7,472.40	7,472.40
General reserve	817.30	817.30
Deficit in the Statement of Profit and Loss	(618.94)	(419.41)
Cash flow hedge reserve (OCI)	(18.45)	(52.00)
	11,687.31	11,853.29

#### Nature and purpose of other reserves

Nature	Purpose of the reserves
Capital redemption reserve	This reserve is utilised in accordance with the specific provisions of the Companies Act 2013.
Securities premium	The amount received in excess of face value of the equity shares is recognised in securities premium. This reserve is utilised in accordance with the specific provisions of the Companies Act 2013
General reserve	Consequent to introduction of Companies Act 2013, the requirement of mandatory transfer of a specified percentage of the net profit to general reserve has been withdrawn and the Company can optionally transfer any amount from the surplus of profit and loss to the General reserves. This reserve to be utilised in accordance with the specific provisions of the Companies Act 2013
Deficit in the Statement of Profit and Loss/ retained earnings	Retained earnings are the profits that the Company has earned till date, less any transfers to general reserve, dividends or other distributions paid to shareholders
Cash flow hedge reserve (OCI)	Effective portion of cash flow hedges represents the cumulative effective portion of gains or losses arising on changes in fair value of hedging instruments entered into for cash flow hedges, which shall be reclassified to profit and loss only when the hedged transaction affects the profit and loss, or included as a basis adjustment to the non-financial hedged item, consistent with the Company accounting policies

#### (A) Capital redemption reserve (CRR)

Particulars	As at March 31, 2022	
Opening balance	4,035.00	4,035.00
Add: Addition for the year	-	-
Less: Deletion for the year	-	
Closing balance	4,035.00	4,035.00



(Amount in INR lakhs, unless otherwise stated)

#### (B) Securities premium (SP)

Particulars	As at March 31, 2022	As at March 31, 2021
Opening balance	7,472.40	7,472.40
Add : Securities premium credited on share issue	-	-
Closing balance	7,472.40	7,472.40

#### (C) General reserve (GR)

Particulars	As at March 31, 2022	As at March 31, 2021
Opening balance	817.30	817.30
Add: Transfer during the year	-	-
Closing balance	817.30	817.30

#### (D) Deficit in the Statement of Profit and Loss

Particulars	As at March 31, 2022	As at March 31, 2021
Opening balance	(419.41)	(317.21)
Add: Net loss for the current year	(221.32)	(104.52)
Less: Re-measurement (gain)/loss on post employment benefit obligation (net of tax)	(21.79)	(2.32)
Closing balance	(618.94)	(419.41)

#### (E) Cash flow hedge reserve (OCI)

Particulars	As at March 31, 2022	As at March 31, 2021
Opening balance	(52.00)	-
Add/(less): Transactions during the year (net of tax)	33.55	(52.00)
Closing balance	(18.45)	(52.00)

#### **19 Non-current borrowings**

Par	ticulars	As at March 31, 2022	As at March 31, 2021
	Secured		
(a)	Term loan		
	From Bank		
	Term loan from IDBI GECL	204.16	280.00
	Term loan from SBI GECL	780.00	-
(b)	Vehicle Ioan		
	Vehicle loan from YES bank	18.72	32.58
	Total non current maturities of long term borrowings	1,002.88	312.58

#### A. Terms of non-current borrowing are as under

Particulars	Rate of interest (p.a.)	Repayment terms
Non current, secured borrowings		
Term loan from Banks	Ranging from 7.65% to 8.70%	Repayable in monthly instalments
Vehicle loan	Ranging from 7.40% to 8.11%	Repayable in monthly instalments



(Amount in INR lakhs, unless otherwise stated)

#### B. Nature of security :

i. IDBI and SBI Guaranteed Emergency Credit Line ('GECL') term loan secured by way of hypothecation of inventories, book debts and movable property, plant and equipment of the Company on paripassu basis with members in consortium and further secured by way of second charge of property situated at GIDC-Umbergaon (Gujarat), Thingalur (Tamil Nadu), Edyaarpalayam (Tamil Nadu), Kon village-Kalyan (Maharashtra).

ii. Vehicle loan is secured by Vehicle.

#### C. Period and amount of default:

The Company has made no defaults in the payment of principal or interest during the year ended March 31, 2022.

- D. The Company has also satisfied all other debt covenants prescribed in the terms of bank loan.
- Ε.

Particulars of Loans	Purpose (as per Loan Agreement)	Whether used for the purpose stated in the loan Agreement	If no, mention the purpose for which it is utilised
YES Bank - Vehicle Ioan	Purchase of Vehicle	Yes	None
YES Bank - Vehicle Ioan	Purchase of Vehicle	Yes	None
IDBI - GECL	Working capital	Yes	None
SBI - GECL	Working capital	Yes	None

#### 20 Other non current financial liabilities

Particulars	As at March 31, 2022	
Security deposits from customers	547.08	625.56
Retention money	5.81	4.65
Security deposit from lesee	-	6.29
	552.89	636.50

#### **21 Provisions**

Particulars	As at March 31, 2022	As at March 31, 2021
Provisions for compensation ^	33.83	33.83
Total Provisions	33.83	33.83

<sup>A</sup>High court of Madras has passed an award against the Company, under this award the Company was directed to pay Cotton Corporation of India Ltd. a sum of Rs. 33.83 lakhs in form of compensation for the loss suffered. However the Company has appeal in Supreme Court. The Company has made provision accordingly.

#### 22 Employee benefit obligation

Particulars	Long term		Short term	
	March 31, 2022	March 31, 2021	March 31, 2022	March 31, 2021
Provision for employee benefits (Refer note 37)				
Provision for gratuity (funded)	-	-	-	17.06
Provision for leave encashment (unfunded)	72.67	64.27	7.66	7.54
	72.67	64.27	7.66	24.60



(Amount in INR lakhs, unless otherwise stated)

#### 23 Short - term borrowings

Particulars	As at March 31, 2022	As at March 31, 2021
Secured, from bank		
Cash credit	2,368.98	4,611.86
FCNRB loan ^	4,554.60	2,438.93
Letter of credit	1,743.70	1,495.31
Unsecured, Loans from related parties	50.00	-
Current Maturity of Long term debts*	308.90	34.02
Total short-term borrowings	9,026.18	8,580.12

\* Includes interest accrued on borrowings

<sup>^</sup>The Company entered into the Foreign Currency Non-resident Borrowing ('FCNRB') Agreement (hedged item) with SBI on February 18, 2022 & February 24, 2022 and raised finance of US \$ 33,00,000 & US \$ 27,00,000 respectively. The said FCNRB loan was raised to finance for concessional interest rate compared to interest rate on cash credit . The rate of interest on the FCNRB loan is based on LIBOR for 6-month period + 4.50% p.a.

The FCNB loan repayment is expected in a single bullet for principal after 180 days and at monthly intervals for interest. In order to hedge the foreign exchange cash flow risk, the Company has entered into forward contracts (hedging instrument) hedging foreign exchange risk on principal & interest in USD. The forward contracts entered into by the Company is a derivative as defined in Ind AS 109.

#### A. Terms of current borrowing are as under

Particulars	Rate of interest (p.a.)	Repayment terms
Secured, from bank		
Cash credit	Ranging from 10.60% to 14.20%	Repayable on demand
Letter of credit	Ranging from 1.50% to 1.90%	Repayment terms 90 to 120 days
Unsecured, Loans from related parties	Nil	Repayable on demand

#### B. Nature of security :

- i. Cash credit and SBI FCNRB loan secured by way of hypothecation of inventories, book debts and movable property, plant and equipment of the Company and further secured by way of first charge of property situated at GIDC-Umbergaon (Gujarat), Thingalur (Tamil Nadu), Edyaarpalayam (Tamil Nadu), Kon village-Kalyan (Maharashtra).
- C. The statements of current assets and stocks submitted by the Company with banks are materially in agreement with the books of accounts.

# **VIP CLOTHING LIMITED**



# Notes forming part of the financial statements for the year ended March 31, 2022

(Amount in INR lakhs, unless otherwise stated)

#### D. Disclosure as required by Ind AS 7 - "Cash Flow Statements" - changes in liabilities arising from financing activities:

Particulars	As at March 31, 2022	As at March 31, 2021
Opening balance	8,847.57	8,107.11
Non cash movement		
- Accrual of interest	755.34	942.08
- Forex gain / (loss)	(8.41)	193.01
Lease Liability assumed during the year	83.99	67.49
Cash movement		
- Short term borrowings proceeds (net)	1,115.18	1,037.00
- Principle repayment of long term borrowing	-	-
- Interest payment	(690.54)	(1,090.38)
- Lease rentals paid against lease liability	(195.93)	(160.84)
Cash and cash equivalents		
Cash flows	295.60	(247.90)
Closing balance	10,202.79	8,847.57

#### 24 Trade payables

Particulars	As at March 31, 2022	
Total outstanding dues of micro enterprises and small enterprises	814.14	9.72
Total outstanding dues of creditors other than micro enterprises and small enterprises	2,327.09	2,228.66
Total trade payables	3,141.23	2,238.38

#### Disclosure relating to suppliers registered under MSMED Act based on the information available with the Company:

Particulars	As at March 31, 2022	As at March 31, 2021
(a) Amount remaining unpaid to any supplier at the end of each accounting year:		
Principal	787.50	7.54
Interest	26.64	2.18
Total	814.14	9.72
(b) The amount of interest paid by the buyer in terms of section 16 of the MSMED Act, along with the amount of the payment made to the supplier beyond the appointed day during each accounting year.	-	-
(c) The amount of interest due and payable for the period of delay in making payment (which have been paid but beyond the appointed day during the year) but without adding the interest specified under the MSMED Act.	-	-
(d) The amount of interest accrued and remaining unpaid at the end of each accounting year	r. 26.64	2.18
(e) The amount of further interest remaining due and payable even in the succeeding years until such date when the interest dues above are actually paid to the small enterprise, for the purpose of disallowance of a deductible expenditure under section 23 of the MSMED Act.		-



# Notes forming part of the financial statements for the year ended March 31, 2022 (Amount in INR lakhs, unless otherwise stated)

# Ageing of trade payables As at March 31, 2022

Particulars	Unbilled	Payables	Outstanding for following periods from due date of paymen			f payments	
	Dues	Not Due	Less than 1 year	1-2 years	2-3 years	More than 3 years	Total
(I) MSME	26.64	191.51	592.09	2.07	1.83	-	814.14
(ii) Disputed dues – MSME	-	-	-	-	-	-	-
(iii) Others	486.30	956.20	792.53	43.12	27.21	21.73	2,327.09
(iv) Disputed dues - Others	-	-	-	-	-	-	-
Total	512.94	1,147.71	1,384.62	45.19	29.04	21.73	3,141.23

#### As at March 31, 2021

Particulars	Unbilled	Payables	Outstanding for following periods from due date of payment			f payments	
	Dues	Not Due	Less than 1 year	1-2 years	2-3 years	More than 3 years	Total
(I) MSME	2.18	-	2.68	1.58	2.39	0.89	9.72
(ii) Disputed dues – MSME	-	-	-	-	-	-	-
(iii) Others	543.46	1,123.07	473.19	69.05	19.89	-	2,228.66
(iv)Disputed dues - Others	-	-	-	-	-	_	-
Total	545.64	1,123.07	475.88	70.63	22.28	0.89	2,238.38

#### 25 Other financial liabilities

Particulars	As at March 31, 2022	As at March 31, 2021
Derivative forward liability	-	7.41
Other		
Unpaid dividends *	3.33	5.50
Advance from skill project	89.70	155.21
Employee benefits	226.46	205.20
Total other financial liabilities	319.49	373.32

\* The figures reflect the position as at year end. The actual amount to be transferred to the Investor Education and Protection Fund in this respect shall be determined on the due date.

#### 26 Other current liabilities

Particulars	As at March 31, 2022	
Statutory due payable	42.60	38.63
Goods and services tax payable	2.12	3.28
Advance from customer	-	1.68
Total other current liabilities	44.72	43.59



(Amount in INR lakhs, unless otherwise stated)

#### 27 Revenue from operations

Particulars	As at March 31, 2022	As at March 31, 2021
Revenue from contracts with customers		
Sale of products	17,923.40	14,098.75
	17,923.40	14,098.75
Other operating revenue		
Sale of scrap	58.53	29.58
Job work	32.74	138.23
Export incentives	73.09	38.67
Sale of export license	87.54	-
	251.91	206.48
Total revenue from operations	18,175.31	14,305.23

#### A. Disaggregation of revenue from contracts with customers

In the following table, revenue is disaggregated by major service lines.

Particulars	As at March 31, 2022	As at March 31, 2021
Sale of products	17,923.40	14,098.75
Total	17,923.40	14,098.75
Geographic revenue		
India	16,417.06	12,919.03
Rest of the world	1,506.34	1,179.72
Total	17,923.40	14,098.75

#### B. Trade receivables and contract balances

The following table provides information about receivables, contract assets and current liabilities from contracts with customers:

Particulars	As at March 31, 2022	
Receivables, which are included in trade receivables	6,041.41	6,036.28
Unbilled revenue	-	-
Advances from customers	-	1.68

#### C. Transaction price allocated to the remaining performance obligation

There are no unsatisfied long-term contracts / performance obligation that have impact on financial statements. The Company applies the practical expedient in paragraph 121 of IndAS 115 and does not disclose information about remaining performance obligations that have original expected durations of one year or less.



(Amount in INR lakhs, unless otherwise stated)

#### D. Reconciliation of revenue recognised:

Particulars	As at March 31, 2022	As at March 31, 2021
Gross revenue	22,033.71	17,608.64
Rebates, discounts	3,343.99	3,069.71
Adjustment for credit notes:	766.32	440.18
	17,923.40	14,098.75

#### 28 Other income

Particulars	As at March 31, 2022	As at March 31, 2021
Rental income	19.29	16.96
Interest income		
- on fixed deposits designated as amortized cost	15.18	16.00
- on others	4.22	2.91
Gain on sale/disposal of property plant and equipments	-	3.40
Liabilities no longer required written back others	168.14	6.17
Gain on cancellation of lease (net)	6.64	-
Project income	-	96.69
Miscellaneous income	161.65	64.48
Total other income	375.13	206.61

#### 29 Cost of material consumed

Particulars	As at March 31, 2022	As at March 31, 2021
Raw material at the beginning of the year	2,843.11	2,740.75
Add: Purchases	11,907.00	6,742.06
Less: Raw material at the end of the year	2,392.86	2,843.11
Cost of raw material consumed	12,357.25	6,639.70

#### 30 Changes in inventories of finished goods, stock-in-trade and work-in-progress

Particulars	As at	As at
	March 31, 2022	March 31, 2021
Inventories at the beginning of the year		
-Finished goods	1,844.81	5,122.12
-Work-in-progress	1,579.33	1,374.28
-Traded Finished goods	1,401.16	-
	4,825.30	6,496.40
Less: Inventories at the end of the year		
-Finished goods	3,804.23	1,844.81
-Work-in-progress	1,853.46	1,579.33
-Traded Finished goods	1,180.36	1,401.16
	6,838.05	4,825.30
Net decrease/ (increase)	(2,012.75)	1,671.10



# Notes forming part of the financial statements for the year ended March 31, 2022 (Amount in INR lakhs, unless otherwise stated)

#### 31 Employee benefits expense

Particulars	As at March 31, 2022	As at March 31, 2021
Salaries, wages, bonus and other allowances	1,559.58	1,571.82
Contribution to Provident Fund and ESI	91.99	96.03
Gratuity and compensated absences expenses (Refer Note 37)	28.72	(14.90)
Staff welfare expenses	81.21	57.69
Total employee benefits expense	1,761.50	1,710.64

#### 32 Finance costs

Particulars	As at March 31, 2022	As at March 31, 2021
Interest on borrowing	711.71	889.06
Interest expense on security deposits	13.38	38.03
Interest expense on lease liability	43.63	53.02
Amortisation of forward premium	21.13	-
Other borrowing cost	135.99	110.27
Total finance costs	925.84	1,090.38

#### 33 Depreciation and amortization expense

Particulars	As at March 31, 2022	
Depreciation on property, plant and equipment (refer note 3)	236.95	273.20
Depreciation on right of use (refer note 3)	147.33	116.26
Amortization (refer Note 4)	0.54	3.94
Total depreciation and amortization expense	384.82	393.40



# Notes forming part of the financial statements for the year ended March 31, 2022 (Amount in INR lakhs, unless otherwise stated)

#### 34 Other expenses

Particulars	As at March 31, 2022	As at March 31, 2021
Electricity and water	65.93	62.98
Business promotion	75.12	142.75
Short term lease rent	9.63	5.60
Repairs and maintenance - building	19.03	5.43
Repairs and maintenance - machinery	35.29	29.31
Repairs and maintenance - others	39.45	42.28
Insurance	62.91	65.85
Garmenting charges	177.71	21.88
Bus hire charges	104.77	86.78
Travel and conveyance	280.18	237.43
Postage and courier	10.68	11.85
Payments to auditors (Refer Note (i) below)*	22.00	21.56
Printing & stationery	93.05	73.32
Communication, broadband and internet expenses	21.16	26.23
Legal and professional charges	87.45	81.45
Advertisement	197.50	96.58
Commission	191.23	146.45
Loss on sale/disposal of fixed assets	3.30	-
Foreign exchange fluctuation	115.40	4.60
Miscellaneous expenses	27.92	20.06
Bad debts	250.11	301.39
Rates and taxes	114.76	25.86
Purchases trading items	80.13	57.38
Security service charges	34.03	32.09
Project expenses	11.01	62.66
Total other expenses	2,129.75	1,661.74
*Note (i) : The following is the break-up of Auditors remuneration (exclusive of GST)		
As auditor:		
Statutory audit	18.50	16.50
In other capacity:		
Tax audit	1.00	3.00
Certification fees	0.25	0.45
Reimbursement of expenses	2.25	1.61
Total	22.00	21.56

# **VIP CLOTHING LIMITED**



# Notes forming part of the financial statements for the year ended March 31, 2022

(Amount in INR lakhs, unless otherwise stated)

#### 35 Deferred Tax and Income Tax

#### (A) Deferred tax relates to the following:

Particulars	As at March 31, 2022	As at March 31, 2021
Deferred tax assets		
On provision for employee benefits	(20.22)	(18.07)
On provision for doubtful debts	(75.80)	(18.88)
On provision for bonus payable	(8.63)	-
On unabsorbed depreciation and carry forward business losses	(1,203.13)	(1,101.67)
On lease liability	(77.40)	(96.72)
	1,385.18	1,235.33
Deferred tax liabilities		
On property, plant and equipment	269.73	310.51
On valuation of brand/license	1,742.59	1,742.59
	2,012.32	2,053.10
Deferred tax liabilities / (assets) (net)	627.14	817.77
Deferred tax income	(190.63)	(874.77)

#### (B) Recognition of deferred tax asset to the extent of deferred tax liability

Particulars	As at March 31, 2022	
Balance sheet		
Deferred tax asset	1,385.18	1,235.33
Deferred tax liabilities	(2,012.32)	(2,053.10)
Deferred tax assets/ (liabilities), net	(627.14)	(817.77)

<sup>^</sup>During the year ended March 31, 2022, in the absence of certainty of taxable income in future years, the Company has recorded the deferred tax asset on unabsorbed depreciation / carry forward losses only to the extent of deferred tax liability. Further, during the year ended March 31, 2021, the Company had recorded the deferred tax assets on such items only to the extent of deferred tax liability.

#### (C) Income tax expense

Particulars	As at March 31, 2022	As at March 31, 2021
- Current tax taxes	-	-
- Deferred tax charge / (income)	(190.63)	(874.77)
Income tax expense	(190.63)	(874.77)

#### 36 Earnings per share

The following reflects the income and share data used in the basic and diluted EPS computations:

Particulars	As at March 31, 2022	As at March 31, 2021
Loss attributable to equity holders	(221.32)	(104.55)
Weighted average number of equity shares for basic EPS*	8,25,96,519	8,25,96,519
Basic loss per share (INR)	(0.27)	(0.13)
Diluted loss per share (INR)	(0.27)	(0.13)



# Notes forming part of the financial statements for the year ended March 31, 2022 (Amount in INR lakhs, unless otherwise stated)

#### 37 Employee benefits

Pai	rticulars	As at March 31, 2022	As at March 31, 2021
(A)	Defined Contribution Plans		
	During the year, the Company has recognized the following amounts in the Statement		
	of Profit and Loss –		
	Employers' Contribution to Provident Fund	85.56	89.78
	Employers' Contribution to Employee State Insurance	6.43	6.24
(B)	Defined benefit plans		
	a) Gratuity payable to employees (funded)		
	b) Compensated absences for employees		
i)	Actuarial assumptions		
	Discount rate (per annum)	7.23%	6.85%
	Rate of increase in Salary	4.00%	4.00%
	"Expected average remaining working lives of employees (years) "	12	12
	Attrition rate	4.00%	4.00%

	Employee's	Employee's gratuity fund		
Particulars	As at March 31, 2022	As at March 31, 2021		
ii) Changes in the present value of defined benefit obligation				
Present value of obligation at the beginning of the year	317.47	344.87		
Interest cost	21.75	23.76		
Current service cost	25.95	27.85		
Benefits paid	(31.94)	(75.89)		
Actuarial (gain)/ loss on obligations - Due to change in demographic assumptions	(0.23)	9.84		
Actuarial (gain)/ loss on obligations - Due to change in financial assumptions	(7.31)	0.80		
Actuarial (gain)/ loss on obligations - Due to experience	(14.33)	(13.76)		
Present value of obligation at the end of the year	311.37	317.47		
iii) Expense recognized in the Statement of Profit and Loss				
Current service cost	25.95	27.85		
Interest cost	21.75	23.76		
(Interest income)	(20.58)	(20.78)		
Total expenses recognized in the Statement Profit and Loss	27.12	30.83		
iv) Expense recognized in the Statement of other comprehensive income				
Actuarial (Gains)/Losses on Obligation For the Period	(21.87)	(3.12)		
Return on Plan Assets, Excluding Interest Income	0.08	0.02		
Net (Income)/Expense For the Period Recognized in OCI	(21.79)	(3.10)		

# **VIP CLOTHING LIMITED**



# Notes forming part of the financial statements for the year ended March 31, 2022

(Amount in INR lakhs, unless otherwise stated)

	Employee's g	Employee's gratuity fund	
Particulars	As at March 31, 2022	As at March 31, 2021	
V) Assets and liabilities recognized in the Balance Sheet:			
Present value of unfunded obligation as at the end of the year	(311.37)	(317.47)	
Fair value of plan assets at the end of the year	313.43	300.41	
Funded status (Surplus / (deficit))	2.06	(17.06)	
Unfunded net asset / (liability) recognized in Balance Sheet	2.06	(17.06)	
vi) Expected contribution to the fund in the next year			
Gratuity	22.24	43.01	
Vii)A quantitative sensitivity analysis for significant assumption as at 31 March 2022			
is as shown below:			
Impact on defined benefit obligation			
Discount rate			
1% increase	293.57	298.54	
1% decrease	331.34	338.78	
Rate of increase in salary			
1% increase	330.17	337.46	
1% decrease	294.36	299.44	
viii)Maturity profile of defined benefit obligation			
1st Following year	50.28	43.71	
2nd Following year	20.05	19.66	
3rd Following year	19.13	24.20	
4th Following year	34.48	27.27	
5th Following year	28.70	33.52	
Sum of years 6 to 10	173.44	153.27	
Sum of years 11 and above	208.57	237.74	

#### 38 Leases where company is a lessee

(A) (ia) Changes in the carrying value of Right-of-use Assets - refer note 3

(ib) Changes in the Lease liabilities

Particulars	Category of ROU Asset		
	Building	Plant & Machinery	Total
Balance as at April 1, 2020	385.68	30.32	416.00
Additions	125.27	3.86	129.13
Lease Payments	(147.04)	(13.80)	(160.84)
Balance as at March 31, 2021	363.91	20.38	384.29
Additions	108.90	2.60	111.50
Lease Payments	(165.26)	(22.98)	(188.24)
Balance as at March 31, 2022	307.55	-	307.55



(Amount in INR lakhs, unless otherwise stated)

#### (ii) Break-up of current and non-current lease liabilities

Particulars	As at March 31, 2022	As at March 31, 2021
Current Lease Liabilities	173.60	177.29
Non-current Lease Liabilities	133.95	207.00

#### (iii) Maturity analysis of lease liabilities

Particulars	As at March 31, 2022	As at March 31, 2021
Less than one year	173.60	177.29
One to five years	133.95	207.00
More than five years	-	-
Total	307.55	384.29

As per Para B11 of Ind AS 107 Financial Instruments: Disclosure, In preparing the maturity analyse an entity uses its judgement to determine an appropriate number of time bands.

#### (iv)Amounts recognised in statement of Profit and Loss account

Particulars	As at March 31, 2022	As at March 31, 2021
Interest on Lease Liabilities	53.63	61.64
Short-term leases expensed	9.63	5.60
Total	63.26	67.24

#### (v) Amounts recognised in statement of Cash Flows

Particulars	As at March 31, 2022	As at March 31, 2021
Total cash outflow for leases	(195.93)	(160.84)

(C) The Company has chosen to apply short term and low value exemption available in Ind AS 116 - Leases

#### **39 Related Party Disclosures:**

#### (A) Names of related parties and description of relationship as identified and certified by the Company:

Entity under common control Maxwell Ventures Private Limited Maxwell Capital Management Private Limited Maxwell Entertainment Private Limited Maxwell Retails Private Limited Maxwell Health and Hygiene Private Limited HYBO Hindustan PAKO Hindustan Pats Treasures Unnati Ventures Kanishk Capital Partners K. 3 Realtors Global Construction Pathare Agro Farms Shogun Chemicals Private Limited

# **VIP CLOTHING LIMITED**



## Notes forming part of the financial statements for the year ended March 31, 2022

(Amount in INR lakhs, unless otherwise stated)

#### Key Management Personnel (KMP)

Mr. Sunil J. Pathare (Chairman and Managing Director)
Mr. Kapil J. Pathare (Whole Time Director)
Mr. Robin Banerjee (Independent Director)
Mr. Gopal Krishan Sehjpal (Independent Director)
Mr. Chetan Dolatrai Sheth (Independent Director)
Mrs. Meher Bruno Castelino (Independent Director)
Mr. Ashish Mandaliya (Chief Financial Officer & Company Secretary) upto May 15, 2020
Mr. Archana Mungunti (Company Secretary) with effect from August 13, 2020

#### Relatives of key management personnel

Smt. Lalita J. Pathare (Mother of Sunil J. Pathare and Kapil J. Pathare) Mrs. Heena S. Pathare (Wife of Sunil J. Pathare) Mrs. Ashwini K. Pathare (Wife of Kapil J. Pathare)

#### (B) Details of transactions with related party in the ordinary course of business for the year ended:

#### (i) Entity under common control

Particulars	As at March 31, 2022	As at March 31, 2021
Transactions under common control		
Hybo Hindustan	108.21	110.10
Kapil J. Pathare	5.56	5.06
Directors loan		
Sunil J. Pathare	200.00	-
Kapil J. Pathare	30.00	-

#### (ii) Key Management Personnel (KMP)

Particulars	As at March 31, 2022	As at March 31, 2021
Compensation of key management personnel		
Salaries including bonuses		
Sunil J. Pathare	84.73	76.55
Kapil J. Pathare	70.92	63.96
Ashish Mandaliya	-	4.66
Devendra Vyas	46.22	35.85
Archana Mungunti	7.71	4.55



(Amount in INR lakhs, unless otherwise stated)

(C) Amount due to/from related party as on:

Particulars	As at March 31, 2022	As at March 31, 2021
(i) Entity under common control		
Related parties payables		
Hybo Hindustan	121.68	108.95
Pako Hindustan	-	0.06
(ii) Key Management Personnel (KMP)		
Employee related payables		
Devendra Vyas	0.28	(0.22)
Other payables / receivables		
Sunil J. Pathare	(0.20)	(0.23)
Kapil J. Pathare	1.39	0.12
Director Loans payables		
Sunil J. Pathare	50.00	-

^As the liabilities for defined benefit plans and compensated absences are provided on actuarial basis for the Company as a whole, the amounts pertaining to Key Management Personnel are not separately included.

#### (D) Terms and conditions of transactions with related parties

The transactions with related parties are made on terms equivalent to those that prevail in arm's length transactions. Outstanding balances at the year-end are unsecured and interest free except for borrowings and settlement occurs in cash. There have been no guarantees provided or received for any related party receivables or payables. For the year ended March 31, 2022, the Company has not recorded any impairment of receivables relating to amounts owed by related parties (March 31, 2021: Nil). This assessment is undertaken each financial year through examining the financial position of the related party and the market in which the related party operates.

#### 40 Segment reporting

The Company has only one reporting segment i.e. Hosiery and others. Hence no separate segment information has been furnished herewith.

#### An analysis of the Company's revenue from operation is as follows:

Particulars	March 31, 2022		March 31, 2021	
	Amount (INR)	%	Amount (INR)	%
Sale of products	17,923.40	98.61%	14,098.75	98.56%
Other operating revenue	251.91	1.39%	206.48	1.44%
	18,175.31	100.00%	14,305.23	100.00%

The Company categorizes its revenue based on delivery channel and further by geographical region, as summarized below, which as per management is most appropriate:

#### (A) Sale of products

Particulars	March 3	1, 2022	March 31, 2021		
	Amount (INR) %		Amount (INR)	%	
India	16,417.06	91.60%	12,919.03	91.63%	
Outside India	1,506.34	8.40%	1,179.72	8.37%	
	17,923.40	100.00%	14,098.75	100.00%	



#### (Amount in INR lakhs, unless otherwise stated)

#### (B) Non-current asset

Particulars	March 3	31, 2022	March 31, 2021		
	Amount (INR) %		Amount (INR)	%	
India	10,497.18	100.00%	10,804.87	100.00%	
Outside India	- 0.00%		-	0.00%	
	10,497.18	100.00%	10,804.87	100.00%	

#### 41 Fair values of financial assets and financial liabilities

The fair value of other current financial assets, cash and cash equivalents, trade receivables ,investments trade payables, shortterm borrowings and other financial liabilities approximate the carrying amounts because of the short term nature of these financial instruments.

The amortized cost using effective interest rate (EIR) of non-current financial assets consisting of security and term deposits are not significantly different from the carrying amount.

Financial assets that are neither past due nor impaired include cash and cash equivalents, security deposits, term deposits, and other financial assets.

#### The carrying value and fair value of financial instruments by categories as at March 31, 2022 were as follows

Particulars	Note	Amortised Cost	Fair value through profit or loss	Fair value through OCI	Total fair value	Total carrying value
Financial assets						
Investments	5	0.25	-	-	-	0.25
Loans	6	9.86	-	-	-	9.86
Other Non Current Financial Assets	7	99.98	-	-	-	99.98
Other Current Financial Assets	14	14.87	-	0.05	0.05	14.92
Trade receivable	10	6,041.41	-	-	-	6,041.41
Cash and cash equivalents	11	133.82	-	-	-	133.82
Bank balances other than cash and cash equivalents	12	372.37	-	-	-	372.37
Loans	13	8.09	-	-	-	8.09
		6,680.65	-	0.05	0.05	6,680.70
Financial liabilities						
Non current Borrowings	19	1,002.88	-	-	-	1,002.88
Non current lease laibility	38	133.95	-	-	-	133.95
Current Borrowings	23	9,026.18	-	-	-	9,026.18
Other non current financial liabilities	20	552.89	-	-	-	552.89
Current lease liabilities	38	173.60	-	-	-	173.60
Other current financial liabilities	25	319.49	-	-	-	319.49
Trade payables	24	3,141.23	-	-	-	3,141.23
		14,350.20	-	-	-	14,350.20



(Amount in INR lakhs, unless otherwise stated)

The carrying value and fair value of financial instruments by categories as at March 31, 2021 were as follows

Particulars	Note	Amortised Cost	Fair value through profit or loss	Fair value through OCI	Total fair value	Total carrying value
Financial assets						
Investments	5	0.25	-	-	-	0.25
Loans	6	6.98	-	-	-	6.98
Other Non Current Financial Assets	7	97.78	-	-	-	97.78
Other Current Financial Assets	14	9.83	-	-	-	9.83
Trade receivable	10	6,036.28	-	-	-	6,036.28
Cash and cash equivalents	11	429.41	-	-	-	429.41
Bank balances other than cash and cash equivalents	12	344.13	-	-	-	344.13
Loan	13	7.34	-	-	-	7.34
		6,932.00	-	-	-	6,932.00
Financial liabilities						
Non current Borrowings	19	312.58	-	-	-	312.58
Non current lease laibility	38	207.00	-	-	-	207.00
Current Borrowings	23	8,580.12	-	-	-	8,580.12
Other non current financial liabilities	20	636.50	-	-	-	636.50
Current lease liabilities	38	177.29	-	-	-	177.29
Other current financial liabilities	25	365.91	-	7.41	7.41	373.32
Trade payables	24	2,238.38	-	-	-	2,238.38
		12,517.78	-	7.41	7.41	12,525.19

#### 42 Fair value hierarchy

The following is the hierarchy for determining and disclosing the fair value of financial instruments by valuation technique:

•Level 1 - Quoted prices (unadjusted) in active markets for identical assets or liabilities.

•Level 2 - Inputs other than quoted prices included within Level 1 that are observable for the asset or liability, either directly (i.e. as prices) or indirectly (i.e. derived from prices).

•Level 3 - Inputs for the assets or liabilities that are not based on observable market data (unobservable inputs).

No financial assets/liabilities have been valued using level 1 fair value measurements.

The following table presents fair value hierarchy of assets and liabilities measured at fair value on a recurring basis:



(Amount in INR lakhs, unless otherwise stated)

#### Fair value measurement hierarchy of assets

Particulars	As at March 31, 2022	As at March 31, 2021
Level 3		
Financial assets measured at amortized cost:		
Investments	0.25	0.25
Loans	9.86	6.98
Other Non Current Financial Assets	99.98	97.78
Other Current Financial Assets	14.87	9.83
Trade receivable	6,041.41	6,036.28
Cash and cash equivalents	133.82	429.41
Bank balances other than cash and cash equivalents	372.37	344.13
Loan	8.09	7.34
Level 2		
Financial assets measured at fair value through OCI:		
Derivatives forward assets	0.05	-
	6,680.70	6,932.00

#### Fair value measurement hierarchy of liabilities

Particulars	As at	As at
	March 31, 2022	March 31, 2021
Level 3		
Financial liabilities measured at amortized cost:		
Non current Borrowings	1,002.88	312.58
Non current lease laibility	133.95	207.00
Current Borrowings	9,026.18	8,580.12
Other non current financial liabilities	552.89	636.50
Current lease liabilities	173.60	177.29
Trade payables	3,141.23	2,238.38
Other current financial liabilities	319.49	365.90
Level 2		
Financial assets measured at fair value through OCI:		
Derivatives forward liability	-	7.41
	14,350.20	12,525.19

#### The details of outstanding derivative financial instruments is given below:

Particulars	Underlying	Nature of risk being hedged
Cash flow hedge, Designated & Effective Hedge		
Forwards Currency Contracts	Foreign currency non resident borrowing (FCNRB)	Exchange rate movement risk

Management has assessed that Cash and cash equivalents, Other balances with banks, Loans, Trade receivables, Other financial assets, Short term borrowings, Trade payables and Other financial liabilities carried at amortised cost approximate their carrying amounts largely due to the short-term maturities of these instruments.



(Amount in INR lakhs, unless otherwise stated)

#### 43 Financial risk management objectives and policies

The Company is exposed to various financial risks. These risks are categorized into market risk, credit risk and liquidity risk. The Company's risk management is coordinated by the Board of Directors and focuses on securing long term and short term cash flows. The Company does not engage in trading of financial assets for speculative purposes.

#### (A) Market risk

Market risk is the risk that the fair value of future cash flows of a financial instrument will fluctuate because of changes in market prices. Market risk comprises three types of risk: interest rate risk, currency risk and other price risk, such as equity price risk and commodity risk. Financial instruments affected by market risk include borrowings and derivative financial instruments.

#### (i) Interest rate risk

Interest rate risk is the risk that the fair value or future cash flows of a financial instrument will fluctuate because of changes in market interest rates. The Company exposure to the risk of changes in market interest rates relates primarily to the Company's long-term debt obligations with floating interest rates. The Company manages its interest rate risk by having a balanced portfolio of fixed and variable rate loans and borrowings.

#### Interest rate sensitivity

The following table demonstrates the sensitivity to a reasonably possible change in interest rates on that portion of loans and borrowings. With all other variables held constant, the Company's profit before tax is affected through the impact on floating rate borrowings, as follows:

Particulars	Increase/ decrease in basis points	Effect on profit before tax
2022		
INR	+45	43.74
INR	-45	-43.74
2021		
INR	+45	39.86
INR	-45	-39.86

#### (ii) Foreign currency risk

Foreign currency risk is the risk that the fair value or future cash flows of a financial instrument will fluctuate because of changes in foreign exchange rates. The Company's exposure to the risk of changes in foreign exchange rates relates primarily to the Company's operating activities (when revenue or expense is denominated in a different currency from the Company's functional currency).

		March 31,	2022	March 31, 2021	
Particulars		Foreign currency in lakhs	Rs. in Iakhs	Foreign currency in lakhs	Rs. in lakhs
Trade Receivables	USD	5.16	391.30	4.28	314.38

In order to hedge exchange rate risk, the Company has a policy to hedge cash flows up to a specific tenure using forward exchange contracts. All hedging activities are carried out in accordance with the Company's internal risk management policies, as approved by the Board of Directors, and in accordance with the applicable regulations where the Company operates.

The Company has also considered the effect of changes, if any, in both counterparty credit risk and own credit risk while assessing hedge effectiveness and measuring hedge ineffectiveness. The Company continues to believe that there is no impact on effectiveness of its hedges.



#### (Amount in INR lakhs, unless otherwise stated)

#### Foreign currency sensitivity

The following table demonstrates the sensitivity to a reasonably possible change in the US dollar exchange rate (or any other material currency), with all other variables held constant, of the Company's profit before tax (due to changes in the fair value of monetary assets and liabilities). The Company's exposure to foreign currency changes for all other currencies is not material.

Particulars	Change in US\$ rate	Effect on profit before tax
2022	+5	25.81
	-5	-25.81
2021	+5	21.38
	-5	-21.38

#### (B) Credit risk

Credit risk is the risk of financial loss to the Company if a customer or counterparty to a financial instrument fails to meet its contractual obligations. Credit risk arises principally from the Company's receivables from deposits with landlords and other statutory deposits with regulatory agencies and also arises from cash held with banks and financial institutions. The maximum exposure to credit risk is equal to the carrying value of the financial assets. The objective of managing counterparty credit risk is to prevent losses in financial assets. The Company assesses the credit quality of the counterparties, taking into account their financial position, past experience and other factors.

The Company limits its exposure to credit risk of cash held with banks by dealing with highly rated banks and institutions and retaining sufficient balances in bank accounts required to meet a month's operational costs. The Management reviews the bank accounts on regular basis and fund drawdowns are planned to ensure that there is minimal surplus cash in bank accounts. The Company does a proper financial and credibility check on the landlords before taking any property on lease and hasn't had a single instance of non-refund of security deposit on vacating the leased property. The Company also in some cases ensure that the notice period rentals are adjusted against the security deposits and only differential, if any, is paid out thereby further mitigating the non-realization risk. The Company does not foresee any credit risks on deposits with regulatory authorities.

#### The ageing analysis for accounts receivables has been considered from the date the invoice falls due:

Particulars	As at March 31, 2022	
Not due	2,947.25	2,793.80
Less than 6 months	1,524.51	1,339.56
6 months to 12 months	194.02	408.72
beyond 12 months	1,375.63	1,494.20
Total	6,041.41	6,036.28

#### (C) Liquidity risk

Liquidity risk is the risk that the Company will not be able to meet its financial obligations as they become due. The Company manages its liquidity risk by ensuring, as far as possible, that it will always have sufficient liquidity to meet its liabilities when due. (For example: The key liquidity risk the Company can face is the risk of subscription fee refund. As per the Company policy, no refunds are allowed once a subscription has been taken and it is only in exceptional cases that fee is refunded with proper approvals from senior Management. The Management believes that the probability of a liquidity risk arising due to fee refund is not there.



(Amount in INR lakhs, unless otherwise stated)

The table below summarizes the maturity profile of the Company's financial liabilities:

Particulars	Less than 1 year	1 to 5 years	More than 5 years	Total
March 31, 2022				
Long-term borrowings	-	1,002.88	-	1,002.88
Lease liabilities	173.60	133.95	-	307.55
Other non current financial liability	-	552.89	-	552.89
Short term borrowings	9,026.18	-	-	9,026.18
Trade payables	3,141.23	-	-	3,141.23
Other current financial liability	319.49	-	-	319.49
	12,660.49	1,689.71	-	14,350.20

Particulars	Less than 1 year	1 to 5 years	More than 5 years	Total
March 31, 2021				
Long-term borrowings	-	312.58	-	312.58
Lease liabilities	177.29	207.00	-	384.29
Other non current financial liability	-	636.50	-	636.50
Short term borrowings	8,580.12	-	-	8,580.12
Trade payables	2,238.38	-	-	2,238.38
Other current financial liability	373.32	-	-	373.32
	11,369.11	1,156.08	-	12,525.19

#### 44 Corporate social responsibility

The provision of Section 135 of the Companies Act, 2013, in respect of Corporate Social Responsibility is not applicable to Company.

#### 45 Capital management

For the purpose of the Company's capital management, capital includes issued equity capital, equity component of redeemable non cumulative non convertible preference shares, share premium and all other equity reserves attributable to the equity holders. The primary objective of the Company's capital management is to maximise the shareholder valueand to ensure the Company's ability to continue as a going concern.

The Company has not distributed any dividend to its shareholders. The Company monitors gearing ratio i.e. total debt in proportion to its overall financing structure, i.e. equity and debt. Total debt comprises of non-current borrowing which represents borrowings from bank & others and liability component of redeemable non cumulative non convertible preference shares. The Company manages the capital structure and makes adjustments to it in the light of changes in economic conditions and the risk characteristics of the underlying assets.

Particulars	As at March 31, 2022	As at March 31, 2021
Total equity (i)	13,339.24	13,505.22
Total non current borrowings (including liability portion of redeemable non cumulative		
non convertible preference shares)	10,336.60	9,276.98
Less: cash and cash equivalents	133.82	429.41
Total debt (ii)	10,202.78	8,847.57
Overall financing (iii) = (i) + (ii)	23,542.02	22,352.79
Gearing ratio (ii)/ (iii)	0.43	0.40

No changes were made in the objectives, policies or processes for managing capital during the years ended March 31, 2022 and March 31, 2021.

# 46 Additional regulatory information - ratios

		24 2022	Marc	1000 (MIIOU	Patio as on	Datio as on	Variation	(AUTIOUTICTITTINK TAKUS, UTITESS OUTEEWISE SLAUEU) 2021 – Refines on Parines on Variation Research Mynariation
Formula	Particulars March 3	March 31, 2022	Marc	March 31, 2021	Ratio as on	Ratio as on	Variation	Reason (If variation is more than 25%)
Numerator	r Denominator Numerator	Denominator	r Numerator	Denominator	March 31, 2022	March 31, 2021		
Current Assets / Current Assets Inventories Liabilities + Current Investment + Trade Receivable + Cash & Cash Equivalents + Other Current Assets + Assets held for Sale	entories Current Liability= Short 17,978.30 tt term borrowings + Trade Cash & Payables + Other financial Other Liability + Current tax intract Liabilities + Forvisions + other Current Liability	12,712.88	16,209.60	11,437.30	1.4.1	1.42	(0.70)	Ч. Ч.
Debt / Equity Debt = long term borrowing and current maturities of long-term borrowings and redeemable preference shares treated as financial liability	orrowing Equity= Equity+ Reserve 10,029.05 fities of and Surplus ngs and rence financial	13,339.24	8,892.70	13,505.22	0.75	0.66	13.64	N.A.
Net Operating Income / Debt Net Operating Income= Net Service profit after taxes + Non-cast operating expenses + finance cost	ome= Net Debt Service = Interest & 651.79 Non-cash Lease Payments + s + Principal Repayments	886.47	984.26	1,251.22	0.74	0.79	(6.33)	N.A.
Profit after tax less pref. Net Income= Net Profits after Dividend x 100 / taxes - Preference Dividend Shareholder's Equity	Profits after Average Shareholder's (221.32) e Dividend Equity	13,422.23	(104.55)	13,582.32	(0.02)	(0.01)	100.00	Company has made loss and there is increase in net loss during the year
Cost of Goods Sold / Cost of Goods Sold Average Inventory	(Opening Inventory + 10,761.30 Closing Inventory)/2	8,449.66	8,492.80	8,452.78	1.27	1.00	27.00	Increase in sales and consumption during the year
Net Credit Sales / Average Trade Receivables	(Opening Trade 18,175.31 Receivables + Closing Trade Receivable)/2	6,038.84	14,305.23	5,448.96	3.01	2.63	14.45	N.A.
Net Credit Purchases / Net Credit Purchases Average Trade Payables	(Opening Trade Payables + 11,907.00 Closing Trade Payables)/2	2,689.80	6,742.06	2,156.67	4.43	3.13	41.53	Increase in purchases during the year
Revenue / Average Working Revenue Capital	Average Working Capital= 18,175.31 Average of Current assets – Current liabilities	5,018.86	14,305.23	5,091.43	3.62	2.81	28.83	Increase in sales during the year
Net Profit / Net Sales Net Profit	Net Sales (221.32)	18,175.31	(104.55)	14,305.23	(0.01)	(0.01)	0.00	N.A.
EBIT / Capital Employed EBIT = Earnings before interest and taxes	re Capital Employed= Total 517.23 Assets - Current Liability	15,762.60	61.38	15,577.17	0.03		100.00	Increase in EBIT during the year
Net Profit / Net Investment Net Profit	Net Investment= Net Equity (221.32)	13,422.23	(104.55)	13,582.32	(0.02)	(0.01)	100.00	Increase in net loss during the vear





(Amount in INR lakhs, unless otherwise stated)

#### 46 Additional regulatory information

#### (B) Title deeds of Immovable Properties not held in name of the Company

The Company does not hold any immovable property (other than properties where the Company is the lessee and the lease agreements are duly executed in favour of the lessee) whose title deeds are not held in the name of the Company, at anytime during the year ended March 31 2022.

(C) The Company has not revalued its property, plant and equipment and intangibles during the year ended March 31, 2022 and March 31, 2021.

#### (D) Details of Benami Property held

No proceedings have been initiated on or are pending against the Company for holding benami property under the Benami Transactions (Prohibition) Act, 1988 (45 of 1988) and Rules made thereunder.

#### (E) Wilful Defaulter

The Company has not been declared wilful defaulter by any bank or financial institution or government or any government authority.

#### (F) Relationship with Struck off Companies

The Company does not have any transactions with companies struck off under section 248 of the Companies Act, 2013 or section 560 of Companies Act, 1956,

#### (G) Registration of charges or satisfaction with Registrar of Companies

The Company does not have any charges or satisfaction which is yet to be registered with ROC beyond the statutory period."

#### (H) Compliance with number of layers of companies

The Company has complied with the number of layers prescribed under clause (87) of section 2 of the Act read with the Companies (Restriction on number of Layers) Rules, 2017.

#### (I) Compliance with approved Scheme(s) of Arrangements

The Company has not entered into any scheme of arrangement which has an accounting impact on current year or previous year.

#### (J) Utilisation of Borrowed funds and share premium:

- (i) The Company has not advanced or loaned or invested funds to any other person(s) or entity(ies), including foreign entities (Intermediaries) with the understanding that the Intermediary shall:(a) directly or indirectly lend or invest in other persons or entities identified in any manner whatsoever by or on behalf of the Company (Ultimate Beneficiaries) or(b)provide any guarantee, security or the like to or on behalf of the Ultimate Beneficiaries
- (ii) The Company has not received any fund from any person(s) or entity(ies), including foreign entities (Funding Party) with the understanding (whether recorded in writing or otherwise) that the Company shall:(a) directly or indirectly lend or invest in other persons or entities identified in any manner whatsoever by or on behalf of the Funding Party (Ultimate Beneficiaries) or(b) provide any guarantee, security or the like on behalf of the Ultimate Beneficiaries.

#### (K) Undisclosed income

The Company does not have any undisclosed income which is not recorded in the books of account that has been surrendered or disclosed as income during the year (previous year) in the tax assessments under the Income Tax Act, 1961 (such as, search or survey or any other relevant provisions of the Income Tax Act, 1961.

#### (L) Details of Crypto Currency or Virtual Currency

The Company has not traded or invested in Crypto currency or Virtual Currency during the financial year.

#### 47 Subsequent event

On May 30, 2022, the Board of Director of the Company have approved the Memorandum of Understanding for sale of leasehold rights in respect of Umbergaon Plot and building thereon, situated within the village limits of Daheri, Taluka Umbergaon, Dist. Valsad - 396171. As a result of this being non adjusting subsequent event the financial statement have not been adjusted.



## Notes forming part of the financial statements for the year ended March 31, 2022

(Amount in INR lakhs, unless otherwise stated)

#### 48 Contingencies and commitments

Particulars	As at March 31, 2022	As at March 31, 2021
Guarantees given by bank	102.77	102.77
Claims against the company not acknowledged as debts -		
Income tax related	31.51	31.51
Sales tax / central sales tax	1,111.15	1,010.94
Letter of credits	652.95	713.36

- 49 The Code on Social Security 2020 ('the Code') relating to employee benefits, during the employment and postemployment, has received Presidential assent on September 28, 2020. The Code has been published in the Gazette of India. Further, the Ministry of Labour and Employment has released draft rules for the Code on November 13, 2020. However, the effective date from which the changes are applicable is yet to be notified and rules for quantifying the financial impact are also not yet issued. The Code becomes effective and the related rules to determine the financial impact are published.
- 50 Due to COVID-19 pandemic Government had declared lockdown, the Company had resumed operations gradually from May 23, 2020. The Company has taken into consideration all possible impact on its financial performance and position using various internal and industry assessments including but not limited to assessments of sufficient liquidity, recoverability of dues, impact on revenue from operations etc. and has concluded that presently there is no material impact which is required to be recognised in the financial statements. Accordingly, no adjustements have been made to the financial statements. The Company continues to take measures to reduce impact of COVID-19 on its operations and financial position.
- 51 Previous year's figures have been regrouped / reclassified wherever necessary to correspond with the current year's classification / disclosure
- 52 These financial statements were authorised for issue by the Board of Directors on May 30, 2022.

As per our report of even date **For M S K A & Associates** Chartered Accountants Firm Registration No.:105047W

Amrish Vaidya Partner Membership No: 101739

Place: Mumbai Date: May 30, 2022 Devendra Vyas Chief Financial Officer (M.No. ACA - 150498)

Archana Mungunti Company Secretary (M.No.ACS-31071) For and on behalf of the Board of Directors of VIP Clothing Limited CIN: L1810MH1991PLC059804

Sunil J. Pathare Chairman & Managing Director (DIN: 00192182)

Place: Mumbai Date: May 30, 2022 Kapil J. Pathare Whole Time Director (DIN: 01089517)



## **Financial Highlights**

	2021-22	2020-21	2019-20	2018-19	2017-18	2016-17	2015-16	2014-15	2013-14	2012-13
Equity Share capital	1,652	1,652	1,652	1,652	1,652	1,652 <sup>1</sup>	1,322	1,322	1,262	1,262
Redeemable Pref. Shares Capital	-	-	-	-	-	-	-	-	395***	1185
Convertible Pref. Shares Capital	-	-	-	-	-	-	-	-	-	-
Reserves & Surplus	11,687	11,853	12,007	13,527²	14,199 <sup>2</sup>	14,301 <sup>2</sup>	8,012	7,944	7,830	7,515
Misc exp. not written off	-	-	-	-	-	-	-	-	-	-
Net Worth	13,339	13,505	13,659	15,179	15,851	15,623	9,334	9,206	9,092	8,777
Long term Debts	-	-	-	-	-	-	-	-	-	-
Net Asset Block	10,380	10,653	10,923	10,852 <sup>3</sup>	11,130 <sup>3</sup>	17,110 <sup>3</sup>	6,153	6,658	6,944	7,033
Total Income	18,550	14,512	17,554	20,943	22,366	23,270	19,514	26,160	25,875	25,491
Profit before tax	(412)	(979)	(2,758)	(651)	(252)	(610)	(947)	1,091	806	439
Taxation	(191)	(875)	(1,263)	(32)	46	35	46	390	273	154
Profit after tax	(221)	(102)	(1,506)	(641)	(303)	(751)	(993)	701	533	285
Dividend Rate on										
Equity share	-	-	-	-	-	-	-	15.00%	10.00%	12.50%
Redeemable Pref. Shares	-	-	-	-	-	-	-	5.00%	5.00%	5.00%
No of Equity Shares (in Lakhs)	825.96	825.96	825.96	825.96	825.96	660.77	660.77	660.77	660.77	660.77
Face value of Share-Equity 2	2	2	2	2	2	2	2	2	2	2
Preference	100	100	100	100	100	100	100	100	100	100
Earning per share	(0.27)	(0.13)	(1.81)	(0.75)	(0.39)	(0.97)	(1.50)	1.08	0.73	0.34
Earning per share	(0.27)	(0.13)	(1.81)	(0.75)	(0.39)	(0.97)	(1.50)	1.08	0.73	0.34
Book value per share	16.15	16.35	16.54	18.38	19.19	23.64	14.13	14.59	14.41	13.8
Current Ratio	1.41	1.44	1.50	1.78	1.81	1.35	1.31	1.23	1.34	1.22

1. ₹ 330 Lakhs increased on account of issue of 1,65,19,304 Equity shares at right issue @ ₹ 26/- (face value of shares is ₹ 2/-)

2. Increase in securities premium account by ₹ 3,965 Lakhs on account of Rights issue of Shares and others on account of effect has been give for the first time adoption of IND AS as well as correction of brand valuation and related DTL impact.

3. Effect has been give for the first time adoption of IND AS and correction of brand valuation.

\* ₹ 620.60 Lakhs 5% Redeemable Preference shares of ₹ 100/- each bought back.

\*\* ₹ 629.45 Lakhs 5% Redeemable Preference shares of ₹ 100/- each bought back.

\*\*\* ₹ 790 Lakhs 5% Redeemable Preference shares of ₹ 100/- each redeemed.



NOTES




NOTES




NOTES




To, Link Intime India Private Limited/Depository Participant

#### **Updation of Shareholders Information**

I/We request you to record the following information against my/our Folio No./DP ID/Client ID:

#### **General Information:**

Folio No./DP ID/Client ID:	
PAN:*	
CIN/Registration No.:* (applicable to Corporate Shareholders)	
Tel. No. with STD Code:	
Mobile No.:	
E-mail id:	

\*Self attested copy of the document(s) enclosed.

#### **Bank Details:**

IFSC: (11 digit)	
MICR: (9 digit)	
Bank A/c Type:	
Name of the Bank:	
Bank Branch Address:	

\*A blank cancelled cheque is enclosed to enable verification of bank details.

I/We hereby declare that the particulars given above are correct and complete. If the transaction is delayed because of incomplete or incorrect information, I/We would not hold the Company/RTA responsible. I/We undertake to inform any subsequent changes in the above particulars as and when the changes take place. I/We understand that the above details shall be maintained till I/We hold the securities under the above mentioned Folio No.

Place:

Date:

Signature of Sole/First holder

Note:

Shareholders holding shares in physical mode and having Folio No(s) should provide the above information to our RTA, Link Intime India Private Limited. Shareholders holding

FITS SUPER

# PRO | BRIEF

VIP'

🌐 vipinners.com 👎 Frenchie.Official 🎐 Frenchie\_life 🤘 frenchieofficial | The actual colour, print and design on the garment could vary from the image.

Frenchie



## Company of the second second

### **Feather Touch**



Bio-wash treatment for soft feel

**Fabulously Warm** 




Provides warmth in cold winters

**Lightweight Fabric** 







The actual colour, print and design on the garment could vary from the image.







VEST



BRIEF



The image on the packaging is representative of the style. The actual colour, print and design on the garment could vary from the image.



VIP Inners store is a significant step in the direction of creating a new, unique and holistic product experience for consumers at the retail level. This retail store is positioned as an innerwear studio catering to various intimate-wear, lounge-wear and accessory needs of Men, Women and Kids. The store will offer the latest styles and colors to the customers helping them make a well-informed decision. This store will be a one-stop solution for consumers and will provide exclusivity & uniqueness in terms of range, ambience and visual display.



VIP Clothing Limited, C-6, Road No. 22, M.I.D.C., Andheri (E), Mumbai 400093. Customer Care Executive No.: +918291981012 | customercare@viporg.com | Made in India | www.vipinners.com