

To.

Listing Deptt. / Deptt. of Corporate Relations, The Bombay Stock Exchange Limited,

Phiroze Jeejeebhoy Towers, Dalal Street, Mumbai,

Fax- 022-22722037/ 39/41/61/3121/22723719

Scrip Code: 532524

Listing Deptt.

National Stock Exchange of India Limited

Exchange Plaza, C-1, Block G,

Bandra – Kurla Complex, Bandra (E), Mumbai -51

Fax-022-26598237/38 - 022-26598347/48

Company Code: PTC

Sub.: Annual Report of PTC India Limited for the Financial Year 2019-20 along with the Notice of the 21st Annual General Meeting.

Ref.: Regulation 30 and 34 of the Securities and Exchange Board of India (Listing Obligations and Disclosure Requirements) Regulations, 2015

Dear Sir/ Madam,

In terms of the provisions of Regulation 30 and Regulation 34 of the Securities and Exchange Board of India (Listing Obligations and Disclosure Requirements) Regulations, 2015 ("SEBI Listing Regulations"), the Annual Report of **PTC India Limited** ("Company") for the Financial Year 2019-20 ("Annual Report") along with the Notice of the 21st Annual General Meeting ("AGM") is enclosed herewith. The AGM will be held on Tuesday, September 22, 2020 at 3 p.m., by way of Video Conferencing ("VC") / Other Audio Visual Means ("OAVM").

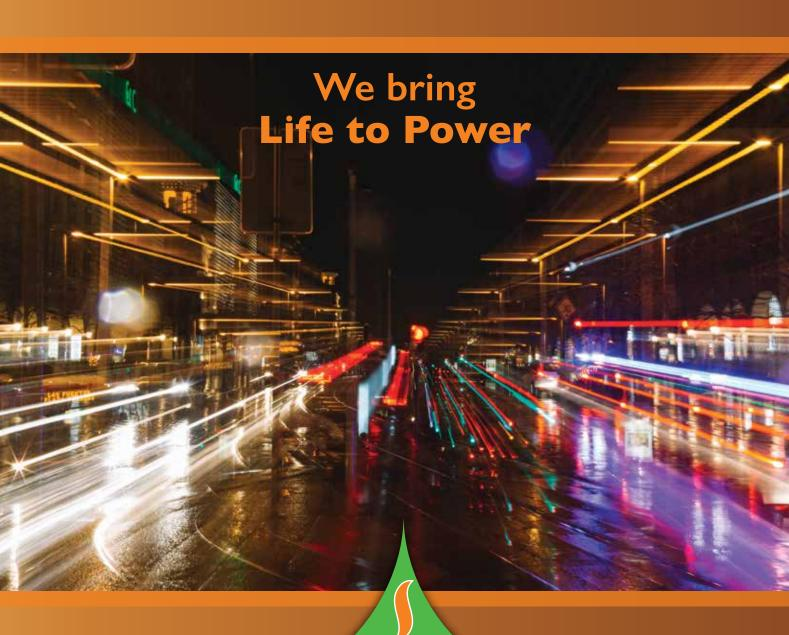
This is for your information and records.

Thanking You.

For PTC India Limited

Rajiv Maheshwari (Company Secretary) FCS- 4998

E-mail: info@ptcindia.com Website: www.ptcindia.com,



PTC India

21st Annual Report 2019-20

Vision

"To be a frontrunner in power trading by developing a vibrant power market and striving to correct market distortions"

Mission

- Promote Power Trading to optimally utilize the existing resources.
- Develop power market for market based investments into the Indian Power Sector.
- Facilitate development of power projects particularly through private investment.
 - Promote exchange of power with neighbouring countries.

Values

- Transparency
- The Customer is always right
- Encouraging Individual initiative
- Continuous Learning
- Teamwork



CONTENTS

	Page No.
Board of Directors	02
Notice	03-14
Directors' Report	15-42
Management Discussion and Analysis	43-45
Report on Corporate Governance	46-64
Business Responsibility Report	65-69
Standalone Financial Statements of PTC India Limited	70–113
Consolidated Financial Statements of PTC Group	114–182



BOARD OF DIRECTORS (AS ON 14.08.2020)

- 1. Shri Deepak Amitabh, CMD
- 2. Dr. Ajit Kumar, Director (Commercial & Operations)
- 3. Dr. Rajib Kumar Mishra, Director (Marketing & Business Development)
- 4. Shri Mritunjay Kumar Narayan, Director (MoP Nominee)
- 5. Shri C.K. Mondol, Director (NTPC Nominee)
- 6. Ms. Bharti Prasad, Independent Director
- 7. Shri Devendra Swaroop Saksena, Independent Director
- 8. Shri M.K. Mittal, Director (NHPC Nominee)
- 9. Smt. Parminder Chopra, Director (PFC Nominee)
- 10. Smt. Preeti Saran, Independent Director
- 11. Shri Jayant Purushottam Gokhale, Independent Director
- 12. Shri Rajeev Kumar Chauhan, Director (POWERGRID Nominee)
- 13. Shri Rakesh Kacker, Independent Director
- 14. Shri Ramesh Narain Misra, Independent Director
- 15. Ms. Sushama Nath, Independent Director
- 16. Shri Shubash S. Mundra, Independent Director

Company Secretary

Shri Rajiv Maheshwari

Statutory Auditors

M/s. K. G. Somani & Co.

Internal Auditors

M/s. Ravirajan & Co.

Registrar and Share Transfer Agents

M/s. MCS Share Transfer Agent Limited F-65, Okhla Industrial Area, Phase-I New Delhi - 110 020

Phone: 41406149; Fax: 41709881

Principal Bankers

Yes Bank

IDBI Bank Ltd.
Indian Overseas Bank
State Bank of Travancore
ICICI Bank
Indian Bank
Indusind Bank
Corporation Bank



PTC India Limited

CIN: L40105DL1999PLC099328

2nd Floor, NBCC Tower, 15 Bhikaji Cama Place, New Delhi - 110 066 Tel: 011-41659500, 41595100, 46484200 Fax: 011-41659144

E-mail: info@ptcindia.com Website: www.ptcindia.com

NOTICE is hereby given that the 21st (Twenty First) Annual General Meeting of the Members of PTC India Limited (PTC) will be held on 22nd day of September, 2020 at 03:00 P.M. by way of Video Conferencing ("VC") / Other Audio Visual Means ("OAVM"), to transact the following business:

ORDINARY BUSINESS:

- To receive, consider and adopt the (a) Audited Standalone Financial Statements of the Company for the year ended 31st March, 2020, together with Boards Report, and report of Auditors thereon and (b) Audited Consolidated Financial Statements of the Company for the year ended 31st March, 2020 and report of Auditors thereon.
- 2. To consider and if thought fit, to pass with or without modification (s), the following resolution for dividend for the Financial Year 2019-20 as an Ordinary Resolution:
 - "RESOLVED THAT pursuant to provision of Section 123 of the Companies Act, 2013 and all other applicable provisions of the Companies Act, 2013 and rules framed there under (including any statutory modification(s) or re-enactment thereof for the time being in force), dividend at the rate of 55% (₹ 5.50 per equity share of ₹10/- each) be and is hereby declared for the FY 2019-20, out of the profits of the Company on the 296008321 equity shares of ₹ 10/- each fully paid up to be paid as per the ownership as on 15th September, 2020 (closing hours)."
- To appoint a Director in the place of Dr. Ajit Kumar (DIN: 06518591) who retires by rotation at this Annual General Meeting and being eligible offers himself for re-appointment.

"RESOLVED THAT Dr. Ajit Kumar (DIN: 06518591) who retires by rotation and who is eligible for re-appointment be and is hereby reappointed as Director."

SPECIAL BUSINESSES:

- 4. To appoint Shri Mritunjay Kumar Narayan (DIN: 03426753) as Non-Executive Nominee Director and in this regard to consider and if thought fit, to pass with or without modification (s), the following resolution as an Ordinary Resolution:
 - "RESOLVED THAT pursuant to provisions of Section 152, 161 and other applicable provisions of the Companies Act, 2013 and rules framed thereunder (including any statutory modification(s) or re-enactment thereof for the time being in force), Shri Mritunjay Kumar Narayan (DIN: 03426753), who was appointed as an additional director in the category of Nominee Director of Ministry of Power (MoP), Government of India (GoI) by the Board of Directors w.e.f. October, 01, 2019 and in respect of whom the Company has received a notice in writing under Section 160 of the Companies Act, 2013 from a member proposing his candidature for the office of the Director of the Company, be and is hereby appointed as a Non- Executive Director as Nominee of MoP, GoI whose office shall be liable to retire by rotation.

FURTHER RESOLVED THAT any Director or Company Secretary of the Company be and is hereby authorized to do all such acts and take all such steps as may be necessary, proper or expedient to give effect to this resolution."

To appoint Smt. Parminder Chopra (DIN: 08530587) as Non-Executive Nominee Director and in this regard to consider and if thought fit, to pass with or without modification (s), the following resolution as an Ordinary Resolution: "RESOLVED THAT pursuant to provisions of Section 152, 161 and other applicable provisions of the Companies Act, 2013 and rules framed thereunder (including any statutory modification(s) or re-enactment thereof for the time being in force), Smt. Parminder Chopra (DIN: 08530587), who was appointed as an additional director in the category of Nominee Director of Power Finance Corporation Limited (PFC) by the Board of Directors w.e.f. August 02, 2020 and in respect of whom the Company has received a notice in writing under Section 160 of the Companies Act, 2013 from a member proposing his candidature for the office of the Director of the Company, be and is hereby appointed as a Non- Executive Director as Nominee of PFC whose office shall be liable to retire by rotation.

FURTHER RESOLVED THAT any Director or Company Secretary of the Company be and is hereby authorized to do all such acts and take all such steps as may be necessary, proper or expedient to give effect to this resolution."

- 6. To appoint Shri C.K. Mondol (DIN: 08535016) as Non-Executive Nominee Director and in this regard to consider and if thought fit, to pass with or without modification (s), the following resolution as an Ordinary Resolution:
 - "RESOLVED THAT pursuant to provisions of Section 152, 161 and other applicable provisions of the Companies Act, 2013 and rules framed thereunder (including any statutory modification(s) or re-enactment thereof for the time being in force), Shri C.K. Mondol (DIN: 08535016), who was appointed as an additional director in the category of Nominee Director of NTPC Limited (NTPC) by the Board of Directors w.e.f. 14th August, 2020 and in respect of whom the Company has received a notice in writing under Section 160 of the Companies Act, 2013 from a member proposing his candidature for the office of the Director of the Company, be and is hereby appointed as a Non- Executive Director as Nominee of NTPC whose office shall be liable to retire by rotation.

FURTHER RESOLVED THAT any Director or Company Secretary of the Company be and is hereby authorized to do all such acts and take all such steps as may be necessary, proper or expedient to give effect to this resolution."

 Appointment of Shri Subhash S. Mundra (DIN: 00979731) as an Independent Director

To consider and if thought fit, to pass with or without modification(s) the following resolution as an Ordinary Resolution:

"RESOLVED THAT pursuant to the provisions of Sections 149, 150, 152 read with Schedule IV and other applicable provisions, if any, of the Companies Act, 2013 and the Companies (Appointment and Qualification of Directors) Rules, 2014, as may be amended from time to time & Securities and Exchange Board of India (Listing Obligations and Disclosure Requirements) Regulations, 2015 Shri Subhash S. Mundra (DIN: 00979731), who was appointed as an additional director in the category of Independent Director w.e.f. 1st July, 2020 and in respect of whom the Company has received a notice in writing under Section 160 of the Companies Act, 2013 from a member proposing his candidature for the office of the Director of the Company, be and is hereby appointed as an Independent Director of the Company for period upto 30th June, 2023 and shall not be liable to retire by rotation.

RESOLVED FURTHER THAT the Board of Directors of the Company and/ or a committee thereof be and is hereby authorized to severally do or cause to be done all such acts, matters, deeds and things, as may be necessary or desirable for the purpose of giving full effect to this resolution."

8. Appointment of Smt. Preeti Saran (DIN: 08606546) as an Independent Director

To consider and if thought fit, to pass with or without modification(s) the following resolution as an Ordinary Resolution:



"RESOLVED THAT pursuant to the provisions of Sections 149, 150, 152 read with Schedule IV and other applicable provisions, if any, of the Companies Act, 2013 and the Companies (Appointment and Qualification of Directors) Rules, 2014, as may be amended from time to time & Securities and Exchange Board of India (Listing Obligations and Disclosure Requirements) Regulations, 2015 Smt. Preeti Saran (DIN: 08606546), who was appointed as an additional director in the category of Independent Director w.e.f. August 02, 2020 and in respect of whom the Company has received a notice in writing under Section 160 of the Companies Act, 2013 from a member proposing his candidature for the office of the Director of the Company, be and is hereby appointed as an Independent Director of the Company for period upto 1st August, 2023 and shall not be liable to retire by rotation.

RESOLVED FURTHER THAT the Board of Directors of the Company and/ or a committee thereof be and is hereby authorized to severally do or cause to be done all such acts, matters, deeds and things, as may be necessary or desirable for the purpose of giving full effect to this resolution."

Re-appointment of Dr. Ajit Kumar (DIN: 06518591) as Wholetime Director

To consider and if thought fit, to pass with or without modification (s), the following resolution as an Ordinary Resolution:

"RESOLVED THAT Dr. Ajit Kumar (DIN: 06518591) be and is hereby appointed as Whole-time Director of the Company w.e.f. 2nd April, 2020 upto 7th April, 2021 (upto the age of 62 years) and his re-appointment made shall be in accordance with provision of Sections 196, 197, 203 and any other applicable provisions of the Companies Act, 2013 and the rules made thereunder (including any statutory modification(s) or re-enactment thereof for the time being in force), read with Schedule V to the Companies Act, 2013 and he will be receiving remuneration (as mentioned in the explanatory statement), benefits and amenities as per the applicable polices and his re-appointment shall be upon the terms and conditions and stipulations to be contained in his letter for reappointment to be issued by the Company. Further, his powers, responsibilities, remuneration and terms of re-appointment may be decided/varied by the Board or a Committee duly constituted by the Board from time to time during his tenure.

RESOLVED FURTHER THAT the remuneration including benefits, amenities and perquisites may be paid as minimum remuneration for any financial year in case of absence or inadequacy of profits for such year, subject to the provisions prescribed under Section 197 read with Schedule V to the Companies Act, 2013 and rules framed thereunder and any other applicable provisions of the Act or any statutory modification or re-enactment thereof.

RESOLVED FURTHER THAT the Board of Directors be and are hereby authorized to take necessary action(s) in this regard including settling of any question regarding his re-appointment."

Re-appointment of Dr. Rajib Kumar Mishra (DIN: 06836268) as Whole-time Director

To consider and if thought fit, to pass with or without modification (s), the following resolution as an Ordinary Resolution:

"RESOLVED THAT Dr. Rajib Kumar Mishra (DIN: 06836268) be and is hereby re- appointed as Whole-time Director of the Company w.e.f. 24th Feb., 2020 upto 23td February, 2025 or upto the age of 62 years whichever is earlier and his re-appointment made shall be in accordance with provision of Sections 196, 197, 203 and any other applicable provisions of the Companies Act, 2013 and the rules made thereunder (including any statutory modification(s) or re-enactment thereof for the time being in force), read with Schedule V to the Companies Act, 2013 and he will be receiving remuneration (as mentioned in the explanatory

statement), benefits and amenities as per the applicable polices and his re-appointment shall be upon the terms and conditions and stipulations to be contained in his letter for re-appointment to be issued by the Company. Further, his powers, responsibilities, remuneration and terms of re-appointment may be decided/varied by the Board or a Committee duly constituted by the Board from time to time during his tenure.

RESOLVED FURTHER THAT the remuneration including benefits, amenities and perquisites may be paid as minimum remuneration for any financial year in case of absence or inadequacy of profits for such year, subject to the provisions prescribed under Section 197 read with Schedule V to the Companies Act, 2013 and rules framed thereunder and any other applicable provisions of the Act or any statutory modification or re-enactment thereof.

RESOLVED FURTHER THAT the Board of Directors be and are hereby authorized to take necessary action(s) in this regard including settling of any question regarding his re-appointment."

11. Re-appointment of Shri Jayant Purushottam Gokhale (DIN: 00190075) as an Independent Director

To consider and if thought fit, to pass with or without modification(s) the following resolution as a Special Resolution:

"Resolved that pursuant to the provisions of Section 149, 152 and other applicable provisions, if any, of the Companies Act, 2013, Rules made thereunder, Shri Jayant Purushottam Gokhale (DIN: 00190075), who was appointed as Independent Director, by the Board for a period three years, subject to approval of shareholders, be and is hereby re-appointed as Independent Director of the Company for a period of three years w.e.f. 16th March, 2020.

12. Re-appointment of Shri Rakesh Kacker (DIN: 03620666) as an Independent Director

To consider and if thought fit, to pass with or without modification(s) the following resolution as a Special Resolution:

"Resolved that pursuant to the provisions of Section 149, 152 and other applicable provisions, if any, of the Companies Act, 2013, Rules made thereunder, Shri Rakesh Kacker (DIN: 03620666), who was appointed as Independent Director, by the Board for a period three years, subject to approval of shareholders, be and is hereby re-appointed as Independent Director of the Company for a period of three years w.e.f. 23rd March, 2020.

Re-appointment of Shri Ramesh Narain Misra (DIN: 03109225) as an Independent Director

To consider and if thought fit, to pass with or without modification(s) the following resolution as a **Special Resolution**:

"Resolved that pursuant to the provisions of Section 149, 152 and other applicable provisions, if any, of the Companies Act, 2013, Rules made thereunder, Shri Ramesh Narain Misra (DIN: 03109225), who was appointed as Independent Director, by the Board for a period upto 6th December, 2024, subject to approval of shareholders, be and is hereby re-appointed as Independent Director of the Company for a period upto 6th December, 2024 w.e.f. 1st July, 2020.

By Order of the Board of Directors For PTC India Limited

a. ara

Date: 21st August, 2020 Place: New Delhi (Rajiv Maheshwari) Company Secretary Membership no. F-4998 Address: 2nd Floor, NBCC Tower, 15 Bhikaji Cama Place, New Delhi-110066



NOTES:

- 1. In view of the continuing Covid-19 pandemic, the Ministry of Corporate Affairs ("MCA") has vide its circular dated May 5, 2020 read with circulars dated April 8, 2020 and April 13, 2020 (collectively referred to as "MCA Circulars") permitted the holding of the AGM through VC / OAVM, without the physical presence of Members. In compliance with the provisions of the Act, SEBI (Listing Obligations and Disclosure Requirements) Regulations, 2015 ("Listing Regulations") and MCA Circulars, the AGM of the Company is being held through VC / OAVM. The deemed venue for the AGM shall be the Registered Office of the Company.
- The relevant explanatory statement pursuant to Section 102 of the Companies Act, 2013 in respect of Special Business set out in the notice is enclosed.
- Corporate members intending to send their authorized representatives to attend the meeting are requested to send the Company a certified copy of Board Resolutions authorizing their representative to attend and vote on their behalf at the meeting.
- 4. Relevant documents referred to in the accompanying Notice and the explanatory statement are open for inspection at the registered office of the Company on all working days, except Saturdays, between 11:00 a.m. and 1:00 p.m. upto the date of Annual General Meeting. The requisite statutory registers shall also be open for inspection through electronic mode during the meeting.
- Brief resume of Directors seeking appointment and re-appointment as prescribed under SEBI (Listing Obligations and Disclosure Requirements), Regulations 2015 read with the Secretarial Standards issued by the Institute of Company Secretaries of India is annexed hereto and forms part of the notice.
- 6. The Register of Members and Share Transfer Books of the Company will be closed from 16th September, 2020 to 22nd September 2020 (both days inclusive) for determining the names of members eligible for dividend on Equity Shares, if declared at the meeting.
 - The Securities and Exchange Board of India (SEBI) has mandated the submission of Permanent Account Number (PAN) for participating in the securities market. Members holding shares in electronic form are, therefore, requested to submit their PAN to their Depository Participants with whom they are maintaining their demat accounts. Members holding shares in physical form can submit their PAN to the Company or Share Transfer Agent. SEBI has also mandated that for registration of transfer of securities, the transferee(s) as well as transferor(s) shall furnish a copy of their PAN card to the Company /RTA for registration of transfer of securities.
- Pursuant to Finance Act 2020, dividend income will be taxable in the hands of shareholders w.e.f. April 1, 2020 and the Company is required to deduct tax at source from dividend paid to shareholders at the prescribed rates. For the prescribed rates for various categories, the shareholders are requested to refer to the Finance Act, 2020 and amendments thereof. The shareholders are requested to update their PAN with the Company/ RTA (in case of shares held in physical mode) and depositories (in case of shares held in demat mode). A Resident individual shareholder with PAN and who is not liable to pay income tax can submit a yearly declaration in Form No. 15G/15H, to avail the benefit of non-deduction of tax at source by email to the RTA at admin@mcsdel.com. Shareholders are requested to note that in case their PAN is not registered, the tax will be deducted at a higher rate of 20%. Non-resident shareholders can avail beneficial rates under tax treaty between India and their country of residence, subject to providing necessary documents i.e. No Permanent Establishment and Beneficial Ownership Declaration, Tax Residency Certificate, Form 10F, any other document which may be required to avail the tax treaty benefits by sending an email to the Company or its RTA at email address mentioned above.

- If the Final Dividend on equity shares as recommended by the Board of Directors, if declared at the meeting, payment of such dividend will be made as under:
 - i) To all Beneficial Owners in respect of shares held in dematerialized form as per the data made available by National Securities Depository Limited (NSDL) and the Central Depository Services Limited (CDSL) as of the close of business hours on 15th September, 2020.
 - ii) To all members in respect of shares held in physical form after giving effect to valid transfers in respect of transfer requests lodged with the Company on or before the close of business hours on 15th September, 2020.
- In case of joint holders attending the meeting, the Member whose name appears as the first holder in the order of names as per the Register of Members of the Company will be entitled to vote.
- Non-Resident Indian members are requested to inform Company / respective DPs, immediately of:
 - a) Change in their residential status on return to India for permanent settlement.
 - b) Particulars of their bank account maintained in India with complete name, branch, account type, account number and address of the bank with pin code number, if not furnished earlier.
- 11. Members who hold shares in physical form in multiple folios in identical names or joint holding in the same order of names are requested to send the share certificates to the Company or Share Transfer Agent, for consolidation into a single folio.
- The Company's Registrar & Transfer Agent (RTA) is MCS Share Transfer Agent Limited.
- 13. Members desirous of making a nomination in respect of their shareholding in the Company, as permitted under Section 72 of the Companies Act, 2013, are requested to write to MCS Share Transfer Agent Ltd, Registrar & Transfer Agent of the Company in the nomination form (i.e. Form No. SH. 13). In case, shares held in dematerilised form, the nomination has to be lodged with the respective depository participant. The nomination form can be downloaded from the Company's website www.ptcindia.com.
- 14. Members holding shares in dematerialized form are requested to intimate all changes pertaining to their bank details, mandates, nominations, power of attorney, change of address, email address ECS details etc. to their respective Depository Participants. Members holding shares in physical form are requested to intimate such changes either to the Company or Share Transfer Agent.
- 15. Members holding shares in physical form are requested to consider converting their holding to dematerialized form to eliminate all risks associated with physical shares.
- The communication address of our Registrar and Share Transfer Agent (RTA) is MCS Share Transfer Agent Limited, F-65, Okhla Industrial Area –Phase-I, New Delhi-110020.
- For Electronic Clearing System (ECS) facility for crediting dividend directly to your designated bank accounts, shareholders are requested to give their mandate in the form enclosed.
- a). This Notice is being sent to all the members whose name appears as on 21st August, 2020 (closing hours) in the Register of Members or beneficial owner as received from MCS Share Transfer Agent Ltd. (RTA).
 - b). The voting rights of shareholders shall be in proportion to their shares of the paid up equity share capital of the company as on 15th September, 2020 being cut-off date Members are eligible to cast vote through remote e-voting or voting in the AGM only if they are holding shares as on that date.



- 19. The notice of the AGM along with the Annual Report for the financial year 2019-20 is being sent by electronic mode to those members whose e-mails addresses are registered with the company/ depositories unless any member has requested for the physical copy of the same.
- The Annual Report is also available at the Company's Website www.ptcindia.com.
- A route map to reach the venue of the Annual General Meeting, including
 prominent landmark for easy location, is not required to be attached along
 with the notice since meeting is held by VC.

22. INSTRUCTIONS FOR MEMBERS FOR ATTENDING THE AGM THROUGH VC / OAVM ARE AS UNDER:

- Members will be able to attend the AGM through VC / OAVM or view the live webcast of AGM provided by NSDL by using their remote e-voting login credentials and selecting the EVEN for Company's AGM.
- ii. Members who do not have the User ID and Password for e-voting or have forgotten the User ID and Password may retrieve the same by following the remote e-voting instructions mentioned in the Notice.
- Facility of joining the AGM through VC / OAVM shall open 30 minutes before the time scheduled for the AGM and will be available for Members on first come first served basis.
- iv. The facility of participation at the AGM through VC will be made available for 1000 members on first come first served basis. This will not include large members (members holding 2% or more shareholding), Promoters, Institutional Investors, Directors, Key Managerial Personnel, the Chairpersons of the Audit Committee, Nomination and Remuneration Committee and Stakeholder's Relationship Committee, Auditors, who are allowed to attend the AGM without restriction on account of first come first served basis.
- v. Members who need assistance before or during the AGM, can contact PTC at cs@ptcindia.com.
- vi. Members who would like to express their views or ask questions during the AGM may register themselves as a speaker by sending their request from their registered email address mentioning their name, DP ID and Client ID/folio number, PAN, mobile number at cs@ptcindia.com upto 21st September, 2020. Those Members who have registered themselves as a speaker will only be allowed to express their views/ask questions during the AGM. The Company reserves the right to restrict the number of speakers depending on the availability of time for the AGM.

23. Voting through electronic means

- I. In compliance with provisions of Section 108 of the Companies Act, 2013, Rule 20 of the Companies (Management and Administration) Rules, 2014 as amended by the Companies (Management and Administration) Amendment Rules, 2015 and Regulation 44 of the Securities and Exchange Board of India (Listing Obligations and Disclosure Requirements) Regulations 2015 (Listing Regulations), the Company is pleased to provide members facility to exercise their right to vote on resolutions proposed to be considered at the Annual General Meeting (AGM) by electronic means and the business may be transacted through e-Voting Services. The facility of casting the votes by the members using an electronic voting system from a place other than venue of the AGM ("remote e-voting") will be provided by National Securities Depository Limited (NSDL).
- II. The facility for voting through electronic mode shall be made available at the AGM and the members attending the meeting who have not cast their vote by remote e-voting shall be able to exercise their right at the meeting through the same.
- III. The members who have cast their vote by remote e-voting prior to the AGM) may also attend the AGM) but shall not be entitled to cast their vote again.
- IV. The remote e-voting period commences on 19^{th} September, 2020 (9:00 am) and ends on 21^{st} September, 2020 (5:00 p.m.). During this period members of the Company, holding shares either in

physical form or in dematerialized form, as on the cut-off date of $15^{\rm th}$ September, 2020, may cast their vote by remote e-voting. The remote e-voting module shall be disabled by NSDL for voting thereafter. Once the vote on a resolution is cast by the member, the member shall not be allowed to change it subsequently.

V. The process and manner for remote e-voting are as under:

The way to vote electronically on NSDL e-Voting system consists of "Two Steps" which are mentioned below:

- A. Step 1 : Log-in to NSDL e-Voting system at <u>https://www.evoting.nsdl.com/</u>
- B. Step 2 : Cast your vote electronically on NSDL e-Voting system.
- C. The instructions for voting in the AGM through electronic voting.
 - A. Details on Step 1 are mentioned below:

How to Log-in to NSDL e-Voting website?

- Visit the e-Voting website of NSDL. Open web browser by typing the following URL: https://www.evoting.nsdl.com/ either on a Personal Computer or on a mobile.
- Visit the e-Voting website of NSDL. Open web browser by typing the following URL: https://www.evoting.nsdl.com/ either on a Personal Computer or on a mobile.
- A new screen will open. You will have to enter your User ID, your Password and a Verification Code as shown on the screen.

Alternatively, if you are registered for NSDL eservices i.e. IDEAS, you can log-in at https://eservices.nsdl.com/ with your existing IDEAS login. Once you log-in to NSDL eservices after using your log-in credentials, click on e-Voting and you can proceed to Step 2 i.e. Cast your vote electronically.

4. Your User ID details are given below:

	I
Manner of holding	Your User ID is:
shares i.e. Demat	
(NSDL or CDSL) or	
Physical	
a) For Members who	8 Character DP ID
hold shares in demat	followed by 8 Digit
account with NSDL.	Client ID
	For example if your DP
	ID is IN300*** and
	Client ID is 12*****
	then your user ID is
	IN300***12*****.
b) For Members who	16 Digit Beneficiary ID
hold shares in demat	For example if your
account with CDSL.	Beneficiary ID is
	12********
	then your user ID is
	12*********
c) For Members holding	EVEN Number followed
shares in Physical	by Folio Number
Form.	registered with the
	company
	For example if folio
	number is 001*** and
	EVEN is 101456 then
	user ID is 101456001***



- 5. Your password details are given below:
 - If you are already registered for e-Voting, then you can user your existing password to login and cast your vote.
 - b. If you are using NSDL e-Voting system for the first time, you will need to retrieve the 'initial password' which was communicated to you. Once you retrieve your 'initial password', you need to enter the 'initial password' and the system will force you to change your password.
 - c. How to retrieve your 'initial password'?
 - (i) If your email ID is registered in your demat account or with the company, your 'initial password' is communicated to you on your email ID. Trace the email sent to you from NSDL from your mailbox. Open the email and open the attachment i.e. a .pdf file. Open the .pdf file. The password to open the .pdf file is your 8 digit client ID for NSDL account, last 8 digits of client ID for CDSL account or folio number for shares held in physical form. The .pdf file contains your 'User ID' and your 'initial password'.
 - ii) If your email ID is not registered, your 'initial password' is communicated to you on your postal address.
- 6. If you are unable to retrieve or have not received the "Initial password" or have forgotten your password:
 - a) Click on "Forgot User Details/Password?" (If you are holding shares in your demat account with NSDL or CDSL) option available on www.evoting.nsdl.com.
 - b) <u>Physical User Reset Password?</u>" (If you are holding shares in physical mode) option available on www.evoting.nsdl.com.
 - c) If you are still unable to get the password by aforesaid two options, you can send a request at evoting@nsdl.co.in mentioning your demat account number/folio number, your PAN,your name and your registered address.
- After entering your password, tick on Agree to "Terms and Conditions" by selecting on the check box.
- 8. Now, you will have to click on "Login" button.
- After you click on the "Login" button, Home page of e-Voting will open.

B. Details on Step 2 are mentioned below:

How to cast your vote electronically on NSDL e-Voting system?

- After successful login at Step 1, you will be able to see the Home page of e-Voting. Click on e-Voting. Then, click on Active Voting Cycles.
- After click on Active Voting Cycles, you will be able to see all the companies "EVEN" in which you are holding shares and whose voting cycle is in active status.

- Select "EVEN" of company for which you wish to cast your vote.
- Now you are ready for e-Voting as the Voting page opens.
- Cast your vote by selecting appropriate options i.e. assent or dissent, verify/modify the number of shares for which you wish to cast your vote and click on "Submit" and also "Confirm" when prompted.
- Upon confirmation, the message "Vote cast successfully" will be displayed.
- You can also take the printout of the votes cast by you by clicking on the print option on the confirmation page.
- 8. Once you confirm your vote on the resolution, you will not be allowed to modify your vote.

Note: In case of any queries, you may refer the Frequently Asked Questions (FAQs) for Shareholders and e-voting user manual for Shareholders available at the download section of www.evoting.nsdl.com or call on toll free no.: 1800-222-990 or send a request at evoting@nsdl.co.in or contact Ms. Pallavi Mhatre, Manager or Ms. Soni Singh, Asst. Manager, National Securities Depository Limited, Trade World, 'A' Wing, 4th Floor, Kamala Mills Compound, Senapati Bapat Marg, Lower Parel, Mumbai – 400 013, at the designated email id - evoting@nsdl.co.in or pallavid@nsdl.co.in or sonis@nsdl.co.in or <a hre

B. Details on Step 1 are mentioned below:

The instructions for voting in the AGM through electronic voting

- The procedure for e-Voting on the day of the AGM is same as the instructions mentioned above for remote e-voting.
- Only those Members/ shareholders, who will be present in the AGM through VC/OAVM facility and have not casted their vote on the Resolutions through remote e-Voting and are otherwise not barred from doing so, shall be eligible to vote through e-Voting system in the AGM.
- Members who have voted through Remote e-Voting will be eligible to attend the AGM. However, they will not be eligible to vote at the AGM.
- The details of the person who may be contacted for any grievances connected with the facility for e-Voting on the day of the AGM shall be the same person mentioned for Remote e-voting.

General Guidelines for shareholders

 Institutional shareholders (i.e. other than individuals, HUF, NRI etc.) are required to send scanned copy (PDF/JPG Format) of the relevant Board Resolution/ Authority letter etc. with attested specimen signature of the duly authorized signatory(ies) who are authorized to vote, to the Scrutinizer by e-mail to ashishkapoorandassociates@gmail.comwith a copy marked to evoting@nsdl.co.in.



- 2. It is strongly recommended not to share your password with any other person and take utmost care to keep your password confidential. Login to the e-voting website will be disabled upon five unsuccessful attempts to key in the correct password. In such an event, you will need to go through the "Forgot User Details/Password?" or "Physical User Reset Password?" option available on www. evoting.nsdl.com to reset the password.
- In case of any general queries, you may refer the Frequently Asked Questions (FAQs) for Shareholders and e-voting user manual for Shareholders available at the download section of www.evoting.nsdl.com or call on toll free no.: 1800-222-990 or send are quest at evoting@nsdl.co.in.
- VI. The voting rights of members shall be in proportion to their shares of the paid up equity share capital of the Company as on the cut-off date of 15th September, 2020.
- VII. Any person, who acquires shares of the Company and become member of the Company after dispatch of the notice and holding shares as of the cut-off date i.e. 15th September, 2020, may obtain the login ID and password by sending a request at evoting@nsdl.co.in or Issue.
- VIII. A member may participate in the AGM even after exercising his right to vote through remote e-voting but shall not be allowed to vote again at the AGM.
- IX. A person, whose name is recorded in the register of members or in the register of beneficial owners maintained by the depositories as on the cut-off date only shall be entitled to avail the facility of remote e-voting as well as voting at the AGM.
- X. Mr. Ashish Kapoor, Company Secretary (Fellow Membership No. 8002) Prop. M/s. Ashish Kapoor & Associates, Company Secretaries has been appointed as the Scrutinizer to scrutinize the e-voting process in a fair and transparent manner.
- XI. The Scrutinizer shall after the conclusion of voting at the AGM, will first count the votes cast during the AGM and thereafter unblock the votes cast through remote e-voting and shall make, not later than 48 (forty eight) hours of the conclusion of the AGM, a consolidated scrutinizer's report of the total votes cast in favour or against, if any, to the Chairman or a person authorized by him in writing, who shall countersign the same and declare the result of the voting.
- XII. The Results declared alongwith the report of the Scrutinizer shall be placed on the website of the Company www.ptcindia.com and on the website of NSDL immediately after the declaration of result by the Chairman or a person authorized by him in writing. The results shall also be immediately forwarded to the NSE and BSE, Mumbai.

24. Voting through Ballot Paper NOT APPLICABLE for this year

Procedure to raise questions / seek clarifications with respect to Annual Report

- i. As the AGM is being conducted through VC, members are encouraged to express their views / send their queries in advance mentioning their name, DP Id and Client Id/Folio No., e-mail id, mobile number at <u>cs@ptcindia.com</u> enable to smooth conduct of proceedings at the AGM. Questions / Queries received by the Company on or before 21st September, 2020 on the aforementioned e-mail id shall only be considered and responded to during the AGM.
- ii. Members who would like to express their views or ask questions during the AGM may register themselves as a speaker by sending their request from their registered email address mentioning their Name, DP ID and Client ID/ Folio Number, PAN, Mobile Number

- at <u>cs@ptcindia.com</u> before 21st September, 2020. Those Members who have registered themselves as a Speaker will only be allowed to express their views/ask questions during the AGM.
- The Company reserves the right to restrict the number of questions and number of speakers, depending on the availability of time for the AGM.
- Subject to receipt of requisite number of votes, the resolutions shall be deemed to be passed on the date of the Meeting i.e. September 22nd, 2020.
- 27. In terms of Section 72 of the Companies Act, 2013, a member of the Company may nominate a person on whom the shares held by him/her shall vest in the event of his/her death. Members desirous of availing this facility may submit nomination in prescribed Form SH-13 (enclosed with this Notice) to the Company/RTA in case shares are held in physical form, and to their respective depository participant, if held in electronic form. The Company is not providing Video Conferencing facility for this meeting.
- 28. Members who wish to claim Dividends, which remain unpaid, are requested to correspond with our Registrar and Share Transfer Agent (RTA) i.e. M/s MCS Share Transfer Agent Ltd. Members are requested to note that dividend not en-cashed / claimed within seven years will be transferred to Investor Education and Protection Fund of Government of India. In view of this, members are requested to send all un-cashed dividend warrants pertaining to respective years to Company/ RTA for revalidation and en-cash them before due date.
- 29. The Company has implemented the "Green Initiative" in terms of Section 101 of the Companies Act, 2013 to enable electronic delivery of notices/ documents and annual reports to shareholders. The e-mail addresses indicated in your respective Depository Participant (DP) accounts which will be periodically downloaded from NSDL/ CDSL will be deemed to be your registered e-mail address for serving notices/ documents including those covered under Section 101 of the Companies Act, 2013. The Notice of AGM and the copies of audited financial statements, Directors' Report, Auditors' Report etc. will also be displayed on the website www.ptcindia.com of the Company.
- 30. Members, who are holding shares in physical/electronic form and their e-mail addresses are not registered with the Company/their respective Depository Participants, are requested to register their e-mail addresses at the earliest by sending scanned copy of a duly signed letter by the Member(s) mentioning their name, complete address, folio number, number of shares held with the Company along with self-attested scanned copy of the PAN Card and self-attested scanned copy of any one of the following documents viz., Aadhar Card, Driving License, Election Card, Passport, utility bill or any other Govt. document in support of the address proof of the Member as registered with the Company for receiving the Annual Report 2019-20 along with AGM Notice by email to cs@ptcindia.com. Members holding shares in demat form can update their email address with their Depository Participants.
- 31. Please note that since this time physical copies of Notice of AGM and Annual Report 2019-20 shall not be sent to the shareholders therefore the updation/registration of email addresses on the basis of the above scanned documents will be only for the purpose of sending the notice of this AGM and Annual Report for 2019-20. The Member(s) will therefore be required to send the email ID updation request along with hard copies of the aforesaid documents to RTA (admin@mcsdel.com) or the Company (cs@ptcindia.com) for actual registration in the records to receive all the future communications including Annual Reports, Notices, Circulars, etc. from the Company electronically.
- A member can also request hard copy of Notice of AGM and Annual Report 2019-20 by writing us at cs@ptcindia.com.



EXPLANATORYSTATEMENT PURSUANT TO SECTION 102 OF THE COMPANIES ACT, 2013 ("Act")

Item No. 4

Appointment of Shri Mritunjay Kumar Narayan (DIN: 03426753) as Non-executive Nominee Director

Shri Mritunjay Kumar Narayan (DIN: 03426753), aged about 50 years is holding the position of Joint Secretary, Ministry of Power, Government of India. Shri Mritunjay Kumar Narayan was appointed as an Additional Director on the Board of Company w.e.f. October, 1, 2019 as Nominee of MoP, GoI and holds office up to the date of the ensuing Annual General Meeting.

The company has received a notice in writing as per Section 160 of the Companies Act, 2013, signifying intention to propose Shri Mritunjay Kumar Narayan as Non-Executive Director on the Board of PTC. The above appointment of Shri Mritunjay Kumar Narayan, as Director being liable to retire by rotation in terms of Section 152 of Companies Act, 2013 requires approval of the Members in the Annual General Meeting. Shri Mritunjay Kumar Narayan has confirmed that he is not disqualified from being appointed as a Director under Section 164 of the said Act and has not been debarred from appointment by any order of SEBI or any other authority.

None of the Directors or Key Managerial Personnel and their relatives except Shri Mritunjay Kumar Narayan is concerned or interested, financially or otherwise, in the resolution set out at Item No. 4. The Board recommends the resolution set out at Item no. 4 of the notice for your approval.

Brief resume of Shri Mritunjay Kumar Narayan

Shri Mritunjay Kumar Narayan is Joint Secretary of Ministry of Power, Government of India. He is an IAS officer and has rich and vast experience in handling crucial functions of Government of India. Shri Mritunjay Kumar Narayan also serves as Director on the Board of Power Finance Corporation Limited and Rural Electrification Corporation Limited. He is nominee Director of MoP, GoI in PTC w.e.f. 1st October, 2019.

The Board considers that his continued association would be of immense benefit to the Company and it is desirable to continue to avail services of him as a nominee Director of MoP, GoI. Accordingly, the Board recommends the resolution in relation of appointment of Shri Mritunjay Kumar Narayan as Nominee Director, for the approval of members of the Company as an Ordinary Resolution.

Item No. 5

Appointment of Smt. Parminder Chopra (DIN: 08530587) as Non-executive Nominee Director

Smt. Parminder Chopra (DIN: 08530587), aged about 53 years is holding the position of Director (Finance) of Power Finance Corporation Limited (PFC). Smt. Parminder Chopra was appointed as an Additional Director on the Board of Company w.e.f. August 02, 2020 as Nominee of PFC and holds office up to the date of the ensuing Annual General Meeting.

The company has received a notice in writing as per Section 160 of the Companies Act, 2013, signifying intention to propose Smt. Parminder Chopra as Non-Executive Director on the Board of PTC. The above appointment of Smt. Parminder Chopra, as Director being liable to retire by rotation in terms of Section 152 of Companies Act, 2013 requires approval of the Members in the Annual General Meeting. Smt. Parminder Chopra has confirmed that she is not disqualified from being appointed as a Director under Section 164 of the said Act and has not been debarred from appointment by any order of SEBI or any other authority.

None of the Directors or Key Managerial Personnel and their relatives except Smt. Parminder Chopra is concerned or interested, financially or otherwise, in the resolution set out at Item No. 5. The Board recommends the resolution set out at Item no. 5 of the notice for your approval.

Brief resume of Smt. Parminder Chopra.

Smt, Parminder Chopra is Director (Finance) of Power Finance Corporation Limited. She has more than 32 years of experience in handling crucial and

core finance functions such as fund mobilisation, corporate accounts, banking & treasury, asset-liability management, stressed asset resolution etc. Before joining PFC, she was associated with key organizations in the power sector like NHPC Limited (NHPC) and Power Grid Corporation of India (PGCIL). Smt. Chopra's is Cost Accountant & B.Com. She is nominee Director of PFC in PTC w.e.f. 02^{nd} August, 2020.

The Board considers that her continued association would be of immense benefit to the Company and it is desirable to continue to avail services of her as a nominee Director of PFC. Accordingly, the Board recommends the resolution in relation of appointment of Smt. Parminder Chopra as Nominee Director, for the approval of members of the Company as an Ordinary Resolution.

Item No. 6

Appointment of Shri C.K. Mondol (DIN: 08535016) as Non-executive Nominee Director

Shri C.K. Mondol (DIN: 08535016), aged about 57 years is holding the position of Director (Commercial) of NTPC Limited (NTPC). Shri C.K. Mondol was appointed as an Additional Director on the Board of Company w.e.f. August 14th 2020 as Nominee of NTPC and holds office up to the date of the ensuing Annual General Meeting.

The company has received a notice in writing as per Section 160 of the Companies Act, 2013, signifying intention to propose Shri C.K. Mondol as Non-Executive Director on the Board of PTC. The above appointment of Shri C.K. Mondol , as Director being liable to retire by rotation in terms of Section 152 of Companies Act, 2013 requires approval of the Members in the Annual General Meeting. Shri C.K. Mondol has confirmed that he is not disqualified from being appointed as a Director under Section 164 of the said Act and has not been debarred from appointment by any order of SEBI or any other authority.

None of the Directors or Key Managerial Personnel and their relatives except Shri C.K. Mondol is concerned or interested, financially or otherwise, in the resolution set out at Item No. 6. The Board recommends the resolution set out at Item no. 6 of the notice for your approval.

Brief resume of Shri C.K. Mondol

Shri C.K. Mondol has more than 35 years of experience as he joined NTPC as 9th Batch Executive Trainee (ET) of NTPC in 1984 and has held several key leadership positions across multiple business units. He has vast experience and comprehensive knowledge of the power sector and has worked in Power Plant and Strategic Planning Division and was also responsible for periodic review of Business Plan, Organisational Restructuring and Risk Management etc. Before his appointment as Director (Commercial), NTPC, he has also worked as RED-WR-I, RED (DBF & Hydro), ED (PP&M) and ED (Commercial) in NTPC. He is nominee Director of NTPC in PTC w.e.f. 14th August, 2020.

The Board considers that his continued association would be of immense benefit to the Company and it is desirable to continue to avail services of him as a nominee Director of NTPC. Accordingly, the Board recommends the resolution in relation of appointment of Shri C.K. Mondol as Nominee Director, for the approval of members of the Company as an Ordinary Resolution.

Item No. 7

Appointment of Shri Subhash S. Mundra (DIN: 00979731) as an Independent Director

Based on the recommendations of Nomination & Remuneration Committee, the Board of Directors have has appointed, Shri Subhash S. Mundra, aged about 66 years as an additional Director in the category of Independent Director w.e.f. 1st July, 2020.

The Company has received a notice in writing from a member under Section 160 of the Act proposing the candidature of Shri Subhash S. Mundra for the office of Director of the Company. Shri Subhash S. Mundra is not disqualified from being appointed as a Director in terms of Section 164 of the Act and has given his consent to act as a Director. The Company has received a declaration from Shri Subhash S. Mundra that he meets the criteria of independence as prescribed both under sub-section (6) of Section 149 of the Act and under



Securities And Exchange Board Of India (Listing Obligations And Disclosure Requirements) Regulations, 2015 ("LODR"). Shri S.S. Mundra does not have any shareholding in the Company.

Shri Subhash S. Mundra has confirmed that he has not been debarred from appointment by any order of SEBI or any other authority.

In the opinion of the Board and based upon the declaration of the appointee, Shri Subhash S. Mundra fulfills the conditions for his appointment as an Independent Director as specified in the Act and the LODR. Shri Subhash S. Mundra is independent of the management and possesses appropriate skills, experience and knowledge.

None of the Directors or Key Managerial Personnel and their relatives except Shri S.S. Mundra is concerned or interested, financially or otherwise, in the resolution set out at Item No. 7. The Board recommends the resolution set out at Item no. 7 of the notice for your approval.

Brief resume of Shri Subhash S. Mundra

Shri S.S. Mundra retired as Deputy Governor of Reserve Bank of India on 30th July 2017 after completing a stint of three years. Prior to that, the last position held by him was as Chairman & Managing Director of Bank of Baroda from where he superannuated in July 2014. In a banking career spanning over four decades, Shri Mundra held several important positions in banking industry. He has been appointed as an Independent Director of PTC w.e.f. 1st July, 2020.

The Board considers that his continued association would be of immense benefit of the Company and it is desirable to continue to avail services of Shri Subhash S. Mundra as an Independent Director. Accordingly, the Board recommends the resolution in relation of appointment of Shri Subhash S. Mundra as an Independent Director, for the approval of members of the Company as an Ordinary Resolution.

Item No. 8

Appointment of Smt. Preeti Saran (DIN: 08606546) as an Independent Director

Based on the recommendations of Nomination & Remuneration Committee, the Board of Directors have appointed Smt. Preeti Saran, aged about 61 years as an additional Director in the category of Independent Director w.e.f 02^{nd} August, 2020.

The Company has received a notice in writing from a member under Section 160 of the Act proposing the candidature of Smt. Preeti Saran for the office of Director of the Company. Smt. Preeti Saran is not disqualified from being appointed as a Director in terms of Section 164 of the Act and has given her consent to act as Director. The Company has received a declaration from Smt. Preeti Saran that she meets the criteria of independence as prescribed both under sub-section (6) of Section 149 of the Act and under Securities And Exchange Board Of India (Listing Obligations And Disclosure Requirements) Regulations, 2015 ("LODR"). Smt. Preeti Saran does not have any shareholding in the Company.

Smt. Preeti Saran has confirmed that she has not been debarred from appointment by any order of SEBI or any other authority.

In the opinion of the Board, Smt. Preeti Saran fulfills the conditions for her appointment as an Independent Director as specified in the Act and the LODR. Smt. Preeti Saran is independent of the management and possesses appropriate skills, experience and knowledge.

None of the Directors or Key Managerial Personnel and their relatives except Smt. Preeti Saran is concerned or interested, financially or otherwise, in the resolution set out at Item No. 8. The Board recommends the resolution set out at Item no. 8 of the notice for your approval.

Brief resume of Smt. Preeti Saran.

Smt. Preeti Saran joined the Indian Foreign Service in 1982. She has spent a career spanning 36 years as a professional diplomat, serving overseas as well as in India. She retired as Secretary (East), Ministry of External Affairs. She also served as India's Ambassador to Vietnam and the Indian Consul

General in Toronto. Her professional expertise includes relations with India's neighbourhood, the Americas, East and Southeast Asia. She has experience in multilateral work and in the Indian Council for Cultural Relations. Her other overseas assignments were at the Indian Missions in Moscow, Dhaka, Cairo and Geneva. Smt. Preeti Saran holds a B.A. (Honours) English and M.A. (English) degree from Delhi University. She has been appointed as Independent Director of PTC w.e.f. 02nd August, 2020.

The Board considers that her continued association would be of immense benefit to the Company and it is desirable to continue to avail services of Smt. Preeti Saran as an Independent Director. Accordingly, the Board recommends the resolution in relation of appointment of Smt. Preeti Saran as an Independent Director, for the approval of members of the Company as an Ordinary Resolution.

The appointment(s) of Shri Subhash S. Mundra and Smt. Preeti Saran is proposed as Independent Director(s) which have been duly recommended by the Nomination & Remuneration Committee and Board of the Company. The copy of the letter for appointment of Shri Subhash S. Mundra and Smt. Preeti Saran as Independent Directors are available for inspection on the website of the Company.

Item No. 9

Re-appointment of Dr. Ajit Kumar (DIN: 06518591) as Whole-time Director

The tenure of Dr. Ajit Kumar (aged about 61 years) as Whole time Director was expiring on 1st April, 2020. Based on the recommendation of the Nomination & Remuneration Committee, the Board decided to re-appoint him for a period of upto 7th April, 2021 i.e. upto the age of 62 years.

The Board considers that his continued association would be of immense benefit to the Company and it is desirable to continue to avail his services. Accordingly, the Board recommends the resolution in relation to re-appointment of Dr. Ajit Kumar, for the approval of members of the Company as an Ordinary Resolution. The above re-appointment of Dr. Kumar as Whole time Director requires approval of the Members in the General Meeting.

Dr. Ajit Kumar has confirmed that he has not been debarred from appointment by any order of SEBI or any other authority.

The details of fixed CTC of Dr. Ajit Kumar for FY 19-20 is mentioned in the Corporate Governance section of the Directors Report and he is also entitled for Performance Related Pay of upto 40% of fixed CTC. In addition to this, he is also entitled to PF, Gratuity, other perquisites, yearly increment, car and other benefits which are admissible to a functional Director level in line with the Remuneration Policy of the Company as amended from time to time and total remuneration shall also be subject to the applicable provisions relating to remuneration to managerial personnel as specified under the Companies Act, 2013. The details of the remuneration of Dr. Ajit Kumar and the perquisites are as follows:

Sl. No	Particulars of Remuneration for FY 19-20	₹ in Cr.
1	Gross salary (in ₹ Crores)	
	(a) (i) Salary (except PRP) as per provisions contained in section 17(1) of the Income Tax. 1961.	0.93
	(a) (ii) PRP(Performance criteria is as per policy of the company applicable to all employee's).	0.29
	(b) Value of perquisites u/s 17(2) of the Income tax Act, 1961	0.09
	(c) Profits in lieu of salary under section 17(3) of the Income Tax Act, 1961	0.00
2	Stock option	0.00
3	Sweat Equity	0.00
4	Commission	0.00
5	Others, please specify	0.05
	Total (A)	1.36



The Board on recommendations of the Nomination & Remuneration Committee of the Board of the Company shall be authorized to take decisions on total remuneration and perquisites, periodical increments/variable pay etc. of Dr. Ajit Kumar during his tenure and settle all issues relating to his remuneration.

Dr. Ajit Kumar does not have any shareholding in the Company. He is liable to retire by rotation.

None of the Directors or Key Managerial Personnel and their relatives except Dr. Ajit Kumar is concerned or interested, financially or otherwise, in the resolution(s) set out at Item no. 9. The Board recommends the resolutions set out at Item no. 9 of the notice for your approval.

Brief Profile of Dr. Ajit Kumar

Dr. Ajit Kumar aged about 61 years is B.E. (Electrical) & MBA (Finance) and has joined PTC as Director (Commercial & Operations) on 2nd April, 2015. He was working with NTPC as Executive Director (Commercial). He has long experience of more than 35 years of working in Project Design Department, Quality Assurance and Inspection. He initiated Nuclear Business in NTPC and also developed road map for renewable energy in NTPC. During his stint in Business Development, he was responsible for finalizing and signing of Project Agreements for development of 1320 MW project in Bangladesh and 500 MW project in Sri Lanka.

A profile of Dr. Ajit Kumar is also annexed to the Notice in accordance with the LODR and Secretarial Standard.

Item No. 10

Re-appointment of Dr. Rajib Kumar Mishra (DIN: 06836268) as Wholetime Director

The tenure of Dr. Rajib Kumar Mishra (aged about 57 years) as Whole time Director was expiring on 23rd Feb., 2020. Based on the recommendation of the Nomination & Remuneration Committee, the Board decided to re-appoint him for a period upto 23rd February, 2025.

The Board considers that his continued association would be of immense benefit to the Company and it is desirable to continue to avail his services. Accordingly, the Board recommends the resolution in relation to re-appointment of Dr. Rajib Kumar Mishra, for the approval of members of the Company as an Ordinary Resolution. The above re-appointment of Dr. Rajib Kumar Mishra as Whole time Director requires approval of the Members in the General Meeting.

Dr. Rajib Kumar Mishra has confirmed that he has not been debarred from appointment by any order of SEBI or any other authority.

The details of fixed CTC of Dr. Rajib Kumar Mishra for FY 19-20 is mentioned in the Corporate Governance section of the Directors Report and he is also entitled for Performance Related Pay of upto 40% of fixed CTC. In addition to this, he is also entitled to PF, Gratuity, other perquisites, yearly increment, car and other benefits which are admissible to a functional Director level in line with the Remuneration Policy of the Company as amended from time to time and total remuneration shall also be subject to the applicable provisions relating to remuneration to managerial personnel as specified under the Companies Act, 2013. The details of the remuneration of Dr. Rajib Kumar Mishra and the perquisites are as follows:

Sl. No.	Par	ticulars of Remuneration for FY 19-20	₹ in cr.						
1	Gro	Gross salary (in ₹ Crores)							
	(a)	(i) Salary (except PRP) as per provisions contained in section 17(1) of the Income Tax 1961.	0.92						
	(a) (ii)PRP(Performance criteria is as per policy of the company applicable to all employee's).								
	(b) Value of perquisites u/s 17(2) of the Income tax A 1961		0.10						
	(c)	Profits in lieu of salary under section 17(3) of the Income Tax Act, 1961	0.00						

Sl. No.	Particulars of Remuneration for FY 19-20	₹ in cr.
2	Stock option	0.00
3	Sweat Equity	0.00
4	Commission	0.00
5	Others, please specify	0.05
	Total (A)	1.36

The Board on recommendations of the Nomination & Remuneration Committee of the Board of the Company shall be authorized to take decisions on total remuneration and perquisites, periodical increments/variable pay etc. of Dr. Rajib Kumar Mishra during his tenure and settle all issues relating to his remuneration.

Dr. Rajib Kumar Mishra holds 1800 equity shares in the Company. He is liable to retire by rotation.

None of the Directors or Key Managerial Personnel and their relatives except Dr. Rajib Kumar Mishra is concerned or interested, financially or otherwise, in the resolution(s) set out at Item no. 10. The Board recommends the resolutions set out at Item no. 10 of the notice for your approval.

Brief Profile of Dr. Rajib Kumar Mishra

Dr. Rajib Kumar Mishra aged about 57 years is Ph. D (Business Admin.) from Aligarh Muslim University. He was accorded Visiting Scholar status by University of Texas, Austin in 2008 for his Post-doc research. He Graduated in Electrical Engineering from NTT, Durgapur and did his Post Graduation from NTNU, Norway under NORAD Fellowship. Dr. Rajib Kumar Mishra joined PTC Board on 24th February 2015 as Director (Marketing and Business Development). Prior to this, he has worked as Executive Director PTC since October 2011 and was responsible for Operations, Business Development, Retail & Advisory Services. Dr. Mishra played a key role in starting of PTC retail business to meet power requirements of business entity. He has professional experience of 30 years with Power grid, NTPC and PTC. Before joining PTC he has also served NTPC and POWERGRID in various capacities.

A profile of Dr. Rajib Kumar Mishra is also annexed to the Notice in accordance with the LODR and Secretarial Standard.

Item no. 1

Re-appointment of Shri Jayant Purushottam Gokhale (DIN: 00190075) as an Independent Director

In pursuant to the provisions of Section 149, 152 and other applicable provisions, if any, of the Companies Act, 2013 read with rules made thereunder, Shri Jayant Purushottam Gokhale (DIN: 00190075), aged about 64 years was re-appointed as an Independent Director, by the Board w.e.f. 16.03.2020 for a period three years, subject to approval of shareholders in General Meeting.

Shri Jayant Purushottam Gokhale is not disqualified from being appointed as a Director in terms of Section 164 of the Act and has given his consent to act as a Director. The Company has received a declaration from Shri Jayant Purushottam Gokhale that he meets the criteria of independence as prescribed both under sub-section (6) of Section 149 of the Act and under Securities and Exchange Board of India (Listing Obligations and Disclosure Requirements) Regulations, 2015 ("LODR"). In the opinion of the Board, Shri Jayant Purushottam Gokhale fulfills the conditions for his re-appointment as an Independent Director as specified in the Act and the LODR. Shri Jayant Purushottam Gokhale is independent of the management and possesses appropriate skills, experience and knowledge.

Shri Jayant Purushottam Gokhale has confirmed that he is not debarred from appointment by any order of SEBI or any other authority.

Considering the background and experience of Shri Jayant Purushottam Gokhale, the Board, based on the performance evaluation of Shri Jayant Purushottam Gokhale, the results of which are satisfactory and recommendation of Nomination and Remuneration Committee, considers that the continued



association of Shri Jayant Purushottam Gokhale would be of immense benefit to the Company and it is desirable to continue to avail his services as Independent Director.

Accordingly, the Board recommends the resolution in relation to reappointment of Shri Jayant Purushottam Gokhale as an Independent Director, for the approval of members of the Company as a Special Resolution.

None of the Directors or Key Managerial Personnel and their relatives except Shri Jayant Purushottam Gokhale is concerned or interested, financially or otherwise, in the resolution set out at Item No. 11. The Board recommends the resolution set out at Item no. 11 of the notice for your approval.

Brief Profile of Shri Jayant Purushottam Gokhale

Shri Jayant Purushottam Gokhale is a Chartered Accountant. He has vast knowledge of Finance & Accounts. He is Chairman of Audit Committee of the Company.

Item no. 12

Re-appointment of Shri Rakesh Kacker (DIN: 03620666) as an Independent Director

In pursuant to the provisions of Section 149, 152 and other applicable provisions, if any, of the Companies Act, 2013 and rules made thereunder, Shri Rakesh Kacker (DIN: 03620666), aged about 67 years was re-appointed as Independent Director, by the Board for a period three years, w.e.f. 23/03/2020 subject to approval of shareholders in General Meeting.

Shri Rakesh Kacker is not disqualified from being appointed as a Director in terms of Section 164 of the Act and has given his consent to act as a Director. The Company has received a declaration from Shri Rakesh Kacker that he meets the criteria of independence as prescribed both under sub-section (6) of Section 149 of the Act and under Securities and Exchange Board of India (Listing Obligations and Disclosure Requirements) Regulations, 2015 ("LODR"). In the opinion of the Board, Shri Rakesh Kacker fulfills the conditions for his re-appointment as an Independent Director as specified in the Act and the LODR. Shri Rakesh Kacker is independent of the management and possesses appropriate skills, experience and knowledge.

Shri Rakesh Kacker has confirmed that he is not debarred from appointment by any order of SEBI or any other authority.

Considering the background and experience of Shri. Rakesh Kacker, the Board, based on the performance evaluation of Shri Rakesh Kacker, the results of which are satisfactory and recommendation of Nomination and Remuneration Committee, considers that the continued association of Shri Rakesh Kacker would be of immense benefit to the Company and it is desirable to continue to avail his services as Independent Director.

Accordingly, the Board recommends the resolution in relation to re-appointment of Shri Rakesh Kacker as an Independent Director, for the approval of members of the Company as a Special Resolution.

None of the Directors or Key Managerial Personnel and their relatives except Shri Rakesh Kacker is concerned or interested, financially or otherwise, in the resolution set out at Item No. 12. The Board recommends the resolution set out at Item no. 12 of the notice for your approval.

Brief Profile of Shri Rakesh Kacker

Shri Rakesh Kacker is IAS (Retd.). He has vast knowledge of India Economy and Power Sector. He is Chairman of Nomination & Remuneration Committee of the Company.

Item no. 13

Re-appointment of Shri Ramesh Narain Misra (DIN: 03109225) as an Independent Director

In pursuant to the provisions of Section 149, 152 and other applicable provisions, if any, of the Companies Act, 2013, Rules made thereunder, Shri Ramesh Narain Misra (DIN: 03109225), aged about 62 years was re-appointed as Independent Director, by the Board w.e.f. 07/12/2020 for a period upto 6th December, 2024, subject to approval of shareholders in General Meeting as per the provisions of Section 149(10) of the Companies Act, 2013.

Shri Ramesh Narain Misra is not disqualified from being appointed as a Director in terms of Section 164 of the Act and has given his consent to act as a Director. The Company has received a declaration from Shri Ramesh Narain Misra that he meets the criteria of independence as prescribed both under sub-section (6) of Section 149 of the Act and under Securities and Exchange Board of India (Listing Obligations and Disclosure Requirements) Regulations, 2015 ("LODR"). In the opinion of the Board, Shri Ramesh Narain Misra fulfills the conditions for his re-appointment as an Independent Director as specified in the Act and the LODR. Shri Ramesh Narain Misra is independent of the management and possesses appropriate skills, experience and knowledge.

Shri Ramesh Narain Misra has confirmed that he not debarred from appointment by any order of SEBI or any other authority.

Considering the background and experience of Shri. Ramesh Narain Misra, the Board, based on the performance evaluation of Shri Ramesh Narain Misra, the results of which are satisfactory and recommendation of Nomination and Remuneration Committee, considers that the continued association of Shri Ramesh Narain Misra would be of immense benefit to the Company and it is desirable to continue to avail his services as Independent Director.

Accordingly, the Board recommends the resolution in relation to re-appointment of Shri Ramesh Narain Misra as an Independent Director, for the approval of members of the Company as a Special Resolution.

None of the Directors or Key Managerial Personnel and their relatives except Shri Ramesh Narain Misra is concerned or interested, financially or otherwise, in the resolution set out at Item No. 13. The Board recommends the resolution set out at Item no. 13 of the notice for your approval.

Brief Profile of Shri Ramesh Narain Misra

Shri Ramesh Narain Misra is former CMD of SJVNL. He has vast knowledge of Indian Corporate and Power Sector. He is Chairman of Risk Management Committee of the Company.

The re-appointment(s) of Shri Jayant Purushottam Gokhale, Shri Rakesh Kacker and Shri Ramesh Narain Misra is proposed as Independent Director(s) which have been duly recommended by the Nomination & Remuneration Committee and Board of the Company.

> By Order of the Board of Directors For PTC India Limited

Date: 21st September, 2020

Place: New Delhi

(Rajiv Maheshwari) Company Secretary Membership no. F-4998 Address: 2nd Floor, NBCC Tower, 15 Bhikaji Cama Place, New Delhi-110066



Details of the Directors seeking appointment/re-appointment as required under Secretarial Standards II and SEBI (Listing Obligations and Disclosure Requirements) Regulations, 2015

Name	Shri Mritunjay	Smt.	Shri C.K.	Shri Subhash	Smt. Preeti	Shri Ajit	Dr. Rajib	Shri Jayant	Shri Rakesh	Shri Ramesh
	Kumar Narayan	Parminder Chopra	Mondol	S. Mundra	Saran	Kumar	Kumar Mishra	Purushottam Gokhale	Kacker	Narin Misra
Date of birth	01-01-1970	30-04-1967	17-01-1963	18-07-1954	05-09-1958	08-04-1959	01-03-1963	09-09-1956	15-04-1953	20-11-1957
Age (in years)	50	53	57	66	61	61	57	64	67	62
DIN No.	3426753	8530587	8535016	979731	8606546	6518591	6836268	190075	3620666	3109225
Date of appointment/ re- appointment	01-10-2019	02-08-2020	14-08-2020	01-07-2020	02-08-2020	02-04-2015	24-02-2015	16-03-2017	23-03-2017	07-12-2018
Qualification	IAS & MBA (Finance), PhD Graduate from NTNU	Cost Accountant PhD (Business Admin.), Post	BE (Production Engineering), Jadavpur	Degree of Doctor of Philosophy (D.Phil.),	Ex- IFS	B.E. (Electrical)	B.E. (Electrical),	Chartered Accountant	Ex-IAS	PhD in Economics
Nationality	INDIAN	INDIAN	INDIAN	INDIAN	INDIAN	INDIAN	INDIAN	INDIAN	INDIAN	INDIAN
Experience	More than 25 years	More than 32 years	More than 35 years	More than 40 years	More than 35 years	More than 35 years	More than 35 years	More than 40 years	More than 40 years	More than 40 years
Expertise in specific functional areas	Power & Govt. Sector	Power & Finance	Power Sector	Finance & Banking	Govt. service	Power sector	Power sector	Finance Sector	Power Sector	Power sector
Date of first appointment on the Board of the Company	01-10-2019	02-08-2020	14-08-2020	01-07-2020	02-08-2020	02-04-2015	24-02-2015	16-03-2017	23-03-2017	07-12-2018
Terms and conditions of appointment or re-appointment along with details of remuneration sought to be paid	Nominee Director	Nominee Director	Nominee Director	Independent Director	Independent Director	Whole Time Director	Whole Time Director	Independent Director	Independent Director	Independent Director
Last drawn remuneration, if applicable	NA	NA	NA	NA	NA	As per Annual Report	As per Annual Report	NA	NA	NA
Details of remuneration sought to be paid	NA	NA	NA	NA	NA	As per Annual Report	As per Annual Report	NA	NA	NA
No. of Board meetings attended during the year 19-20	Details given in CG report	NA	NA	NA	NA	Details given in CG report	Details given in CG report	Details given in CG report	Details given in CG report	Details given in CG report
Name(s) of the other Companies in which Directorship held including membership/ chairman of any committee (Audit / SRC)	1. Power Finance Corporation 2. Rural Electrification Corporation Committees - NIL	1. Power Finance Corporation Limited -Member in Stakeholders Relationship and Shareholders / Investors Grievance Committee 2. Coastal Tamil Nadu Power Limited 3. Cheyyur Infra Limited. 4. PFC Consulting Ltd. 5. Bihar Mega Power Ltd. 6. Deoghar Mega Power Ltd. 7. Chhattisgarh Surguja Power Ltd. 8. Tatiya Andhra Mega Power Ltd.	1. NTPC Limited 2. Ratnagiri Gas and Power Pvt. Ltd. 3. Bangladesh India Friendship Power Co. Ltd. 4. NTPC BHEL Power Projects Pvt. Ltd.	BSE India Ltd. Member in Audit and Stakeholders Committee DSP Investment Managers Pvt. Ltd. Indiabulls Housing Finance Ltd. Airtel Payments Bank Ltd. -Chairman in Audit Autite Ratings & Ratings Ltd. Chairman in Audit Chairman in Audit Chairman in Audit Chairman in Audit -Chairman in Audit Committee Havells India Ltd. -Member in Audit Committee	CDSL	1. Teesta Urja Limited 2. Pranurja Solutions Limited 3. PTC India Financial Services Ltd.	PTC Energy Ltd.	LIC Mutual Asset Management Co. Itd. R.A. Poddar Collage of Commerce & Economics Alumni Association	1. ONGC Videsh Limited -Chairman in Audit committee 2. PTC India Financial Services Limited 3. Planetcast Media Services Limited 4. NIFTEM	1. Indraprastha Gas Limited 2. DDAG Pvt. Ltd.
Membership/ Chairmanship of Committees of PTC India Ltd.	MEMBER- NR	-	-	-	MEMBER in Risk Management Committee	-MEMBER in Risk management Committee	-MEMBER in Risk management Committee	- CHAIRMAN in Audit Committee -MEMBER in Stakeholders Relationship Committee	-CHAIRMAN in Nomination & Remuneration Committee - MEMBER in Audit Committee	-MEMBER in CSR Committee, CHAIRMAN in Risk Management Committee



Date: 21st August, 2020

Place: New Delhi

Name	Shri Mritunjay Kumar Narayan	Smt. Parminder Chopra	Shri C.K. Mondol	Shri Subhash S. Mundra	Smt. Preeti Saran	Shri Ajit Kumar	Dr. Rajib Kumar Mishra	Shri Jayant Purushottam Gokhale	Shri Rakesh Kacker	Shri Ramesh Narin Misra
Number of Shares held in the company	NIL	NIL	NIL	NIL	NIL	NIL	1800	NIL	NIL	NIL
Relationship with other directors, Manager, key managerial personnel of the Company	Not related to any Directors and Key Managerial Personnel of the Company	Not related to any Directors and Key Managerial Personnel of the Company	Not related to any Directors and Key Managerial Personnel of the Company	Not related to any Directors and Key Managerial Personnel of the Company	Not related to any Directors and Key Managerial Personnel of the Company					

By Order of the Board of Directors For PTC India Limited

(Rajiv Maheshwari)

Company Secretary Membership no. F-4998 Address: 2nd Floor, NBCC Tower, 15 Bhikaji Cama Place, New Delhi-110066



BOARD'S REPORT

Dear Members,

The Board of Directors hereby submits the report of the business and operations of your Company ('the Company' or 'PTC India Limited/PTC') along with the audited financial Statements of the Company and its subsidiaries for the financial year ended March 31, 2020.

FINANCIAL PERFORMANCE

The summarized standalone and consolidated results of your Company (along with its subsidiaries & associates) are given in the table below.

₹ in Crore

Particulars	Financial Year Ended					
	Standa	lone	Consolidated			
	31/03/2020	31/03/2019	31/03/2020	31/03/2019		
Total Income	16488.30	13627.29	18123.57	15285.25		
Profit / (Loss) before Interest, Depreciation & Tax (PBITDA) excluding OCI & after minority interest)	480.42	543.54	1845.05	2081.26		
Finance Charges	55.04	143.03	1155.29	1239.95		
Depreciation	2.85	3.03	100.47	97.08		
Provision for Income Tax (including for earlier years)	102.42	135.16	183.23	254.48		
Net Profit / (Loss) after tax (after minority interest)	320.11	262.32	406.06	489.75		
Profit / (Loss) brought forward from previous year	891.13	844.72	1194.07	1010.37		
Amount transferred to General Reserve	96.21	74.89	96.21	74.89		
Dividend paid (including dividend tax)	135.87	141.02	142.73	142.74		
Transferred to special reserve	-	-	-	-		
Transfer to impairment reserve	37.49					
Transferred to Statutory reserve	-	-	14.30	23.93		
Re-measurement of post-employment benefit obligations, net of tax	-	-	0.16	0.02		
Profit / (Loss) carried to Balance Sheet	979.16	891.13	1270.73	1194.07		
Other comprehensive income /(Loss) (after minority interest)	0.58	(12.67)	(1.02)	(34.53)		
Total comprehensive income (after minority interest)	320.69	249.65	366.53	390.75		

Note: The above statements and the financial figures given under the head 'Financial Results' are extracted from the Standalone and Consolidated Financial Statements which have been prepared in accordance with the Indian Accounting Standards (Ind-AS) as notified under Section 133 of the Companies Act, 2013, read with Companies (Indian Accounting Standards) Rules, 2015 and relevant amendment rules thereafter and other recognized accounting practices and policies, to the extent applicable.

RESULTS OF OPERATIONS AND STATE OF COMPANY'S AFFAIRS

The trading volumes were higher by 6% this year at 66,332 MUs as against 62,491 MUs during the previous year. With a turnover of ₹ 16488.30 Crores (including other income) for the year 2019-20 as against ₹ 13,627.29 Crores (including other income) in the Financial Year 2018-19, your Company has earned a Profit After Tax of ₹ 320.11 Crores as against ₹ 262.32 Crores in the previous year.

Your Company has two subsidiaries, namely PTC India Financial Services Limited (PFS) and PTC Energy Limited (PEL). The consolidated turnover (including other income) of the group is ₹ 18123.57 Crores for the Financial Year 2019-20 as against ₹ 15285.25 Crores (including other income) for the Financial Year 2018-19. The consolidated Profit after Tax of the group is ₹ 406.06 Crores for the Financial Year 2019-20 as against ₹ 489.75 Crores for the Financial Year 2018-19.

CONSOLIDATED FINANCIAL STATEMENTS

The Company adopted Indian Accounting Standard (Ind-AS) from April 1, 2016 and accordingly, the Consolidated Financial Statements have been prepared in accordance with the Accounting Standard notified under Section 133 of the Companies Act, 2013 ('Act') and the relevant rules issued thereunder read with the SEBI (Listing Obligations and Disclosure Requirements) Regulations 2015 ('Listing Regulations') and the other accounting principles generally accepted in India. The Consolidated Financial Statements form part of the Annual Report.

RESERVES

Out of the profits of the Company, a sum of $\ref{thmodel}$ 96.21 Crores has been transferred to General Reserves during the Financial Year and total reserves and surplus of the Company are $\ref{thmodel}$ 3217.18 Crores (including securities premium) as on 31st March 2020.

DIVIDEND

The Board of Directors of your Company is pleased to recommend for your consideration and approval, a dividend @ 55% for the Financial Year 2019-20 i.e. ₹ 5.50 per equity share of ₹ 10 each. The dividend, if approved, at the ensuing Annual General Meeting (AGM) will result in a cash outflow of ₹ 162.80 Crores.



The dividend will be paid to the members whose names appear in the Register of Members as on a record date and in respect of shares held in dematerialized form, whose names are furnished by National Securities Depositories Limited (NSDL) and Central Depository (India) Limited (CDSL) as beneficial owners as on the record date.

NET WORTH AND EARNINGS PER SHARE (EPS) ON A STANDALONE BASIS

As on 31st March 2020, net worth of your Company was ₹ 3513.19 Crores as compared to ₹ 3328.37 Crores for the previous Financial Year thereby registering a growth of 6 %.

EPS of the Company for the year ended 31st March 2020 stands at ₹ 10.81 in comparison to ₹ 8.86 for the Financial Year ended 31st March 2019.

MATERIAL CHANGES AND COMMITMENTS, IF ANY, AFFECTING THE FINANCIAL POSITION OF THE COMPANY

There have been no material changes and commitments affecting the financial position of the Company which have occurred from the end of the Financial Year of the Company to which the financial statement relates i.e. 31st March 2020 till the date of this report.

CHANGE IN THE NATURE OF BUSINESS, IF ANY

There is no change in the nature of business of your Company during the year under review.

CHANGES IN CAPITAL STRUCTURE

During the period under review, no change has taken place with regard to capital structure of the Company.

As on 31st March 2020, PTC has an Authorized Share Capital of ₹750,00,000,000 and paid-up share capital of ₹296,00,83,210 divided into 29,60,08,321 equity shares of ₹10 each. The equity shares of your Company are listed on the 'BSE Limited' (BSE) and 'National Stock Exchange of India Ltd.' (NSE). The promoters i.e. NTPC Ltd. (NTPC), Power Grid Corporation of India Ltd. (POWERGRID), Power Finance Corporation Ltd. (PFC) and NHPC Ltd. (NHPC) individually hold 4.05% each or 16.20% collectively of the paid-up and subscribed equity share capital of your Company and the balance of 83.80% of the paid-up and subscribed equity share capital of your Company is held by Power Sector Entities, Financial Institutions, Life Insurance Corporation of India, other Insurance Companies, Banking Institutions, Corporations, Investment Companies, Foreign Institutional Investors, Private Utilities and others including public at large.

HOLDING, SUBSIDIARIES, ASSOCIATES AND JOINT VENTURES

Pursuant to sub-section (3) of section 129 of the Companies Act, 2013 ("the Act"), the statement containing the salient features of the financial statement of a company's subsidiaries, associates and joint ventures given in Form AOC-1 is annexed to this report at **Annexure 1**. There has been no material change in the nature of the business of the subsidiaries and no company other than the specified ones under AOC-1 has ceased to be/became Subsidiary/ Associate of the Company.

Holding Company

The Company does not have any holding company.

Subsidiary Companies

PTC India Financial Services Limited

PTC India Financial Services Limited (PFS) is a subsidiary of your Company wherein PTC holds a 64.99% stake and invested ₹ 754.77 Crores. PFS is listed on NSE & BSE and has been classified as an Infrastructure Finance Company

(IFC) by the Reserve Bank of India. PFS recorded revenue of ₹ 1369.71 Crores during FY 20 which is up by 2.48% as compared to last year's revenue of Rs 1,336.51 Crores. Interest income for the FY20 has increased to ₹ 1324.26 Crores as against previous year's ₹ 1,285.17 Crores. The profit before tax and profit after tax for FY20 stood at Rs 172.04 Crores and ₹ 110.00 Crores respectively. Earnings per share for FY20 stood at ₹ 1.71 per share.

PTC Energy Limited (PEL)

PEL is a wholly owned subsidiary of your Company wherein PTC holds a 100% stake and has invested ₹ 654.11 Crores. PEL has recorded revenue from operations of ₹ 304.63 Crores during FY 20 as compared to last year's revenue of ₹ 331.47 Crores. The profit before tax and profit after tax for FY20 stood at ₹ 28.15 Crores and ₹ 9.39 Crores respectively.

The Policy for Determining Material Subsidiaries as approved by the Board is available on the company's website at the link: https://ptcindia.com/wp-content/uploads/2019/07/Policy-on-Determining-Material-Subsidiaries.pdf

Investment in other companies (Amount released up to 31st March 2020)

- Your Company has invested ₹ 150 Crores in Athena Energy Ventures
 Private Limited (AEVPL). Since the projects of this Investee Company
 could not be commissioned in time and considering other related factors
 and fair value, PTC has made a reduction of ₹ 149.97 Crores towards the
 investment
- Your Company had made an investment of ₹ 37.55 Crores in Krishna Godavari Power Utilities Limited. However, due to slow progress and other issues, provision was made for entire amount of ₹ 37.55 Crores during FY 2015-16.
- Teesta Urja Limited (TUL) has implemented a project of 1200 MW Teesta III Hydro Electric Project and the company initially invested a sum of ₹ 224.33 Crores in equity of TUL. The Company had divested part of its long-term investment in TUL so that Govt. of Sikkim could acquire 51% against its present holding of 26%. This disinvestment had been of 4, 39, 62,777 shares which reduced the shareholding of PTC to around 6.89%. Majority stake of TUL is held by Govt. of Sikkim (GoS) and the shareholding of PTC in TUL is now 6.89%. As on 31/03/2020, the Company has carried out fair valuation of investment in TUL and the same stood as ₹ 191.57 Crores as against ₹ 190.85 Crores of previous year.
- Your Company has equity in M/s. Chenab Valley Power Projects Private Limited (CVPPPL) with NHPC and JKSPDC and as of now PTC has released ₹ 4 Crores.
- Your Company has made an equity investment of ₹ 12.50 Crores during the FY20 in a new entity i.e. Pranurja Solutions Limited with other equity partners i.e. BSE investments Limited and ICICI Bank for development of a new Power Exchange subject to the regulatory approvals.

RELATED PARTY TRANSACTIONS

All contracts/ arrangements/ transactions entered by the Company during the financial year with related parties were in the ordinary course of business and on an arm's length basis and do not attract the provisions of Section 188 of the Companies Act, 2013. During the year, the Company had not entered into any contract/ arrangement/ transaction with related parties which could be considered material in accordance with the policy of the company on materiality of related party transactions.

The Policy on Materiality of Related Party Transactions and Dealing with Related Party Transactions as approved by the Board is available on the company's website at the link $\frac{https://ptcindia.com/wp-content/uploads/2019/07/Policy-on-materiality-of-Related-Party-Transactions-and-also-on-dealing-with-Related-Party-Transactions.pdf$



DIRECTORS' RESPONSIBILITY STATEMENT

Pursuant to the requirements of clause (c) of sub-section (3) of Section 134 of the Companies Act, 2013, the Board of Directors of your Company confirms that:

- In the preparation of the annual accounts for the year ended March 31, 2020, the applicable accounting standards have been followed and there are no material departures from the same;
- b. The Directors have selected such accounting policies and applied them consistently and made judgments and estimates that are reasonable and prudent so as to give a true and fair view of the state of affairs of the company as at March 31, 2020 and of the profit of the company for the year ended on that date;
- c. The Directors had taken proper and sufficient care for the maintenance of adequate accounting records in accordance with the provisions of the Companies Act, 2013 for safeguarding the assets of the company and for preventing and detecting fraud and other irregularities;
- The Directors had prepared the annual accounts of the Company on a going concern basis;
- The Directors had laid down the internal financial controls to be followed by the Company and that such internal financial controls are adequate and were operating effectively;
- f. The Directors had devised proper systems to ensure compliance with the provisions of all applicable laws and that such systems were adequate and operating effectively.

INTERNAL FINANCIAL CONTROLS

The Company has in place adequate internal financial controls with reference to financial statements. The Board has adopted the policies and procedures for ensuring the orderly and efficient conduct of its business, including adherence to the Company's policies, safeguarding of its assets, the prevention of and detection of fraud and errors, the accuracy & completeness of the accounting records and the timely preparation of reliable financial disclosures.

The Company had appointed M/s. Grant Thornton for the above purpose.

APPOINTMENT/ RE-APPOINTMENT OF DIRECTORS AND KEY MANAGERIAL PERSONNEL AND RESIGNATIONS/ COMPLETION OF TENURES BY THE DIRECTORS AND KEY MANAGERIAL PERSONNEL

The full details are available in the Corporate Governance section of the Report. As per the provisions of the Companies Act, Shri Ajit Kumar, Director would retire by rotation at the ensuing Annual General Meeting and being eligible have offered himself for re-appointment. The Board recommends their re-appointment.

DETAILS OF BOARD MEETINGS

The details of Board meetings are mentioned in Corporate Governance Report as annexed with this report. The intervening gap between any two meetings was within the period prescribed by the Act and Listing Regulations.

For further details in respect of Composition, number and attendance of each director in various Committees of Board as required in accordance with Secretarial Standard-1 on Board Meetings and Listing Regulations, please refer to the Corporate Governance Report of this Annual Report.

COMMITTEES OF THE BOARD

As on March 31, 2020, the Board had all Statutory Committees i.e. the Audit Committee, the Nomination & Remuneration Committee, the Corporate Social Responsibility Committee, the Stakeholders Relationship Committee and other Committees of Group of Directors formed from time to time for specific purposes. The full details are available in the Corporate Governance Report.

AUDIT COMMITTEE

The Company has duly constituted an Audit Committee, whose detailed composition and powers are provided in the Corporate Governance Report. There were no recommendations of the Audit Committee which have not been accepted by the Board during the financial year.

DECLARATION BY INDEPENDENT DIRECTORS

The Company has received necessary declaration from each independent director under Section 149(7) of the Act, that he/she meets the criteria of independence laid down in Section 149(6) of the Act and Regulation 25 of the Listing Regulation. The Independent Directors have also confirmed that they have complied with the Company's code of conduct for Directors and Senior Management Personnel.

All the Independent Directors of the Company have registered themselves in the data bank maintained with the Indian Institute of Corporate Affairs, Manesar ('IICA'). In terms of Section 150 of the Act read with Rule 6(4) of the Companies (Appointment & Qualification of Directors) Rules, 2014, the Independent Directors are required to undertake online proficiency self-assessment test conducted by the IICA within a period of one (1) year from the date of inclusion of their names in the data bank. The Independent Directors, whosoever is required, shall undertake the said proficiency test.

In the opinion of the Board all independent directors possess strong sense of integrity and having requisite experience, qualification and expertise. For further details, please refer Corporate Governance report.

FAMILIARIZATION PROGRAM FOR INDEPENDENT DIRECTORS

The Familiarization Programme Module for Independent Directors is put up on the website of the Company at the link: https://ptcindia.com/wp-content/uploads/2019/07/FAMILIARISATION-PROGRAMME-MODULE.pdf

BOARD EVALUATION

The performance evaluation process and related tools are reviewed by the "Nomination & Remuneration Committee" on a need basis, and the Committee may periodically seek independent external advice in relation to the process. The Committee may amend the Policy, if required, to ascertain its appropriateness as per the needs of the Company from time to time.

The Company has devised a Policy for performance evaluation of Independent Directors, Board, Committees and other individual directors, which includes criteria for performance evaluation of the non-executive and executive directors. The overall effectiveness of the Board is measured on the basis of the ratings obtained by each Director and accordingly the Board decides the Appointments, Re-appointments and Removal of the non-performing Directors of the Company. On the basis of Policy for Performance Evaluation of Independent Directors, a process of evaluation is being followed by the Board for its own performance and that of its Committees and individual Directors.

Board members had submitted their response for evaluating the entire Board, respective committees of which they are members and of their peer Board members, including Chairman of the Board.

The Independent Directors had a separate meeting held on 30/10/2019. No Directors other than Independent Directors had attended this meeting. Independent Directors discussed inter-alia the performance of Non-Independent Directors and Board as a whole and the performance of the Chairman of the Company after taking into consideration the views of Executive and Non-Executive Directors.

The performance evaluation of all the Independent Directors have been done by the entire Board, excluding the Director being evaluated. On the basis of performance evaluation done by the Board, it shall be determined whether to extend or continue their term of appointment, whenever the respective term expires.

The Directors expressed their satisfaction with the evaluation process.



REMUNERATION POLICY

Your Company has in place a policy known as 'Nomination & Remuneration Policy' for selection and appointment of Directors, Senior Management and their remuneration. The Policy includes criteria for determining qualification, positive attributes & independence. The Company aspires to pay performance linked remuneration to its WTDs/CMD. It is ensured that the remuneration is determined in a way that there exists a fine balance between fixed and variable pay. The Policy of the Company on Nomination and Remuneration & Board Diversity is also placed on the website of the Company i.e. www.ptcindia.com and is also annexed to this report at **Annexure 2.**

VIGIL MECHANISM/WHISTLE BLOWER POLICY

Your Company believes in the conduct of the affairs of its constituents in a fair and transparent manner by adopting highest standards of professionalism, honesty, integrity and ethical behavior. In compliance with requirements of Act & Listing Regulations, the Company has established a mechanism under its Whistle Blower Policy for employees to report to the management instances of unethical behavior, actual or suspected, fraud or violation of the Company's code of conduct or ethics policy. Whistleblowing is the confidential disclosure by an individual of any concern encountered in the workplace relating to a perceived wrongdoing. The policy has been framed to enforce controls so as to provide a system of detection, reporting, prevention and appropriate dealing of issues relating to fraud, unethical behavior etc. The policy provides for adequate safeguards against victimization of director(s) / employee(s) who avail of the mechanism and also provides for direct access to the Chairman of the Audit Committee in exceptional cases. During the year under review, no complaints were received by the Board or Audit Committee.

The whistle blower policy of the Company is available at the link https://ptcindia.com/wp-content/uploads/2019/07/Whistle-Blower-Policy.pdf

CORPORATE SOCIAL RESPONSIBILITY

As a responsible corporate citizen, PTC India Limited (PTC) is committed to ensure its contribution to the welfare of the communities in the society where it operates, through its various Corporate Social Responsibility ("CSR") initiatives

The objective of PTC's CSR Policy is to consistently pursue the concept of integrated development of the society in an economically, socially and environmentally sustainable manner and at the same time recognize the interests of all its stakeholders.

To attain its CSR objectives in a professional and integrated manner, PTC shall undertake the CSR activities as specified under the Act.

As on March 31, 2020 the composition of the CSR Committee consists of Smt. Bharti Prasad, Independent Director, Shri Devendra Swaroop Saksena, Independent Director, Shri Ramesh Narain Misra, Independent Director, and Shri Deepak Amitabh, CMD.

The CSR Policy is available at the link: https://ptcindia.com/wp-content/uploads/2019/07/corporate-social-responsibility-policy.pdf and the policy is annexed with this report at **Annexure 3**.

Further, the Annual Report on CSR Activities/ Initiatives is annexed with this report at Annexure 4.

RISK MANAGEMENT POLICY

Your Company has developed and implemented a risk management framework that includes the identification of elements of risk which in the opinion of the Board may threaten the existence of the Company. A group Risk Management Policy has been approved. The main objective of this policy is to ensure sustainable business growth with stability and to promote a proactive approach in evaluating, resolving and reporting risks associated with the business. In order to achieve the key objective, the policy establishes a structured and disciplined approach to Risk Management, including the development of a Risk Matrix for each business. Tools like the Risk Matrix will guide decisions on risk related issues. Shri Rajiv Malhotra is the Group Chief Risk Officer (CRO).

BUSINESS RESPONSIBILITY REPORT

As stipulated under the Listing Regulations, the Business Responsibility Report, describing the initiatives taken by the Company from environmental, social and governance perspective forms part of this Annual Report.

PARTICULARS OF LOANS, GUARANTEES OR INVESTMENT U/S 186

Loans, guarantees and investments covered under Section 186 of the Companies Act, 2013 form part of the notes to the financial statements (Standalone) provided in this Annual Report.

EXTRACT OF ANNUAL RETURN

Pursuant to section 92(3) of the Companies Act, 2013 ('the Act') and rule 12(1) of the Companies (Management and Administration) Rules, 2014, extract of annual return in Form MGT-9 is Annexed with this report at **Annexure 5**.

STATUTORY AUDITORS

M/s K.G. Somani & Co., Chartered Accountants, were appointed as Statutory Auditors of your Company in the 17th Annual General Meeting of the Company for a period of five years till conclusion of 22nd Annual General Meeting of the Company subject to the annual ratification in every Annual General Meeting. Now as per the Companies (Amendment) Act, 2017, the provisions of ratification of appointment of Statutory Auditors have been done away with and there is no requirement of ratification till the expiry of the term of the Statutory Auditors.

The Statutory Auditors have audited the Accounts of the Company for the financial year ended 31st March 2020 and the same is being placed before members at the ensuing Annual General Meeting for their approval.

The Auditors' Report for FY 2019-20 does not contain any qualification, reservation or adverse remark. The Auditors' Report is enclosed with the financial statements in this Annual Report.

During the period under review, no incident of fraud was reported by the Statutory Auditors pursuant to Section143(12) of the Companies Act 2013.

INTERNAL AUDITORS

M/s. Ravi Rajan & Co., the existing Internal Auditors has been appointed as the Internal Auditor for FY 2020-21. Reports for the year were submitted to the Audit Committee & Board.

COST AUDITORS

Cost audit is not applicable to the Company.

SECRETARIAL AUDITORS

As required under Section 204 of the Companies Act, 2013 and Rules made there under, the Board has appointed M/s. Agarwal S. Associates, Practicing Company Secretaries as secretarial auditor of the Company for the financial year 2019-20.

The Secretarial Audit Report for FY 2019-20 does not contain any qualification, reservation or adverse remark The Secretarial Audit Report is annexed to the Board's Report at **Annexure 6**.

Further, the Secretarial Audit Report of PTC Energy Limited, material subsidiary, is annexed to Board's report at **Annexure 7**.

Your Board hereby affirms that it gives immense importance to the Corporate Governance norms issued by the SEBI in the Listing Regulations and always endeavors to achieve the highest standard of Governance in the Company. PTC India has complied with all the provisions of Corporate Governance norms.

HUMAN RESOURCES

In any service industry, employees form the core of an organization. The management of your organization understands the importance of its core resource and invests a significant portion of its time in engaging, developing and retention of employees. Your Company is committed to and has always



maintained gender diversity & equality in the oorganization. The employee engagement platform is framed on the objective of inclusiveness. The company encourages participation of employees in social activities and to provide healthy work environment wherein every employee can develop his/her own strengths and deliver expertise to achieve the overall objective of the organization.

<u>Industrial relations</u> - Healthy, cordial, and harmonious industrial relations are being maintained at all times and all levels by your Company.

CORPORATE GOVERNANCE

A separate report on corporate governance, along with a certificate from the Practicing Company Secretary regarding the compliance of conditions of corporate governance norms as stipulated under Listing Regulations is annexed and forms part of the Annual Report.

MANAGEMENT DISCUSSION AND ANALYSIS REPORT

Management Discussion and Analysis on matters related to the business performance as stipulated in the SEBI (LODR) Regulations, 2015 is given as a separate section in the Annual Report.

DOMESTIC POWER TRADING

Your Company has completed another significant year of its operations. In this financial year 2019-20, PTC as an Aggregator has successfully implemented the Pilot Scheme-I for Medium Term Procurement introduced by Ministry of Power, and the entire 1900 MW of Agreements are operationalized under the Scheme and power supply has commenced to the respective Distribution utilities (Discoms) as per the Agreements. 1050 MW inter-state trading of Pilot 1 wind energy portfolio of PTC power purchase/sale agreements (PPA/PSA) has been executed and approved by State Electricity Regulatory Commission (SERC). PTC has been appointed as an aggregator for the 2500 MW Pilot Scheme-II. In this financial year, the company has maintained its leadership position in the industry by registering growth in trading volumes w.r.t. previous year despite several changes in the market. Volumes of the Company have grown by maintaining continuous interactions with customers, providing innovative solutions and managing the key power portfolios of some states. Your Company remains the front runner in the power trading market.

PTC achieved the highest trading volume of 66,322 MUs during 2019-20 against the previous year's volume of 62,491 MUs with an annualized growth of around 6 %. PTC achieved short-term trading volume of 29,353 MUs (Previous year 34,651 MUs) during 2019-20.. Further, PTC has achieved long & medium-term trading volumes 36,966 MUs (Pervious year 27,825 MUs) during 2019-20 with a growth of around 32.85 % over the previous year. PTC managed to retain its leadership position in terms of the overall trading volumes in the power trading market.

PTC's volume on power exchanges during 2019-20 reached 22,618 MUs against the previous year figure of 21,373 MUs which has seen an increase of around 5.83~% over the previous year.

PTC had sustained its presence in the portfolio management of power business for the utilities segment under various arrangements with Government of Himachal Pradesh, New Delhi Municipal Council, Jammu & Kashmir State Power Development Corporation Limited and other utilities. The arrangements mandate PTC for sale / purchase of power for the respective utilities under bilateral, power exchanges and banking arrangements. PTC has also successfully ventured into the role of a holistic solution provider by assisting utilities in their day to day demand- supply assessment, price forecasting, market assessment and optimizing the overall power portfolio of the state.

Long Term Agreements for Purchase of power

(A) COMMISSIONED PROJECTS

 Power Projects commissioned before FY 2019-20: The existing Long-term arrangements where power supply commenced before FY 2019-20: 4701 MW;

- Power Projects commissioned during FY 2019-20: The Longterm arrangements where power supply commenced during FY 2019-20: 371 MW;
- iii. Power Projects expected to be commissioned in FY 2020-21: Pipeline of projects with long term arrangements which would be commence power supply in FY 2020-21: 250 MW.

(B) POWER PURCHASE AGREEMENTS

PTC has in its portfolio Long-term Power Purchase Agreements (PPAs) with the generators for a cumulative capacity of about 9953 MW for further sale of power to Discoms which includes Cross-Border power trade and most of them are already tied-up. The projects are based on domestic coal, imported coal, gas, hydro and renewable energy resources.

(C) AGREEMENTS FOR SALE OF POWER

PTC has been selected as an aggregator by the PFC Consulting (Nodal Agency) under the 2500 MW Pilot Scheme-II of Central Government for procurement of power by Distribution Licensees (Discoms) from coal based thermal power plants for a period of three (3) years under Mediumterm. Subsequently, Nodal Agency had conducted the competitive bidding process under the Pilot Scheme-II on 07.02.2020 and twelve generators for the entire 2500 MW capacity have been declared as successful bidders. PTC as an aggregator would sign the Agreements for Procurement of Power with successful bidders and back to back Power Supply Agreements with the Distribution Licensees and commencement of power supply is likely during the FY 2020-21.

PTC has executed PPAs with Generators and PSAs with the Distribution Utilities for a total quantum of 1900 MW under the Medium-term Pilot Scheme-I of the Central Government and wherein power supply for the entire 1900 MW has commenced in FY 2019-20.

PTC has also executed the PPAs with Generators and PSAs with seven Distribution Utilities in FY 2017-18 for a total quantum of 1049.9 MW under the Ministry of New Renewable Energy scheme for 1000 MW ISTS connected wind power projects. Under the scheme, a total capacity of 1000 MW has been commissioned and supply started in FY 2019-20 and the balance 50 MW capacity is expected to be commissioned in FY 2020-21.

CROSS BORDER POWER TRADE

Cross-border trade with Bhutan witnessed a volume of 5937.711 MUs for FY 2019-20. Also, Trade with Nepal witnessed a volume of 126.941 MUs.

Government of India has designated PTC as the nodal agency for import of power from the 720 MW Mangdechhu Hydroelectric Project located in Bhutan.

Mangdechhu HEP got commissioned in FY 2019-20. PTC has signed a Power Purchase Agreement (PPA) for purchase of 720 MW power from Mangdechhu HEP for a period of 35 years. The PPA was signed in Thimphu on 15th August 2019 by Shri Deepak Amitabh, CMD, PTC and Dasho Chhewang Rinzin, MD, Druk Green Power Corporation Limited (DGPC) in the presence of Shri Loknath Sharma, Hon'ble Minister of Economic Affairs, Royal Government of Bhutan (RGoB) and other dignitaries from the Indian Embassy and RGoB. Hon'ble Prime Minister of India inaugurated the Mangdechhu HEP on 17th August 2019 and the PPA signed between PTC and DGPC was exchanged between the Ambassadors of the two countries in the august presence of both the Hon'ble PMs. MoP, GoI has allocated power from the project to the states of Assam, Bihar, Orissa and West Bengal. Accordingly, Power Sale Agreements were signed between PTC and the Beneficiary states on 30th August 2019 in Kolkata.

PTC has supplied a total of 965.624 MUs in FY 2019-20 to BPDB under both Medium-term contract and Long-term contract for 200 MW capacity. Crossborder transactions remain a vital part of our portfolio and we expect an increase in volumes in the next year also.



CONSERVATION OF ENERGY, TECHNOLOGY ABSORPTION AND FOREIGN EXCHANGE EARNINGS/OUTGO

The particulars relating to conservation of energy, technology absorption, are not applicable.

FOREIGN EXCHANGE EARNINGS AND OUTGO

During the year, the total foreign exchange used was ₹ 2.04 Crores (Exp.) and the total foreign exchange earned was ₹ 486.62 Crores.

PARTICULARS OF EMPLOYEES

The information required pursuant to Section 197 read with Rule 5(1) and Rule 5(2) of the Companies (Appointment and Remuneration of Managerial Personnel) Rules, 2014 in respect of employees of the Company is attached to the Directors' Report at **Annexure 8**.

SEXUAL HARASSMENT OF WOMEN AT WORKPLACE (PREVENTION, PROHIBITION & REDRESSAL), ACT 2013

Your Company has in place a Prevention of Sexual Harassment Policy in line with the requirements of the Sexual Harassment of Women at Workplace (Prevention, Prohibition & Redressal) Act, 2013. This policy may be accessed on the Company's website i.e. www.ptcindia.com.

Internal Complaints Committee has been set up to redress complaints received regarding sexual harassment. All employees (permanent, Contractual, temporary, trainees) are covered under this policy. The Company has not received any sexual harassment complaints during the year 19-20.

OTHER DISCLOSURES

i) SIGNIFICANT AND MATERIAL ORDERS PASSED BY THE REGULATORS OR COURTS

No significant or material orders were passed during the year under review by the Regulators or Courts or Tribunals which impact the going concern status and Company's operations in future.

ii) TRANSFER OF AMOUNTS TO INVESTOR EDUCATION AND PROTECTION FUND (IEPF)

Pursuant to the provisions of the Investor Education and Protection Fund Authority (Accounting, Audit, Transfer and Refund) Rules, 2016, the Company has already filed the necessary form and uploaded the details of unpaid and unclaimed amounts lying with the Company, as on the date of last AGM, with the Ministry of Corporate Affairs. During the period under review, the Company has transferred dividend of ₹ 1,466,954/- which were unclaimed for seven years or more and lying in 'unpaid/ unclaimed dividend A/c' for such period to IEPF account. Further, 13,222 equity shares, in respect of which said unclaimed dividend has been transferred to the IEPF account, have also been transferred to the IEPF account.

iii) DEPOSITS

Your Company has not accepted any deposits from public in terms of provisions of Companies Act, 2013. Thus, no disclosure is required relating to deposits under Chapter V of Companies Act, 2013.

iv) COMPLIANCE WITH SECRETARIAL STANDARD ON BOARD AND GENERAL MEETINGS

During the period under review, the Company has complied with the Secretarial Standards 1 & 2 as issued by the Institute of Company Secretaries of India.

GENERAL

Your Directors state that no disclosure or reporting is required in respect of the following items as there were no transactions on these items during the year under review:

- Issue of equity shares with differential rights as to dividend, voting or otherwise.
- Issue of shares (including sweat equity shares) to employees of the Company under any scheme.
- Neither Managing Director nor the Whole-time Directors of the Company receive any remuneration or commission from any of its subsidiaries.

CAUTIONARY STATEMENT

Statements in this "Director's Report" & "Management Discussion and Analysis" describing the Company's objectives, projections, estimates, expectations or predictions may be forward looking statements within the meaning of applicable securities laws and regulations. Actual results could differ materially from those expressed or implied. Important factors that could make a difference to the Company's operations including raw material/ fuel availability and its prices, cyclical demand and pricing in the Company's principal markets, changes in the Government regulations, tax regimes, economic developments within India and the Countries in which the Company conducts business and other ancillary factors.

APPRECIATION AND ACKNOWLEDGEMENT

The directors take this opportunity to express their deep sense of gratitude to the Promoters, Shareholders, Central and State Governments and their departments, Regulators, Central Electricity Authority, banks and the local authorities for their continued guidance and support.

Your directors would also like to record its appreciation for the support and cooperation your Company has been receiving from its clients and everyone associated with the Company.

Your directors place on record their sincere appreciation to the employees at all levels for their hard work, dedication and commitment. The enthusiasm and unstinting efforts of the employees have enabled the Company to remain as an industry leader.

And to you, our shareholders, we are deeply grateful for the confidence and faith that you have always reposed in us.

For and on behalf of the Board

Sd/-(Deepak Amitabh) (Chairman & Managing Director) DIN: 01061535

Date: 11th August, 2020 Place: New Delhi.



Annexure 1

FORM NO. AOC-1 (ANNUAL PERFORMANCE OF SUBSIDIARIES)

(Pursuant to first provision of sub-section (3) of section 129 of the Companies Act, 2013 read with Rule 5 of the Companies (Accounts) Rules, 2014)

Part "A": Subsidiaries

Nan	ne of the Subsidiary Company (Financial Period ended at March 31, 2020)	PTC India Financial Services Limited	PTC Energy Limited
1.	Reporting period for the subsidiary concerned, if different from the holding company's reporting period	NA	NA
2.	Reporting currency and Exchange rate as on the last date of the relevant Financial year in the case of foreign subsidiaries.	NA	NA
3.	Share capital	642.28	654.12
4.	Reserves & surplus	1472.54	54.97
5.	Total assets	11641.84	2214.80
6.	Total Liabilities	11641.84	2214.80
7.	Investments (net of provision)	355.68	-
8.	Turnover	1364.25	304.63
9.	Profit before taxation	172.04	28.15
10.	Provision for taxation	62.04	18.77
11.	Profit after taxation	110.004	9.39
12.	Proposed Dividend	28.90	-
13.	% of shareholding	64.99%	100%

- Names of subsidiaries which are yet to commence operations- NIL
- Names of subsidiaries which have been liquidated or sold during the year. NIL

Part "B": ASSOCIATES AND JOINT VENTURES

(Statement pursuant to Section 129(3) of the Companies Act, 2013 related to Associate Companies and Joint Ventures)

Name of Associates/Joint Ventures	Krishna Godavari Power Utilities	Pranurja Solutions	RS India Wind Energy	Varam Bio Energy Pvt.	RS India Global Energy
	Limited#	Limited	Limited#	Limited#	Limited#
Latest audited Balance Sheet Date	Not Available	31/03/2020	Not Available	Not Available	Not Available
2. Date on which the Associates or Joint Ventures was associated or acquired		FY 19-20			
3. Shares of Associates /Joint Ventures held by the company on the year end					
No.	3,75,48,700	124999000	6,11,21,415	43,90,000	2,34,02,542
Amount of Investment in Associates/Joint Ventures (₹ in Crores)	37.55	12.50	61.12	4.39	23.40
Extent of Holding %	49%	49.02%	37%	26%	48%
4. Description of how there is significant influence	Note A	Note A	Note A	Note A	Note A
5. Reason why the associate/joint venture is not consolidated	Note B		Note B	Note B	Note B
6. Net worth attributable to shareholding as per the latest audited Balance Sheet		NA	Not Available	Not Available	Not Available
7. Profit / (Loss) for the year	Not Available	12.46	Not Available	Not Available	Not Available
i. Considered in Consolidation					
ii. Not Considered in Consolidation					

- Names of associates or joint ventures which are yet to commence operations.
- 2. Names of associates or joint ventures which have been liquidated or sold during the year- NIL

Note A: There is significant influence due to holding more than 20% share capital.

Note B: The Audited Accounts were not made available by associate companies.

For and on behalf of the Board PTC India Limited

Sd/-

(Rajiv Maheshwari) Company Secretary

(Deepak Amitabh)

Sd/-

Chairman & Managing Director

DIN: 01061535

Place: New Delhi Date: 11th August, 2020

[#]Company has made full provisions for investment in the associate company.



Annexure-2

"NOMINATION AND REMUNERATION & BOARD DIVERSITY POLICY" Legal Framework

As per the requirements of Companies Act 2013, the Board of Directors of PTC India Limited ("Company") has constituted a Nomination and Remuneration Committee. The Committee's role is to be supported by a policy for nomination of Directors and Senior Management Personnel including Key Managerial Personnel as also for remuneration of Directors, Key Managerial Personnel (KMP), Senior Management Personnel and other Employees. Further, a policy on Board Diversity is also to be adopted.

Definitions

For the purpose of this Policy:

- 'Act' shall mean the Companies Act, 2013;
- 'Board' shall mean the Board of Directors of PTC India Limited (PTC);
- · 'Committee' shall mean the Nomination and Remuneration committee of the Company, constituted and re constituted by the Board from time to time;
- 'Company' shall mean PTC India Limited (PTC);
- 'Directors' shall mean the directors of the Company;
- 'Independent Director' shall mean a director referred to in Section 149 (6) of the Companies Act, 2013 and under the Listing Agreement with the Stock Exchanges;
- 'Other employees' means, all the employees other than the Directors, KMPs and the Senior Management Personnel.'
- "Key Managerial Personnel" or KMP means key managerial personnel as defined under the Companies Act, 2013 & includes:
 - i. Managing Director, or Chief Executive Officer or Manager and in their absence, a Whole-Time Director;
 - ii. Company Secretary; and
 - iii. Chief Financial Officer
 - iv. Such other officer as may be prescribed
- 'Senior Management Personnel' means personnel of the company who are members of its core management team excluding Board of Directors, and
 comprises of all members of management who are in the grade that is one level below the WTD
- 'Nomination & Remuneration Committee' means "Nomination & Remuneration Committee" constituted by the Board of Directors of the Company
 from time to time under the provisions of the Companies Act 2013 and the Listing Agreement with the Stock Exchanges.

OBJECTIVE & PURPOSE

The Nomination & Remuneration Committee and this Policy shall be in compliance with Section 178 of the Companies Act, 2013 read with applicable rules thereto and Clause 49 of the Listing Agreement. The objective and purpose of the Committee would be as follows:

- To guide and assist the Board in laying down criteria and terms and conditions with regard to identifying persons who are qualified to become Directors (Whole-time and Independent) and persons who may he appointed in Senior Management and Key Managerial positions and to determine their remuneration through a remuneration policy.
- The Company has a adopted a remuneration policy which provides for Performance Related Pay (PRP), a reward linked directly to efforts, performance, dedication and achievement relating to the Company's operations. Apart from the PRP, the annual increases in remuneration have a component of Merit Increase, which is also linked to performance of an individual. This policy provides the Committee with an overall framework for governance of the remuneration policy of the Company.
- To retain, motivate and promote talent and to ensure long term sustainability for retention of talented managerial persons and create competitive advantage for the Company.
- To guide and assist the Board in laying down ESOP Compensation policy in terms of SEBI Guidelines, as and when decided.
- To guide and assist the Board in clarifying any matter relating to remuneration.

CONSTITUTION

- The Board has determined the membership of the Nomination and Remuneration Committee (hereinafter "the Committee").
- The Committee shall elect its Chairman who will be an Independent Director.

NOMINATION & REMOVAL CRITERIA

- 1 Appointment criteria and qualifications:
- 1.1 The Committee shall identify and ascertain the criteria like integrity, expertise and experience and qualifications for appointment to the positions of Director, KMP and Senior Management.



- 1.2 A potential candidate being considered for appointment to a position should possess adequate qualification, expertise and experience for the position. The Committee shall review qualifications, expertise and experience commensurate to the requirement for the positions. The Committee will insist on the highest standards of ethical and moral qualities to be possessed by such persons as are considered eligible for the positions.
- 1.3 The Committee shall determine the suitability of appointment of a person to the Board of Directors of the Company by ascertaining whether the fit and proper criteria is met by the candidate in the opinion of the Committee.
- 1.4 The Committee may recommend appropriate induction & training programme for any or all of the appointees.
- 1.5 The Company shall normally not appoint or continue the employment of any person as Whole Time Director, KMP or Senior Management Personnel who has attained the superannuation age as per the policy of the Company.
- 1.6 The Committee shall make recommendations to the Board concerning any matters relating to the continuation in office of any director at any time including the suspension or termination of service of a director subject to the provisions of law and the respective service contract.
- 1.7 The Committee shall recommend any necessary changes in the Policy to the Board, from time to time.
- 1.8 The Company should ensure that the person so appointed as Director/Independent Director, KMP, Senior Management Personnel shall not be disqualified under the Companies Act, 2013, rules made there under, Listing Agreement or any other enactment for the time being in force.
- 1.9 The Director/ Independent Director/Senior Management Personnel/KMP shall be appointed as per the procedure laid down under the provisions of the Companies Act, 2013, rules made there under, Listing Agreement or any other enactment for the time being in force.
- 1.10 The company shall familiarize the independent directors with the company, including their roles, rights, responsibilities in the company, nature of the industry in which the company operates, business model of the company, etc., through various programs.

2 Term / Tenure

- 2.1 CMD or Managing Director/Whole-time Director (WTD): The Company shall appoint or re-appoint any person as its CMD/ Managing Director or WTD for a term not exceeding five years at a time subject to the age of superannuation. No re-appointment shall be made earlier than one year before the expiry of term of the Director appointed.
- 2.2 Independent Director shall hold office in accordance with the Company's Policy and subject to the Act.
- 2.3 The Term/Tenure of the Senior Management Personnel/KMP shall be as per the Company's prevailing policy.

2. Removal

Due to reasons for any disqualification mentioned in the Companies Act, 2013 and rules made there under or under any other applicable Act, rules and regulations, the Committee may recommend to the Board with reasons to be recorded in writing, removal of a director, KMP or senior management personnel, subject to the provisions and compliance of the Act, rules and regulations.

3. Retirement / Superannuation

The director, senior management personnel or KMP shall retire / superannuate as per the applicable provisions of the Companies Act, 2013 along with the rules made there under and the prevailing policy of the Company. The Board will have the discretion to retain the director, senior management personnel or KMP in the same position / remuneration or otherwise even after attaining the retirement age, for the benefit of the Company.

4. Diversity on the Board of the Company

The Company aims to enhance the effectiveness of the Board by diversifying its composition and to obtain the benefit out of such diversity in better and improved decision making. In order to ensure that the Company's boardroom has appropriate balance of skills, experience and diversity of perspectives that are imperative for the execution of its business strategy, the Company shall consider a number of factors, including but not limited to skills, industry experience, background, race and gender.

The Policy shall conform to the following two principles for achieving diversity on the Board:

- Decisions pertaining to recruitment, promotion and remuneration of the directors will be based on their performance and competence; and
- For embracing diversity and being inclusive, best practices to ensure fairness and equality shall be adopted and there shall be zero tolerance for unlawful
 discrimination and harassment of any sort whatsoever.
 - In order to ensure a balanced composition of executive, non-executive and independent directors on the Board, the Company shall consider candidates from a wide variety of backgrounds, without discrimination, and based on the following factors:
- Gender- The Company shall not discriminate on the basis of gender in the matter of appointment of directors on the Board. The Company encourages the appointment of women at senior executive levels to achieve a balanced representation on the Board. As per the provisions of the Companies Act, 2013, the Company shall at all times have at least one woman director on the Board. Any vacancy of the woman director shall be filled within a period
- Ethnicity The Company shall promote having a boardroom comprising of people from all ethnic backgrounds so that the directors may efficiently contribute their thorough knowledge, sources and understanding for the benefit of Company's business;
- Physical disability The Company shall not discriminate on the basis of any immaterial physical disability of a candidate for appointment on the Company's Board, if he/she is able to efficiently discharge the assigned duties.



• Educational qualification- The Directors of the Company shall have a mix of finance, engineering, legal and management background, so that they collectively provide the Company with considerable experience in a range of activities including varied industries, education, policy and investment.

3 Remuneration

The level and composition of remuneration to be paid to the CMD / Managing Director, Whole-Time Director(s), KMPs, Senior Management Personnel and other employees shall be reasonable and sufficient to attract, retain and motivate directors, KMPs, Senior Management and other employees of the company. The relationship of remuneration to performance should be clear and should encourage meeting of appropriate performance benchmarks. The remuneration should also involve a balance between fixed and incentive / performance related pay reflecting achievement of short and long-term performance objectives appropriate to the working of the company and meeting its goals.

i. CMD/ MD/ WTD

Besides the above Criteria, the Remuneration/ Compensation/ Commission / PRP / Bonus etc. to be paid to CMD/ MD/ WTD shall be governed as per provisions of the Companies Act, 2013 and rules made thereunder or any other enactment for the time being in force as also by Company policy.

ii. Non-Executive Directors/ Independent Directors

The Non-Executive / Independent Directors may receive sitting fees for attending meetings of Board or Committee thereof. Provided that the amount of fees shall be such as determined by the Board of Directors from time to time.

iii. Senior Management Personnel / KMPs

The Remuneration to be paid to Senior Management Personnel / KMPs shall be based on the remuneration policy of the Company and the experience, qualification and expertise of the related personnel and shall be decided by the CMD/ Managing Director (for KMPs other than those who are at the WTD / Board level) of the Company as per the internal process in consonance with the limits, if any, prescribed under the Companies Act, 2013 and rules made thereunder or any other enactment for the time being in force.

iv. Other Employees

The power to decide structure of remuneration for other employees has been designed in the Remuneration policy and implementation of the same is to be ensured by CMD/MD of the Company or any other personnel that the CMD/MD anging Director may deem fit to delegate.

DISCLOSURE OF THIS POLICY

This Nomination & Remuneration policy shall be disclosed in the Board's report as required under the Companies Act, 2013 and in the Listing Agreement.

REVIEW

The Committee may assess the adequacy of this Policy and make any necessary or desirable amendments from time to time to ensure it remains consistent with the Board's objectives, current laws and best practices.



Annexure 3

Corporate Social Responsibility Policy

Introduction:

As a corporate citizen, PTC India Limited ("PTC") is committed to ensure the social upliftment of the communities in which it operates through Corporate Social Responsibility ("CSR") initiatives. This Policy lays down the guidelines and mechanism for undertaking socially useful programmes for welfare and sustainable development of community at large.

Objective of CSR initiatives:

The objective of PTC's CSR Policy is to consistently pursue the concept of integrated development of the society in an economically, socially and environmentally sustainable manner and at the same time recognize the interests of all its stakeholders.

The CSR Policy has been made in line with the Section 135 of Companies Act, 2013 and its amendments from time to time ("The Act") and would include the activities as covered under Schedule VII of the Act and the Companies (Corporate Social Responsibility Policy) Rules, 2014 and as amended from time to time.

Constitution of CSR Committee

In line with the provisions of the Act, CSR Committee of Board of Directors of PTC has been formed. PTC's CSR Committee comprises of four Directors which include 3 Independent Director(s).

- 1. Shri Deepak Amitabh, Chairman & Managing Director
- 2. Ms. Bharti Prasad, Independent Director
- 3. Shri D.S. Saksena, Independent Director
- 4. Shri Ramesh Narain Misra, Independent Director

Ms. Bharti Prasad has been elected as the Chairman of the CSR Committee.

Committee, Functions of the CSR Committee

The CSR Committee shall—

- (a) Formulate and recommend to the Board, a CSR Policy which shall indicate the CSR activities to be undertaken by the company as specified in Schedule VII of the Act. The same is being presented through this Policy.
- (b) Recommend the amount of expenditure to be incurred on the CSR activities referred to in clause (a); and
- (c) Monitor the CSR Policy of the company from time to time.

CSR PROJECTS, PROGRAMS AND ACTIVITIES

1. CSR Activities

To attain its CSR objectives in a professional and integrated manner, PTC shall undertake the CSR activities as specified under the Act. The CSR activities of the Company will have the following thrust areas:

- I. Eradicating extreme hunger, poverty and malnutrition, promoting preventive health care and sanitation including contribution to the Swach Bharat Kosh set-up by the Central Govt. for promotion of Sanitation and making available safe drinking water;
- II. Promotion of education, including special education and employment enhancing vocational skills especially among children, women, elderly and the differently abled and livelihood enhancement projects;
- Ill. Promoting gender equality, empowering women, reducing child mortality and improving maternal health, setting up homes and hostels for women and orphans, setting up old age homes, day care centers and such other facilities for senior citizens and measures for reducing inequalities faced by socially and economically backward groups;
- IV. Ensuring environmental sustainability, ecological balance, protection of flora and fauna, animal welfare, agroforestry, conservation of natural resources and maintaining quality of soil, air and water including contribution to the Clean Ganga Fund set-up by the Central Government for rejuvenation of river Ganga;
- V. combating human immunodeficiency virus, acquired immune deficiency syndrome, malaria and other diseases;
- VI. Contribution to the Prime Minister's National Relief Fund or any other fund set up by the Central Government or the State Governments for socioeconomic development and relief and funds for the welfare of the Scheduled Castes, the Schedule Tribes, other backward classes, minorities and women;
- VII. Slum Area Development;
- VIII. Social business projects;
- IX. Protection of National Heritage, art and culture including restoration of buildings and sites of historical importance and works of art; setting up public libraries; promotion and development of traditional arts and handicrafts;
- X. Measure for the benefit of armed force veterans, war widows and their dependents;
- XI. Training to promote rural sports, nationally recognized sports, Paralympic sports and Olympics sports;



- XII. Contributions or funds provided to technology incubators located within academic institutions which are approved by the Central Government;
- XIII. Rural Development projects.

2. Implementation Process:

The time period/duration over which a particular programme will be spread, will depend on its nature, extent of coverage and the intended impact of the programme.

The administration of the CSR Policy and the execution of identified CSR project(s), program(s) and activities under it shall be monitored by an internal group comprising of:

- Ms Sneh Daheriya, AVP
- II. Mr DP Singh, Junior Manager
- III. Mr S K Sharma, Junior Manager
- IV. Ms Nibha Singh, Junior Manager

The Activities shall be performed by following implementation modalities by the following:

- a) The CSR activities shall be undertaken by the company, as per this CSR Policy, as projects or programs or activities (either new or ongoing), excluding activities undertaken in pursuance of its normal course of business.
- b) The PTC Board may decide to undertake CSR activities approved by the CSR Committee, through a registered trust or a registered society or a company established by the company or its holding or subsidiary or associate company under section 8 of the Act or otherwise: Provided that if such trust, society or company is not established by the company or its holding or subsidiary or associate company, it shall have an established track record of three years in undertaking similar programs or projects;
- c) Collaborate with other companies for undertaking projects or programs or CSR activities in such a manner that the PTC CSR committee is in a position to report separately on such projects or programs.
- d) Through Internal Implementation Agencies such as Employee Volunteers, Employee Families, and / or
- e) Through External Implementation Agencies such as Government Agencies, NGOs and others.
- f) Local areas shall be given priority for CSR activities, however a distant geographical area may also be selected for some activities on need basis.
- g) The Implementing Agency (ies) should have a track record of at least 3 years in undertaking the similar program / project / activities.

3. Review Mechanism

All proposal for CSR activities shall be first examined by the internal CSR Group and only after found suitable proposals shall be put up to CSR committee of Directors for their consideration following due process in the company. The proposal shall be put up for approval of the Board after the recommendation/approval from CSR Committee of Directors.

4. Budget:

PTC will allocate at least 2% of the average net profits of the company made during the three immediately preceding financial years' as its Annual CSR Budget.

5. Surplus of CSR Projects

The surplus, if any, arising out of the CSR projects or programmes or activities shall not form a part of the business profit of PTC and will be ploughed back into the CSR activities. CSR Budget will be non-lapsable in nature and if the budget is not fully utilized, PTC shall disclose the reasons for not fully utilizing the budget allocated for CSR activities planned for each year. Unspent amount of fund will have to spend within the next 2 financial years.

6. Monitoring & feedback

To ensure effective implementation of the CSR programmes undertaken, the CSR Group will conduct impact studies on a periodic basis, through independent professional third parties/ professional institutions, especially on the strategic and high value programmes.

CSR Group will also obtain feedback from beneficiaries about the programmes.

In case of any doubt with regard to any provision of the Policy and also in respect of matters not covered herein, a reference shall be made to the CSR Committee. In all such matters, the interpretation and decision of the Chairman of CSR Committee shall be final.

The Company reserves the right to modify, cancel, add or amend any of the provisions of this Policy.

General

This policy shall stand modified by the provisions of the Companies Act/ Companies (Corporate Social Responsibility Policy) Rules, 2014 and as amended from time to time.

This policy would serve as the referral document for planning and selection of CSR activities, though, whenever in doubt, cross reference to Companies Act & Companies (Corporate Social Responsibility Policy) Rules, 2014 shall be followed to avoid any inconsistency with the latter.

The power to modify/ amend the CSR Policy will rest the Board of Directors of PTC.

The CSR Committee will be responsible for framing the rule(s) in accordance with and in furtherance of the CSR Policy, as approved and as amended by the Board from time to time and also for the overall implementation of the CSR Policy.



Annexure 4

REPORT ON CSR ACTIVITIES/INITIATIVES

[Pursuant to Section 135 of the Act & Rules made thereunder]

Corporate Social Responsibility

In compliance with Section 135 of the Companies Act, 2013 read with the Companies (Corporate Social Responsibility Policy) Rules 2014, the company has established Corporate Social Responsibility (CSR) Committee and thereby, the statutory disclosures with respect to CSR Committee and the Annual Report on CSR Activities, form the part of this Report:

1. A brief outline of the Company's CSR policy:-

CSR Policy-

As a corporate citizen, your Company, is committed to ensure the social upliftment of the communities in areas where it operates Pan India through its Corporate Social Responsibility (CSR) Initiatives. The company has formulated its CSR policy aiming to deliver internal and external positive socio-environmental impact while ensuring focused contribution towards CSR.

The Company's thrust areas for undertaking CSR activities are in line with the key sectors specified in Schedule VII of Section 135, of the Companies Act, 2013, and changes therein from time to time.

Web-Link to the CSR Policy - http://www.ptcindia.com/pdf/corporate-social-responsibility-policy.pdf

2. Composition of CSR Committee-

Your Company recognizes its responsibility towards the Society, Nation & Environment. To mark this goal, the company has constituted a Corporate Social Responsibility Committee for smooth conduction of various CSR Initiatives.

As on March 31, 2020 the Members of the Committee are as follows:

Ms. Bharti Prasad, Chairperson of the Committee

Mr. Deepak Amitabh, CMD

Mr. Devendra Swaroop Saksena, Independent Director

Mr. Ramesh Narain Misra, Independent Director

3. Average net profit of the company during last three financial years: ₹ 384.18 Crores.

4. Prescribed CSR Expenditure from the FY 2019-20

Two percent of the amount as in item 3 above :₹ 7.68 Crores

Carried over amount from F Y 2018 -19 : Nil

Total CSR Budget : ₹ 7.68 Crores

5. Details of CSR funds spent during the financial year:

Total amount to be spent during the financial year;
 ₹ 7.68 Crores
 Amount spent during the financial year 2019 -20
 ₹ 7.68 Crores

Amount unspent, if any;

c. Manner in which the amount spent during the financial year is detailed below:

(1)	(2)	(3)	(4)	(5)	(6)	(7)	(8)
S. No.	CSR project or activity identified	Sector under which the project	Projects or program (1) Local area or other (2) Specify the state and district where projects or programs was undertaken	Amount (in Rs. Crores) outlay (budget) project or program wise	Amount (in Rs. Crores) spent on the projects or programs is covered Sub-heads: (1).Direct expenditure on projects or programs (2)Overheads	Cumulative expenditure (in Rs. Crores) up to the reporting period	Amount spent: Direct or through implementing agency
1	Sanitation work	Preventive health	Bhikaji Cama Place, care & Sanitation New Delhi	1.4 (01 year Duration)	(1) 0.92	0.92	Through PTC Foundation Trust
2	Promotion of Education, Gender Equality and Women's Empowerment	Skill Development & Women Empowerment	Gurgaon, Haryana	0.59 (01 year Duration)	(1) 0.59	0.59	Through PTC Foundation Trust

NIL



(1)	(2)	(3)	(4)	(5)	(6)	(7)	(8)
S. No.	CSR project or activity identified	Sector under which the project	Projects or program (1) Local area or other (2) Specify the state and district where projects or programs was undertaken	Amount (in Rs. Crores) outlay (budget) project or program wise	Amount (in Rs. Crores) spent on the projects or programs is covered Sub-heads: (1).Direct expenditure on projects or programs (2)Overheads	Cumulative expenditure (in Rs. Crores) up to the reporting period	Amount spent: Direct or through implementing agency
3.	Change in Childhood Cancer Scenario of underprivileged and marginalized children through CanKids Hospital Support Unit (CHSU)	Promoting preventive & curative health care	Dr. B R Ambedkar Institute Rotary Cancer Hospital (IRCH), AIIMS, New Delhi	1.19 (01 year Duration)	(1) 1.19	1.19	Through PTC Foundation Trust
4	Green Energy Initiatives-Solar System	Environment Protection & Eradication of Extreme Hunger and Promotion of Education	Bikaner & Udaipur, Rajasthan	0.27	0.27	0.27	Through PTC Foundation Trust
5	Gram Utthaan: Empower Farmers to Develop Villages at Five Villages for three years	Livelihood and Rural Development Projects	Muzaffarpur, Bihar	1.12 (03 years Duration)	(1) 0.24	1.12	Through PTC Foundation Trust
6	Project PEHAL- To Implement Digital Education in Army Goodwill Schools	Promoting Education	Leh & Ladakh	0.86	(1) 0.86	0.86	Through PTC Foundation Trust
7	Organize Skill Training for 40 Women	Promoting Education and skills development	Bhiwani	0.1	(1) 0.10	0.1	Through PTC Foundation Trust
8	Capacity building of Organizations for Improved Outreach and Impact	Promoting education	Vasant Kunj, New Delhi	0.36	(1) 0.36	0.36	Through PTC Foundation Trust
9	Pragati": Sustainable Rural Development Program at Gram Panchayat Bargarh	Rural Development	Odisha	0.8	(1) 0.80	0.8	Through PTC Foundation Trust
10	Organize One (1) Day Camp for distribution of Aids & Appliances for Differently Abled Persons	Promoting livelihood	Gautam Budh Nagar	0.01	(1) 0.01	0.01	Through PTC Foundation Trust



(1)	(2)	(3)	(4)	(5)	(6)	(7)	(8)
S. No.	CSR project or activity identified	Sector under which the project	Projects or program (1) Local area or other (2) Specify the state and district where projects or programs was undertaken	Amount (in Rs. Crores) outlay (budget) project or program wise	Amount (in Rs. Crores) spent on the projects or programs is covered Sub-heads: (1).Direct expenditure on projects or programs (2)Overheads	Cumulative expenditure (in Rs. Crores) up to the reporting period	Amount spent: Direct or through implementing agency
11	Adarsh Panchayat: Empower Farmers to Develop Villages at Five Villages for three years	Livelihood and Rural Development Projects	Sitamarhi, Bihar	0.14	(1) 0.14	0.14	Through PTC Foundation Trust
12	Promoting Education Economically Weaker section	Empowering Women	Delhi	0.03	(1) 0.03	0.03	Through PTC Foundation Trust
					(2) 1.15	1.15	Through PTC Foundation Trust
	Total				7.68	8.17	

6. Reason for not spending the Amount

There is no unspent amount for FY 2019 – 20.

7. Responsibility Statement:

We hereby affirm that the implementation and monitoring of CSR Policy is in compliance with CSR objectives & policy of the Company.

Place: New Delhi Sd/-

Date : 11th August, 2020 Chairman & Managing Director Chairperson of CSR committee





FORM NO. MGT 9 EXTRACT OF ANNUAL RETURN

As on financial year ended March 31, 2020

Pursuant to Section 92 (3) of the Companies Act, 2013 and rule 12(1) of the Company (Management & Administration) Rules, 2014.

I. REGISTRATION AND OTHER DETAILS:

1	CIN	L40105DL1999PLC099328
2	Registration Date	16/04/1999
3	Name of the Company	PTC India Ltd.
4	Category/Sub-category of the Company	Public Company (Limited By shares)
5	Address of the Registered office & contact details"	2 nd Floor, NBCC Tower, 15, Bhikaji Cama Place, New Delhi-110066 Phone 011-41659500
6	Whether listed company	Yes
7	Name , Address & contact details of the Registrar & Transfer Agent, if any.	MCS Share Transfer Agent Ltd., F-65, Okhla Industrial Area, Phase-I, New Delhi-110020 Phone 011-41406149

II. PRINCIPAL BUSINESS ACTIVITIES OF THE COMPANY:

All the business activities contributing 10% or more of the total turnover of the company shall be stated

S. No	Name and Description of main products / services	NIC Code of the Product/ service	% to total turnover of the company
1	Trading of Electricity	Not Available	More than 90% (other income and consultancy income is less than 10%)

III. Particulars of Holding, Subsidiary and Associate Companies

S. No.	Name and Address of the Company	CIN/GLN	Holding /Subsidiary/ Associate	% of Shares held	Applicable section
1	PTC India Financial Services Ltd., 7th Floor, MTNL Building, 8, Bhikaji Cama Place, New Delhi- 110066	L65999DL2006PLC153373	Subsidiary	65	2(87)
2	PTC Energy Ltd., 2nd Floor, NBCC Tower, 15, Bhikaji Cama Place, New Delhi- 110066	U40106DL2008PLC181648	Subsidiary	100	2(87)
3	Krishna Godavari Power Utilities Ltd.	U40109TG1995PLC020948	Associate	49	2(6)
4.	RS India Wind Energy Pvt. ltd.* GL Business Center, Old Gurgaon Road, Dundahera, Gurgaon, Haryana	U40101HR2006PTC049781	Associate	37	2(6)
5.	Varam Bio Energy Pvt. Ltd.*	U40108TG2002PTC038381	Associate	26	2(6)
6	RS India Global Energy Ltd.**GL Business Center, Old Gurgaon Road, Dundahera, Gurgaon, Haryana.	U40300HR2008PLC049683	Associate	48	2(6)
7	Pranurja Solutions Limited	U74999MH2018PLC308448	Associate	49.02	2(6)

^{*}Associates of PTC India Financial Services Ltd. (Subsidiary)

^{**} Associates of PTC Energy Ltd. (Subsidiary)



IV. SHAREHOLDING PATTERN (Equity Share Capital Breakup as a percentage of Total Equity)

Category of Shareholders	No. of Shares held at the beginning of the year [As on 01st April 2019]				No. of Shares held at the end of the year [As on 31st March 2020]				% change during
	Demat	Physical	Total	% of Total Shares	Demat	Physical	Total	% of Total Shares	the year
A. Promoters									
(1) Indian									
a) Individual/HUF	0	0	0	0.00	0	0	0	0.00	0.00
b) Central Govt	0	0	0	0.00	0	0	0	0.00	0.00
c) State Govt(s)	0	0	0	0.00	0	0	0	0.00	0.00
d) Bodies Corporates	48000000	0	48000000	16.22	48000000	0	48000000	16.22	0.00
e) Bank/FI	0	0	0	0.00	0	0	0	0.00	0.00
f) Any other (Specify)	0	0	0	0.00	0	0	0	0.00	0.00
SUB TOTAL:(A) (1)	48000000	0	48000000	16.22	48000000	0	48000000	16.22	0.00
(2) Foreign									
a) Individuals	0	0	0	0.00	0	0	0	0.00	0.00
NRI- Individuals (Non-Resident Individuals/ Foreign Individuals)									
b) Bodies Corporate	0	0	0	0.00	0	0	0	0.00	0.00
c) Institutions	0	0	0	0.00	0	0	0	0.00	0.00
d) Qualified Foreign Investor	0	0	0	0.00	0	0	0	0.00	0.00
e) Any Other (specify)	0	0	0	0.00	0	0	0	0.00	0.00
SUB TOTAL (A) (2)	0	0	0	0.00	0	0	0	0.00	0.00
Total Shareholding of Promoter (A) = $(A)(1) + (A)(2)$	48000000	0	48000000	16.22	48000000	0	48000000	16.22	0.00
B. PUBLIC SHAREHOLDING									
(1) Institutions									
a) Mutual Funds	37060730	0	37060730	12.52	27193568	0	27193568	9.19	-3.33
b) Banks / FIs	4652738	0	4652738	1.57	4260104	0	4260104	1.44	-0.13
c) Central govt	0	0	0	0.00	0	0	0	0.00	0.00
d) State Govt(s)	0	0	0	0.00	0	0	0	0.00	0.00
e) Venture Capital Fund	0	0	0	0.00	0	0	0	0.00	0.00
f) Insurance Companies	26242079	0	26242079	8.86	24869806	0	24869806	8.40	-0.46
g) Foreign Portfolio Investors	112486726	0	112486726	38.00	104564562	0	104564562	35.32	-2.68
h) Foreign Venture Capital Investors	0	0	0	0.00	0	0	0	0.00	0.00
i) Qualified Foreign Investors	0	0	0	0.00	0	0	0	0.00	0.00
i) Any Others (specify)									



Category of Shareholders	No. of Shares held at the beginning of the year [As on 01st April 2019]				No. of Shares held at the end of the year [As on 31st March 2020]				% change during
	Demat	Physical	Total	% of Total Shares	Demat	Physical	Total	% of Total Shares	the year
SUB TOTAL (B)(1):	180442273	0	180442273	60.96	160888040	0	160888040	54.35	-6.61
(2) Central Govt/State Govt/POI	60595	0	60595	0.02	73717	0	73717	0.02	0.00
SUB-TOTAL (B)(2)	60595	0	60595	0.02	73717	0	73717	0.02	0.00
(3) Non-Institutions									
a) Bodies corporates	7467287	10000000	17467287	5.90	9692420	10000000	19692420	6.65	0.75
i) Indian									
ii) Overseas									
b) Individuals									
i) Individual shareholders holding nominal share capital upto ₹2 lakhs	39593870	6839	39600709	13.38	51328775	4699	51333474	17.34	3.96
ii) Individuals shareholders holding nominal share capital in excess of ₹ 2 lakhs	6842179	0	6842179	2.31	11438327	0	11438327	3.86	1.55
c) Qualified Foreign Investors	0	0	0	0.00	0	0	0	0.00	0.00
d) NBFCs Registered with RBI	1550	0	1550	0.0005	4100	0	4100	0.0014	0.0009
e) Any others (Specify)	0	0	0	0.00	0	0	0	0.00	0.00
i. Trust & Foundations	82891	0	82891	0.02	48091	0	48091	0.02	0.00
ii. Coperative Socities	0	0	0	0.00	0	0	0	0.00	0.00
iii Educational Institutions	0	0	0	0.00	0	0	0	0.00	0.00
iv Non Resident Individual	3510837	0	3510837	1.18	4530152	0	4530152	1.53	0.35
v Overseas Corporate Bodies	0	0	0	0.00	0	0	0	0.00	0.00
Foreign Companies	0	0	0	0.00	0	0	0	0.00	0.00
SUB TOTAL (B)(3):	57498614	10006839	67505453	22.80	77041865	10004699	87046564	29.41	6.61
Total Public Shareholding (B) = (B)(1) + (B)(2) + (B)(3)	238001482	10006839	248008321	83.78	238003622	10004699	248008321	83.78	0.00
TOTAL (A) + (B)	286001482	10006839	296008321	100.00	286003622	10004699	296008321	100.00	0.00
C. Shares held by Custodian for GDRs & ADRs	0	0	0	0.00	0	0	0	0.00	0.00
Grand Total (A+B+C)	286001482	10006839	296008321	100.00	286003622	10004699	296008321	100.00	0.00



(b) SHAREHOLDING OF PROMOTER & PROMOTER GROUP:

S. No.	Shareholder's Name	Shareholding at the beginning of the year (1st April 2019)			Shareh	% change in share holding		
		No. of shares	% of total shares of the company	% of shares pledged encumbered to total shares	No. of shares	% of total shares of the company	% of shares pledged/ encumbered to total shares	during the year*
1	NTPC Ltd.	1.2 Crores	4.05	NIL	1.2 Crores	4.05	NIL	NIL
2	Power Finance Corporation Ltd.	1.2 Crores	4.05	NIL	1.2 Crores	4.05	NIL	NIL
3	Power Grid Corporation of India Limited	1.2 Crores	4.05	NIL	1.2 Crores	4.05	NIL	NIL
4	NHPC Limited	1.2 Crores	4.05	NIL	1.2 Crores	4.05	NIL	NIL
	Total	4.8 Crores	16.22	NIL	4.8 Crores	16.22	NIL	NIL

c) Change in Promoters shareholding (please specify, if there is no change). No change

S. No.	Name of Promoters & persons belonging to the Promoter Group	Shareholding at the beginning of the year		Cumulative Shareholding during the year		
		No. of shares	% of total shares of the company	No. of shares	% of total shares of the company	
	At the beginning of the year			4.8 Crores	16.22%	
	NTPC Limited	1.2 Crores	4.05			
	Power Finance Corporation Ltd.	1.2 Crores	4.05			
	Powergrid Corporation of India Limited	1.2 Crores	4.05			
	NHPC Limited	1.2 Crores	4.05			
	Date Wise increase/Decrease in promoter's shareholding during the year specifying the reason for increase/decrease (e.g. Allotment/transfer/bonus/sweat equity etc.)					
	At the end of the year (same)					

(d) Shareholding Pattern of top ten Shareholders: (Other than Directors, Promoters and Holders of GDRs and ADRs):

S. No.	Name	Shareholding No. of shares at the beginning (1st April 2019)/ end of the year (31st March 2020)	% of total shares of the Company	Date of Change in Share- holding	Increase/ Decrease in Share- holding	Reason	Cumulative shareholding during the year (1stApril 2019 to 31st March 2020)	% of total Shares of the Company
1.	LIFE INSURANCE CORPORATION OF INDIA	17599072 / 17599072	5.94 / 5.94		NIL	NIL	17599072	NIL
2.	FIDELITY FUNDS - ASIAN SMALLER COMPANIES POOL	14852121 / 14852121	5.01/5.01		NIL	Nil	14852121	NIL
3.	ADITYA BIRLA SUN LIFE TRUSTEE PRIVATE LIMITED A/C	10670600 / 10746330	3.60 / 3.63		75730	Purchase	10746330	0.03
4	GOVERNMENT PENSION FUND GLOBAL	10667487 / 10639525	3.60 / 3.59		27962	Sale	10639525	-0.01
5	ADITYA BIRLA SUN LIFE TRUSTEE PRIVATE LIMITED A/C	10252615 /10623539	3.46/3.59		370924	Purchase	10623539	0.13



S. No.	Name	Shareholding No. of shares at the beginning (1st April 2019)/ end of the year (31st March 2020)	% of total shares of the Company	Date of Change in Share- holding	Increase/ Decrease in Share- holding	Reason	Cumulative shareholding during the year (1stApril 2019 to 31st March 2020)	% of total Shares of the Company
6.	ACTIVE EMERGING MARKETS EQUITY FUND	7469172/7448977	2.52/ 2.52		20195	Sale	7448977	NIL
7	FIDELITY FUNDS - PACIFIC FUND	6864512 / 6864512	2.31 / 2.31		NIL	NIL	6864512	NIL
8	DAMODAR VALLY CORPORATION	6000000 / 6000000	2.02 / 2.02		NIL	NIL	6000000	NIL
9	FIDELITY ASIAN VALUES PLC	5766078 / 5766078	1.95 / 1.95		NIL	NIL	5766078	NIL
10	CAISSE DE DEPOT ET PLACEMENT DU QUEBEC- QUANTUM AD	4869917 / 4853729	1.64 / 1.64		16188	Sale	4853729	NIL

(e) Shareholding of Directors and Key Managerial Personnel:

S. No.	Name	Shareholding		Date	Increase/ decrease in shareholding	Reason	Cumulative s during the ye 2019 to 31st	ear (1st April
		No. of shares at the beginning (1st April 2019)/ end of the year (31st March 2020)	% of total Shares of the company				No. of shares	% of total shares of the company
1.	Shri Deepak Amitabh, CMD	79557 / 79557	0.03				79557	0.03
2.	Shri Rajib Kumar Mishra, D (M&BD))	1800 / 1800	0.00				1800	1800

(f) INDEBTEDNESS - Indebtedness of the Company including interest outstanding/accrued but not due for payment (₹ In Crores)

	Secured Loans excluding deposits	Unsecured Loans	Deposits	Total Indebtedness
Indebtedness at the beginning of the financial year				
i) Principal Amount	154.00	158.74		312.74
ii) Interest due but not paid	0	0		
iii) Interest accrued but not due	0	0		
Total (i + ii + iii)	154.00	158.74		312.74
Change in Indebtedness during the financial year				
* Addition	14366.69	2,679.01		17,045.70
* Reduction	14023.85	2,502.75		16,526.60
Net Change				
Indebtedness at the end of the financial year				
i) Principal Amount	496.84	335.00		
	831.84			
ii) Interest due but not paid				
iii) Interest accrued but not due				
Total (i+ii+iii)	496.84	335.00		831.84



XI. Remuneration of Directors and Key Managerial Personnel:

 $(A) \quad Remuneration \ to \ Managing \ Director, \ Whole-time \ Directors \ and/or \ Manager:$

Sl. No	Particulars of Remuneration	1	Name of the MD/WTD/Ma	anager	Total	
1	Gross salary (in ₹ Crores)	CMD	Dr. Rajib Kumar Mishra	Dr. Ajit Kumar		
	(a) (i) Salary (except PRP) as per provisions contained in section 17(1) of the Income Tax. 1961.	1.14	0.92	0.93	2.99	
	(a) (ii) PRP(Performance criteria is as per policy of the company applicable to all employee's).	0.38	0.29	0.29	0.96	
	(b)) Value of perquisites u/s 17(2) of the Income tax Act, 1961	0.05	0.10	0.09	0.24	
	(c)) Profits in lieu of salary under section 17(3) of the Income Tax Act, 1961	0.00	0.00	0.00	0.00	
2	Stock option	0.00	0.00	0.00	0.00	
3	Sweat Equity	0.00	0.00	0.00	0.00	
4	Commission	0.00	0.00	0.00	0.00	
	as % of profit	0.00%	0.00%	0.00%	0.00%	
	others (specify)	0.00	0.00	0.00	0.00	
5	Others, please specify	0.06	0.05	0.05	0.16	
	Total (A)	1.63	1.36	1.36	4.35	
	Ceiling as per the Act	₹ 44.70 Crores(being 10% of net profit of the company calculated per section 198 of the Company Act, 20				

(B) Remuneration to other Directors

S. No.	Particulars of Remuneration				Name of I	Directors				Total amount
1	Independent Directors	Devendra Swaroop Saksena	Dr. Atmanand	Ramesh Narain Mishra	Rakesh Kacker	Sushama Nath	Jayant Purushottam Gokhale	K V EAPEN	Bharti Prasad	(₹ in Crores).
	Fee for attending board / committee meetings	0.04	0.02	0.03	0.10	0.09	0.06	0.02	0.07	0.43
	Commission	0.00	0.00	0.00	0.00	0.00	0.00	0.00	0.00	0.00
	Others, please specify	0.00	0.00	0.00	0.00	0.00	0.00	0.00	0.00	0.00
	Total (1)	0.04	0.02	0.03	0.10	0.09	0.06	0.02	0.07	0.43
2	Other Non-Executive Directors	Mahesh Kumar Mittal	R K Chauhan	N B Gupta	Anand Kumar Gupta					
	Fee for attending board committee meetings	0.02	0.02	0.01	0.02	0.07				
	Commission	0.00	0.00	0.00	0.00	0.00	0.00	0.00		0.00
	Others, please specify	0.00	0.00	0.00	0.00	0.00	0.00	0.00		0.00
	Total (2)	0.02	0.02	0.01	0.02	0.07				
	Total (B) = (1 + 2)	0.50								
	Total Managerial Remuneration	4.85								
	Overall Ceiling as per the Act		₹ 4.47 Crores (being 1% of net profit of the company calculated as per section 198 of the C Act, 2013)							Company



(C) REMUNERATION TO KEY MANAGERIAL PERSONNEL OTHER THAN MD/MANAGER/WTD

S. No.	Particulars of Remuneration (₹ Crores)	Key Mana	gerial Personn	iel
1.	Gross salary	Company Secretary	CFO	Total
	(a) Salary as per provisions contained in section 17(1) of the Income-tax Act, 1961	0.57	0.80	1.37
	(b) Value of perquisites u/s 17(2) Income-tax Act, 1961	0.03	0.04	0.07
	(c) Profits in lieu of salary under section 17(3) Income-tax Act, 1961	0.00	0.00	0.00
2.	Stock Option - NIL	0.00	0.00	0.00
3.	Sweat Equity- NIL	0.00	0.00	0.00
4.	Commission- NIL	0.00	0.00	0.00
	- as % of profit	0.00%	0.00%	0.00%
5.	Others, please specify	0.02	0.03	0.05
	Variable Pay/ incentive			
	Total	0.62	0.87	1.49

XII. Penalties / Punishment / Compounding of Offences: NIL

Туре	Section of the Companies Act	Brief Description	Details of Penalty / Punishment/ Compounding fees imposed	Authority [RD / NCLT/ COURT]	Appeal made, if any (give Details)
A. COMPANY					
Penalty	Nil	Nil	Nil	Nil	Nil
Punishment	Nil	Nil	Nil	Nil	Nil
Compounding	Nil	Nil	Nil	Nil	Nil
B. DIRECTORS					
Penalty	Nil	Nil	Nil	Nil	Nil
Punishment	Nil	Nil	Nil	Nil	Nil
Compounding	Nil	Nil	Nil	Nil	Nil
C. OTHER OFFICERS IN DEFAULT					
Penalty	Nil	Nil	Nil	Nil	Nil
Punishment	Nil	Nil	Nil	Nil	Nil
Compounding	Nil	Nil	Nil	Nil	Nil

For and on behalf of the Board

Sd/-(Deepak Amitabh) (Chairman & Managing Director) DIN: 01061535

Date : 11th August, 2020 Place : New Delhi.



Annexure 6

SECRETARIAL AUDIT REPORT FOR THE FINANCIAL YEAR ENDED 31st MARCH, 2020

{Pursuant to Section 204(1) of the Companies Act, 2013 and Rule 9 of the Companies (Appointment and Remuneration of Managerial Personnel) Rules, 2014}

To The Members, PTC INDIA LIMITED

We have conducted the Secretarial Audit of the compliance of applicable statutory provisions and the adherence to good corporate practices by PTC INDIA LIMITED (hereinafter called PTC/the Company). Secretarial Audit was conducted in a manner that provided us a reasonable basis for evaluating the corporate conducts/statutory compliances and expressing our opinion thereon.

Based on our verification of the PT 's books, papers, minute books, forms and returns filed and other records maintained by the company and also the information provided by the Company , its off icers, agents and authorized representatives during the conduct of secretarial audit, we hereby report that in our opinion, the Company has, during the audit period covering the financial period ended on 31st March, 2020 complied with the statutory provisions listed hereunder and also that the Company has proper Board- processes and Compliance-mechanism in place to the extent, in the manner and subject to the reporting made hereinafter:

We have examined the books, paper s, minut e books, form s and returns filed and ot her records maintained by PTC ("the Company") for the financial year ended on 31st March, 2020 according to the provi sions of:

- (i) The Companies Act, 2013 (the Act) and the rules made thereunder;
- (ii) The Securities Contracts (Reg ulat ion) Act, 1956 ('SCRA') and the rules made thereunder; The Deposit orie s Act, 1996 and the Regulations and Bye-laws framed thereunder;
- (iii) Foreign Exchange Management Act, 1999 and the rule s and regulation s made t hereunder to the ext ent of Foreign Direct Investment, Overseas Direct Investment and . Ext ern al Commercial Borrowings;
- (iv) The following Regulations and Guidelines prescribed under the Securities and Exchange Board of India Act, 1992 ('SEBI Act'):-
 - (a) The Securities and Exchange Board of India (Subst antial Acquisition of Shares and. Takeovers) Regulation, 2011;
 - (b) The Securities and Exchange Board of India (Prohibition of Insider Trading) Regulations, 2015;
 - (c) The Securities and Exchange Board of India (Issue of Capital and Disclosure Requirements) Regulations, 2009;
 - (d) The Securities and Exchange Board of India (Share Based Employee Benefits) Regulations, 2014;
 - (e) The Securiti s and Exchange Board of India (Issue and Listing of Debt Securities) Regulations, 2008;
 - (f) The Securities and Exchange Board of India (Registrars to an Issue and SI-lare Transfer Agents) Regulations, 1993 regarding the Companies Act and dealing with client;
 - (g) The Securities and Exchange Board of India (Delisting of Equity Shares) Regulations, 2009; and
 - (h) The Securities and Exchange Board of India (Buyback of Securities) Regulations, 1998;
- (vi) Compliances/ processes/ systems under other applicable Laws to the Company are being verified on the basis of certificate submitted to the Board of Directors of the Company.

We have also examined compliance with the applicable clauses of the fo llowing:

- (a) Secretarial Standards issued by the Institute of Company Secretaries of India Generally complied with.
- (b) The Listing Agreement with National Stock Exchange of India Limited and BSE Limited and Securities and Exchange Board of India (Listing Obligations and Disclosure Requirements) Regulations, 2015.

During the period under review, the Company has complied with the provisions of the Acts, Rules, Regulations, Guidelines, Standards, etc. mentioned above

We further report that the Board of Directors of the Company is duly constituted. The changes in the composition of the Board of Directors that took place during the period under review were carried out in compliance with the provisions of the Act.

Generally, adequate notice is given to all directors to schedule the Board Meetings, ag nda and detailed notes on agenda were sent at least seven days in advance and a system exists for seeking and obtaining further information and clarifications on the agenda items before the meeting and for meaningful participation at the meeting.

Majority decision is carried through while the dissenting members' views are captured and recorded as part of the minutes, if any.

We further report that there are adequate systems and processes in the Company commensurate with the size and operations of the company to monitor and e sure compliance with applicable laws, rules, regulations and guidelines.



We further report that during the audit period, there were no specific events/actions having a major bearing on the Company's affairs in pursuance of the above referred laws.

> For Agarwal S. & Associates, Company Secretaries, ICS/ Unique Code: P2003DE049100

> > CS Sachin Agarwal

Partner FCS No.: 5774 C.P No.: 5910

Place: New Delhi Date: June 17, 2020 UDIN: F005774B000466597

This report is to be read with our letter of even date which is annexed as "Annexure A" and forms an integral part of this report.

"Annexure A"

To, The Members, PTC India Limited

Our report of even date is to be read along with this letter.

- Maintenance of secretarial records is the responsibility of the management of the Company. Our Responsibility is to express an opinion on these secretarial records, based on our inspection of records produced before us for Audit.
- We have followed the audit practices and processes as were appropriate to obtain reasonable assurance about the correctness of the contents of the secretarial records. The verification was done on test basis to ensure that correct facts are reflected in secretarial records. We believe that the processes and practices, we followed provide a reasonable basis for our opinion.
- (iii) We have not ver,ifi ed the correctness and appropriateness of financial records and Books of Accounts of the Company and our report is not covering observations/comments/ weaknesses already pointed out by the other Auditors.
- (iv) Wherever required, we have obtained the Management representation about the compliance of laws, rules and regulation and happening of events etc.
- (v) The Compliance of the provisions of corporate and other applicable laws, rules, regulations, standards is the responsibility of management. Our examination was limited to the verification of procedures on test basis and to give our opinion whether Company has proper Board-processes and Compliance-mechanism in place or not.
- (vi) The Secretarial Audit Report is neither an assurance as to future viability of the Company nor of the efficacy or effectiveness with which the management has conducted the affairs of the Company.
- (vii) The prevailing circumstances in the Country on account of Lockdown/ restrictions on movements and Covid 19 have impacted physical verification of the records/ documents of the Company.

For Agarwal S. & Associates, Company Secretaries, JCS/ Unique Code: P2003DE049100

> CS Sachin Agarwal Partner

FCS No.: 5774 C.P No.: 5910

UDIN: F005774B000466597

Place: New Delhi

Date: June 17, 2020



Annexure 7

Form No. MR-3 Secretarial Audit Report For the financial year ended 31st March, 2020

{Pursuant to Section 204(1) of the Companies Act, 2013 and Rule 9 of the Companies (Appointment and Remuneration of Managerial Personnel) Rules, 2014}

To, The Members, PTC Energy Limited

We have conducted the Secretarial Audit of the compliance of applicable statutory provisions and the adherence to good corporate practices by PTC Energy Limited (hereinafter called PEL/the Company). Secretarial Audit was conducted in a manner that provided us a reasonable basis for evaluating the corporate conducts/statutory compliances and expressing our opinion thereon.

Based on our verification of the Company's books, papers, minute books, forms and returns filed and other records maintained by the Company and also the information provided by the Company, its officers, agents and authorized representatives during the conduct of secretarial audit, We hereby report that in our opinion, the Company has, during the audit period covering the financial year ended on 31st March, 2020 complied with the statutory provisions listed hereunder and also that the Company has proper Board-processes and Compliance-mechanism in place to the extent, in the manner and subject to the reporting made hereinafter:

We have examined the books, papers, minute books, forms and returns filed and other records maintained by the Company for the financial year ended on 31st March, 2020 according to the provisions of:

- (i) The Companies Act, 2013 (the Act) and the rules made thereunder;
- (ii) The Securities Contracts (Regulation) Act, 1956 ('SCRA') and the rules made thereunder; -
- (iii) The Depositories Act, 1996 and the Regulations and Bye-laws framed thereunder;
- (iv) Foreign Exchange Management Act, 1999 and the rules and regulations made thereunder to the extent of Foreign Direct Investment, Overseas Direct Investment and External Commercial Borrowings;
- (v) The following Regulations and Guidelines prescribed under the Securities and Exchange Board of India Act, 1992 ('SEBI Act'):
 - (a) The Securities and Exchange Board of India (Substantial Acquisition of Shares and Takeovers) Regulation, 2011;
 - (b) The Securities and Exchange Board of India (Prohibition of Insider Trading) Regulations, 1992;
 - (c) The Securities and Exchange Board of India (Issue of Capital and Disclosure Requirements) Regulations, 2009;
 - (d) The Securities and Exchange Board of India (Employee Stock Option Scheme and Employee Stock Purchase Scheme) Guidelines, 1999;
 - (e) The Securities and Exchange Board of India (Issue and Listing of Debt Securities) Regulations, 2008;
 - (f) The Securities and Exchange Board of India (Registrars to an Issue and Share Transfer Agents) Regulations, 1993 regarding the Companies Act and dealing with client; The Securities and Exchange Board of India (Delisting of Equity Shares) Regulations, 2009; and
 - (g) The Securities and Exchange Board of India (Buyback of Securities) Regulations, 1998;
- (vi) Compliances/ processes/ systems under other applicable Laws to the Company are being verified on the basis of random sampling and as per compliance certificate submitted to the Board.

We have also examined compliance with the applicable clauses of the following:

- (i) Secretarial Standards issued by the Institute of Company Secretaries of India- Generally complied with.
- (ii) The Listing Agreements- Not Applicable.

During the period under review, the Company has complied with the provisions of the Act, Rules, Regulations, Guidelines, Standards, etc. mentioned above.

We further report that the Board of Directors of the Company is duly constituted with proper balance of Executive Directors, Non- Executive Directors and Independent Directors. The changes in the composition of the Board of Directors that took place during the period under review were carried out in compliance with the provisions of the Act.

Generally, adequate notice is given to all directors to schedule the Board Meetings, agenda and detailed notes on agenda were sent at least seven days in advance and a system exists for seeking and obtaining further information and clarifications on the agenda items before the meeting and for meaningful participation at the meeting.

Majority decision is carried through while the dissenting members' views, if any, are captured and recorded as part of the minutes.



We further report that there are adequate systems and processes in the company commensurate with the size and operations of the company to monitor and ensure compliance with applicable laws, rules, regulations and guidelines.

For **Agarwal S. & Associates,**Company Secretaries,
ICSI Unique Code: P2003DE049100

CS Sachin Agarwal Partner

> FCS No.: 5774 CP No.: 5910

Place: New Delhi Date: 31.07.2020

UDIN: F005774B000535864

This report is to be read with our letter of even date which is annexed as "Annexure A" and forms an integral part of this report.

"Annexure A"

To, The Members, PTC Energy Limited

Date: 31.07.2020

Our report of even date is to be read along with this letter.

- 1. Maintenance of secretarial records is the responsibility of the management of the Company. Our Responsibility is to express an opinion on these secretarial records, based on our inspection of records produced before us for Audit.
- 2. We have followed the audit practices and processes as were appropriate to obtain reasonable assurance about the correctness of the contents of the secretarial records. The verification was done on test basis to ensure that correct facts are reflected in secretarial records. We believe that the processes and practices, we followed provide a reasonable basis for our opinion.
- 3. We have not verified the correctness and appropriateness of financial records and Books of Accounts of the Company and our report is not covering observations/comments/ weaknesses already pointed out by the other Auditors.
- 4. Wherever required, we have obtained the Management representation about the compliance of laws, rules and regulations, happening of events, etc.
- 5. The Compliance of the provisions of corporate and other applicable laws, rules, regulations, standards is the responsibility of management. Our examination was limited to the verification of procedures on test basis and to give our opinion whether Company has proper Board-processes and Compliance-mechanism in place or not.
- 6. The Secretarial Audit Report is neither an assurance as to future viability of the Company nor of the efficacy or effectiveness with which the management has conducted the affairs of the Company.
- The prevailing circumstances in the Country on account of Lockdown/ restrictions on movements and Covid 19 have impacted physical verification of the records/ documents of the Company.

For **Agarwal S. & Associates,** Company Secretaries, ICSI Unique Code: P2003DE049100

> CS Sachin Agarwal Partner

> > FCS No.: 5774 CP No.: 5910

Place: New Delhi



Annexure 8

Statement of Disclosure of Remuneration under Section 197 of the Companies Act 2013 and Rule 5(1) of the Companies (Appointment and Remuneration of Managerial Personnel) Rules, 2014

(i) the ratio of the remuneration of each director to the median remuneration of the employees of the company for the financial year 2019-20 & the percentage increase in remuneration of each director, Chief Financial Officer, Chief Executive Officer, Company Secretary or Manager, if any, in the financial year;

S. No.	Name of Director / KMP and Designation	Remuneration of Director/ KMP for F.Y. 2019-20 (₹ in Crores)	Remuneration of Director/ KMP for F.Y. 2018-19 (₹ in Crores)	% increase in Remuneration in the F.Y. 2019-20	Median Remuneration (F.Y.2019-20)	remuneration	Median Remuneration (F.Y.2018-19)	Increase in median	% with PAT 2019-20
1	Deepak Amitabh (Chairman and Managing Director)	1.63	1.54	5.84%	0.19	8.58	0.18	6%	0.51%
2	Dr. Rajib Kumar Mishra Director (Whole Time Director)	1.36	1.21	12.40%	0.19	7.16	0.18	6%	0.42%
3	Dr. Ajit Kumar (Whole Time Director)	1.36	1.32	3.03%	0.19	7.16	0.18	6%	0.42%
4	Pankaj Goel (EVP & CFO)	0.87	0.78	11.54%	0.19	4.58	0.18	6%	0.27%
5	Rajiv Maheshwari (Company Secretary)	0.62	0.56	10.71%	0.19	3.26	0.18	6%	0.19%

(ii)	The percentage increase in the median remuneration of employees in the financial year;	The median remuneration of Employees including Whole time Director(s) was ₹ 0.19 Crores and ₹ 0.18 Crores in FY 2019-20 and FY 2018-19 respectively. The increase in median remuneration of employees (including WTDs) in FY 2019-20 as compared to FY 2018-19 is 6%.
(iii)	The number of permanent employees on the rolls of company;	The number of permanent employees on the rolls of the company as of 31st March 2020 and 31st March 2019 were 97 and 96 respectively.
(iv)	other than the managerial personnel in the last financial year and its	The average percentile increases made in the salaries of employees other than the managerial personnel in the last financial year was 4.12% and the percentile increase in the managerial remuneration was 7.95% during the same period.
(v)	Affirmation that the remuneration is as per the remuneration policy of the company.	Yes.

PARTICULARS OF THE TOP 10 EMPLOYEES (SECTION 197)

S. No.	Name & Designation	Nature of Employment (whether contractual or otherwise)*	Remuneration Received (amount in Rupees Crores)	Qualifications and Experience	Date of Commencement of Employment in PTC	Age (DOB)	Last Employment	Number of Equity Shares held in the Co.	If relative of any Director or Manager, name of such Director or Manager;
1	Deepak Amitabh, CMD	CMD	1.63	M.Sc. 34 years	3-Sep-03	8-Oct-60	IRS. Govt. of India	79557	NO
2	Dr. Rajib Kumar Mishra, Director	Marketing & BD, HR & SS	1.36	B.Tech (Electrical), Ph.D 33 years	20-Oct-11	1-Mar-63	Power Grid Corporation of India Ltd.	1800	NO
3	Dr. Ajit Kumar, Director	Commercial & Operations	1.36	B.Sc. Engg. (Electrical), MBA 38 years	2-Apr-15	8-Apr-59	NTPC Ltd.	NIL	NO
4	Rajiv Malhotra, Executive Director & CRO	CRO	1.03	B.Sc., PDPM, CFA 28 years	7-Jun-13	7-Nov-66	Athena Energy Ventures Pvt. Ltd.	NIL	NO
5	Harish Saran, Executive Director	Marketing	0.92	B.E. (Electrical) PGDOM 31 years	01-Oct-99	07-June -65	Power Grid Corporation of India Ltd.	62,000	NO



S. No.	Name & Designation	Nature of Employment (whether contractual or otherwise)*	Remuneration Received (amount in Rupees Crores)	Qualifications and Experience	Date of Commencement of Employment in PTC	Age (DOB)	Last Employment	Number of Equity Shares held in the Co.	If relative of any Director or Manager, name of such Director or Manager;
6	Pankaj Goel, Executive Vice President	EVP & CFO- Finance	0.87	Cost & Works Accountant, Chartered Accountant, B.Com, 26 years	17-Feb-09	19-Dec- 69	IRCTC Ltd.	2563	NO
7	Hiranmay De, Executive Vice President	Commercial and Operations	0.82	B.E. (Elec.) 31 years	20-Oct-03	1-Jun-64	Power Grid Corporation of India Ltd.	NIL	NO
8	Sanjeev Puri Senior Vice President	HR	0.67	B.Com, MPM&IR 35 years	29-Jun-15	25-Sept- 61	NTPC Ltd.	800	NO
9	Hira Lal Choudhary Senior Vice President	Commercial	0.67	B.E. (Electrical) 24 years	17-Oct-14	26-Jun- 71	JSW Power Trading Company Ltd.	NIL	NO
10	Mukesh Ahuja Vice President	Finance	0.64	Chartered Accountant, B.com 19 years	29-Dec-11	27-Nov- 72	TR Chadha & Co.	NIL	NO

^{*}All of the above are permanent employees of the Company

Remuneration is as per the Remuneration Policy of the Company as approved by Nomination & Remuneration Committee.

The Remuneration for the purpose of above table is defined as Total Cost to the Company (TCC) which includes variable Performance related pay.

In terms of the provisions of Section 197(12) of the Companies Act, 2013 read with Rule 5(2) of the Companies (Appointment and Remuneration of Managerial Personnel) Rules, 2014, no employee of the Company employed throughout the year who was in receipt of remuneration of Rs. One crore and two lacs or more in a year except for Shri Deepak Amitabh, CMD, Dr. Rajib Kumar Mishra, Director and Dr. Ajit Kumar, Director. Further, during the year under review, there was no employee of the Company employed for a part of year who was in receipt of remuneration of Rs. Eight lacs and fifty thousand or more per month.

Details of remuneration of CMD & other Whole Time Directors (remuneration of more than Rs. 1.02 Crores)

Name	Shri Deepak Amitabh	Dr. Ajit Kumar	Dr. Rajib Kr. Mishra
Designation	CMD	Director (Commercial & Operations)	Director (Marketing & BD)
Qualification	MSc., Ex- IRS	B.Sc. Engg. (Electrical), MBA, Ph.D	B.Tech (Electrical), Ph.D
Nature of Employment			
Whether contractual or otherwise	CMD	WTD	WTD
Nature of Duties of employees	Overall Managerial functions of company	Commercial & Operations)	Marketing & BD/ HR & SS
Last employment held	Government of India	NTPC	POWERGRID
Number of years of experience	37	40	35
Age	59	61	57
Date of commencement of employment (at Board Level)	25.01.2008	02.04.2015	24.02.2015
Gross Remuneration (figures in Rs. Crore)	1.63	1.36	1.36
No. of Equity Shares held (of Rs. 10/- each)	79,557	NIL	1800
Whether Relative of a Director or Manager	No	No	No
Other terms and conditions of Employment	-	-	-

For and on behalf of the Board

Sd/-(Deepak Amitabh) (Chairman & Managing Director) DIN: 01061535

Date : 11th August, 2020 Place : New Delhi



MANAGEMENT DISCUSSION AND ANALYSIS

Forward Looking Overview Statement:

The report contains forward-looking statements, identified by words like 'plans', 'expects', 'will', 'anticipates', 'believes', 'intends', 'projects', 'estimates' and so on. All statements that address expectations or projections about the future, but not limited to the Company's strategy for growth, product development, market position, expenditures and financial results, are forward-looking statements. Since these are based on certain assumptions and expectations of future events, the Company cannot guarantee that these are accurate or will be realized. The Company's actual results, performance or achievements could thus differ from those projected in any forward-looking statements. The Company assumes no responsibility to publicly amend, modify or revise any such statements on the basis of subsequent developments, information or events. The Company disclaims any obligation to update these forward-looking statements, except as may be required by law.

World Economy:

The lower than expected growth in FY19 at 3.6% coupled with the impact of the COVID-19 pandemic is expected to bring in a contraction in the global GDP by 4.9% in 2020. In a likely scenario of pandemic fading away in the second half of 2020, the global economy is projected to make a gradual catch up with a 5.4% growth in 2021 by the combined effect of normalized economic activity and policy support.

Emerging market and developing economies are expected to see contraction in the year 2020 at 3.0% and bounce back with a GDP growth of 5.9% in 2021. Public Finance is expected to prioritize the area of health, food and livelihoods of people affected by the contraction in economy & consequent loss of livelihood. There is an urgent need of global cooperation & multilateral cooperations in health and economic policy action to reduce its consequences and protect vulnerable populations. Policymakers continue to find ways & means for targeted fiscal, monetary, and financial market measures to support affected households and businesses.

Indian Economy:

India is the fastest-growing economy in the world and the fifth largest in 2019, with a nominal GDP of \$2.94 trillion. In terms of purchasing power parity, India's GDP ranks third in the world. Like other economies, the COVID19 pandemic has created an adverse impact for the people and economy of India. The International Monetary Fund (IMF) predicts India's FY2019-20 growth at 4.2% as compared to 7.2% during FY2018-19. The International Monetary Fund (IMF) predicts India's growth to contract at 4.5% during Year 2020. However, GDP growth is expected to recover sharply to 6% in 2021.

To mitigate the impact of pandemic, Indian Government has launched various schemes under Atmanirbhar Bharat, including spending on health care to strengthen the COVID-19 response, wage support, in-kind and cash transfers to lower-income households, deferral of tax payments as well as loan and liquidity support for small businesses and financial institutions.

Power Sector and Power Market Scenario:

Power is one of the most critical elements of creating and maintaining infrastructure (physical, social, digital and industrial) and is crucial for the economic growth and welfare of the nation. India's power sector has one of the most diversified sources of electrical energy in the world. The sources of power generation range from conventional such as coal, lignite, natural gas, oil, hydro and nuclear power to viable non-conventional sources such as wind, solar, small hydro, agricultural and domestic waste-based electricity etc. The diversified sources and large geographical extent have their own challenges in making electricity available to more than 1.35 billion people and industries spread across the nation.

Policy initiatives during the year:

2019-20 had been a year of bold policy initiatives & measure to make sector robust and financially sustainable.

- Since, 1st August 2019, Discoms are required to establish Letters of Credit
 in favour of the beneficiaries as a pre-requisite for scheduling of power by
 NLDC/RLDCs. Such initiatives are an effort towards making Discoms &
 Distribution business more responsible and upstream entities (generation
 & transmission) more sustainable.
- Government of India issued Draft Electricity (Amendment) Bill, 2020
 for public comments. The draft came up with various much-needed
 power sector reforms such as a concept of the Distribution Sub-licensee,
 reduction of Cross Subsidy as per Tariff Policy, Direct Benefit Transfer
 of Government Subsidies to consumers, requirement of Payment Security
 for scheduling and dispatch of power, timely approval of tariff, framing of
 National Renewable Energy Policy, enforcement of Renewable Purchase
 Obligation and incorporation of Electricity Contract Enforcement
 Authority for dispute resolution.

Snapshot: Total installed capacity of power stations in India stood at 370.04 GW as of March 2020 as compared to 356.10 GW in March 2019, an increase of 14.00 GW in one year depicting a growth of 3.9%. The energy generation stood at 1,283.69 BUs as compared to 1,267.20 BUs last year, a growth of 1.3%. The energy deficit was reduced to 0.5% as compared to 0.6% last year and the peak deficit was reduced to 0.7% from 0.8% last year.

Enabling policy framework in favour of renewable energy is propelled with twin objectives of making power available to all and reducing the environmental impacts arising out of using conventional sources. With the policy support from the Government and market interventions, the renewable capacity reached 86.75 GWs during FY20, a growth of 11.7% from the previous year.

Last year a new paradigm of market-based intervention for resolution of stressed assets was put forward by Ministry of Power with signing of agreements for 1900 MW between Discoms, PTC as the Aggregator and Generating Companies. The model became successful with the entire capacity becoming operational during FY 2019-20. Taking the model forward, Ministry of Power launched the Phase-II of the pilot scheme for stressed assets' resolution with a procurement of 2500 MW power in medium term basis with PTC India Limited as the Aggregator.

Real time Markets, wherein buyers and sellers have freedom & flexibility to buy and sell power as per changing demand & supply with an hour's notice, have commenced trading on exchanges from 1st June 2020, taking forward the market interventions in the development of power markets.

Opportunities and Threats:

Trading company plays a crucial role in India's power market in the present context of changing needs of consumers, higher demands and need to match demand and supply in different quantum and durations.

Trading activity has been contributing to the India's power sector since the last 20 years through market-based interventions. Going forward, the challenge will be to innovate solutions in power generation, transmission, distribution and trading to cater to the evolving demands. Power market will play an important role to optimize power costs for consumers as well as to create avenues for supply of power from generators to all regions. Going forward, bringing in efficiency measures in distribution segment through power procurement planning, streamlining of processes and IT enablement will be focus areas.

For some time, policy action towards addressing the sectoral headwinds has been visible at all levels. Issues related to enhancing service levels by distribution companies and reducing stress in the generation assets have been in focus. Setting a virtuous cycle of investment by providing certainty in the regulatory and policy space has been the objective. However, the cash flow challenge continues for the distribution utilities which sets in motion a rationing of liquidity to various generation units. This is further exacerbated by low availability of credit and partial views of the market structure.



Segment wise/ Product wise Performance:

In its twenty first year, your Company continued to demonstrate robust growth across all fronts. Your Company maintained its leadership position with a market share of 46.52% (including Cross Border) as compared to 45.47% during the previous year. During FY20, your company clocked an all-time high trading volume of 66,332 MUs, an increase of 6.14% from 62,491 MUs during FY19.

In the business mix, Short-Term contributed around 44.25% (previous year around 55%) wherein Long and Medium-Term contributed around 55.74% (45% in FY19) in the total traded volume.

The trading margin has been under pressure due to increased competitiveness and is around 3.64 paise/unit from 4.05 paise/unit in FY19. In FY 19 the trading margin had some forex component on account of supply of power to Bangladesh.

Short-Term bilateral trading volumes were at 6,735 MUs. Traded volumes on power exchanges were 22,618 MUs during FY20 as compared to 21,120 MUs in FY19. Further, your Company achieved Long and Medium-Term trading volume of 30,006 MUs (23,743 MUs in FY19), a growth of 26.37% on a year on year basis.

Cross-border trades have been of strategic importance to your Company. This year, cross border transactions contributed 10.41% (6,904 MUs) of the total traded volumes in FY20. Our cross-border portfolio and trading consists of all three major neighbouring countries namely Bhutan (5,938 MUs), Nepal (127 MUs) and Bangladesh (966 MUs) providing synergy to the energy diplomacy of our country.

MOP's flagship Pilot Scheme for resolution of stressed assets has yielded mixed results and PTC as an Aggregator had signed PPAs/PSAs for 1900 MW with the stressed Thermal Power Plants/ Distribution Licensees. This year the entire 1900 MW Pilot Scheme-I PPA/PSAs were operationalized and commenced power supply. With the success of this scheme, MOP launched Pilot Scheme Phase-II for stressed assets resolution for 2500 MW capacity. Your Company has been selected as the aggregator for this scheme also. In Cross-Border trading, your Company has signed PPA for procurement of power from the 720 MW Mangdechu HEP of Bhutan and PSAs have been signed with five beneficiary states. In this year, power from Mangdechhu HEP has started flowing to the beneficiary states.

PTC Retail, set up to facilitate power supply to the industrial and commercial consumers on the power exchanges, has seen considerable growth this year. With the value-added services, fueled by data analytics, our clientele is growing and has crossed 700 at the end of year. PTC acquired large corporate / PSU customers like HPCL, MRPL, Yamaha India and Hindalco etc.

Utilities have continued to repose their confidence in your Company for managing their power portfolio. Your company has been awarded Energy Portfolio Management assignment by Bihar State Power Holding Company for 3 years. The service offerings from your Company will include Demand Forecasting, Sales Planning and Power Scheduling. Your Company successfully implemented order received from REMCL on Power Portfolio Management for Indian Railways and facilitation of Scheduling and Operation of power. Your Company has been awarded Utility contracts for trading of Power on Power Exchanges for Uttarakhand, Chhattisgarh, Arunachal Pradesh and Tripura.

On corporate service offerings, your Company has been nominated for facilitating wheeling of power for ITC group on a Pan India basis, facilitation of Power Procurement for UP Metro Rail Corporation for all its drawl points across UP. Further, exclusive agreements have been entered with various Zonal Railways (Northern, North Western, North Central, Eastern Central, West Central and South Western Railways) for trading of power through PTC on Power Exchanges. PTC was awarded contract for providing assistance in sale and wheeling of excess power of ONGC Hazira Facility/ HPCL under Open

Major Utilities were added into PTC's growing clientele for sale/ purchase of Renewable power to cater the growing market demand for Cleaner Energy sources such as Power Company of Karnataka Limited (PCKL) for Solar/ Non-

Solar power, APGENCO for Sale of Surplus solar power and GRIDCO which is successful participant through PTC in various power procurement tenders.

With increased focus on power distribution performance improvement and reforms, your Company is rendering technical and advisory support to power distribution business functions including power portfolio optimization (power trading and scheduling), commercial optimization (metering and billing), network operation and maintenance, and regulatory support. Across this domain, PTC is supporting large government institutions in Madhya Pradesh, Gujarat and Maharashtra and is in continuous pursuit of replicating their success for other identified customers.

Your Company is also promoting energy optimization for the large maritime ports, Special Economic Zones, etc. under the existing regulatory framework of power distribution. Your Company is actively pursuing various opportunities and is in discussions with diverse institutional stakeholders for facilitating them in implementing such models in Smart Cities, IPDS, Energy Efficiency Programs, Renewable Energy Programs, et cetera.

Your Company is also actively rendering advisory services for development of T&D infrastructure by supporting key customers in preparation of DPRs, engineering and estimation, bid process management and project supervision. Your Company has extended its portfolio to industries of Oil & Gas, Heavy Industries, and Special Economic Zones.

Further, the consultancy business also continued to receive assignments for supporting clients in regulatory aspects, conducting feasibility studies, open access and support in procurement of Renewable energy, etc.

Your Company has continued in positioning itself as a credible service-oriented organization in energy efficiency business. Among the major orders, PTC has received order from EESL for providing AMC services for streetlight project in Gujarat for a period of 5 years and orders from Indian Railways for conducting Energy Audits of Railway Stations in Jaipur and Bikaner Zone. With an inhouse team, PTC carried out energy audit services across key accounts including Indian Railways, various Public Water Works and Sewerage Systems across the country, office space audits for corporates and public sector undertakings.

PTC Subsidiaries:

PTC India Financial Services Limited (PFS), with an IFC accredited status by RBI, recorded revenue of ₹ 1,369.71 Crores during FY20 as compared to last year's revenue of ₹ 1,336.51 Crores. Interest income for the FY20 has increased to ₹ 1,324.25 Crores as against previous year's ₹ 1,285.17 Crores. The Profit Before Tax is ₹ 172.04 Crores and Profit After Tax for FY20 is ₹ 110.00 Crores. Earnings per share for FY20 stood at ₹ 1.71 per share.

PTC Energy Limited (PEL) has renewable energy portfolio of 288.8 MW consisting of 50 MW wind power projects in Madhya Pradesh, 50 MW wind power project in Karnataka and 188.8 MW wind power projects in Andhra Pradesh. The projects use leading edge wind turbine technologies from reputed OEMs. PEL has entered into firm Long-Term power sale agreements for all of its projects with respective State Discoms. PEL recorded revenue of ₹ 304.63 Crores during FY 20 and Profit After Tax of ₹ 9.39 Crores.

Outlook:

Going forward, your Company intends to consolidate its core trading business and would like to expand its value-added services as an integrated energy solutions provider. The trading & advisory services related business opportunity towards resolution of stressed assets, services in renewable energy space and O&M services for SEZs/ Industrial Zones/ distribution utilities will remain our thrust areas. To cater to the changing dynamics of the sector, expectations of customers and growth aspirations of your Company, we will keep on augmenting offerings in the form of advisory, energy efficiency and other related services.

Risks and Concerns:

Your Company has been diligently following a structured and disciplined approach to manage risk as outlined in its Risk Management Policy. Risk Reports and Risk Matrices for every business template is used to aid in decision



making process. Your Company's overall approach to Risk Management is aligned with the business objectives to ensure sustainable business growth. The risk management framework has further been strengthened by implementation of Group Exposure Norms. Your Company is committed to promote a proactive approach in evaluating, resolving and reporting risks associated with its businesses.

Internal Control System and their accuracy:

The Company has in place robust internal financial controls. The Board has adopted the policies and procedures for ensuring the orderly and efficient conduct of the company's business, including adherence to the Company's policies, safeguarding of its assets, the prevention and detection of fraud and errors, the accuracy & completeness of the accounting records and the timely preparation of reliable financial disclosures.

The Company has appointed M/s. Grant Thornton for review and validation of the framework.

Discussion on Financial Performance with respect to Operational Performance

On a stand-alone basis, total revenue grew by 21% to ₹ 16,488.30 crores in FY20 as against ₹ 13,627.29 crores in FY19. Your Company clocked all time high trading volumes of 66,332 MUs which is 6.15% higher than last year's volume of 62,491 MUs. The Profit After Tax at ₹ 320.11 Crores grew by 22.03%

as compared to the previous financial year of ₹ 262.32 Crores. EPS increased to ₹ 10.81 as compared to ₹ 8.86 in FY19.

On a consolidated basis, total revenue grew by 18.57% to ₹ 18,123.57 Crores as against ₹ 15,285.25 Crores in FY19. Profit After Tax stood at ₹ 406.06 Crores as against ₹ 489.75 Crores in FY19 and EPS increased to ₹ 12.42 as compared to ₹ 14.37 in FY19.

Material developments in Human Resource / Industrial Relations front, including number of people employed

Your Company recognizes that people are its key resource. Human resources play a pivotal role in enabling smooth implementation of key strategic decisions through leadership and ethical progress. Your Company aims at providing an environment where continuous learning takes place to meet the changing demands and priorities of the business including emerging businesses. Your Company has 97 employees with diverse experience and skill sets to manage your Company and to take it to further heights.

For and on behalf of the Board

Sd/-(Deepak Amitabh) (Chairman & Managing Director) DIN: 01061535

Date: 11th August, 2020 Place: New Delhi.



REPORT ON CORPORATE GOVERNANCE

As a listed Company and a good corporate entity, PTC is committed to sound corporate practices based on conscience, openness, fairness, professionalism and accountability paving the way in building confidence among all its stakeholders for achieving sustainable long-term growth and profitability.

COMPANY'S PHILOSOPHY ON THE CODE OF GOVERNANCE

Corporate Governance is about maximizing shareholder value legally, ethically and sustainably. At PTC, the goal of corporate governance is to ensure fairness for every stakeholder. We believe sound corporate governance is critical to enhance and retain investor trust. Our corporate governance report for fiscal 2020 forms part of this Annual report.

Corporate Governance implies governance with highest standards of professionalism, integrity, accountability, fairness, transparency, social responsiveness and business ethics for efficient and ethical conduct of business. Your Company's endeavor has been to inculcate good Corporate Governance practices in its organizational and business systems and processes with a clear goal to not merely adhere to the law to comply with the statutory obligations, but also to follow the spirit underlying the same.

The Corporate Governance practices followed by the Company include the corporate structure, its culture, policies and practices, personal beliefs, timely and accurate disclosure of information, commitment to enhancing the shareholder while protecting the interests of all the stakeholders.

Your Company is committed to and firmly believes in practicing good Corporate Governance practices as they are critical for meeting its obligations towards shareholders and stakeholders. The Company's governance framework is based on the following principles which adhere to sound Corporate Governance practices of transparency and accountability:

- Constitution of Board of Directors with an appropriate blend of Executive and Non-Executive Directors committed to discharge their responsibilities and duties.
- Compliance with all governance codes, Listing Agreements, other applicable laws and regulations.
- Timely and balanced disclosure of all material information relating to the Company to all stakeholders.
- Adoption of 'Code of Conduct' for Directors and Senior Management, and 'Code of Ethics' and 'Policy on Prohibition of Insider Trading' and effective implementation thereof.
- Sound system of Risk Management and Internal Control.
- Regular update of PTC website <u>www.ptcindia.com</u> to keep stakeholders informed.

BOARD OF DIRECTORS

The Company firmly believes that an active, well-informed and independent Board is necessary to ensure the highest standards of Corporate Governance to bring objectivity and transparency in the Management. The Board of Directors is entrusted with the ultimate responsibility of the management, general affairs, direction and performance of the Company and has been vested with the requisite powers, authorities and duties.

SELECTION OF THE BOARD

In terms of the requirement of the provisions of the Companies Act, 2013 and SEBI (Listing Obligations and Disclosure Requirements) Regulations, 2015 (hereinafter referred to as the 'Listing Regulations'), the Nomination & Remuneration Committee has been designated to evaluate the need for change in the composition and size of the Board of the Company and to select members to fill Board vacancies and nominating candidates for election by the shareholders at the Annual General Meeting.

COMPOSITION OF BOARD

The Board of Directors along with its Committee(s) provides leadership and guidance to the Company's management and directs, supervises and controls the performance of the Company. The Board of Directors of the Company comprises of distinguished personalities including CMD, WTDs, nominee of the Ministry of Power, Government of India, Director level officers as nominee Directors from the Promoter Companies and Independent Directors of high repute who are well known in their respective fields. As at the end of Financial Year 2019-20, the Board comprised of 16 Directors out of which one (1) is a Chairman & Managing Director (CMD), two (2) are Whole Time Directors and thirteen (13) are Non-Executive Directors which constitutes eight (8) Independent Directors and five (5) nominee Directors.

The composition of Board of Directors of your Company as on 31.03.2020 was as under:

Category	Name of Director	Remarks
Chairman & Managing Director	Shri Deepak Amitabh	
Whole time Directors	Dr. Ajit Kumar	
	Shri Rajib Kumar Mishra	
Nominee Directors (Non - Executive)	Shri Mritunjay Kumar Narayan	Nominee, MoP, GoI
	Shri Anand Kumar Gupta	Nominee- NTPC
	Shri Mahesh Kumar Mittal	Nominee- NHPC
	Shri Naveen Bhushan Gupta	Nominee-PFC
	Shri Rajeev Kumar Chauhan	Nominee- POWERGRID
Independent	Shri Jayant Purushottam Gokhale	
Directors	Shri Rakesh Kacker	
	Ms. Bharti Prasad	
	Ms. Sushama Nath	
	Shri Devendra Swaroop Saksena	
	Shri Atmanand	
	Shri Ramesh Narain Misra	
	Shri K.V. Eapen	

All Independent Directors of the Company qualify the conditions of their being independent and all the Independent Directors have also furnished the declaration of independence as laid down under Section 149 (6) of the Companies Act, 2013 and Regulation 16(1) (b) of the Listing Regulations.



ATTENDANCE RECORDS AND OTHER DIRECTORSHIPS/ COMMITTEE MEMBERSHIPS

The details of directorships held and committee membership/ chairmanship held and attendance of the directors at the Board Meetings and at the last Annual General Meeting is given below: -

Sr. No.	Name of the Director	Category of Director	Board Mee FY 201		Attendance at Last AGM	No. of Directorships in	No. of Committee Chairmanship/
			Held during the Tenure	Attended	(held on 30/09/2019)	other companies held as on 31st March, 2020	Membership as on 31st March, 2020 (Audit & SRC)
1.	Shri Deepak Amitabh (DIN: 01061535)	Chairperson & Executive Director,	5	5	Y	2	-
2.	Shri Ajit Kumar (DIN: 06518591)	Executive Director	5	5	Y	3	-
3.	Shri Rajib Kumar Mishra (DIN: 06836268)	Executive Director	5	5	Y	2	2
4.	Shri Arun Kumar Verma* (DIN: 02190047)	Non-Executive - Nominee Director	1	0	NA	NA	NA
5.	Shri Mritunjay Kumar Narayan# (DIN: 03426753)	Non-Executive - Nominee Director	3	3	NA	2	-
6.	Shri A.K. Gupta (DIN: 07269906)	Non-Executive - Nominee Director	5	5	N	9	1
7.	Dr. Atmanand@ (DIN: 06398097)	Non-Executive - Independent Director	5	4	N	1	1
8.	Ms. Bharti Prasad (DIN: 03025537)	Non-Executive - Independent Director	5	5	Y	1	3
9.	Shri Chinmoy Gangopadhyay@@ (DIN: 02271398)	Non-Executive - Nominee Director	0	0	N	NA	NA
10.	Shri Devendra Swaroop Saksena (DIN: 08185307)	Non-Executive - Independent Director	5	5	Y	-	-
11.	Shri Jayant Purushottam Gokhale (DIN: 00190075)	Non-Executive - Independent Director	5	5	Y	1	2
12.	Shri. K.V. Eapen\$ (DIN: 01613015)	Non-Executive - Independent Director	2	2	N/A	NA	NA
13.	Shri Mahesh Kumar Mittal (DIN: 02889021)	Non-Executive - Nominee Director	5	4	N	2	1
14.	Shri Naveen Bhushan Gupta% (DIN: 00530741)	Non-Executive - Nominee Director	4	3	N	8	1
15.	Shri Rajeev Kumar Chauhan (DIN: 02018931)	Non-Executive - Nominee Director	5	1	N	10	-
16.	Shri Rakesh Kacker (DIN: 03620666)	Non-Executive - Independent Director	5	5	Y	3	4
17.	Shri Ramesh Narain Misra (DIN: 03109225)	Non-Executive - Independent Director	5	5	Y	2	-
18.	Ms. Sushama Nath (DIN: 05152061)	Non-Executive - Independent Director	5	5	N	1	3

In line with Listing Regulations, only the Chairmanship and Membership of Audit Committee and Stakeholder Relationship Committee have been taken into consideration in reckoning the membership/chairmanship of committees in all other public Companies.

- 1. * Cessation w.e.f. July 12, 2019
- 2. # Appointed w.e.f. October 01, 2019
- 3. @ Cessation w.e.f. July 01, 2020
- 4. @ @Cessation w.e.f. May 01, 2019
- 5. % Appointed w.e.f. August 07, 2019 and ceased w.e.f. $1^{\rm st}$ July, 2020
- 6. \$ Appointed w.e.f. October 30, 2019 and ceased w.e.f. 4^{th} May, 2020

Note: -

- (a) Shri S.S. Mundra, former Dy. Governor of Reserve Bank of India has joined as Independent Director w.e.f. 1st July, 2020;
- (b) Smt. Preeti Saran, former Secretary, Ministry of External Affairs, Government of India has joined as Independent Director w.e.f. 2nd August, 2020;
- (c) Smt. Parrminder Chopra, Director (Fin.), PFC has been appointed as nominee Director of PFC w.e.f. 2nd August, 2020.
- (d) Shri A.K. Gupta, nominee Director of NTPC has ceased to be Director on 01.08.2020.



The Board confirm that the Independent Directors fulfill the conditions specified in these regulations and are independent of the management. The Independent Directors are not aware of any circumstance or situation, which exist or may be reasonably anticipated, that could impair or impact their ability to discharge their duties with an objective Independent judgment and without any external influence. Further, in terms of notification issued by Ministry of Corporate Affairs, all the Independent Directors of the Company are registered in Independent Director's Databank maintained by Indian Institute of Corporate Affairs. A formal letter of appointment to Independent Directors as provided in Act has been issued and the draft of the same is disclosed in Investors section on website of the Company viz. https://ptcindia.com/wp-content/uploads/2019/07/Terms-Appointment-Independent-Director.pdf.

The Number of Directorships, Chairmanships and Committee Memberships of each Director is in Compliance with the relevant provisions of the Companies Act, 2013 and the Listing Regulations.

The Non-executive Directors do not have any shareholding in the Company. Further, Directors are not relatives of each other and none of the employees of the Company are relative of any of the Directors.

As mandated by the Listing Regulations, none of the directors of the Company are members of more than ten Board level committees or are the Chairman of more than five Board level committees in other companies in which they are directors.

It is conformed that -

Name of other listed entities in which our Directors are Director as on 31.03.2020

S. No.	Directors Name	Directorship in other Listed entities	Skill / Expertise / Competence	Category
1.	Shri Deepak Amitabh (CMD)	PTC India Financial Services Limited	Ex-IRS- overall managerial functions	CMD
2.	Dr. Ajit Kumar		Vast and rich experience in field of power sector	WTD
3.	Dr. Rajib Kumar Mishra	PTC India Financial Services Limited	Vast and rich experience in field of power sector	WTD
4.	Shri Mritunjay Kumar Narayan (MoP)	Power Finance Corporation Limited Rural Electrification Corporation Limited	Joint Secretory, MoP, (IAS- UP 1995). Vast and rich experience in field of Govt. sector	Nominee Director
5.	Shri A.K. Gupta	NTPC Limited	Graduated in Electrical Engineering, over 38 years of experience in Power Projects.	Nominee Director
6.	Dr. Atmanand	Central Bank of India	M.A, M.Phil, Ph.D (Economics), Director MDI, Murshidabad.	Independent Director
7.	Ms. Bharti Prasad	-	IAAS (Retd.), Ex- Deputy Comptroller & Auditor General of India (C & AG), vast and rich experience in field of Finance/ Administration.	Independent Director
8.	Shri Devendra Swaroop Saksena	-	IRS (Retd.), Ex- Principal Chief Commissioner of Income Tax Mumbai, rich and vast experience in field of Finance.	Independent Director
9.	Shri Jayant Purushottam Gokhale		Chartered Accountant (Fin & Accounts)	Independent Director
10.	Shri K.V. Eapen	-	IAS (Retd). Ex Secy. to the Govt. of India. Vast and rich experience in field of Finance/ Administration.	Independent Director
11.	Shri M.K. Mittal	NHPC Limited	Director (Finance) NHPC, M. Com (Gold medalist), Rich and vast experience in field of Finance	Nominee Director
12.	Shri Naveen Bhushan Gupta	Power Finance Corporation Limited	Director (Finance) PFC, Rich and vast experience in field of Finance	Nominee Director
13.	Shri Rajeev Kumar Chauhan	Power Grid Corporation of India Limited	Director (Projects) PGCIL, Graduate in Electrical Engineering from IIT Roorkee.	Nominee Director
14.	Shri Rakesh Kacker	PTC India Financial Services Limited	Ex (Retd.), Ex Secretary to the Govt. of India. Vast and rich experience in field of Finance/ Administration.	Independent Director
15.	Shri Ramesh Narain Misra	Indraprastha Gas Limited	Ex- CMD SJVN Ltd, Engineer from MNRE Allahabad, Master's in finance from IGNOU, Rich and vast experience in field of Power Sector.	Independent Director
16.	Ms. Sushama Nath	-	IAS (Retd.), Ex-Secretary Ministry of Finance, vast and rich experience in field of Finance/Administration.	Independent Director



CHANGES IN DIRECTORSHIP OF THE COMPANY DURING THE FY 2019-20

During the Financial Year 2019-20, there were following changes in the composition of Board of Directors of the Company:

Sr. No.	Name of Director	Joining/ Cessation	Date of joining/ Cessation
1	Shri Chinmoy Gangopadhyay	Cessation	May 01, 2019
2	Shri Arun Kumar Verma	Cessation	July 12, 2019
3	Shri Naveen Bhushan Gupta	Appointment	August 07, 2019
4	Shri Mritunjay Kumar Narayan	Appointment	October 01, 2019
5	Shri K. V. Eapen	Appointment	October 30, 2019

BOARD MEETINGS

The Board meets at least once in every quarter to discuss and decide on inter alia business strategies/ policies and review the financial performance of the Company and its subsidiaries and other items on agenda. Additional meetings are held from time to time as and when necessary.

The notice of each Board Meeting is given in writing to each director of the Company. The agenda along with the relevant notes and other material information are sent to each director in advance and in exceptional cases tabled at the meeting which includes price sensitive information.

Also, the Board meetings of the Company have been held with proper compliance of the provisions of Companies Act, 2013, Listing Regulations and Secretarial Standards, as applicable thereon.

During the financial year ended 31^{st} March 2020, the Board met five (5) times as against the minimum requirement of four Board Meetings.

The details of the Board Meeting held during the financial year 2019-20 are as under: -

Sr. No.	Date	Board strength	Number of Directors present
1.	May 14, 2019	14	11
2.	August 7, 2019	14	13
3.	October 30, 2019	15	14
4.	December 24, 2019	16	14
5.	February 05, 2020	16	15

Details of attendance of each director at the meeting of the board of directors:

NAME of Director	14-May-19	07-Aug-19	30-Oct-19	24-Dec-19	05-Feb-20
Shri. Deepak Amitabh	Yes	Yes	Yes	Yes	Yes
Dr. Rajib Kumar Mishra	Yes	Yes	Yes	Yes	Yes
Dr. Ajit Kumar	Yes	Yes	Yes	Yes	Yes
Dr. Arun Kumar Verma (MoP), Ceased w.e.f. 12.07.2019	No	-	-	-	-
Shri Mritunjay Kumar Narayan (MoP), Joined w.e.f. 01.10.2019	-	-	Yes	Yes	Yes
Shri Anand Kumar Gupta (NTPC)	Yes	Yes	Yes	Yes	Yes
Dr. Atmanand (I.D)	No	Yes	Yes	Yes	Yes
Ms. Bharti Prasad (I.D)	Yes	Yes	Yes	Yes	Yes
Shri Chinmoy Gangopadhyay. (PFC) Ceased w.e.f. 01.05.2019	-	-	-	-	-
Shri Devendra Swaroop Saksena (I.D)	Yes	Yes	Yes	Yes	Yes
Shri Jayant Purushottam Gokhale (I.D)	Yes	Yes	Yes	Yes	Yes
Shri K.V. Eapen (I.D), Joined w.e.f, 30-10-2019	-	-	-	Yes	Yes
Shri Mahesh Kumar Mittal. (NHPC)	No	Yes	Yes	Yes	Yes
Shri Naveen Bhushan Gupta (PFC) Joined w.e.f. 07.08.2019	-	Yes	Yes	No	Yes
Shri Rajeev Kumar Chauhan (PGCIL)	Yes	No	No	No	No
Shri. Rakesh Kacker (I.D)	Yes	Yes	Yes	Yes	Yes
Shri Ramesh Narain Misra (I.D)	Yes	Yes	Yes	Yes	Yes
Ms. Sushama Nath (I.D)	Yes	Yes	Yes	Yes	Yes

BOARD PROCEDURE

(i) Decision making process

The Board of Directors acts as trustees of stakeholders and is responsible for the overall functioning of the Company. With a view to professionalize all corporate affairs and setting up systems and procedures for advance planning of matters requiring discussion/decisions by the Board, the Company has defined appropriate guidelines for the meetings of the Board of Directors. These Guidelines facilitate the decision-making process at the meetings of Board, in well informed and proficient manner.

- (ii) Scheduling and selection of Agenda items for Board /Committee Meetings
 - (a) The meetings are being convened by giving appropriate notice after obtaining the approval of the Chairman of the Board/Committee. To address urgent needs, meetings are also being called at shorter notice. The Board is also authorized to pass Resolution by Circulation in case of business exigencies or urgency of matters.
- (b) Detailed agenda, management reports and other explanatory statements are circulated in advance amongst the members for facilitating meaningful, informed and focused decisions at the meetings. The Company Secretary while preparing the Agenda ensures that all the applicable provisions of law, rules, guidelines etc. are adhered to. The Company ensures compliance of all the applicable provisions of the Companies Act, 2013, SEBI Guidelines, Listing Regulations, and various other statutory requirements.
- (c) All the department heads are notified of the Board meeting in advance and are requested to provide the details about the matters concerning their department requiring discussion/approval/decision at the Board meetings. Based on the information received, the agenda papers are prepared and submitted by concerned Department Heads to the Chairman for obtaining approval. Duly approved agenda papers are circulated amongst the Board members by the Company Secretary.



- (d) Where it is not practicable to attach any document or the agenda due to its confidential nature, the same is tabled before the meeting with the approval of the Chairman. In special and exceptional circumstances, additional or supplemental item(s) to the agenda are circulated. Sensitive subject matters are discussed at the meeting without written material being circulated.
- (e) The meetings are usually held at the Company's Registered Office in New Delhi.
- (f) In addition to detailed agenda being already circulated, presentations are also made at the Board/ Committee meetings covering Finance, Operations & Sales, Human Resources, Marketing and major business segments of the Company to facilitate efficient decision making.
- (g) The members of the Board have complete access to all information of the Company. The Board is also free to recommend inclusion of any matter in agenda for discussion. Senior management officials are called to provide additional inputs to the items being discussed by the Board, as and when necessary.
- (h) Recording minutes of proceedings at the Board Meeting

The minutes of the proceedings of each Board/Committee meeting are recorded and are duly entered in the minute book kept for the purpose. The draft minutes of each Board/ Committee meeting are circulated amongst the Board/ Committee members for their comments and thereafter final minutes are also circulated and thereafter, placed the same in the next Board Meeting/ committee meeting for their noting/confirmation.

(i) Follow-up mechanism

The guidelines laid down for the Board and Committee Meetings ensures that an effective post meeting follow-up & review has been done. The actions taken on the decisions are reported to the Board/Committee in the form of Action Taken Report (ATR) tabled at the immediately succeeding meeting of the Board/Committee for noting by the Board/Committee.

DISCLOSURES

- Inter-se relationships between Directors and Key Managerial Personnel of the Company: NIL
- Number of Shares and Convertible Instruments held by Non Executive Directors: NIL

SEPARATE MEETING FOR INDEPENDENT DIRECTORS

The Independent Directors of the Company meet at least once in a calendar year without the presence of Executive Directors and Management Personnel. Such Meeting reviews the performance of Non-Independent Directors and the Board as a whole, review the performance of Chairman of the Board, assess the quality, quantity and time lines of the flow of information between management and the Board that is necessary for it to effectively and reasonably perform its duties. A meeting of Independent Directors was held on 30-10-2019 without the presence of any other director or any personnel of the Company.

FAMILIARIZATION PROGRAMME FOR INDEPENDENT DIRECTORS

At the time of appointing an Independent Director, a formal letter of appointment is given to him/her, which inter-alia explains the role, functions, duties and responsibilities expected from him/her as a Director of the Company. The Director is also explained in detail the compliances required from him under the Companies Act 2013, the Listing Regulations and other relevant rules & regulations. The Chairman & Managing Director also has one to one discussion with the newly appointed director to familiarize him/her with the Company's Operations. The Board Members are provided with necessary documents, reports and policies to enable them to familiarize with

the Company's Procedures and Practices. Periodic presentations are made at the Board and Committee Meetings on Business and performance update of the Company.

Moreover interactive meets are organized from time to time where they get opportunity to interact with Senior Management, Head of departments and other key personnel of the organization. All-important corporate communications/ announcements are forwarded to all the Independent Directors on regular basis to keep them abreast with what is happening in the Company. Independent Directors have the freedom to interact with the Company's management as and when required.

Ongoing familiarization aims to provide insights into the Company and the business environment to enable the Independent Directors to be updated of newer challenges, risks and opportunities relevant in the Company's context and to lend perspective to the strategic direction of the Company.

The familiarization program has been uploaded on the website of the Company at https://ptcindia.com/wp-content/uploads/2019/07/FAMILIARISATION-PROGRAMME-MODULE.pdf

COMMITTEES OF THE BOARD OF DIRECTORS

The Board has constituted many functional Committees depending on the business needs and legal requirements. The Statutory Committees constituted by the Board on the date of the Report are as follows:

- > Audit Committee
- Nomination & Remuneration / Compensation (ESoP) Committee
- > Stakeholders Relationship Committee /
- > Code of Ethics and Prohibition of Insider Trading Committee
- Corporate Social Responsibility Committee

In addition to the above statutory committees, Investment Committee, the Group of Directors for Business Development has also been constituted. The Board, from time to time, for specific purposes constitute Group of Directors as may be required.

2.1 AUDIT COMMITTEE

a) COMPOSITION

As on March 31, 2020, the Audit Committee comprises of 4 (Four) Directors, all of whom are Independent. All members of the Committee possess knowledge of Corporate Finance, Accounts and Corporate Laws. The composition of the Audit Committee meets the requirements of Section 177 of the Act and Regulation 18 of SEBI Listing Regulations.

Pursuant to the provisions of Section 177 of the Companies Act, 2013 and the provisions of the Listing Regulations, Audit Committee has been constituted by the Board of Directors.

The Committee comprises of the following members:

Sr. No.	Name of the Committee Member	Designation	Status
1.	Shri Jayant Purshottam Gokhale	Chairman	Independent Director
2.	Shri Rakesh Kacker	Member	Independent Director
3.	Ms. Bharti Prasad	Member	Independent Director
4.	Ms. Sushama Nath	Member	Independent Director



Shri Rajiv Maheshwari, Company Secretary acts as the Secretary to the Committee. The Chairman of the Audit Committee also attended the last Annual General Meeting of the Company held on September 30, 2019.

b) Terms of Reference

The terms of reference of the Audit Committee and its role & powers as specified in Section 177 of the Companies Act, 2013 and Regulation 18 of SEBI Listing Regulations, as amended from time to time, inter alia, includes the following:

- Oversight of the Company's financial reporting process and the disclosure of financial information to ensure that the financial statement is correct, sufficient and credible;
- Recommending to the Board, the appointment, re-appointment or removal of the statutory auditor and the fixation of audit fees.
- c. Reviewing with management the periodical financial statements before submission to the Board for approval, with particular reference to (i) changes in accounting policies and practices, (ii) major accounting entries involving estimates based on exercise of judgment by management, (iii) qualifications in draft audit report (if any), (iv) significant adjustments made in financial statements arising out of the audit, (v) the going concern assumption, (vi) compliance with accounting standards, (vii) compliance with listing and other legal requirements concerning financial statements, (viii) Disclosures of any related party transactions i.e. transactions of the Company of material nature, with promoters or the management, their subsidiaries or relatives etc. that may have potential conflict with the interest of the company at large;
- Reviewing with the management, performance of statutory and internal auditors, the adequacy of internal control systems and recommending improvements to the management;
- e. Reviewing the adequacy of internal audit functions;
- f. Discussion with internal auditors any significant findings and followup thereon;
- g. Reviewing the findings of any internal investigations by the internal auditors into the matters where there is suspected irregularity or a failure of internal control systems of a material nature and reporting the matter to the Board.
- h. Discussion with statutory auditors before the audit commences, about the nature and scope of audit as well as post-audit discussion to ascertain any area of concern.
- Approval of appointment of CFO (i.e., the whole-time Finance Director or any other person heading the finance function or discharging that function) after assessing the qualifications, experience & background, etc. of the candidate.
- Any other work as may be assigned by the Board of Director (s) of the Company from time to time.

The terms of reference stipulated by the Board to the Audit Committee are as per Listing Regulations and Section 177 of the Companies Act, 2013. The CFO, Representatives of Internal auditors and statutory auditors of the Company attend the meetings of Audit Committee. The minutes of the Committee were placed before the Board of Directors for information. PTC has not denied any personnel access to the Audit Committee of the company in respect of any matter. There was no case of alleged misconduct.

c) Number of Committee Meetings and Attendance

During the year 2019 - 20, the Committee met five (5) times i.e. May 14, 2019, August 07, 2019, October 30, 2019, December 18, 2019 and February 05, 2020.

The details of Committee meetings and its members' attendance during FY 2019-20 is mentioned below:-

Sr.	Name of Director	Audit Committee Mee	
No.		Held during the Tenure	Attended
1.	Shri Jayant Purushottam Gokhale	05	05
2.	Shri Rakesh Kacker	05	05
3.	Ms. Bharti Prasad	05	05
4.	Ms. Sushama Nath	05	05

2.2 NOMINATION & REMUNERATION / COMPENSATION (ESOP) COMMITTEE

Pursuant to the provisions of Section 178 of the Companies Act, 2013 and the provisions of the Listing Regulations, Nomination & Remuneration Committee has been constituted by the Board of Directors.

 a) The Composition of the Nomination and Remuneration is as per Section 178 of the Companies Act, 2013 and Regulation 19 of Listing Regulations. The Committee comprises of following Directors:

Sr. No.	Name of Committee Member	Designation	Status
1	Shri. Rakesh Kacker	Chairperson	Independent Director
2	Shri Deepak Amitabh	Member	Executive Director (CMD)
3	Shri Arun Kumar Verma*	Member	Non- Executive Director
4	Shri Mritunjay Kumar Narayan#	Member	Non- Executive Director
5	Ms. Sushama Nath	Member	Independent Director

- 1. * Cessation w.e.f. July 12, 2019
- 2. # Appointed w.e.f. October 01, 2019

Shri Rajiv Maheshwari, Company Secretary acts as the Secretary to the Committee. The Committee is Chaired by an Independent Director. The Chairman of the Committee also attended the last Annual General Meeting of the Company held on September 30, 2019

b) Terms of Reference

The terms of reference of Nomination & Remuneration Committee includes:

- To identify persons who are qualified to become Directors and who
 may be appointed in senior management in accordance with the
 criteria laid down and to recommend to the Board their appointment
 and/or removal;
- To carry out evaluation of every Director's performance;
- To formulate the criteria for determining qualifications, positive attributes and independence of a Director, and recommend to the Board a policy, relating to the remuneration for the Directors, key managerial personnel, sr., management and other employees;
- To formulate the criteria for evaluation of Independent Directors and the Board;
- To devise a policy on Board diversity;



- To recommend/ review remuneration of the Managing Director(s) and Whole time Director(s) based on their performance and defined assessment criteria;
- To administer, monitor and formulate detailed terms and conditions of the Employees' Stock Option Scheme.
- c) Number of Committee Meetings and Attendance

During the year 2019 - 20, the N&R Committee met Four (4) times i.e. May 14, 2019, October 24, 2019, December 02, 2019 and January 31, 2020.

The details of Committee meetings and its attendance during FY 2019-20 is mentioned below: -

Sr.	Name of Director	N & R Committee Meetings	
No.		Held during the Tenure	Attended
1.	Shri Rakesh Kacker	04	04
2.	Shri Deepak Amitabh	04	04
3.	Shri Arun Kumar Verma*	01	01
4.	Shri Mritunjay Kumar Narayan#	03	02
5.	Ms. Sushama Nath	04	04

- 1. * Cessation w.e.f. July 12, 2019
- 2. # Appointed w.e.f. October 01, 2019

PERFORMANCE EVALUATION OF DIRECTORS (including Independent Directors)

Pursuant to the provisions of the Companies Act, 2013 and the Listing Regulations, the Board has carried out the annual performance evaluation of its own performance, its committees and individual directors including Chairman of the Board. The exercise was carried through a structured evaluation process covering various aspects of the Board including committees and every Directors functioning such as composition of Board and committees, experience and competencies, performance of specific duties and obligations, governance issues, etc. A questionnaire formed key part of the evaluation process for reviewing the functioning and effectiveness of the Board. The evaluation process focused on various aspects of the Board and Committees functioning such as structure, composition, quality, board meeting practices and overall Board effectiveness. The above criteria are based on the Guidance Note on Board Evaluation issued by the Securities and Exchange Board of India on January 5, 2017.

The Nomination and Remuneration Committee reviewed the performance of individual directors including Independent Directors on the basis of criteria such as the contribution of the individual director to the Board and committee meetings like meaningful and constructive contribution and inputs in meetings, etc.

OUTCOME OF EVALUATION PROCESS

The Board was satisfied with the professional expertise and knowledge of each of its Directors. All the Directors effectively contributed to the decision making process by the Board. Further, all the Committees were duly constituted and were functioning effectively. The Board also expressed its satisfaction in relation to the provision of supporting documents to the Board enabling it to assess the policy & procedural requirements for proper functioning of the Company. The Board expressed its satisfaction with the decision making and decision implementing procedure followed by it. The Directors express their satisfaction with the evaluation process.

REMUNERATION

Detail of Remuneration to Chairman & Managing Director and Whole-time Directors of the Company during FY 2019-20

The appointment and remuneration of executive directors including Chairman & Managing Director and Whole Time Directors is governed by the recommendations of the Nomination & Remuneration Committee, resolutions passed by the Board of Directors and shareholders of the Company. The remuneration package and terms and conditions of appointment of Chairman & Managing Director and Whole Time Directors are governed by the respective appointments. Their remuneration package comprises of salary, perquisites and PRP, after due approval.

The details of remuneration paid to CMD and WTDs during the financial year ended $31st\ March\ 2020$ is as under: -

Sr.	Director	Designation	Remuneration (figures in ₹ Crores)- FY 2019-20
1.	Shri Deepak Amitabh	CMD	1.63
2.	Shri Rajib Kumar Mishra	Director (Marketing & Business Development)	1.36
3.	Dr. Ajit Kumar	Director (Commercial & Operation)	1.36

Presently, the Company does not have a scheme for grant of stock options to any director. The CTC structure of PTC including for the management is a mix of fixed and performance linked compensation. As per the contract entered into with the executive directors, there is a notice period of 3 months and there is no severance fee to be paid to the directors. Further, none of the directors of the company was in receipt of any remuneration from its subsidiary companies during the period.

None of the above Directors is holding any stock options.

All Pecuniary relationship/transaction of Non-Executive Directors

There has been no pecuniary relationship/ transaction of the Non-Executive Director (including Independent Directors) with the Company except payment of sitting fees to them.

However, the sitting fees are subject to ceiling/limits as provided under the Act and rules made thereunder or any other enactment for the time being in force. The criteria of making payment to Non- Executive Directors is disclosed in the Nomination and Remuneration Policy of the Company which is given at one of the Annexure to the Board's Report and is also disclosed on the website of the Company.

The details of remuneration paid to Non-Executive Directors and Independent Directors during the financial year ended 31st March 2020 is as under:

S. No.	Name of the Director	Designation	Remuneration (figures in ₹ Crores- FY 2019-20)
1.	Dr. Atmanand	Independent Director	0.02
2.	Shri Arun Kumar Verma	Non-Executive Director	NA
3.	Shri Anand Kumar Gupta	Non-Executive Director	0.02
4.	Ms. Bharti Prasad	Independent Director	0.07



S. No.	Name of the Director	Designation	Remuneration (figures in ₹ Crores- FY 2019-20)
5.	Shri Chinmoy Gangopadhyay*	Non-Executive Director	NA
6.	Shri Devendra Swaroop Saksena	Independent Director	0.04
7.	Shri. Jayant Purushottam Gokhale	Independent Director	0.06
8.	Shri K.V. Eapen#	Independent Director	0.02
9.	Shri Mritunjay Kumar Narayan	Non-Executive Director	NA
10.	Shri Mahesh Kumar Mittal	Non-Executive Director	0.02
11.	Shri Naveen Bhushan Gupta@	Non-Executive Director	.001
12.	Shri Rajeev Kumar Chauhan	Non-Executive Director	0.02
13.	Shri Rakesh Kacker	Independent Director	0.10
14.	Shri Ramesh Narain Misra	Independent Director	0.03
15.	Ms. Sushama Nath	Independent Director	0.09

- * Shri Chinmoy Gangopadhyay ceased to be Director w.e.f. May 1, 2019
- # Shri K.V. Eapen appointed as Director w.e.f. October 30, 2019 and ceased to be Director w.e.f. 4th May 2020
- @ Shri Naveen Bhushan Gupta appointed as Director w.e.f. August 07, 2019

Note: - The sitting fee for attending the meetings by the nominee of Promoters are paid to their respective organizations.

2.3 STAKEHOLDERS RELATIONSHIP COMMITTEE

In compliance with the Regulation 20 of the SEBI Listing Regulations and provisions of Section 178 of Act, the Company has a Stakeholders' Relationship Committee.

The composition of the Committee is as follows:

Sr. No.	Name of the Director	Designation	Status
1	Ms. Bharti Prasad	Chairperson	Independent Director
2	Shri Jayant Purushottam Gokhale	Member	Independent Director
3	Shri Anand Kumar Gupta	Member	Non - Executive Director
4	Dr. Atmanand*	Member	Independent Director

*Dr. Atmanand appointed as a member of this committee w.e.f 24^{th} December 2019 who has ceased to be Director and member of the Committee w.e.f. 1^{st} July 2020.

The Committee is Chaired by an Independent Director and meets as per the requirement. The Chairman of the Committee also attended the last Annual General Meeting of the Company held on September 30, 2019.

a) Name & Designation of Compliance Officer

Shri Rajiv Maheshwari, Company Secretary of the Company acts as the Compliance Officer of the Company.

Terms of Reference

The Committee looks into redressing of investors complaint like delay in transfer of shares, Dematerialization, Re-materialization, non-receipt of declared dividends, non-receipt of Annual Reports etc. and such other related work as may be assigned by the Board from time to time. The Committee oversees the performance of Registrar and Share Transfer Agent of the Company and recommends measures for overall improvement in the quality of investor services.

c) Investor Complaints received and resolved during the year

During the year 2019-20, 54 complaints were received. All were duly addressed. As on 31st March 2020, NIL complaints were pending.

Given below is a table showing investor complaints of last three years:

Sr. No.	Year	Number of Complaints Received	
1	2019-20	54	
2	2018-19	74	
3	2017-18	138	

^{*}All complaints were resolved

The Committee meets as per the requirements.

2.4 CORPORATE SOCIAL RESPONSIBILITY (CSR) COMMITTEE

The Corporate Social Responsibility Committee has been constituted in compliance with the provisions of Section 135 of Companies Act, 2013

The composition of the Committee is as follows:

Sr. No.	Name of Director	Designation	Status
1	Ms. Bharti Prasad	Chairperson	Independent Director
2	Shri Deepak Amitabh	Member	Executive Director
3	Shri Devendra Swaroop Saksena	Member	Independent Director
4	Shri Ramesh Narain Misra*	Member	Independent Director

^{*} Appointed as member w.e.f. 24th December 2019.

Terms of Reference

The Corporate Social Responsibility Committee shall

- (a) Formulate and recommend to the Board, a Corporate Social Responsibility Policy which shall indicate the activities to be undertaken by the company as specified in Schedule VII of Companies Act, 2013;
- (b) Recommend the amount of expenditure to be incurred on the activities referred to in clause (a); and
- (c) Monitor the Corporate Social Responsibility Policy of the Company from time-to-time.

During the year 2019-20, the Committee met on July 30, 2019 and December 20, 2019.

As a responsible corporate citizen, PTC India Limited (PTC) is committed to ensuring its contribution to the welfare of the communities in the society where it operates through its various Corporate Social Responsibility ("CSR") initiatives.

The objective of PTC's CSR Policy is to consistently pursue the concept of integrated development of the society in an economically, socially and environmentally sustainable manner and at the same time, recognize the interests of all its stakeholders.



To attain its CSR objectives in a professional and integrated manner, PTC shall undertake the CSR activities as specified under the Act.

2. 5 CODE OF ETHICS & PROHIBITION OF INSIDER TRADING COMMITTEE

Composition

As on March 31, 2020, the Committee comprises of following Directors: -

Sr. No.	Name of the Director	Designation
1	Ms. Bharti Prasad	Chairperson
2	Shri Jayant Purushottam Gokhale	Member
3	Shri Anand Kumar Gupta	Member
4	Dr. Atmanand*	Member

^{*}Dr. Atmanand appointed as a member of this committee w.e.f 24th December 2019.

The Committee is chaired by an Independent Director.

Shri Rajiv Maheshwari, Company Secretary of the Company acts as the Compliance officer under the 'Code of Conduct for prevention of Insider Trading and Code of Corporate Disclosure Practices' of PTC. The Committee meets as per the requirements.

2. 6 RISK MANAGEMENT COMMITTEE

Composition

As on March 31, 2020, the Company is in the list of top 500 companies and is required to form a Risk Management Committee (RMC). Accordingly, RMC has been constituted and comprises of following:-

Sr. No.	Name of the Director	Designation
1	Shri Ramesh Narain Misra	Chairperson
2	Shri Ajit Kumar	Member
3	Dr. Rajib Kumar Mishra	Member

Shri Rajiv Malhotra is Group Chief Risk Officer of PTC Group.

Terms of Reference

Terms of reference of Risk Management Committee shall, inter-alia, include the following:

- (i) To formulate, review and monitor risk management policy;
- (ii) To implement, monitor and review the risk management framework, the risk management plan and related matters; and
- (iii) Any other matter as the Audit Committee may deem appropriate after approval of the Board of Directors or as may be directed by the Board of Directors from time to time.

2.6 Procedure at Committee Meetings

The Company's guidelines relating to Board meetings are generally applicable to Committee meetings as far as may be practicable. Each Committee has the authority to engage outside experts, advisors and counsels to the extent it considers appropriate to assist in its work. Minutes of the proceedings of the Committee meetings are placed before the Board meetings.

3. Disclosures

There are no materially significant transactions with related parties conflicting with the Company's interest. The transactions with related parties have been disclosed in the Annual accounts for the FY 2019-20. There was also no instance of non-compliance on any matter related to the Capital Markets during the last years. The information related to the Company is also available at Company's website www.ptcindia.com. The proceeds of the public issue have been used for the purpose(s) for which it was raised.

ETHICS / GOVERNANCE POLICIES

CODE OF CONDUCT FOR DIRECTORS AND SENIOR MANAGEMENT

In compliance with the Listing Regulations and the Companies Act, 2013, the Company has framed and adopted a Code of Business conduct and Ethics ('the code'). The Company has in place a comprehensive Code of Conduct applicable to all employees and Directors. The code gives guidance and support needed for ethical conduct of business and compliance of laws. The code reflects the values of the Company viz. Company value, Ownership mind-set, Respect, Integrity, One team and excellence.

A Code of conduct for Directors and Senior Management is available on the Company website https://ptcindia.com/wp-content/uploads/2019/07/Code-of-conduct.pdf.

The code has been circulated to Directors and senior officers of the Company, which has been complied with by the Board members and senior officers of the Company.

All members of the Board, the executive directors and senior officers have affirmed compliance to the code as on 31st March, 2020.

A declaration signed by the Company's Chairman & Managing Director is published in this report.

CODE FOR PREVENTION OF INSIDER TRADING

In terms of Securities and Exchange Board of India (Prohibition of Insider Trading) Regulations, 2015, the Company has formulated a comprehensive policy for prohibition of Insider Trading in PTC Equity Shares to preserve the confidentiality and to prevent misuse of unpublished price sensitive information. In line with the requirement of the said code, the trading window was closed from time to time, whenever some price sensitive information was submitted to the Board. Notice of the closure of trading window was issued to all employees well in advance.

Subsidiary Monitoring Framework

Both subsidiary companies of the Company are Board managed with their Boards having their rights and obligations to manage such companies in the best interest of their stakeholders. In addition to the Nominee Directors appointed on the Board of Subsidiary companies, the Company monitors performance of subsidiary companies, inter alia, by the following means:

- (a) Financial statements, in particular the investments made by the unlisted subsidiary companies, are reviewed by the Audit Committee of the Company.
- (b) All minutes of Board meetings of unlisted subsidiary companies are placed before the Company's Board on a regular basis.

7. GENERAL BODY MEETINGS

ANNUAL GENERAL MEETING (AGM)

a) Details of last three Annual General Meetings are as under:

Financial Year	Date of the Meeting	Time of the Meeting	Venue of the Meeting	Special resolutions passed
2018-19	September 30, 2019	12:30 p.m.	Dr. Sarvepalli Radhakrishnan Auditorium, Kendriya Vidyalaya No. 2, APS Colony, Delhi Cantt, New Delhi- 110010	No



Financial Year	Date of the Meeting	Time of the Meeting	Venue of the Meeting	Special resolutions passed
2017-18	September 20, 2018	12:30 p.m.	Dr. Sarvepalli Radhakrishnan Auditorium, Kendriya Vidyalaya No. 2, APS Colony, Delhi Cantt, New Delhi- 110010	One
2016-17	September 25, 2017	02:30 p.m.	Dr. Sarvepalli Radhakrishnan Auditorium, Kendriya Vidyalaya No. 2, APS Colony, Delhi Cantt, New Delhi- 110010	No

- b) Special Resolution passed through Postal Ballot: During the year 2019-20, no Special Resolution has been passed through Postal Ballot.
- c) Special Resolution proposed to be conducted: There is no Special Resolution proposed to be conducted through Postal Ballot.

The company did not held any Extra-Ordinary General Meeting of the Shareholders during FY 2019-20.

8. MEANS OF COMMUNICATION & WEBSITE

- (a) Quarterly/Annual Financial Results/Half Yearly: Quarterly/ Annual Financial Results/Half Yearly Financial Results of the Company are generally published in one English and one Hindi News Paper (Financial Express and Jansatta) and are displayed on the Company's website www.ptcindia.com.
- (b) Website: The Company's website contains a separate dedicated section 'Investor Relations' where shareholders information and official news releases are available.
- (c) Annual Report: Annual Report containing, inter alia, Audited Annual Accounts, Consolidated Financial Statements, Directors' Report, Auditors' Report and other important information is circulated to members and other's entitled thereto and is displayed on the Company's website www.ptcindia.com
- (d) Presentations made to institutional investors or to the analysts-Presentations are made to institutional investors and analysts on the Company's audited annual financial results
- (e) The quarterly results, shareholding pattern, quarterly compliances and all other corporate communication to the Stock Exchanges viz. BSE Limited (BSE) and National Stock Exchange of India Limited (NSE) are filed electronically. The Company has complied with filing submissions with BSE through BSE Listing Centre. Likewise, the said information is also filed electronically with NSE through NSE's NEAPS portal.

9. GENERAL SHAREHOLDERS INFORMATION

a) Annual General Meeting (AGM)

Meeting No.	21st
Date	22 nd September, 2020
Time	03:00 P.M
Venue	Through VC

b) Tentative Financial Calendar for year ended 31st March, 2021

Particulars	Date
1. Financial Year	1st April 2020 to 31st March 2021
2. Un-audited Financial Results Announcement will be for first three Quarters	in compliance with the Listing Regulations
3. Annual Financial Results will be announced and published within 60 days from the end of financial year	Will be announced and published

c) Payment of Dividend

Final Dividend details for financial year 2019-20

The Board of Directors in its meeting held on 19th June 2020 has recommended a dividend @ 55% i.e. Rs. 5.5 per Equity Share (on the face value of Rs. 10/- each) for the Financial Year 2019-20, subject to approval of shareholders in the forthcoming Annual General Meeting of Company.

> Dividend History for the last five years

Sr.	Financial Year	Total Paid up	Rate of
No.		Capital in ₹	Dividend (%)
1	2018-19	296,00,83,210	40
2	2017-18	296,00,83,210	40
3	2016-17	296,00,83,210	30
4	2015-16	296,00,83,210	25
5	2014-15	296,00,83,210	22

d) Book Closure

AGM is on 22^{nd} Septemer 2020. The book closures dates of the Company are from 16^{th} September, 2020 to 22^{nd} September, 2020 (both days inclusive) for the purpose of payment of dividend for the FY 2019-20 .

e) Pay- out Date for the Payment of Final Dividend

The final dividend on equity shares, as recommended by the Board of Directors, if approved by the members at the forthcoming Annual General Meeting of the Company, shall be paid (within 30 days (from the date of declaration) to those shareholders whose name appear in the Register of Members as on the first date of book closure or in the list of beneficial holders provided by NSDL/ CDSL.

f) Unpaid/Unclaimed Dividend

All the unpaid / unclaimed dividend up to the financial year 2011-12 have been transferred to Investor Education and Protection Fund (IEPF). No claims will lie against the Company or the Fund in respect of unclaimed amount so transferred. The declared dividend for FY 2011-12 amounting to ₹ 1,466,954 and which remained unclaimed/unpaid for the period of seven years has been transferred by the Company to Investor Education and Protection Fund (IEPF), established by the Central Government.

The unclaimed dividend declared in respect of the financial year 2012-13 is due to be transferred to the Investor Education and Protection Fund.



As on 31^{st} March 2020, the following dividend amount remained unpaid:

Year	Type	Dividend Per Share (₹)	Date of Declaration	Amount (₹)
2012-13	Final	1.6	19th August, 2013	1389482
2013-14	Final	2.0	26th September 2014	1759376
2014-15	Final	2.2	24th September 2015	2408079
2015-16	Final	2.5	28th September, 2016	2236641
2016-17	Final	3.0	25th September, 2017	2662947
2017-18	Final	4.0	20th September, 2018	2919240
2018-19	Final	4.0	30th September, 2019	2522388

g) <u>Transfer of Unclaimed Dividend to Investor Education and</u> Protection Fund (IEPF)

Pursuant to provisions of Section 124 and 125 of the Companies Act, 2013 read with the Investor Education and Protection Fund Authority (Accounting, Audit, Transfer and Refund) Rules, 2016 ("IEPF Rules"), dividend if not claimed for a consecutive period of seven years from the date of transfer to Unpaid Dividend Account of the Company, are liable to be transferred to the Investor Education and Protection Fund (IEPF).

h) Listing on Stock Exchanges and stock codes

The Company's Shares are listed on following Stock Exchanges

Name of	Address	Stock	ISIN No.
the Stock		Code	
Exchange			
National	Exchange Plaza, Plot no.	PTC EQ	
Stock	C/1, G Block, Bandra-		
Exchange of	Kurla Complex, Bandra		
India Limited	(E), Mumbai - 40051.		INE877F01012
BSE Limited	Phiroze Jeejeebhoy	532524	
	Towers, Dalal Street,		
	Mumbai - 400 001		

i) Listing Fees

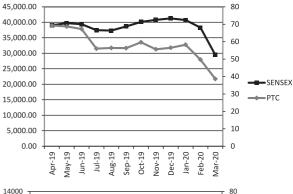
Annual Listing Fee for FY 2020-21 (as applicable) has been paid by the Company to both the Stock Exchanges. Further the Company has also paid the annual Custody Fee to National Securities Depository Limited (NSDL) and Central Depository Services Limited (CDSL).

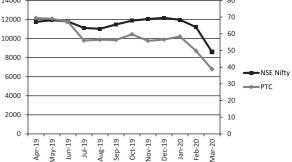
j) Market Price Data

The High/Low of the market price of the Company's equity shares (in ₹) traded on Bombay Stock Exchange and National Stock Exchange, during the financial year ended 31st March 2020 were as follows:

	BS	SE	N:	SE
Month	High	Low	High	Low
April- 19	78.50	69.00	78.25	69.00
May -19	73.55	66.70	73.80	66.65
June -19	71.25	64.20	71.35	64.10
July -19	67.95	55.70	67.95	55.75
August -19	61.00	53.00	60.50	53.00
September -19	65.85	55.80	65.90	55.70
October -19	60.60	52.00	60.80	53.20
November -19	60.25	55.00	60.40	55.10
December -19	57.20	52.80	57.25	52.80
January -20	68.45	55.00	68.70	55.80
February -20	59.05	49.00	59.05	49.05
March -20	51.25	32.40	51.45	32.40

Performance in comparison to broad – based indices such as BSE Sensex, and NSE Nifty





l) Registrar & Share Transfer agent

M/s. MCS Share Transfer Agent Limited,

F-65, Okhla Industrial Area, Phase-I,

New Delhi-110020.

m) Share Transfer System

As per SEBI Notification No. SEBI/LAD-NRO/GN/2018/24 dated June 08, 2018 and further amendment vide Notification No. SEBI/LAD-NRO/GN/2018/49 dated November 30, 2018 requests for effecting transfer of securities (except in case of transmission or transposition of securities) shall not be processed from April 01, 2019 unless the securities are held in dematerialized form with the depositories.

MCS Share Transfer Agent Limited is the Registrar and Share Transfer Agent for handling the share registry work relating to shares held in physical and electronic form at single point. A summary of all the transfers, transmissions, deletion requests, etc. approved by the Stakeholders Relationship Committee is placed before the Board of Directors from time to time.

Further pursuant to regulation 40(9) of SEBI Listing Regulations, 2015 and clause 47(c) of erstwhile Listing Agreement with the Stock Exchanges, certificate on a half yearly basis confirming the due compliance of share transfer formalities by the Company from a Practicing Company Secretary have been submitted to Stock Exchanges within the stipulated time.

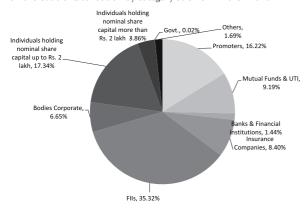


Distribution of shareholding as on 31st March_2020

Distribution by Category

Description	No. of	Total	% of
_	Cases	Shares	Equity
Promoters	4	4,80,00,000	16.2158
Mutual Funds/ UTI	7	2,71,93,568	9.1868
Financial Institutions/ Banks	6	42,60,104	1.4392
Insurance Companies	6	2,48,69,806	8.4017
Foreign Portfolio Investors	122	10,45,64,562	35.3247
Bodies Corporates	777	1,96,92,420	6.6527
Government	1	73,717	0.0249
Individuals:-			
1) Individuals holding nominal Share Capital upto ₹ 2 Lakh	139637	5,13,33,474	17.3419
(2) Individuals holding nominal Share Capital more than ₹ 2 Lakh	217	1,14,38,327	3.8642
Others: -			
(1) Trust & Foundations	14	48,091	0.0162
(2) NRIs	2022	45,30,152	1.5305
(3) NBFCs registered with RBI	4	4100	0.0014
Total		296008321	100

(Graphical Representation of Shareholding Pattern of the company on the basis of distribution by category as on 31^{st} March 2020



Distribution by size

As on 01.04.2020

Range of Equity Shares held		Folios	% of Shareholders	Total No. of Shares	% of Shares	
1	-	500	123199	86.0791	1,66,47,027	5.6238
501	-	1000	10056	7.0261	82,15,927	2.7756
1001	-	2000	4988	3.4851	76,50,598	2.5846
2001	-	3000	1634	1.1417	42,24,479	1.4271
3001	-	4000	800	0.5590	29,00,793	0.9800
4001	-	5000	596	0.4164	28,25,522	0.9545
5001	-	10000	971	0.6784	71,44,737	2.4137
10001	-	50000	641	0.4479	1,30,23,140	4.3996
50001	-	100000	93	0.0650	68,77,503	2.3234
100001	l -	Above	145	0.1013	22,64,98,595	76.5176
Total			143123	100%	296008321	100%

Nominal Value of each Share is ₹10/-

Dematerialization of shares

Company's Shares are available for dematerialization in both the depositories i.e. National Securities Depository Limited (NSDL) and Central Depository Services (India) Limited (CDSL).

Reconciliation of Share Capital Audit Report for the Quarter ended 31st March 2020, confirming that the total issued/paid-up capital is in agreement with the total number of shares in physical form and the total number of dematerialized shares held with NSDL and CDSL as on 31st March 2020, was obtained from the Practicing Company Secretary and submitted to the Stock Exchanges within stipulated

Number of Shares held in Dematerialized and physical mode as on 31st March 2020:

Category	No. of Holders	No. of Shares	% of total Shares Issued
Physical	1847	10004699	3.38
NSDL	88864	249251064	84.20
CDSL	52412	36752558	12.42
Total	143123	296008321	100

Liquidity of shares

The trading volumes at the Stock Exchanges, during the financial year 2019-20, are given below:

Months	National Stock Exchange of India Limited	Bombay Stock Exchange Limited
	Number of Shares Traded	Number of Shares Traded
April, 2019	1,07,51,318	7,58,085
May, 2019	92,03,190	16,64,392
June, 2019	84,65,130	43,33,020
July, 2019	94,01,268	24,84,709
August, 2019	1,18,69,611	11,62,634
September, 2019	2,32,70,390	34,12,145
October, 2019	1,24,62,821	21,62,652
November, 2019	96,48,003	13,39,435
December, 2019	76,98,443	11,29,846
January, 2020	2,24,76,117	30,95,174
February, 2020	1,03,25,279	32,52,551
March, 2020	1,73,70,380	59,30,473

Outstanding ADRs/GDRs/ Warrants/ or any Convertible instruments, conversion date and likely impact on equity

Neither ADRs/GDRs/ Warrants/ nor any Convertible instruments has been issued by the Company.

Investor Correspondence

Registered office Address:-

PTC India Limited. 2nd Floor, NBCC Towers, 15 Bhikaji Cama Place, New Delhi-110066

Company Secretary & Compliance Officer:-

Rajiv Maheshwari

PTC India Limited

2nd Floor, NBCC Towers, 15 Bhikaji Cama Place,

New Delhi-110066

E-mail:- rajivmaheshwari@ptcindia.com



s) Compliance Certificate from the Practicing Company Secretary

The Company has complied with the requirements of the Schedule V of SEBI Listing Regulations.

Also, the Company is in compliance with corporate governance requirements specified in regulation 17 to 27 and clauses (b) to (i) of sub-regulation (2) of Regulation 46 of the SEBI Listing Regulations.

A Certificate from the Practicing Company Secretary M/s Ashish Kapoor & Associates, confirming compliance with the conditions of Corporate Governance as stipulated under Regulation of the Listing Regulations, is annexed hereinafter.

t) Corporate Identity Number

Corporate Identity Number (CIN) of the Company, allotted by the Ministry of Corporate Affairs, Government of India is L40105DL1999PLC099328.

Dividend Distribution Policy

In pursuant to Regulation 43A of the SEBI (Listing Obligations and Disclosure Requirements) Regulations, 2015, the Company in its Board Meeting held on 5th Feb., 2020 has adopted dividend distribution policy and the same is appended herewith this report as **Annexure 1** and has also been placed on the website of the Company and can be accessed through the following link: https://www.ptcindia.com/wp-content/uploads/2020/04/Dividend-Distribution-Policy.pdf

10. DISCLOSURES

a) Materially Significant Related Party Transactions

Disclosure on materially significant related party transactions i.e. transactions of the company of material nature, with its Promoters, the Directors and the management, their relatives or subsidiaries, etc. that may have potential conflict with the interests of the Company at large.

None of the transactions with any of the related parties were in conflict with the interest of the Company. Transactions with the related parties are set out in Notes on Accounts, forming part of the Annual Report.

All related party transactions are negotiated on arm's length basis and are intended to further the interests of the Company.

Details of non-compliance by the Company, penalties and strictures imposed on the Company by the Stock Exchanges or SEBI or any statutory authority during last three years

There have been no instances of non-compliances by the company and no penalties, strictures have been imposed on the Company by Stock Exchanges or SEBI or any statutory authority, on any matter related to capital markets, during the last three years.

c) Vigil Mechanism/Whistle Blower Policy

The Company has formulated a Whistle Blower policy and affirms that no personnel has been denied access to the Audit Committee.

d) Details of Compliance with Mandatory requirements and adoption of the Non - Mandatory Requirements

All mandatory requirements of Listing Regulations have been appropriately complied with and the status of non – mandatory requirements is given below:

The Chairman of the Company is an Executive Chairman and hence the provisions for Non – Executive Chairman are not applicable.

e) Policy on Material Subsidiary

The Company has adopted a policy on material subsidiaries. The objective of this policy is to lay down criteria for identification and dealing with material subsidiaries and to formulate a governance framework for subsidiaries of the Company.

f) Related Party Transaction Policy

In line with requirement of the Companies Act, 2013 and Listing Regulations, your Company has formulated a Related Party Transaction Policy. This policy is also available at Company's website at https://ptcindia.com/wp-content/uploads/2019/07/Policy-on-materiality-of-Related-Party-Transactions-and-also-on-dealing-with-Related-Party-Transactions.pdf

The policy intends to ensure that proper reporting; approval and disclosure processes are in place for all transactions between the Company and related parties. The policy specifically deals with the review and approval of Material Related Party transactions keeping in mind the potential or actual conflicts of interest that may arise because of entering into these transactions.

Pursuant to the provisions of the Companies Act, 2013 and Listing Regulations, a statement on all related party transactions is presented before the Audit Committee on a quarterly basis for its review.

g) Disclosures of Commodity Price Risks and Commodity Hedging Activities N/A

h) Credit Rating

The Company has obtained credit rating for the debt instruments/ facilities of the Company from ICRA and CRISIL which is as follows:

PTC'S Credit Rating FY 2019-20			
	ICRA	CRISIL	
Rating	A1+	A1+	
Short Term Limits			
Bank Limit	3500 Crores	3500 Crores	
Commercial Paper	300 Crores	300 Crores	
Short Term Limits (Letter Date)			
Bank	25.02.2019	11.02.2019	
Commercial Paper	18.02.2019	11.02.2019	
Short Term Limits (Outlook)	N.A	N.A	

Utilization of funds raised through preferential allotment or qualified institutions placement as specified under regulation 32 (7A)

During the period under review, Company has not raised any funds through preferential allotment or qualified institutions placement.

Details of total fees incurred to statutory auditors and their network firms

The details of total fees for all services incurred by the Company and its subsidiaries, on a consolidated basis, to the statutory auditor and all entities in the network firm/network entity of which the statutory auditor is a part, are as follows:

Particulars	Amount in ₹ Crores
Services as statutory auditors (incl. quarterly limited reviews)	0.13
Tax audit	0.01
Services for tax matters	0.01
Other matters	0.02
Re-imbursement of out of pocket expenses	0.01
Total	0.18



 Disclosures in relation to the Sexual Harassment of Women at Workplace (Prevention, Prohibition and Redressal) Act, 2013

During the period under review, Company has not received any sexual Harassment Complaint:

No. of Complaints	No. of Complaints	No. of Complaints
received during	disposed off during	pending at the end
the year 2019-20	the year 2019-20	of FY 2020
Nil	Nil	Nil

- A Certificate from a Company Secretary in practice that none
 of the directors on the Board of the Company have been
 debarred or disqualified from being appointed or continuing
 as directors of Companies by the Board/Ministry of Corporate
 Affairs or any such statutory authority is also Annexed.
- 11. NON COMPLIANCE OF ANY REQUIREMENT OF CORPORATE GOVERNANCE REPORT WITH REASONS NIL

12. DISCRETIONARY REQUIREMENTS

The Company has adopted non-mandatory requirements as per details given below as mentioned under Part E of the Schedule II.

- A. The Board: The Company has an executive chairman on its Board.
- B. Shareholder Rights: The quarterly/half yearly/annual financial results of the Company are published in leading newspapers as mentioned under the heading "Means of Communication" of the Corporate Governance Report and also displayed on the website of the Company. The results are separately circulated to the shareholders.
- C. Modified Opinion (s) in audit report: The auditor has given an unqualified report for the financial year ended 31st March, 2020
- D. Separate post of Chairman and CEO: The Company does not have separate persons to the post of Chairman and Managing Director & CEO

- E. Reporting of Internal Auditor: The Internal Auditor reports directly to the Audit Committee.
- x) Plant Locations or any manufacturing division

Company doesn't have any material plant or manufacturing divisions.

CEO AND CFO CERTIFICATION

As required by the Listing Regulation, The CEO and CFO certification is provided in this Annual Report.

DISCLOSURES WITH RESPECT TO DEMAT SUSPENSE ACCOUNT/ UNCLAIMED SUSPENSE ACCOUNT

S. No.	Particulars	No. of Shares
1	Aggregate number of Shareholders and the outstanding shares in the suspense account lying at beginning of the year	
2	Number of Shareholders who approached issuer for transfer of shares from suspense account during the year	
3	Number of shareholders to whom shares were transferred from suspense account during the year	NIL
4	Aggregate number of shareholders and the outstanding shares in the suspense account lying at the end of the year	

The Voting Rights on these shares shall remain frozen till the rightful owner of such shares claims the share.

For and on behalf of the Board

Sd/-(Deepak Amitabh) (Chairman & Managing Director) DIN: 01061535

Date: 11th August, 2020 Place: New Delhi.



PTC India Limited CEO & CFO Certificate

- A. We have reviewed financial statements and the cash flow statement for the year ended March 31, 2020 and that to the best of our knowledge and belief:
 - (1) these statements do not contain any materially untrue statement or omit any material fact or contain statements that might be misleading;
 - (2) these statements together present a true and fair view of the Company's affairs and are in compliance with existing accounting standards, applicable laws and regulations.
- B. There are, to the best of our knowledge and belief, no transactions entered into by the Company during the year which are fraudulent, illegal or violative of the Company's code of conduct.
- C. We accept responsibility for establishing and maintaining internal controls for financial reporting and that we have evaluated the effectiveness of internal control systems of the Company pertaining to financial reporting and we have disclosed to the auditors and the audit committee, deficiencies in the design or operation of such internal controls, if any, of which we are aware and the steps we have taken or propose to take to rectify these deficiencies.
- D. We have indicated to the auditors and the Audit committee
 - (1) significant changes in internal control over financial reporting during the year;
 - (2) significant changes in accounting policies during the year and that the same have been disclosed in the notes to the financial statements; and
 - (3) instances of significant fraud of which we have become aware and the involvement therein, if any, of the management or an employee having a significant role in the Company's internal control system over financial reporting.

Sd/-	Sd/-
CFO	CEO

Place: New Delhi Dated: 19th June, 2020



COMPLIANCE CERTIFICATE ON CORPORATE GOVERNANCE

To, The Members of PTC India Limited 2nd Floor, NBCC Tower, 15 Biikaji Cama Place New Delhi-110066

I have examined the compliance of conditions of Corporate Governance by PTC India Limited ("the Company"), for the year ended on March 31, 2020, as stipulated under Regulations 17 to 27, clauses (b) to (i) of sub-regulation (2) of Regulation 46 and para C, D and E of Schedule V of the Securities and Exchange Board of India (Listing Obligations and Disclosure Requirements) Regulations, 2015 ("SEBI Listing Regulations"), pursuant to the listing agreement of the said company with stock exchanges.

The compliance of conditions of Corporate Governance is the responsibility of the management. My examination was limited to the procedures and implementation thereof, adopted by the Company for ensuring compliance with the conditions of the Corporate Governance. It is neither an audit nor an expression of opinion on the financial statements of the Company.

In my opinion and to the best of my information and according to the explanations given to me and considering the relaxations granted by the Ministry of Corporate Affairs and Securities and Exchange Board of India warranted due to the spread of the COVID-19 pandemic, I certify that the Company has complied with the conditions of Corporate Governance as stipulated in the SEBI Listing Regulations for the year ended on March 31, 2020, pursuant to listing agreement of the said company with stock exchanges,:

I further state that such compliance is neither an assurance as to the future viability of the Company nor the efficiency or effectiveness with which the Management has conducted the affairs of the Company.

For Ashish Kapoor & Associates Company Secretaries ICSI Unique Code: S2007DE093800

> Ashish Kapoor Proprietor C.P. No.: 7504

Place: New Delhi Date: 17/06/2020



CERTIFICATE OF NON-DISQUALIFICATION OF DIRECTORS

(pursuant to Regulation 34(3) and Schedule V Para C clause (10)(i) of the SEBI (Listing Obligations and Disclosure Requirements) Regulations, 2015)

To, The Members of PTC India Limited 2 nd Floor, NBCC Tower, 15, Biikaji Cama Place, New Delhi-110066

Ihave examined the relevant registers, records, forms, returns and disclosures received from the Directors of PTC India Limited having CIN L40105DL1999PLC099328 and having registered office at 2nd Floor, NBCC Tower, 15, Biikaji Cama Place, New Delhi-110066 (hereinafter referred to as 'the Company'), produced before me/ us by the Company for the purpose of issuing this Certificate, in accordance with Regulation 34(3) read with Schedule V Para-C Sub clause 10(i) of the Securities Exchange Board of India (Listing Obligations and Disclosure Requirements) Regulations, 2015.

In my opinion and to the best of my information and according to the verifications (including Directors Identification Number (DIN) status at the portal www. mca.gov.in) as considered necessary and explanations furnished to me by the Company & its officers, I hereby certify that none of the Directors on the Board of the Company as stated below for the Financial Year ending on 31st March, 2020 have been debarred or disqualified from being appointed or continuing as Directors of companies by the Securities and Exchange Board of India, Ministry of Corporate Affairs, or any such other Statutory Authority.

S. No.	Name of Director	DIN	Date of appointment in Company
1.	Jayant Purushottam Gokhale	00190075	16/03/2017
2.	Deepak Amitabh	01061535	25/01/2008
3.	Rajeev Kumar Chauhan	02018931	22/03/2019
4.	Mahesh Kumar Mittal	02889021	15/03/2017
5.	Bharti Prasad	03025537	20/12/2017
6.	Ramesh Narain Misra	03109225	07/12/2018
7.	Rakesh Kacker	03620666	23/03/2017
8.	Sushama Nath	05152061	20/12/2017
9.	Dr. Atmanand	06398097	07/12/2018
10.	Ajit Kumar	06518591	02/04/2015
11.	Rajib Kumar Mishra	06836268	24/02/2015
12.	Anand Gupta Kumar	07269906	07/08/2018
13.	Devendra Swaroop Saksena	08185307	30/07/2018
14	Mritunjay Kumar Narayan	03426753	01/10/2019
15.	Naveen Bhushan Gupta	00530741	07/08/2019
16.	Koodathumuriyil Verghese Eapen	01613015	30/10/2019

Ensuring the eligibility of for the appointment / continuity of every Director on the Board is the responsibility of the management of the Company. Our responsibility is to express an opinion on these based on our verification. This certificate is neither an assurance as to the future viability of the Company nor of the efficiency or effectiveness with which the management has conducted the affairs of the Company.

For Ashish Kapoor & Associates Company Secretaries ICSI Unique Code: S2007DE093800

> Ashish Kapoor Proprietor UDIN: F008002B000498811

Place: New Delhi Date: 24/07/2020



Annexure 1

DIVIDEND DISTRIBUTION POLICY

1. Objectives & Scope

This Dividend Distribution Policy (hereafter referred as "Policy") lays down a broad framework which will act as the set of guiding principles for the purpose of recommending or declaring any dividend during or for any financial year by the Company. The Policy aims at balancing the twin objectives of the growth of the Company and Shareholders' value.

Through this Policy, the Company endeavors to bring a fair, transparent and consistent approach to its dividend pay-out plans. The Policy has been framed, broadly, in line with the provisions of the Companies Act, 2013 and also taking into consideration guidelines issued by SEBI/ RBI/and other regulations, to the extent applicable.

The Policy is a general declaration of intention and the actual declaration of dividend will require corporate action at the time a decision is taken, depending on the precise circumstances at that point of time.

In addition, payment of any such dividend will be subject to any restriction under applicable laws and regulation, the Articles of Association, available cash flows, dividend flows from subsidiaries and PTC Group's capital requirements.

The Policy, however, is not an alternative to the decision of the Board for recommending dividend, which is made every year after taking into consideration all relevant circumstances enumerated hereunder or other factors as may be considered by the Board of Directors from time to time.

2. Definitions

- 2.1. "Act" shall mean the Companies Act, 2013 including the Rules made thereunder, as amended from time to time.
- 2.2. "Applicable Laws" shall mean the Companies Act, 2013 and Rules made thereunder, the Securities and Exchange Board of India (Listing Obligations and Disclosure Requirements) Regulations, 2015; as amended from time to time and such other Acts, Rules or Regulations which provide for the distribution of dividend.
- 2.3. "Company" shall mean PTC India Limited
- "Board" or "Board of Directors" shall mean Board of Directors of the Company.
- "Dividend" shall mean Dividend as defined under Companies Act,
 and shall include interim dividend.
- 2.6. "Policy" or "this Policy" shall mean the Dividend Distribution Policy.
- 2.7. "SEBI Regulations" shall mean the Securities and Exchange Board of India (Listing Obligations and Disclosure Requirements) Regulations, 2015 together with the circulars issued thereunder,
- 2.8. "Profit After Tax (PAT)" The net amount earned by a business after all taxation before other comprehensive income.
- "Retained Profit" Profit generated by a business that is not distributed to shareholders as dividends.
- 2.10. "Dividend Payout Ratio" Proportion of PAT paid out as dividends (including all applicable taxes on distribution) to shareholders.

3. Policy Outline

The basis of the Policy framework is in line with the provisions of the Companies Act, SEBI (LODR) Regulations 2015 and other guidelines, to the extent applicable in context with payment of dividend. The Policy shows the intent of the Company to share a portion of its profits with the owners of the Company.

Circumstances under which the shareholders may or may not expect dividend

The decision regarding dividend pay-out is a crucial decision as it determines the amount of PAT to be distributed among shareholders of the Company and the amount of PAT to be retained for business.

Dividend is declared at the Annual General Meeting of the shareholders based on the recommendation by the Board. The Board may recommend dividends, considering relevant laws and other factors into consideration, to be paid to the shareholders. The Board may also declare interim dividends taking into consideration the cash flows of the Company and its stakeholders.

The Board will consider the factors mentioned under Clause 5 below and before determination of any dividend payout, analyse the prospective opportunities and threats, viability of the option of dividend payout or retention etc. If the Board concludes that it is financially prudent not to recommend dividend, it may recommend no dividend. In that case, reason(s) thereof and information on utilization of the undistributed profits, if any, shall be disclosed to the shareholders in the Annual Report of the Company.

5. Parameters for declaration of Dividend

Dividend for the year shall be decided by the Board of Directors considering various statutory requirements, financial performance of the company and internal and external factors enumerated below. However, the Company shall distribute not less than 50% of its Profit After Tax as dividend (interim and final together) including all applicable taxes on distribution. In the event, the Dividend Payout is below 50% as prescribed in this Policy; the Board shall pass such resolution for dividend and simultaneously record the reasons for such decision.

The Board will consider the following parameters

5.1 Financial Parameters

- Profit After Tax;
- Working Capital requirements;
- Capital expenditure requirements and alternative use of cash;
- Outstanding borrowings
- Available cash and cash flow requirement to meet any unforeseen events & contingencies/ group's capital requirements.
- Dividend received by the company.
- Net worth of the company
- Dividend Payout Ratio (including all applicable taxes on distribution).
- In case the dividend is paid out of the reserves, the balance of reserves after such withdrawal shall not fall below 25% of company's paid up share capital as appearing in the latest audited financial statement.

5.2 Developments in internal and external environment.

- Opportunities available for growth/expansion/ modernisation
- Past Dividend Trends
- Expectations of shareholders
- Prudential requirements
- Industry Conditions
- Customers and suppliers concentration and their financial health



- Statutory Provisions and Guidelines:
- Policies of the Government (centre and state)
- Dividend Pay-out Ratios of companies in same industries i.e. Peer Group Comparison
- Economic Environment

Any other factor as the Board may deem fit

6. Utilization of retained earnings

Subject to applicable regulations, the Company's retained earnings shall be applied for

- Funding organic and inorganic growth needs including working capital, capital expenditure etc;
- Buyback of shares subject to applicable limits;
- Any other permissible purposes.

7. Provision with regard to various classes of shares

The holders of the equity shares of the Company, as on the record date, will be entitled to receive dividends. Since the Company has issued only one class of equity shares with equal voting rights, all the members of the Company shall be entitled to receive the same amount of dividend per share. The Policy shall be suitably revisited at the time of issue of any new class of shares depending upon the nature and guidelines thereof.

8. Manner and timelines for Dividend Payout

I. Interim Dividend

- a) Interim Dividend(s), if any, shall be declared by the Board of Directors.
- b) The payment of Interim Dividend, if declared, shall be made to the shareholders as per the applicable laws within 30 days from the date of declaration of Interim Dividend.

II. Final Dividend

- Recommendation for final dividend, if any, shall be done by the Board of Directors and shall be subject to approval of the shareholders of the Company in Annual General Meeting.
- b) The payment of dividends shall be made to the shareholders as per the applicable law within 30 days from the date of approval of final dividend.
- In case no final dividend is declared, Interim Dividend, if any, will be regarded as final dividend in AGM.

9. Exclusions

This Policy shall not be applicable in the following circumstances: -

- Capitalizing of profits by way of bonus issue of fully or partly paid up securities
- Declaration of dividend on preference shares (as and when issued), since the same will be governed by terms of issue of such shares
- Buyback of shares

10. Amendment(s):

- The Board may change/amend this Policy from time to time at its sole discretion and/or pursuant to any amendments made in the Companies Act, 2013 or any other Statutory Regulations.
- In case of any clarification(s), circular(s) etc. issued by the relevant authorities, not being inconsistent with the provisions laid down under this Policy, then this Policy shall be read along with such clarification(s), circular(s) so issued, from the effective date as laid down under such clarification(s), circular(s) etc. In case of any conflict in the Policy and regulatory provisions then regulatory provisions shall prevail.

11. Disclosures:

The Company shall disclose this Policy in its Annual Reports & Website. EFFECTIVE DATE The Policy shall become effective from the date of its adoption by the Board.



BUSINESS RESPONSIBILITY REPORT

SECTION A: GENERAL INFORMATION ABOUT THE COMPANY

S. No.	Particulars		Details				
1.	Corporate Identification Number	(CIN) of the Company:	L40105DL1999PLC099328				
2.	Name of the Company:		PTC India Limited ("the Company")				
3.	Registered Address:		2 nd Floor, NBCC Tower,15 Bhikaji Cama Place New Delhi - 110066				
4.	Website:		www.ptcindia.com				
5.	Email Id.:		info@ptcindia.com				
6.	Financial Year Reported:		2019-20				
7.	Sector that the Company is engage	d in (industrial Activity code wise):	Trading of Electricity				
8.	Listthreekeyproducts/servicesthatt (as in balance sheet):	heCompanymanufactures/provides	Sale of electricity ₹ 16,234.95 Crores (FY2019-20)				
9.	Total number of locations where business activity is undertaken by the Company						
	Number of International Location	ns(Provide details of major 5)	1. Bangladesh 2. Nepal 3. Bhutan				
	Number of National Locations:		1. Delhi 2. Uttarakhand 3. Kerala 4. UP 5. Tamil Nadu 6. Rajasthan 7. Karnataka 8. West Bengal 9. Other major states (details at www.ptcindia.com)				
10	Markets served by the Company		, ,	•			
	Local	State	National	International			
	√	V	V	$\sqrt{}$			

SECTION B: FINANCIAL DETAILS OF THE COMPANY

1.	Paid up Capital (INR):	₹ 2,960,083,210
2.	Total Turnover (INR):	₹ 16,442.97 crore
3.	Total profit after taxes (INR):	₹ 320.11 crore
4.	Other Total Comprehensive Income:	₹ 320.69 crore

5. Total Spending on Corporate Social Responsibility (CSR) as percentage of profit after tax (%):

As a responsible corporate citizen, the Company is committed to ensuring its contribution to the welfare of the communities in the society where it operates through its various CSR Initiatives. During FY 2019-20, the Company has spent Rs. 7.68 Crores towards CSR activities.

6. List of activities in which expenditure in 4 above has been incurred:

List of CSR activities is detailed in the Report on CSR Activities to the Board's Report.

- Sanitation in 2/3rd area of Bhikaji Cama Place.
- Various projects undertaken and completed for promotion of Education, Gender Equality, Skill Development and Women's Empowerment in Delhi NCR, Rajasthan and Haryana
- Livelihood and Rural Development Projects in Orissa and Bihar

SECTION C: OTHER DETAILS

1. Does the Company have any Subsidiary Company/ Companies:

The Company has two subsidiaries, namely PTC India Financial Services Limited (PFS) and PTC Energy Limited (PEL).

2. Do the Subsidiary Company/Companies participate in the BR Initiatives of the parent company? If yes, then indicate the number of such subsidiary company(s):

The Company's subsidiaries as follows, participate in the BR Initiatives of the Company:

PTC India Financial Services Limited (PFS)

PTC Energy Limited (PEL)



3. Do any other entity/entities (e.g. suppliers, distributors etc.) that the Company does business with participate in the BR initiatives of the Company? If yes, then indicate the percentage of such entity/entities? [Less than 30%, 30-60%, More than 60%]:

No other entity / entities participate in the BR initiatives of the Company.

SECTION D: BR INFORMATION

1. Details of Director/Directors responsible for BR

a) Details of the Director/Directors responsible for implementation of the BR policy/policies:

DIN	01061535
Name	Deepak Amitabh
Designation	CMD

b) Details of the BR head

No.	Particulars	Details		
1.	DIN Number (if applicable)	NA		
2.	Name	Ms. Sneh Daheriya		
3.	Designation	VP		
4.	Telephone Number	011-41595105		
5.	E mail ID	sneh.daheriya@ptcindia.com		

2. Principle-wise BR Policy/policies - As per National Voluntary Guidelines (NVGs)

The nine principles as per BRR are as given below:

- P 1: Business should conduct and govern themselves with Ethics, Transparency and Accountability.
- P 2: Business should provide goods and services that are safe and contribute to sustainability throughout their life cycle.
- P 3: Business should promote the well-being of all employees.
- P 4: Business should respect the interest of and be responsive towards all stakeholders, especially those who are disadvantaged, vulnerable and marginalised.
- P 5: Business should respect and promote human rights.
- P 6: Business should respect, protect and make efforts to restore the environment.
- P 7: Business, when engaged in influencing public and regulatory policy, should do so in a responsible manner.
- P 8: Business should support inclusive growth and equitable development.
- $P \ 9: \ Business \ should \ engage \ with \ and \ provide \ value \ to \ their \ customers \ and \ consumers \ in \ a \ responsible \ manner.$

(a) Details of compliance (Reply in Y/N)

S. No.	Questions	P1	P2	Р3	P4	P5	P6	P7	P8	P9
1	Do you have a policy	Y	Y	Y	Y	Y	Y	Y	Y	Y
2	Has the policy being formulated in consultation with the relevant stakeholders	Y	Y	Y	Y	Y	Y	Y	Y	Y
3	Does the policy conform to any national / international standards? if yes specify	Y	Y	Y	Y	Y	Y	Y	Y	Y
4	Has the policy being approved by the Board? If yes, has it been signed by MD / Owner / CEO/ appropriate Board Director?	Y	Y	Y	Y	Y	Y	Y	Y	Y
5	Does the Company have a specified committee of the Board / Director / official to oversee the implementation of the policy?	Y	Y	Y	Y	Y	Y	Y	Y	Y
6	Indicate the link for the policy to be viewed online?	www.ptcindia.com								
7	Has the policy been formally communicated to all the relevant internal and external stakeholders?	Y	Y	Y	Y	Y	Y	Y	Y	Y
8.	Does the Company have in house structure to implement the policy/ policies	Y	Y	Y	Y	Y	Y	Y	Y	Y
9.	Does the company have a grievance redressal mechanism related to the policy / policies to address stakeholders' grievances related to the policy/ policies	Y	Y	Y	Y	Y	Y	Y	Y	Y
10.	Has the company carried out independent audit / evaluation of the working of this policy by an internal or external agency?	Y	Y	Y	Y	Y	Y	Y	Y	Y

^{*}Refer to whistle blower policy and code of conduct and Ethics.

^{**} Nomination and Remuneration Policy and HR Policy.

[#]Refer to CSR Policy.

^{##} Refer Risk Management Policy.

^{***}Available internally



- (b). If answer to S.No.1 against any principle is "No", p lease explain why: (Tick Upto 2 Options)- NA
- 3. Governance related to BR
 - a) Indicate the frequency with which the Board of Directors, Committee of the Board or CEO to assess the BR performance of the Company. Within 3 months, 3-6 months, Annually, More than 1 year

Annual

b) Does the Company publish a BR or a Sustainability Report? What is the hyperlink for viewing this report? How frequently it is published?

The Company shall upload this report on its web-site: www.ptcindia.com

SECTION E: PRINCIPLE-WISE PERFORMANCE

Principle 1: Ethics, Transparency and Accountability

 Does the policy relating to ethics, bribery and corruption cover only the company? Yes/ No. Does it extend to the Group/Joint Ventures/ Suppliers/Contractors/NGOs /Others?

The Company believes in the conduct of the affairs of its constituents in a fair and transparent manner by adopting highest standards of professionalism, honesty, integrity and ethical behavior. In addition to that the Company has established a mechanism under its Whistle Blower Policy for employees to report to the management the instances of unethical behavior, actual or suspected, fraud or violation of the Company's code of conduct or ethics policy. The policy has been framed to enforce controls so as to provide a system of detection, reporting, prevention and appropriate dealing of issues relating to fraud, unethical behavior etc. The policy provides for adequate safeguards against victimization of director(s) / employee(s) who avail of the mechanism and also provides for direct access to the Chairman of the Audit Committee in exceptional cases.

2. How many stakeholder complaints have been received in the past financial year and what percentage was satisfactorily resolved by the management? If so, provide details thereof, in about 50 words or so.

No complaint was received under Whistle Blower Policy.

Principle 2: Safety and Sustainability Of Goods and Services

 List up to 3 of your products or services whose design has incorporated social or environmental concerns, risks and/or opportunities.

The Company is into the business of trading of electricity. To substantiate execution excellence with quality, safety & environmental care for the benefit of business and key stakeholders including customers, Company's distribution projects received IMS certification. Additionally, various initiatives of the Company like safety audits, Club Energy, Demand side management programs and be Green, create awareness to customers on energy efficiency & its conservation, safety, carbon footprint etc.

- For each such product, provide the following details in respect of resource use (energy, water, raw material etc.) per unit of product(optional):
 - a) Reductionduringsourcing/production/distributionachievedsince the previous year throughout the value chain?
 - b) Reduction during usage by consumers (energy, water) has been achieved since the previous year?

Note: - Company deals in trading of electricity

- Does the company have procedures in place for sustainable sourcing (including transportation)?
 - a) Ifyes, what percentage of your inputs was sourced sustainably? Also, provide details thereof, in about 50 words or so

The Company since its inception providing power trading services, in India and neighboring countries which includes Nepal, Bhutan and Bangladesh on a sustained basis through purchase from surplus utilities and sales to deficit State Distribution Utilities (DISCOMS) at an economical price, providing best value to both the buyers and sellers and ensuring that the resources are utilized optimally. To promote sustainable sourcing, Company has built the sustainability concern into its processes for vendor/supplier development and procurement management.

- 4. Has the company taken any steps to procure goods and services from local & small producers, including communities surrounding their place of work?
 - a) If yes, what steps have been taken to improve their capacity and capability of local and small vendors?

Note: - Company deals in trading of electricity

5. Does the company have a mechanism to recycle products and waste? If yes what is the percentage of recycling of products and waste (separately as < 5%,5-10%, > 10%). Also, provide details thereof, in about 50 words or so.

Note: - Company deals in trading of electricity. The clause is not applicable as such.

Principle 3: Well Being Of All Employees:

- 1. Please indicate the Total number of employees. 97 (Permanent)
- 2. Please indicate the Total number of employees hired on temporary/contractual/casual basis. 246
- 3. Please indicate the Number of permanent women employees. 13 (included in Sr. No.1 above)
- 4. Please indicate the Number of permanent employees with disabilities. (Nil)
- Do you have an employee association that is recognized by management:.: (PTC Employee Welfare Association: It's an informal association mainly for organizing employee get-togethers, lunch facilities etc.)
- What percentage of your permanent employees is members of this recognized employee association? (100%)
- 7. Please indicate the Number of complaints relating to child labour, forced labour, involuntary labour, sexual harassment in the last financial year and pending, as on the end of the financial year.

No.	Category	filed during the	No of complaints pending as on end of the financial
			year
1	Child labour/forced labour/involuntary		
	labour	N/A	N/A
2	Sexual harassment	NIL	NIL
3	Discriminatory employment	NIL	NIL

- 8. What percentage of your under mentioned employees were given safety & skill up-gradation training in the last year?
 - a. Permanent Employees 34/97 = 35%



- b. Permanent Women Employees 12/13 = 92%
- c. Casual/Temporary/Contractual Employees 43/246 = 18%
- d. Employees with Disabilities N/A

Principle 4: Protection Of Stakeholders' Interest:

1. Hasthecompanymappeditsinternalandexternalstakeholders?Yes/No

Yes, Stakeholders of the company has been mapped through a formal process of consultation at all operations. The Company's key stakeholders include employees, suppliers, customers, business partners, regulatory agencies and local communities around its sites of operations.

2. Out of the above, has the company identified the disadvantaged, vulnerable & marginalized stakeholders?

Yes, the Company has identified the disadvantaged, vulnerable and the marginalized sections within the local communities around its sites of operations which are broadly divided into two categories viz. Internal Stakeholders (Employees – Persons with Disabilities (PWD) / SC/ ST/ Women) and External Stakeholders (Project Affected Persons / Families (PAPs / PAFs) : Widow women headed families, SC/ST/ Persons with Disabilities (PWD)}.

 Are there any special initiatives taken by the company to engage with the disadvantaged, vulnerable and marginalized stakeholders. If so, provide details thereof, in about 50 words or so.

The Company through its CSR programmes and projects has taken special initiatives in order to engage with the disadvantaged, vulnerable and marginalized stakeholders which are aimed at serving the needy, deserving, socio economically backward and disadvantaged communities aimed at improving the quality of their lives. We have taken many initiatives with significant outlays in healthcare, education, sanitation and in providing livelihood opportunities:-

Principle 5: Respecting and Promoting Human Rights

 Does the policy of the company on human rights cover only the company or extend to the Group/Joint Ventures/Suppliers/ Contractors/NGOs/Others?

Company believes in protecting the human rights of our people, recognizing their need for respect and dignity. We are committed to fair employment practices and freedom of expression, supported by a strong, company-wide value system. We provide every avenue to our workforce for voicing their opinion.

During the year, the Company has given thrust to an organizational development programme and has been developing systems and processes that maximize human potential. The Company has developed a KRA/KPI based Performance Management System to link and measure individual performance with the organizational performance score card during the year. The Company continuously invests in attraction, retention and development of talent on an ongoing basis. The Company's thrust is on the promotion of talent internally through job rotation and job enlargement. Strong governance processes and stringent risk management policies are adhered to, in order to safeguard our stakeholders' interest.

Subsidiary companies are also covered in these programmes / plans.

2. How many stakeholder complaints have been received in the past financial year and what percent was satisfactorily resolved by the management?

NIL

Principle 6: Respecting and Protecting the Environment

 Does the policy related to Principle 6 cover only the company or extends to the Group/Joint Ventures/Suppliers/Contractors/NGOs/ others. The Company has adopted plans to protect Environment — as these aspects are integral to the Company's business at operating locations. All subsidiaries, joint ventures, suppliers and contractors are required to abide by the Company's environment plans and work procedures at PTC India.

 Does the company have strategies/ initiatives to address global environmental issues such as climate change, global warming, etc? Y/N. If yes, please give hyperlink for webpage etc.

Yes. Considering the seriousness of the environment related issues, the Company has projects deploying clean and environment-friendly technology.

 Does the company identify and assess potential environmental risks? Y/N

Yes, the Company has developed and implemented a risk management framework that includes the identification, assessment, and management of environmental and social concerns at both organizational and project level which in the opinion of the Board may threaten the existence of the Company. The Company have Risk Matrix tool which is duly providing guidance on risk related issues.

4. Does the company have any project related to Clean Development Mechanism? If so, provide details thereof, in about 50 words or so. Also, if Yes, whether any environmental compliance report is filed?

NA

 Has the company undertaken any other initiatives on – clean technology, energy efficiency, renewable energy, etc. Y/N. If yes, please give hyperlink for web page etc.

The Company has always been conscious of the need for conservation of energy and has been sensitive in making progress towards this end. Various initiatives undertaken by the company in the field of renewable energy Including development of 288.8 MW Wind Power Projects in Madhya Pradesh, Karnataka and Tamil Nadu through wholly owned subsidiary-PTC Energy Limited. Company has successfully completed various energy efficiency initiatives including Energy Audits at SEEPZ SEZ, EESL Programs (Agriculture Feeders and Railway Stations) for Industries and Commercial Establishments.

6. Are the Emissions/Waste generated by the company within the permissible limits given by CPCB/SPCB for the financial year being reported?

NA

 Number of show cause/ legal notices received from CPCB/SPCB which are pending (i.e. not resolved to satisfaction) as on end of Financial Year.

NA

Principle 7: Public and Regulatory Policy

Is your company a member of any trade and chamber or association?
 If Yes, Name only those major ones that your business deals with:

Yes, the Company is a member of the following key association:

- a) Association of Power Producers
- b) FICCI
- c) TERI-BCSD
- d) ASSOCHAM
- Have you advocated/lobbied through above associations for the advancement or improvement of public good? Yes/No; if yes specify the broad areas (drop box: Governance and Administration, Economic Reforms, Inclusive Development Policies, Energy



security, Water, Food Security, Sustainable Business Principles, Others)

PTC has been advocating through the industry associations as well as on its own for the development to the power market, renewable energy development, energy security and cross border trading of electricity to the policy makers and regulatory bodies.

Principle 8: Inclusive Growth and Equitable Development

 Does the company have specified programmes/initiatives/projects in pursuit of the policy related to Principle 8? If yes details thereof.

As a Power Trading Company, we touch millions of lives every day and understand that real success is the result of inclusive development of the involved entities and stakeholders. We support the principles of inclusive growth and equitable development through corporate social responsibility initiatives as well as through our core business.

The Company through its Corporate Social Responsibility initiatives has undertaken various activities for the sustainable development of communities around the sites of operations during the period. The CSR activities of the Company are intended to promote inclusive growth and development and are focused on the following area:

- Sanitation/cleanliness;
- Skill development a with focus on the under-privileged strata of society
- Promoting Genter equality, empowering women
- Environmental sustainability
- Are the programmes/projects undertaken through in-house team/ own foundation/external NGO/government structures/any other organization?

PTC has created PTC Foundation Trust to carry out CSR initiatives for PTC Group

3. Have you done any impact assessment of your initiative?

Yes. Regular impact assessment studies are carried out by the foundation to evaluate its various on-going programs and to analyze the quantum of transformation the program are able to make on the lives of the communities. Also regular monthly, quarterly and yearly reviews of the programs are carried out by the different levels of management to continually improve the program implementation and outcomes.

4. What is your company's direct contribution to community development projects- Amount in INR and the details of the projects undertaken?

As explained in CSR section

5. Have you taken steps to ensure that this community development initiative is successfully adopted by the community? Please explain in 50 words, or so.

Yes. Community participation is encouraged at all stages of our community development / CSR initiatives, including program planning, monitoring, implementation and assessment / evaluation.

Base line studies and assessment surveys are carried out before taking CSR initiatives. Our teams also work closely with local people to ensure that the initiatives are well received and adopted by the Community. These initiatives foster ownership amongst the local communities. The impact of our interventions is monitored regularly for bringing about further improvements.

Principle 9: Engaging and Enriching Customer Value:

 What percentage of customer complaints/consumer cases are pending as on the end of financial year.

NA

2. Does the company display product information on the product label, over and above what is mandated as per local laws? Yes/No/N.A. /Remarks(additional information)

NΑ

3. Is there any case filed by any stakeholder against the company regarding unfair trade practices, irresponsible advertising and/or anti-competitive behaviour during the last five years and pending as on end of financial year. If so, provide details thereof, in about 50 words or so.

No

4. Did your company carry out any consumer survey/ consumer satisfaction trends?

The company is focused towards the quality services to its customers. For taking customers feedbacks, company rolled out a customer satisfaction survey for all the customers and followed up with customer interaction meets.

For and on behalf of the Board
PTC India Limited

Sd/-(Deepak Amitabh) Chairman & Managing Director (DIN: 01061535)

Place: New Delhi Date: 11th August, 2020



INDEPENDENT AUDITORS' REPORT

To the Members of PTC India Ltd.

Report on the Audit of the Standalone Ind AS Financial Statements

We have audited the Standalone Ind AS financial statements of PTC India Ltd ("the company") which comprise the balance sheet as at 31st March 2020, and the statement of Profit and Loss (including Other Comprehensive Income), Statement of Changes in Equity, and Statement of Cash Flows for the year ended on that date, and notes to the financial statements, including a summary of significant accounting policies and other explanatory information.

In our opinion and to the best of our information and according to the explanations given to us, the aforesaid Standalone Ind AS financial statements give the information required by the Companies Act, 2013 ("the Act") in the manner so required and give a true and fair view in conformity with the Indian Accounting Standards prescribed under section 133 of the Act read with the Companies (Indian Accounting Standards) Rules, 2015, as amended, ("Ind AS") and other accounting principles generally accepted in India, of the state of affairs of the Company as at March 31, 2020, the profit and total comprehensive income, changes in equity and its cash flows for the year ended on that date.

Basis for Opinion

We conducted our audit of the Standalone Ind As Financial Statements in accordance with the Standards on Auditing (SAs) specified under section 143(10) of the Companies Act, 2013. Our responsibilities under those Standards are further described in the Auditor's Responsibilities for the Audit of the Financial Statements section of our report. We are independent of the Company in accordance with the Code of Ethics issued by the Institute of Chartered Accountants of India together with the ethical requirements that are relevant to our audit of the financial statements under the provisions of the Companies Act, 2013 and the Rules thereunder, and we have fulfilled our other ethical responsibilities in accordance with these requirements and the Code of Ethics. We believe that the audit evidence we have obtained is sufficient and appropriate to provide a basis for our opinion on the Standalone Ind As Financial Statements.

Key Audit Matters

Key audit matters are those matters that, in our professional judgment, were of most significance in our audit of the Standalone Ind AS Financial Statements of the current period. These matters were addressed in the context of our audit of the Standalone Ind AS Financial Statements as a whole, and in forming our opinion thereon, and we do not provide a separate opinion on these matters. We have determined the matters described below to be the key audit matters to be communicated in our report.

Key Audit Matter

How our audit addressed the matter

Lease Recognition in terms of Ind AS 116 "Leases"

The Company has adopted Ind AS 116 "Leases" in the current year replaces Ind AS 17 "Leases". The application and transition to this accounting standard is complex and is an area of focus in our audit since the Company has a major amount of lease agreement with different contractual terms.

Our audit procedures on adoption of Ind AS 116 include:

- Assessed and tested new processes and controls in respect of the lease accounting standard (Ind AS 116).
- · Assessed the Company's evaluation on the identification of leases based on the contractual agreements and our knowledge of the business.
- Involved our specialists to evaluate the reasonableness of the discount rates applied in determining the lease

Key Audit Matter

Ind AS 116 introduces a new lease accounting model, wherein lessees are required to recognize a right-of-use (ROU) asset and a lease liability arising from a lease on the balance sheet. The lease liabilities are initially measured by discounting future lease payments during the lease term as per the contract/ arrangement. Adoption of the standard involves significant iudgements estimates including, determination of the discount rates and the lease term. Additionally, the standard mandates detailed disclosures in respect of transition.

Refer Note No.37 to the standalone financial statements.

How our audit addressed the matter

- Upon transition as at 1 April 2019:
 - Evaluated the method of transition related and adjustments.
 - > Tested completeness of the lease data by reconciling the Company's operating commitments to data used in computing ROU asset and the lease liabilities.
 - > Obtained separate report on impact of Ind AS 116 "Leases" from an independent external expert engaged by the Company.
- On a statistical sample, we performed the following procedures:
 - > assessed the key terms and conditions of each lease with the underlying lease contracts; and
 - > evaluated computation of lease liabilities and challenged the key estimates such as, discount rates and the lease term.
- · Assessed and tested the accounting policy, presentation and disclosures relating to Ind AS 116 including, disclosures relating to transition.

Reconciliation and Impairment of trade receivables

System of Reconciliation and the recoverability of trade receivables and the level of provisions for doubtful trade receivable involves significant judgements by management in making appropriate provisions due to customer specific contractual arrangements.

Further, The Company determines the allowance for credit losses based on historical loss experience adjusted to reflect current and estimated future economic The conditions. Company considered current and anticipated future economic conditions relating to industries the Company deals with. In calculating expected credit loss, the company has also considered credit reports and other related credit information for its customers to estimate the probability of default in future and has taken into account estimates of possible effect from the pandemic relating to COVID-19.

For detail refer Note-12 to Standalone Ind AS Financial Statements.

In order to test the recoverability of trade receivables, we performed the following procedures:

- We evaluated the Company's credit control procedures and assessed and validated the ageing profile of trade
- We assessed recoverability on a sample basis by reference to cash received subsequent to year-end, agreement to the terms of the contract in place.
- We reviewed the system of reconciliation followed by the management with the State Electricity Utilities. Such reconciliation statements are signed by company and utilities from time to time during every year and same serves the purpose of balance confirmation as well.

Where there were indicators that trade receivables were unlikely to be collected within contractual payment terms, we assessed the adequacy of the allowance for impairment of trade receivables. To



Key Audit Matter	How our audit addressed the matter
	 We assessed the ageing of trade receivables, dispute with customers, the past payment and credit history of the customer.
	• We evaluated evidence from the legal and external experts' reports on contentious matters.
	 We assessed the profile of trade receivables and the economic environment applicable to these customers.
	• We considered the historical accuracy of forecasting the allowance for impairment of trade receivables.
Enhancement of functionalities in IT System	
The Company continues to enhance its IT systems which were	Our procedures included but were not limited to:
significant to our audit. Company's financial processes are reliant on IT systems with automated processes and controls over the capturing, valuing, and recording of transactions. This is a key part of our audit due to:	Discussing with management, system developer and system auditor the IT environment and consideration of the key financial processes to understand where IT systems were integral to the financial reporting process.
• Mix of automated and manual controls and few residual functionalities/	• Testing the design of the key IT controls relating to financial reporting systems of the company.

- controls are under testing and implementation.
- Some MIS reports are under development and testing through internal and outsourced support arrangements and ultimately authentication by the user.

- Perused the report on "SAP Assessment" obtained from an independent external expert engaged by the Company. Few suggestions for improvement related to enhancement of functionality/ control communicated during their initial assessment have now been done through automated process/ Manual approval process.
- response enhancement of functionalities in IT System made during the year, we performed the following:
 - evaluating the design of the controls to ensure they mitigated the relevant financial reporting risks and testing the operation of controls in the periods prior to and post any change/ enhancement.
 - tested controls and performed additional substantive procedures of key general ledger account reconciliations.
 - observed that training sessions are also provided to users, to enable full utilization of SAP functionalities.

Information Other than the Standalone Ind As Financial Statements and Auditor's Report Thereon

The Company's Board of Directors is responsible for the preparation of the other information. The other information comprises the information included in the Company's annual report but does not include the Standalone Ind As financial statements and our auditor's report thereon.

Our opinion on the Standalone Ind AS financial statements does not cover the other information and we do not express any form of assurance conclusion

In connection with our audit of the Standalone Ind As financial statements, our responsibility is to read the other information and, in doing so, consider whether the other information is materially inconsistent with the Standalone Ind As financial statements or our knowledge obtained during the course of our audit or otherwise appears to be materially misstated.

If, based on the work we have performed, we conclude that there is a material misstatement of this other information, we are required to report that fact. We have nothing to report in this regard.

Responsibilities of Management and Those Charged with Governance for the Standalone Ind AS Financial Statements

The Company's Board of Directors is responsible for the matters stated in section 134(5) of the Companies Act, 2013 ("the Act") with respect to the preparation of these Standalone Ind AS financial statements that give a true and fair view of the financial position, financial performance, changes in equity and cash flows of the company in accordance with the accounting principles generally accepted in India, including the Indian accounting Standards (Ind AS) specified under section 133 of the Act read with the Companies (Indian Accounting Standards) Rules, 2015, as amended from time to time.

This responsibility also includes maintenance of adequate accounting records in accordance with the provisions of the Act for safeguarding of the assets of the company and for preventing and detecting frauds and other irregularities; selection and application of appropriate accounting policies; making judgments and estimates that are reasonable and prudent; and design, implementation and maintenance of adequate internal financial controls, that were operating effectively for ensuring the accuracy and completeness of the accounting records, relevant to the preparation and presentation of the financial statements that give a true and fair view and are free from material misstatement, whether due to fraud or error.

In preparing the financial statements, management is responsible for assessing the Company's ability to continue as a going concern, disclosing, as applicable, matters related to going concern and using the going concern basis of accounting unless management either intends to liquidate the Company or to cease operations, or has no realistic alternative but to do so.

Those Board of Directors are also responsible for overseeing the Company's financial reporting process.

Auditor's Responsibilities for the Audit of the Standalone Ind AS **Financial Statements**

Our objectives are to obtain reasonable assurance about whether the financial statements are free from material misstatement, whether due to fraud or error, and to issue an auditor's report that includes our opinion. Reasonable assurance is a high level of assurance but is not a guarantee that an audit conducted in accordance with SAs will always detect a material misstatement when it exists. Misstatements can arise from fraud or error and are considered material if, individually or in the aggregate, they could reasonably be expected to influence the economic decisions of users taken on the basis of these financial statements.

As part of an audit in accordance with SAs, we exercise professional judgment and maintain professional skepticism throughout the audit. We also:

Identify and assess the risks of material misstatement of the financial statements, whether due to fraud or error, design and perform audit procedures responsive to those risks, and obtain audit evidence that is



sufficient and appropriate to provide a basis for our opinion. The risk of not detecting a material misstatement resulting from fraud is higher than for one resulting from error, as fraud may involve collusion, forgery, intentional omissions, misrepresentations, or the override of internal control

- Obtain an understanding of internal control relevant to the audit in order
 to design audit procedures that are appropriate in the circumstances. Under
 section 143(3)(i) of the Companies Act, 2013, we are also responsible for
 expressing our opinion on whether the company has adequate internal
 financial controls system in place and the operating effectiveness of such
 controls.
- Evaluate the appropriateness of accounting policies used and the reasonableness of accounting estimates and related disclosures made by management.
- Conclude on the appropriateness of management's use of the going concern basis of accounting and, based on the audit evidence obtained, whether a material uncertainty exists related to events or conditions that may cast significant doubt on the Company's ability to continue as a going concern. If we conclude that a material uncertainty exists, we are required to draw attention in our auditor's report to the related disclosures in the financial statements or, if such disclosures are inadequate, to modify our opinion. Our conclusions are based on the audit evidence obtained up to the date of our auditor's report. However, future events or conditions may cause the Company to cease to continue as a going concern.
- Evaluate the overall presentation, structure and content of the financial statements, including the disclosures, and whether the financial statements represent the underlying transactions and events in a manner that achieves fair presentation.

Materiality is the magnitude of misstatements in the Standalone Ind AS financial statements that, individually or in aggregate, makes it probable that the economic decisions of a reasonably knowledgeable user of the financial statements may be influenced. We consider quantitative materiality and qualitative factors in (i) planning the scope of our audit work and in evaluating the results of our work; and (ii) to evaluate the effect of any identified misstatements in the financial statements.

We communicate with those charged with governance regarding, among other matters, the planned scope and timing of the audit and significant audit findings, including any significant deficiencies in internal control that we identify during our audit.

We also provide those charged with governance with a statement that we have complied with relevant ethical requirements regarding independence, and to communicate with them all relationships and other matters that may reasonably be thought to bear on our independence, and where applicable, related safeguards.

From the matters communicated with those charged with governance, we determine those matters that were of most significance in the audit of the Standalone Ind As Financial statements of the current period and are therefore the key audit matters. We describe these matters in our auditor's report unless law or regulation precludes public disclosure about the matter or when, in extremely rare circumstances, we determine that a matter should not be communicated in our report because the adverse consequences of doing so would reasonably be expected to outweigh the public interest benefits of such communication

Report on Other Legal and Regulatory Requirements

 As required by the Companies (Auditor's Report) Order, 2016 ("the Order"), issued by the Central Government of India in terms of subsection (11) of section 143 of the Companies Act, 2013, we give in the Annexure A, a statement on the matters specified in paragraphs 3 and 4 of the Order, to the extent applicable.

- 2. As required by Section 143(3) of the Act, we report that:
 - (a) We have sought and obtained all the information and explanations which to the best of our knowledge and belief were necessary for the purposes of our audit.
 - (b) In our opinion, proper books of account as required by law have been kept by the company so far as it appears from our examination of those books.
 - (c) The standalone Balance Sheet, the Statement of Profit and Loss (including other comprehensive income), and the Cash Flow Statement and the Statement of Change in Equity dealt with by this Report are in agreement with the books of account.
 - (d) In our opinion, the aforesaid Standalone Ind AS financial statements comply with the Indian Accounting Standards (Ind AS) specified under Section 133 of the Act, read with Rule 7 of the Companies (Accounts) Rules, 2014.
 - (e) On the basis of the written representations received from the directors as on 31st March, 2020 taken on record by the Board of Directors, none of the directors is disqualified as on 31st March, 2020 from being appointed as a director in terms of Section 164 (2) of the Act.
 - (f) With respect to the adequacy of the internal financial controls over financial reporting of the company and the operating effectiveness of such controls, refer to our separate Report in "Annexure B".
 - (g) With respect to the other matters to be included in the Auditor's Report in accordance with the requirements of section 197(16) of the Act, as amended:
 - In our opinion and to the best of our information and according to the explanations given to us, the remuneration paid by the Company to its directors during the year is in accordance with the provisions of section 197 of the Act.
 - (h) With respect to the other matters to be included in the Auditor's Report in accordance with Rule 11 of the Companies (Audit and Auditors) Rules, 2014, in our opinion and to the best of our information and according to the explanations given to us:
 - The company has disclosed the impact of pending litigations on its financial position in its financial statements refer Note 35 to the Standalone Ind AS financial statements.
 - ii. The company has long term contracts as at 31st March 2020 for which there were no material foreseeable losses. As informed to us that the company did not have any derivative contracts.
 - There has been no delay in transferring amounts, required to be transferred, to the Investor Education and Protection Fund by the company.

For K.G. Somani & Co. Chartered Accountants Firm Registration No: 06591N

> (Vinod Somani) Partner

Membership No: 085277 UDIN: 20085277AAAAAAF6262

Place: New Delhi Date: 19th June 2020



"ANNEXURE A" TO THE INDEPENDENT AUDITORS' REPORT

Referred to in paragraph 1 under the heading 'Report on Other Legal & Regulatory Requirement' of our report of even date to the Standalone Ind AS Financial Statements of PTC India Ltd ("the company") for the year ended March 31, 2020:

- (i) a) The Company has maintained proper records showing full particulars, including quantitative details and situation of fixed assets;
 - b) According to the explanations given to us, all the fixed assets have been physically verified by the management at reasonable intervals having regard to the size of the Company and the nature of its assets and no material discrepancy was noticed on such verification as compared to book records.
 - c) In our opinion and according to the information and explanations given to us during the course of audit, the title deeds of immovable properties are held in the name of the company.
- (ii) The Company is in the business of power. Accordingly, it does not hold any physical inventories. Thus, paragraph 3(ii) of the order is not applicable to the company.
- (iii) According to the information and explanations given to us, the Company has not granted any loans, secured or unsecured to companies, firms, Limited Liability partnerships or other parties covered in the Register maintained under section 189 of the Act. Accordingly, the provisions of, paragraph 3 (iii) (a) to (c) of the Order are not applicable to the Company.
- (iv) In our opinion and according to the information and explanations given to us during the course of audit, the Company has complied with the provisions of Section 186 of the Companies Act, 2013 in respect of investment of the company. Further, the company has not granted any loans and has not given any guarantees and security under the provision of section 185 of the companies Act, 2013; thereby the provision of the said section is not applicable to the company.
- (v) According to the information and explanations given to us, the Company has not accepted any deposits from the public within the meaning of Section 73 to 76 or any other relevant provisions of the Companies Act, 2013 and the rules framed there under. Accordingly, the provision of paragraph 3(v) of the Order is not applicable to the Company.
- (vi) We have broadly reviewed the records maintained by the Company for generation of power pursuant to the rules made by the Central Government for the maintenance of cost records under section 148(1) of the Companies Act, 2013, and are of the opinion that prima facie, the prescribed accounts and records have been made and maintained. We have not, however, made a detailed examination of the records with a view to determine whether these are accurate and complete.
- (vii) (a) According to information and explanations given to us and on the basis of our examination of the books of account and records, the Company has been generally regular in depositing undisputed statutory dues including Provident Fund, Employees State Insurance, Income-Tax, Sales tax, Service Tax, Duty of Customs, Duty of Excise, Value added Tax, Goods & Service Tax, Cess and any other statutory dues with the appropriate authorities and there were no outstanding at March 31, 2020 for a period of more than six months from the date they become payable.
 - (b) According to the information and explanations given to us, the dues of income tax, sales tax, wealth tax, service tax, duty of customs, duty of excise, value added tax, Goods & Service Tax and cess which have not been deposited on account of a dispute and the forum where the dispute is pending are as follows:

Name of Statue	Nature of disputed dues	Period to which amount relates	Amount involved (₹ in crore)	Forum where dispute is pending
Income Tax Act, 1961	Income tax	AY 2011-12	10.38	ITAT Delhi
Income Tax Act, 1961	Penalty	AY 2011-12	0.01	Commissioner of Income Tax (Appeal)
Income Tax Act, 1961	Income tax	AY 2012-13	65.12	ITAT Delhi
Income Tax Act, 1961	Income tax	AY 2013-14	99.12	ITAT Delhi
Income Tax Act, 1961	Income tax	AY 2014-15	45.63	ITAT Delhi
Income Tax Act, 1961	Income tax	AY 2015-16	66.84	Commissioner of Income Tax (Appeal)
Income Tax Act, 1961	Income tax	AY 2017-18	77.06	Commissioner of Income Tax (Appeal)
Income Tax Act, 1961	Service tax	FY 2013-14 to 2017-18 (upto June 2017)	52.11	Director General of GST Intelligence Bhopal Zonal unit
Customs Act, 1962	Custom duty	AY 2012-13	17.16	CESTAT , Bangalore

- (viii) In our opinion and according to the information and explanations given to us, the Company has not defaulted in the repayment of dues to banks. The Company has not taken any loan either from financial institutions or from the government and has not issued any debentures.
- (ix) According to the information and explanations given to us, the company has not raised moneys by way of initial public offer or further public offer (including debt instruments) and term Loans. Accordingly, the provisions of paragraph 3 (ix) of the Order are not applicable to the Company.
- (x) During the course of our examination of the books of account carried out in accordance with the generally accepted auditing practices in India, and according to the information and explanations given to us, we have neither come across any instance of fraud by the company or any fraud on the company by its officers or employees, noticed or reported during the year, nor have we been informed of such case by the management.
- (xi) In our opinion and according to the information and explanations given to us during the course of audit, the managerial remuneration has been paid or provided in accordance with the requisite approvals mandated by the provisions of section 197 read with Schedule V to the Companies Act.
- (xii) In our opinion and according to the information and explanations given to us during the course of audit, the company is not a Nidhi Company. Therefore, the provisions of paragraph 3(xii) of the Order are not applicable to the Company.
- (xiii) In terms of the information and explanations sought by us and given by the company and the books and records examined by us in the normal course of audit and to the best of our knowledge and belief, we state that trans actions with the related parties are in compliance with sections 177 & 188 of the Act where applicable and details of such transactions have been disclosed in the financial statements as required by the applicable accounting standards.



- (xiv) According to the information and explanations given to us by the management and the books and records examined by us in the normal course of audit and to the best of our knowledge and belief, we state that the company has not made any preferential allotment or private placements of shares or fully or partly convertible debentures during the year.
- (xv) In our opinion and according to the information and explanations given to us during the course of audit, we state that the Company has not entered into non-cash transaction with directors or persons connected with him. Therefore clause 3(xv) of the Companies (Auditor's Report) Order, 2016 is not applicable to the Company.

(xvi) The company is not required to be registered under section 45 IA of the Reserve Bank of India Act, 1934 and accordingly, the provisions of clause 3(xvi) of the Order are not applicable to the Company.

> For K.G. Somani & Co. Chartered Accountants Firm Registration No: 06591N

(Vinod Somani) Partner Membership No: 085277 UDIN: 20085277AAAAAF6262

Place: New Delhi Date: 19th June 2020



"ANNEXURE B" TO THE INDEPENDENT AUDITORS' REPORT OF EVEN DATE ON THE STANDALONE IND AS FINANCIAL STATEMENTS OF PTC INDIA LIMITED FOR THE YEAR ENDED 31ST MARCH 2020

Report on the Internal Financial Controls under Clause (i) of Subsection 3 of Section 143 of the Companies Act, 2013 ("the Act")

We have audited the internal financial controls over financial reporting of PTC INDIA LIMITED ("the Company") as of March 31, 2020 in conjunction with our audit of the Standalone Ind AS financial statements of the Company for the year ended on that date.

Management's Responsibility for Internal Financial Controls

The Company's management is responsible for establishing and maintaining internal financial controls based on, "the internal control over financial reporting criteria established by the Company considering the essential components of internal control stated in the Guidance Note on Audit of Internal Financial Controls over Financial Reporting issued by the Institute of Chartered Accountants of India (ICAI)". These responsibilities include the design, implementation and maintenance of adequate internal financial controls that were operating effectively for ensuring the orderly and efficient conduct of its business, including adherence to company's policies, the safeguarding of its assets, the prevention and detection of frauds and errors, the accuracy and completeness of the accounting records, and the timely preparation of reliable financial information, as required under the Companies Act, 2013.

Auditors' Responsibility

Our responsibility is to express an opinion on the Company's internal financial controls over financial reporting based on our audit. We conducted our audit in accordance with the Guidance Note on Audit of Internal Financial Controls Over Financial Reporting (the "Guidance Note") issued by the Institute of Chartered Accountants of India and the Standards on Auditing prescribed under section 143(10) of the Companies Act, 2013, to the extent applicable to an audit of internal financial controls. Those Standards and the Guidance Note require that we comply with ethical requirements and plan and perform the audit to obtain reasonable assurance about whether adequate internal financial controls over financial reporting was established and maintained and if such controls operated effectively in all material respects.

Our audit involves performing procedures to obtain audit evidence about the adequacy of the internal financial controls system over financial reporting and their operating effectiveness. Our audit of internal financial controls over financial reporting included obtaining an understanding of internal financial controls over financial reporting, assessing the risk that a material weakness exists, and testing and evaluating the design and operating effectiveness of internal control based on the assessed risk. The procedures selected depend on the auditor's judgment, including the assessment of the risks of material misstatement of the financial statements, whether due to fraud or error.

We believe that the audit evidence we have obtained is sufficient and appropriate to provide a basis for our audit opinion on the Company's internal financial controls system over financial reporting.

Meaning of Internal Financial Controls Over Financial Reporting

A company's internal financial control over financial reporting is a process designed to provide reasonable assurance regarding the reliability of financial reporting and the preparation of financial statements for external purposes in accordance with generally accepted accounting principles. A company's internal financial control over financial reporting includes those policies and procedures that (1) pertain to the maintenance of records that, in reasonable detail, accurately and fairly reflect the transactions and dispositions of the assets of the company; (2) provide reasonable assurance that transactions are recorded as necessary to permit preparation of financial statements in accordance with generally accepted accounting principles, and that receipts and expenditures of the company are being made only in accordance with authorizations of management and directors of the company; and (3) provide reasonable assurance regarding prevention or timely detection of unauthorized acquisition, use, or disposition of the company's assets that could have a material effect on the financial statements.

Inherent Limitations of Internal Financial Controls Over Financial Reporting

Because of the inherent limitations of internal financial controls over financial reporting, including the possibility of collusion or improper management override of controls, material misstatements due to error or fraud may occur and not be detected. Also, projections of any evaluation of the internal financial controls over financial reporting to future periods are subject to the risk that the internal financial control over financial reporting may become inadequate because of changes in conditions, or that the degree of compliance with the policies or procedures may deteriorate.

Opinion

In our opinion, to the best of our information and according to the explanations given to us, the Company has, in all material respects, an adequate internal financial controls system over financial reporting and such internal financial controls over financial reporting were operating effectively as at March 31, 2020, based on, "the internal control over financial reporting criteria established by the Company considering the essential components of internal control stated in the Guidance Note on Audit of Internal Financial Controls Over Financial Reporting issued by the Institute of Chartered Accountants of India".

For K.G. Somani & Co. Chartered Accountants Firm Registration No: 06591N

> (Vinod Somani) Partner

Membership No: 085277 UDIN: 20085277AAAAAF6262

Place: New Delhi Date: 19th June 2020



BALANCE SHEET AS AT 31ST MARCH 2020

(₹ in crore)

			(\text{\text{In crore}}
Particulars	Note No.	As at 31.03.2020	As at 31.03.2019
ASSETS			
Non-current assets			
Property, plant and equipment	2	16.59	21.17
Right-of-use asset	3	3.27	-
Intangible assets	4	0.82	0.92
Investments in subsidiaries and associates	5	1,421.39	1,408.89
Financial assets		, ,	, ,
Investments	6	195.68	194.96
Loans	7	0.46	0.48
Other financial assets	8	-	619.03
Deferred tax assets (net)	9	11.70	11.56
Income tax assets (net)	10	25.76	14.57
Other non-current assets	11	16.40	16.29
Total non-current assets	'1	1,692.07	2,287.87
		1,692.07	2,287.87
Current assets			
Financial assets	1.2	6 707 05	4.716.07
Trade receivables	12	6,787.85	4,716.97
Cash and cash equivalents	13	188.62	65.45
Bank balances other than cash and cash equivalents	14	20.34	29.24
Loans	15	0.22	0.24
Other financial assets	16	10.94	56.85
Other current assets	17	132.90	189.21
Total current assets		7,140.87	5,057.96
TOTAL ASSETS		8,832.94	7,345.83
EQUITY AND LIABILITIES			
Equity			
Equity share capital	18	296.01	296.01
Other equity	19	3,217.18	3,032.36
Total equity		3,513.19	3,328.37
Liabilities		, i	
Non-current liabilities			
Financial liabilities			
Borrowings	20	0.71	619.74
Provisions	21	7.48	5.67
Total non-current liabilities		8.19	625.41
Current liabilities	<u> </u>	0.19	023.71
Financial liabilities			
	22	921.94	312.74
Borrowings	22 23	831.84	312.74
Trade payables	23		
- total outstanding dues of micro enterprises and small enterprises		4 22 6 6 2	2.045.02
- total outstanding dues of creditors other than micro enterprises and small enterprises	1	4,336.60	2,947.82
Other financial liabilities	24	60.07	70.95
Other current liabilities	25	82.34	60.39
Provisions	26	0.71	0.15
Total current liabilities		5,311.56	3,392.05
TOTAL EQUITY AND LIABILITIES		8,832.94	7,345.83

Significant accounting policies

The accompanying notes form an integral part of these financial statements.

As per our report of even date attached For K G Somani & Co.

Chartered Accountants Firm Regn. No. 006591N

Sd/-(Vinod Somani) Partner M.No.085277

Date: June 19, 2020 Place: New Delhi For and on behalf of the Board of Directors

1

Sd/-(Ajit Kumar) Director DIN 06518591

Sd/-(Pankaj Goel) Chief Financial Officer Sd/-(Deepak Amitabh) Chairman & Managing Director DIN 01061535

> Sd/-(Rajiv Maheshwari) Company Secretary



STATEMENT OF PROFIT AND LOSS FOR THE YEAR ENDED 31ST MARCH 2020

(₹ in crore)

Particulars	Note No.	For the year ended 31.03.2020	For the year ended 31.03.2019
Revenue			
Revenue from operations	27	16,442.97	13,495.65
Other income	28	45.33	131.64
Total revenue		16,488.30	13,627.29
Expenses			
Purchases	29	15,876.67	12,804.83
Operating expenses	30	23.93	199.62
Employee benefits expenses	31	39.21	33.02
Finance costs	32	55.04	143.03
Depreciation and amortization expenses	2, 3 & 4	2.85	3.03
Other expenses	33	66.94	46.31
Total expenses		16,064.64	13,229.84
Profit before exceptional items and tax		423.66	397.45
Exceptional items - income/(expenses)	34	(1.13)	0.03
Profit before tax		422.53	397.48
Tax expense			
-Current tax		102.51	137.35
-Deferred tax (net)- (income)/expenses		(0.09)	(2.19)
Total tax expenses		102.42	135.16
Profit for the year		320.11	262.32
Other comprehensive income			
Items that will not be reclassified to profit or loss (net of tax)			
Remeasurements of post-employment benefit obligations- income/(expenses)		(0.19)	(0.65)
Deferred tax on post-employment benefit obligations- income/(expenses)		0.05	0.23
Equity instruments through other comprehensive income- income/(expenses)		0.72	(12.25)
Other comprehensive income / (loss) for the year (net of tax)		0.58	(12.67)
Total comprehensive income / (loss) for the year		320.69	249.65
Earnings per equity share (face value of equity share of ₹ 10 each)	41		
(1) Basic (₹)		10.81	8.86
(2) Diluted (₹)		10.81	8.86

Significant accounting policies

The accompanying notes form an integral part of these financial statements.

As per our report of even date attached For K G Somani & Co. Chartered Accountants Firm Regn. No. 006591N

Sd/-(Vinod Somani) Partner M.No.085277

Date: June 19, 2020 Place: New Delhi For and on behalf of the Board of Directors

1

Sd/-(Ajit Kumar) Director DIN 06518591

Sd/-(Pankaj Goel) Chief Financial Officer Sd/-(Deepak Amitabh) Chairman & Managing Director DIN 01061535

Sd/-(Rajiv Maheshwari) Company Secretary



CASH FLOW STATEMENT FOR THE YEAR ENDED 31ST MARCH 2020

		(₹ in crore)
Particulars	For the year ended 31.03.2020	For the year ended 31.03.2019
Cash flows from operating activities		
Net profit before tax	422.53	397.48
Adjustments for:		
Depreciation and amortization expenses	2.85	3.03
Profit/ (loss) on sale of fixed assets (net)	0.01	(0.03)
Bad debts/ advances written off	2.09	0.56
Impairment allowance for doubtful debts / advances	10.98	5.45
Liabilities no longer required written back	(9.44)	(0.51)
Finance costs (refer note no 37)	55.04	143.03
Dividend income	(33.40)	(9.44)
Interest income (refer note no 37)	(2.00)	(119.25)
Rental income	(0.05)	(0.05)
Profit on sale of investments (net)	-	(0.11)
Operating profit before working capital changes	448.61	420.16
Adjustments for:		
(Increase)/ Decrease in trade receivables	(2,081.05)	(1,452.98)
(Increase)/ Decrease in loans and other financial assets	4.21	7.09
(Increase)/ Decrease in other current assets	54.19	(58.07)
Increase/ (Decrease) in trade payables	1,398.22	717.35
Increase/ (Decrease) in other current liabilities	21.95	5.88
Increase/ (Decrease) in other funncial liabilities	29.85	17.98
Increase/ (Decrease) in provisions	2.18	0.19
Cash generated from/(used in) operating activities	(121.84)	(342.40)
Direct taxes paid (net)	(113.44)	(139.18)
Net cash generated/(used) from operating activities (A)	(235.28)	(481.58)
Cash flows from investing activities	(233,20)	(401:30)
Interest received	2.18	118.87
Dividend received	33.40	9.44
Rent received	0.05	0.05
Purchase of property, plant and equipment and intangible assets (including capital advances)	(1.77)	(2.17)
Sale of property, plant and equipment Sale of property, plant and equipment	0.16	0.11
		0.11
Sale/(Purchase) of investments in joint ventures/Associates	(12.50)	120.02
Sale/(Purchase) of investments (net)	0.00	129.83
Decrease/ (Increase) in bank balances other than cash & cash equivalents	9.00	(18.75)
Financial lease receivables (refer note no 37)	-	28.61
Net cash generated from/ (used in) investing activities (B)	30.52	265.99
Cash flows from financing activities	7 10.10	242 = 4
Proceeds from short term borrowings (Net)	519.10	312.74
Finance lease obligations (refer note no 37)	-	(28.61)
Finance cost paid	(55.30)	(143.55)
Dividend paid (including dividend tax)	(135.87)	(141.02)
Net cash generated from/(used in) financing activities (C)	327.93	(0.44)
Net increase/ (decrease) in cash and cash equivalents (A+B+C)	123.17	(216.03)
Cash and cash equivalents (opening balance)	65.45	281.48
Cash and cash equivalents (closing balance)	188.62	65.45



No	otes:	As at 31.03.2020	(₹ in crore) As at 31.03.2019
1.	Cash and cash equivalents include		
	Cash on hand- Staff imprest	0.02	0.02
	Current accounts	88.60	65.43
	Deposits with original maturity upto three months	100.00	-
	Cash and cash equivalents at the year end	188.62	65.45
2	The above cash flow statement has been prepared under the "Indirect Method" as set	out in the Accounting Standard (Ind. AS)-7 on S	Statement of cash flows

- The above cash flow statement has been prepared under the "Indirect Method" as set out in the Accounting Standard (Ind AS)-7 on Statement of cash flows.
- Figures in brackets indicate cash outflow.

As per our report of even date attached For K G Somani & Co. Chartered Accountants Firm Regn. No. 006591N

Sd/-(Vinod Somani) Partner M.No.085277

Date: June 19, 2020 Place: New Delhi

For and on behalf of the Board of Directors

Sd/-(Ajit Kumar) Director DIN 06518591

Sd/-(Pankaj Goel) Chief Financial Officer

Sd/-(Deepak Amitabh) Chairman & Managing Director DIN 01061535

> Sd/-(Rajiv Maheshwari) Company Secretary



STATEMENT OF CHANGES IN EQUITY

(A) Equity share capital (₹ in crore)

Particulars	As at 31 M	larch 2020	As at 31 March 2019		
	No. of Shares	Amount	No. of Shares	Amount	
Balance at the beginning of the year	29,60,08,321	296.01	29,60,08,321	296.01	
Changes in equity share capital during the year	-	-	-	-	
Balance at the end of the year	29,60,08,321	296.01	29,60,08,321	296.01	

(B) Other equity

(₹ in crore)

Particulars		Rese	erves & Su	ırplus		Items of Other inco	Total	
	Securities premium	Share option outstanding account	General reserve	Retained earnings	Contingency reserve	FVOCI - Equity investment reserve	Remeasurements of the net defined benefit plans	
Balance at 31 March 2018	1,590.40	0.12	588.47	844.72	1.05	(100.48)	(0.55)	2,923.73
Profit for the year	-	-	-	262.32	-	-	-	262.32
Other comprehensive income for the year	-	-	-	-	-	(12.25)	(0.42)	(12.67)
Total comprehensive income for the year				262.32		(12.25)	(0.42)	249.65
Dividend paid	-	-	-	(118.40)	-	-	-	(118.40)
Dividend distribution tax (DDT) on dividend paid	-	-	-	(22.62)	-	-	-	(22.62)
Transfer to general reserve from retained earnings	-	-	74.89	(74.89)	-	-	-	-
Balance at 31 March 2019	1,590.40	0.12	663.36	891.13	1.05	(112.73)	(0.97)	3,032.36
Profit for the year	-	-	-	320.11	-	-	-	320.11
Other comprehensive income for the year	-	-	-	-	-	0.72	(0.14)	0.58
Total comprehensive income for the year	-	,	,	320.11	,	0.72	(0.14)	320.69
Cash dividends	-	-	-	(118.40)	-	-	-	(118.40)
Dividend distribution tax (DDT) on cash dividend	-	-	-	(17.47)	-	-	-	(17.47)
Transfer to general reserve	-	-	96.21	(96.21)	-	-	-	-
Balance at 31 March 2020	1,590.40	0.12	759.57	979.16	1.05	(112.01)	(1.11)	3,217.18

The accompanying notes form an integral part of these financial statements.

As per our report of even date attached For K G Somani & Co. Chartered Accountants Firm Regn. No. 006591N

Sd/-(Vinod Somani) Partner M.No.085277

Date: June 19, 2020 Place: New Delhi For and on behalf of the Board of Directors

Sd/-(Ajit Kumar) Director DIN 06518591

(Pankaj Goel) Chief Financial Officer Sd/-(Deepak Amitabh) Chairman & Managing Director DIN 01061535

> (Rajiv Maheshwari) Company Secretary



NOTES TO THE FINANCIAL STATEMENTS

Note No. 1

Company overview and significant accounting policies

1. Company overview

The financial statements comprise financial statements of PTC India Limited (the company) for the year ended 31 March 2020. The company is a public company domiciled in India and limited by shares (CIN: L40105DL1999PLC099328). The company is incorporated under the provisions of the Companies Act applicable in India. The shares of the Company are publicly traded on the National Stock Exchange of India Limited and BSE Limited. The registered office of the company is located at 2nd Floor, NBCC Tower, 15 Bhikaji Cama Place, New Delhi-110066, India

The company is principally engaged in trading of power. PTC holds Category I license from Central Electricity Regulatory Commission (CERC), the highest category with permission to trade unlimited volumes.

The financial statements were authorized for issue in accordance with a resolution of the directors on June 19, 2020.

2.1 Basis of preparation of financial statements

(i) Statement of Compliance

The financial statements of the Company have been prepared in accordance with Indian Accounting Standards (Ind AS) notified under section 133 of the Companies act, 2013 read together with Rule 3 of the Companies (Indian Accounting Standards) Rules, 2015 (as amended from time to time) and presentation requirements of Division II of Schedule III to the Companies Act, 2013, (Ind AS compliant Schedule III), to the extent applicable to these Financial Statements have been prepared and presented on a going concern basis and on the accrual basis of accounting.

(ii) Basis of Measurement

The financial statements have been prepared on the historical cost basis except for certain financial assets and liabilities (including derivative instruments) that are measured at fair value (refer accounting policy regarding financial instruments). The methods used to measure fair values are discussed further in notes to financial statements.

(iii) Functional and presentation currency

These financial statements are presented in Indian Rupees (INR), which is the Company's functional currency. All financial information presented in INR has been rounded to the nearest crore (upto two decimals), except as stated otherwise.

Historical cost is generally based on the fair value of the consideration given in exchange for goods and services.

2.2 Significant Accounting Polices

A summary of the significant accounting policies applied in the preparation of the financial statements are as given below. These accounting policies have been applied consistently to all periods presented in the financial statements.

1. Investment in Subsidiaries and associates

A subsidiary is an entity that is controlled by the Company. Control is the power to govern the financial and operating policies of an entity so as to obtain benefits from its activities.

An associate is an entity over which the Company has significant influence. Significant influence is the power to participate in the

financial and operating policy decisions of the investee, but is not control or joint control over those policies.

The Company's investments in subsidiaries and its associate are accounted for at cost except when investment or a portion thereof is classified as held for sale, in which case it is accounted for in accordance with Ind AS 105.

2. Current versus non-current classification.

The Company presents assets and liabilities in the balance sheet based on current/ non-current classification. An asset as current when it is:

- Expected to be realized or intended to sold or consumed in normal operating cycle
- Held primarily for the purpose of trading
- Expected to be realized within twelve months after the reporting period, or
- Cash or cash equivalent unless restricted from being exchanged or used to settle a liability for at least twelve months after the reporting period

All other assets are classified as non-current.

A liability is current when:

- It is expected to be settled in normal operating cycle
- It is held primarily for the purpose of trading
- It is due to be settled within twelve months after the reporting period, or
- There is no unconditional right to defer the settlement of the liability for at least twelve months after the reporting period

The Company classifies all other liabilities as non-current.

Deferred tax assets and liabilities are classified as non-current assets and liabilities.

Operating Cycle

Based on the nature of products / activities of the company and the normal time between acquisition of assets and their realisation in cash or cash equivalents, the company has determined its operating cycle as 12 months for the purpose of classification of its assets and liabilities as current and non-current.

3. Foreign Currency

Transactions in foreign currencies are initially recorded by the Company at its functional currency spot rates at the date the transaction first qualifies for recognition.

The rate that approximates the actual rate at the date of the transaction or the monthly average rate is used for all transactions.

Monetary assets and liabilities denominated in foreign currencies are translated at the functional currency spot rates of exchange at the reporting date.

Exchange differences arising on settlement or translation of monetary items are recognised in profit or loss.

Non-monetary items that are measured in terms of historical cost in a foreign currency are translated using the exchange rate at the date of the transaction. Non-monetary items measured at fair value in a foreign currency are translated using the exchange rates at the date when the



fair value is determined. The gain or loss arising on translation of nonmonetary items measured at fair value is treated in line with the recognition of the gain or loss on the change in fair value of such items (i.e., translation differences on items whose fair value gain or loss is recognised in OCI or profit or loss are also recognised in OCI or profit or loss, respectively).

4. Taxes

Income tax expense represents the sum of the tax currently payable and deferred tax.

Current income tax

Current income tax assets and liabilities are measured at the amount expected to be recovered from or paid to the taxation authorities. The tax rates and tax laws used to compute the amount are those that are enacted or substantively enacted, at the reporting date.

Current income tax is recognised in profit or loss, except to the extent that it relates to items recognised in other comprehensive income or directly in equity. In this case, the tax is also recognised in other comprehensive income or directly in equity, respectively.

Management periodically evaluates positions taken in the tax returns with respect to situations in which applicable tax regulations are subject to interpretation and establishes provisions where appropriate.

Deferred tax

Deferred tax is provided using the balance sheet method on temporary differences between the tax bases of assets and liabilities and their carrying amounts for financial reporting purposes at the reporting date.

Deferred tax assets are recognized for all deductible temporary differences, the carry forward of unused tax credits and any unused tax losses. Deferred tax assets are recognized to the extent that it is probable that taxable profit will be available against which the deductible temporary differences, and the carry forward of unused tax credits and unused tax losses can be utilized.

The carrying amount of deferred tax assets is reviewed at each reporting date and reduced to the extent that it is no longer probable that sufficient taxable profit will be available to allow all or part of the deferred tax asset to be utilized.

Unrecognized deferred tax assets are re-assessed at each reporting period date and are recognized to the extent that it has become probable that future taxable profits will allow the deferred tax asset to be recovered.

Deferred tax assets and liabilities are measured at the tax rates that are expected to apply in the year when the asset is realized or the liability is settled, based on tax rates (and tax laws) that have been enacted or substantively enacted at the reporting date.

Current income tax and deferred tax are recognized in profit or loss, except to the extent that it relates to items recognized in other comprehensive income or directly in equity. In this case, the tax is also recognized in other comprehensive income or directly in equity, respectively.

Deferred tax assets and deferred tax liabilities are offset if a legally enforceable right exists to set off current tax assets against current tax liabilities and the deferred taxes relate to the same taxable entity and the same taxation authority.

Additional income taxes that arise from the distribution of dividends are recognized at the same time that the liability to pay the related dividend is recognized.

5. Intangible assets

Recognition and Initial Measurement

Intangible assets acquired separately are measured on initial recognition at cost. Following initial recognition, intangible assets are carried at cost less any accumulated amortization and accumulated impairment losses.

Intangible Assets are recognized when it is probable that the future economic benefits that are attributable to the asset will flow to the Company and cost of the asset can be measured reliably.

The useful lives of intangible assets are assessed as either finite or indefinite. Intangible assets with finite lives are amortized over the useful economic life and assessed for impairment whenever there is an indication that the intangible asset may be impaired. The amortization period and the amortization method for an intangible asset with a finite useful life are reviewed at least at the end of each reporting period. Changes in the expected useful life or the expected pattern of consumption of future economic benefits embodied in the asset are considered to modify the amortization period or method, as appropriate, and are treated as changes in accounting estimates. The amortization expense on intangible assets with finite lives is recognized in the statement of profit and loss unless such expenditure forms part of carrying value of another asset.

The Company amortizes cost of computer software over their estimated useful lives of 3 years using Straight-line method. Amortization on additions to/deductions from Intangible Assets during the period is charged on pro-rata basis from/up to the date on which the asset is available for use/disposed.

Derecognition

An intangible asset is derecognized when no future economic benefits are expected from their use or upon their disposal. Gains or losses arising from derecognition of an intangible asset are measured as the difference between the net disposal proceeds and the carrying amount of the asset and are recognized in the statement of profit or loss when the asset is derecognized.

6. Lease

The Company assesses at contract inception whether a contract is, or contains, a lease. That is, if the contract conveys the right to control the use of an identified asset for a period of time in exchange for consideration.

Company as a lessee

The Company applies a single recognition and measurement approach for all leases, except for short-term leases and leases of low-value assets. The company recognizes lease liabilities to make lease payments and right-of-use assets representing the right to use the underlying assets.

i) Right-of-use assets

The Company recognizes right-of-use assets at the commencement date of the lease (i.e., the date the underlying asset is available for use). Right-of-use assets are measured at cost, less any accumulated depreciation and impairment losses, and adjusted for any re-measurement of lease liabilities. The cost of right-of-use assets includes the amount of lease liabilities recognised, initial direct costs incurred, and lease payments made at or before the commencement date less any lease incentives received. Right-of-use assets are depreciated on a straight-line basis over the shorter of the lease term and the estimated useful lives of the assets, as follows:

Land- 89 years

If ownership of the leased asset transfers to the Company at the end of the lease term or the cost reflects the exercise of a purchase option, depreciation is calculated using the estimated useful life of the asset. The right-of-use assets are also subject to impairment.

ii Lease liabilities

At the commencement date of the lease, the Company recognizes lease liabilities measured at the present value of lease payments to be made over the lease term. The lease payments include fixed payments (including in substance fixed payments) less any lease incentives receivable, variable lease payments that depend on an index or a rate, and amounts expected to be paid under residual



value guarantees. The lease payments also include the exercise price of a purchase option reasonably certain to be exercised by the Company and payments of penalties for terminating the lease, if the lease term reflects the Company exercising the option to terminate. Variable lease payments that do not depend on an index or a rate are recognised as expenses in the period in which the event or condition that triggers the payment occurs.

In calculating the present value of lease payments, the Company uses its incremental borrowing rate at the lease commencement date because the interest rate implicit in the lease is not readily determinable. After the commencement date, the amount of lease liabilities is increased to reflect the accretion of interest and reduced for the lease payments made. In addition, the carrying amount of lease liabilities is re-measured if there is a modification, a change in the lease term, a change in the lease payments (e.g., changes to future payments resulting from a change in an index or rate used to determine such lease payments) or a change in the assessment of an option to purchase the underlying asset.

The Company's lease liabilities are included in Interest-bearing loans and borrowings.

iii) Short-term leases and leases of low-value assets

The Company applies the short-term lease recognition exemption to its short-term leases contracts (i.e., those leases that have a lease term of 12 months or less from the commencement date and do not contain a purchase option). It also applies the lease of low-value assets recognition exemption to leases that are considered to be low value. Lease payments on short-term leases and leases of low-value assets are recognised as expense over the lease term.

Company as a lessor

Accounting for finance lease

Leases are classified as finance leases when substantially all of the risks and rewards of ownership transfer from the Company to the lessee. Amounts due from lessees under finance leases are recorded as receivables at the Company's net investment in the leases. Finance lease income is allocated to accounting periods so as to reflect a constant periodic rate of return on the net investment outstanding in respect of the lease.

Accounting for operating lease

Leases in which the Company does not transfer substantially all the risks and rewards incidental to ownership of an asset are classified as operating leases. Rental income arising is accounted for on a straight-line basis over the lease terms and is included in revenue in the statement of profit or loss due to its operating nature. Initial direct costs incurred in negotiating and arranging an operating lease are added to the carrying amount of the leased asset and recognised over the lease term on the same basis as rental income. Contingent rents are recognised as revenue in the period in which they are earned.

7. Impairment of assets other than goodwill

At the end of each reporting period, the Company reviews the carrying amounts of its assets (including investments in subsidiaries and associates) to determine whether there is any indication that those assets have suffered an impairment loss. If any such indication exists, the recoverable amount of the asset is estimated in order to determine the extent of the impairment loss (if any). When it is not possible to estimate the recoverable amount of an individual asset, the Company estimates the recoverable amount of the cash-generating unit to which the asset belongs.

Recoverable amount is the higher of fair value less costs of disposal and value in use. In assessing value in use, the estimated future cash flows are discounted to their present value using a pre-tax discount rate that reflects current market assessments of the time value of money and the

risks specific to the asset for which the estimates of future cash flows have not been adjusted. For the purpose of impairment testing, assets that cannot be tested individually are grouped together into the smallest group of assets that generates cash inflows from continuing use that are largely independent of the cash inflows of other assets or groups of assets (the "cash-generating unit", or "CGU").

If the recoverable amount of an asset (or cash-generating unit) is estimated to be less than its carrying amount, the carrying amount of the asset (or cash-generating unit) is reduced to its recoverable amount. An impairment loss is recognized immediately in profit or loss.

When an impairment loss subsequently reverses, the carrying amount of the asset (or a cash-generating unit) is increased to the revised estimate of its recoverable amount, but so that the increased carrying amount does not exceed the carrying amount that would have been determined had no impairment loss been recognized for the asset (or cash-generating unit) in prior years. A reversal of an impairment loss is recognized immediately in profit or loss.

8. Provisions

Provisions are recognized when the Company has a present obligation (legal or constructive) as a result of a past event, it is probable that outflow of economic benefits will be required to settle the obligation, and a reliable estimate can be made of the amount of the obligation.

If the effect of the time value of money is material, provisions are discounted using a current pre-tax rate that reflects, when appropriate, the risks specific to the liability. When discounting is used, the increase in the provision due to the passage of time is recognized as a finance cost.

The amount recognized as a provision is the best estimate of the consideration required to settle the present obligation at reporting date, taking into account the risks and uncertainties surrounding the obligation.

When some or all of the economic benefits required to settle a provision are expected to be recovered from a third party, a receivable is recognized as an asset if it is virtually certain that reimbursement will be received and the amount of the receivable can be measured reliably. The expense relating to a provision is presented net of any reimbursement in the statement of profit and loss.

9. Contingent liabilities and Contingent assets

Contingent Liability

Contingent liability is a possible obligation that arises from past events and whose existence will be confirmed only by the occurrence or non-occurrence of one or more uncertain future events not wholly within the control of the company or a present obligation that arises from past events but is not recognised because

- i) it is not probable that an outflow of resources embodying economic benefits will be required to settle the obligation; or
- the amount of the obligation cannot be measured with sufficient reliability.

Contingent liabilities are disclosed on the basis of judgment of the management/independent experts. These are reviewed at each balance sheet date and are adjusted to reflect the current management estimate.

A contingent liability is not recognized but disclosed as per requirements of Ind (AS) 37. The related asset is recognized when the realisation of income becomes virtually certain.

Contingent Asset

A contingent asset is a possible asset that arises from past events and whose existence will be confirmed only by the occurrence or non-occurrence of one or more uncertain future events not wholly within the control of the entity.



10. Employee Benefits

Defined contribution plans

A defined contribution plan is a post-employment benefit plan under which an entity pays fixed contributions into separate entities and will have no legal or constructive obligation to pay further amounts. Obligations for contributions to defined contribution plans are recognized as an employee benefits expense in profit or loss in the period during which services are rendered by employees. Prepaid contributions are recognized as an asset to the extent that a cash refund or a reduction in future payments is available. Contributions to a defined contribution plan that are due after more than 12 months after the end of the period in which the employees render the service are discounted to their present value.

The Company pays fixed contribution to Employees' Provident Fund. The contributions to the fund for the year are recognized as expense and are charged to the profit or loss. The Company's only obligation is to pay a fixed amount with no obligation to pay further contributions if the fund does not hold sufficient assets to pay all employee benefits.

Defined benefit plans

A defined benefit plan is a post-employment benefit plan other than a defined contribution plan. The Company's liability is towards gratuity and post-retirement medical facility. The gratuity is funded by the Company and is managed by separate trust **PTC INDIA Gratuity Trust**. The Company has Post-Retirement Medical Scheme (PRMS), under which eligible retired employee and the spouse are provided medical facilities and avail treatment as out-patient and in patient subject to a ceiling fixed by the Company.

The Company's net obligation in respect of defined benefit plans is calculated separately for each plan by estimating the amount of future benefit that employees have earned in return for their service in the current and prior periods; that benefit is discounted to determine its present value. Any unrecognized past service costs is recognised and the fair value of any plan assets is deducted. The discount rate is based on the prevailing market yields of Indian government securities as at the reporting date that have maturity dates approximating the terms of the Company's obligations and that are denominated in the same currency in which the benefits are expected to be paid.

The calculation is performed annually by a qualified actuary using the projected unit credit method. When the calculation results in a benefit to the Company, the recognized asset is limited to the total of any unrecognized past service costs and the present value of economic benefits available in the form of any future refunds from the plan or reductions in future contributions to the plan. An economic benefit is available to the Company if it is realizable during the life of the plan, or on settlement of the plan liabilities. Any actuarial gains or losses are recognized in OCI in the period in which they arise.

Other long-term employee benefits

Benefits under the Company's leave encashment constitute other long term employee benefits.

The Company's obligation in respect of leave encashment is the amount of future benefit that employees have earned in return for their service in the current and prior periods; that benefit is discounted to determine its present value. The discount rate is based on the prevailing market yields of Indian government securities as at the reporting date that have maturity dates approximating the terms of the Company's obligations. The calculation is performed using the projected unit credit method. Any actuarial gains or losses are recognized in profit or loss in the period in which they arise.

Short-term benefits

Short term employee benefits are that are expected to be settled wholly before twelve months after the end of the reporting periods in which the

employee rendered the related services.

Short-term employee benefit obligations are measured on an undiscounted basis and are expensed as the related service is provided.

A liability is recognized for the amount expected to be paid under performance related pay if the Company has a present legal or constructive obligation to pay this amount as a result of past service provided by the employee and the obligation can be estimated reliably.

Liability in respect of gratuity, leave encashment and provident fund of employees on deputation with the Company are accounted for on the basis of terms and conditions of deputation of the parent organizations.

11. Financial Instruments

A financial instrument is any contract that gives rise to a financial asset of one entity and a financial liability or equity instrument of another entity.

Financial assets and financial liabilities are recognized when a Company entity becomes a party to the contractual provisions of the instruments.

Financial assets and financial liabilities are initially measured at fair value except trade receivables and trade payable which are initially measured at transaction price.

Transaction costs that are directly attributable to the acquisition or issue of financial assets and financial liabilities (other than financial assets and financial liabilities at fair value through profit or loss) are added to or deducted from the fair value of the financial assets or financial liabilities, as appropriate, on initial recognition. Transaction costs directly attributable to the acquisition of financial assets or financial liabilities at fair value through profit or loss are recognized immediately in profit or loss.

Financial Assets

Initial recognition and measurement

All financial assets are recognized initially at fair value plus, in the case of financial assets not recorded at fair value through profit or loss, transaction costs that are attributable to the acquisition of the financial asset.

Purchases or sales of financial assets that require delivery of assets within a time frame established by regulation or convention in the market place (regular way trades) are recognized on the trade date, i.e., the date that the Company commits to purchase or sell the asset.

Subsequent measurement

For purposes of subsequent measurement, financial assets are classified as under:

- a) Debt instruments at amortized cost
- Debt instruments and equity instruments at fair value through profit or loss (FVTPL)
- Equity instruments measured at fair value through other comprehensive income (FVTOCI)

Debt instruments at amortized cost

A debt instrument is measured at the amortized cost if both the following conditions are met:

- The asset is held within a business model whose objective is to hold assets for collecting contractual cash flows, and
- c) Contractual terms of the asset give rise on specified dates to cash flows that are solely payments of principal and interest (SPPI) on the principal amount outstanding.

After initial measurement, such financial assets are subsequently measured at amortized cost using the effective interest rate (EIR) method. Amortized cost is calculated by taking into account any discount or premium on



acquisition and fees or costs that are an integral part of the EIR. The EIR amortization is included in finance income in the profit or loss. The losses arising from impairment are recognized in the profit or loss. This category generally applies to trade and other receivables.

Effective interest method

The effective interest method is a method of calculating the amortised cost of a debt instrument and of allocating interest income over the relevant period. The effective interest rate is the rate that exactly discounts estimated future cash receipts (including all fees and points paid or received that form an integral part of the effective interest rate, transaction costs and other premiums or discounts) through the expected life of the debt instrument, or, where appropriate, a shorter period, to the net carrying amount on initial recognition.

Income is recognised on an effective interest basis for debt instruments other than those financial assets classified as at FVTPL. Interest income is recognised in profit or loss and is included in the "Other income" line item.

Debt instruments and equity instruments at fair value through profit or loss (FVTPL)

Debt Instruments at FVTPL

FVTPL is a residual category for debt instruments. Any debt instrument, which does not meet the criteria for categorization as at amortized cost or as FVTOCI, is classified as at FVTPL.

In addition, the Company may elect to classify a debt instrument, which otherwise meets amortized cost or FVTOCI criteria, as at FVTPL. However, such election is allowed only if doing so reduces or eliminates a measurement or recognition inconsistency (referred to as 'accounting mismatch').

Debt instruments included within the FVTPL category are measured at fair value with all changes recognized in the P&L.

Equity Investments at FVTPL or FVTOCI

All equity investments in scope of Ind-AS 109 are measured at fair value. Equity instruments which are held for trading are classified as at FVTPL. For all other equity instruments, the Company decides to classify the same either as at FVTOCI or FVTPL. The Company makes such election on an instrument-by-instrument basis. The classification is made on initial recognition and is irrevocable.

If the Company decides to classify an equity instrument as at FVTOCI, then all fair value changes on the instrument, excluding dividends, are recognized in the OCI. There is no recycling of the amounts from OCI to P&L, even on sale of Investment. However, the Company may transfer the cumulative gain or loss within equity.

Equity instruments included within the FVTPL category are measured at fair value with all changes recognized in the P&L.

Derecognition

A financial asset (or, where applicable, a part of a financial asset or part of a group of similar financial assets) is primarily derecognized when:

- a) The rights to receive cash flows from the asset have expired, or
- b) The Company has transferred its rights to receive cash flows from the asset or has assumed an obligation to pay the received cash flows in full without material delay to a third party under a 'passthrough arrangement; and either (i) the Company has transferred substantially all the risks and rewards of the asset, or (ii) the Company has neither transferred nor retained substantially all the risks and rewards of the asset, but has transferred control of the asset

When the Company has transferred its rights to receive cash-flows from an asset or has entered into a pass-through arrangement, it evaluates if and to

what extent it has retained the risks and rewards of ownership. When it has neither transferred nor retained substantially all of the risks and rewards of the asset, nor transferred control of the asset, the Company continues to recognize the transferred asset to the extent of the Company's continuing involvement. In that case, the Company also recognizes an associated liability. The transferred asset and the associated liability are measured on a basis that reflects the rights and obligations that the Company has retained.

Continuing involvement that takes the form of a guarantee over the transferred asset is measured at the lower of the original carrying amount of the asset and the maximum amount of consideration that the Company could be required to repay.

Impairment of financial assets

In accordance with Ind AS 109, the Company applies expected credit loss (ECL) model for measurement and recognition of impairment loss on the following financial assets and credit risk exposure-

- Financial assets that are debt instruments, and are measured at amortised cost e.g., loans, debt securities, deposits, trade receivables and bank balance
- Financial assets that are debt instruments and are measured as at FVTOCI
- Financial guarantee contracts which are not measured as at FVTPL

The Company follows 'simplified approach' for recognition of impairment loss allowance on:

- Trade receivables, and/or any contractual right to receive cash or another financial asset that result from transactions that are within the scope of Ind AS 115
- All lease receivables resulting from transactions within the scope of Ind AS 116

The application of simplified approach does not require the Company to track changes in credit risk. Rather, it recognises impairment loss allowance based on lifetime ECLs at each reporting date, right from its initial recognition.

For recognition of impairment loss on other financial assets and Credit risk exposure, the Company determines that whether there has been a significant increase in the credit risk since initial recognition. If credit risk has not increased significantly, 12-month ECL is used to provide for impairment loss. However, if credit risk has increased significantly, lifetime ECL is used. If, in a subsequent period, credit quality of the instrument improves such that there is no longer a significant increase in credit risk since initial recognition, then the entity reverts to recognising impairment loss allowance based on 12-month ECL.

ECL impairment loss allowance (or reversal) recognized during the period is recognized as income/expense in the statement of profit and loss (P&L). This amount is reflected in a separate line in the P&L as an impairment gain or loss.

The balance sheet presentation for various financial instruments is described below:

Financial assets measured as at amortised cost, contract assets and lease held receivables

ECL is presented as an allowance, i.e., as an integral part of the measurement of those assets in the balance sheet. The allowance reduces the net carrying amount. Until the asset meets write-off criteria, the Company does not reduce impairment allowance from the gross carrying amount.

For assessing increase in credit risk and impairment loss, the Company combines financial instruments on the basis of shared credit risk characteristics with the objective of facilitating an analysis that is designed



to enable significant increases in credit risk to be identified on a timely basis.

Financial liabilities

Initial recognition and measurement

Financial liabilities are classified, at initial recognition, as financial liabilities at fair value through profit or loss, loans and borrowings or payables, as appropriate.

All financial liabilities are recognised initially at fair value and, in the case of loans and borrowings and payables, net of directly attributable transaction costs.

The Company's financial liabilities include trade and other payables, loans and borrowings including bank overdrafts and financial guarantee contracts.

Subsequent measurement

The measurement of financial liabilities depends on their classification, as described below:

Financial liabilities at amortised cost

After initial recognition, Interest-bearing loans and borrowings are subsequently measured at amortised cost using the EIR method. Gains and losses are recognised in profit or loss when the liabilities are derecognised as well as through the EIR amortisation process.

Amortised cost is calculated by taking into account any discount or premium on acquisition and fees or costs that are an integral part of the EIR. The EIR amortisation is included as finance costs in the statement of profit and loss.

Financial guarantee contracts

Financial guarantee contracts issued by the Company are those contracts that require a payment to be made to reimburse the holder for a loss it incurs because the specified debtor fails to make a payment when due in accordance with the terms of a debt instrument. Financial guarantee contracts are recognised initially as a liability at fair value, adjusted for transaction costs that are directly attributable to the issuance of the guarantee. Subsequently, the liability is measured at the higher of the amount of loss allowance determined as per impairment requirements of Ind-AS 109 and the amount recognised less cumulative amortisation.

Derecognition

A financial liability is derecognised when the obligation under the liability is discharged or cancelled or expires. When an existing financial liability is replaced by another from the same lender on substantially different terms, or the terms of an existing liability are substantially modified, such an exchange or modification is treated as the derecognition of the original liability and the recognition of a new liability. The difference in the respective carrying amounts is recognised in the statement of profit or loss.

Offsetting of financial instruments

Financial assets and financial liabilities are offset and the net amount is reported in the consolidated balance sheet if there is a currently enforceable legal right to offset the recognised amounts and there is an intention to settle on a net basis, to realise the assets and settle the liabilities simultaneously.

Reclassification of financial assets

The Company determines the classification of financial assets and liabilities on initial recognition. After initial recognition, no reclassification is made for financial assets which are categorised as equity instruments at FVTOCI and financial assets or financial liabilities that are specifically designated at FVTPL. For financial assets, which are debt instruments, a reclassification is made only if there is a change in the business model for managing those assets. Changes to the business model are expected to be

infrequent. The management determines change in the business model as a result of external or internal changes which are significant to the Company's operations. A change in the business model occurs when the Company either begins or ceases to perform an activity that is significant to its operations. If the Company reclassifies financial assets, it applies the reclassification prospectively from the reclassification date which is the first day of immediately next reporting period following the change in business model. The Company does not restate any previously recognised gains, losses (including impairment gains or losses) or interest.

12. Cash and cash equivalents

Cash and cash equivalents in the balance sheet comprise cash at banks and on hand and short-term deposits with an original maturity of three months or less, which are subject to an insignificant risk of changes in value.

13. Dividend to equity holders

The company recognises a liability of dividend to equity holders when the distribution is authorised and the distribution is no longer at the discretion of the Company. As per the corporate laws in India, a distribution is authorised when it is approved by the shareholders. A corresponding amount is recognised directly in equity.

14. Inventories

Inventories are valued at the lower of cost and net realizable value. Cost includes cost of purchase, cost of conversion and other costs incurred in bringing the inventories to their present location and condition.

Cost of inventories is measured on First in and First out (FIFO) basis.

Costs of purchased inventory are determined after deducting rebates and discounts.

Net realizable value is the estimated selling price in the ordinary course of business, less estimated costs of completion and the estimated costs necessary to make the sale.

15. Property, plant and equipment

Recognition and initial measurement

Property, Plant and equipment (PP&E) are carried in the balance sheet on the basis of at cost of acquisition including incidental costs related to acquisition and installation, net of accumulated depreciation and accumulated impairment losses, if any.

Property, Plant and Equipment is recognized when it is probable that future economic benefits associated with the item will flow to the Company and the cost of each item can be measured reliably. Property, Plant and Equipment are initially stated at cost.

Cost of asset includes

- (a) Purchase price, net of any trade discount and rebates.
- (b) Borrowing cost if capitalization criteria is met.
- (c) Cost directly attributable to the acquisition of the assets which incurred in bringing asset to its working condition for the intended use.
- (d) Incidental expenditure during the construction period is capitalized as part of the indirect construction cost to the extent the expenditure is directly related to construction or is incidental thereto.
- (e) Present value of the estimated costs of dismantling & removing the items & restoring the site on which it is located if recognition criteria are met.

When significant parts of plant and equipment are required to be replaced at intervals, the Company depreciates them separately based on their specific useful lives. Likewise, when a major inspection is performed, its cost is recognized in the carrying amount of the plant and equipment as a



replacement if the recognition criteria are satisfied.

Subsequent Measurement

Subsequent cost relating to Property, plant and equipment shall be recognized as an asset if:

- a) it is probable that future economic benefits associated with the item will flow to the entity; and
- b) the cost of the item can be measured reliably.

All other repair and maintenance costs are recognized in profit or loss as incurred.

Depreciation and useful lives

The Company depreciates property, plant and equipment over their estimated useful lives using written down method except wind mill and leasehold land. The useful lives are at the rates and in the manner provided in Schedule II of the Companies Act, 2013

Category	Useful life
Building	60 years
Plant & Equipment (Wind-mill)	22 years
Furniture and Fixtures	10 years
Vehicles	08 years
Office Equipment	02-06 years

The depreciation on Wind Mills has been changed on Straight Line Method (SLM) at rates worked out based on the useful life and in the manner prescribed in the Schedule II to the Companies Act, 2013.

Depreciation on additions to/deductions from property, plant & equipment during the year is charged on pro-rata basis from/up to the month in which the asset is available for use/disposed.

Advance paid towards the acquisition of property, plant and equipment outstanding at each balance sheet date is shown under the head non-financial assets in the balance sheet.

The cost of assets not available for use is disclosed under Capital Work in Progress till the time they are ready for use.

Where the cost of depreciable assets has undergone a change during the year due to increase/decrease in long term liabilities on account of exchange fluctuation, price adjustment, change in duties or similar factors, the unamortized balance of such asset is charged off prospectively over the remaining useful life determined following the applicable accounting policies relating to depreciation/amortization.

Where it is probable that future economic benefits deriving from the cost incurred will flow to the enterprise and the cost of the item can be measured reliably, subsequent expenditure on a PPE along-with its unamortized depreciable amount is charged off prospectively over the revised useful life determined by technical assessment.

In circumstance, where a property is abandoned, the cumulative capitalized costs relating to the property are written off in the same period.

An item of property, plant and equipment and any significant part initially recognized is derecognized upon disposal or when no future economic benefits are expected from its use or disposal. Any gain or loss arising on derecognition of the asset is included in the income statement when the asset is derecognized.

Depreciation methods, useful lives and residual values are reviewed periodically, including at each financial year end and adjusted prospectively, if appropriate.

The Company follows component approach as envisaged in Schedule II to the Companies Act, 2013. The approach involves identification of components of the asset whose cost is significant to the total cost of the asset and have useful life different from the useful life of the remaining assets and in respect of such identified components, useful life is determined

separately from the useful life of the main asset.

Modification or extension to an existing asset, which is of capital nature and which becomes an integral part thereof is depreciated prospectively over the remaining useful life of that asset.

Asset costing less than $\stackrel{?}{\stackrel{\checkmark}{=}}$ 5000/- is fully depreciated in the year of capitalization.

Derecognition

An item of Property, Plant and Equipment and any significant part initially recognized is derecognized upon disposal or when no future economic benefits are expected from its use or disposal. Any gain or loss arising on derecognition of the asset (calculated as the difference between the net disposal proceeds and the carrying amount of the asset) is included in the statement of profit and loss when the asset is derecognized.

16. Earnings per equity share

In determining basic earnings per share, the Company considers the net profit attributable to equity shareholders. The number of shares used in computing basic earnings per share is the weighted average number of shares outstanding during the period/year. In determining diluted earnings per share, the net profit attributable to equity shareholders and weighted average number of shares outstanding during the period/year are adjusted for the effect of all dilutive potential equity shares.

17. Share based payments

Equity settled transactions

The excess of market price of underlying equity shares as of the date of the grant of options over the exercise price of the options given to employees under the employee stock option plan is recognize as deferred stock compensation cost and amortized over the vesting period, on a straight line basis. The cumulative expense recognised for equity-settled transactions at each reporting date until the vesting date reflects the extent to which the vesting period has expired and the company's best estimate of the number of equity instruments that will ultimately vest. The statement of profit and loss expense or credit for a period represents the movement in cumulative expense recognised as at the beginning and end of that period and is recognised in employee benefits expense.

18. Revenue Recognition

Revenue from contracts with customers is recognised when control of the goods or services are transferred to the customer at an amount that reflects the consideration to which the Company expects to be entitled in exchange for those goods or services. The Company has generally concluded that it is the principal in its revenue arrangements, except for the agency nature transactions, because it typically controls the goods or services before transferring them to the customer. The specific recognition criteria described below must also be met before revenue is recognised. Revenue from other income comprises interest from banks, employees, etc., dividend from investments in associates and subsidiary companies, dividend from mutual fund investments, surcharge received from customers for delayed payments, other miscellaneous income, etc.

Sale of power

Sale is recognized when the power is delivered by the Company at the delivery point in conformity with the parameters and technical limits and fulfilment of other conditions specified in the Power Sales Agreement. Sale of power is accounted for as per tariff specified in the Power Sales Agreement. The sale of power is accounted for net of all local taxes and duties as may be leviable on sale of electricity for all electricity made available and sold to customers.

The Company considers whether there are other promises in the contract that are separate performance obligations to which a portion of the transaction price needs to be allocated. In determining the transaction price for the sale of power, the Company considers the effects of variable



consideration, the existence of significant financing components, non-cash consideration, and consideration payable to the customer (if any).

Rendering of services

The company provides consultancy services to its customers. The Company recognises revenue over time, using the output method measuring the completion of different stages of consultancy project relative to the total completion the service, because the customer receives and consumes the benefits provided by the Company over the time.

Revenue from transactions identified as of agency nature

When another party is involved in providing goods or services to the customers, the Company determines whether it is a principal or an agent in these transactions by evaluating the nature of its promise to the customer. The company is a principal and records revenue on a gross basis if it controls the promised goods or services before transferring them to the customer. However, the company is an agent and records revenue on net basis if it does not control the promised goods or services before transferring them to the customer.

Variable consideration

If the consideration in a contract includes a variable amount, the Company estimates the amount of consideration to which it will be entitled in exchange for transferring the goods to the customer. The variable consideration is estimated at contract inception and constrained until it is highly probable that a significant revenue reversal in the amount of cumulative revenue recognised will not occur when the associated uncertainty with the variable consideration is subsequently resolved.

Contract assets

A contract asset is the right to consideration in exchange for goods or services transferred to the customer. If the Company performs by transferring goods or services to a customer before the customer pays consideration or before payment is due, a contract asset is recognised for the earned consideration that is conditional.

Trade receivables

A receivable represents the Company's right to an amount of consideration that is unconditional (i.e., only the passage of time is required before payment of the consideration is due).

Contract liabilities

A contract liability is the obligation to transfer goods or services to a customer for which the Company has received consideration (or an amount of consideration is due) from the customer. If a customer pays consideration before the Company transfers goods or services to the customer, a contract liability is recognised when the payment is made or the payment is due (whichever is earlier). Contract liabilities are recognised as revenue when the Company performs under the contract.

Surcharge Income

The surcharge on late payment/non-payment from customers is recognized when:

- i) the amount of surcharge can be measured reliably; and
- ii) there is no significant uncertainty that the economic benefits associated with the surcharge transaction will flow to the entity.

Interest income

Interest income from a financial asset is recognized when it is probable that the economic benefits will flow to the company and the amount of income can be measured reliably. Interest income is accrued on a time basis by reference to the principal outstanding and at the effective interest applicable, which is the rate that exactly discounts estimated future cash receipts through the expected life of the financial asset to that asset's net

carrying amount on initial recognition. When calculating the effective interest rate, the company estimates the expected cash flows by considering all the contractual terms of the financial instrument (for example, prepayment, extension, call and similar options) but does not consider the expected credit losses. Interest income is included in finance income in the statement of profit and loss.

Dividends

Dividend income is recognized when the Company's right to receive the payment is established, which is generally when shareholders approve the dividend, provided that it is probable that the economic benefits will flow to the company and the amount of income can be measured reliably.

Rental income

Rental income arising from operating leases is accounted for on a straightline basis over the lease terms unless the lease payments are structured to increase in line with expected general inflation to compensate for the lessor's expected inflationary cost. Rental Income is included in revenue in the statement of profit and loss.

19. Cash flow statement

Cash flow statement is prepared in accordance with the indirect method prescribed in Ind AS 7 'Statement of Cash Flows'

20. Borrowing costs

Borrowing costs that are directly attributable to the acquisition, construction or production of a qualifying asset are capitalized as a part of that asset. Other borrowing costs are recognized as expenses in the period in which they are incurred.

2.3 Use of estimates and management judgments

The preparation of financial statements requires management to make judgments, estimates and assumptions that may impact the application of accounting policies and the reported value of assets, liabilities, income, expenses and related disclosures concerning the items involved as well as contingent assets and liabilities at the balance sheet date. The estimates and management's judgments are based on previous experience and other factors considered reasonable and prudent in the circumstances. Actual results may differ from these estimates.

Estimates and underlying assumptions are reviewed on an ongoing basis. Revisions to accounting estimates are recognized in the period in which the estimates are revised and in any future periods affected.

In order to enhance understanding of the financial statements, information about significant areas of estimation, uncertainty and critical judgments in applying accounting policies that have the most significant effect on the amounts recognised in the financial statements is as under:

a) Useful life of property, plant and equipment

The estimated useful life of property, plant and equipment is based on a number of factors including the effects of obsolescence, demand, competition and other economic factors (such as the stability of the industry and known technological advances) and the level of maintenance expenditures required to obtain the expected future cash flows from the asset.

b) Recoverable amount of property, plant and equipment

The recoverable amount of plant and equipment is based on estimates and assumptions regarding in particular the expected market outlook and future cash flows. Any changes in these assumptions may have a material impact on the measurement of the recoverable amount and could result in impairment.

e) Impairment of non-financial assets

The Company assesses at each reporting date whether there is an



indication that an asset may be impaired. If any indication exists, or when annual impairment testing for an asset is required, the Company estimates the asset's recoverable amount. An asset's recoverable amount is the higher of an asset's or CGU's fair value less costs of disposal and its value in use. It is determined for an individual asset, unless the asset does not generate cash inflows that are largely independent of those from other assets or groups of assets. Where the carrying amount of an asset or CGU exceeds its recoverable amount, the asset is considered impaired and is written down to its recoverable amount.

In assessing value in use, the estimated future cash flows are discounted to their present value using a pre-tax discount rate that reflects current market assessments of the time value of money and the risks specific to the asset. In determining fair value less costs of disposal, recent market transactions are taken into account. If no such transactions can be identified, an appropriate valuation model is used.

d) Defined benefit plans

The cost of the defined benefit plan and other post-employment benefits and the present value of such obligation are determined using actuarial valuations. An actuarial valuation involves making various assumptions that may differ from actual developments in the future. These include the determination of the discount rate, future salary increases, mortality rates and attrition rate. Due to the complexities involved in the valuation and its long-term nature, a defined benefit obligation is highly sensitive to changes in these assumptions. All assumptions are reviewed at each reporting date.

e) Fair value measurement of financial instruments

When the fair values of financial assets and financial liabilities recorded in the balance sheet cannot be measured based on quoted prices in active markets, their fair value is measured using valuation techniques including the Discounted Cash Flow (DCF) model. The inputs to these models are taken from observable markets where possible, but where this is not feasible, a degree of judgement is required in establishing fair values. Judgements include considerations of inputs such as liquidity risk, credit risk and volatility. Changes in assumptions about these factors could affect the reported fair value of financial instruments.

f) Impairment of financial assets

The impairment provisions for financial assets are based on assumptions about risk of default and expected loss rates. The Company uses judgement in making these assumptions and selecting the inputs to the impairment calculation, based on Company's past history, existing market conditions as well as forward looking estimates at the end of each reporting period.

g) Deferred Tax

Deferred tax assets are recognized for unused tax losses to the extent that it is probable that taxable profit will be available against which the losses can be utilized. Significant management judgment is required to determine the amount of deferred tax assets that can be recognized, based upon the likely timing and the level of future taxable profits together with future tax planning strategies.

h) Provisions and contingencies

The assessments undertaken in recognizing provisions and contingencies have been made in accordance with Ind AS 37, 'Provisions, Contingent Liabilities and Contingent Assets'. The evaluation of the likelihood of the contingent events has required best judgment by management regarding the probability of exposure to

potential loss. Should circumstances change following unforeseeable developments, this likelihood could alter.

In the normal course of business, contingent liabilities may arise from litigation and other claims against the Company. There are certain obligations which managements have concluded based on all available facts and circumstances are not probable of payment or difficult to quantify reliably and such obligations are treated as contingent liabilities and disclosed in notes

i) Leases

Significant judgment is required to apply lease accounting to Ind AS 116 'Determining whether an arrangement contains a lease'. In assessing the applicability to arrangements entered into by the Company, management has exercised judgment to evaluate the right to use the underlying asset, substance of the transactions including legally enforceable agreements and other significant terms and conditions of the arrangements to conclude whether the arrangement needs the criteria under Ind AS 116.

j) Assets held for sale

Significant judgment is required to apply the accounting of noncurrent assets held for sale under Ind AS 105 'Non-current Assets Held for Sale and Discontinued Operations'. In assessing the applicability, management has exercised judgment to evaluate the availability of the asset for immediate sale, management's commitment for the sale and probability of sale within one year to conclude if their carrying amount will be recovered principally through a sale transaction rather than through continuing use.

k) Revenue from contracts with customers

The Company applied the following judgements that significantly affect the determination of the amount and timing of revenue from contracts with customers:-

Determining method to estimate variable consideration and assessing the constraint

Certain contracts for the sale of electricity give rise to variable consideration. In estimating the variable consideration, the Company is required to use either the expected value method or the most likely amount method based on which method better predicts the amount of consideration to which it will be entitled. The most likely amount method is used for those contracts with a single volume threshold, while the expected value method is used for contracts with more than one volume threshold.

Before including any amount of variable consideration in the transaction price, the Company considers whether the amount of variable consideration is constrained and the uncertainty on the variable consideration will be resolved within a short time frame.

Principal versus agent considerations

The company enters into agreements with its customers for sales of power at power exchanges. Under these contracts, the company determines that it does not control the goods before they are transferred on the basic that it does not have inventory risk, therefore the company determines the transactions at exchange are of agency nature.

2.4 Recent accounting pronouncements

Standards issued but not yet effective

Recent accounting pronouncements

Ministry of Corporate Affairs ("MCA") notifies new standard or amendments to the existing standards. There is no such notification which would have been applicable from 01 April 2020 and have material impact on the Company



Note No.2 - Property, plant and equipment

As at 31 March 2020

(₹ in crore)

Description	Gross block				Accumulated depreciation				Net block	
	As at 01.04.2019	Additions	Disposals/ adjustments	As at 31.03.2020	As at 01.04.2019	For the year	Disposals/ adjustments	As at 31.03.2020	As at 31.03.2020	As at 31.03.2019
Leasehold land (refer note a below)	3.48	-	(3.48)	-	0.16	-	(0.16)	-	-	3.32
Buildings	7.64	-	-	7.64	1.35	0.29	-	1.64	6.00	6.29
Furniture and fixtures	1.16	0.01	-	1.17	0.71	0.11	-	0.82	0.35	0.45
Vehicle	1.27	0.46	(0.44)	1.29	0.82	0.21	(0.29)	0.74	0.55	0.45
Plant and equipment	12.69	-	-	12.69	3.56	0.68	-	4.24	8.45	9.13
Office equipments	4.49	0.71	(0.32)	4.88	2.96	0.98	(0.30)	3.64	1.24	1.53
Total	30.73	1.18	(4.24)	27.67	9.56	2.27	(0.75)	11.08	16.59	21.17

As at 31 March 2019

(₹ in crore)

Description	Gross block				1	Accumulated depreciation				Net block	
	As at 01.04.2018	Additions	Disposals/ adjustments	As at 31.03.2019	As at 01.04.2018	For the year	Disposals/ adjustments	As at 31.03.2019	As at 31.03.2019	As at 31.03.2018	
Leasehold land	3.48	-	-	3.48	0.11	0.05	-	0.16	3.32	3.37	
Buildings	7.64	-	-	7.64	1.05	0.30	-	1.35	6.29	6.59	
Furniture and fixtures	1.06	0.10	-	1.16	0.55	0.16	-	0.71	0.45	0.51	
Vehicle	1.10	0.23	(0.06)	1.27	0.64	0.20	(0.02)	0.82	0.45	0.46	
Plant and equipment	12.66	0.03	-	12.69	2.89	0.67	-	3.56	9.13	9.77	
Office equipments	3.76	0.86	(0.13)	4.49	1.98	1.08	(0.10)	2.96	1.53	1.78	
Total	29.70	1.22	(0.19)	30.73	7.22	2.46	(0.12)	9.56	21.17	22.48	

a) Ind AS 116 supersedes Ind AS 17 Leases. The standard sets out the principles for the recognition, measurement, presentation and disclosure of leases and requires lessees to account for most leases under a single on-balance sheet model. Accordingly, leasehold land converted to Right-of-use-asset and shown separately in Schedule 3. (refer note no 37 for details)

Note No.3 - Right-of-use asset

As at 31 March 2020

Description		s block		Accumulated amortization				Net block		
	As at 01.04.2019	Additions	Disposals/ adjustments		As at 01.04.2019	For the year	4. ^	As at 31.03.2020	As at 31.03.2020	As at 31.03.2019
Leasehold land (refer note no. 37)	-	3.32	-	3.32	-	0.05	-	0.05	3.27	-
Total	-	3.32		3.32		0.05		0.05	3.27	-

b) Refer note no 35 for disclosure of contractual commitments for the acquisition of property, plant and equipment.



Note No.4 - Intangible assets

As at 31 March 2020

(₹ in crore)

Description	Gross block			Accumulated amortization				Net l	olock	
	As at 01.04.2019	Additions	Disposals/ adjustments	As at 31.03.2020	As at 01.04.2019	For the year	Disposals/ adjustments	As at 31.03.2020	As at 31.03.2020	As at 31.03.2019
Computer software	2.95	0.43	-	3.38	2.03	0.53	-	2.56	0.82	0.92
Total	2.95	0.43		3.38	2.03	0.53		2.56	0.82	0.92

As at 31 March 2019

(₹ in crore)

Description	Gross block			Accumulated amortization				Net l	olock	
	As at 01.04.2018	Additions	Disposals/ adjustments	As at 31.03.2019	As at 01.04.2018		Disposals/ adjustments	As at 31.03.2019	As at 31.03.2019	As at 31.03.2018
Computer software	2.31	0.64	-	2.95	1.46	0.57	-	2.03	0.92	0.85
Total	2.31	0.64		2.95	1.46	0.57		2.03	0.92	0.85

Note No.5 - Non-current investments in subsidiaries and associates

(₹ in crore)

Particulars	Face value ₹	Number of	shares as at	Amou	nt as at
		31.03.2020	31.03.2019	31.03.2020	31.03.2019
Carried at cost less impairment allowance					
Quoted investments					
Investment in equity instruments- fully paid up					
Subsidiary company					
- PTC India Financial Services Limited	10	41,74,50,001	41,74,50,001	754.77	754.77
Unquoted investments					
Subsidiary company					
- PTC Energy Limited (Wholly Owned)	10	65,41,17,494	65,41,17,494	654.12	654.12
Associate company					
- Pranurja Solutions Limited	1	12,49,99,000	-	12.50	-
- Krishna Godavari Power Utilities Limited (refer note below)	10	3,75,48,700	3,75,48,700	37.55	37.55
- Impairment allowance for long term investment				(37.55)	(37.55)
Total				1,421.39	1,408.89
Aggregate book value of quoted investments				754.77	754.77
Aggregate market value of quoted investments				329.79	663.75
Aggregate book value of unquoted investments				704.17	691.67
Aggregate amount of impairment in the value of investments				(37.55)	(37.55)

The Company has pledged, in favour of Power Finance Corporation Limited (PFC), 77,77,500 Equity Shares of ₹ 10 each at par held by it in M/s. Krishna Godavari Power Utilities Limited (KGPUL) along with the promoter of KGPUL to comply with the lending requirements of PFC for loan taken by KGPUL. PFC has sought to invoke the said shares and the company consented / given NOC for the same.



Note No.6 - Non-current investments

(₹ in crore)

Particulars	Face value ₹	Quantity as at	Quantity as at	Amount as at	Amount as at
		31.03.2020	31.03.2019	31.03.2020	31.03.2019
Investment in equity instruments- fully paid up-unquoted					
Designated at fair value through other comprehensive income					
- Teesta Urja Limited	10	18,00,52,223	18,00,52,223	191.57	190.85
- Chenab Valley Power Projects Private Limited	10	40,80,000	40,80,000	4.08	4.08
- Athena Energy Ventures Private Limited	10	15,88,11,849	15,88,11,849	0.03	0.03
Total				195.68	194.96
Aggregate amount of quoted investments and market value thereof				-	-
Aggregate amount of unquoted investments				195.68	194.96

Restrictions for the disposal of investments held by the Company towards certain subsidiary companies and other companies are disclosed in Note 35

Note No.7 - Non-current loans

(₹ in crore)

Particulars	As at 31.03.2020	
	31.03.2020	31.03.2019
Considered good - unsecured		
Loan to employees (including accrued interest)	0.46	0.48
Total	0.46	0.48

Loans given to employees are measured at amortised cost.

Note No.8 - Other non-current financial assets

(₹ in crore)

		(V III CIOIE)
Particulars	As at	As at
	31.03.2020	31.03.2019
Unsecured, considered good		
Financial lease receivables (refer note no 37)	-	619.03
Total	-	619.03

Note No.9 - Deferred tax assets (net)

(₹ in crore)

		(< in crore)
Particulars	As at	As at
	31.03.2020	31.03.2019
(a) Deferred tax liabilities on account of timing differences in:-		
Difference in book depreciation and tax depreciation	2.00	2.86
Finance lease receivables (refer note no 37)	-	230.57
Sub-total (a)	2.00	233.43
(b) Deferred tax assets arising on account of timing differences in:-		
Employee benefits	1.67	1.95
Expenses not allowable for income tax in the current year	4.38	6.08
Finance lease obligations (refer note no 37)	-	230.57
Provision for impairment for trade receivables/advances and litigation	7.65	6.39
Sub-total (b)	13.70	244.99
Net deferred tax (liabilities)/assets (b-a)	11.70	11.56

Deferred tax assets and deferred tax liabilities have been offset as they relate to the same governing laws.

Movement in deferred tax balances

31 March 2020

(₹ in crore)

Particulars	Net balance 1 April 2019	Recognised in profit or loss	Recognised in OCI	Net balance 31 March 2020
Difference in book depreciation and tax depreciation	(2.86)	0.86	-	(2.00)
Employee benefits	1.95	(0.33)	0.05	1.67
Expenses not allowable for income tax in the current year	6.08	(1.70)	-	4.38
Finance lease Obligations (refer note no 37)	230.57	(230.57)	-	-
Finance lease receivables (refer note no 37)	(230.57)	230.57	-	-
Impairment loss on trade receivables/ advances	6.39	1.26	-	7.65
Tax assets/(liabilities)	11.56	0.09	0.05	11.70

31 March 2019

Particulars	Net balance 1 April 2018	Recognised in profit or loss	Recognised in OCI	Net balance 31 March 2019
Difference in book depreciation and tax depreciation	(3.03)	0.17	-	(2.86)
Employee benefits	1.67	0.05	0.23	1.95
Expenses not allowable for income tax in the current year	6.08	-	-	6.08
Change in fair value of investment measured through profit or loss	(0.06)	0.06	-	-
Finance lease Obligations	240.57	(10.00)	-	230.57
Finance lease receivables	(240.57)	10.00	-	(230.57)
Impairment loss on trade receivables/ advances	4.48	1.91	-	6.39
Tax assets/(liabilities)	9.14	2.19	0.23	11.56



Note No.10 - Income tax assets (net)

(₹ in crore)

Particulars	As at 31.03.2020	As at 31.03.2019
Unsecured, considered good		
Net advance tax (Advance tax less provision for income tax)	25.76	14.57
Total	25.76	14.57

Note No.11 - Other non-current assets

(₹ in crore)

		(VIII CIOIC)
Particulars	As at	As at
	31.03.2020	31.03.2019
Unsecured, considered good		
Capital advances (refer note a below)	16.18	16.02
Advances other than capital advances		
Prepayments	0.05	0.09
Deferred payroll expenditure	0.17	0.18
Total	16.40	16.29

- a) Capital advance includes transfer charges of ₹ 10.26 Crore deposited by the Company to Yamuna Expressway Industrial Development Authority (YEIDA) for transfer of land. YEIDA has forfeited the deposit amount citing the reason as delay in registration. However, the delay is not attributable to the Company. The management assessed that the forfeiture is not justified and exploring legal options against the unjustifiable action of YEIDA.
- b) The deferred payroll expenditure represents benefits accruing to the employees. The same will be amortised on a straight line basis over the remaining period of the loan.

Note No.12 - Trade receivables

(₹ in crore)

Particulars	As at 31.03.2020	As at 31.03.2019
Trade receivables		
- Considered good - unsecured	6,787.85	4,711.52
- Receivables which have significant increase in credit risk	-	11.51
- Receivables credit impaired	26.30	11.25
	6,814.15	4,734.28
Less: Impairment allowance for doubtful trade receivables	26.30	17.31
Total	6,787.85	4,716.97

- Trade receivables are hypothecated to the banks for availing the fund based and non- fund based working capital facilities.
- b) Trade receivables include an amount of ₹ 16.23 Crore due from Tamil Nadu Electricity Board (TNEB), now TANGEDCO, towards compensation claim. Sole arbitrator gave an Award against the company which has been set aside by Madras High Court which gave an option to PTC to invoke the Arbitration afresh to recover its dues. The Company is in the process of invoking arbitration afresh for recovery of the amount and the management assessed that the chances of a decision in favor of the company is high as the compensation amount has not been paid by TNEB in terms of the Agreement.

c) Trade receivables include ₹ 255 crore of bills of exchange drawn on state utilities (customers) and discounted with banks based on arrangements between the Company, banks and state utilities.

Note No.13 - Cash and cash equivalents

(₹ in crore)

		(chi crore)
Particulars	As at 31.03.2020	As at 31.03.2019
Cash on hand- Staff Imprest	0.02	0.02
Balances with banks:-		
- in current accounts	88.60	65.43
- deposits with original maturity upto three months	100.00	-
Total	188.62	65.45

Note No.14 - Bank balances other than cash and cash equivalents

(₹ in crore)

		,
Particulars	As at 31.03.2020	As at 31.03.2019
Deposits with original maturity of more than three months	18.75	27.75
Earmarked balances with banks for		
- Unpaid dividend account balance	1.59	1.49
Total	20.34	29.24

There are no amounts due and outstanding to be credited to the Investor Education and Protection Fund as at year end.

Note No.15 - Current loans

(₹ in crore)

		(till elele)
Particulars	As at	As at
	31.03.2020	31.03.2019
Considered good - unsecured		
Loans to employees (including accrued interest)	0.22	0.24
Total	0.22	0.24

Loans and advances due from directors - NIL.

Note No.16 - Other current financial assets

Particulars	As at	As at
	31.03.2020	31.03.2019
Unsecured, considered good		
Security deposits	10.94	16.02
Finance lease receivables (refer note no 37)	-	40.83
Total	10.94	56.85



Note No.17 - Other current assets

(₹ in crore)

Particulars	As at 31.03.2020	As at 31.03.2019
Unsecured, considered good	31.03.2020	31.03.2019
Chisecurea, considered good		
Open access advances	82.14	143.37
Prepayments	9.36	0.43
Advance to suppliers	13.80	17.63
Other advances *	27.19	27.19
Deferred payroll expenditure	0.03	0.03
Interest accrued but not due on fixed deposit	0.38	0.56
Unsecured, considered doubtful		
Advance to suppliers	2.93	0.94
Gross total	135.83	190.15
Less: Impairment allowance for doubtful advances to suppliers	2.93	0.94
Total	132.90	189.21

^{*} includes ₹ 20.48 crore (March 2019, ₹ 20.48 crore) deposited with a supplier and ₹ 6.45 crore (March 2019, ₹ 6.45 crore) deposited with Commissioner of custom. (refer note no 35)

Note No.18 - Share capital

a) Equity share capital

(₹ in crore)

Particulars	As at 31.03.2020	As at 31.03.2019
Authorised		
750,000,000 (previous year 750,000,000) equity shares of ₹10/- each	750.00	750.00
Issued, subscribed and fully paid up		
296,008,321 (previous year 296,008,321) equity shares of ₹10/- each	296.01	296.01

b) Reconciliation of shares outstanding at the beginning and at end of the year

Particulars	Shares (Nos.)	Shares (Nos.)
	For the year ended 31.03.2020	For the year ended 31.03.2019
Outstanding at the beginning of the year	296,008,321	296,008,321
Issued during the year	-	-
Outstanding at the end of the year	296,008,321	296,008,321

c) Terms and rights attached to each share.

The Company has only one class of equity shares having a par value ₹10/- per share. The holders of the equity shares are entitled to receive dividends as declared from time to time and are entitled to voting rights proportionate to their share holding at the meetings of shareholders.

d) Dividend

(₹ in crore)

Par	ticulars	Paid during the year	
		For the year ended 31.03.2020	For the year ended 31.03.2019
(i)	Dividend paid and recognized during the year		
	Final dividend for the year ended 31st March 2019 of ₹ 4.00 (31st March 2018: ₹ 4.00) per fully paid share	118.40	118.40

(ii) Dividends not recognised at the end of the reporting period

In addition to the above dividends, the directors have recommended the payment of a final dividend of ₹ 5.50 (31st March 2019: ₹ 4.00) per fully paid equity share. This proposed dividend is subject to the approval of shareholders in the ensuing annual general meeting.

e) Details of shareholders holding more than 5% shares in the Company*

Name of the shareholders	As at 31.03.2020		As at 31.0	03.2019
	No. of	%	No. of	%
	shares	holding	shares	holding
Life Insurance Corporation of India Limited*	1,78,42,562	6.03%	1,78,70,853	6.04%
Fidelity Group*	2,74,82,711	9.28%	2,74,82,711	9.28%
Aditya Birla Group*	2,31,62,268	7.82%	2,44,89,559	8.27%

^{*}inclusive of shares held by shareholders through various schemes/its various folios

f) Shares reserved for issue under options

Information relating to PTC India Limited Employee Stock Options Scheme (ESOP), including details of options issued, exercised and lapsed during the financial year and options outstanding at the end of the reporting period, is set out in note No. 49 (g).

Particulars	As at 31.03.2020	As at 31.03.2019
Equity shares for employee stock options (ESOP) (nos.)	21,000	21,000

Note No.19 - Other equity

		(VIII CIOIE)
Particulars	As at 31.03.2020	As at 31.03.2019
Securities premium	1,590.40	1,590.40
Share option outstanding account	0.12	0.12
General reserve	759.57	663.36
Contingency reserve	1.05	1.05
Retained Earnings	979.16	891.13
Other comprehensive income/(loss)	(1.11)	(0.97)
FVOCI-Equity investment reserve	(112.01)	(112.73)
Total	3,217.18	3,032.36



(₹ in crore)

(₹ in crore)			
Par	ticulars	As at 31.03.2020	As at 31.03.2019
Reserves & surplus			
(i)	Securities premium		
	Opening balance and closing balance	1,590.40	1,590.40
	Sub total (i)	1,590.40	1,590.40
(ii)	Share option outstanding account		
	Opening balance and closing balance	0.12	0.12
	Sub total (ii)	0.12	0.12
(iii)	General reserve		
	Opening balance	663.36	588.47
	Add: Transferred from retained earnings	96.21	74.89
	Sub total (iii)	759.57	663.36
(iv)	Contingency reserve		
	Opening balance and closing balance	1.05	1.05
	Sub total (iv)	1.05	1.05
(v)	Retained earnings		
	Opening balance	891.13	844.72
	Add: Profit for the year	320.11	262.32
Ded	luctions during the year:		
(a)	Dividend paid	(118.40)	(118.40)
(b)	Dividend distribution tax on dividend paid	(17.47)	(22.62)
(c)	Transfer to general reserve	(96.21)	(74.89)
Sub	total (v)	979.16	891.13
l	al Reserves & surplus (ii) + (iii) + (iv) + (v)	3,330.30	3,146.06
Oth	er comprehensive income/(loss)		
Ope	ning balance	(0.97)	(0.55)
Add	itions during the year	(0.14)	(0.42)
Tot	al other comprehensive income/(loss)	(1.11)	(0.97)
FVO	OCI - Equity investment reserve		
Ope	ning balance	(112.73)	(100.48)
Fair the	value gain/(loss) on equity investments for year	0.72	(12.25)
Tot	al FVOCI - Equity investment reserve	(112.01)	(112.73)
Gra	nd Total	3,217.18	3,032.36

(ii) Nature and purpose of reserves:

Securities premium account

Securities premium account is used to record the premium on issue of shares/ securities. This amount is utilised in accordance with the provisions of the Companies Act, 2013.

Share option outstanding account

The share option outstanding account is used to record the value of equity settled share based payment transactions with employees. The amounts recorded in this account are transferred to share premium upon exercise of stock options by employees.

General Reserve

General Reserve is a free reserve which is created from retained earnings. The Company may pay dividend and issue fully paid-up bonus shares to its members out of the general reserve account, and company can use this reserve for buyback of shares.

Contingent Reserve

Contingent Reserve is a free reserve which is created from retained earnings. The company may use it to meet any contingency.

Retained Earnings

Retained earnings comprise of the Company's undistributed earnings after taxes.

FVOCI-Equity Investment Reserve

The Company has elected to recognise changes in the fair value of certain investments in equity securities in other comprehensive income. These changes are accumulated within FVTOCI reserve within equity. The Company transfers amounts from this reserve to retained earnings when the relevant equity securities are derecognised.

Note No.20 - Non-current borrowings

(₹ in crore)

Particulars	As at 31.03.2020	As at 31.03.2019
Unsecured loans		
Long term maturities of finance lease obligations (Refer note no 37)	0.71	619.74
Total	0.71	619.74

Note No.21 - Non-current provisions

(₹ in crore)

	(\tag{In crore})
Particulars	As at 31.03.2020 31.03.2019
Provision for employee benefits	6.36 5.67
Provision for litigation	1.12
Total	7.48 5.67

Disclosure required by IndAS 19 "Employee Benefits" is made in Note 38

Note No. 22-Current borrowing

		(VIII CIOIC)
Particulars	As at 31.03.2020	As at 31.03.2019
From bank:		
Secured		
- Short term loan	275.39	154.00
- Cash credit	221.45	-
Unsecured		
- Short term loan	255.00	20.00
- Cash credit	-	138.74
- Commercial paper	80.00	-
Total	831.84	312.74



Detail of borrowings

Name of Bank	Nature of Security	As at 31.03.2020 (%)	As at 31.03.2019 (%)	As at 31.03.2020 (in Crore)	As at 31.03.2019 (In Crore)
Allahabad Bank (Short term loan)	First Pari- Passu charge on book debts / receivables of the company, present and future	7.80%	8.25%	120.41	154.00
Canara Bank (Cash credit)	First Pari- Passu charge on book debts / receivables of the company, present and future. (Unsecured as on 31.03.2019)	8.90%	8.85%	221.45	138.74
Federal Bank (Short term loan)	Unsecured	7.80%	8.85%	23.73	20.00
Corporation Bank (Short term loan)	First Pari- Passu charge on book debts / receivables of the company, present and future	7.60%	-	4.98	-
Corporation Bank (Short term loan)	First Pari- Passu charge on book debts / receivables of the company, present and future	7.55%	-	150.00	-
ICICI (Short term loan)	Unsecured	7.80%	-	155.00	-
ICICI (Short term loan)	Unsecured	8.20%	-	76.27	-
Kotak Mahindra (Commercial Paper)	Unsecured	6.85%	-	80.00	-

 There has been no default in repayment of any loan and interest thereon.

Note No.23 - Trade payables

(₹ in crore)

		(< in crore)
Particulars	As at	As at
	31.03.2020	31.03.2019
Trade payables - micro & small enterprises	-	-
Trade payables - others	4,336.60	2,947.82
Total	4,336.60	2,947.82

Based on the information available with the Company, there are no dues as at March 31, 2020 payable to enterprises covered under "Micro Small and Medium Enterprises Development Act, 2006". As such, no interest is paid/payable by the Company in terms of Section 16 of the Micro, Small and Medium Enterprises Development Act, 2006.

Note No.24 - Other current financial liabilities

(₹ in crore)

		(s in crore)
Particulars	As at	As at
	31.03.2020	31.03.2019
Current maturities of finance lease obligations (refer note no 37)	-	40.83
Unpaid dividend (Refer note below)	1.59	1.49
Other payables		
Security deposits received	54.63	25.13
Payable to employees	3.85	3.50
Total	60.07	70.95

Unpaid dividends are the amounts which have not been claimed by the investors. There are no amounts due and outstanding to be credited to the Investor Education and Protection Fund as at year end.

Note No.25 - Other current liabilities

(₹ in crore)

		(viii crore)
Particulars	As at	As at
	31.03.2020	31.03.2019
Contract liabilities (Advance received from customers)	68.72	53.83
Other advances	7.89	-
Statutory dues (net)	5.73	6.56
Total	82.34	60.39

Note No.26 - Current provisions

(₹ in crore)

		(v III crore)
Particulars	As at	As at
	31.03.2020	31.03.2019
Provision for employee benefits	0.71	0.15
Total	0.71	0.15

Disclosures required by Ind AS 19 'Employee Benefits' is made in Note 38.

Note No.27 - Revenue from operations

(< in crore)			
Particulars	For the year ende		
	31.03.202	0 31.03.2019	
Income from Operations			
Sale of electricity	16,213.9	8 13,137.11	
Revenue from power			
supply of agency nature			
Sale of electricity of agency nature	7,291.70	8,923.67	
Purchase of power of agency nature	(7,270.73) 20.9	7 (8,896.39) 27.28	
Total income from			
	16 224 0	12 164 20	
operation (refer note no 48)	16,234.9	5 13,164.39	
,			
Other operating income			
Lease rental on assets under		15651	
operating lease		- 176.51	
(refer note no 37)			
Sale of services	24.5	7 15.20	
(consultancy)			
Surcharge on sale of power			
(refer note no 49(f) (i)	183.4	5 139.55	
& (ii))			
Total other operating	208.0	331.26	
income	200.0	331.20	
Total	16,442.9	7 13,495.65	



Note No.28 - Other income

		(₹ in crore)
Particulars	For the	For the
	year ended	year ended
	31.03.2020	31.03.2019
Interest from financial assets at amortised		
cost		
- Deposit with banks	1.93	1.28
- Loan to employees	0.07	0.09
- Interest income on assets under finance lease (refer note no 37)	-	117.88
Dividend from		
- Long-term investment in subsidiaries	33.40	8.35
- Current investments in mutual funds		1.09
measured at fair value through profit or loss	-	1.09
Other non-operating income		
- Profit on sale/redemption of investments (net) (refer note a below)	-	0.11
-Liabilities no longer required written back	9.44	0.51
-Rental income	0.05	0.05
-Exchange gain (net)	0.11	1.96
-Miscellaneous income (refer note b below)	0.33	0.32
Total	45.33	131.64

- Profit on sale/ redemption of investment includes fair value gain on financial instruments measured at fair value through profit or loss.
- Miscellaneous income includes mainly the amount of director sitting fee b) received from several entities.

Note No.29 - Purchases

		(< in crore)
Particulars	For the	For the
	year ended	year ended
	31.03.2020	31.03.2019
Purchases of electricity	15,876.67	12,804.83
Total	15,876.67	12,804.83

Note No.30 - Operating expenses

		(V III Clole)
Particulars	For the	For the
	year ended	year ended
	31.03.2020	31.03.2019
Lease rental expenses on assets under operating lease (refer note no 37)	-	176.51
Surcharge expenses (refer note 49 (f) (i) (ii))	23.93	23.11
Total	23.93	199.62

Note No.31 - Employee benefit expense

(₹ in crore)

		(VIII CIOIC)	
Particulars	For the	For the	
	year ended	year ended	
	31.03.2020	31.03.2019	
Salaries and wages	35.86	29.43	
Contribution to provident fund	1.13	1.04	
Gratuity	0.77	0.62	
Staff welfare expenses	1.45	1.93	
Total	39.21	33.02	

Disclosures as per Ind AS 19 in respect of provision made towards various employee benefits are made in Note 38.

Note No.32 - Finance costs

(₹ in crore)

		(VIII CIOIC)
Particulars	For the	For the
	year ended	year ended
	31.03.2020	31.03.2019
Interest expense on assets under finance lease (refer note no 37)	0.08	117.96
Interest expense on financial liabilities measured at amortised cost (refer note a below)	54.96	24.81
Interest on payment of income tax	-	0.26
Total	55.04	143.03

(a) Interest expenses on financial liabilities

(₹ in crore)

		(VIII CIOIC)
Particulars	For the	For the
	year ended	year ended
	31.03.2020	31.03.2019
Interest expense on:-		
- Bank loan	51.63	22.80
- Commercial papers	2.01	1.26
- Others	1.32	0.75
Total	54.96	24.81

The interest expense is net of ₹ 1.48 crore (Previous year NIL) reimbursed by customers

Note No.33 - Other expenses

		(₹ in crore)
Particulars	For the	For the
	year ended	year ended
	31.03.2020	31.03.2019
Rent	1.56	1.38
Repairs & maintenance to building	1.19	1.01
Repairs to machinery - wind mill	1.13	1.07
Insurance	0.14	0.14
Rates and taxes	0.76	0.91
Payment to auditors (refer note (a) below)	0.18	0.20
Legal & professional charges	5.67	5.17
Consultancy expenses (Advisor/ Consultants)	17.19	8.05
Advertisement	0.21	0.22
Communication	0.57	0.70
Business development	2.76	1.64
Travelling and conveyance expenses	4.08	4.69
Printing & stationery	0.30	0.34
Fees & expenses to directors	0.50	0.68
Repair & maintenance - others	1.47	0.68
Bank charges	3.35	2.37
EDP expenses	1.01	0.10
Books & periodicals	0.09	0.09
Water & electricity expenses	0.70	0.69
Bad debts/ advances written off	2.09	0.56
Impairment allowance for doubtful debts / advances	10.98	5.45
Security expenses	0.50	0.39



(₹ in crore)

Particulars	For the year ended 31.03.2020	For the year ended 31.03.2019
Property tax	0.10	0.10
Donation	0.01	-
Corporate social responsibilities expenses (CSR) (refer note no 47)	7.68	7.24
Application fee / tender fee	0.95	0.52
Miscellaneous expenses *	1.77	1.92
Total	66.94	46.31

^{*} Miscellaneous expenses include AGM expenses, diwali expenses, annual day expenses, scheduling charges etc.

a) Details in respect of payment to auditors

(₹ in crore)

		(VIII CIOIC)
Particulars	For the year ended 31.03.2020	For the year ended 31.03.2019
As auditor	0110012020	3270372027
Audit fee	0.13	0.11
Tax audit fees	0.01	0.01
GST audit fee	0.01	0.01
In other capacity		
Other services (including certification)	0.01	0.05
Reimbursement of expenses	0.02	0.02
Total*	0.18	0.20

^{*} inclusive of GST

Note No.34 - Exceptional items

(₹ in crore)

		(t iii erore)
Particulars	For the year ended 31.03.2020	For the year ended 31.03.2019
Profit/ (loss) on sale/disposal of fixed assets (net)	(0.01)	0.03
Provision for litigation	(1.12)	-
Total	(1.13)	0.03

Note No.35 - Contingent liabilities and commitments

(₹ in crore)

Par	Particulars		As at 31.03.2020	As at 31.03.2019
1.	Contingent liabilities (to the extent not provided for)			
	a)	Claims against the Company not acknowledged as debt: (Refer Note (i) below)	391.19	164.35
	b)	Income tax liability that may arise in respect of matters in appeal preferred by the department/ company (Refer Note (ii))	364.17	292.53
	c)	Customs duty liability that may arise in respect of matters in appeal (Refer Note (ii))	17.16	17.16

(₹ in crore)

				(VIII CIOIC)
Par	Particulars		As at 31.03.2020	As at 31.03.2019
	d)	Service tax liability that may arise in respect of matters in appeal (Refer Note (ii))	52.11	52.11
2.	Cor	nmitments		
	to b	mated amount of contracts remaining e executed on capital account and not vided for (net of advances)	41.87	41.92

Notes

- i) Claims against the Company not acknowledged as debt include:
 - a) The company had an arrangement with a supplier for purchase of power. The supplier claimed that the company did not off take the contracted power and claimed a compensation of ₹ 84.95 Crore (31 March 2019: ₹ 84.95 crore). The arbitrator concluded the arbitration in favour of the company, however, the supplier has contested the award at High Court.
 - b) The company had an arrangement with a supplier for purchase of power. However, due to the prevalent market situation, the company was unable to find a buyer for power from the supplier for most of the contracted period. The supplier raised a compensation bill of ₹ 43.28 Crore (31 March 2019: ₹ 43.28 crore) for non-supply of power. The matter is pending at Supreme Court. The company has paid an amount of ₹ 20.48 crore as deposit, and the same is subject to the outcome of the appeal pending before Supreme Court.
 - c) Pursuant to dispute with one of the suppliers, the supplier agreed to pay the LTA charges but subsequently refuted its liability to pay the LTA.. The Central Transmission Utility (CTU) has raised a claim of ₹ 31.68 Crore on the company towards the outstanding LTA charges. However subsequently company has surrendered the long term open access (LTA). The claim of CTU is being contested before Appellate Tribunal of Electricity.
 - d) CERC has allowed the petition filed by one of the Company's suppliers and inter alia passed certain orders/ directions against the Company for paying 100% of the Long Term Open Access charges even though only 95% of the quantum of power is being supplied by its supplier under an interim directions of Hon'ble Supreme Court of India and directing the Company to refund the pay the transmission charges of ₹ 21.77 Crore collected from the supplier which is corresponding to 5% of LTA. The Company has filed appeal against the CERC order in Appellate Tribunal for Electricity.
 - e) The Company had a PPA of 1200 MW of power with one of its suppliers, out of which 840 MW was to be sold on long term basis, 216 MW on Merchant trade basis and balance 144 MW was the free power of the home state. For sale of 840 MW on long term basis PTC had PSAs with four DISCOMS. However there was considerable delay on account of certain Force Majeure events and two DISCOMs illegally terminated the said PSAs and refused to off-take power under the PSAs. The Company had relinquished LTA in respect of these two DISCOMS..

Though the Company had taken the LTA but it was agreed that it is being taken on behalf of DISCOMS which were liable to pay the transmission charges. However, PGCIL claimed charges of ₹ 209.05 Crore from the Company against relinquishment of LTA along with relinquishment charges for Merchant Power and Free Power computed as per formula approved by CERC. The formula approved by CERC is under challenge in APTEL. Further, the liability towards relinquishment charges on the Company is being contested in CERC. As per PSAs the liability for payment of transmission charges



was of DISCOMs. Further as per regulation LTA can't be granted for merchant power and the free power is not attributable to Company for onward sale.

ii) Disputed income tax/ custom duty/service tax pending before various forums/ authorities amount to ₹ 433.44 crore (31 March 2019: ₹ 361.80 crore). Many of income tax matters were adjudicated in favour of the Company but are disputed before higher forums/ authorities by the concerned departments.

The company has paid a deposit amounting to $\ref{6.45}$ crore against custom duty which is subject to the outcome of the appeal.

iii) Pending resolution of the respective proceedings, it is not practicable for the company to estimate the timings of cash outflows, if any, in respect of the above as it is determinable only on receipt of judgements/decisions pending with various forums/authorities.

Commitments

a) Estimated amount of contracts remaining to be executed on capital account (property, plant & equipment and intangible assets) and not provided for as at 31 March 2020 is ₹ 41.87 crore (31 March 2019: ₹ 41.92 crore). The details is as under:-

(₹ in crore)

Particulars	As at 31.03.2020	As at 31.03.2019
Property, plant and equipment	41.20	41.20
Intangible assets	0.67	0.72

b) In respect of investments of ₹ 1421.39 crore (31 March 2019: ₹ 1408.89 crore) in subsidiary companies and association companies, the company has restrictions for their disposal as at year end as under:

(₹ in crore)

Name			amount
of the Subsidiary	disposal of investments as per related agreements	31 March 2020	31 March 2019
PTC India Financial Services Limited- A Subsidiary Company	The company holds 41,74,50,001 equity shares of PTC India Financial Services Limited as on 31.03.2020. Out of the above, 8,02,00,000 shares were Lock in period which stood released on 28.02.2020.	754.77	754.77
PTC Energy Limited- A Subsidiary Company	The company has to own not less than 51% of the equity share capital during the tenure of the loans taken by PTC Energy Limited.	654.12	654.12
Pranurja Solutions Limited- An Associate Company	The company is not entitled to Transfer any and all the shares held by it to any Person for a period of 2 (two) years from 5 th July'2019. The company may transfer any and all legal and beneficial interest in the Shares during the Lock in Period to its Affiliates, upon such Affiliate transferee executing the Deed of Adherence	12.50	-
Total		1,421.39	1,408.89

c) In respect of investments of ₹ 191.57 crore (31 March 2019: ₹ 190.85 crore) in other Companies, the Company has restrictions for their disposal as at year end as under:

(₹ in crore)

Name	Name Period of restrictions for	Carrying amount	
of the Company	disposal of investments as per related agreements	31 March 2020	31 March 2019
Teesta Urja Limited	GOS shall consider the proposal of any shareholder to divest its equity share after the completion of two years from the Commercial Operation date of the project or earlier on mutual beneficial terms.	191.57	190.85
Total		191.57	190.85

Note No.36 - Disclosure as per Ind AS 12 'Income taxes'

(a) Income tax expense

i) Income tax recognised in Statement of Profit and Loss

(₹ in crore)

		(V III CIOIE)
Particulars	For the year ended 31.03.2020	For the year ended 31.03.2019
Current tax expense Current tax Deferred tax expense	102.51	137.35
Origination and reversal of temporary differences	(0.09)	(2.19)
Total income tax expense	102.42	135.16

ii) Income tax recognised in other comprehensive income

(₹ in crore)

(t in erore)						/
Particulars	l	the year en March 202		For the year en 31 March 201		
	Before tax	Tax benefit / (Expenses)	Net of tax	Before tax	Tax benefit / (Expenses)	Net of tax
Remeasurements of post-employment benefit obligations	(0.19)	0.05	(0.14)	(0.65)	0.23	(0.42)
Equity instruments through other comprehensive income	0.72	-	0.72	(12.25)	-	(12.25)
Total	0.53	0.05	0.58	(12.90)	0.23	(12.67)

iii) Reconciliation of tax expense and the accounting profit multiplied by India's domestic tax rate

		(VIII CIOIC)
Particulars	For the year ended 31 March 2020	For the year ended 31 March 2019
Profit before tax	422.53	397.48
Tax using the Company's domestic tax rate of 25.168% (31 March 2019 - 34.944%)	106.34	138.90
Tax effect of:		
Non-deductible tax expenses	4.58	3.95
Tax-exempt income	(8.41)	(5.50)
Others	-	(0.01)



(₹ in crore)

Particulars	For the year ended 31 March 2020	For the year ended 31 March 2019
Current tax provision (a)	102.51	137.35
Deferred Tax on account of finance lease obligations and other items	232.60	9.72
Deferred tax on account of finance lease receivable and other items	(232.69)	(11.91)
Deferred tax provision (b)	(0.09)	(2.19)
Tax Expenses recognised in State-ment of Profit and Loss (a+b)	102.42	135.16
Effective Tax Rate	24.24%	34.00%

(b) Tax losses carried forward

(₹ in crore)

Particulars	As at	Expiry date	As at	Expiry date
articulars	31.03.2020	Dapity date	31.03.2019	Dapity date
Unused tax losses for which no deferred tax asset has been recognised	-			
Long Term Capital Losses	48.96	31.03.2024	48.96	31.03.2024
Total	48.96		48.96	
Potential tax benefit at the tax rate of 22.88% (March 2019, 23.30%)	11.20		11.41	

Deferred tax assets have not been recognised in respect of the tax losses incurred by the Company that is not likely to generate long term capital taxable income in the foreseeable future.

(c) Unrecognised deferred tax assets and liabilities

(i) Unrecognized deferred tax liabilities

There is no unrecognised deferred tax liabilities

(ii) Unrecognised deferred tax assets

Deferred tax assets have not been recognized on provision for impairment in value of investment, long term capital losses and decrease in fair value of investments through FVOCI as there is no certainty of its realisation.

(d) Dividend distribution tax on proposed dividend not recognised at the end of the reporting period

Since year end, the directors have recommended the payment of final dividend amounting to ₹ 162.80 crore (31 March 2019: ₹ 118.40 crore). The dividend distribution tax on this proposed dividend amounting to NIL (31 March 2019: ₹24.34 crore) has not been recognised since this proposed dividend is subject to the approval of shareholders in the ensuing annual general meeting.

e) Pursuant to the Taxation Laws (Amendment) Ordinance, 2019 on September 20, 2019, the company has availed the lower tax rate of 25.168% and computed the provision for income tax accordingly.

Note No.37 - Disclosure as per Ind AS 116 'Leases'

New and amended standards and interpretations-Ind AS 116 Leases

Ind AS 116 supersedes Ind AS 17 Leases. The standard sets out the principles for the recognition, measurement, presentation and disclosure of leases and requires lessees to account for most leases under a single on-balance sheet model. Lessor accounting under Ind AS 116 is substantially unchanged from Ind AS 17. Lessors will continue to classify leases as either operating or finance leases using similar principles as in Ind AS 17. Therefore, Ind AS 116 did not have an impact for leases where the Company is the lessor except for certain existing leases for PPAs and PSAs which are derecognized as financial lease and operative lease as mentioned in the below para.

The Company adopted Ind AS 116 using the modified retrospective method of adoption with the date of initial application of 1 April 2019. Under this method, the standard is applied prospectively with the cumulative effect of initially applying the standard recognised at the date of initial application. The Company reassessed all the arrangements outstanding as on 01 April, 2019 to check the applicability of IND-AS 116 and certain existing leases for PPAs and PSAs recognized as financial lease and operative lease are not required to be continued as leases since conditions of recognition of lease under IND AS-116 are not met in these cases i.e. right to direct the use of the plant, involvement in designing of the plants, right to operate the plant.

Further, the Company elected to use the recognition exemptions for lease contracts that, at the commencement date, have a lease term of 12 months or less and do not contain a purchase option ('short- term leases'), and lease contracts for which the underlying asset is of low value ('low-value assets').

The effect of adoption Ind AS 116 as at 1 April 2019 is as follows

(₹ in crore)

	(t iii croic)
Particulars	Increase/
	(decrease)
Assets	
Right-of-use assets	3.32
Property, plant and equipment	(3.32)
Non-current other financial assets-Financial Lease receivables	(619.03)
Other current financial assets-Financial Lease receivables	(40.83)
Deferred tax asset	(230.57)
Total assets	(890.43)
Liabilities	
Non-current borrowings-Financial Lease Obligations	(619.03)
Other Current financial liabilities- Financial Lease Obligations	(40.83)
Deferred tax liability	(230.57)
Total liabilities	(890.43)

As stated above, by applying IND AS 116, the Company derecognised financial and operating leases in respect of its PPAs and PSAs which were earlier recognized as leases under IND AS 17. As the company has derecognized financial and operating leases as on April 1, 2019, there is no lease income and expense in respect of such leases from 1 April, 2019. The details of such income/expense recognized in the previous period are as under:-

S.	Particulars	For the year
No.		ended
		31.03.2019
a)	Lease rental on assets under operating lease	176.51
b)	Interest Income on assets under finance lease	117.88
Tota	l Income	294.39
a)	Lease rental expenses on assets under operating lease	176.51
b)	Interest expense on assets under finance lease	117.88
Tota	d Expense	294.39



Company as a lessee

The Company as a lessee has entered into lease contracts, which includes lease of land, office space and office equipments. Before the adoption of Ind AS 116, the Company classified each of its leases (as lessee) at the inception date as either a finance lease or an operating lease.

Upon adoption of Ind AS 116, the Company applied a single recognition and measurement approach for all leases, except for short-term leases and leases of low-value assets.

The Company also applied the available practical expedients wherein it:

- Applied the short-term leases exemptions to leases with lease term that ends within 12 months at the date of initial application.
- Excluded the initial direct costs from the measurement of the rightof-use asset at the date of initial application of Ind AS-116.
- Used hindsight in determining the lease term where the contract contains options to extend or terminate the lease.

Set out below are the carrying amounts of lease liabilities (included under interest bearing loans and borrowings) and movement during the period.

(₹ in crore)

Particulars	For the year ended 31.03.2020
Opening balance	660.57
Deletion during the year (impact of adoption of Ind AS 116 as stated above)	(659.86)
Finance cost during the year	0.08
Payment made during the year	(0.08)
Closing balance	0.71

The following are the amounts recognised in profit or loss:

(₹ in crore)

	(till croic)
Particulars	For the year ended 31.03.2020
Depreciation expense of right-of-use assets	0.05
Interest expense on lease liabilities	0.08
Expense relating to short-term leases (included in rent expense)	1.56
Expense relating to leases of low-value assets (included in printing & stationary)	0.04
Total amount recognised in profit or loss for the year	1.73

The Company had classified the arrangement with one of its vendors in the nature of leases based on the principles enunciated in Appendix C of Ind AS 17, 'Leases'. As stated above, by applying IND AS 116, the Company derecognised such leases in respect of its PPAs and PSAs which were earlier recognized as leases under IND AS 17. Maturity analysis of Lease payable are as under:-

i) in respect of leases which were recognized as finance lease

(₹ in crore)

Particulars	As at	As at
	31.03.2020	31.03.2019
Less than one year	-	40.83
Between one and five years	-	161.96
More than five years	0.71	457.78
Total	0.71	660.57

) in respect of leases which were recognized as operating lease

(₹ in crore)

Particulars	As at	As at
	31.03.2020	31.03.2019
Less than one year	-	170.14
Between one and five years	-	590.92
More than five years	-	1,337.48
Total		2,098.54

ii Leases as lessor

The Company had classified the arrangement with one of its customers in the nature of lease based on the principles enunciated in Appendix C of Ind AS 17, 'Leases' and accounted for as finance lease in accordance with those principles. As stated above, by applying IND AS 116, the Company derecognised financial and operating leases in respect of its PPAs and PSAs which were earlier recognized as leases under IND AS 17. Maturity analysis of Lease receivables are as under:-

i) Finance Lease

(₹ in crore)

Particulars	As at 3	1.03.2020	As at 3	As at 31.03.2019	
	MLPs	Present value of MLP	MLPs	Present value of MLP	
Less than one year	-	-	127.77	40.83	
Between one and five years	-	-	454.63	161.96	
More than five years	-	-	1,659.34	457.07	
Total minimum lease payments	-		2,241.74	659.86	
Less amounts representing unearned finance income	-		1,581.88		
Present value of minimum lease payments	-		659.86	659.86	

ii) Operating Lease

(₹ in crore)

Particulars	As at	As at
	31.03.2020	31.03.2019
Less than one year	-	168.07
Between one and five years	-	587.82
More than five years	-	1,337.48
Total	-	2,093.37

Note No.38 - Disclosure as per Ind AS 19 'Employee benefits'

(i) Defined contribution plans:

A. Provident fund

The Company pays fixed contribution to provident fund to the appropriate authorities. The contributions to the fund for the year are recognized as expense and are charged to the profit or loss. An amount of \mathfrak{T} 1.13 crore (31 March 2019: \mathfrak{T} 1.04 crore) for the year is recognised as expense on this account and charged to the Statement of Profit and Loss.

B. National Pension System (NPS)

The Company pays fixed contribution to NPS to the appropriate authorities. The contributions to the NPS for the year are recognized as expense and are charged to the profit or loss. An amount of \mathfrak{T} 0.52 crore (31 March 2019: \mathfrak{T} 0.43 crore) for the year is recognised as expense on this account and charged to the Statement of Profit and Loss.



(ii) Defined benefit plans:

A. Gratuity-Funded

a) The Company has a defined benefit gratuity plan. Every employee who has rendered continuous service of five years or more is entitled to gratuity at 15 days salary (15/26 X last drawn basic salary) for each completed year of service subject to a maximum of ₹ 0.20 crore on superannuation, resignation, termination, disablement or on death.

Based on the actuarial valuation obtained in this respect, the following table sets out the status of the gratuity and the amounts recognised in the Company's financial statements as at balance sheet date:

(₹ in crore)

Particulars	As at	As at
	31.03.2020	31.03.2019
Non-current	0.33	0.21
Total	0.33	0.21

Movement in net defined benefit (asset)/liability for the year

(₹ in crore)

V-1						
Particulars	Defined oblig	benefit ation	Fair value of plan assets		Net defined benefit (asset) liability	
	31 March 2020	31 March 2019	31 March 2020	31 March 2019	31 March 2020	31 March 2019
Opening balance	4.52	3.33	4.31	2.84	0.21	0.49
Included in profit or loss:						
Current service cost	0.75	0.58	-	-	0.75	0.58
Past service cost	-	-	-	-	-	-
Interest cost (income)	0.35	0.26	(0.33)	(0.22)	0.02	0.04
Total amount recognised in profit or loss	1.10	0.84	(0.33)	(0.22)	0.77	0.62

Included in OCI:

(₹ in crore)

Actuarial loss (gain) arising from:						
Financial assumptions	0.28	0.46	0.05	0.02	0.33	0.48
Experience adjustment	(0.24)	0.01	-	-	(0.24)	0.01
Total amount recognised in other comprehensive income	0.04	0.47	0.05	0.02	0.09	0.49

Other

(₹ in crore)

Expenses for employee on deputation	0.07	-	-	-	0.07	-
Contributions paid by the employer	-	-	0.81	1.39	(0.81)	(1.39)
Benefits paid	(0.06)	(0.12)	(0.06)	(0.12)	-	-
Closing balance	5.67	4.52	5.34	4.31	0.33	0.21

B. Post-Retirement Medical Benefits (PRMB)- Non-funded

The Company has Post-Retirement Medical Facility Benefits (PRMB), under which the eligible retired employees and their spouses are provided medical facilities and an out-patient actual medical reimbursement subject to a ceiling fixed by the Company. The liability for the same is recognised annually on the basis of actuarial valuation.

Based on the actuarial valuation obtained in this respect, the following table sets out the status of the PRMF and the amounts recognised in the Company's financial statements as at balance sheet date:

(₹ in crore)

Particulars	As at 31 March 2020	
Net defined benefit (asset)/liability:		
Non-current	0.83	0.70
Current	0.04	0.03
Total	0.87	0.73

Movement in net defined benefit (asset)/liability for the year

(₹ in crore)

Particulars	Defined benefit obligation	
	31 March 31 March 2020 20	
Opening balance	0.73	0.60
Included in profit or loss:		
Current service cost	0.02	0.01
Interest cost	0.06	0.05
Total amount recognised in profit or loss	0.08	0.06

Included in OCI:

(₹ in crore)

Actuarial loss (gain) arising from:		
Financial assumptions	0.03	0.05
Experience adjustment	0.07	0.11
Total amount recognised in other comprehensive income	0.10	0.16

Contributions paid by the employer

(₹ in crore)

		(VIII CIOIC)
Benefits paid	(0.04)	(0.09)
Closing balance	0.87	0.73

C. Plan assets

Plan assets comprise the following

(₹ in crore)

		(V III CIOIE)
Particulars	As at	As at
	31 March	31 March
	2020	2019
Net defined benefit (asset)/liability:		
Insurer Managed Funds	98.59%	98.32%
Current Bank Account	1.41%	1.68%
Total	100%	100%

Actual return on plan assets is ₹ 0.28 crore (31 March 2019: ₹ 0.20 crore).



D. Defined benefit obligations

Actuarial assumptions

The following were the principal actuarial assumptions at the reporting date:

Particulars	31 March 2020	31 March 2019
Discount rate	6.76%	7.65%
Retirement Age	60/62	60/62
Expected return on plan assets-Gratuity	6.76%	7.65%
Withdrawal rate	1-3%	1-3%
In service mortality	IALM (2012-14)	IALM (2012-14)
Salary escalation rate	8.50%	9.00%

The estimates of future salary increases considered in actuarial valuation, take account of inflation, seniority, promotion and other relevant factors, such as supply and demand in the employment market. Further, the expected return on plan assets is determined considering several applicable factors mainly the composition of plan assets held, assessed risk of asset management and historical returns from plan assets.

ii. Sensitivity analysis

Reasonably possible changes at the reporting date to one of the relevant actuarial assumptions, holding other assumptions constant, would have affected the defined benefit obligation by the amounts shown below:

(₹ in crore)

Particulars 31 March 2020 31 Mar		31 March 2020		arch 2019
	Increase	Decrease	Increase	Decrease
Discount rate (0.50% movement)	(0.41)	0.44	(0.34)	0.36
Salary escalation rate (0.50% movement)	0.38	(0.35)	0.31	(0.29)

Although the analysis does not take account of the full distribution of cash flows expected under the plan, it does provide an approximation of the sensitivity of the assumptions shown.

The sensitivity analysis above have been determined based on a method that extrapolates the impact on defined benefit obligation as a result of reasonable changes in key assumptions occurring at the end of the reporting period. This analysis may not be representative of the actual change in the defined benefit obligations as it is unlikely that the change in assumptions would occur in isolation of one another as some of the assumptions may be correlated.

E. Risk exposure

Through its defined benefit plans, the Company is exposed to a number of risks, the most significant of which are detailed below:

a) Asset volatility

The plan liabilities are calculated using a discount rate set with reference to bond yields; if plan assets underperform this yield, this will create a deficit. Most of the plan asset investments are in fixed income securities with high grades and in government securities. These are subject to interest rate risk and the fund manages interest rate risk with derivatives to minimise risk to an acceptable. The equity securities are expected to earn a return in excess of the discount rate and contribute to the plan deficit. Any deviations from the range are corrected by rebalancing the portfolio. The Company intends to maintain the above investment mix in the continuing years.

b) Changes in discount rate

A decrease in discount rate will increase plan liabilities, although this will be partially offset by an increase in the value of the plans' assets holdings.

The Company actively monitors how the duration and the expected yield of the investments are matching the expected cash outflows arising from the employee benefit obligations. The Company has not changed the processes used to manage its risks from previous periods.

F. Expected maturity analysis of the defined benefit plans in future years

(₹ in crore)

Particulars	Less than 1	Between 1-2 years	Between 2-5 years	Over 5	Total
	year			years	
31 March 2020					
Gratuity	0.08	0.44	0.84	4.32	5.68
Post-retirement medical facility (PRMF)	0.04	0.04	0.17	0.62	0.87
Total	0.12	0.48	1.01	4.94	6.55

(₹ in crore)

		1	1	· ·	
Particulars	Less	Between	Between	Over	Total
	than 1	1-2 years	2-5 years	5	
	year			years	
31 March 2019					
Gratuity	0.07	0.08	0.73	3.64	4.52
Post-retirement medical facility (PRMF)	0.03	0.00	0.04	0.07	0.15
Total	0.10	0.08	0.77	3.71	4.67

Expected contributions to post-employment benefit plans for the year ending 31 March 2021 are \gtrless 0.94 crore.

The weighted average duration of the defined benefit plan obligation at the end of the reporting period is as under:-

(₹ in crore)

Particulars	31 March, 2020	31 March, 2019
Gratuity	20.80	20.77
Post-retirement medical facility (PRMF)	4.99	5.88

(iii) Other long term employee benefit plans

Leave

The Company provides for earned leave benefit (including compensated absences), non-encashable leave (NEL) and half-pay leave (not applicable for new employee joining after November, 2008 and accumulated balance of the same was freezed for the employees existing at that time) to the employees of the Company which accrue annually at 34 days (included compensated absences), 6 days and 20 days respectively. Earned leave (EL) is encashable while in service whereas NEL is non-encashable while in service. Total number of leave (i.e. EL & NEL combined) that can be encased on superannuation shall be restricted to 300 days and in addition to this half-pay leave is encashable upto 150 days. The scheme is unfunded and liability for the same is recognised on the basis of actuarial valuation. A provision of ₹ 1.28 crore (31 March 2019: ₹ 1.21 crore) for the year have been made on the basis of actuarial valuation at the year end and debited to the Statement of Profit and Loss.



Note No.39 - Disclosure as per Ind AS 24 'Related Party Disclosures'

a) List of Related parties:

i) Subsidiaries:

1. PTC India Financial Services Limited

2. PTC Energy Limited

ii) Associates:

Krishna Godavari Power Utilities Limited

Pranurja Solutions Limited

iii) Key Managerial Personnel (KMP):

A) Whole time directors

Shri Deepak Amitabh Chairman and Managing Director

Shri Ajit KumarDirector (Commercial & Operations)

Dr. Rajib Kumar Mishra Director (Marketing & Business Development)

B) Non-whole time directors

Shri Krishna Singh Nagnyal

(Nominee director of Life Insurance

Corporation of India) (ceased w.e.f. 27th September 2018)

Ms. Sushama Nath (w.e.f. 20th December 2017)
Ms. Bharti Prasad (w.e.f. 20th December 2017)

b) Transactions with the related parties are as follows:

Shri Rakesh Kacker (w.e.f. 23rd March 2017)
Shri Jayant Purushottam Gokhale (w.e.f. 16th March 2017)
Shri Sutirtha Bhattacharya (w.e.f. 7th June 2018, ceas

(w.e.f. 7th June 2018, ceassed w.e.f. 5th March 2019)

Shri Devendra Swaroop Saksena (w.e.f. 30th July 2018)

Dr. Atmanand (w.e.f. 7th December 2018)

Shri Ramesh Narain Misra (w.e.f. 7th December 2018)

Shri K V Eapen (w.e.f. 30th October 2019)

C) Chief financial officer and Company secretary

Shri Pankaj Goel Chief Financial Officer (w.e.f. 21st April 2018)

Shri Rajiv Maheshwari Company Secretary

iv) Entities having significance influence on the company

1. NTPC Limited.

- 2. Power Grid Corporation of India Limited.
- 3. Power Finance Corporation Limited
- 4. NHPC Limited

v) Other Related Parties:

PTC Foundation

PTC India Gratuity Trust

Name of Related Party	Influence	Nature of Transaction	Year ending March 31, 2020	Year ending March 31, 2019
NTPC Limited.	Entities having significance influence	Director sitting fees for its nominee directors	0.02	0.05
Power Grid Corporation of India Limited.		Director sitting fees for its nominee directors	0.02	0.03
		Services received (wheeling charges)	0.08	0.06
Power Finance Corporation Limited	on the company	Director sitting fees for its nominee directors	0.01	0.05
NHPC Limited	Company	Director sitting fees for its nominee directors	0.02	0.03
Shri K V Eapen			0.02	-
Life Insurance Corporation of India for its nominee director Shri Krishna Singh Nagnyal	. Non-		-	0.01
Shri Jayant Purushottam Gokhale			0.06	0.07
Shri Rakesh Kacker		rime Director sitting fee	0.10	0.11
Ms. Sushama Nath			0.09	0.12
Shri Sutirtha Bhattacharya			-	0.05
Shri Devendra Swaroop Saksena			0.04	0.04
Dr. Atmanand			0.02	0.01
Shri Ramesh Narain Misra			0.03	0.01
Ms. Bharti Prasad			0.07	0.09



PTC India Financial Services Limited	Subsidiaries	Director sitting fees received	0.20	0.17
		Dividend received from subsidiary	33.40	8.35
		Payment of cost of employees on deputation to subsidiary	0.05	0.29
		Recovery of expenses on behalf of subsidiary	0.30	0.61
	Subsidiaries	Director sitting fees received	0.05	0.07
		Recovery of expenses incurred on behalf of subsidiary	0.78	0.41
PTC Energy Limited		Recovery of cost of employees on deputation in subsidiary	0.18	0.14
		Payment of expenses incurred by subsidiary on behalf of the Company	0.001	0.07
		Rent paid (including service tax/ GST)	-	0.55
		Rental income (including service tax/ GST)	0.03	0.03
Pranurja Solutions Limited	Associates	Equity investment made in the associate	12.50	-
PTC Foundation	Controlled Trust	Contribution for CSR	7.68	7.24
		Recovery of cost of employees on deputation in Controlled trust	0.55	0.50
		Payment of expenses on behalf of Controlled trust	0.0004	0.003
		Rental income (including GST)	0.04	0.03

Compensation to Key management personnel	Influence	Year ended March 31, 2020	Year ended March 31, 2019
Shri Deepak Amitabh		1.63	1.54
- Short term employee benefits		1.61	1.45
- Post employment benefits		0.01	0.01
- Other long term benefits		0.01	0.08
Dr. Rajib Kumar Mishra		1.36	1.21
- Short term employee benefits	Whole time director	1.31	1.14
- Post employment benefits		0.04	0.03
- Other long term benefits		0.01	0.04
Shri Ajit Kumar		1.36	1.32
- Short term employee benefits		1.29	1.26
- Post employment benefits		0.04	0.02
- Other long term benefits		0.03	0.04
Shri Pankaj Goel		0.87	0.78
- Short term employee benefits	CI · CF· · · 1 O/f	0.79	0.70
- Post employment benefits	- Chief Financial Officer	0.04	0.03
- Other long term benefits		0.04	0.05
Shri Rajiv Maheshwari		0.62	0.55
- Short term employee benefits	Company Secretary	0.56	0.50
- Post employment benefits		0.02	0.04
- Other long term benefits	1	0.04	0.01
Total Compensation to Key management personnel	1	5.85	5.41



Investment Outstanding without impairment allowance for long term investment

(₹ in crore)

Name of the company	Relationship	As at	As at
		31.03.2020	31.03.2019
PTC Energy Limited	Subsidiary	654.12	654.12
PTC India Financial Services Limited	Subsidiary	754.77	754.77
Pranurja Solutions Limited	Associate	12.50	-
Krishna Godavari Power Utilities Limited	Associate	37.55	37.55

Provision for impairment loss

(₹ in crore)

Name of the company	Relationship	As at	As at
		31.03.2020	31.03.2019
Krishna Godavari Power	Associate	37.55	37.55
Utilities Limited			

Terms and conditions of transactions with the related parties

- (a) Transactions with the related parties are made on normal commercial terms and conditions and at market rates.
- (b) The Company is deputing its employees to Subsidiaries as per the terms and conditions agreed between the companies, which are similar to those applicable for deputation of employees to other companies and institutions. The cost incurred by the company towards superannuation and employee benefits are recovered from these companies.
- (c) The company has taken/given office space on lease from/to subsidiary company. The rent and other terms and conditions are fixed after mutual discussion and after taking into account the prevailing market conditions.
- (d) Outstanding balances of Subsidiaries and other related parties at the year-end, are unsecured and interest free and settlement occurs through banking transaction. For the year ended 31 March 2020, the company has not recorded any impairment of receivables relating to amounts owed by related parties (31 March 2019: ₹ Nil). This assessment is undertaken each financial year through examining the financial position of the related party and the market in which the related party operates.

Note No.40 - Disclosure as per Ind AS 27 'Separate financial statements'

a) Investment in Subsidiaries:*

(₹ in crore)

Company Name		Proportion of ownership		
	incorporation	interest (%)		
		As at	As at	
		31.03.2020	31.03.2019	
PTC Financial Services	India	64.99	64.99	
Limited				
PTC Energy Limited	India	100.00	100.00	

b) Investment in an Associates:*

(₹ in crore)

Company Name	Country of incorporation	Proportion of ownership interest (%)		
		As at A 31.03.2020 31.03.20		
Krishna Godavari Power Utilities Limited	India	49.00	49.00	
Pranurja Solutions Limited	India	49.02	-	

^{*} Equity investments in subsidiaries and associate are measured at cost as per the provisions of Ind AS 27 on 'Separate Financial Statements'.

Note No.41 - Earning per equity share

Particulars	For the year ended 31.03.2020	For the year ended 31.03.2019
Opening equity shares	29,60,08,321	29,60,08,321
Equity shares issued during the year	-	-
Closing equity shares	29,60,08,321	29,60,08,321
Weighted average number of equity shares used as denominator for basic earnings	29,60,08,321	29,60,08,321
Weighted average number of equity shares resulting from assumed exercise of employee stock options	21,000	21,000
Weighted average number of equity shares used as denominator for diluted earnings	29,60,29,321	29,60,29,321
Net profit after tax used as numerator (amount in ₹ crore)	320.11	262.32
Basic earnings per share (amount in ₹)	10.81	8.86
Diluted earnings per share (amount in ₹)	10.81	8.86
Face value per share (amount in ₹)	10.00	10.00

There have been no other transactions involving Equity shares or potential Equity shares between the reporting date and the date of authorisation of these Financial Statements.

Note No.42 - Disclosure as per Ind AS 36 'Impairment of Assets'

As required by Ind AS 36, an assessment of impairment of assets was carried out and based on such assessment, the Company has accounted impairment losses as below:

"The Company has invested ₹ 37.55 crore as 49% of equity in its associate" Krishna Godavari Power Utilities Limited (KGPUL)"" for 60 MW Thermal imported coal based project .The project was 90% completed and further progress on the project was stopped due to paucity of funds. One of the lenders has carried out the valuation of assets of the project and based on the valuation report, the company has recognized an impairment loss of ₹ 37.55 crore in respect of such investment in FY 2015-16. The Company has pledged, in favour of Power Finance Corporation Limited (PFC), 77,77,500 Equity Shares of ₹ 10 each at par out of total shares of 3,75,48,700 held by it in M/s. Krishna Godavari Power Utilities Limited (KGPUL) along with the promoter of KGPUL to comply with the lending requirements of PFC for loan taken by KGPUL. PFC has sought to invoke the said shares and the company consented / given NOC for the same.

Also, refer note no. 43 for "Reconciliation of impairment loss provisions".

Note No.43. Financial Risk Management

The Company's principal financial liabilities comprise trade payables and other payables including financial obligations. The main purpose of these financial liabilities is to finance the Company's operations. The Company's principal financial assets are trade & other receivables including lease receivables, current investments and cash and short-term deposits that derive directly from its operations. The Company also holds equity investments in subsidiaries, associate companies and other companies.

The Company is exposed to the following risks from its use of financial instruments:

- Credit risk
- Liquidity risk
- Market risk



This note presents information about the Company's exposure to each of the above risks, the Company's objectives, policies and processes for measuring and managing risk.

Risk	Exposure arising from	Measurement	Management
Credit Risk	Cash and cash equivalents, trade receivables, financial assets measured at amortised cost.	Ageing analysis Credit ratings	Investment policy for bank deposits, credit limits and letters of credit/ bank guarantee.
Liquidity risk	Other liabilities	Rolling cash flow forecasts	Availability of committed credit lines. Monitoring of receivables and exposure limit
Market risk – foreign currency risk	- Future commercial transactions - Recognised financial assets and liabilities not denominated in Indian rupee (₹)	Cash flow forecasting Sensitivity analysis	Foreign currency risk management policy. Hedging mechanism
Market risk – Equity price risk	Investments in equity securities	Sensitivity analysis. IRR expectation	Invested as per strategic decisions made by the Board. Nominee in the board of investee company
Market risk – net asset value	Investments in mutual funds	Sensitivity analysis	Investment limits, performance ratings, etc.

Risk management framework

The Company's activities make risk an integral and unavoidable component of business. The company manages risks in a proactive and effective manner and has taken adequate measures to address such concerns by developing adequate systems and practices.

In order to institutionalize the risk management process in the Company, there is a Risk Management Group (RMG) and an elaborate Risk Management Policy (RMP) has been formulated.

Governance Framework

The Governance framework of the Risk Management process is constituted by three layers of authority:

- i) Board of Directors and Audit Committee
- ii) Executive Management Team
- iii) Functional Head(s)

The process of escalation to and monitoring of risks by the three layers in the Governance framework is built around the following key facilitating roles. A cross functional team approach has been followed to establish a workable and business focused risk management process in the PTC Group.

- i) Chief Risk Officer (reporting to Audit Committee)
- Risk Owners (typically Vice President level functionaries reporting to Functional Heads)
- iii) Risk Monitors

Roles and Responsibilities

Board and Audit Committee: The Board, on the recommendation of Audit Committee, approves the risk management policy framework and process and takes various decisions related to risk management policy and process.

Chief Risk Officer (CRO): The CRO provides inputs and insights in the establishment, monitoring and structuring risk management process and further monitor its compliance in accordance with relevant provisions of the policy. CRO coordinates between the Board and Executive Management Team to establish an advance / proactive risk reporting system, based on ethical principles, so that risks are understood in a simple and transparent manner.

Executive Management Team: The CEO, Whole Time Directors and other Functional heads of respective Business Units / Functions constitute the Executive Management Team. By virtue of their roles, they are the best equipped to have knowledge and understanding of their respective business functions. Hence, they constitute the first layer of risk review and escalation by risk owners.

Risk Owners: Risk Owners have been delegated the ownership of risks. The Risk Owner is typically an officer of a sufficiently experienced level like Vice President / Sr. Vice President. The risk owner's responsibilities are guided in accordance with the relevant sections of the Risk Management Policy.

Risk Management Group: Members of the Risk Management Group, supporting the CRO, monitor effective implementation and compliance of the risk management policy. They coordinate among various managerial levels of PTC and the Group Companies to establish processes and ensure smooth and timely flow of information.

Risk Monitors: Risk monitors in each Business Unit constitute a cross functional team that works closely to engage in the deployment of an active risk management process that permeates the group. A Risk Monitor a) takes up new risks for discussion b) helps evolve risk responses and c) works as an extended arm of Risk Management Group in the unit / function in managing and reporting risks.

The RMG meets every quarter or as needed. Risks are regularly monitored through reporting of key performance indicators and tools like Risk Matrix at transaction level. Outcomes/exceptions and aggregate level reports are submitted for information of the Board of Directors.

Group Exposures on Common customers: Constituted for consultation of senior management of PTC and group companies on exposures to common customers.

Credit risk

Credit risk is the risk of financial loss to the Company if a customer or counterparty to a financial instrument fails to meet its contractual obligations resulting in a financial loss to the Company. Credit risk arises principally from trade receivables, investment in debt securities, loans & advances, cash & cash equivalents and deposits with banks and financial institutions.

The company has Risk Governance System. To determine whether operations are within the risk appetite of the organisation at any given time, the following parameters are reported to the appropriate layer of the Risk Governance system, and in particular to the Board of Directors and Audit Committee periodically:

For Marketing – a) Short Term: List of all open positions and periods involved in each such position; this is reported on a periodic basis to ensure timely corrective action in case of exigency.

b) Long-Term: List of all agreements where take-or-pay liability was taken by PTC and periods involved in each such position; this is reported on atleast a periodic basis to ensure timely corrective action in case of exigency.

Trade receivables

The company mainly sells electricity to bulk customers comprising mainly state power utilities owned by State Governments. The company has no experience of significant impairment losses in respect of trade receivables in the past years.

For purchase of power through Power Exchange(s), for clients other than state owned power utilities, the company either takes payments from the on advance basis or ensures security mechanism in the form of Bank Guarantee/ Letter of Credits. Transactions with state owned power utilities are generally made



without security mechanism, however transactions being state owned power utilities, the risk is insignificant.

Investments in marketable securities

The company invests in marketable securities to churn its short term working capital funds.

The Board of directors has established an investment policy by taking into account liquidity risk as well as credit risk. The investment policy prescribes guidelines for investible funds on fulfillment of certain conditions i.e investment in AMC who invest as per SEBI Guidelines, limit of investment in single AMC, performance rating etc. The Company's treasury department operates in line with such policy. The treasury department actively monitors the return rate and maturity period of the investments. The Company has not experienced any significant impairment losses in respect of any of the investments.

Loans & advances

The Company has given open access advances and security deposits. The open access advances are paid on account of state owned power utilities, hence the risk is insignificant.

Cash and cash equivalents

The Company held cash and cash equivalents of ₹ 188.62 crore (31 March 2019: ₹ 65.45 crore). The cash and cash equivalents are held with banks with high credit ratings.

Deposits with banks and financial institutions

The Company held deposits with banks and financial institutions of $\ref{thmodel}$ 18.75 crore (31 March 2019: $\ref{thmodel}$ 27.75 crore). In order to manage the risk, the Company makes these deposit with high credit rating as per investment policy of the company.

(i) Exposure to credit risk

The carrying amount of financial assets represents the maximum credit exposure. The maximum exposure to credit risk at the reporting date was.

(₹ in crore)

		(\ III crore)
Particulars	As at	As at
	31.03.2020	31.03.2019
Financial assets for which loss		
allowance is measured using		
12 months Expected Credit		
Losses (ECL)		
Non-current investments	195.68	194.96
Non-current loans	0.46	0.48
Cash and cash equivalents	188.62	65.45
Other bank balances	20.34	29.24
Current loans	0.22	0.24
Other current financial assets	10.94	16.02
	416.26	306.39
Financial assets for which loss		
allowance is measured using Life		
time Expected Credit Losses (ECL)		
Trade receivables	6,787.85	4,716.97
Finance lease receivables	-	659.86
Total	6,787.85	5,376.83

(ii) Provision for expected credit losses

(a) Financial assets for which loss allowance is measured using 12 month expected credit losses

The company has assets where the counter- parties have sufficient capacity to meet the obligations and where the risk of default is very low. Accordingly, loss allowance for impairment has been recognised as disclosed later in this note under "Reconciliation of impairment loss provisions".

(b) Financial assets for which loss allowance is measured using life time expected credit losses

The company has customers (State government utilities) with sufficient capacity to meet the obligations and therefore the risk of default is negligible or low. Further, management believes that the unimpaired overdue amounts are still collectible in full, based on historical payment behaviour and extensive analysis of customer credit risk. However, the management has made provision for expected impairment loss for the parties identified on case to case basis.

(iii) Ageing analysis of trade receivables

The ageing analysis of the trade receivables is as below:

(₹ in crore)

Ageing	0-30 days			,		than	
Gross carrying amount as 31.3.2020	1,860.52	1,419.72	715.27	1,605.87	867.30	345.46	6,814.15
Gross carrying amount as 31.3.2019	1,912.82	844.27	554.48	584.21	548.48	290.01	4,734.28

Trade receivables include ₹ 255 crore of bill of exchange drawn on state utilities (customers) and discounted with banks based on arrangements between Company, banks and state utilities.

(iv) Reconciliation of impairment loss provisions

The movement in the allowance for impairment in respect of financial assets during the year was as follows:

(₹ in crore)

Particulars	Investments	Trade receivables	Advances	Total
Balance as at 31 March 2018	37.55	11.86	0.94	50.35
Impairment loss recognised	-	5.45	-	5.45
Balance as at 31 March, 2019	37.55	17.31	0.94	55.80
Impairment loss recognised	-	8.99	1.99	10.98
Balance as at 31 March, 2020	37.55	26.30	2.93	66.78

The Company believes that, apart from the above, no impairment allowance is necessary in respect of any other assets.

Liquidity risk

Liquidity risk is the risk that the Company will encounter difficulty in meeting the obligations associated with its financial liabilities that are settled by delivering cash or another financial asset. The Company's approach to managing liquidity is to ensure, as far as possible, that it will always have sufficient liquidity to meet its liabilities when due, under both normal and stressed conditions, without incurring unacceptable losses or risking damage to the Company's reputation.



The Company has an appropriate liquidity risk management framework for the management of short, medium and long term funding and liquidity management requirements. The Company manages liquidity risk by maintaining adequate cash reserves, banking facilities and reserve borrowing facilities by continuously monitoring forecast and actual cash flows and matching the maturity profiles of financial assets and liabilities.

The Company's treasury department is responsible for managing the short term and long term liquidity requirements of the Company. Short term liquidity situation is reviewed daily by Treasury. The Board of directors has established an investment policy by taking into account liquidity risk as well as credit risk. The Company's treasury department operates in line with such policy. Long term liquidity position is reviewed by the Board of Directors and appropriate decisions are taken according to the situation.

Commercial department monitor the company's net liquidity position by monitoring the level of expected cash inflows on trade and other receivables together with expected cash outflows on trade and other payables.

Typically the Company ensures that it has sufficient cash on demand to meet expected operational expenses and payments to trade payables including the servicing of financial obligations, this excludes the potential impact of extreme circumstances that cannot reasonably be predicted, such as natural disasters.

(i) Financing arrangements

The company had access to the following undrawn borrowing facilities at the end of the reporting period:

(₹ in crore)

Particulars	As at 31.03.2020	As at 31.03.2019
Cash credit	228.55	111.00
Short term loans	439.61	166.00
Short term loans interchangeable with non-fund based limits	-	411.00
Total	668.16	688.00

Total fund based borrowing facilities approved up to ₹ 1500 crore (Previous year ₹ 1000 crore) by Board.

(ii) Maturities of financial liabilities

The following are the contractual maturities of financial liabilities, based on contractual cash flows:

31-Mar-20

(₹ in crore)

Contractual	Contractual cash flows					
maturities of financial liabilities	3 months or less	3-12 months	1-2 years	2-5 years	More than 5 years	Total
Financial liabilities						
Finance lease obligations (Refer Note No. 37)	-	-	-	-	0.71	0.71
Rupee loans from banks (including commercial papers)	656.84	175.00	-	-	-	831.84
Trade and other payables	4,396.67	-	-	-	-	4,396.67

31-Mar-19

(₹ in crore)

Contractual maturities	Contractual cash flows					
of financial liabilities	3 months or less	3-12 months	1-2 years		More than 5 years	Total
Financial liabilities						
Finance lease obligations	9.70	31.13	40.71	121.25	457.78	660.57
Rupee loans from banks	312.74	-	-	-	-	312.74
Trade and other payables	2,977.94	-	-	-	-	2,977.94

Market risk

Market risk is the risk that changes in market prices, such as foreign exchange rates and interest rates, will affect the Company's income or the value of its holdings of financial instruments. The objective of market risk management is to manage and control market risk exposures within acceptable parameters, while optimising the return.

The Board of directors is responsible for setting up of policies and procedures to manage market risks of the Company. At present, the company has a Forex Risk Management Policy for hedging of foreign currency risk.

Currency risk

The Company is exposed to foreign currency risk on certain transactions that are denominated in a currency other than entity's functional currency, hence exposure to exchange rate fluctuations arises. The risk is that the functional currency value of cash flows will vary as a result of movements in exchange rates.

The currency profile of financial assets as at the reporting date are as below:

Particulars	31 March 2020	31 March 2019	
Financial assets	USD		
Trade and other receivables (₹ in crore)	47.35	-	

Sensitivity analysis

A strengthening of the Indian Rupee, as indicated below, against the USD at the reporting date would have increased (decreased) equity and profit or loss by the amounts shown below. This analysis is based on foreign currency exchange rate variances that the company considered to be reasonably possible at the end of the reporting period. The analysis is performed on the same basis for previous year as indicated below.

Effect in	Profit o	r loss	Equity (net of tax)		
₹ in crore	Strengthening	Weakening	Strengthening	Weakening	
5% movement in USD					
31-Mar-20	0.25	(0.25)	0.19	(0.19)	
31-Mar-19	-	-	-	-	

The company has certain transactions in foreign currency where exposure is mainly passed on the counter parties, hence, currency profile of the company as on reporting date has been considered on net basis.



Interest rate risk

The Company is exposed to interest rate risk arising mainly on financial lease obligations and financial lease receivables. The Company is exposed to interest rate risk because the cash flows will fluctuate with changes in interest rates.

At the reporting date the interest rate profile of the Company's interest-bearing financial instruments is as follows:

(₹ in crore)

		(1)
Particulars	As at	As at
	31.03.2020	31.03.2019
Financial Assets:		
Finance lease receivables	-	659.86
Total		659.86
Financial Liabilities:		
Finance lease obligations	0.71	660.57
Total	0.71	660.57

The company's risk is minimal since financial lease receivables and payables are almost of equal amounts.

Fair value sensitivity analysis for fixed-rate instruments

The company's fixed rate instruments are carried at amortised cost. They are therefore not subject to interest rate risk, since neither the carrying amount nor the future cash flows will fluctuate because of a change in market interest rates. The detail of fixed rate financial liabilities is as under:-

(₹ in crore)

Particulars	As at 31.03.2020	As at 31.03.2019
Financial Liabilities: Rupee loans from banks	831.84	312.74
(including commercial papers)	031.04	312.74
Total	831.84	312.74

Note No 44. Fair Value Measurements

(a) Financial instruments by category

(₹ in crore)

Particulars	As a	at 31 Marc	h 2020	As at 31 March 2019		
	FVTPL	FVTOCI	Amortised Cost	FVTPL	FVTOCI	Amortised Cost
Financial assets						
Investments						
- Equity instruments	-	195.68	-	-	194.96	-
- Mutual funds	-	-	-	-	-	-
Trade Receivables	-	-	6,787.85	-	-	4,716.97
Cash and cash equivalents	-	-	188.62	-	-	65.45
Other bank balances	-	-	20.34	-	-	29.24
Loans	-	-	0.68	-	-	0.72
Finance lease receivables (Refer Note No. 37)	-	-	-	-	-	659.86
Other financial assets	-	-	10.94	-	-	16.02
Total		195.68	7,008.43		194.96	5,488.26

(₹ in crore)

Particulars	As at 31 March 2020		As a	at 31 Marc	h 2019	
	FVTPL	FVTOCI	Amortised Cost	FVTPL	FVTOCI	Amortised Cost
Financial liabilities						
Rupee loans from banks (including commercial paper)	-	-	831.84	-	-	312.74
Finance lease obligations	-	-	0.71	-	-	660.57
Trade payables	-	-	4,336.60	-	-	2,947.82
Other financial liabilities	-	-	60.07	-	-	30.12
Total			5,229.22			3,951.25

(b) Fair value hierarchy

This section explains the judgements and estimates made in determining the fair values of the financial instruments that are (a) recognised and measured at fair value and (b) measured at amortised cost and for which fair values are disclosed in the financial statements. To provide an indication about the reliability of the inputs used in determining fair value, the company has classified its financial instruments into the three levels prescribed under the accounting standard. An explanation of each level follows underneath the table.

(₹ in crore)

Financial assets and liabilities measured at fair value- recurring fair value measurement As at 31.03.2020	Level 1	Level 2	Level 3	Total
Financial assets:				
Investments in unquoted equity instruments	-	-	195.68	195.68
Investments in mutual funds	-	-	-	-
Total			195.68	195.68

(₹ in crore)

Financial assets and liabilities measured at fair value- recurring fair value measurement As at 31.03.2019	Level 1	Level 2	Level 3	Total
Financial assets:				
Investments in unquoted equity instruments	-	-	194.96	194.96
Investments in mutual funds	-	-	-	-
Total			194.96	194.96

Fair values are categorised into different levels in a fair value hierarchy based on the inputs used in the valuation techniques as follows.

Level 1: Level 1 hierarchy includes financial instruments measured using quoted prices. This includes investments in quoted equity instruments. Quoted equity instruments are valued using quoted prices at stock exchanges.



Level 2: The fair value of financial instruments that are not traded in an active market is determined using valuation techniques which maximise the use of observable market data and rely as little as possible on entity specific estimates. If all significant inputs required to fair value an instrument are observable, the instrument is included in level 2. This level includes mutual funds which are valued using the closing NAV.

Level 3: If one or more of the significant inputs is not based on observable market data, the instrument is included in level 3. This is the case for unquoted equity instruments included in level 3.

There have been no transfers in either direction for the years ended 31 March 2020 and 31 March 2019.

Valuation technique used to determine fair value

Specific valuation techniques used to value financial instruments include:

- the use of quoted market prices
- the fair value of the remaining financial instruments is determined using discounted cash flow/net adjusted asset value/ book value analysis/ NAV.

C) Fair value of financial assets and liabilities measured at amortised

The carrying amounts of trade receivables, cash and cash equivalents, other bank balances, trade payables, other financial liabilities and other financial assets are considered to be the same as their fair values, due to their short-term nature.

The carrying values for finance lease receivables approximates the fair value as these are periodically evaluated based on credit worthiness of customer and allowance for estimated losses is recorded based on this evaluation.

The fair values for lease obligation were calculated based on cash flows discounted using a current discount rate. The carrying amount of finance lease obligations approximate its fair value. They are classified as level 3 fair values in the fair value hierarchy due to the inclusion of unobservable inputs.

For financial assets and liabilities that are measured at fair value, the carrying amounts are equal to the fair values.

Note No.45. Capital Management

For the purpose of the Company's capital management, capital includes issued equity capital, share premium and all other equity reserves attributable to the equity holders of the company. The primary objective of the Company's capital management is to maximise the shareholder value.

The Company manages its capital structure and makes adjustments in light of changes in economic conditions. To maintain or adjust the capital structure, the Company may adjust the dividend payment to shareholders, return capital to shareholders, raise debts or issue new shares.

Note No. 46 Disclosure as required by Schedule V of the SEBI (Listing Obligations and Disclosure Requirements) Regulations, 2015:

A. Loans and advances in the nature of loans:

1. To Subsidiary Companies & Associates : NIL

2. To Firms/companies in which directors are interested : NIL

B. Investment by the loanee (as detailed above) in the shares of PTC : NIL

Note No. 47 Corporate social responsibilities expenses (CSR)

As per Section 135 of the Companies Act, 2013, the Company is required to spend, in every financial year, at least two per cent of the average net profits of

the Company made during the three immediately preceding financial years. The company incurs CSR expenses in accordance with its CSR Policy. The details of CSR expenses for the year are as under:

(₹ in crore)

Par	ticulars	For the year ended 31.03.2020	For the year ended 31.03.2019
A.	Amount required to be spent during the year	7.68	7.24
В.	Amount spent during the year on-		
	- (i) Construction/ acquisition of any asset	-	-
	- (ii) On purposes other than (i) above	7.68	7.24
Tot	al	7.68	7.24
Bal	ance amount		

Amount spent during the year ended 31 March 2020:

(₹ in crore)

Particulars	In cash	Yet to be paid in cash	
- (i) Construction/acquisition of any asset	-	-	-
- (ii) On purposes other than (i) above	7.68	-	7.68

Amount spent during the year ended 31 March 2019:

(₹ in crore)

Particulars	In cash	Yet to be paid in cash	
- (i) Construction/acquisition of any asset	-	-	-
- (ii) On purposes other than (i) above	7.24	-	7.24

Break-up of the CSR expenses under major heads is as under:

(₹ in crore)

Particulars	For the year ended 31.03.2020	year ended
1. Contribution to controlled trust for the purpose of CSR	7.68	7.24
Total	7.68	7.24

Note No. 48: Ind AS 115 Revenue from Contracts with Customers

Disaggregation of revenue

Set out below is the disaggregation of the Company's revenue from contracts with customers:

		(v in crore)
Particulars	For the	For the
	year ended	year ended
	31.03.2020	31.03.2019
Type of goods or service		
Sale of electricity	16,213.98	13,137.11
Revenue from power supply of agency nature	20.97	27.28
Consultancy Services	24.57	15.20
Total Revenue from contracts with	16,259.52	13,179.59
customers		
Geographical markets		



(₹ in crore)

		(V III CIOIC)
Particulars	For the	For the
	year ended	year ended
	31.03.2020	31.03.2019
India	15,720.05	12,282.36
Outside India	539.47	897.23
Total Revenue from contracts with	16,259.52	13,179.59
customers		
Timing of revenue recognition		
Power transferred at a point in time	16,234.95	13,164.39
Services transferred over time	24.57	15.20
Total Revenue from contracts with	16,259.52	13,179.59
customers		

Contract Balances

(₹ in crore)

Particulars	As at	As at
	31.03.2020	31.03.2019
Trade receivables	6,787.85	4,716.97
Contract Liabilities (Advance received from	68.72	53.83
customers)		

Reconciling the amount of revenue recognised in the statement of profit and loss with the contracted price

(₹ in crore)

		(VIII CIOIC)
Particulars	For the	For the
	year ended	year ended
	31.03.2020	31.03.2019
Revenue as per contracted price	16,331.81	13,270.88
Adjustments		
Rebate	72.29	91.29
Revenue from contracts with customers	16,259.52	13,179.59

Performance obligation

Information about the Company's performance obligations are summarised below:

i) Sale of Power

The performance obligation is satisfied upon delivery of power and payment is generally due within 30 to 60 days from delivery. The contract generally provide customers with a right to early payment rebate which give rise to variable consideration subject to constraint.

ii) Rendering of Service

The performance obligation is satisfied over-time and payment is generally due upon completion of stage of service and acceptance of the customer. In some contracts, short-term advances are required before the consultancy is provided.

iii) Transactions identified as of agency nature

There are contracts with customers where the company acts in accordance with timely instruction of the customer and bids at Exchange platform in accordance with the procedures laid down by the Exchange. The performance obligation is satisfied and payment is due upon delivery of power to the customer.

Note No. 49 - Other information

a) The company is engaged in the business of power which in context of Ind AS 108- "Operating Segments", is considered as the operating segment of the company. b) Expenditure in foreign currency (on accrual basis)

(₹ in crore)

Particulars	Year ended 31.03.2020	Year ended 31.03.2019
Travelling	0.02	0.05
Consultancy	1.90	1.71
Business promotion	0.01	0.01
Legal expenses	0.11	-
Total	2.04	1.77

c) Income earned in foreign exchange

(₹ in crore)

Particulars		Year ended 31.03.2019
Sale	486.62	871.67
Total	486.62	871.67

- d) Some of the balances of trade payables, trade receivables and advances are subject to confirmation/ reconciliation. Adjustment, if any will be accounted for on confirmation/ reconciliation of the same, which in the opinion of the management will not have a material impact.
- e) Dividend paid to non- resident shareholders (in foreign currency):

Number of shareholders	1,988	2,190
Number of shares held	3,914,452	93,267,897
Dividend remitted (₹ in crore)	1.57	37.31
Year to which it relates	2019-20	2018-19

- (i) In accordance with the accounting policy, the surcharge recoverable on late/ non-payment of dues by customers is recognized when no significant uncertainty as to measurability or collectability exists. Correspondingly surcharge liabilities on late/ non-payments to the suppliers, in view of the matching concept, is not being recognized in the accounts. The estimated liability in this regard, however is lower than the company's claims from its customers.
 - (ii) During the year, the company has recognized surcharge of ₹ 183.45 crore (previous year, ₹ 139.55 crore) from customers on amounts overdue on sale of power which has been included in "Revenue from operations". Correspondingly surcharge expense of ₹ 23.93 crore (previous year, ₹ 23.11 crore) paid/payable to sundry creditors has been included in "Operating expenses".
- g) The Details of the Employee Stock Options Scheme (ESOP) is given as under:

i) Particulars of scheme

Date of grant	21-Aug-2008, 22-July-2009
Date of board approval	21-Aug-08
Date of shareholders' approval	6-Aug-08
Number of options granted	6,254,023
Method of settlement	Equity
Vesting period	1 to 4 years
Exercise period	5 years from the date of first vesting
Vesting conditions	Employee's continued employment during vesting period (as per clause 10 of the Plan) with the Company
	or group.



ii) Details of vesting:

Vesting period from the grant date	Vesting schedule
On completion of 1st year	15%
On completion of 2 nd year	15%
On completion of 3 rd year	30%
On completion of 4th year	40%

iii) The details of activity under the plan have been summarized below:-

Particualrs	For the year ended 31.03.2020		For the year ended 31.03.2019	
	Number of shares (Nos)	Weighted average exercise price (₹)	Number of shares (Nos)	Weighted average exercise price(₹)
Outstanding at the beginning of the year	21,000	25.73	21,000	25.73
Outstanding at the end of the year	21,000	25.73	21,000	25.73
Exercisable at the end of the year	21,000	25.73	21,000	25.73
Weighted average remaining contractual life (in years)	-	-	-	-

iv) The details of exercise price for stock options outstanding at the end of the year are as given:-

Particulars	As at	As at
	31.03.2020	31.03.2019
Range of exercise prices (₹)	25.73	25.73
Number of options outstanding	21,000	21,000
Weighted average exercise price (₹)	25.73	25.73

- v) Effect of ESOP scheme on profit & loss and financial position:-
 - Effect on profit & loss:-There is no impact on profit or loss in FY 2019-20 as well in FY 2018-19
 - b) Effect on financial position:-

(₹ in crore)

Particulars	As at 31.03.2020	As at 31.03.2019
Liability for employee stock options outstanding as at the year end	0.12	0.12

- vi) Impact on reported profit and earnings per share, if the employee compensation cost would have been computed using the fair value method:- FY 2019-20, Nil (FY 2018-19, Nil)
- vii) Earnings per share (₹)

Particulars		Year ended 31.03.2019
Basic		
- As reported	10.81	8.86
- As pro forma	10.81	8.86

As per our report of even date attached For K G Somani & Co. Chartered Accountants Firm Regn. No. 006591N

Sd/-(Vinod Somani) Partner M.No.085277

Date: June 19, 2020 Place: New Delhi

Sd/-
(Ajit Kumar)
Director
DIN 06518591

Sd/-(Pankaj Goel) Chief Financial Officer

Particulars		Year ended 31.03.2019
Diluted		
- As reported	10.81	8.86
- As pro forma	10.81	8.86

(viii) The fair value of each stock option issued in the year 2009-10 and 2008-09 has been estimated using Black Scholes Options Pricing model after applying the following key assumptions (weighted value):

Particulars	Options granted in the year 2009-10	Options granted in the year 2008-09
Volatility	52.04%	67.53%
Expected dividend	1.47%	1.23%
Risk free rate of interest	6.80%	9.10%
Option life (years)	6	6
The price of underlying share in the market	81.90	81.36
Fair value per option	46.45	66.18

- h) Amount in the financial statements are presented in ₹ crore (upto two decimals) except for per share data and as other-wise stated.
- The figures for the corresponding previous years have been re-grouped/ reclassified, wherever necessary, to make them comparable.
- j) The Company is principally engaged in trading of power which is an essential service as emphasized by the Ministry of Power, Government of India. The COVID 19 disruption has caused a reduction in immediate electricity demand in the month of April 2020. However, in May 2020 demand has shown upward trend and is likely to further improve after the lockdown and associated restrictions are eased.

Due to risk aversive business approach, there will be pressure on rebate income for limited period. However, subsequent to liquidity infusion announced by Govt of India, business is expected to be as usual. Further, CERC vide notification dated April 03, 2020 has reduced the rate of late payment surcharge to 12% p.a. till June 30, 2020 which is likely to result in lower surcharge income for the limited period.

The Company has considered the possible effects that may result from the pandemic relating to COVID-19. Based on current estimates, the Company expects that the carrying amount of its assets does not deteriorate and will be recovered. Management believes that it has taken into account all the known impacts arising from COVID 19 pandemic in the preparation of the financial statements. However, the impact assessment of COVID 19 is a continuing process given the uncertainties associated with its nature and duration. Management will continue to monitor any material changes to future economic conditions and the impact thereof on the Company, if any. The eventual outcome of the impact of Covid-19 pandemic on the Company's business in the subsequent period is highly depend on overall economic conditions as they evolve.

For and on behalf of the Board of Directors

Sd/-(Deepak Amitabh) Chairman & Managing Director DIN 01061535

> Sd/-(Rajiv Maheshwari) Company Secretary



INDEPENDENT AUDITOR'S REPORT

TO THE MEMBERS OF PTC INDIA LIMITED

Report on the Audit of the Consolidated Ind AS Financial Statements Opinion

We have audited the accompanying Consolidated Ind AS financial statements of PTC INDIA LIMITED (hereinafter referred to as the "Holding Company") and its subsidiaries (Holding Company and its subsidiaries together referred to as "the Group") and its associates, which comprise the Consolidated Balance Sheet as at March 31, 2020, and the Consolidated Statement of Profit and Loss (including Other Comprehensive Income), the Consolidated Statement of Changes in Equity and the Consolidated Cash Flows Statement for the year ended on that date, and notes to the Consolidated Ind AS financial statements, including a summary of significant accounting policies (hereinafter referred to as "the Consolidated Ind AS financial statements").

In our opinion and to the best of our information and according to the explanations given to us, the aforesaid Consolidated Ind AS financial statements give the information required by the Companies Act, 2013 (the "Act") in the manner so required and give a true and fair view in conformity with Indian Accounting Standards prescribed under section 133 of the Act read with the Companies (Indian Accounting Standards) Rules, 2015, as amended, ("Ind AS") and other accounting principles generally accepted in India, of the Consolidated state of affairs of the Group as at March 31, 2020, the Consolidated profit, Consolidated total comprehensive income, Consolidated changes in equity and its Consolidated cash flows for the year ended on that date.

Basis for Opinion

We conducted our audit of the Consolidated Ind AS financial statements in accordance with Standards on Auditing (SAs) specified under section 143 (10) of the Act. Our responsibilities under those Standards are further described in the Auditor's Responsibility for the Audit of the Consolidated Ind AS financial statements section of our report. We are independent of the Group in accordance with the Code of Ethics issued by the Institute of Chartered Accountants of India (ICAI) together with the Independence requirements that are relevant to our audit of the Consolidated Ind As financial statements under the provisions of the Act and the Rules made thereunder, and we have fulfilled our other ethical responsibilities in accordance with these requirements and the ICAI's Code of Ethics. We believe that the audit evidence obtained by us is sufficient and appropriate to provide a basis for our audit opinion on the Consolidated Ind AS financial statements.

Emphasis of Matter

We draw your attention to Note 54 (ii) to the financial Statements regarding financing business of the group which explains the uncertainties and the management's assessment of the impact, due to the lock-downs and other restrictions/ conditions related to Covid-19 pandemic situation, on Group's operations relating to financing business, financial performance and Position as at and for the year ended March 31, 2020, including measurement of expected credit loss (ECL) allowance on loans (financial assets) and assessment of liquidity position in context of moratorium granted to the Group's borrowers of financing business with availability of high quality liquid assets and undrawn committed lines from banks/financial institutions to meet its financial obligations in foreseeable future. The extent of COVID-19 impact will depend on future developments, which are highly uncertain.

Our Opinion is not modified in respect of this matter.

Key Audit Matters

Key audit matters are those matters that, in our professional judgment, were of most significance in our audit of the Consolidated Ind AS financial statements of the current period. These matters were addressed in the context of our audit of the Consolidated Ind AS financial statements as a whole, and in forming our opinion thereon, and we do not provide a separate opinion on these matters. We have determined the matters described below to be the key audit matters to be communicated in our report.

Key Audit Matter

Lease Recognition in terms of Ind AS 116 "Leases"

The Group has adopted Ind AS 116 "Leases" in the current year replaces Ind AS 17 "Leases". The application and transition to this accounting standard is complex and is an area of focus in our audit since the Group has a major amount of lease agreement with different contractual terms.

Ind AS 116 introduces a new lease accounting model, wherein lessees are required to recognize a right-of-use (ROU) asset and a lease liability arising from a lease on the balance sheet. The lease liabilities are initially measured discounting future lease payments during the lease term as per the contract/ arrangement. Adoption of the standard involves significant judgements estimates including, determination of the discount rates and the lease term. Additionally, the standard mandates detailed disclosures in respect of transition.

Refer Note No.40 to the consolidated financial statements.

How our audit addressed the matter

Our audit procedures on adoption of Ind AS 116 include:

- Assessed and tested new processes and controls in respect of the lease accounting standard (Ind AS 116).
- Assessed the Group's evaluation on the identification of leases based on the contractual agreements and our knowledge of the business.
- Involved our specialists to evaluate the reasonableness of the discount rates applied in determining the lease liabilities.
- Upon transition as at 1 April 2019:
 - > Evaluated the method of transition and related adjustments.
 - Tested completeness of the lease data by reconciling the Group's operating lease commitments to data used in computing ROU asset and the lease liabilities.
 - Obtained separate report on impact of Ind AS 116 "Leases" from an independent external expert engaged by the holding Company.
- On a statistical sample, we performed the following procedures:
 - ➤ assessed the key terms and conditions of each lease with the underlying lease contracts; and
 - evaluated computation of lease liabilities and challenged the key estimates such as, discount rates and the lease term.
- Assessed and tested the accounting policy, presentation and disclosures relating to Ind AS 116 including, disclosures relating to transition.



Key Audit Matter

Reconciliation and Impairment of trade receivables

System of Reconciliation and the recoverability of trade receivables and the level of provisions for doubtful trade receivable involves significant judgements by management in making appropriate provisions due to customer specific contractual arrangements.

Further, the holding company determines the allowance for credit losses based on historical loss experience adjusted to reflect current and estimated future economic conditions. The holding company considered current and anticipated future economic conditions relating to industries the holding company deals with. In calculating expected credit loss, the holding company has also considered credit reports and other related credit information for its customers to estimate the probability of default in future and has taken into account estimates of possible effect from the pandemic relating to COVID-19.

For detail refer Note No. 12 to Consolidated Ind AS Financial Statements.

How our audit addressed the matter

System of Reconciliation and the recoverability of trade receivables and the level of provisions following procedures:

- We evaluated the Holding Company's credit control procedures and assessed and validated the ageing profile of trade receivables.
- We assessed recoverability on a sample basis by reference to cash received subsequent to year-end, agreement to the terms of the contract in place.
- We reviewed the system of reconciliation followed by the management with the State Electricity Utilities. Such reconciliation statements are signed by holding company and utilities from time to time during every year and same serves the purpose of balance confirmation as well.

Where there were indicators that trade receivables were unlikely to be collected within contractual payment terms, we assessed the adequacy of the allowance for impairment of trade receivables. To do this:

- We assessed the ageing of trade receivables, dispute with customers, the past payment and credit history of the customer.
- We evaluated evidence from the legal and external experts' reports on contentious matters.
- We assessed the profile of trade receivables and the economic environment applicable to these customers.

We considered the historical accuracy of forecasting the allowance for impairment of trade receivables.

Enhancement of functionalities in IT System

The group continues to enhance its IT systems which were significant to our audit.

Holding Company's financial processes are reliant on IT systems with automated processes and controls over the capturing, valuing, and recording of transactions. This is a key part of our audit due to:

 Mix of automated and manual controls and few residual functionalities/ controls are under testing and implementation. Our procedures included but were not limited to:

- Discussing with management, system developer and system auditor the IT environment and consideration of the key financial processes to understand where IT systems were integral to the financial reporting process.
- Testing the design of the key IT controls relating to financial reporting systems of the holding company.

Key Audit Matter

 Some MIS reports are under development and testing through internal and outsourced support arrangements and ultimately authentication by the user.

How our audit addressed the matter

- Perused the report on "SAP Assessment" obtained from an independent external expert engaged by the holding Company. Few suggestions for improvement related to enhancement of functionality/ control communicated during their initial assessment have now been done through automated process/ Manual approval process.
- In response enhancement of functionalities in IT System made during the year, we performed the following:
 - evaluating the design of the controls to ensure they mitigated the relevant financial reporting risks and testing the operation of controls in the periods prior to and post any change/enhancement.
 - tested controls and performed additional substantive procedures of key general ledger account reconciliations.
 - observed that training sessions are also provided to users, to enable full utilization of SAP functionalities.

Expected Credit Losses (ECL) model

Impairment losses determined in accordance with Ind AS 109 Financial Instruments involves considerable judgment and interpretation in its implementation as reported by one of the Subsidiary companies "PTC India Financial Services Ltd.". Key areas with high degree of management estimates and judgement includes:

- a. Loan assets staging criteria
 - Stage 1: Performing assets with low credit risk
 - Stage 2: Under-performing assets with increased credit risk
 - Stage 3: Non-performing assets
- b. Determining the criteria for a significant increase in credit risk (`SICR')
- c. Techniques used to determine the Probability of Default (PD) and Loss Given Default (`LGD')
- d. Assumptions used in the expected credit loss model such as the financial condition of the counterparty, expected future cash flows etc.

Refer Note No. 45 to the consolidated financial statements.

We assessed the appropriateness of the Company's impairment review and provisioning policy by comparing with applicable accounting standards, Ind AS 109, Financial Instruments.

Our audit approach consisted testing of the design and operating effectiveness of the internal controls and substantive testing:

- We evaluated and tested the design and tested the operating effectiveness of Company's controls over the data used to determine the impairment reserve, internal credit quality assessments, external credit ratings and methodology followed for computation of ECL.
- For Expected Credit Losses computed by the management, we performed the following procedures:
 - Assessed the reasonableness of assumptions and judgement made by management on model adoption and parameters selection and compared them with available external evidence where necessary;
 - b. Evaluated and tested on sample basis the appropriateness of staging including determination of significant increase in credit



Key Audit Matter	How our audit addressed the matter	Key Audit Matter	How our audit addressed the matter
Asset Classification and Provisioning in respect of Loan Assets Allowance for impairment losses on loans to customers involves significant judgement by management to determine the timing and amount of the asset to be impaired as reported by one of the Subsidiary Company "PTC India Financial Services Ltd." Refer Note No. 7 to the consolidated financial statements.	c. Examined the key data inputs (valuation of collateral/ security provided against loan, the timing of cash flows and realisations that have experienced a loss event) to the ECL model on a sample basis to assess their accuracy and completeness; d. Performed procedures to obtain comfort on the accuracy of the impairment calculation process through recalculation of the provision charge based on inputs; e. Assessed accuracy and completeness of disclosures made as required by relevant accounting standards. We assessed the appropriateness of the Company's impairment review and provisioning policy by comparing with the RBI prudential norms and applicable accounting standards; Our audit approach consisted testing of the design and operating effectiveness of the internal controls and substantive testing: • We evaluated and tested the design and operating effectiveness of the relevant controls over the impairment assessments and impairment allowance computations for loans and advances to customers. • We tested the management assumptions, estimates and judgements, which could give rise to material misstatement: a. The completeness and timing of recognition of loss events; b. The measurement of provisions	Revenue Recognition Revenue recognition - Interest income on stressed loans assets involves significant management estimates and assumptions in determining both timing and expected realisation from them as reported by one of the Subsidiary Company "PTC India Financial Services Ltd." Refer Note No. 28 to the consolidated financial statements.	e. Performed procedures to obtain comfort on the accuracy of the impairment calculation process through recalculation of the provision charge based on inputs; f. Assessed accuracy and completeness of disclosures made as required by relevant accounting standards We assessed the appropriateness of the Company's revenue recognition policy by comparing with applicable accounting standards and prudential norms laid
			Ensured compliance with RBI regulation
	which is dependent on the valuation of security provided and the collaterals against each loan, the timing of cash flows and realisations; c. We discussed with management and scrutinised the appropriateness of those key assumptions applied in management's impairment assessment, and compared them with available external evidence where necessary. d. The measurement of modelled provisions, which is dependent upon key assumptions relating to probability of default, loss given default and expected future recoveries;	Evaluation of uncertain tax positions for Income taxes The Company has material uncertain tax positions relating to matters under litigation for Income taxes as reported by one of the Subsidiary companies "PTC India Financial Services Ltd.". These matters involve significant management judgement to determine the possible outcome of disputes. Refer Note No. 37 to the consolidated financial statements.	We obtained details of completed income tax assessments during the year ended March 31, 2020 from the management. We involved our internal experts to challenge the management's underlying assumptions in estimating the tax provisions and the possible outcome of the disputes. Our internal experts also considered legal precedence and other rulings in evaluating management's position on these uncertain tax positions



Information Other than the Consolidated Ind AS Financial Statements and Auditor's Report Thereon

The Holding's Board of Directors is responsible for the preparation of the other information. The other information comprises the information included in the Company's annual report, but does not include the Consolidated Ind AS financial statements and our auditor's report thereon.

Our opinion on the Consolidated Ind AS financial statements does not cover the other information and we do not express any form of assurance conclusion thereon.

In connection with our audit of the Consolidated Ind AS financial statements, our responsibility is to read the other information and, in doing so, consider whether the other information is materially inconsistent with the Consolidated Ind AS financial statements or our knowledge obtained during the course of our audit or otherwise appears to be materially misstated.

If, based on the work we have performed, we conclude that there is a material misstatement of this other information, we are required to report that fact. We have nothing to report in this regard.

Responsibilities of Management and Those Charged with Governance for the Consolidated Ind AS Financial Statements

The Holding Company's Board of Directors is responsible for the preparation and presentation of these Consolidated Ind AS financial statements in term of the requirements of the Companies Act, 2013 that give a true and fair view of the Consolidated financial position, Consolidated financial performance including other comprehensive income, Consolidated change in equity and Consolidated cash flows of the Group including its Associates in accordance with the accounting principles generally accepted in India, including the Indian Accounting Standards (Ind AS) specified under section 133 of the Act read with companies (Indian Accounting Standard) Rules, 2015, as amended from time to time

The respective Board of Directors of the companies included in the Group and of its associates entities are responsible for maintenance of adequate accounting records in accordance with the provisions of the Act for safeguarding the assets of the Group and for preventing and detecting frauds and other irregularities; selection and application of appropriate accounting policies; making judgments and estimates that are reasonable and prudent; and the design, implementation and maintenance of adequate internal financial controls, that were operating effectively for ensuring accuracy and completeness of the accounting records, relevant to the preparation and presentation of the financial statements that give a true and fair view and are free from material misstatement, whether due to fraud or error, which have been used for the purpose of preparation of the Consolidated Ind AS financial statements by the Directors of the Holding Company, as aforesaid.

In preparing the Consolidated Ind AS financial statements, the respective Board of Directors of the companies included in the Group and of its associates are responsible for assessing the ability of the Group and of its associates entities to continue as a going concern, disclosing, as applicable, matters related to going concern and using the going concern basis of accounting unless management either intends to liquidate the Group or to cease operations, or has no realistic alternative but to do so.

The respective Board of Directors of the companies included in the Group and of its associates entities are responsible for overseeing the financial reporting process of the Group and of its associates entities.

Auditor's Responsibilities for the Audit of the Consolidated Ind AS Financial Statements

Our objectives are to obtain reasonable assurance about whether the Consolidated Ind AS financial statements as a whole are free from material misstatement, whether due to fraud or error, and to issue an auditor's report that includes our opinion. Reasonable assurance is a high level of assurance, but is not a guarantee that an audit conducted in accordance with SAs will always detect a material misstatement when it exists. Misstatements can arise from

fraud or error and are considered material if, individually or in the aggregate, they could reasonably be expected to influence the economic decisions of users taken on the basis of these Consolidated Ind AS financial statements.

As part of an audit in accordance with SAs, we exercise professional judgment and maintain professional skepticism throughout the audit. We also:

- Identify and assess the risks of material misstatement of the Consolidated Ind AS financial statements, whether due to fraud or error, design and perform audit procedures responsive to those risks, and obtain audit evidence that is sufficient and appropriate to provide a basis for our opinion. The risk of not detecting a material misstatement resulting from fraud is higher than for one resulting from error, as fraud may involve collusion, forgery, intentional omissions, misrepresentations, or the override of internal control.
- Obtain an understanding of internal financial controls relevant to the
 audit in order to design audit procedures that are appropriate in the
 circumstances. Under Section 143(3)(i) of the Act, we are also responsible
 for expressing our opinion on whether the Parent and its associate
 Companies which are Companies incorporated in India, has adequate
 internal financial controls system in place and the operating effectiveness
 of such controls.
- Evaluate the appropriateness of accounting policies used and the reasonableness of accounting estimates and related disclosures made by the management.
- Conclude on the appropriateness of management's use of the going concern basis of accounting and, based on the audit evidence obtained, whether a material uncertainty exists related to events or conditions that may cast significant doubt on the ability of the Group to continue as a going concern. If we conclude that a material uncertainty exists, we are required to draw attention in our auditor's report to the related disclosures in the Consolidated Ind AS financial statements or, if such disclosures are inadequate, to modify our opinion. Our conclusions are based on the audit evidence obtained up to the date of our auditor's report. However, future events or conditions may cause the Group to continue as a going concern.
- Evaluate the overall presentation, structure and content of the Consolidated Ind AS financial statements, including the disclosures, and whether the Consolidated Ind AS financial statements represent the underlying transactions and events in a manner that achieves fair presentation.
- Obtain sufficient appropriate audit evidence regarding the financial information of the entities or business activities within the Group to express an opinion on the Consolidated Ind AS financial statements. We are responsible for the direction, supervision and performance of the audit of the financial statements of such entities included in the Consolidated Ind AS financial statements.

Materiality is the magnitude of misstatements in the Consolidated Ind AS financial statements that, individually or in aggregate, makes it probable that the economic decisions of a reasonably knowledgeable user of the financial statements may be influenced. We consider quantitative materiality and qualitative factors in (i) planning the scope of our audit work and in evaluating the results of our work; and (ii) to evaluate the effect of any identified misstatements in the financial statements.

We communicate with those charged with governance of the Parent regarding, among other matters, the planned scope and timing of the audit and significant audit findings, including any significant deficiencies in internal control that we identify during our audit.

We also provide those charged with governance with a statement that we have complied with relevant ethical requirements regarding independence, and to communicate with them all relationships and other matters that may reasonably be thought to bear on our independence, and where applicable, related safeguards.



From the matters communicated with those charged with governance, we determine those matters that were of most significance in the audit of the Consolidated Ind AS financial statements of the current period and are therefore the key audit matters. We describe these matters in our auditor's report unless law or regulation precludes public disclosure about the matter or when, in extremely rare circumstances, we determine that a matter should not be communicated in our report because the adverse consequences of doing so would reasonably be expected to outweigh the public interest benefits of such communication.

Other Matters

a) We did not audit the financial statements / financial information of 2 subsidiaries, whose financial statements / financial information reflect total assets of Rs.12,276 Crores as at 31st March, 2020 (Previous Year Rs.13,932 Crores), total revenues of Rs.1,635Crores (Previous Year Rs.1,658 Crores) and net cash inflows amounting to Rs.186 Crores (Previous Year net cash outflow of Rs.56 Crores) for the year ended on that date, as considered in the Consolidated Ind AS financial statements.

The consolidated audited financial statement also includes the Group's share of net loss of Rs. 0.04 Crores and total comprehensive loss of Rs. 0.04 Crores for the year ended March 31, 2020, as considered in the consolidated audited financial statement, in respect of 1 associate, whose financial statements / financial information have not been audited by us.

These financial statements / financial information have been audited by other auditors whose reports have been furnished to us by the Management and our opinion on the Consolidated Ind AS financial statements, in so far as it relates to the amounts and disclosures included in respect of these subsidiaries and associates, and our report in terms of sub-section (3) of Section 143 of the Act, in so far as it relates to the aforesaid subsidiaries and associates, is based solely on the reports of the other auditors after considering the requirement of Standard on Auditing (SA 600) on 'Using the work of Another Auditor' including materiality.

b) The Consolidated Ind AS financial statements also include the Group's share of net profit / loss of Rs. Nil for the year ended 31st March, 2020, as considered in the Consolidated Ind AS financial statements, in respect of associates, Krishna Godavari Power Utilities Limited, Varam Bio Energy Private Limited, R S India Global Energy Limited and R S India Wind Energy Private Limited whose financial statements / financial information are not available with the "Group". However, for the purpose of Consolidated Ind AS financial statements/ financial information, the group has fully provided for diminution in value of net investment in these associates. (Also Refer Note 5 to the Consolidated Ind AS financial statements). The group does not have any further obligation over and above the cost of investments, in view of the management there is no impact thereof on these Consolidated Ind AS financial statements.

Our opinion on the Consolidated Ind AS financial statements, and our report on Other Legal and Regulatory Requirements below, is not modified in respect of the above matters (a) with respect to our reliance on the work done and the reports of the other auditors.

Report on Other Legal and Regulatory Requirements

- As required by Section 143(3) of the Act, except for the possible effect of the matter described in "Other matters" paragraph (b) above, we report, to the extent applicable, that:
 - (a) We have sought and obtained all the information and explanations which to the best of our knowledge and belief were necessary for the purposes of our audit of the aforesaid Consolidated Ind AS financial statements.
 - (b) In our opinion, proper books of account as required by law relating

- to preparation of the aforesaid Consolidated Ind AS financial statements have been kept so far as it appears from our examination of those books and the reports of the other auditors.
- (c) The Consolidated Balance Sheet, the Consolidated Statement of Profit and Loss (including other comprehensive income), the Consolidated Cash Flow Statement and Consolidated Statement of Changes in Equity dealt with by this Report are in agreement with the relevant books of account maintained for the purpose of preparation of the Consolidated Ind AS financial statements.
- (d) In our opinion, the aforesaid Consolidated Ind AS financial statements comply with the Accounting Standards specified under Section 133 of the Act read with relevant rules issued there under.
- (e) On the basis of the written representations received from the directors of the Holding Company as on 31st March, 2020 taken on record by the Board of Directors of the Holding Company and the reports of the Statutory Auditors of its subsidiary companies incorporated in India, none of the directors of the Group companies incorporated in India is disqualified as on 31st March, 2020 from being appointed as a director in terms of Section 164(2) of the Act.
- (f) With respect to the adequacy of internal financial controls over financial reporting of the Group and the operating effectiveness of such controls, refer to our separate report in Annexure A.
- (g) With respect to the other matters to be included in the Auditor's Report in accordance with the requirements of section 197(16) of the Act, as amended:
 - In our opinion and to the best of our information and according to the explanations given to us, the remuneration paid by the Holding Company to its directors during the year is in accordance with the provisions of section 197 of the Act.
- (h) With respect to the other matters to be included in the Auditor's Report in accordance with Rule 11 of the Companies (Audit and Auditor's) Rules, 2014, in our opinion and to the best of our information and according to the explanations given to us except for the possible effect of the matter described in "Other matters" paragraph (b) above:
 - The Consolidated Ind AS financial statements disclose the impact of pending litigations on the Consolidated financial position of the Group, and its associates. Refer Note No. 12(c) & 37 to the Consolidated Ind AS financial statements.
 - ii) Provision has been made in the Consolidated Ind AS financial statements, as required under the applicable law or accounting standards, for material foreseeable losses, if any, on long-term contracts including derivative contracts.
 - iii) There has been no delay in transferring amounts, which were required to be transferred, to the Investor Education and Protection Fund by the Holding Company and its subsidiary companies, associate companies incorporated in India.

For K.G. Somani & Co. Chartered Accountants Firm Registration No: 06591N

Place: New Delhi Date: 19th June, 2020 (Vinod Somani) Partner Membership No: 085277 UDIN:20085277AAAAAAG9951



"ANNEXURE A" TO THE INDEPENDENT AUDITOR'S REPORT OF EVEN DATE ON THE CONSOLIDATED IND AS FINANCIAL STATEMENTS OF PTC INDIA LIMITED

Report on the Internal Financial Controls under Clause (i) of Subsection 3 of Section 143 of the Companies Act, 2013 ("the Act")

We have audited the internal financial controls over financial reporting of PTC INDIA LIMITED (hereinafter referred to as "the Holding Company") and its subsidiaries (the Holding Company and its subsidiaries together referred to as "the Group") and its associates as of March 31, 2020 in conjunction with our audit of the Consolidated Ind AS financial statements of the Group and its associates for the year ended on that date. Since the auditor's reports of four associates are not available, we are unable to comment on the adequacy and operating effectiveness of Internal Financial Controls over Financial Reporting under section 143(3) (i) of the Act in respect of these associates.

Management's Responsibility for Internal Financial Controls

The respective Board of Directors of the Holding Company's and its subsidiaries company which are incorporated in India, are responsible for establishing and maintaining internal financial controls based on, "the internal control over financial reporting criteria established by the holding Company and its Subsidiaries Company which are incorporated in India considering the essential components of internal control stated in the Guidance Note on Audit of Internal Financial Controls over Financial Reporting issued by the Institute of Chartered Accountants of India (ICAI)". These responsibilities include the design, implementation and maintenance of adequate internal financial controls that were operating effectively for ensuring the orderly and efficient conduct of its business, including adherence to company's policies, the safeguarding of its assets, the prevention and detection of frauds and errors, the accuracy and completeness of the accounting records, and the timely preparation of reliable financial information, as required under the Companies Act, 2013.

Auditors' Responsibility

Our responsibility is to express an opinion on the Group's internal financial controls over financial reporting based on our audit. We conducted our audit in accordance with the Guidance Note on Audit of Internal Financial Controls Over Financial Reporting (the "Guidance Note") issued by the Institute of Chartered Accountants of India and the Standards on Auditing prescribed under section 143(10) of the Companies Act, 2013, to the extent applicable to an audit of internal financial controls. Those Standards and the Guidance Note require that we comply with ethical requirements and plan and perform the audit to obtain reasonable assurance about whether adequate internal financial controls over financial reporting was established and maintained and if such controls operated effectively in all material respects.

Our audit involves performing procedures to obtain audit evidence about the adequacy of the internal financial controls system over financial reporting and their operating effectiveness. Our audit of internal financial controls over financial reporting included obtaining an understanding of internal financial controls over financial reporting, assessing the risk that a material weakness exists, and testing and evaluating the design and operating effectiveness of internal control based on the assessed risk. The procedures selected depend on the auditor's judgment, including the assessment of the risks of material misstatement of the Consolidated Ind AS financial statements, whether due to fraud or error.

We believe that the audit evidence we have obtained and the audit evidence obtained by the other auditors in terms of their report, is sufficient and appropriate to provide a basis for our audit opinion on the Group's internal financial controls system over financial reporting.

Meaning of Internal Financial Controls Over Financial Reporting

A Holding company's internal financial control over financial reporting is a process designed to provide reasonable assurance regarding the reliability of

financial reporting and the preparation of financial statements for external purposes in accordance with generally accepted accounting principles. A Holding company's internal financial control over financial reporting includes those policies and procedures that (1) pertain to the maintenance of records that, in reasonable detail, accurately and fairly reflect the transactions and dispositions of the assets of the company; (2) provide reasonable assurance that transactions are recorded as necessary to permit preparation of financial statements in accordance with generally accepted accounting principles, and that receipts and expenditures of the Holding company are being made only in accordance with authorizations of management and directors of the company; and (3) provide reasonable assurance regarding prevention or timely detection of unauthorized acquisition, use, or disposition of the Holding company's assets that could have a material effect on the Consolidated Ind AS financial statements.

Inherent Limitations of Internal Financial Controls Over Financial Reporting

Because of the inherent limitations of internal financial controls over financial reporting, including the possibility of collusion or improper management override of controls, material misstatements due to error or fraud may occur and not be detected. Also, projections of any evaluation of the internal financial controls over financial reporting to future periods are subject to the risk that the internal financial control over financial reporting may become inadequate because of changes in conditions, or that the degree of compliance with the policies or procedures may deteriorate.

Opinion

In our opinion, to the best of our information and according to the explanations given to us, the Holding Company and its subsidiaries and associate company, which are companies incorporated in India, subject to the other matter paragraph given below have, in all material respects, an adequate internal financial controls system over financial reporting and such internal financial controls over financial reporting were operating effectively as at 31st March 2020, based on the internal control over financial reporting criteria established by the Holding Company considering the essential components of internal control stated in the Guidance Note on Audit of Internal Financial Controls Over Financial Reporting issued by the Institute of Chartered Accountants of India as it appears from our examination of the books and records of the Holding company and the reports of the other auditors in respect of entities audited by them and representation received from the management for entities un-audited.

Other Matters

Our aforesaid report under Section 143(3)(i) of the Act include the information of the Holding Company, its subsidiaries companies and one associate Company in respect of the adequacy and operating effectiveness of the internal financial controls over financial reporting. It did not contain such information in respect of the four associate companies for which no corresponding reports of the auditor have been obtained.

Our opinion is not modified in respect of the above matter.

For K.G. Somani & Co. Chartered Accountants Firm Registration No: 06591N

(Vinod Somani) Partner Membership No: 085277 UDIN:20085277AAAAAAG9951

Place: New Delhi Date: 19th June, 2020



CONSOLIDATED BALANCE SHEET AS AT MARCH 31, 2020

(₹ in crore)

		T	(₹ in crore)
Particulars	Note No.	As at 31.03.2020	As at 31.03.2019
ASSETS			
Non-current assets			
Property, plant and equipment	2	1,868.12	1,965.89
Right-of-use asset	3	14.82	-
Intangible assets	4	0.83	0.95
Investments in associates	5	12.46	_
Financial assets			
Investments	6	551.36	290.83
Loans	7	9,414.33	11,438.19
Other financial assets	8	21.96	639.34
Deferred tax assets (net)	9	96.96	176.29
Income tax assets (net)	10	329.52	190.40
Other non-current assets	11	44.27	44.64
Total non-current assets		12,354.63	14,746.53
Current assets		12,00 ,100	1,,,,,,,,,,
Financial assets			
Trade receivables	12	7,010.84	4,909.35
Cash and cash equivalents	13	421.02	111.82
Bank balances other than cash and cash equivalents	14	321.66	96.66
Loans	15	0.27	0.31
Other financial assets	16	861.54	1,222.14
Other current assets	17	139.25	191.35
Total current assets	11	8,754.58	6,531.63
TOTAL ASSETS		21,109.21	21,278.16
EQUITY AND LIABILITIES		21,109.21	21,278.10
Equity Equity			
	18	296.01	296.01
Equity share capital	19		
Other equity	19	3,891.44	3,665.92
Total equity attributable to owners of the parent		4,187.45	3,961.93
Non-controlling interests		739.97	723.07
Total equity		4,927.42	4,685.00
Liabilities			
Non-current liabilities			
Financial liabilities			
Borrowings	20	8,484.74	9,233.67
Other financial liabilities	21	92.37	75.23
Provisions	22	12.67	9.51
Total non-current liabilities		8,589.78	9,318.41
Current liabilities			
Financial liabilities			
Borrowings	23	1,604.14	1,970.68
Trade payables	24		
 total outstanding dues of micro enterprises and small enterprises 		0.14	0.14
- total outstanding dues of creditors other than micro enterprises and small		4,360.28	2,953.90
enterprises		4,300.20	2,933.90
Other financial liabilities	25	1,540.18	2,287.00
Other current liabilities	26	86.47	62.80
Provisions	27	0.80	0.23
Total current liabilities		7,592.01	7,274.75
TOTAL EQUITY AND LIABILITIES		21,109.21	21,278.16
	İ	,	,

Significant accounting policies

As per our report of even date attached For K G Somani & Co.

Chartered Accountants Firm Regn. No. 006591N

Sd/-(Vinod Somani) Partner M.No.085277

Place: New Delhi Date: June 19, 2020 For and on behalf of the Board of Directors

1

Sd/-(Ajit Kumar) Director DIN 06518591

Sd/-(Pankaj Goel) Chief Financial Officer Sd/-(Deepak Amitabh) Chairman & Managing Director DIN 01061535

> Sd/-(Rajiv Maheshwari) Company Secretary

The accompanying notes form an integral part of these financial statements.



CONSOLIDATED STATEMENT OF PROFIT AND LOSS FOR THE YEAR ENDED MARCH 31, 2020

			(₹ in crore)	
Particulars	Note No.	For the year ended	For the year ended	
Revenue		31.03.2020	31.03.2019	
Revenue from operations	28	18,100.81	15,155.08	
Other income	29	22.76	130.17	
Total revenue	29		15,285.25	
		18,123.57	15,265,25	
Expenses	20	15 976 67	12 004 02	
Purchases	30	15,876.67	12,804.83	
Operating expenses		45.83	205.24	
Employee benefit expenses	32	58.79	49.93	
Finance costs	33	1,155.29	1,239.95	
Impairment on financial instruments	34	195.71	60.58	
Depreciation and amortization expense	2, 3 & 4	100.47	97.08	
Other expenses	35	100.34	83.44	
Total expenses		17,533.10	14,541.05	
Profit before exceptional items and tax		590.47	744.20	
Exceptional items	36	(1.14)	0.03	
Profit Before Share of Profit/(Loss) of Associates and Tax		589.33	744.23	
Share of Profit (Loss) of Associates		(0.04)	-	
Profit Before Tax		589.29	744.23	
Tax expense				
-Current Tax - Minimum Alternate Tax (MAT)		-	15.96	
-Minimum Alternate TAX credit entitlement		15.96	(15.96)	
-Current Tax - Earlier Year/s		0.03	0.23	
-Current tax		102.51	137.35	
-Deferred tax (net)		64.73	116.90	
Total tax expense		183.23	254.48	
Profit for the year		406.06	489.75	
Other comprehensive income				
Items that will not be reclassified to profit or loss (net of tax)				
Remeasurements of post-employment benefit obligations		(0.59)	(0.71)	
Deferred tax on post-employment benefit obligations		0.19	0.25	
Equity instruments through other comprehensive income		0.72	(44.29)	
Items that will be reclassified to profit or loss		0.12	(11:25)	
Change in cash flow hedge reserve		(3.36)	(2.38)	
Income tax relating to cash flow hedge reserve		1.17	0.83	
Other comprehensive income / (loss) for the year (net of tax)		(1.87)	(46.30)	
Total comprehensive income / (loss) for the year		404.19	443.45	
Profit is attributable to:		707.19	773.73	
Owners of the parent		367.55	425.28	
Non-controlling interests		38.51	64.47	
Other comprehensive income is attributable to:		50.51	04.47	
•		(1.02)	(21 52)	
Owners of the parent		(1.02)	(34.53)	
Non-controlling interests		(0.85)	(11.77)	
Total comprehensive income is attributable to:		266.53	200 55	
Owners of the parent		366.53	390.75	
Non-controlling interests	20	37.66	52.70	
Earnings per equity share (face value of equity share of ₹ 10 each)	38	12.12		
(1) Basic (₹)		12.42	14.37	
(2) Diluted (₹) Significant accounting policies	1	12.42	14.37	

The accompanying notes form an integral part of these financial statements.

As per our report of even date attached

For K G Somani & Co. **Chartered Accountants** Firm Regn. No. 006591N

Sd/-(Vinod Somani) Partner

M.No.M.No.085277

Date: June 19, 2020 Place: New Delhi

For and on behalf of Board of Director

Sd/-(Ajit Kumar) Director DIN 06518591

Sd/-(Pankaj Goel) Chief Financial Officer

(Deepak Amitabh) Chairman & Managing Director DIN 01061535

> (Rajiv Maheshwari) Company Secretary



STATEMENT OF CHANGES IN EQUITY

(A) Equity share capital

(₹ in crore)

Particulars		farch 2020	As at 31 March 2019		
		Amount	No. of Shares	Amount	
Balance at the beginning of the reporting period	296,008,321	296.01	296,008,321	296.01	
Changes in equity share capital during the year	-	-	-	-	
Balance at the end of the reporting period	296,008,321	296.01	296,008,321	296.01	

(B) Other equity

(₹ in crore)

	Attributable to the equity holders of the parent														
							ible to the equ	ity notucis (or the pa		ms of Oth	ner .	Total	Non-	Total
		Reserves & Surplus									hensive i		equity	Total	
		Share	General	Retained	Im-	Statutory	Special	Foreign	Con-	FVOCI	Cash	Re-	attribut-	trolling	
	Securities	option	reserve	earnings	pair-	reserve	reserve (in	currency	tin-	- Equity	Flow	meas-	able to	inter-	
Particulars	premium	out-			ment	(in terms	terms of	monetary	gency	invest-	Hedge	ure-	owners	ests	
	account	stand-			reserve		Section 36(1)	items	reserve	ment	Reserve	ments	of the		
		ing				45-IC of the Reserve	(viii) of the Income tax	transla- tion		reserve		of the net	1		
		account				Bank of	Act, 1961)					defined	1		
						India Act,	1101, 1701)	account				benefit	1		
						1961)						plans			
Balance as at 31 March 2018	1,649.47	0.12	588.47	1,010.37		189.64	193.02	(11.38)	1.05	(197.20)	-	(0.55)	3,423.01	678.54	4,101.55
Profit for the year	-	-	-	425.28	-	-	-	-	-	-	-	-	425.28	64.47	489.75
Other comprehensive income for the year	-	-	-						-	(33.07)	(1.01)	(0.45)	(34.53)	(11.77)	(46.30)
Total comprehensive income for the year		-		425.28	-				-	(33.07)	(1.01)	(0.45)	390.75	52.70	443.45
Transactions with owners in their capacity as owners:															
Add: Remeasurement of post-employment benefit obligation, net of tax	-	-	-	(0.02)		-	-	-	-	-	-	0.02	-	-	-
Cash dividends				(118.40)									(118.40)	(4.50)	(122,90)
Dividend distribution tax (DDT) on cash dividend	+ -		_	(24.34)	-		_		_		_		(24.34)	(0.92)	(25.26)
Less: Transferred to statutory reserve u/s 45-IC of the	-	-	-	, , ,	-	-	-	-	-	-	-	-	(27.57)	(0.92)	(23.20)
Reserve Bank of India Act, 1934	-	-	-	(23.93)	-	23.93	-	-	-	-	-	-	-	-	-
Add/(less): Effect of foreign exchange rate variations during the year (net)	-	-	-	-	-	-	-	(15.93)	-	-	-	-	(15.93)	(8.58)	(24.51)
Add/less: Amortisation for the year		-	-	-	-	-	-	10.83		-	-	-	10.83	5.83	16.66
Transfer to general reserve	-	-	74.89	(74.89)	-	-	-		-	-	-	-	-	-	-
Balance as at 31 March 2019	1,649.47	0.12	663.36	1,194.07	-	213.57	193.02	(16.48)	1.05	(230.27)	(1.01)	(0.98)	3,665.92	723.07	4,389.00
Profit for the year	-	-	-	367.55	-	-	-	-	-	-	-	-	367.55	38.51	406.06
Other comprehensive income for the year	-	-	-						-	0.72	(1.42)	(0.32)	(1.02)	(0.85)	(1.87)
Total comprehensive income for the year		-		367.55	-				-	0.72	(1.42)	(0.32)	366.53	37.66	404.19
Transactions with owners in their capacity as															
owners:															
Add: Remeasurement of post-employment benefit obligation, net of tax	-	-	-	(0.16)	-	-	-	-	-	-	-	0.16	-	-	-
Cash dividends	_	-	-	(118.40)	-	-	-	-	-	-	-	-	(118.40)	(17.99)	(136.39)
Dividend distribution tax (DDT) on cash dividend	-	-	-	(24.33)	-	-	-	-	-	-	-	-	(24.33)	(3.70)	(28.03)
Less: Transferred to statutory reserve u/s 45-IC of the Reserve Bank of India Act, 1934	-	-	-	(14.30)	-	14.30	-	-	-	-	-	-	-	-	-
Transfer to impairment reserve	-	-	-	(37.49)	37.49	-	-	-	-	-	-	-	-	-	-
Add/(less): Effect of foreign exchange rate variations during the year (net)	-	-	-	-	-	-	-	(10.75)	-	-	-	-	(10.75)	(5.79)	(16.54)
Add/less: Amortisation for the year		_		_		_	_	12.47		_		_	12.47	6.72	19.19
Transfer to general reserve	-		96.21	(96.21)		-		12.71	_			-	12.71	0.12	17.17
Balance as at 31 March 2020	1,649.47	0.12		1,270.73	37.49	227.87	193.02	(14.76)	1.05	(229.55)	(2.43)	(1,14)	3,891.44	39,97	4,631.43
Datatice as at 31 Water 2020	1,077.71	0.12	137.31	2,210.13	21.72	221.01	175.02	(17.70)	1.03	(227.55)	(2.73)	(1+17)	5,071.77	37.71	1,001.40

As per our report of even date attached For K G Somani & Co. Chartered Accountants Firm Regn. No. 006591N

(Vinod Somani) Partner M.No.085277

Date: June 19, 2020 Place: New Delhi

For and on behalf of the Board of Directors

Sd/-(Ajit Kumar) Director DIN 06518591

Sd/-(Pankaj Goel) Chief Financial Officer

Sd/-(Deepak Amitabh) Chairman & Managing Director DIN 01061535

> Sd/-(Rajiv Maheshwari) Company Secretary



CONSOLIDATED CASH FLOW STATEMENT FOR THE YEAR ENDED MARCH 31, 2020

		(₹ in crore)
Particulars	For the year ended	For the year ended
Cash flows from operating activities	31.03.2020	31.03.2019
Net profit before tax	589.29	744.23
Adjustments for:	307.27	144.23
Depreciation and amortization expense	100.47	97.08
Bad debts/ advances written off	2.20	0.56
Liabilities no longer required written back	(9.48)	(0.53)
Share in loss / (profit) of associate	0.04	(0.55)
(Profit)/Loss on sale of fixed assets	0.02	(0.08)
Impairment on financial instruments	195.71	60.58
Impairment allowance for doubtful debts / advances	10.98	5.45
Finance costs (Refer Note No. 40)	1,155.29	1,239.95
	1,133.29	
Dividend income	- (1.10)	(1.09)
MTM of derivative instruments	(1.18)	(10.43)
Interest income (Refer Note No. 40)	(7.64)	(125.28)
Rental income	(0.03)	(0.02)
Profit on sale of investments (net)		(0.11)
Operating profit before working capital changes	2,035.67	2,010.31
Adjustments for:		
Loan financing	2,041.23	(968.30)
(Increase)/ Decrease in trade receivables	(2,110.99)	(1,572.74)
Provisions, other current and non-current financial liabilities and other current and non-current liabilities	1,497.44	762.89
Loans, other current and non-current financial assets, other non-current and current assets	71.57	(55.61)
Cash generated from/(used in) operating activities	3,534.92	176.55
Direct taxes paid (net)	(241.40)	(284.45)
Net cash generated/(used) from operating activities (A)	3,293.52	(107.90)
Cash flows from investing activities		
Interest received (Refer Note No. 40)	7.85	124.29
Dividend received	-	1.09
Rent received	0.03	0.02
Purchase of property, plant and equipment and intangible assets (including capital advances)	(2.00)	(2.18)
Sale of property, plant and equipment	0.17	(0.70)
Proceeds from sale of investments/ redemption of security receipts (Net)	(181.08)	0.49
Sale/(Purchase) of investments in associate	(12.50)	-
Finance lease receivables (Refer Note No. 40)	-	28.61
Sale/(Purchase) of investments (net)	-	129.83
Decrease/ (Increase) in bank balances other than cash & cash equivalents	(226.34)	(37.21)
Net cash generated from/ (used in) investing activities (B)	(413.87)	244.24
Cash flows from financing activities		
Proceeds from borrowings (Net)	(1,120.39)	1,441.52
Finance lease obligations (Refer Note No. 40)	-	(28.61)
Finance costs (Refer Note No. 40)	(1,165.69)	(1,218.11)
Proceeds from debt securities (net)	(119.96)	(454.56)
Dividend paid (including dividend tax)	(164.41)	(148.16)
Net cash generated from/(used in) financing activities (C)	(2,570.45)	(407.92)
Net increase/ (decrease) in cash and cash equivalents (A+B+C)	309.20	(271.58)
Cash and cash equivalents (opening balance)	111.82	383.40
Cash and cash equivalents (closing balance)	421.02	111.82



Notes:

1 Cash and cash equivalents include

		(₹ in crore)
	As on	As on
	31.03.2020	31.03.2019
Cash on hand- Staff Imprest	0.02	0.02
Current accounts	247.11	98.79
Deposits (original maturity period upto 3 months)	173.89	13.01
Cash and cash equivalents at the year end	421.02	111.82

- 2. The above consolidated cash flow statement has been prepared under the "Indirect Method" as set out in the Accounting Standard (Ind AS)-7 on Statement of cash flows.
- 3. Figures in bracket indicate cash outflow.

As per our report of even date attached For K G Somani & Co. Chartered Accountants Firm Regn. No. 006591N

Sd/-(Vinod Somani) Partner M.No.085277

Date: June 19, 2020 Place: New Delhi For and on behalf of the Board of Directors

Sd/-(Ajit Kumar) Director DIN 06518591

Sd/-(Pankaj Goel) Chief Financial Officer Sd/-(Deepak Amitabh) Chairman & Managing Director DIN 01061535

> (Rajiv Maheshwari) Company Secretary



NOTES TO THE CONSOLIDATED FINANCIAL STATEMENTS (FOR THE YEAR ENDED 31ST MARCH 2020)

Note No. 1. Group overview and significant accounting policies

1. Group overview

PTC India Limited (the "Company") is a public company domiciled in India and limited by shares (CIN: L40105DL1999PLC099328). The company is incorporated under the provisions of the Companies Act applicable in India. The shares of the Company are publicly traded on the National Stock Exchange of India Limited and BSE Limited. The registered office of the company is located at 2nd Floor, NBCC Tower, 15 Bhikaji Cama Place, New Delhi-110066, India. These consolidated financial statements comprise the Company and its subsidiaries and associates (referred to collectively as the 'Group') for the year ended March 31, 2020.

The subsidiaries and associates considered in the consolidated financial statements are as under:

The consolidated financial statements were authorized for issue in accordance with a resolution of the directors on 19 June, 2020.

2.1 Basis of preparation of consolidated financial statements

(i) Statement of Compliance

The consolidated financial statements have been prepared in accordance with Indian Accounting Standards (Ind AS) notified under section 133 of the Companies act, 2013 read together with Rule 3 of the Companies (Indian Accounting Standards) Rules, 2015 (as amended from time to time) and presentation requirements of Division II of Schedule III to the Companies Act, 2013, (Ind AS compliant Schedule III), to the extent applicable to these Financial Statements have been prepared and presented on a going concern basis and on the accrual basis of accounting.

Sr. No.	Particulars	Relationship	Percen ownershi		Share of Associates Profit / (Loss) included in Consolidated Statement of Profit and Loss Account (₹ in Crore)			
			As on 31.03.2020 31.03.2019		As on 31.03.2020	As on 31.03.2019		
1	PTC India Financial Services Limited (PFSL)	Subsidiary	64.99%	64.99%	NA	NA		
2	PTC Energy Ltd (PEL)	Subsidiary	100%	100%	NA	NA		
3	Pranurja Solutions Limited	Associate	49.02%	-	(0.04)	-		
4	Krishna Godavari Power Utilities Limited*	Associate	49%	49%	-	-		
5	RS India Wind Energy Private Limited (formally known as R.S. India Wind Energy Limited)*	Associate	37%	37%	-	-		
6	Varam Bio Energy Private Limited*	Associate	26%	26% 26%		-		
7	RS India Global Energy Limited*	Associate	48%	48%	-	-		

^{*} Financial statements for the year 2019-20 of these associates were not made available for consolidation.

The Group is principally engaged in trading/ generation of power and providing total financing solutions to the energy value chain which includes investing in equity or extending debt to power projects in generation, transmission, distribution, fuel resources and fuel related infrastructure.

PTC India Limited holds Category I license from Central Electricity Regulatory Commission (CERC), the highest category with permission to trade unlimited volumes and its subsidiary

Its subsidiary PTC India Financial Services Limited ("PFSL") is a registered Non-banking finance company (NBFC) with Reserve Bank of India (RBI) and has been awarded the Infrastructure Finance Company (IFC) status by RBI. PFSL is set up with an objective to provide total financing solutions to the energy value chain which includes investing in equity or extending debt to power projects in generation, transmission, distribution, fuel resources and fuel related infrastructure.

Its subsidiary PTC Energy Limited (PEL)is set up with an objective to develop asset base taking into its sphere the business of generation, supply, distribution, transmission and dealing in all forms of energy including import and export of coal, conversion of coal/ fuels in to electricity, fuel linkages and provide advisory services in energy sector and energy efficiency.

(ii) Basis of Measurement

The consolidated financial statements have been prepared on the historical cost basis except for certain financial assets and liabilities (including derivative instruments) that are measured at fair value (refer accounting policy regarding financial instruments). The methods used to measure fair values are discussed further in notes to financial statements.

Functional and presentation currency

These consolidated financial statements are presented in Indian Rupees (INR), which is the Group's functional currency. All financial information presented in INR has been rounded to the nearest crore (upto two decimals), except as stated otherwise.

Historical cost is generally based on the fair value of the consideration given in exchange for goods and services.

2.2 Significant Accounting Polices

A summary of the significant accounting policies applied in the preparation of the consolidated financial statements are as given below. These accounting policies have been applied consistently to all periods presented in the consolidated financial statements.

1. Basis of Consolidation

The financial statements of Subsidiary Companies and Associates are drawn up to the same reporting date as of the Company for the purpose of consolidation.



Subsidiaries

Subsidiaries are all entities over which the group has control. The group controls an entity when the group is exposed to, or has rights to, variable returns from its involvement with the entity and has the ability to affect those returns through its power to direct the relevant activities of the entity. Subsidiaries are fully consolidated from the date on which control is transferred to the group. They are deconsolidated from the date that control ceases.

The group combines the financial statements of the parent and its subsidiaries line by line adding together like items of assets, liabilities, equity, income and expenses. Intercompany transactions, balances and unrealized gains on transactions between group companies are eliminated. Unrealized losses are also eliminated unless the transaction provides evidence of an impairment of the transferred asset. Accounting policies of subsidiaries have been changed where necessary to ensure consistency with the policies adopted by the group.

Non-controlling interests (NCI) in the results and equity of subsidiaries are shown separately in the consolidated statement of profit and loss, consolidated statement of changes in equity and balance sheet respectively.

When the Group loses control over a subsidiary, it derecognizes the assets and liabilities of the subsidiary, and any related NCI and other components of equity. Any interest retained in the former subsidiary is measured at fair value at the date the control is lost. Any resulting gain or loss is recognised in profit or loss.

Associates

Associates are all entities over which the group has significant influence but not control or joint control. This is generally the case where the group holds between 20% and 50% of the voting rights. Investments in associates are accounted for using the equity method of accounting (see below), after initially being recognised at cost.

Equity Method

Under the equity method of accounting, the investments are initially recognised at cost and adjusted thereafter to recognise the group's share of the post-acquisition profits or losses of the investee in profit and loss, and the group's share of other comprehensive income of the investee in other comprehensive income. Dividends received or receivable from associates are recognised as a reduction in the carrying amount of the investment.

When the group's share of losses in an equity-accounted investment equals or exceeds its interest in the entity, including any other unsecured long-term receivables, the group does not recognise further losses, unless it has incurred obligations or made payments on behalf of the other entity.

Unrealized gains on transactions between the group and its associates are eliminated to the extent of the group's interest in these entities. Unrealized losses are also eliminated unless the transaction provides evidence of an impairment of the asset transferred. Accounting policies of equity accounted investees have been changed where necessary to ensure consistency with the policies adopted by the group.

The carrying amount of equity accounted investments is tested for impairment in accordance with the policy of impairment.

When the group ceases to equity account for an investment because of a loss of significant influence, any retained interest in the entity is remeasured to its fair value with the change in carrying amount recognised in profit or loss. In addition, any amounts previously recognised in other comprehensive income in respect of that entity are accounted for as if the group had directly disposed of the related assets or liabilities. This may mean that amounts previously recognised in other comprehensive income are reclassified to profit or loss.

If the ownership interest in an associate is reduced but significant influence is retained, only a proportionate share of the amounts previously recognised in other comprehensive income are reclassified to profit or loss where appropriate.

2. Current versus non-current classification.

The Group presents assets and liabilities in the balance sheet based on current/non-current classification. An asset as current when it is:

- Expected to be realized or intended to sold or consumed in normal operating cycle
- Held primarily for the purpose of trading
- Expected to be realized within twelve months after the reporting period, or
- Cash or cash equivalent unless restricted from being exchanged or used to settle a liability for at least twelve months after the reporting period

All other assets are classified as non-current.

A liability is current when:

- It is expected to be settled in normal operating cycle
- It is held primarily for the purpose of trading
- It is due to be settled within twelve months after the reporting period, or
- There is no unconditional right to defer the settlement of the liability for at least twelve months after the reporting period

The Group classifies all other liabilities as non-current.

Deferred tax assets and liabilities are classified as non-current assets and liabilities.

Operating Cycle

Based on the nature of products / activities of the Group and the normal time between acquisition of assets and their realization in cash or cash equivalents, the Group has determined its operating cycle as 12 months for the purpose of classification of its assets and liabilities as current and non-current.

3. Foreign Currency

Transactions in foreign currencies are initially recorded by the Group at its functional currency spot rates at the date the transaction first qualifies for recognition.

The rate that approximates the actual rate at the date of the transaction or the monthly average rate is used for all transactions.

Monetary assets and liabilities denominated in foreign currencies are translated at the functional currency spot rates of exchange at the reporting date.

Exchange differences arising on settlement or translation of monetary items are recognised in profit or loss with the exception of long term foreign currency monetary items (except derivative financial instruments) existing on 1 April 2015, the Group has carried forward its policy under Previous GAAP to amortize the exchange differences arising on settlement/restatement on settlement/over the maturity period thereof.

Non-monetary items that are measured in terms of historical cost in a foreign currency are translated using the exchange rate at the date of



the transaction. Non-monetary items measured at fair value in a foreign currency are translated using the exchange rates at the date when the fair value is determined. The gain or loss arising on translation of non-monetary items measured at fair value is treated in line with the recognition of the gain or loss on the change in fair value of such items (i.e., translation differences on items whose fair value gain or loss is recognised in OCI or profit or loss are also recognised in OCI or profit or loss, respectively).

Foreign exchange differences regarded as an adjustment to borrowing costs are presented in the statement of profit and loss, within finance costs. All other foreign exchange gains and losses are presented in the statement of profit and loss on a net basis within other gains/(losses).

4. Taxes

Income tax expense represents the sum of the tax currently payable and deferred tax.

Current income tax

Current income tax assets and liabilities are measured at the amount expected to be recovered from or paid to the taxation authorities. The tax rates and tax laws used to compute the amount are those that are enacted or substantively enacted, at the reporting date.

Current income tax is recognised in profit or loss, except to the extent that it relates to items recognised in other comprehensive income or directly in equity. In this case, the tax is also recognised in other comprehensive income or directly in equity, respectively.

Management periodically evaluates positions taken in the tax returns with respect to situations in which applicable tax regulations are subject to interpretation and establishes provisions where appropriate.

Deferred tax

Deferred tax is provided using the balance sheet method on temporary differences between the tax bases of assets and liabilities and their carrying amounts for financial reporting purposes at the reporting date.

Deferred tax assets are recognized for all deductible temporary differences, the carry forward of unused tax credits and any unused tax losses. Deferred tax assets are recognized to the extent that it is probable that taxable profit will be available against which the deductible temporary differences, and the carry forward of unused tax credits and unused tax losses can be utilized.

The carrying amount of deferred tax assets is reviewed at each reporting date and reduced to the extent that it is no longer probable that sufficient taxable profit will be available to allow all or part of the deferred tax asset to be utilized.

Unrecognized deferred tax assets are re-assessed at each reporting period date and are recognized to the extent that it has become probable that future taxable profits will allow the deferred tax asset to be recovered.

Deferred tax assets and liabilities are measured at the tax rates that are expected to apply in the year when the asset is realized or the liability is settled, based on tax rates (and tax laws) that have been enacted or substantively enacted at the reporting date.

Current income tax and deferred tax are recognised in profit or loss, except to the extent that it relates to items recognised in other comprehensive income or directly in equity. In this case, the tax is also recognised in other comprehensive income or directly in equity, respectively.

Deferred tax assets and deferred tax liabilities are offset if a legally enforceable right exists to set off current tax assets against current tax liabilities and the deferred taxes relate to the same taxable entity and the same taxation authority.

Deferred tax liabilities are not recognised for temporary differences between the carrying amount and tax bases of investments in subsidiaries and interest in associates where the group is able to control the timing of the reversal of the temporary differences and it is probable that the differences will not reverse in the foreseeable future.

Deferred tax assets are not recognised for temporary differences between the carrying amount and tax bases of investments in subsidiaries and interest in associates where it is not probable that the differences will reverse in the foreseeable future and taxable profit will not be available against which the temporary difference can be utilised.

Additional income taxes that arise from the distribution of dividends are recognized at the same time that the liability to pay the related dividend is recognized.

5. Intangible assets

Intangible assets acquired separately are measured on initial recognition at cost. Following initial recognition, intangible assets are carried at cost less any accumulated amortization and accumulated impairment losses.

Intangible Assets are recognized when it is probable that the future economic benefits that are attributable to the asset will flow to the Group and cost of the asset can be measured reliably.

The useful lives of intangible assets are assessed as either finite or indefinite.

Intangible assets with finite lives are amortized over the useful economic life and assessed for impairment whenever there is an indication that the intangible asset may be impaired. The amortization period and the amortization method for an intangible asset with a finite useful life are reviewed at least at the end of each reporting period. Changes in the expected useful life or the expected pattern of consumption of future economic benefits embodied in the asset are considered to modify the amortization period or method, as appropriate, and are treated as changes in accounting estimates. The amortization expense on intangible assets with finite lives is recognised in the statement of profit and loss unless such expenditure forms part of carrying value of another asset.

The Group amortizes cost of computer software over their estimated useful lives of 3 to 5 years using Straight-line method.

An intangible asset is derecognized when no future economic benefits are expected from their use or upon their disposal. Gains or losses arising from derecognition of an intangible asset are measured as the difference between the net disposal proceeds and the carrying amount of the asset and are recognised in the statement of profit or loss when the asset is derecognized.

6. Borrowing costs

Borrowing costs that are directly attributable to the acquisition, construction or production of a qualifying asset are capitalized as part of the cost of that asset. Other borrowing costs are recognized as expenses in the period in which they are incurred. To the extent the Group borrows funds generally and uses them for the purpose of obtaining a qualifying asset, the Group determines the amount of borrowings costs eligible for capitalization by applying a capitalization rate to the expenditure incurred on such asset. The capitalization rate is determined based on the weighted average of borrowing costs applicable to the borrowings of the Group which are outstanding during the period, other than borrowings made specifically towards purchase of the qualifying asset. The amount of borrowing costs that the Group capitalizes during a period does not exceed the amount of borrowing costs incurred during that period.

7. Leases

The Group assesses at contract inception whether a contract is, or contains, a lease. That is, if the contract conveys the right to control the use of an identified asset for a period of time in exchange for consideration.



Group as a lessee

The Group applies a single recognition and measurement approach for all leases, except for short-term leases and leases of low-value assets. The Group recognizes lease liabilities to make lease payments and right-of-use assets representing the right to use the underlying assets.

i) Right-of-use assets

The Group recognizes right-of-use assets at the commencement date of the lease (i.e., the date the underlying asset is available for use). Right-of-use assets are measured at cost, less any accumulated depreciation and impairment losses, and adjusted for any remeasurement of lease liabilities. The cost of right-of-use assets includes the amount of lease liabilities recognised, initial direct costs incurred, and lease payments made at or before the commencement date less any lease incentives received. Right-of-use assets are depreciated on a straight-line basis over the shorter of the lease term and the estimated useful lives of the assets, as follows:

Land- 89 years

If ownership of the leased asset transfers to the Group at the end of the lease term or the cost reflects the exercise of a purchase option, depreciation is calculated using the estimated useful life of the asset. The right-of-use assets are also subject to impairment.

ii) Lease liabilities

At the commencement date of the lease, the Group recognizes lease liabilities measured at the present value of lease payments to be made over the lease term. The lease payments include fixed payments (including in substance fixed payments) less any lease incentives receivable, variable lease payments that depend on an index or a rate, and amounts expected to be paid under residual value guarantees. The lease payments also include the exercise price of a purchase option reasonably certain to be exercised by the Group and payments of penalties for terminating the lease, if the lease term reflects the Group exercising the option to terminate. Variable lease payments that do not depend on an index or a rate are recognised as expenses in the period in which the event or condition that triggers the payment occurs.

In calculating the present value of lease payments, the Group uses its incremental borrowing rate at the lease commencement date because the interest rate implicit in the lease is not readily determinable. After the commencement date, the amount of lease liabilities is increased to reflect the accretion of interest and reduced for the lease payments made. In addition, the carrying amount of lease liabilities is re-measured if there is a modification, a change in the lease term, a change in the lease payments (e.g., changes to future payments resulting from a change in an index or rate used to determine such lease payments) or a change in the assessment of an option to purchase the underlying asset.

The Group's lease liabilities are included in Interest-bearing loans and borrowings.

iii) Short-term leases and leases of low-value assets

The Group applies the short-term lease recognition exemption to its short-term leases contracts (i.e., those leases that have a lease term of 12 months or less from the commencement date and do not contain a purchase option). It also applies the lease of low-value assets recognition exemption to leases that are considered to be low value. Lease payments on short-term leases and leases of low-value assets are recognised as expense over the lease term.

8. Impairment of assets other than goodwill

Loan assets

The Group follows a 'three-stage' model for impairment based on changes in credit quality since initial recognition as summarized below:

- Stage 1 includes loan assets that have not had a significant increase in credit risk since initial recognition or that has low credit risk at the reporting date.
- Stage 2 includes loan assets that have had a significant increase in credit risk since initial recognition but that does not have objective evidence of impairment.
- Stage 3 includes loan assets that have objective evidence of impairment at the reporting date.

The Expected Credit Loss (ECL) is measured at 12-month ECL for Stage 1 loan assets and at lifetime ECL for Stage 2 and Stage 3 loan assets. ECL is the product of the Probability of Default, Exposure at Default and Loss Given Default, defined as follows:

Probability of Default (PD) - The PD represents the likelihood of a borrower defaulting on its financial obligation (as per "Definition of default and credit-impaired" above), either over the next 12 months (12 months PD), or over the remaining lifetime (Lifetime PD) of the obligation.

Loss Given Default (LGD) – LGD represents the Group's expectation of the extent of loss on a defaulted exposure. LGD varies by type of counterparty, type and preference of claim and availability of collateral or other credit support.

Exposure at Default (EAD) – EAD is based on the amounts the Group expects to be owed at the time of default. For a revolving commitment, the Group includes the current drawn balance plus any further amount that is expected to be drawn up to the current contractual limit by the time of default, should it occur.

Forward-looking economic information (including management overlay) is included in determining the 12-month and lifetime PD, EAD and LGD. The assumptions underlying the expected credit loss are monitored and reviewed on an ongoing basis.

The Group considers various factors while considering the recoverability of credit impaired advances. These include nature and value of assets, different resolution channels, interest of potential buyers etc. Considering the typical nature of advances given by the Group, there is significant uncertainty and variability in timing of resolution of these advances. In reference to RBI's prudential norms, the Group does not recognize interest income on these advances on a conservative basis, and the provisioning is considered using current estimate of realization.

Other than loan assets

At the end of each reporting period, the Group reviews the carrying amounts of its assets (including investments in subsidiaries and associates) to determine whether there is any indication that those assets have suffered an impairment loss. If any such indication exists, the recoverable amount of the asset is estimated in order to determine the extent of the impairment loss (if any). When it is not possible to estimate the recoverable amount of an individual asset, the Group estimates the recoverable amount of the cash-generating unit to which the asset belongs.

Recoverable amount is the higher of fair value less costs of disposal and value in use. In assessing value in use, the estimated future cash flows are discounted to their present value using a pre-tax discount rate that reflects current market assessments of the time value of money and the risks specific to the asset for which the estimates of future cash flows have not been adjusted. For the purpose of impairment testing, assets that cannot be tested individually are grouped together into the smallest group of assets that generates cash inflows from continuing use that are largely



independent of the cash inflows of other assets or groups of assets (the "cash-generating unit", or "CGU").

If the recoverable amount of an asset (or cash-generating unit) is estimated to be less than its carrying amount, the carrying amount of the asset (or cash-generating unit) is reduced to its recoverable amount. An impairment loss is recognized immediately in profit or loss.

When an impairment loss subsequently reverses, the carrying amount of the asset (or a cash-generating unit) is increased to the revised estimate of its recoverable amount, but so that the increased carrying amount does not exceed the carrying amount that would have been determined had no impairment loss been recognized for the asset (or cash-generating unit) in prior years. A reversal of an impairment loss is recognized immediately in profit or loss.

9. Equity investment in associates

Investments representing equity interest in associates are accounted for at cost in accordance with Ind AS 27 Separate Financial Statements.

10. Provisions

Provisions are recognized when the Group has a present obligation (legal or constructive) as a result of a past event, it is probable that outflow of economic benefits will be required to settle the obligation, and a reliable estimate can be made of the amount of the obligation.

If the effect of the time value of money is material, provisions are discounted using a current pre-tax rate that reflects, when appropriate, the risks specific to the liability. When discounting is used, the increase in the provision due to the passage of time is recognized as a finance cost.

The amount recognized as a provision is the best estimate of the consideration required to settle the present obligation at reporting date, taking into account the risks and uncertainties surrounding the obligation.

When some or all of the economic benefits required to settle a provision are expected to be recovered from a third party, a receivable is recognized as an asset if it is virtually certain that reimbursement will be received and the amount of the receivable can be measured reliably. The expense relating to a provision is presented net of any reimbursement in the statement of profit and loss.

11. Contingent liabilities and contingent assets

Contingent Liability

Contingent liability is a possible obligation that arises from past events and whose existence will be confirmed only by the occurrence or non-occurrence of one or more uncertain future events not wholly within the control of the Group or a present obligation that arises from past events but is not recognised because

- i) it is not probable that an outflow of resources embodying economic benefits will be required to settle the obligation; or
- ii) the amount of the obligation cannot be measured with sufficient reliability.

Contingent liabilities are disclosed on the basis of judgment of the management/independent experts. These are reviewed at each balance sheet date and are adjusted to reflect the current management estimate.

A contingent liability is not recognized but disclosed as per requirements of Ind (AS) 37. The related asset is recognized when the realization of income becomes virtually certain.

Contingent Asset

A contingent asset is a possible asset that arises from past events and whose existence will be confirmed only by the occurrence or non-occurrence of one or more uncertain future events not wholly within the control of the entity.

12. Employee Benefits

Defined contribution plans

A defined contribution plan is a post-employment benefit plan under which an entity pays fixed contributions into separate entities and will have no legal or constructive obligation to pay further amounts. Obligations for contributions to defined contribution plans are recognized as an employee benefits expense in profit or loss in the period during which services are rendered by employees. Prepaid contributions are recognized as an asset to the extent that a cash refund or a reduction in future payments is available. Contributions to a defined contribution plan that are due after more than 12 months after the end of the period in which the employees render the service are discounted to their present value.

The Group pays fixed contribution to Employees' Provident Fund. The contributions to the fund for the year are recognized as expense and are charged to the profit or loss. The Group's only obligation is to pay a fixed amount with no obligation to pay further contributions if the fund does not hold sufficient assets to pay all employee benefits.

Defined benefit plans

A defined benefit plan is a post-employment benefit plan other than a defined contribution plan. The Group's liability towards gratuity and post-retirement medical facility. The gratuity is funded by the Group and is managed by separate trust PTC India Gratuity Trust. The Group has Post-Retirement Medical Scheme (PRMS), under which eligible retired employee and the spouse are provided medical facilities and avail treatment as out-patient / in-patient subject to a ceiling fixed by the Group.

The Group's net obligation in respect of defined benefit plans is calculated separately for each plan by estimating the amount of future benefit that employees have earned in return for their service in the current and prior periods; that benefit is discounted to determine its present value. Any unrecognized past service costs is recognised and the fair value of any plan assets is deducted. The discount rate is based on the prevailing market yields of Indian government securities as at the reporting date that have maturity dates approximating the terms of the Group's obligations and that are denominated in the same currency in which the benefits are expected to be paid.

The calculation is performed annually by a qualified actuary using the projected unit credit method. When the calculation results in a benefit to the Group, the recognized asset is limited to the total of any unrecognized past service costs and the present value of economic benefits available in the form of any future refunds from the plan or reductions in future contributions to the plan. An economic benefit is available to the Group if it is realizable during the life of the plan, or on settlement of the plan liabilities. Any actuarial gains or losses are recognized in OCI in the period in which they arise.

Other long-term employee benefits

Benefits under the Group's leave encashment constitute other long term employee benefits.

The Group's obligation in respect of leave encashment is the amount of future benefit that employees have earned in return for their service in the current and prior periods; that benefit is discounted to determine its present value. The discount rate is based on the prevailing market yields of Indian government securities as at the reporting date that have maturity dates approximating the terms of the Group's obligations. The calculation is performed using the projected unit credit method. Any actuarial gains or losses are recognized in profit or loss in the period in which they arise.

Short-term benefits

Short term employee benefits are that are expected to be settled wholly before twelve months after the end of the reporting periods in which the employee rendered the related services.



Short-term employee benefit obligations are measured on an undiscounted basis and are expensed as the related service is provided.

A liability is recognized for the amount expected to be paid under performance related pay if the Group has a present legal or constructive obligation to pay this amount as a result of past service provided by the employee and the obligation can be estimated reliably.

Liability in respect of gratuity, leave encashment and provident fund of employees on deputation with the Group are accounted for on the basis of terms and conditions of deputation of the parent organisations.

13. Financial Instruments

Financial assets and financial liabilities are recognized when a Group entity becomes a party to the contractual provisions of the instruments.

Financial assets and financial liabilities are initially measured at fair value except trade receivables and trade payable which are initially measured at transaction price.

Transaction costs that are directly attributable to the acquisition or issue of financial assets and financial liabilities (other than financial assets and financial liabilities at fair value through profit or loss) are added to or deducted from the fair value of the financial assets or financial liabilities, as appropriate, on initial recognition. Transaction costs directly attributable to the acquisition of financial assets or financial liabilities at fair value through profit or loss are recognized immediately in profit or loss.

Financial Assets

Initial recognition and measurement

All financial assets are recognised initially at fair value plus, in the case of financial assets not recorded at fair value through profit or loss, transaction costs that are attributable to the acquisition of the financial asset.

Purchases or sales of financial assets that require delivery of assets within a time frame established by regulation or convention in the market place (regular way trades) are recognised on the trade date, i.e., the date that the Group commits to purchase or sell the asset.

Subsequent measurement

For purposes of subsequent measurement, financial assets are classified asunder:-

- a) Debt instruments at amortized cost
- Debt instruments and equity instruments at fair value through profit or loss (FVTPL)
- c) Equity instruments measured at fair value through other comprehensive income (FVTOCI) $\,$

Debt instruments at amortized cost

A debt instrument is measured at the amortized cost if both the following conditions are met:

- The asset is held within a business model whose objective is to hold assets for collecting contractual cash flows, and
- Contractual terms of the asset give rise on specified dates to cash flows that are solely payments of principal and interest (SPPI) on the principal amount outstanding.

After initial measurement, such financial assets are subsequently measured at amortized cost using the effective interest rate (EIR) method. Amortized cost is calculated by taking into account any discount or premium on acquisition and fees or costs that are an integral part of the EIR. The EIR amortization is included in finance income in the profit or loss. The losses arising from impairment are recognized in the profit or loss. This category generally applies to trade and other receivables.

Effective interest method

The effective interest method is a method of calculating the amortised cost of a debt instrument and of allocating interest income over the relevant period. The effective interest rate is the rate that exactly discounts estimated future cash receipts (including all fees and points paid or received that form an integral part of the effective interest rate, transaction costs and other premiums or discounts) through the expected life of the debt instrument, or, where appropriate, a shorter period, to the net carrying amount on initial recognition.

Income is recognised on an effective interest basis for debt instruments other than those financial assets classified as at FVTPL. Interest income is recognised in profit or loss and is included in the "Other income" line item.

Debt Instruments at FVTOCI

- Debt instruments that meet the following conditions are subsequently
 measured at fair value through other comprehensive income
 ("FVTOCI") (except for debt instruments that are designated as at
 fair value through profit or loss on initial recognition):
 - the asset is held within a business model whose objective is achieved both by collecting contractual cash flows and selling financial assets; and
 - the contractual terms of the instrument give rise on specified dates to cash flows that are solely payments of principal and interest on the principal amount outstanding.

Interest income is recognised in profit or loss for FVTOCI debt instruments.

Debt Instruments at FVTPL

FVTPL is a residual category for debt instruments. Any debt instrument, which does not meet the criteria for categorization as at amortized cost or as FVTOCI, is classified as at FVTPL.

In addition, the Group may elect to classify a debt instrument, which otherwise meets amortized cost or FVTOCI criteria, as at FVTPL. However, such election is allowed only if doing so reduces or eliminates a measurement or recognition inconsistency (referred to as 'accounting mismatch').

Debt instruments included within the FVTPL category are measured at fair value with all changes recognized in the P&L.

Equity Investments at FVTPL or FVTOCI

All equity investments in scope of Ind-AS 109 are measured at fair value. Equity instruments which are held for trading are classified as at FVTPL. For all other equity instruments, the Group decides to classify the same either as at FVTOCI or FVTPL. The Group makes such election on an instrument-by-instrument basis. The classification is made on initial recognition and is irrevocable.

If the Group decides to classify an equity instrument as at FVTOCI, then all fair value changes on the instrument, excluding dividends, are recognized in the OCI. There is no recycling of the amounts from OCI to P&L, even on sale of Investment. However, the Group may transfer the cumulative gain or loss within equity.

Equity instruments included within the FVTPL category are measured at fair value with all changes recognized in the P&L.

Derecognition

A financial asset (or, where applicable, a part of a financial asset or part of a group of similar financial assets) is primarily derecognized when:

a) The rights to receive cash flows from the asset have expired, or



b) The Group has transferred its rights to receive cash flows from the asset or has assumed an obligation to pay the received cash flows in full without material delay to a third party under a 'pass-through arrangement; and either (i) the Group has transferred substantially all the risks and rewards of the asset, or (ii) the Group has neither transferred nor retained substantially all the risks and rewards of the asset, but has transferred control of the asset

When the Group has transferred its rights to receive cash-flows from an asset or has entered into a pass-through arrangement, it evaluates if and to what extent it has retained the risks and rewards of ownership. When it has neither transferred nor retained substantially all of the risks and rewards of the asset, nor transferred control of the asset, the Group continues to recognise the transferred asset to the extent of the Group's continuing involvement. In that case, the Group also recognizes an associated liability. The transferred asset and the associated liability are measured on a basis that reflects the rights and obligations that the Group has retained.

Continuing involvement that takes the form of a guarantee over the transferred asset is measured at the lower of the original carrying amount of the asset and the maximum amount of consideration that the Group could be required to repay.

Impairment of financial assets

In accordance with Ind AS 109, the Group applies expected credit loss (ECL) model for measurement and recognition of impairment loss on the following financial assets and credit risk exposure-

- Financial assets that are debt instruments, and are measured at amortized cost e.g., loans, debt securities, deposits, trade receivables and bank balance
- Financial assets that are debt instruments and are measured as at EVTOCI
- Financial guarantee contracts which are not measured as at FVTPL

The Group follows 'simplified approach' for recognition of impairment loss allowance on:

- Trade receivables, and/or any contractual right to receive cash or another financial asset that result from transactions that are within the scope of Ind AS 115
- All lease receivables resulting from transactions within the scope of Ind AS 116

The application of simplified approach does not require the Group to track changes in credit risk. Rather, it recognizes impairment loss allowance based on lifetime ECLs at each reporting date, right from its initial recognition.

For recognition of impairment loss on other financial assets and Credit risk exposure, the Group determines that whether there has been a significant increase in the credit risk since initial recognition. If credit risk has not increased significantly, 12-month ECL is used to provide for impairment loss. However, if credit risk has increased significantly, lifetime ECL is used. If, in a subsequent period, credit quality of the instrument improves such that there is no longer a significant increase in credit risk since initial recognition, then the entity reverts to recognizing impairment loss allowance based on 12-month ECL.

ECL impairment loss allowance (or reversal) recognized during the period is recognized as income/expense in the statement of profit and loss (P&L). This amount is reflected in a separate line in the P&L as an impairment gain or loss.

Provision created as per RBI Prudential Norms is higher than the provision as per expected credit loss model and as per the requirement of the prudential norms the same has been accounted for and disclosed in the notes to the consolidated financial statements.

The balance sheet presentation for various financial instruments is described below:

Financial assets measured as at amortized cost, contract assets and lease held receivables: ECL is presented as an allowance, i.e., as an integral part of the measurement of those assets in the balance sheet. The allowance reduces the net carrying amount. Until the asset meets write-off criteria, the Group does not reduce impairment allowance from the gross carrying amount.

For assessing increase in credit risk and impairment loss, the Group combines financial instruments on the basis of shared credit risk characteristics with the objective of facilitating an analysis that is designed to enable significant increases in credit risk to be identified on a timely basis.

Financial liabilities and equity instruments

Classification as debt or equity

Debt and equity instruments issued by Group are classified as either financial liabilities or as equity in accordance with the substance of the contractual arrangements and the definitions of a financial liability and an equity instrument.

Equity instruments

An equity instrument is any contract that evidences a residual interest in the assets of an entity after deducting all of its liabilities.

Initial recognition and measurement

Financial liabilities are classified, at initial recognition, as financial liabilities at fair value through profit or loss, loans and borrowings or payables, as appropriate.

All financial liabilities are recognised initially at fair value and, in the case of loans and borrowings and payables, net of directly attributable transaction costs.

The Group's financial liabilities include trade and other payables, loans and borrowings including bank overdrafts and financial guarantee contracts.

Subsequent measurement

The measurement of financial liabilities depends on their classification, as described below:

Financial liabilities at amortized cost

After initial recognition, Interest-bearing loans and borrowings are subsequently measured at amortized cost using the EIR method. Gains and losses are recognised in profit or loss when the liabilities are derecognized as well as through the EIR amortization process.

Amortized cost is calculated by taking into account any discount or premium on acquisition and fees or costs that are an integral part of the EIR. The EIR amortization is included as finance costs in the statement of profit and loss.

Financial guarantee contracts

Financial guarantee contracts issued by the Group are those contracts that require a payment to be made to reimburse the holder for a loss it incurs because the specified debtor fails to make a payment when due in accordance with the terms of a debt instrument. Financial guarantee contracts are recognised initially as a liability at fair value, adjusted for transaction costs that are directly attributable to the issuance of the guarantee. Subsequently, the liability is measured at the higher of the amount of loss allowance determined as per impairment requirements of Ind-AS 109 and the amount recognised less cumulative amortization.



Derecognition

A financial liability is derecognized when the obligation under the liability is discharged or cancelled or expires. When an existing financial liability is replaced by another from the same lender on substantially different terms, or the terms of an existing liability are substantially modified, such an exchange or modification is treated as the derecognition of the original liability and the recognition of a new liability. The difference in the respective carrying amounts is recognised in the statement of profit or loss.

Offsetting of financial instruments

Financial assets and financial liabilities are offset and the net amount is reported in the balance sheet if there is a currently enforceable legal right to offset the recognised amounts and there is an intention to settle on a net basis, to realize the assets and settle the liabilities simultaneously.

Derivative contracts

The Group enters into certain derivative contracts to hedge risks which are not designated as hedges. Such contracts are accounted for at fair value through profit and loss using mark to market information.

Reclassification of financial assets

The Group determines the classification of financial assets and liabilities on initial recognition. After initial recognition, no reclassification is made for financial assets which are categorized as equity instruments at FVTOCI and financial assets or financial liabilities that are specifically designated at FVTPL. For financial assets, which are debt instruments, a reclassification is made only if there is a change in the business model for managing those assets. Changes to the business model are expected to be infrequent. The management determines change in the business model as a result of external or internal changes which are significant to the Group's operations. A change in the business model occurs when the Group either begins or ceases to perform an activity that is significant to its operations. If the Group reclassifies financial assets, it applies the reclassification prospectively from the reclassification date which is the first day of immediately next reporting period following the change in business model. The Group does not restate any previously recognised gains, losses (including impairment gains or losses) or interest.

14. Cash and cash equivalents

Cash and cash equivalents in the balance sheet comprise cash at banks and on hand and short-term deposits with an original maturity of three months or less, which are subject to an insignificant risk of changes in value.

15. Cash dividend to equity holders

The Group recognizes a liability of dividend to equity holders when the distribution is authorized and the distribution is no longer at the discretion of the Group. As per the corporate laws in India, a distribution is authorized when it is approved by the shareholders. A corresponding amount is recognised directly in equity.

16. Hedge Accounting

The Group uses derivative financial instruments to hedge its foreign currency risks and interest rate risks respectively. Such derivative financial instruments are initially recognised at fair value on the date on which a derivative contract is entered into and are subsequently re-measured at fair value. Derivatives are carried as financial assets when the fair value is positive and as financial liabilities when the fair value is negative.

Any gains or losses arising from changes in the fair value of derivatives are taken directly to profit or loss, except for the effective portion of cash flow hedges, which is recognised in OCI and later reclassified to profit or loss when the hedge item affects profit or loss. For the purpose of hedge accounting, hedges are classified as cash flow hedges where Group hedges its exposure to variability in cash flows that is attributable to foreign

currency risk and interest rate risk associated with recognised liabilities in the financial statements.

At the inception of a hedge relationship, the Group formally designates and documents the hedge relationship to which the Group wishes to apply hedge accounting and the risk management objective and strategy for undertaking the hedge. The documentation includes the Group's risk management objective and strategy for undertaking hedge, the hedging/economic relationship, the hedged item or transaction, the nature of the risk being hedged, hedge ratio and how the entity will assess the effectiveness of changes in the hedging instrument's fair value in offsetting the exposure to changes in the hedged item's cash flows attributable to the hedged risk. Such hedges are expected to be highly effective in achieving offsetting changes in cash flows and are assessed on an ongoing basis to determine that they continue to be highly effective throughout the financial reporting periods for which they are designated.

17. Cash Flow Hedges

The effective portion of the gain or loss on the hedging instrument is recognised in OCI in the cash flow hedge reserve, while any ineffective portion is recognised immediately in the statement of profit and loss.

The Group uses swaps as to hedge its exposure to foreign currency risk and interest rate risk in respect of certain financial liabilities. The ineffective portion relating to such hedging instruments is recognised in other income or expenses. Amounts recognised as OCI are transferred to profit or loss when the hedged transaction affects profit or loss, such as when the hedged financial income or financial expense is recognised. If the hedging instrument expires or is sold, terminated or exercised, or if its designation as a hedge is revoked, or when the hedge no longer meets the criteria for hedge accounting, any cumulative gain or loss previously recognised in OCI remains separately in equity until the expected future cash flows occur.

18. Government grants

Government grants are recognised where there is reasonable assurance that the grant will be received and all attached conditions will be complied with. The grant is recognised as "other operating income" under the head revenue from operations in statement of profit and loss as and when the aforesaid conditions are complied.

The Group received government grant in form of Generation Based Incentive i.e. GBI from Indian Renewable Energy Development Authority (IREDA) at the rate of Rs. 0.5 per unit of electricity fed into the grid for a period not less than 4 years and a maximum period of 10 years with a cap of Rs. 100 Lakhs per MW. And the total disbursement in a year shall not exceed Rs. 25 Lakhs per year per MW for the first 4 years.

19. Inventories

Inventories are valued at the lower of cost and net realizable value. Cost includes cost of purchase, cost of conversion and other costs incurred in bringing the inventories to their present location and condition.

Cost of inventories is measured on First in and First out (FIFO) basis.

Costs of purchased inventory are determined after deducting rebates and discounts.

Net realizable value is the estimated selling price in the ordinary course of business, less estimated costs of completion and the estimated costs necessary to make the sale.

20. Property, plant and equipment

Property, plant and equipment (PP&E) are carried in the balance sheet on the basis of at cost of acquisition including incidental costs related to acquisition and installation, net of accumulated depreciation and accumulated impairment losses, if any.



Cost of self constructed asset include the cost of material, direct labour and any other costs directly attributable to bringing the asset to its working condition for its intended use, and the costs of dismantling and removing the items and restoring the site on which they are located.

Purchased software that is integral to the functionality of the related equipment is capitalized as part of the equipment.

The cost of property, plant and equipment not available for use are disclosed under capital work- in-progress.

Cost of asset includes

- (a) Purchase price, net of any trade discount and rebates.
- (b) Borrowing cost if capitalization criteria is met.
- (c) Cost directly attributable to the acquisition of the assets which incurred in bringing asset to its working condition for the intended use.
- (d) Incidental expenditure during the construction period is capitalized as part of the indirect construction cost to the extent the expenditure is directly related to construction or is incidental thereto.
- (e) Present value of the estimated costs of dismantling & removing the items & restoring the site on which it is located if recognition criteria are met.

When significant parts of plant and equipment are required to be replaced at intervals, the Group depreciates them separately based on their specific useful lives. Likewise, when a major inspection is performed, its cost is recognized in the carrying amount of the plant and equipment as a replacement if the recognition criteria are satisfied.

Subsequent cost relating to Property, plant and equipment shall be recognised as an asset if:

- a) it is probable that future economic benefits associated with the item will flow to the Group; and
- b) the cost of the item can be measured reliably.

All other repair and maintenance costs are recognized in profit or loss as incurred.

The Group depreciates property, plant and equipment over their estimated useful lives using written down method except wind mill, leasehold land and lease improvements. The useful lives are at the rates and in the manner provided in Schedule II of the Companies Act, 2013

Category	Useful life
Building	60 years
Plant & Equipment (Wind-mill)	22 years
Furniture and Fixtures	10 years
Vehicles	08 years
Office Equipment	03-06 years
Hand held devices	03 years

The depreciation on Wind Mills has been on Straight Line Method (SLM) at rates worked out based on the useful life and in the manner prescribed in the Schedule II to the Companies Act, 2013.

The Group follows component approach as envisaged in Schedule II to the Companies Act, 2013. The approach involves identification of components of the asset whose cost is significant to the total cost of the asset and have useful life different from the useful life of the remaining assets and in respect of such identified components, useful life is determined separately from the useful life of the main asset.

Depreciation on additions to/deductions from property, plant & equipment during the year is charged on pro-rata basis from/up to the date in which the asset is available for use/disposed.

Advance paid towards the acquisition of property, plant and equipment outstanding at each balance sheet date is shown under the head non-financial assets in the balance sheet.

The cost of assets not available for use is disclosed under Capital Work in Progress till the time they are ready for use.

Where the cost of depreciable assets has undergone a change during the year due to increase/decrease in long term liabilities on account of exchange fluctuation, price adjustment, change in duties or similar factors, the unamortized balance of such asset is charged off prospectively over the remaining useful life determined following the applicable accounting policies relating to depreciation/amortization.

Where it is probable that future economic benefits deriving from the cost incurred will flow to the Group and the cost of the item can be measured reliably, subsequent expenditure on a PPE along-with its unamortized depreciable amount is charged off prospectively over the revised useful life determined by technical assessment.

In circumstance, where a property is abandoned, the cumulative capitalized costs relating to the property are written off in the same period.

An item of property, plant and equipment and any significant part initially recognised is derecognized upon disposal or when no future economic benefits are expected from its use or disposal. Any gain or loss arising on derecognition of the asset is included in the income statement when the asset is derecognized.

Depreciation methods, useful lives and residual values are reviewed periodically, including at each financial year end and adjusted prospectively, if appropriate.

The Group follows component approach as envisaged in Schedule II to the Companies Act, 2013. The approach involves identification of components of the asset whose cost is significant to the total cost of the asset and have useful life different from the useful life of the remaining assets and in respect of such identified components, useful life is determined separately from the useful life of the main asset.

Modification or extension to an existing asset, which is of capital nature and which becomes an integral part thereof is depreciated prospectively over the remaining useful life of that asset.

Asset costing less than Rs. 5000/- is fully depreciated in the year of capitalization.

Derecognition

An item of Property, Plant and Equipment and any significant part initially recognized is derecognized upon disposal or when no future economic benefits are expected from its use or disposal. Any gain or loss arising on derecognition of the asset (calculated as the difference between the net disposal proceeds and the carrying amount of the asset) is included in the statement of profit and loss when the asset is derecognized.

21. Earnings per equity share

In determining basic earnings per share, the Group considers the net profit attributable to equity shareholders. The number of shares used in computing basic earnings per share is the weighted average number of shares outstanding during the period/year. In determining diluted earnings per share, the net profit attributable to equity shareholders and weighted average number of shares outstanding during the period/year are adjusted for the effect of all dilutive potential equity shares.

22. Share based payments

Equity settled transactions

The excess of market price of underlying equity shares as of the date of the grant of options over the exercise price of the options given to employees under the employee stock option plan is recognize as deferred stock



compensation cost and amortized over the vesting period, on a straight line basis. The cumulative expense recognised for equity-settled transactions at each reporting date until the vesting date reflects the extent to which the vesting period has expired and the Group's best estimate of the number of equity instruments that will ultimately vest. The statement of profit and loss expense or credit for a period represents the movement in cumulative expense recognised as at the beginning and end of that period and is recognised in employee benefits expense.

23. Revenue Recognition

Group's revenues arise from sale of power, consultancy and other income. Revenue from contracts with customers is recognised when control of the goods or services are transferred to the customer at an amount that reflects the consideration to which the Group expects to be entitled in exchange for those goods or services. The Group has generally concluded that it is the principal in its revenue arrangements, except for the agency nature transactions, because it typically controls the goods or services before transferring them to the customer. The specific recognition criteria described below must also be met before revenue is recognised. Revenue from other income comprises interest from banks, employees, etc., dividend from investments in associates and subsidiary companies, dividend from mutual fund investments, surcharge received from customers for delayed payments, other miscellaneous income, etc.

Sale of power

Sale is recognized when the power is delivered by the Group at the delivery point in conformity with the parameters and technical limits and fulfilment of other conditions specified in the Power Sales Agreement. Sale of power is accounted for as per tariff specified in the Power Sales Agreement. The sale of power is accounted for net of all local taxes and duties as may be leviable on sale of electricity for all electricity made available and sold to customers.

The Group considers whether there are other promises in the contract that are separate performance obligations to which a portion of the transaction price needs to be allocated. In determining the transaction price for the sale of power, the Group considers the effects of variable consideration, the existence of significant financing components, non-cash consideration, and consideration payable to the customer (if any).

Rendering of services

The Group provides consultancy services to its customers. The Group recognizes revenue over time, using the output method measuring the completion of different stages of consultancy project relative to the total completion the service, because the customer receives and consumes the benefits provided by the Group over the time.

Revenue from transactions identified as of agency nature

When another party is involved in providing goods or services to the customers, the Group determines whether it is a principal or an agent in these transactions by evaluating the nature of its promise to the customer. The Group is a principal and records revenue on a gross basis if it controls the promised goods or services before transferring them to the customer. However, the Group is an agent and records revenue on net basis if it does not control the promised goods or services before transferring them to the customer.

Variable consideration

If the consideration in a contract includes a variable amount, the Group estimates the amount of consideration to which it will be entitled in exchange for transferring the goods to the customer. The variable consideration is estimated at contract inception and constrained until it is highly probable that a significant revenue reversal in the amount of cumulative revenue recognised will not occur when the associated uncertainty with the variable consideration is subsequently resolved.

Contract assets

A contract asset is the right to consideration in exchange for goods or services transferred to the customer. If the Group performs by transferring goods or services to a customer before the customer pays consideration or before payment is due, a contract asset is recognised for the earned consideration that is conditional.

Trade receivables

A receivable represents the Group's right to an amount of consideration that is unconditional (i.e., only the passage of time is required before payment of the consideration is due).

Contract liabilities

A contract liability is the obligation to transfer goods or services to a customer for which the Group has received consideration (or an amount of consideration is due) from the customer. If a customer pays consideration before the Group transfers goods or services to the customer, a contract liability is recognised when the payment is made or the payment is due (whichever is earlier). Contract liabilities are recognised as revenue when the Group performs under the contract.

Fee based income

Fee based incomes are recognised when reasonable right of recovery is established and the revenue can be reliably measured.

The Generation Based Incentive / Subsidy

Generation Based Incentive / Subsidy, from the Indian Renewable Energy Development Agency (IREDA), is recognised on the transfer of power at the rates as notified by the Government.

Surcharge Income

The surcharge on late payment/non-payment from customers is recognized when:

- i) the amount of surcharge can be measured reliably; and
- ii) there is no significant uncertainty that the economic benefits associated with the surcharge transaction will flow to the entity.

Interest and processing fee income on loans

Interest and processing fee income is recorded on accrual basis using the effective interest rate (EIR) method in accordance with Ind AS 109. Additional interest/overdue interest/penal charges, if any, are recognised only when it is reasonable certain that the ultimate collection will be made.

Fee & Commission income

Income from business correspondent services is recognised as and when the services are rendered as per agreed terms and conditions of the contract.

Miscellaneous income

All other income is recognized on an accrual basis, when there is no uncertainty in the ultimate realization/collection.

Dividends

Dividend income is recognised when the Group's right to receive the payment is established, which is generally when shareholders approve the dividend, provided that it is probable that the economic benefits will flow to the Group and the amount of income can be measured reliably.

Rental income

Rental income arising from operating leases is accounted for on a straightline basis over the lease terms unless the lease payments are structured to increase in line with expected general inflation to compensate for the lessor's expected inflationary cost. Rental Income is included in revenue in the statement of profit and loss.



24. Cash flow statement

Cash flow statement is prepared in accordance with the indirect method prescribed in Ind AS 7 'Statement of Cash Flows'.

25. Operating segments

In accordance with Ind AS 108, the operating segments used to present segment information are identified on the basis of internal reports used by the Group's Management to allocate resources to the segments and assess their performance. The Board of Directors is collectively the Group's 'Chief Operating Decision Maker' or 'CODM' within the meaning of Ind AS 108.

Segment results that are reported to the CODM include items directly attributable to a segment as well as those that can be allocated on a reasonable basis. Unallocated items comprise mainly corporate expenses and income tax expenses.

Revenue directly attributable to the segments is considered as segment revenue. Expenses directly attributable to the segments and common expenses allocated on a reasonable basis are considered as segment expenses.

Segment capital expenditure is the total cost incurred during the period to acquire property, plant and equipment, and intangible assets other than goodwill.

Segment assets comprise property, plant and equipment, intangible assets, trade and other receivables, inventories and other assets that can be directly or reasonably allocated to segments.

Segment liabilities include all operating liabilities in respect of a segment and consist principally of trade and other payables, employee benefits and provisions. Segment liabilities do not include equity, income tax liabilities, loans and borrowings and other liabilities and provisions that cannot reasonably be allocated to segments.

2.3 Use of estimates and management judgments

The preparation of financial statements requires management to make judgments, estimates and assumptions that may impact the application of accounting policies and the reported value of assets, liabilities, income, expenses and related disclosures concerning the items involved as well as contingent assets and liabilities at the balance sheet date. The estimates and management's judgments are based on previous experience and other factors considered reasonable and prudent in the circumstances. Actual results may differ from these estimates.

Estimates and underlying assumptions are reviewed on an ongoing basis. Revisions to accounting estimates are recognised in the period in which the estimates are revised and in any future periods affected.

In order to enhance understanding of the financial statements, information about significant areas of estimation, uncertainty and critical judgments in applying accounting policies that have the most significant effect on the amounts recognised in the financial statements is as under:

a) Useful life of property, plant and equipment

The estimated useful life of property, plant and equipment is based on a number of factors including the effects of obsolescence, demand, competition and other economic factors (such as the stability of the industry and known technological advances) and the level of maintenance expenditures required to obtain the expected future cash flows from the asset.

b) Leasehold land in respect of windmills

In respect of Wind Mill Projects involving the leasehold lands, the composite cost of the project is bifurcated between the advance lease rentals for the leasehold lands and the cost of wind mills. Further,

in order to classify and account for the cost of lease of land and cost of wind mills, the composite project cost is allocated between the advance lease rentals and the wind mill on the basis of fair values of the leasehold rentals over the project life and the balance amount is taken to be the cost of wind mills.

c) Recoverable amount of property, plant and equipment

The recoverable amount of plant and equipment is based on estimates and assumptions regarding in particular the expected market outlook and future cash flows. Any changes in these assumptions may have a material impact on the measurement of the recoverable amount and could result in impairment.

d) Impairment of non-financial assets

The Group assesses at each reporting date whether there is an indication that an asset may be impaired. If any indication exists, or when annual impairment testing for an asset is required, the Group estimates the asset's recoverable amount. An asset's recoverable amount is the higher of an asset's or CGU's fair value less costs of disposal and its value in use. It is determined for an individual asset, unless the asset does not generate cash inflows that are largely independent of those from other assets or groups of assets. Where the carrying amount of an asset or CGU exceeds its recoverable amount, the asset is considered impaired and is written down to its recoverable amount.

In assessing value in use, the estimated future cash flows are discounted to their present value using a pre-tax discount rate that reflects current market assessments of the time value of money and the risks specific to the asset. In determining fair value less costs of disposal, recent market transactions are taken into account. If no such transactions can be identified, an appropriate valuation model is used.

e) Defined benefit plans

The cost of the defined benefit plan and other post-employment benefits and the present value of such obligation are determined using actuarial valuations. An actuarial valuation involves making various assumptions that may differ from actual developments in the future. These include the determination of the discount rate, future salary increases, mortality rates and attrition rate. Due to the complexities involved in the valuation and its long-term nature, a defined benefit obligation is highly sensitive to changes in these assumptions. All assumptions are reviewed at each reporting date.

f) Fair value measurement or financial instruments

When the fair values of financial assets and financial liabilities recorded in the balance sheet cannot be measured based on quoted prices in active markets, their fair value is measured using valuation techniques including the Discounted Cash Flow (DCF) model. The inputs to these models are taken from observable markets where possible, but where this is not feasible, a degree of judgement is required in establishing fair values. Judgements include considerations of inputs such as liquidity risk, credit risk and volatility. Changes in assumptions about these factors could affect the reported fair value of financial instruments.

g) Impairment of financial assets

The impairment provisions for financial assets are based on assumptions about risk of default and expected loss rates. The Group uses judgement in making these assumptions and selecting the inputs to the impairment calculation, based on Group's past history, existing market conditions as well as forward looking estimates at the end of each reporting period.



h) Evaluation of indicators for impairment of loans -

The evaluation of applicability of indicators of impairment of loans requires management assessment of several external and internal factors which could result in deterioration of recoverable amount of the loans.

i) Deferred Tax

Deferred tax assets are recognized for unused tax losses to the extent that it is probable that taxable profit will be available against which the losses can be utilized. Significant management judgment is required to determine the amount of deferred tax assets that can be recognized, based upon the likely timing and the level of future taxable profits together with future tax planning strategies.

Minimum alternate tax ('MAT') credit entitlement is recognised as an asset only when and to the extent there is convincing evidence that normal income tax will be paid during the specified period. In the year in which MAT credit becomes eligible to be recognised as an asset, the said asset is created by way of a credit to the Statement of Profit and Loss. This is reviewed at each balance sheet date and the carrying amount of MAT credit entitlement is written down to the extent it is not reasonably certain that normal income tax will be paid during the specified period.

j) Provisions and contingencies

The assessments undertaken in recognizing provisions and contingencies have been made in accordance with Ind AS 37, 'Provisions, Contingent Liabilities and Contingent Assets'. The evaluation of the likelihood of the contingent events has required best judgment by management regarding the probability of exposure to potential loss. Should circumstances change following unforeseeable developments, this likelihood could alter.

k) Leases

Significant judgment is required to apply lease accounting to Ind AS 116 'Determining whether an arrangement contains a lease'. In assessing the applicability to arrangements entered into by the Group, management has exercised judgment to evaluate the right to use the underlying asset, substance of the transactions including legally enforceable agreements and other significant terms and conditions of the arrangements to conclude whether the arrangement needs the criteria under Appendix C to Ind AS 116.

l) Assets held for sale

Significant judgment is required to apply the accounting of noncurrent assets held for sale under Ind AS 105 'Non-current Assets Held for Sale and Discontinued Operations'. In assessing the applicability, management has exercised judgment to evaluate the availability of the asset for immediate sale, management's commitment for the sale and probability of sale within one year to conclude if their carrying amount will be recovered principally through a sale transaction rather than through continuing use.

m) Business model

The Group determines the business model at a level that reflects how groups of financial assets are managed together to achieve a particular business objective. This assessment includes judgement reflecting all relevant evidence including how the performance of the assets is evaluated and their performance measured, the risks that affect the performance of the assets and how these are managed and how the managers of the assets are compensated. The Group monitors financial assets measured at amortized cost that are derecognized prior to their maturity to understand the reason for their disposal and whether the reasons are consistent with the objective of the business for which the asset was held. Monitoring is part of the Group's continuous assessment of whether the business model for which the remaining financial assets are held continues to be appropriate and if it is not appropriate whether there has been a change in business model and so a prospective change to the classification of those assets.

n) Revenue from contracts with customers

Interest income on stressed loans involves management estimates and assumptions in determining both timing and expected realization from them.

The Group applied the following judgements that significantly affect the determination of the amount and timing of revenue from contracts with customers:-

Determining method to estimate variable consideration and assessing the constraint

Certain contracts for the sale of electricity give rise to variable consideration. In estimating the variable consideration, the Group is required to use either the expected value method or the most likely amount method based on which method better predicts the amount of consideration to which it will be entitled. The most likely amount method is used for those contracts with a single volume threshold, while the expected value method is used for contracts with more than one volume threshold.

Before including any amount of variable consideration in the transaction price, the Group considers whether the amount of variable consideration is constrained and the uncertainty on the variable consideration will be resolved within a short time frame.

Principal versus agent considerations

The Group enters into agreements with its customers for sales of power at power exchanges. Under these contracts, the Group determines that it does not control the goods before they are transferred on the basic that it does not have inventory risk, therefore the Group determines the transactions at exchange are of agency nature.

o) Fair value measurements

Management applies valuation techniques to determine the fair value of financial instruments (where active market quotes are not available). This involves developing estimates and assumptions consistent with how market participants would price the instrument.

2.4 Recent accounting pronouncements

Standards issued but not yet effective

Recent accounting pronouncements

Ministry of Corporate Affairs ("MCA") notifies new standard or amendments to the existing standards. There is no such notification which would have been applicable from 01 April 2020 and have material impact on the Group.



Note No.2 - Property, plant and equipment

As at 31 March 2020

(₹ in crore)

Description	Description Gross block				Accumulated depreciation				Net block	
	As at 01.04.2019	Additions	Disposals/ adjustments	As at 31.03.2020	As at 01.04.2019	For the year	Disposals/ adjustments	As at 31.03.2020	As at 31.03.2020	As at 31.03.2019
Land										
-Leasehold land (Refer Note No. (a) below)	3.48	-	(3.48)	-	0.16	-	(0.16)	-	-	3.32
-Leasehold improvement	3.46	-	-	3.46	2.34	0.24	-	2.58	0.88	1.12
-Freehold land	18.57	0.04	-	18.61	-	-	-	-	18.61	18.57
Buildings										
-Buildings	7.73	-	-	7.73	1.41	0.29	-	1.70	6.03	6.32
-Leasehold improvement	0.18	-	-	0.18	0.11	-	-	0.11	0.07	0.07
Furniture and fixtures	1.89	0.01	-	1.90	1.11	0.20	-	1.31	0.59	0.78
Vehicle	1.41	0.46	(0.44)	1.43	0.44	0.37	(0.29)	0.52	0.91	0.97
Plant and equipment	2,142.12	-	-	2,142.12	209.78	93.12	-	302.90	1,839.22	1,932.34
Office equipment's	6.39	0.90	(0.43)	6.86	3.99	1.45	(0.39)	5.05	1.81	2.40
Total	2,185.23	1.41	(4.35)	2,182.29	219.34	95.67	(0.84)	314.17	1,868.12	1,965.89

As at 31 March 2019

Description		Gross l	olock		A	Accumulate	d depreciatio	n	Net block		
	As at 01.04.2018	Additions	Disposals/ adjustments	As at 31.03.2019	As at 01.04.2018	For the year	Disposals/ adjustments	As at 31.03.2019		As at 31.03.2018	
Land											
-Leasehold land (Refer Note No. (a) below)	3.48	-	-	3.48	0.11	0.05	-	0.16	3.32	3.37	
-Leasehold improvement	3.46	-	-	3.46	1.92	0.42	-	2.34	1.12	1.54	
-Freehold land	18.49	0.08	-	18.57	-	-	-	-	18.57	18.49	
Buildings											
'-Buildings	7.73	-	-	7.73	1.11	0.30	-	1.41	6.32	6.62	
'-Leasehold improvement	0.18	-	-	0.18	0.06	0.05	-	0.11	0.07	0.12	
Furniture and fixtures	1.79	0.11	(0.01)	1.89	0.85	0.27	(0.01)	1.11	0.78	0.94	
Vehicle	0.95	0.71	(0.25)	1.41	0.42	0.22	(0.20)	0.44	0.97	0.53	
Plant and equipment	2,142.09	0.03	-	2,142.12	116.50	93.28	-	209.78	1,932.34	2,025.59	
Office equipments	5.52	1.28	(0.41)	6.39	2.56	1.78	(0.35)	3.99	2.40	2.96	
Total	2,183.69	2.21	(0.67)	2,185.23	123.53	96.37	(0.56)	219.34	1,965.89	2,060.16	

a) Ind AS 116 supersedes Ind AS 17 Leases. The standard sets out the principles for the recognition, measurement, presentation and disclosure of leases and requires lessees to account for most leases under a single on-balance sheet model. Accordingly, leasehold land converted to Right-of-use-asset and shown separately in Schedule 3. (Refer Note No. 40 for details)

b) Refer Note No. 37 for disclosure of contractual commitments for the acquisition of property, plant and equipment.

c) Refer note 44 for information on property, plant and equipment pledged as security by the Group.



Note No.3 - Right-of-use asset

As at 31 March 2020

(₹ in crore)

Description	Gross block			Accumulated amortization				Net block		
	As at 01.04.2019	Additions	Disposals/ adjustments			For the year	Disposals/ adjustments	I	As at 31.03.2020	As at 31.03.2019
Leasehold land	-	3.32	-	3.32	-	0.05	-	0.05	3.27	-
Building	-	15.75	-	15.75	-	4.20		4.20	11.55	-
Total	,	19.07	-	19.07		4.25		4.25	14.82	

(Refer Note No. 40)

Note No.4 - Intangible assets

As at 31 March 2020

(₹ in crore)

Description	Gross block				Accumulated amortization				Net block	
	As at 01.04.2019	Additions	Disposals/adjustments	As at 31.03.2020		For the year	Disposals/ adjustments	As at 31.03.2020		As at 31.03.2019
Computer software	5.22	0.43	-	5.65	4.27	0.55	-	4.82	0.83	0.95
Total	5.22	0.43	-	5.65	4.27	0.55	-	4.82	0.83	0.95

As at 31 March 2019

(₹ in crore)

Description	Gross block				Accumulated amortization				Net block	
	As at	Additions			As at	For the		As at	As at	
	01.04.2018		adjustments	31.03.2019	01.04.2018	year	adjustments	31.03.2019	31.03.2019	31.03.2018
Computer software	4.57	0.65	-	5.22	3.56	0.71	-	4.27	0.95	1.01
Total	4.57	0.65	-	5.22	3.56	0.71	-	4.27	0.95	1.01

Note No.5 - Non-current investments in associates

(₹ in crore)

Par	ticulars	Face value ₹	Number (Amount as at	Amount as at
			31.03.2020	31.03.2019	31.03.2020	31.03.2019
i)	Investment in equity instruments of associates (net of losses)					
	- Pranurja Solutions Limited	1	12,49,99,000	-	12.46	-
	- Krishna Godavari Power Utilities Limited (refer note below)	10	3,75,48,700	3,75,48,700	37.55	37.55
	Less: Impairment allowance for long term investment				(37.55)	(37.55)
	- R.S. India Wind Energy Private Limited	10	6,11,21,415	6,11,21,415	47.37	47.37
	Less: Impairment allowance for long term investment				(47.37)	(47.37)
	- RS India Global Energy Limited	10	2,34,02,542	2,34,02,542	22.89	22.89
	Less: Impairment allowance for long term investment				(22.89)	(22.89)
	- Varam Bio Energy Private Limited	10	43,90,000	43,90,000	4.39	4.39
	Less: Impairment allowance for long term investment				(4.39)	(4.39)
ii)	Investment in fully paid up optionally convertible debentures of associates (OCD) (at cost)-unquoted $$					
	-Varam Bio Energy Private Limited	50,000	90	90	4.29	4.29
	Less: Impairment allowance for long term investment				(4.29)	(4.29)
Tot	al				12.46	
Agg	regate amount of unquoted investments				128.95	116.49
Agg	regate amount of impairment in the value of investments				(116.49)	(116.49)

The Group has pledged, in favour of Power Finance Corporation Limited (PFC), 77,77,500 Equity Shares of \ref{thm} 10 each at par held by it in M/s. Krishna Godavari Power Utilities Limited (KGPUL) along with the promoter of KGPUL to comply with the lending requirements of PFC for loan taken by KGPUL. PFC has sought to invoke the said shares and the Group consented / given NOC for the same.



Note No.6 -Financial assets- Non-current investments

(₹ in crore)

Par	rticulars	Face	Quantity	Quantity	Amount	Amount
		value ₹	as at	as at	as at	as at
			31.03.2020	31.03.2019	31.03.2020	31.03.2019
i)	Investment in equity instruments- fully paid up-unquoted					
	Designated at fair value through other comprehensive income					
	- Teesta Urja Limited	10	180,052,223	180,052,223	191.57	190.85
	- Chenab Valley Power Projects Private Limited	10	4,080,000	4,080,000	4.08	4.08
	- Athena Energy Ventures Private Limited	10	158,811,849	158,811,849	0.03	0.03
	- East Coast Energy Private Limited	10	133,385,343	133,385,343	-	-
	- Athena Chhattisgarh Power Limited	10	39,831,212	39,831,212	-	-
	- Prayagraj Power Generation Company Limited	10	12,132,677	-	-	-
	- Adhunik Power and Natural Resources Limited	10	8,180,000	8,180,000	-	-
ii)	Investment carried at fair value through profit & loss					
	-Investment in security receipts					
	- Edelweiss Asset Reconstruction Co Ltd-Adhunik Power and Natural Resources Limited.	1000	307,470	307,470	30.44	30.44
	- Phoenix ARC Pvt Ltd-Raigarh Champa Rail Infr	1000	233,750	233,750	12.86	17.53
	- Phoenix ARC Pvt Ltd-Sispara Renewable Pvt Ltd	1000	552,500	552,500	28.51	47.90
	- Phoenix ARC Pvt Ltd-RKM Powergen Pvt Ltd	1000	799,500	-	79.90	-
iii)	Investment in optionally convertible debentures (OCD) (at cost)-unquoted					
	-Ostro Energy Private Limited	10000000	200	-	205.15	
	Less: Allowance for Impairment Loss				(1.18)	
То	tal				551.36	290.83
Ag	ggregate amount of unquoted investments				551.36	290.83

Restrictions for disposal of investments held by the Group towards above companies are disclosed in Note 37.

Fair value at initial recognition of investment in other companies is as follows

(₹ in crore)

Particulars	As at	As at
	March 31, 2020	March 31, 2019
East Coast Energy Private Limited	133.39	133.39
Adhunik Power and Natural Resources Limited	8.19	8.19
Athena Chhattisgarh Power Limited	39.83	39.83
Athena Energy Ventures Private Limited	150.00	150.00
Teesta Urja Limited	180.30	180.30
Chenab Valley Power Projects Private Limited	4.08	4.08
Prayagraj Power Generation Company Limited	-	-
Total	515.79	515.79

Investment acquired through invocation of pledge shares (collaterals) has not been recognised as an investment

Category wise investments as per Ind AS 109 Classification

	(* m etc.					
Particulars	As at	As at				
	March 31, 2020	March 31, 2019				
Financial assets carried at fair value through other comprehensive income	195.68	194.96				
Financial assets carried at amortised cost	203.97	-				
Financial assets carried at fare value through profit & loss	151.71	95.87				



Note No.7 - Non-current loans

(₹ in crore)

		(VIII CIOIC)
Particulars	As at 31.03.2020	As at 31.03.2019
Secured, considered good (carried at amortised cost)		
Loan financing	10,717.04	13,313.41
Less: Impairment on financial instruments	(478.92)	(730.24)
Less: Current maturities transferred to 'other current financial assets' (refer note no. 16)	(825.64)	(1,146.38)
Total Secured	9,412.48	11,436.79
Unsecured, considered good (carried at amortised cost)		
Security deposits	0.57	0.52
Loan to employees (including accrued interest)	0.80	0.88
Others	0.48	-
Total unsecured	1.85	1.40
Total loans	9,414.33	11,438.19

Loans given to employees are measured at amortised cost.

The net carrying amount of loans is considered a reasonable approximation of their fair value.

Refer Note No. 46 for details

Note No.8 - Non-current assets - Other financial assets

(₹ in crore)

		, ,
Particulars	As at	As at
	31.03.2020	31.03.2019
Unsecured, considered good		
Derivatives assets carried at fair value	21.62	19.97
Financial lease receivables (Refer Note No. 40)	-	619.03
Entry tax recoverable	0.34	0.34
Total	21.96	639.34

Note No.9 - Deferred tax assets/ liabilities (net)

(₹ in crore)

	(VIII CION			
Particulars		As at 31.03.2020	As at 31.03.2019	
(a)	Deferred tax liability on account of timing differences in:-			
	Difference in book depreciation and tax depreciation	77.64	40.88	
	Foreign currency monetary items translation difference account	6.46	8.85	
	Special reserve under section 36(1) (viii) of Income-tax Act, 1961	103.79	103.79	
	Financial liabilities measured at amortised cost	6.63	4.13	
	Finance lease receivables	-	230.57	
	Sub-total (a)	194.52	388.22	

(b) Deferred tax asset arising on account of timing differences in:-		
Employee benefits	3.47	3.31
Impairment on financial instruments	171.06	257.23
Accrued interest deductible on payment	0.29	0.38
Provision for diminution in value of unquoted non-current trade investments	1.27	1.00
Financial assets measured at amortised cost	14.24	21.78
Tax loss	86.81	20.98
Cash flow hedge reserve	2.00	0.83
MAT credit entitlement (Refer Note No. (a) below)	-	15.96
Expenses not allowable for income tax in the current year	4.38	6.08
Lease liability	0.31	-
Finance lease obligations	-	230.57
Impairment loss on trade receivables/advances	7.65	6.39
Sub-total (b)	291.48	564.51
Net deferred tax (liabilities)/ assets (b-a)	96.96	176.29

- a) One of the subsidiary companies from the current financial year (Assessment Year: 2020-21) has opted for new tax regime as inserted by the Taxation Laws (Amendment) Act, 2019 in the Income Tax Act, 1961, and as under the said tax regime no claim / set off, of any brought forward MAT credit is allowed, therefore the MAT credit / entitlement of Rs. 15.96 Crore pending for claim / set off has been written off and recognised as expense during the year.
- b) Further, parent company has also opted for new tax regime and the deferred tax assets / liabilities have also been re-measured at the tax rates in accordance with the said tax regime.
- Deferred tax assets and deferred tax liabilities have been offset as they relate to the same governing laws.

Movement in deferred tax balances

31 March 2020

Particulars	Net balance 31 March 2019	in profit	Recognised in OCI	Net balance 31 March 2020
Difference in book depreciation and tax depreciation	(40.88)	(36.76)	-	(77.64)
Foreign currency monetary items translation difference account	(8.85)	2.39	-	(6.46)
Special reserve under section 36(1) (viii) of Income-tax Act, 1961	(103.79)	-	-	(103.79)
Financial liabilities measured at amortised cost	(4.13)	(2.50)	-	(6.63)
Employee benefits	3.31	(0.03)	0.19	3.47
Expenses not allowable for income tax in the current year	6.08	(1.70)	-	4.38
Lease liability		0.31	-	0.31
Impairment on financial instruments	257.23	(86.17)	-	171.06
Accrued interest deductible on payment	0.38	(0.09)	-	0.29



(₹ in crore)

Particulars	Net balance 31 March	in profit		Net balance 31 March
Provision for diminution in value of unquoted non-current trade investments	1.00	0.27	-	1.27
Tax Loss	20.98	65.83	-	86.81
Finance lease Obligations (Refer Note No. 40)	230.57	(230.57)	-	
MAT credit entitlement	15.96	(15.96)	-	-
Finance lease receivables (Refer Note No. 40)	(230.57)	230.57	-	
Cash flow hedge reserve	0.83	-	1.17	2.00
Financial assets measured at amortised cost	21.78	(7.54)	-	14.24
Impairment loss on trade receivables / advances	6.39	1.26	-	7.65
Tax assets/(liabilities)	176.29	(80.69)	1.36	96.96

31 March 2019

(₹ in cror				(₹ in crore)
Particulars	Net balance 31 March 2018	Recognised in profit or loss	Recognised in OCI	Net balance 31 March 2019
Difference in book depreciation and tax depreciation	(19.22)	(21.66)	-	(40.88)
Foreign currency monetary items translation difference account	(6.65)	(2.20)	-	(8.85)
Special reserve under section 36(1) (viii) of Income-tax Act, 1961	(102.79)	(1.00)	-	(103.79)
Financial liabilities measured at amortised cost	(2.71)	(1.42)	-	(4.13)
Employee benefits	2.86	0.20	0.25	3.31
Expenses not allowable for income tax in the current year	6.08	-	-	6.08
Impairment on financial instruments	367.79	(110.56)	-	257.23
Accrued interest deductible on payment	0.47	(0.09)	-	0.38
Provision for diminution in value of unquoted non-current trade investments	0.99	0.01	-	1.00
Change in fair value of investment measured through profit or loss	(0.06)	0.06	-	
Tax loss	-	20.98	-	20.98
Finance lease Obligations (Refer Note No. 40)	240.57	(10.00)	-	230.57
Finance lease receivables (Refer Note No. 40)	(240.57)	10.00	-	(230.57)
Cash flow hedge reserve	-	-	0.83	0.83
MAT credit entitlement	-	15.96	-	15.96
Financial assets measured at amortised cost	24.91	(3.13)	-	21.78
Impairment loss on trade receivables / advances	4.48	1.91	-	6.39
Tax assets/(liabilities)	276.15	(100.94)	1.08	176.29

Note No.10 - Income tax assets (net)

(₹ in crore)

Particulars	As at 31.03.2020	As at 31.03.2019
Unsecured, considered good		
Net advance tax (Advance tax less provision for income tax)	309.18	170.06
Taxes paid under dispute	20.34	20.34
Total	329.52	190.40

Note No.11 - Other non-current assets

(₹ in crore)

Particulars	As at	As at
	31.03.2020	31.03.2019
Unsecured, considered good		
Capital advances (Refer Note No. (a) below)	31.57	31.41
Advances other than capital advances		
Prepayments	12.53	13.05
Deferred payroll expenditure	0.17	0.18
Total	44.27	44.64

- (a) Capital advance includes transfer charges of ₹ 20.52 Crore deposited by the Group to Yamuna Expressway Industrial Development Authority (YEIDA) for transfer of land. YEIDA has forfeited the deposit amount citing the reason as delay in registration. However, the delay is not attributable to the Group. The management assessed that the forfeiture is not justified and exploring legal options against the unjustifiable action of YEIDA.
- (b) The deferred payroll expenditure represents benefits accruing to the employees. The same will be amortised on a straight line basis over the remaining period of the loan.

Note No.12 - Trade receivables

(VIII CIC			
Particulars	As at	As at	
	31.03.2020	31.03.2019	
Trade receivables			
- Considered good - unsecured	7,001.68	4,892.12	
- Receivables which have significant increase in credit risk	-	16.42	
- Receivables against Generation based incentive	9.16	7.65	
- Receivables credit impaired	26.30	11.25	
	7,037.14	4,927.44	
Less: Impairment allowance for doubtful debts	26.30	18.09	
Total trade receivables	7,010.84	4,909.35	

- All amounts are short term. The net carrying amount of trade receivables is considered a reasonable approximation of their fair value.
- Trade receivables are hypothecated to the banks for availing the fund based/non- fund based facilities.
- Trade receivables include an amount of $\ref{16.23}$ Crore due from Tamil Nadu Electricity Board (TNEB), now TANGEDCO, towards compensation claim. Sole arbitrator gave an Award against the Group which has been set aside by Madras High Court which gave an option to the Group to invoke the Arbitration afresh to recover its dues. The Group is in the process of invoking arbitration afresh for recovery of the amount and the management assessed that the chances of a decision in favor of the Group is high as the compensation amount has not been paid by TNEB in terms of the Agreement.



- Trade receivables include ₹ 255 crore of bill of exchange drawn on state utilities (customers) and discounted with banks based on arrangements between Company, banks and state utilities.
- Also refer note No.55 in respect of the receivables from certain parties

Note No.13 - Cash and cash equivalents

(₹ in crore)

		(/
Particulars	As at 31.03.2020	As at 31.03.2019
Cash on hand- Staff Imprest	0.02	0.02
Balances with banks:-		
- in current accounts (Refer Note (a) below)	247.11	98.79
- Deposits with original maturity upto three months (Refer Note (b) below)	173.89	13.01
Total	421.02	111.82

- (a) includes ₹ 2.50 Crore (Previous Year ₹ 6.13 Crore) as hypothecated against the borrowings from respective bank
- includes ₹ 5.79 Crore (Previous year ₹ 6.86 Crore) as hypothecated against the borrowings from respective bank

Note No.14 - Other bank balances

(₹ in crore)

		(t III crore)
Particulars	As at 31.03.2020	As at 31.03.2019
Deposits with original maturity of more than three months but less than twelve months	236.66	30.22
Deposits held as margin money (Refer note a and b below)	78.17	58.27
Earmarked balances with banks for		
Unclaimed interest on debentures	4.62	6.21
Unpaid dividend account balance	2.21	1.96
Total	321.66	96.66

- (a) includes ₹ 3.34 Crore (Previous Year ₹ 0.23 Crore) held under lien.
- includes ₹ 74.83 Crore (Previous year ₹ 58.04 Crore) held under Debt Service Reserve Account (DSRA).
- (c) There are no amounts due and outstanding to be credited to the Investor Education and Protection Fund as at year end.

Note No.15 - Current loans

(₹ in crore)

Particulars	As at 31.03.2020	As at 31.03.2019
Unsecured, considered good		
Security deposits	0.04	0.07
Loans to employees	0.23	0.24
Total loans	0.27	0.31

Loans and advances due from directors - NIL.

Note No.16 - Other current financial assets

		(₹ in crore)
Particulars	As at	As at
	31.03.2020	31.03.2019
Secured, considered good (carried at amortised cost)		
Current maturities of long term loan financing (refer note no. 7)	825.64	1,146.38
Unsecured, considered good (carried at amortised cost)		
Security deposits	10.94	16.02
Finance lease receivables (Refer Note No.40)	-	40.83
Accrued unbilled revenue for sale of electricity	16.48	16.22
GBI Claim Receivable from Indian Renewable Energy Development Agency (IREDA)	1.65	1.65
Insurance Claim Receivable	4.59	0.16
Others	2.24	0.88
Total	861.54	1,222.14

Note No.17 - Other current assets

		(₹ in crore)
Particulars	As at	As at
	31.03.2020	31.03.2019
Unsecured, considered good		
Open access advances	82.14	143.37
Prepayments	14.85	2.54
Balances with government authorities	0.86	0.03
Advance to suppliers	13.80	17.63
Other advances *	27.19	27.19
Deferred payroll expenditure	0.03	0.03
Interest accrued but not due on fixed deposit	0.38	0.56
Unsecured, considered doubtful		
Advance to suppliers	2.93	0.94
Gross total	142.18	192.29
Less: Impairment allowance for doubtful	2.93	0.94
advances to suppliers	2.73	0.51
Total	139.25	191.35

^{*} includes ₹ 20.48 crore (March 2019, ₹ 20.48 crore) deposited with a supplier and ₹ 6.45 crore (March 2019, ₹ 6.45 crore) deposited with Commissioner of custom. (Refer Note No 37)

Note No.18 - Share capital

Equity share capital

Particulars	As at	As at
	31.03.2020	31.03.2019
Authorised		
75,00,00,000 equity shares of ₹ 10/- each	750.00	750.00
(Previous year 75,00,00,000 equity shares		
of ₹ 10/- each)		
Issued, subscribed and fully paid up		
29,60,08,321 equity shares of ₹ 10/- each	296.01	296.01
(Previous year 29,60,08,321 equity shares		
of ₹ 10/- each)		



b) Reconciliation of shares outstanding at the beginning and at end of the year

Particulars	Shares (Nos.)	Shares (Nos.)
	For the year ended 31.03.2020	For the year ended 31.03.2019
Outstanding at the beginning of the year	29,60,08,321	29,60,08,321
Issued during the year	-	-
Outstanding at the end of the year	29,60,08,321	29,60,08,321

c) Terms and rights attached to each share.

The Company has only one class of equity shares having a par value ₹10/- per share. The holders of the equity shares are entitled to receive dividends as declared from time to time and are entitled to voting rights proportionate to their share holding at the meetings of shareholders.

d) Dividend

(₹ in crore)

Particulars	Paid during the year	
	As at 31.03.2020	As at 31.03.2019
(i) Dividend paid and recognized during the year		
Final dividend for the year ended 31st March 2019 of ₹ 4.00 (31st March 2018: ₹ 4.00) per fully paid share	118.40	118.40

(ii) Dividends not recognised at the end of the reporting period

In addition to the above dividends, the directors have recommended the payment of a final dividend of ₹ 5.50 (31st March 2019: ₹4.00) per fully paid equity share. This proposed dividend is subject to the approval of shareholders in the ensuing annual general meeting.

e) Details of shareholders holding more than 5% shares in the Company*

Name of the shareholders	As at 31.03.2020		As at 31.03.2019	
	No. of shares	% holding	No. of shares	% holding
Life Insurance Corporation of India Limited*	1,78,42,562	6.03%	1,78,70,853	6.04%
Fidelity Group*	27,482,711	9.28%	2,74,82,711	9.28%
Aditya Birla Group*	23,162,268	7.82%	2,44,89,559	8.27%

^{*} inclusive of shares held by shareholders through various schemes/its various folios

f) Shares reserved for issue under options

Information relating to PTC India Limited Employee Stock Options Scheme (ESOP), including details of options issued, exercised and lapsed during the financial year and options outstanding at the end of the reporting period, is set out in note 52.

Particulars	As at 31.03.2020	As at 31.03.2019
Equity shares for employee stock options (ESOP) (nos.)	21,000	21,000

Note No.19 - Other equity

	1	(V III croic)
Particulars	As at	As at
	31.03.2020	31.03.2019
Securities premium account	1,649.47	1,649.47
Share option outstanding account	0.12	0.12
General reserve	759.57	663.36
Contingency reserve	1.05	1.05
Retained earnings	1,270.73	1,194.07
Impairment Reserve	37.49	-
Statutory reserve (in terms of Section 45-IC of the Reserve Bank of India Act, 1961)	227.87	213.57
Special reserve (in terms of Section 36(1) (viii) of the Income tax Act, 1961)	193.02	193.02
Foreign currency monetary items translation difference account	(14.76)	(16.48)
Reserve for equity instruments through other comprehensive income	(229.55)	(230.27)
Cash Flow Hedge Reserve	(2.43)	(1.01)
Other comprehensive income/(loss)	(1.14)	(0.98)
Total	3,891.44	3,665.92

	(₹ in cro		
Part	ticulars	As at 31.03.2020	As at 31.03.2019
Res	erves & surplus		
(i)	Securities premium account		
	Opening balance and closing balance	1,649.47	1,649.47
	Sub total (i)	1,649.47	1,649.47
(ii)	Share option outstanding account		
	Opening balance and closing balance	0.12	0.12
	Sub total (ii)	0.12	0.12
(iii)	General reserve		
	Opening balance	663.36	588.47
	Add: Transferred from retained earnings	96.21	74.89
	Sub total (iii)	759.57	663.36
(iv)	Contingency reserve		
	Opening balance and closing balance	1.05	1.05
	Sub total (iv)	1.05	1.05
(v)	Retained earnings		
	Opening balance	1,194.07	1,010.37
	Add: Remeasurement of post-employment benefit obligation, net of tax	(0.16)	(0.02)
	Less: Transferred to statutory reserve u/s 45-IC of the Reserve Bank of India Act, 1934	(14.30)	(23.93)
	Less: Transfer to Impairment reserve	(37.49)	-
	Add: Profit for the year	367.55	425.28
	Less: Dividend paid	(118.40)	(118.40)
	Less: Dividend tax on dividend paid	(24.33)	(24.34)
	Less: Transfer to general reserve	(96.21)	(74.89)
	Sub total (v)	1,270.73	1,194.07



(₹ in crore)

(₹ in crore)			
Particulars	As at 31.03.2020	As at 31.03.2019	
(vi) Statutory reserve (in terms of Section 45-IC of the Reserve Bank of India Act, 1961)			
Opening balance	213.57	189.64	
Add/less: Transferred from Retained Earnings	14.30	23.93	
Sub total (vi)	227.87	213.57	
(vii) Special reserve (in terms of Section 36(1) (viii) of the Income tax Act, 1961)			
Opening balance	193.02	193.02	
Add/less: Transferred from Retained Earnings	-	-	
Sub total (vii)	193.02	193.02	
(viii) Foreign currency monetary items translation difference account			
Opening balance	(16.48)	(11.38)	
Add/(less): Effect of foreign ex-change rate variations during the year (net)	(10.75)	(15.93)	
Add/less: Amortisation for the year	12.47	10.83	
Sub total (viii)	(14.76)	(16.48)	
(ix) Reserve for equity instruments through other comprehensive income (FVOCI- Equity Investment Reserve)			
Opening balance	(230.27)	(197.20)	
Fair value gain/(loss) on equity investments for the year	0.72	(33.07)	
Sub total (ix)	(229.55)	(230.27)	
(x) Impairment Reserve			
Opening balance	-	-	
Add: Transferred from Retained Earnings	37.49	-	
Sub total (x)	37.49	-	
(xi) Cash flow hedge reserve			
Opening balance	(1.01)	-	
Add/(less): MTM of derivatives instruments	(10.79)	(1.55)	
Add/ (Less): Amount reclassified to profit or loss	8.61	-	
Add/less: Tax impact	0.76	0.54	
Sub total (xi)	(2.43)	(1.01)	
Total Reserves & surplus (i) to (xi)	3,892.58	3,666.90	
Other comprehensive income/(loss)			
Opening balance	(0.98)	(0.55)	
Additions during the year	(0.16)	(0.43)	
Total other comprehensive income/(loss)	(1.14)	(0.98)	
Grand Total other equity	3,891.44	3,665.92	

(ii) Nature and purpose of reserves:

Securities premium

Securities premium is used to record the premium on issue of shares/securities. This amount is utilised in accordance with the provisions of the relevant statutes

Share option outstanding account

The share option outstanding account is used to record the value of equity settled share based payment transactions with employees. The amounts recorded in this account are transferred to securities premium upon exercise of stock options by employees.

General Reserve

General Reserve is a free reserve which is created from retained earnings. The Company may pay dividend and issue fully paid-up bonus shares to its members out of the general reserve account, and company can use this reserve for buyback of shares.

Contingency Reserve

General Reserve is a free reserve which is created from retained earnings. The Group may use it to meet any contingency.

Retained Earnings

Retained earnings comprise of the Group's undistributed earnings after taxes.

FVOCI-Equity Investment Reserve

The Group has elected to recognise changes in the fair value of certain investments in equity securities in other comprehensive income. These changes are accumulated within FVTOCI reserve within equity. The Group transfers amounts from this reserve to retained earnings when the relevant equity securities are derecognised.

Statutory reserve (in terms of Section 45-IC of the Reserve Bank of India Act, 1961)

This reserve is maintained in accordance with the provisions of Section 45-IC of the Reserve Bank of India Act, 1961. The reserve is utilised in accordance with the provisions of the relevant statues.

Special reserve (in terms of Section 36(1)(viii) of the Income tax Act, 1961)

This reserve is maintained in accordance with the provisions of Section 36(1) (viii) of the Income tax Act, 1961. The reserve is utilised in accordance with the provisions of the relevant statues.

Foreign currency monetary items translation difference account

Foreign currency monetary items translation difference account comprises of the unamortised loss/gain on long term foreign currency monetary items (expect derivative financial instruments), for which the Previous GAAP policy is carried forward.

Cash flow hedge reserve

The Group uses hedging instruments as part of its management of foreign currency risk and interest rate risk associated with its foreign currency borrowings. To the extent these hedges are effective; the change in fair value of the hedging instrument is recognised in the cash flow hedge reserve. Amounts recognised in the cash flow hedge reserve is reclassified to profit or loss when hedged item affects profit or loss. Currency and interest rate swap contract meets the hedge accounting criteria as per Ind AS 109 and has been accounted as cash flow hedge. The Group has designated this contract in cash flow hedge relationship from January 1, 2019.

Impairment Reserve

This reserve is maintained in accordance with the RBI Circular on Implementation of Ind AS dated March 13, 2020. The reserve is utilised in accordance with the provisions of the relevant statues. (Refer Note No. 45)



Note No.20 - Non-current borrowings

(₹ in crore)

		(\ III CIOIE)
Particulars	As at 31.03.2020	As at 31.03.2019
	31.03.2020	31.03.2019
Secured		
Infrastructure Bonds	-	1.31
Debentures	231.61	275.98
External commercial borrowings from financial institutions $% \left(1\right) =\left(1\right) \left(1\right) \left$	230.17	284.39
Term Loans		
From bank	7,657.54	7,671.86
Finance lease obligations (Refer Note. No. 40)	8.42	-
From other parties/ financial institution	356.29	380.39
Unsecured loans		
Finance lease obligations (Refer Note. No. 40)	0.71	619.74
Total	8,484.74	9,233.67

- These borrowings are carried at amortised cost.
- ii) For additional information on borrowings refer Note No.-20A

Note No. 20 A- Additional information on borrowings

A Loans taken by subsidiary company - PTC Financial Services Limited Non-current borrowings

(₹ in crore)

Particulars	As at 31.03.2020	As at 31.03.2019
Secured	31.03.2020	31.03.2017
Infrastructure Bonds (i)	-	1.31
Debentures (ii)	231.61	275.98
External commercial borrowings from financial institutions (iv)	230.17	284.39
Term Loans		
From banks (iii)	6,826.96	6,775.31
Finance lease obligations	8.42	-
Total	7,297.16	7,336.99

Current borrowings / current maturity of long term borrowings

(₹ in crore)

· (vinceole)				
Particulars	As at	As at		
	31.03.2020	31.03.2019		
From banks				
Secured (v)	1,603.94	2,585.90		
Others	-	-		
Secured	3.87			
Unsecured	-	139.55		
From financial institution				
Secured	188.58	855.90		
Debt security				
Infrastructure bonds	136.37	-		
Debentures	45.00	-		
Total current borrowings	1,977.76	3,581.35		

(i) Infrastructure bonds

51,272 (March 31, 2019: 52,295) privately placed 8.25%/8.30% secured redeemable non-convertible long-term infrastructure bonds of ₹ 5,000 each (Infra Series 1) amounting to ₹ 25.63 crore (March 31, 2019: ₹ 26.15 crore) allotted on March 31, 2011 redeemable at par in 5 to 10 years commenced from March 31, 2016 are secured by way of first charge on the receivables of the assets created from the proceeds of infrastructure bonds and other unencumbered receivables of the Company to provide 100% security coverage. During the year, the company has repaid ₹ 0.51 crore (March 31, 2019: ₹ 1.45 crore) under buyback scheme exercised by eligible holders of infrastructure bonds in FY2019-20 as per terms of Infra Series 1.

221,473 (March 31, 2019: 229,460) privately placed 8.93%/9.15% secured redeemable non-convertible long-term infrastructure bonds of ₹5,000 each (Infra Series 2) amounting to ₹110.74 crore (March 31, 2019: ₹114.73 crore) allotted on March 30, 2012 redeemable at par in 5 to 15 years commencing from March 30, 2017 are secured by way of first charge on the receivables of the assets created from the proceeds of infrastructure bonds and other receivables of the Company to provide the 100% security coverage. During the year, the company has repaid ₹3.99 crore (March 31, 2019: ₹8.11 crore) under buyback scheme exercised by eligible holders of infrastructure bonds in FY2019-20 as per terms of Infra Series 2.

(ii) Debentures

900 (March 31, 2019: 900) privately placed 10.50% secured redeemable non-convertible debentures of ₹ 500,000 each (March 31, 2019: ₹ 666,667 each) (Series 3) amounting to ₹ 45.00 crore (March 31, 2019: ₹ 60.00 crore) were allotted on January 27, 2011 redeemable at par in six equal annual instalments commencing from January 26, 2018.

Series 3 debentures are secured by way of mortgage of immovable building and first charge by way of hypothecation of the receivables of the loan assets created from the proceeds of respective debentures. Further, the same have also been secured by pari-passu charge by way of hypothecation of the receivables of loan assets created by the Company out of its own sources which are not charged to any other lender of the Company to the extent of 125% of debentures.

2,135 (March 31, 2019: 2,135) privately placed 9.62% secured redeemable non-convertible debentures of ₹ 670,000 each (March 31, 2019: ₹ 1,000,000 each) (Series 4) amounting to ₹ 143.05 crore (March 31, 2019: ₹ 213.50 crore were allotted on June 03, 2015 redeemable at par in 3 tranches divided in 33% of face value on May 28, 2019, 33% of face value on May 28, 2021 and balance 34% of face value on May 28, 2025.

Series 4 debentures are secured by way of first charge by way of hypothecation of the specified receivables of the Company comprising asset cover of at least 110% of the amount of the Debentures.

1,500 (March 31, 2019: 1,500) privately placed 9.80% secured redeemable non-convertible debentures of ₹ 600,000 each (March 31, 2019: 8,00,000 each (Series 5) amounting to ₹ 90.00 crore (March 31, 2019: ₹ 120.00 crore) were allotted on June 16, 2015 redeemable at par in five equal annual instalments commencing from June 12, 2018.

Series 5 debentures are secured by way of first ranking exclusive charge by way of hypothecation of the identified receivables of the Company comprising asset cover of at least 100% of the amount of the Debentures.

(iii) Term loans

Term loans from banks carry interest ranging from 7.80% to 9.75% p.a. The loans carry various repayment schedules according to their respective sanctions and thus are repayable in 12 to 48 quarterly instalments. The loans are secured by first pari-passu charge on receivables of loan assets by way of hypothecation (other than assets created/to be created in favour of specific lenders) so that lenders should have at least 100%/111% security coverage on its outstanding loan at all times during the currency of the loan.



(iv) External commercial borrowings

External Commercial Borrowings (""ECB"") carry interest ranging from 3 months LIBOR+1.90% to LIBOR+3.10% p.a. The loans are repayable in 32/36 equal quarterly instalments as per the due dates specified in the respective loan agreements. The borrowings are secured by way of first ranking exclusive charge on all present and future receivables of the eligible loan assets created by the proceeds of ECB.During the year ended March 31, 2020, four quaterly repayments of ECB loans has been made amounting to USD 11,638,888 (₹ 81.11 Crore).

(v) Short term loans

Term loans from banks/financial institution are secured by first pari passu/exclusive charge on all present and future receivables of the standard loan

assets of the Company except the charge created/ to be created in favour of specific lender(s) for receivables of the specific loan assets created/ to be created out of their loan proceeds, so that lenders should have at least 100%-111% security coverage on their respective outstanding loan at all times during the currency of the loan.

(iv) Term loan from financial institution

Short term loan from financial institution carry interest of 11% p.a. The loan is repayable in 12 equated monthly instalments. The loan is secured by first pari-passu charge on receivables of loan assets by way of hypothecation (other than assets created/ to be created in favour of specific lenders) so that lenders should have at least 110% security coverage on its outstanding loan at all times during the currency of the loan.

B Loans taken by subsidiary company - PTC Energy Limited

(i) Term loans from Banks Comprises of:

S	Particulars	As at 31st M	arch, 2020	As at 31st M	arch, 2019
No		Non Current	Current	Non Current	Current
	30 MW Gamesa Project at Jaora, Madhya Pradesh				
a.	- ICICI Bank Limited	48.27	5.00	53.18	5.00
	- State Bank of India	19.27	1.94	21.08	1.94
	50 MW Gamesa Project at Molagavalli, Andhra Pradesh				
b.	- Bank of India	56.30	6.04	62.32	6.04
D.	- ICICI Bank Limited	78.23	7.85	86.07	7.85
	- Oriental Bank of Commerce	50.36	5.66	55.97	5.66
	49.3 MW GE Project at Kandimallayapalli, Andhra Pradesh				
	- Bank of India	33.25	3.77	36.99	3.77
c.	- ICICI Bank Limited	58.02	5.83	63.81	5.83
	- South Indian Bank Limited	75.13	7.55	82.62	7.55
d.	49.5 MW ReGen Project at Devenkonda, Andhra Pradesh				
a.	- State Bank of India	213.57	11.65	225.17	9.06
	50 MW Gamesa Project at Bableshwar, Karnataka				
	- Canara Bank	43.04	3.36	35.66	3.36
e.	- Central Bank of India	43.67	3.36	46.35	3.36
	- IndusInd Bank Limited	43.50	3.33	53.88	3.83
	40 MW Inox Project at Payalakuntla, Andhra Pradesh				
f.	- South Indian Bank Limited	38.47	2.80	41.67	2.80
	- IndusInd Bank Limited	29.51	2.02	31.78	2.02
	Total	830.58	70.15	896.55	68.07



(ii) Terms of Repayment:

S No	Particulars	Effective interest rate per annum	Repayable (Total No. of Quarterly instalments)	Amount of Installment (in ₹ Lakhs) facility denotes the number of installments from time to time)	Installments due as at 31st March, 2020	Last installment due on
	30 MW Gamesa Project at Jaora, Madhya Pradesh					
a.	- ICICI Bank Limited	10.33%	56	125.00	43	December, 2030
	- State Bank of India	10.54%	56	48.48	44	March, 2031
ь.	50 MW Gamesa Project at Molagavalli, Andhra Pradesh					
	- Bank of India	9.92%	53	88.46	44	March, 2031
	- ICICI Bank Limited - 1	9.88%	53	102.92	44	March, 2031
	- ICICI Bank Limited - 2	9.88%	53	93.41	44	March, 2031
	- Oriental Bank of Commerce	9.92%	53	98.57	44	March, 2031
c.	49.3 MW GE Project at Kandimallayapalli, Andhra Pradesh					
	- Bank of India	9.92%	53	94.34	44	March, 2031
	- ICICI Bank Limited	9.91%	53	145.78	44	March, 2031
	- South Indian Bank Limited	9.90%	53	188.68	44	March, 2031
d.	49.5 MW ReGen Project at Devenkonda, Andhra Pradesh					
	- State Bank of India	9.77%	58 Quarterly	Structured installments	50	September, 2032
e.	50 MW Gamesa Project at Bableshwar, Karnataka					
			2 Quarterly	1.25% of the facility		
			16 Quarterly	1.50% of the facility		
	Canara Bank	10.14%	16 Quarterly	1.75% of the facility	45	June, 2031
	Canala Bank	10.1770	8 Quarterly	2.00% of the facility	L 2	June, 2001
			8 Quarterly	2.25% of the facility		
			5 Quarterly	2.30% of the facility		
			2 Quarterly	1.25% of the facility		
			16 Quarterly	1.50% of the facility		
	Central Bank	10.10%	16 Quarterly	1.75% of the facility	45	June, 2031
			8 Quarterly	2.00% of the facility		, , , , , , , , , , , , , , , , , , ,
			8 Quarterly	2.25% of the facility		
			5 Quarterly	2.23% of the facility		
			2 Quarterly	1.25% of the facility		
			16 Quarterly	1.50% of the facility		
	IndusInd Bank Limited	9.43%	16 Quarterly	1.75% of the facility	45	June, 2031
			8 Quarterly	2.00% of the facility		
			8 Quarterly	2.25% of the facility 2.30% of the facility		
			5 Quarterly	2.50% of the facility		I



(₹ in crore)

S No	Particulars	Effective interest rate per annum	Repayable (Total No. of Quarterly instalments)	Amount of Installment (in ₹ Lakhs) facility denotes the number of installments from time to time)	Installments due as at 31st March, 2020	Last installment due on
f.	40 MW Inox Project at Payalakuntla, Andhra Pradesh					
			12 Quarterly	1.40% of the facility		
			4 Quarterly	1.50% of the facility		
		10.31%	4 Quarterly	1.60% of the facility	47	December, 2031
	South Indian Bank Limited		4 Quarterly	1.70% of the facility		
			4 Quarterly	1.80% of the facility		
			12 Quarterly	2.00% of the facility		
			8 Quarterly	2.10% of the facility		
			1 Quarterly	2.26% of the facility		
			2 Quarterly	2.27% of the facility		
			4 Quarterly	2.30% of the facility		
			12 Quarterly	1.40% of the facility		
			4 Quarterly	1.50% of the facility		
			4 Quarterly	1.60% of the facility		
			4 Quarterly	1.70% of the facility		
	IndusInd Bank Limited	10.18%	4 Quarterly	1.80% of the facility	47	December, 2031
	Indusing bank Limited	10.10%	12 Quarterly	2.00% of the facility	47	December, 2031
			8 Quarterly	2.10% of the facility		
			1 Quarterly	2.26% of the facility		
			2 Quarterly	2.27% of the facility		
			4 Quarterly	2.30% of the facility]	

(iii) Term loans from Others Comprises of:

S			larch, 2020	As at 31st March, 2019		
No		Non Current	Current	Non Current	Current	
	20 MW Inox Project at Nipaniya, Madhya Pradesh					
a.	- Rural Electrification Corporation Limited	58.50	5.88	64.33	5.88	
1.	40 MW Inox Project at Payalakuntla, Madhya Pradesh					
b.	- Tata Cleantech Capital Limited	79.98	5.44	85.80	5.44	
	49.3 MW GE Project at Kandimallayapalli, Andhra Pradesh					
c.	- India Infrastructure Finance Company Limited	59.55	2.67	62.13	2.67	
d.	50 MW Gamesa Project at Molagavalli, Andhra Pradesh					
a.	- India Infrastructure Finance Company Limited	29.69	1.90	31.56	1.90	
	50 MW Gamesa Project at Bableshwar, Karnataka					
e.	- Aditya Birla Finance Limited	128.57	9.80	136.57	9.68	
	Total	356.29	25.69	380.39	25.57	



(iv) Terms of Repayment:

S No	Particulars	Effective	Repayable	Amount of	Installments	(₹ in crore)				
		interest rate per annum	(Total No. of instalments)	Installment (in ₹ Lakhs) (facility denotes the disbursement amount from time to time)	due as at 31st March, 2020	installment due on				
	20 MW Inox Project at Nipaniya, Madhya Pradesh									
a.	Rural Electrification Corporation Limited (20 MW Project at Nipaniya, Madhya Pradesh)	10.61%	56 (Quarterly)	146.95	44	March, 2031				
b.	40 MW Inox Project at Payalakuntla, Madhya Pradesh									
			12 Quarterly	1.40% of the facility						
			4 Quarterly	1.50% of the facility						
			4 Quarterly	1.60% of the facility						
			4 Quarterly	1.70% of the facility		_				
	Tata Cleantech Capital Limited	10.66%	4 Quarterly	1.80% of the facility	47	December, 2031				
			12 Quarterly	2.00% of the facility	-			,		
			8 Quarterly	2.10% of the facility						
			1 Quarterly	2.26% of the facility						
			2 Quarterly	2.27% of the facility 2.30% of the facility						
c,	49.3 MW GE Project at Kandimallayapalli, Andhra Pradesh		4 Quarterly	2.30% of the facility						
			30 Quarterly	0.89% of the facility						
			6 Quarterly	1.00% of the facility						
			1 Quarterly	1.87% of the facility	1					
	India Infrastructure Finance Company Limited	9.90%	11 Quarterly	1.89% of the facility	51	December, 2032				
	* /		1 Quarterly	2.00% of the facility	-		,			
			4 Quarterly	2.89% of the facility						
			8 Quarterly	3.89% of the facility						
d,	50 MW Gamesa Project at Molagavalli, Andhra Pradesh		10 1	,						
			30 Quarterly	0.89% of the facility						
			11 Quarterly	1.89% of the facility						
			6 Quarterly	1.00% of the facility	1					
	India Infrastructure Finance Company Limited	9.95%	1 Quarterly	1.83% of the facility	52	March, 2033				
			1 Quarterly	2.00% of the facility	1					
			4 Quarterly	2.89% of the facility	†					
			8 Quarterly	3.89% of the facility	1					
e.	50 MW Comesa Project at Robleshyver Vermetals		o Quarterly	3.05 % of the facility						
	50 MW Gamesa Project at Bableshwar, Karnataka		2 Quarterly	1.25% of the facility						
				1.50% of the facility	-					
			16 Quarterly	,	-					
	Aditya Birla Finance Limited	9.40%	16 Quarterly	1.75% of the facility	45	June, 2031				
	Take, a Data I marice Dimited	7.1070	8 Quarterly	2.00% of the facility						
			8 Quarterly	2.25% of the facility						
			5 Quarterly	2.30% of the facility						



(v) Current borrowings

(₹ in crore)

Particulars	As at 31.03.2020	As at 31.03.2019
Secured		
Working capital demand loan *	6.00	30.00
Line of Credit/Short Term Loan**	12.00	-
Unsecured		
Line of credit / short term loan	-	28.10
Total	18.00	58.10

- Loan from Federal Bank is secured by Post dated cheques
- *** Loan from ICICI Bank is secured by Second Charge over all the movable assets including but not limited to plant and machinery, machinery spares, tools, spares and accessories by way of hypothecation of their respective projects.

Unsecured Loan from Vijaya Bank.

(vi) Borrowing note

Securities of the term loans are given as below:

ICICI Bank Limited (30 MW in Jaora, Ratlam District, Madhya Pradesh)

The Facilities, interest thereon and all other amounts outstanding in respect thereof are secured interalia by a first ranking mortgage/hypothecation/ assignment/ security interest/ charge, including but without limitation upon:

- First charge over the entire immovable properties of the Borrower in relation to the project, by way of mortgage;
- First Charge over all the movable property, plant and equipment including but not limited to plant & machinery, machinery spares, tools, spares and accessories of the Project by way of hypothecation;
- c) Assignment overall or any of the rights under the Project Documents including Power Purchase agreements, documents, insurance policies relating to the power plant, rights, titles, permits / approvals, clearances and all benefits incidental thereto of the "Project" except to the extent not permitted by government authorities / law;
- First Charge by way of hypothecation on all current assets of project (present and future) including but not limited to book debt, operating cash-flows, receivables, commissions, revenues of whatsoever nature and wherever arising;
- In relation to The Project all bank accounts including but not limited to the Debt Service Reserve Account (DSRA) and Trust & Retention Accounts.

Above mentioned security to be shared on pari-passu basis with senior debt/ LC/LUT and BG facility availed/ to be availed by the Borrower to the extent approved by lenders.

State Bank of India (30 MW in Jaora, Ratlam District, Madhya Pradesh)

Primary Security: The TL Facility, together with interest, liquidated damages, costs and whatsoever payable to the Lenders and their trustees shall be secured inter alia by:

- First charge over the entire immovable properties of the Borrower in relation to the project, by way of mortgage;
- First Charge over all the movable property, plant and equipment including but not limited to plant & machinery, machinery spares, tools, spares and accessories of the Project by way of hypothecation;

- c) Assignment overall or any of the rights under the Project Documents including Power Purchase agreements, documents, insurance policies relating to the power plant, rights, titles, permits / approvals, clearances and all benefits incidental thereto of the "Project" except to the extent not permitted by government authorities / law;
- d) First Charge by way of hypothecation on all current assets of project(present and future) including but not limited to book debt, operating cash-flows, receivables, commissions, revenues of whatsoever nature and wherever arising;
- e) In relation to the Project all bank accounts including but not limited to the Debt Service Reserve Account (DSRA) and Trust & Retention Accounts.

The above mentioned security shall rank pari-passu basis with the Lenders of the RTL facility.

Bank of India (50 MW, Molagavalli)

The Facilities, interest thereon and all other amounts outstanding in respect thereof are secured in favour of the Lender/security trustee inter alia by a first ranking mortgage/ hypothecation/ assignment/ security interest/ charge, including but without limitation upon:

- a) First charge over the entire immovable properties of the Borrower located in Kurnool, Andhra Pradesh in relation to the Project;
- b) First charge over all the movable property, plant and equipment including but not limited to plant & machinery, machinery spares, tools, spares and accessories of the Project by way of hypothecation;
- c) Assignment overall or any of the rights under the Project Documents including Power Purchase agreements, documents, insurance policies relating to the power plant, rights, titles, permits / approvals, clearances and all benefits incidental thereto of the "Project" except to the extent not permitted by government authorities / law;
- d) First charge by way of hypothecation on operating cash-flows and receivables of the Project (present and future);
- Negative lien on all other current assets of the Borrower (present and future) excluding operating cash-flows and receivables;
- f) In relation to the Project, all the bank accounts including but not limited to the Debt Service Reserve Account (DSRA) and Trust & Retention accounts.

Above mentioned Security except (d) to be shared on pari passu basis with senior debt/ LC/LUT and BG facility availed/ to be availed by the Borrower for the Project to the extent approved by lenders.

ICICI Bank Limited (50 MW, Molagavalli)

The Facilities, interest thereon and all other amounts outstanding in respect thereof are secured in favour of the Lender/security trustee inter alia by a first ranking mortgage/ hypothecation/ assignment/ security interest/ charge, including but without limitation upon:

- a) First charge over the entire immovable properties of the Borrower located in Kurnool, Andhra Pradesh in relation to the Project;
- b) First charge over all the movable property, plant and equipment including but not limited to plant & machinery, machinery spares, tools, spares and accessories of the Project by way of hypothecation;
- c) Assignment overall or any of the rights under the Project Documents including Power Purchase agreements, documents, insurance policies relating to the power plant, rights, titles, permits / approvals, clearances and all benefits incidental thereto of the "Project" except to the extent not permitted by government authorities / law;
- first charge by way of hypothecation on operating cash-flows and receivables of the Project (present and future);



- Negative lien on all other current assets of the Borrower (present and future) excluding operating cash-flows and receivables;
- f) In relation to the Project, all the bank accounts including but not limited to the Debt Service Reserve Account (DSRA) and Trust & Retention accounts.

Above mentioned Security except (e) to be shared on pari passu basis with senior debt/ LC/LUT and BG facility availed/ to be availed by the Borrower for the Project to the extent approved by lenders.

Oriental Bank of Commerce (50 MW, Molagavalli)

The Facilities, interest thereon and all other amounts outstanding in respect thereof are secured in favour of the Lender/security trustee inter alia by a first ranking mortgage/ hypothecation/ assignment/ security interest/ charge, including but without limitation upon:

- First charge over the entire immovable properties of the Borrower located in Kurnool, Andhra Pradesh in relation to the Project;
- First charge over all the movable property, plant and equipment including but not limited to plant & machinery, machinery spares, tools, spares and accessories of the Project by way of hypothecation;
- c) Assignment overall or any of the rights under the Project Documents including Power Purchase agreements, documents, insurance policies relating to the power plant, rights, titles, permits / approvals, clearances and all benefits incidental thereto of the "Project" except to the extent not permitted by government authorities / law;
- d) First charge by way of hypothecation on operating cash-flows and receivables of the Project (present and future);
- Negative lien on all other current assets of the Borrower (present and future) excluding operating cash-flows and receivables;
- f) In relation to the Project, all the bank accounts including but not limited to the Debt Service Reserve Account (DSRA) and Trust & Retention accounts.

Above mentioned Security except (e) to be shared on pari passu basis with senior debt/ LC/LUT and BG facility availed/ to be availed by the Borrower for the Project to the extent approved by lenders.

Bank of India (49.3 MW, Kandimallayapalli)

- The Facility together with all interest, liquidated damages, processing fee, premia on prepayment, costs, charges, expenses and other monies whatsoever stipulated in or payable under the Facility Agreement are secured in favour of the Lender/Security Trustee ranking on first charge basis by way of:
 - a) Mortgage over the entire immovable properties of the Borrower in relation to the Project;
 - Hypothecation over all the movable property, plant and equipment including but not limited to plant & machinery, machinery spares, tools, spares and accessories of the Project;
 - c) Assignment overall or any of the rights under the Project Documents including Power Purchase agreements, documents, insurance policies relating to the power plant, rights, titles, permits / approvals, clearances and all benefits incidental thereto of the "Project" except to the extent not permitted by government authorities / law;
 - d) Hypothecation on operating cash- flows and receivables of the Project (present and future);
 - Negative lien on all current assets of the Borrower (present and future) excluding operating cash-flows and receivables;

- f) Hypothecation of Project accounts including but not limited to Trust and Retention account and Debt Service Reserve Account (DSRA).
- 2) The Security to be created shall rank pari passu by way of first charge with senior debt/LC/LUT and BG facility availed/to be availed by the Borrower to the extent approved by the lenders.

ICICI Bank Limited (49.3 MW, Kandimallayapalli)

- The Facility together with all interest, liquidated damages, processing fee, premia on prepayment, costs, charges, expenses and other monies whatsoever stipulated in or payable under the Facility Agreement are secured in favour of the Lender/Security Trustee ranking on first charge basis by way of:
 - Mortgage over the entire immovable properties of the Borrower in relation to the Project;
 - Hypothecation over all the movable property, plant and equipment including but not limited to plant & machinery, machinery spares, tools, spares and accessories of the Project;
 - c) Assignment overall or any of the rights under the Project Documents including Power Purchase agreements, documents, insurance policies relating to the power plant, rights, titles, permits / approvals, clearances and all benefits incidental thereto of the "Project" except to the extent not permitted by government authorities / law;
 - d) Hypothecation on operating cash- flows and receivables of the Project (present and future);
 - Negative lien on all current assets of the Borrower (present and future) excluding operating cash- flows and receivables;
 - f) Hypothecation of Project accounts including but not limited to Trust and Retention account and Debt Service Reserve Account (DSRA).
- 2) The Security to be created shall rank pari passu by way of first charge with senior debt/LC/LUT and BG facility availed/to be availed by the Borrower to the extent approved by the lenders.

South Indian Bank Limited (49.3 MW, Kandimallayapalli)

- The Facility together with all interest, liquidated damages, processing fee, premia on prepayment, costs, charges, expenses and other monies whatsoever stipulated in or payable under the Facility Agreement are secured in favour of the Lender/Security Trustee ranking on first charge basis by way of:
 - a) Mortgage over the entire immovable properties of the Borrower in relation to the Project;
 - Hypothecation over all the movable property, plant and equipment including but not limited to plant & machinery, machinery spares, tools, spares and accessories of the Project;
 - c) Assignment overall or any of the rights under the Project Documents including Power Purchase agreements, documents, insurance policies relating to the power plant, rights, titles, permits / approvals, clearances and all benefits incidental thereto of the "Project" except to the extent not permitted by government authorities / law;
 - d) Hypothecation on operating cash- flows and receivables of the Project (present and future);
 - Negative lien on all current assets of the Borrower (present and future) excluding operating cash- flows and receivables;
 - f) Hypothecation of Project accounts including but not limited to Trust and Retention account and Debt Service Reserve Account (DSRA).



2) The Security to be created shall rank pari passu by way of first charge with senior debt/LC/LUT and BG facility availed/to be availed by the Borrower to the extent approved by the lenders.

State Bank of India (49.5 MW, Devenkonda)

The Security for the lending shall inter-alia, include:

- First charge over all immovable properties/ assets of Project, both present and future, except common facilities;
- First charge by way of hypothecation of all present and future movable assets of the Project including but not limited to plant and machinery, machinery spares, tools and accessories, furniture, fixtures, vehicles, etc;
- First charge on the borrower's book debts, operating cash flows, receivables, commissions, revenue of whatsoever nature and wherever arising, present and future specific to the Project;
- First charge on all intangibles including but not limited to goodwill, uncalled capital, present and future of the borrower specific to the Project;
- e) First charge on all accounts of the borrower including but not limited to Escrow Account/ Trust & Retention account (TRA) and Debt Service Reserve Account (DSRA), specific to the Project;
- f) Hypothecation charge/assignment of security interest of all the Borrower's project rights and rights pertaining to the common facilities (including Right of Way, if any, for transmission line up to the delivery point for electricity, access roads, evacuation rights), titles, interest, benefits in the existing and future Project documents, letter of credit, guarantee (including advance bank guarantees received from EPC Contractor to the extent permissible by law) and insurance policies issued in favour of the Borrower, specific to the Project.

Canara Bank (50 MW, Bableshwar)

The Security for the lending shall inter-alia, include:

- a) First charge overall immovable properties/ assets of Project, both present and future;
- First charge by way of hypothecation of all present and future movable assets of the Project including but not limited to plant and machinery, machinery spares, tools and accessories, furniture, fixtures, vehicles, etc;
- First charge on the borrower's book debts, operating cash flows, receivables, commissions, revenue of whatsoever nature and wherever arising, present and future specific to the Project;
- First charge on all intangibles including but not limited to goodwill, uncalled capital, present and future of the borrower specific to the Project;
- First charge on all accounts of the borrower including but not limited to Escrow Account/ Trust & Retention account (TRA) and Debt Service Reserve Account (DSRA), specific to the Project;
- f) Hypothecation charge/assignment of interest of all the Borrower's project rights (including Right of Way, if any, for transmission line up to the delivery point for electricity), titles, interest, benefits in the existing and future Project documents, letter of credit, guarantee and insurance policies issued in favour of the Borrower, specific to the Project.

Central Bank of India (50 MW in Bableshwar)

The Security for the lending shall inter-alia, include:

- First charge over all immovable properties/ assets of Project, both present and future;
- First charge by way of hypothecation of all present and future movable assets of the Project including but not limited to plant and machinery, machinery spares, tools and accessories, furniture, fixtures, vehicles, etc;
- First charge on the borrower's book debts, operating cash flows, receivables, commissions, revenue of whatsoever nature and wherever arising, present and future specific to the Project;
- d) First charge on all intangibles including but not limited to goodwill, uncalled capital, present and future of the borrower specific to the Project;
- e) First charge on all accounts of the borrower including but not limited to Escrow Account/ Trust & Retention account (TRA) and Debt Service Reserve Account (DSRA), specific to the Project;
- f) Hypothecation charge/assignment of interest of all the Borrower's project rights (including Right of Way, if any, for transmission line up to the delivery point for electricity), titles, interest, benefits in the existing and future Project documents, letter of credit, guarantee and insurance policies issued in favour of the Borrower, specific to the Project.

Indusind Bank Limited (50 MW in Bableshwar)

The Security for the lending shall inter-alia, include:

- a) First charge over all immovable properties/ assets of Project, both present and future;
- First charge by way of hypothecation of all present and future movable assets of the Project including but not limited to plant and machinery, machinery spares, tools and accessories, furniture, fixtures, vehicles, etc;
- First charge on the borrower's book debts, operating cash flows, receivables, commissions, revenue of whatsoever nature and wherever arising, present and future specific to the Project;
- First charge on all intangibles including but not limited to goodwill, uncalled capital, present and future of the borrower specific to the Project;
- e) First charge on all accounts of the borrower including but not limited to Escrow Account/ Trust & Retention account (TRA) and Debt Service Reserve Account (DSRA), specific to the Project;
- f) Hypothecation charge/assignment of interest of all the Borrower's project rights (including Right of Way, if any, for transmission line up to the delivery point for electricity), titles, interest, benefits in the existing and future Project documents, letter of credit, guarantee and insurance policies issued in favour of the Borrower, specific to the Project.

South Indian Bank Limited (40MW in Payalakuntla)

The Security for the lending shall inter-alia, include:

- a) First charge over all immovable properties/ assets of Project, both present and future;
- First charge by way of hypothecation of all present and future movable assets of the Project including but not limited to plant and machinery, machinery spares, tools and accessories, furniture, fixtures, vehicles, etc;



- First charge on the borrower's book debts, operating cash flows, receivables, commissions, revenue of whatsoever nature and wherever arising, present and future specific to the Project;
- d) First charge on all intangibles including but not limited to goodwill, uncalled capital, present and future of the borrower specific to the Project;
- First charge on all accounts of the borrower including but not limited to Escrow Account/ Trust & Retention account (TRA) and Debt Service Reserve Account (DSRA), specific to the Project;
- f) Hypothecation charge/assignment of interest of all the Borrower's project rights (including Right of Way, if any, for transmission line up to the delivery point for electricity), titles, interest, benefits in the existing and future Project documents, letter of credit, guarantee and insurance policies issued in favour of the Borrower, specific to the Project.

Indusind Bank Limited (40 MW in Payalakuntla)

The Security for the lending shall inter-alia, include:

- a) First charge over all immovable properties/ assets of Project, both present and future;
- First charge by way of hypothecation of all present and future movable assets of the Project including but not limited to plant and machinery, machinery spares, tools and accessories, furniture, fixtures, vehicles, etc;
- First charge on the borrower's book debts, operating cash flows, receivables, commissions, revenue of whatsoever nature and wherever arising, present and future specific to the Project;
- First charge on all intangibles including but not limited to goodwill, uncalled capital, present and future of the borrower specific to the Project;
- e) First charge on all accounts of the borrower including but not limited to Escrow Account/ Trust & Retention account (TRA) and Debt Service Reserve Account (DSRA), specific to the Project;
- f) Hypothecation charge/assignment of interest of all the Borrower's project rights (including Right of Way, if any, for transmission line up to the delivery point for electricity), titles, interest, benefits in the existing and future Project documents, letter of credit, guarantee and insurance policies issued in favour of the Borrower, specific to the Project.

Rural Electrification Corporation Limited (20 MW in Nipaniya, Mandsaur District, Madhya Pradesh)

The entire Rupee Term Loan together with interest, costs, expenses and all other monies whatsoever accruing out of the Loan Agreement are secured in the form and manner as under REC.

 a) By Mortgage: Exclusive first charge by way of mortgage of all immovable assets pertaining to the project (20MW wind in Nipaniya).

AND

b) By Hypothecation: First Charge by way of hypothecation of all the Borrower's movable properties, including plant and machinery spare, equipment, tools and accessories, furniture, fixtures, vehicles, stocks and all other movable assets, created/ to be created in the project (20 MW Wind in Nipaniya) (and also first charge by way of hypothecation/assignment of all the book debts, bills, receivables, monies including bank accounts, claims of all kinds and stocks including consumables and other general stores, arising out of the project. Only book debts, bills, receivables and stocks excluding stores relating to plant and machinery shall be subject to the first charge in favour of Working Capital Lenders and second charge in favour of REC.

AND

- c) By Assignment: A first charge by way of assignment or creation of security interest including all rights, title, interest, benefits, claims and demands whatsoever of the project-
 - a) in the Project documents/Contracts, as amended, varied or supplemented from time to time;
 - in the Clearances relating to the project (investor approval etc) and
 - c) all insurance Contracts/Insurance Proceeds;

TATA Cleantech (40 MW Payalakuntla)

The Security for the lending shall inter-alia, include:

- a) First charge over all immovable properties/ assets of Project, both present and future;
- First charge by way of hypothecation of all present and future movable assets of the Project including but not limited to plant and machinery, machinery spares, tools and accessories, furniture, fixtures, vehicles, etc;
- First charge on the borrower's book debts, operating cash flows, receivables, commissions, revenue of whatsoever nature and wherever arising, present and future specific to the Project;
- First charge on all intangibles including but not limited to goodwill, uncalled capital, present and future of the borrower specific to the Project;
- e) First charge on all accounts of the borrower including but not limited to Escrow Account/ Trust & Retention account (TRA) and Debt Service Reserve Account (DSRA), specific to the Project;
- f) Hypothecation charge/assignment of interest of all the Borrower's project rights (including Right of Way, if any, for transmission line up to the delivery point for electricity), titles, interest, benefits in the existing and future Project documents, letter of credit, guarantee and insurance policies issued in favour of the Borrower, specific to the Project.

India Infrastructure Finance Company Limited (49.3 MW Kandimallayapalli)

- 1) The Facility together with all interest, liquidated damages, processing fee, premia on prepayment, costs, charges, expenses and other monies whatsoever stipulated in or payable under the Facility Agreement are secured in favour of the Lender/Security Trustee ranking on first charge basis by way of:
 - a) Mortgage over the entire immovable properties of the Borrower in relation to the Project;
 - Hypothecation over all the movable property, plant and equipment including but not limited to plant & machinery, machinery spares, tools, spares and accessories of the Project;
 - c) Assignment overall or any of the rights under the Project Documents including Power Purchase agreements, documents, insurance policies relating to the power plant, rights, titles, permits / approvals, clearances and all benefits incidental thereto of the "Project" except to the extent not permitted by government authorities / law;
 - d) Hypothecation on operating cash- flows and receivables of the Project (present and future);



- Negative lien on all current assets of the Borrower (present and future) excluding operating cash- flows and receivables;
- f) Hypothecation of Project accounts including but not limited to Trust and Retention account and Debt Service Reserve Account (DSRA).
- 2) The Security to be created shall rank pari passu by way of first charge with senior debt/LC/LUT and BG facility availed/to be availed by the Borrower to the extent approved by the lenders.

India Infrastructure Finance Company Limited (50 MW Molagavalli)

The Facilities, interest thereon and all other amounts outstanding in respect thereof are secured in favour of the Lender/security trustee inter alia by a first ranking mortgage/ hypothecation/ assignment/ security interest/ charge, including but without limitation upon:

- a) First charge over the entire immovable properties of the Borrower located in Kurnool, Andhra Pradesh in relation to the Project;
- First charge over all the movable property, plant and equipment including but not limited to plant & machinery, machinery spares, tools, spares and accessories of the Project by way of hypothecation;
- c) Assignment overall or any of the rights under the Project Documents including Power Purchase agreements, documents, insurance policies relating to the power plant, rights, titles, permits / approvals, clearances and all benefits incidental thereto of the "Project" except to the extent not permitted by government authorities / law;
- e) First charge by way of hypothecation on operating cash-flows and receivables of the Project (present and future);
- f) Negative lien on all other current assets of the Borrower (present and future) excluding operating cash-flows and receivables;

g) In relation to the Project, all the bank accounts including but not limited to the Debt Service Reserve Account (DSRA) and Trust & Retention accounts.

Above mentioned Security except (e) to be shared on pari passu basis with senior debt/ LC/LUT and BG facility availed/ to be availed by the Borrower for the Project to the extent approved by lenders.

Aditya Birla Finance Limited (50 MW, Bableshwar)

The Security for the lending shall inter-alia, include:

- a) First charge over all immovable properties/ assets of Project, both present and future;
- First charge by way of hypothecation of all present and future movable assets of the Project including but not limited to plant and machinery, machinery spares, tools and accessories, furniture, fixtures, vehicles, etc;
- First charge on the borrower's book debts, operating cash flows, receivables, commissions, revenue of whatsoever nature and wherever arising, present and future specific to the Project;
- d) First charge on all intangibles including but not limited to goodwill, uncalled capital, present and future of the borrower specific to the Project;
- e) First charge on all accounts of the borrower including but not limited to Escrow Account/ Trust & Retention account (TRA) and Debt Service Reserve Account (DSRA), specific to the Project;
- f) Hypothecation charge/assignment of interest of all the Borrower's project rights (including Right of Way, if any, for transmission line up to the delivery point for electricity), titles, interest, benefits in the existing and future Project documents, letter of credit, guarantee and insurance policies issued in favour of the Borrower, specific to the Project.

C Loans taken by Parent company - PTC India Limited

(i) Current borrowing

(₹ in crore)

		()
Particulars	As at	As at
	31.03.2020	31.03.2019
From bank:		
Secured		
- Short term loan	275.39	154.00
- Cash credit	221.45	-
Unsecured		
- Short term loan	255.00	20.00
- Cash credit	-	138.74
- Commercial paper	80.00	-
Total	831.84	312.74

Detail of borrowings

Name of Bank / Nature of Security	As at 31.03.2020 (%)	As at 31.03.2019 (%)		As at 31.03.2019 (In Crore)
Allahabad Bank (Short term loan) - First Pari-Passu charge on book debts / receivables of the company, present and future	7.80%	8.25%	120.41	154.00
Canara Bank (Cash credit) - First Pari-Passu charge on book debts / receivables of the company, present and future. (Unsecured as on 31.03.2019)	8.90%	8.85%	221.45	138.74
Federal Bank (Short term loan) - Unsecured	7.80%	8.85%	23.73	20.00



Name of Bank / Nature of Security	As at 31.03.2020 (%)	As at 31.03.2019 (%)	As at 31.03.2020 (in Crore)	As at 31.03.2019 (In Crore)
Corporation Bank (Short term loan) - First Pari-Passu charge on book debts / receivables of the company, present and future	7.60%	0.00%	4.98	-
Corporation Bank (Short term loan) - First Pari-Passu charge on book debts / receivables of the company, present and future	7.55%	0.00%	150.00	-
ICICI (Short term loan) - Unsecured	7.80%	0.00%	155.00	-
ICICI (Short term loan) - Unsecured	8.20%	0.00%	76.27	-
Kotak Mahindra (Commercial Paper) - Unsecured	6.85%	0.00%	80.00	-

⁽i) There has been no default in repayment of any loan and interest thereon.

Note No.21 - Other financial liabilities

(₹ in crore)

Particulars	As at 31.03.2020	As at 31.03.2019
Deferred processing/upfront fees	9.39	17.27
Derivative liabilities	-	0.23
Security deposit from borrowers	82.98	57.73
Total	92.37	75.23

The carrying values of the financial liabilities disclosed above are considered to be a reasonable approx. of their fair values.

Note No.22 - Non-current provisions

(₹ in crore)

		(t iii erere)
Particulars	As at 31.03.2020	As at 31.03.2019
Provision for employee benefits	11.55	9.51
Provision for litigation	1.12	-
Total	12.67	9.51

Disclosures required by Ind AS 19 'Employee Benefits' is made in Note No. 41

Note No.23 - Current borrowings

(₹ in crore)

		(K in crore)
Particulars	As at 31.03.2020	As at 31.03.2019
From banks		
Secured		
- Short term loan	1,041.69	1,753.84
- Working Capital Demand Loan	6.00	30.00
- Cash credit	221.45	-
Unsecured		
- Short term loan	255.00	48.10
- Cash credit	-	138.74
- Commercial paper	80.00	-
Total	1,604.14	1,970.68

For additional information on borrowings refer Note No. 20A. These borrowings are carried at amortised cost.

Note No.24- Trade payables

(₹ in crore)

Particulars	As at 31.03.2020	
Trade payables - micro & small enterprises (Refer note No. 56 (e))	0.14	0.14
Trade payables - Others than micro and small enterprises	4,360.28	2,953.90
Total	4,360.42	2,954.04

The carrying values of trade payables disclosed above are considered to be a reasonable approximation of their fair values.

Note No.25 - Other current financial liabilities

(₹ in crore)

Particulars	As at 31.03.2020	
Current maturities of long-term borrowings	1,315.43	2,075.15
Current maturities of finance lease obligations (Refer Note No,40)	3.87	40.83
Unpaid dividend (Refer note below)	2.21	1.96
Unclaimed interest on debentures	4.62	6.21
Interest accrued but not due on borrowings	123.99	115.72
Capital creditors	15.15	15.95
Income received in advance	1.82	2.20
Other payables		
-Security deposits received	68.87	25.13
-Payable to employees	4.22	3.85
Total	1,540.18	2,287.00

Unpaid dividends are the amounts which have not been claimed by the investors. There are no amounts due and outstanding to be credited to the Investor Education and Protection Fund as at year end.

The carrying values of financial liabilities disclosed above are considered to be a reasonable approximation of their fair values.



Note No.26 - Other current liabilities

₹ in crore

(Vili Cioi		
Particulars	As at 31.03.2020	As at 31.03.2019
Contract liabilities (Advance received from customers)	68.72	53.83
Other advances	7.89	-
Statutory dues	9.86	8.97
Total	86.47	62.80

Note No.27 - Current provisions

(₹ in crore)

Particulars	As at 31.03.2020	As at 31.03.2019
Provision for employee benefits	0.80	0.23
Total	0.80	0.23

Disclosures required by Ind AS 19 'Employee Benefits' is made in Note No. 41

Note No.28 - Revenue from operations

(₹ in crore)

Particulars	For ended 31	the year		vear ended
Income from Operations	ended 31	.03.2020	3	1.03.2019
Sale of electricity		16,493.18		12 441 46
/		10,493.10		13,441.46
Revenue from power supply of agency nature				
Sale of electricity of agency				
nature	7,291.70		8,923.67	
Purchase of power of agency	(7,270.73)	20.97	(8,896.39)	27.28
nature	(1,210.13)	20.71	(0,070.37)	21.20
Interest income from				
-Long financing		1,297.30		1,277.87
-Debentures		13.06		-
Total income from operation		17,824.51		14,746.61
- A		17,027.51		17,770.01
Other operating income				
Interest on fixed deposits		2.79		0.77
Fee based income		34.87		34.75
Sale of services (consultancy)		24.57		15.20
Recoveries of Revenue Loss from Wind Mill Contractors		1.37		0.51
Generation based incentive on wind energy*		28.00		30.69
Interest income on other financial assets		0.07		0.06
Gain on MTM of options		1.18		10.43
Lease rentals income on asset				
under operating lease (Refer Note No.40))		-		176.51
Surcharge on sale of power (Refer Note No. 56 (b) (i) & (ii)		183.45		139.55
Total other operating income - B		276.30		408.47
Total (A + B)		18,100.81		15,155.08

^{*}Receivable form Indian Renewable Energy Development Agency (IREDA), on sale of power.

Note No.29 - Other income

(₹ in crore)

Particulars	For the year ended 31.03.2020	For the year ended 31.03.2019
Interest from financial assets at amortised cost		
- Deposit with banks	7.53	6.00
- Interest income on financial assets at amortised cost at EIR	0.07	0.11
-I nterest income on assets under finance lease (Refer Note no. 40))	-	117.88
- Interest on Income tax refund	0.04	1.29
Dividend from		
- Current investments in mutual funds measured at fair value through profit or loss	-	1.09
Other non-operating income		
- Profit on sale/redemption of unquoted investments in mutual funds (net)	-	0.11
- Liabilities no longer required written back	9.48	0.53
- Rental income	0.03	0.02
- Foreign exchange gain (net)	0.11	1.96
- Profit on disposal of Property, plant and equipment	-	0.05
- Consultancy & Advisory Charges	0.14	0.72
- Miscellaneous income	5.36	0.41
Total	22.76	130.17

Note No.30 - Purchases

(₹ in crore)

		(/
Particulars	For the year ended 31.03.2020	
Purchases of electricity	15,876.67	12,804.83
Total	15,876.67	12,804.83

Note No.31 - Operating expenses

Particulars	For the year ended 31.03.2020	For the year ended 31.03.2019
Electricity charges	3.52	2.44
Lease rental expenses on assets under operating lease (Refer Note No.40)	-	176.51
Inspection Charges - CEIG	0.10	0.10
Operation and Maintenance expenses*	17.81	2.60
Surcharge expenses (Refer note 56 (b) (i) & (ii)	23.93	23.11
Rent on projects lands	0.47	0.47
Other miscellaneous expenses	-	0.01
Total	45.83	205.24

^{*}Net of insurance claim of \mathfrak{F} 6.09 crore (\mathfrak{F} 1.50 crore already received and \mathfrak{F} 4.59 crore receivable as at 31st March, 2020).



Note No.32- Employee benefit expense

(₹ in crore)

		,
Particulars	For the year ended 31.03.2020	For the year ended 31.03.2019
Salaries and wages	52.94	44.09
Contribution to provident and other funds	1.83	1.67
Gratuity	1.20	1.04
Staff welfare expenses	2.82	3.13
Total	58.79	49.93

Disclosures as per Ind AS 19 in respect of provision made towards various employee benefits are made in Note No. 41.

Note No.33 - Finance costs

(₹ in crore)

Particulars	For the year ended 31.03.2020	For the year ended 31.03.2019
Interest expenses on:		
- On Infra Bonds	20.31	20.77
- On Debentures	30.94	41.31
- On Loans from Banks/ Financial Institutions*	1,044.49	972.17
- On External Commercial Borrowings	22.95	27.71
- On Commercial Paper	5.03	35.49
- Interest expense on assets under finance lease (Refer Note No.40)	1.50	117.96
- Interest expense on financial liabilities measured at amortised cost	1.35	0.75
- Security deposits	6.58	0.48
- Interest on payment of income tax	-	0.27
Other Borrowing Costs:		
- Other charges on term loans and other borrowings	2.89	2.68
- Loss/amortisation of foreign currency transactions/ translation	19.25	20.36
Total	1,155.29	1,239.95

^{*}The interest expense is net of ₹ 1.48 crore (Previous year NIL) reimbursed by customers

Note No 34-Impairment of financial instruments

(₹ in crore)

Particulars	For the year ended 31.03.2020	'
Impairment loss on loans	188.10	53.91
Impairment loss on others	7.61	6.67
Total	195.71	60.58

Note No.35 - Other expenses

		(₹ in crore)
Particulars	For the	For the
	year ended	year ended
	31.03.2020	31.03.2019
Rent	2.54	7.01
Repairs & maintenance to building	2.12	2.08
Repairs to machinery - wind mill	2.18	2.29
Insurance	1.34	1.38
Rates and taxes	1.09	1.38
Payment to auditors (refer note (a) below)	0.77	0.76
Legal & professional charges	13.64	11.82
Consultancy expenses	25.25	13.17
Advertisement	0.40	0.46
Communication	1.01	1.10
Business development	3.32	2.01
Travelling and conveyance expenses	5.15	5.83
Printing & stationery	0.43	0.42
Fees & expenses to directors	1.40	1.54
Repair & maintenance - others	1.97	1.62
Bank charges	3.43	2.56
EDP expenses	1.23	0.20
Books & periodicals	0.10	0.10
Water & electricity expenses	1.06	1.12
Bed debts / advances written off	2.20	0.56
Impairment allowance for doubtful debts / advances	10.98	5.45
Security expenses	0.72	0.62
Property tax	0.10	0.10
Donation	0.42	-
Corporate social responsibilities expenses (CSR)	14.09	16.46
Application fee / tender fee	0.95	0.52
Miscellaneous expenses	2.45	2.88
Total	100.34	83.44

a) Details in respect of payment to auditors

(₹ in crore

		(₹ in crore)
Particulars	For the	For the
	year ended	year ended
	31.03.2020	31.03.2019
As auditor		
Audit fee	0.54	0.55
Tax audit fees	0.04	0.05
GST audit fee	0.01	0.01
In other capacity		
Other services (certification)	0.10	0.12
Reimbursement of expenses	0.08	0.03
Total	0.77	0.76

Note No.36 - Exceptional items

		(V III Clore)
Particulars	For the	For the
	year ended	year ended
	31.03.2020	31.03.2019
Profit/ (loss) on sale of fixed assets (net)	(0.02)	0.03
Provision for litigation	(1.12)	-
Total	(1.14)	0.03



Note No.37 - Contingent liabilities and commitments

(₹ in crore)

		(VIII CIOIC)
Particulars	As at	As at
	31.03.2020	31.03.2019
1. Contingent liabilities (to the extent not		
provided for)		
a) Claims against the Group not acknowledged as debt: (Refer Note (i) below)	391.19	164.35
b) Income tax liability that may arise in respect of matters in appeal preferred by the department/ Group (Refer Note (ii))		323.09
c) Customs duty liability that may arise in respect of matters in appeal (Refer Note (ii))	17.16	17.16
d) Service tax liability that may arise in respect of matters in appeal (Refer Note (ii))	1	52.11
2. Commitments		
Estimated amount of contracts remaining to be executed on capital account and not provided for (net of advances)	93.37	93.42
Loan financing	389.42	915.57

Notes

- i) Claims against the Group not acknowledged as debt include:
 - a) The Group had an arrangement with a supplier for purchase of power. The supplier claimed that the Group did not off take the contracted power and claimed a compensation of ₹ 84.95 Crore (31 March 2019: ₹ 84.95 crore). The arbitrator concluded the arbitration in favour of the Group, however, the supplier has contested the award at High Court.
 - b) The Group had an arrangement with a supplier for purchase of power. However, due to the prevalent market situation, the Group was unable to find a buyer for power from the supplier for most of the contracted period. The supplier raised a compensation bill of ₹ 43.28 Crore (31 March 2019: ₹ 43.28 crore) for non-supply of power. The matter is pending at Supreme Court. The Group has paid an amount of ₹ 20.48 crore as deposit, and the same is subject to the outcome of the appeal pending before Supreme Court.
 - c) Pursuant to dispute with one of the suppliers, the supplier agreed to pay the LTA charges but subsequently refuted its liability to pay the LTA. The Central Transmission Utility (CTU) has raised a claim of 31.68 Crore on the Group towards the outstanding LTA charges. However subsequently Group has surrendered the long term open access (LTA). The claim of CTU is being contested before Appellate Tribunal of Electricity.
 - d) CERC has allowed the petition filed by one of the Group's suppliers and inter alia passed certain orders/ directions against the Group for paying 100% of the Long Term Open Access charges even though only 95% of the quantum of power is being supplied by its supplier under an interim directions of Hon'ble Supreme Court of India and directing the Group to refund the pay the transmission charges of Rs. 21.77 Crore collected from the supplier which is corresponding to 5% of LTA. The Group has filed appeal against the CERC order in Appellate Tribunal for Electricity.
 - e) The Group had a PPA of 1200 MW of power with one of its suppliers, out of which 840 MW was to be sold on long term basis, 216 MW on Merchant trade basis and balance 144 MW was the free power of the home state. For sale of 840 MW on long term basis PTC had PSAs with four DISCOMS. However there was considerable delay on

account of certain Force Majeure events and two DISCOMs illegally terminated the said PSAs and refused to off-take power under the PSAs. The Group had relinquished LTA in respect of these two DISCOMS...

Though the Group had taken the LTA but it was agreed that it is being taken on behalf of DISCOMS which were liable to pay the transmission charges. However, PGCIL claimed charges of Rs. 209.51 Crore from the Group against relinquishment of LTA along with relinquishment charges for Merchant Power and Free Power computed as per formula approved by CERC. The formula approved by CERC is under challenge in APTEL. Further, the liability towards relinquishment charges on the Group is being contested in CERC. As per PSAs the liability for payment of transmission charges was of DISCOMs. Further as per regulation LTA can't be granted for merchant power and the free power is not attributable to Group for onward sale

ii) Disputed income tax/ custom duty/service tax pending before various forums/ authorities amount to ₹ 465.45 crore (31 March 2019: ₹ 392.36 crore). Many of income tax matters were adjudicated in favour of the Group but are disputed before higher forums/ authorities by the concerned departments.

The Group has paid a deposit amounting to ₹ 6.45 crore against custom duty which is subject to the outcome of the appeal.

- iii) Pending resolution of the respective proceedings, it is not practicable for the Group to estimate the timings of cash outflows, if any, in respect of the above as it is determinable only on receipt of judgements/decisions pending with various forums/authorities.
- iv) Amount above does not include the contingencies the likelihood of which is remote.

Commitments

 Estimated amount of contracts remaining to be executed on capital account and not provided for is as under:-

(₹ in crore)

Particulars	As at	As at
	31.03.2020	31.03.2019
Property, plant and equipment	92.70	92.70
Intangible assets	0.67	0.72
Total	93.37	93.42

b) In respect of investment in associate companies, the Group has restrictions for their disposal as at 31 March 2020 as under:

Name of	Period of restrictions for	Carrying	amount
the Group	disposal of investments as per related agreements	As at 31.03.2020	As at 31.03.2019
Pranurja Solutions Limited	The company is not entitled to Transfer any and all the Shares held by it to any Person for a period of 2 (two) years from 5th July'2019. The company may transfer any and all legal and beneficial interest in the Shares during the Lock in Period to its Affiliates, upon such Affiliate transferee executing the Deed of Adherence	12.46	-
Total		12.46	-



c). In respect of investments in other Companies, the Group has restrictions for their disposal as at $31~\text{March}\ 2020$ as under:

(₹ in crore)

Name of the Group disposal of investments as per related agreements		Carrying amount	
	As at 31.03.2020	As at 31.03.2019	
Teesta Urja Limited	GOS shall consider the proposal of any shareholder to divest its equity share after the completion of two years from the Commercial Operation date of the project or earlier on mutual beneficial terms.	191.57	190.85
Total		191.57	190.85

Note No.38 - Earning per equity share

Particulars	For the year ended 31.03.2020	For the year ended 31.03.2019
Opening equity shares	296,008,321	296,008,321
Equity shares issued during the year	-	-
Closing equity shares	296,008,321	296,008,321
Weighted average number of equity shares used as denominator for basic earnings	296,008,321	296,008,321
Weighted average number of equity shares resulting from assumed exercise of employee stock options	21,000	21,000
Weighted average number of equity shares used as denominator for diluted earnings	296,029,321	296,029,321
Net profit after tax used as numerator (amount in ₹ crore)	406.06	489.75
Less: Non controlling interest	38.51	64.47
Net profit attributable to the owners of the parent company	367.55	425.28
Basic earnings per share (amount in ₹)	12.42	14.37
Diluted earnings per share (amount in ₹)	12.42	14.37
Face value per share (amount in ₹)	10.00	10.00

There have been no other transactions involving equity shares or potential equity shares between the reporting date and the date of authorisation of these Consolidated Financial Statements.

Note No.39 - Disclosure as per Ind AS 12 'Income taxes'

(a) Income tax expense

i) Income tax recognised in Statement of Profit and Loss

(₹ in crore)

		(V III Clore)
Particulars	For the year ended 31.03.2020	For the year ended 31.03.2019
Current tax expense		
Current year	102.54	153.54
Deferred tax expense		
$Origination\ and\ reversal\ of\ temporary\ differences$	80.69	100.94
Total income tax expense	183.23	254.48

ii) Income tax recognised in other comprehensive income

(₹ in crore)

Particulars	For the year ended 31.03.2020	For the year ended 31.03.2019
Remeasurement gains/(losses) on defined benefit plans	0.19	0.25
Cash flow hedge reserve	1.17	0.83
Total income tax expense	1.36	1.08

Reconciliation of tax expense and the accounting profit multiplied by India's domestic tax rate

(₹ in crore)

Particulars	For the year ended 31.03.2020	For the year ended 31.03.2019
Profit before tax	589.33	744.23
Tax using the Group's domestic tax rate of 25.17% (31 March 2019 - 34.944%)	148.32	260.06
Tax effect of:		
Non-deductible tax expenses/Tax-exempt income adjustments	6.55	(18.74)
Carried forward of income tax losses	11.32	-
Others	(63.65)	(87.78)
Current tax provision (a)	102.54	153.54
Deferred tax	80.69	100.94
Deferred tax provision (b)	80.69	100.94
Tax Expenses recognised in Statement of Profit and Loss (a+b)	183.23	254.48
Effective Tax Rate	31.09%	34.19%

(b) Tax losses carried forward

The tax benefit of unutilised long term capital losses is available for use till 2023-24 of ₹ 11.20 crore (PY ₹ 11.41 crore)

(c) Unrecognised deferred tax assets and liabilitie

(i) Unrecognized deferred tax liabilities

There is no unrecognised deferred tax liabilities

(ii) Unrecognised deferred tax assets

- Deferred tax assets have not been recognized on provision for impairment in value of investment and decrease in fair value of investments through FVOCI to the extent there is no certainty of its realisation.
- Deferred tax assets have not been recognised in respect of the tax losses incurred that is not likely to generate taxable income in the foreseeable future.

(d) Dividend distribution tax on proposed dividend not recognised at the end of the reporting period

Since year end, the directors have recommended the payment of final dividend amounting to ₹ 162.80 crore (31 March 2019: ₹ 118.40 crore). The dividend distribution tax on this proposed dividend amounting to NIL (31 March 2019: ₹24.34 crore) has not been recognised since this proposed dividend is subject to the approval of shareholders in the ensuing annual general meeting.



e) Pursuant to the Taxation Laws (Amendment) Ordinance, 2019 on September 20, 2019, the parent Company and its subsidiary company i.e. PTC Energy Limited have availed the lower tax rate of 25.168% and computed the provision for income tax accordingly whereas the other subsidiary company i.e. PTC Financial Services Limited continues to adopt the old tax regime and computed the provision for income tax at the rate of 34.994%.

Note No.40 - Disclosure as per Ind AS 116 'Leases'

New and amended standards and interpretations-Ind AS 116 Leases

The Group adopted Ind AS 116 using the modified retrospective method of adoption with the date of initial application of 1 April 2019. Under this method, the standard is applied prospectively with the cumulative effect of initially applying the standard recognised at the date of initial application. The Group reassessed all the arrangements outstanding as on 01 April, 2019 to check the applicability of IND-AS 116 and certain existing leases for PPAs and PSAs recognized as financial lease and operative lease are not required to be continued as leases since conditions of recognition of lease under IND AS-116 are not met in these cases i.e. right to direct the use of the plant, involvement in designing of the plants, right to operate the plant.

Further, the Group elected to use the recognition exemptions for lease contracts that, at the commencement date, have a lease term of 12 months or less and do not contain a purchase option ('short- term leases'), and lease contracts for which the underlying asset is of low value ('low-value assets').

The effect of adoption Ind AS 116 as at 1 April 2019 is as follows

(₹ in crore)

Particulars	Increase/ (decrease)
Assets	, ,
Right-of-use assets	19.07
Property, plant and equipment	(3.32)
Non-current other financial assets-Loans	(0.20)
Non-current other financial assets-Financial Lease receivables	(619.03)
Other current financial assets-Financial Lease receivables	(40.83)
Deferred tax asset	(230.57)
Total assets	(874.88)

Liabilities	
Non-current borrowings-Financial Lease Obligations	(603.48)
other Current financial liabilities- Financial Lease Obligations	(40.83)
Deferred tax liability	(230.57)
Total liabilities	(874.88)

As stated above, by applying IND AS 116, the Group derecognised financial and operating leases in respect of its PPAs and PSAs which were earlier recognized as leases under IND AS 17. As the Group has derecognized financial and operating leases as on April 1, 2019, there is no lease income and expense in respect of such leases from 1 April, 2019. The details of such income/expense recognized in the previous period are as under:-

(₹ in crore)

S.	Particulars	Year ended
No.		31.03.2019
a)	Lease rental on assets under operating lease	176.51
b)	Interest Income on assets under finance lease	117.88
	Total Income	294.39
a)	Lease rental expenses on assets under operating lease	176.51
b)	Interest expense on assets under finance lease	117.88
Total	Expense	294.39

Group as a lessee

The Group as a lessee has entered into lease contracts, which includes lease of land, office space and office equipments. Before the adoption of Ind AS 116, the Group classified each of its leases (as lessee) at the inception date as either a finance lease or an operating lease.

Upon adoption of Ind AS 116, the Group applied a single recognition and measurement approach for all leases, except for short-term leases and leases of low-value assets.

The Group also applied the available practical expedients wherein it:

- Applied the short-term leases exemptions to leases with lease term that ends within 12 months at the date of initial application.
- Excluded the initial direct costs from the measurement of the right-of-use asset at the date of initial application of Ind AS-116.
- Used hindsight in determining the lease term where the contract contains
 options to extend or terminate the lease.

Set out below are the carrying amounts of lease liabilities (included under interest bearing loans and borrowings) and movement during the period.

(₹ in crore

	(₹ in crore)
Particulars	For the
	year ended
	31.03.2020
Opening balance	660.57
Deletion during the year (impact of adoption of Ind AS 116 as stated above)	(659.86)
Addition during the year (impact of adoption of Ind AS 116 as stated above)	15.55
Finance cost during the year	1.50
Payment made during the year	(4.77)
Closing balance	13.00

The following are the amounts recognised in profit or loss:

(₹ in crore)

	(VIII CIOIC)
Particulars	For the
	year ended
	31.03.2020
Depreciation expense of right-of-use assets	4.25
Interest expense on lease liabilities	1.50
Expense relating to short-term leases (included in rent expense)	1.56
Expense relating to leases of low-value assets (included in printing & stationary)	0.04
Total amount recognised in profit or loss for the year	7.35

The Group had classified the arrangement with one of its vendors in the nature of leases based on the principles enunciated in Appendix C of Ind AS 17, 'Leases'. As stated above, by applying IND AS 116, the Group derecognised such leases in respect of its PPAs and PSAs which were earlier recognized as leases under IND AS 17.

Maturity analysis of Right-of-use assets for FY 2019-20 is under:-

Right-of-use of assets

Particulars	As at	As at
	31.03.2020	31.03.2019*
Less than one year	3.87	40.83
Between one and five years	8.42	161.96
More than five years	0.71	457.78
Total	13.00	660.57

^{*}Maturity analysis of lease recognised under ind AS -17 and now derecognized due to IND-AS 116.



i) in respect of leases which were recognized as operating lease

(₹ in crore)

Particulars	As at	As at
	31.03.2020	31.03.2019*
Less than one year	-	175.51
Between one and five years	-	607.07
More than five years	-	1,337.48
Total	-	2,120.06

ii Leases as lessor

The Group had classified the arrangement with one of its customers in the nature of lease based on the principles enunciated in Appendix C of Ind AS 17, 'Leases' and accounted for as finance lease in accordance with those principles. As stated above, by applying IND AS 116, the Group derecognised financial and operating leases in respect of its PPAs and PSAs which were earlier recognized as leases under IND AS 17. Maturity analysis of Lease receivables was as under:-

i) Finance Lease

(₹ in crore)

				(X III CIOIE)
Particulars	As at	31.03.2020	As at 31	.03.2019*
	MLPs	Present	MLPs	Present
		value		value
		of MLP		of MLP
Less than one year	-	-	127.85	40.83
Between one and five	-	-	454.95	161.96
years				
More than five years	-	-	1,664.68	457.78
Total minimum lease			2,247.48	660.57
payments				
Less amounts	-		1,586.91	
representing unearned				
finance income				
Present value of			660.57	659.86
minimum lease				
payments				

ii) Operating Lease

(₹ in crore)

		(/
Particulars	As at 31.03.2020	As at 31.03.2019*
Less than one year	-	168.07
Between one and five years	-	587.82
More than five years	-	1,337.48
Total		2,093.37

^{*}Maturity analysis of lease recognised under ind AS -17 and now derecognized due to IND-AS 116.

Note No.41 - Disclosure as per Ind AS 19 'Employee benefits'

(i) Defined contribution plans:

A. Provident fund

The Group pays fixed contribution to appropriate authorities. The contributions to the fund for the year are recognized as expense and are charged to the profit or loss. An amount of $\ref{1.83}$ crore (31 March 2019: $\ref{1.67}$ crore) for the year is recognised as expense on this account and charged to the Statement of Profit and Loss.

B. National Pension System (NPS)

The Group pays fixed contribution to NPS to the appropriate authorities. The contributions to the NPS for the year are recognized as expense and are charged to the profit or loss. An amount of \mathfrak{F} 0.59 crore (31 March 2019: \mathfrak{F} 0.48 crore) for the year is recognised as expense on this account and charged to the Statement of Profit and Loss. "

(ii) Defined benefit plans:

A. Gratuity-Funded

a) The Group has a defined benefit gratuity plan. Every employee who has rendered continuous service of five years or more is entitled to gratuity at 15 days salary (15/26 X last drawn basic salary) for each completed year of service subject to a maximum of ₹ 0.20 crore on superannuation, resignation, termination, disablement or on death.

Based on the actuarial valuation obtained in this respect, the following table sets out the status of the gratuity and the amounts recognised in the Group's financial statements as at balance sheet date:

(₹ in crore)

		,
Particulars	As at	As at
	31.03.2020	31.03.2019
Net defined benefit (asset)/liability:		
Non-current	2.54	1.85
Total	2.54	1.85

Movement in net defined benefit (asset)/liability

Particulars	Defined benefit obligation		Fair value of plan assets		Net defined benefit (asset) / liability	
	31 Mar 20	31 Mar-19	31 Mar-20	31 Mar-19	31 Mar-20	31 Mar-19
Opening balance	6.17	4.77	4.32	2.85	1.85	1.92
Included in profit or loss:						
Current service cost	1.08	0.86	-	-	1.08	0.86
Past service cost	-	-	-	-	-	-
Interest cost (income)	0.45	0.40	0.33	0.22	0.12	0.18
Total amount recognised in profit or loss	1.53	1.26	0.33	0.22	1.20	1.04
Included in OCI:						
Demographic assumptions	-	-	-	-	-	-
Financial assumptions	0.47	0.50	(0.05)	(0.02)	0.52	0.52
Experience adjustment	(0.23)	0.01	-	-	(0.23)	0.01
Expenses for employee on deputation	-	0.02	-	-	-	0.02
Total amount recognised in other comprehensive income	0.24	0.53	(0.05)	(0.02)	0.29	0.55
Other						
Expenses for employee on deputation	0.06	-	-	-	0.06	-
Contributions paid by the employer	-	-	0.81	1.39	(0.81)	(1.39)
Benefits paid	(0.11)	(0.39)	(0.06)	(0.12)	(0.05)	(0.27)
Closing balance	7.89	6.17	5.35	4.32	2.54	1.85



B. Post-Retirement Medical Benefits (PRMB)-Non-funded

The Group has Post-Retirement Medical Facility Benefits (PRMB), under which the eligible retired employees and their spouses are provided medical facilities and an out-patient subject to a ceiling fixed by the Group. The liability for the same is recognised annually on the basis of actuarial valuation.

Based on the actuarial valuation obtained in this respect, the following table sets out the status of the PRMF and the amounts recognised in the Group's financial statements as at balance sheet date:

(₹ in crore)

Particulars	31-Mar-20	31-Mar-19
Net defined benefit (asset)/liability:		
Non-current	1.42	1.00
Current	0.04	0.03
Total	1.46	1.03

Movement in net defined benefit (asset)/liability

(₹ in crore)

Particulars	Defined benefit obligation	
	31-Mar-20	31-Mar-19
Opening balance	31-Mar-19	0.40
Included in profit or loss:		
Current service cost	0.09	0.05
Past service cost	-	-
Interest cost (income)	0.08	0.07
Total amount recognised in profit or loss	0.17	0.12
Included in OCI:		
Financial assumptions	0.23	0.05
Experience adjustment	0.07	0.11
Total amount recognised in other comprehensive income	0.30	0.16
Contributions paid by the employer		
Benefits paid	(0.04)	(0.09)
Closing balance	1.46	1.03

C. Plan assets

Plan assets comprise the following

Particulars	As at 31 March 2020	As at 31 March 2019
Net defined benefit (asset)/liability:		
Insurer Managed Funds	98.59%	98.32%
Current Bank Account	1.41%	1.68%
Total	100%	100%

Actual return on plan assets is ₹ 0.28 crore (31 March 2019: ₹ 0.20 crore).

D. Defined benefit obligations

i. Actuarial assumptions

The following were the principal actuarial assumptions at the reporting date:

Particulars	As at 31 March 2020	As at 31 March 2019
Discount rate	6.76%	7.65%
Expected return on plan assets- Gratuity	6.76%	7.65%
Salary escalation rate	8.50%	9.00%
Retirement age	60/62	60/62
Withdrawal rate	1-3%	1-3%
In service mortality	IALM (2012-14)	IALM (2006-08)

The estimates of future salary increases considered in actuarial valuation, take account of inflation, seniority, promotion and other relevant factors, such as supply and demand in the employment market. Further, the expected return on plan assets is determined considering several applicable factors mainly the composition of plan assets held, assessed risk of asset management and historical returns from plan assets.

ii. Sensitivity analysis

Reasonably possible changes at the reporting date to one of the relevant actuarial assumptions, holding other assumptions constant, would have affected the defined benefit obligation by the amounts shown below.

(₹ in crore)

Particulars	31-Ma	r-2020	31-Ma	r-2019
	Increase	Decrease	Increase	Decrease
Discount rate (0.50% movement) (₹ in crore)	(0.65)	0.70	(0.51)	0.54
Salary escalation rate (0.50% movement) (₹ in crore)	0.49	(0.45)	0.40	(0.37)

Although the analysis does not take account of the full distribution of cash flows expected under the plan, it does provide an approximation of the sensitivity of the assumptions shown.

The sensitivity analysis above have been determined based on a method that extrapolates the impact on defined benefit obligation as a result of reasonable changes in key assumptions occurring at the end of the reporting period. This analysis may not be representative of the actual change in the defined benefit obligations as it is unlikely that the change in assumptions would occur in isolation of one another as some of the assumptions may be correlated.

E. Risk exposure

Through its defined benefit plans, the Group is exposed to a number of risks, the most significant of which are detailed below:

a) Asset volatility

The plan liabilities are calculated using a discount rate set with reference to bond yields; if plan assets underperform this yield, this will create a deficit. Most of the plan asset investments are in fixed income securities with high grades and in government securities. These are subject to interest rate risk and the fund manages interest rate risk with derivatives to minimize risk to an acceptable. The equity securities are expected to earn a return in excess of the discount rate and contribute to the plan deficit. Any deviations from the range are corrected by rebalancing the portfolio. The Group intends to maintain the above investment mix in the continuing years.



b) Changes in discount rate

A decrease in discount rate will increase plan liabilities, although this will be partially offset by an increase in the value of the plans' assets holdings."

The Group actively monitors how the duration and the expected yield of the investments are matching the expected cash outflows arising from the employee benefit obligations. The Group has not changed the processes used to manage its risks from previous periods.

F. Expected maturity analysis of the defined benefit plans in future years

(₹ in crore)

Particulars		Between 1-2 years		Over 5	Total
	year			years	
31-March-2020	0.10	0.26	1.28	5.50	7.15
31-March-2019	0.09	0.11	1.19	5.02	6.42

- G. Expected contributions to post-employment benefit plans for the year ending March 31, 2021 are ₹ 1.52 crore.
- **H.** The weighted average duration of the defined benefit plan obligation at the end of the reporting period is as under:-

Particulars	31-Mar-2020	31-Mar-2019
Gratuity	13.84 to 20.80	13.55 to 20.77
Post-retirement medical facility (PRMF)	2.89 to 14.73	3.81 to 15.53

Note No.42 - Disclosure as per Ind AS 24 'Related Party Disclosures'

a) List of Related parties:

i) Associates:

Krishna Godavari Power Utilities Limited

R.S. India wind energy Private Limited

Varam Bio Energy Private Limited

R.S. India Global Energy Limited

Pranurja Solutions Limited

ii) Key Managerial Personnel (KMP):

A) Whole time directors

Shri Deepak Amitabh Chairman and Managing Director

Shri Ajit KumarDirector (Commercial & Operations)

Dr. Rajib Kumar Mishra Director (Marketing & Business Development)

Dr. Ashok Haldia Managing Director and CEO (Ceased to be

MD & CEO w.e.f. 18th Sep, 2018)

Dr. Pawan Singh Director (Finance) (upto 28th Sept 2018) &

MD & CEO (w.e.f.3rd Oct 2018)

Shri Naveen Kumar Whole time Director

B) Non-whole time directors

Shri Dhirendra Swarup

Shri H.L. Bajaj

Shri Krishna Singh Nagnyal

(Nominee director of Life Insurance Corporation of India)

(ceased w.e.f. 27th September 2018)

Dr. Nagesh Singh (w.e.f. 30th August 2019)

Shri Thomas Mathew T. (w.e.f. 10th October 2019)

Ms. Sushama Nath (w.e.f. 20th December 2017)

Ms. Bharti Prasad (w.e.f. 20th December 2017)

Shri Rakesh Kacker (w.e.f. 23rd March 2017)

Shri Jayant Purushottam (w.e.f. 16th March 2017)

Gokhale

Shri Harun Rasid Khan

Shri K V Eapen (w.e.f. 30th October 2019)

Shri Kamlesh Bajaj

Shri C. Gangopadhyay (w.e.f. 30th April 2019)

Mrs. Pravin Tripathi

Shri R N Nayak

Shri Kamlesh S. Vikamsey

Shri Santosh B Nayar

Shri Sutirtha Bhattacharya (w.e.f. 7th June 2018, ceased w.e.f.

5th March 2019)

(w.e.f. 30th July 2018)

Shri Devendra Swarup

Saksena

Shri Atmanand (w.e.f. 7th December 2018)

Shri Ramesh Narain Misra (w.e.f. 7th December 2018)

Ms. Monica Singh

C) Chief financial officer & Company Secretary

Shri Pankaj Goel Chief financial officer (w.e.f. 21st April 2018)

Shir Rajiv Maheshwari Company Secretary

Shri Sanjay Rustagi Chief financial officer

(w.e.f. 3rd October 2018)

Shir Vishal Goyal Company Secretary

iii) Entities having significance influence

NTPC Limited.

Power Grid Corporation of India Limited.

Power Finance Corporation Limited

NHPC Limited

iv) Others:

PTC Foundation

PTC India Gratuity Trust



b) Transactions with the related parties are as follows:

Name of Related Party	Influence	Nature of Transaction	Year ending March 31, 2020	Year ending March 31, 2019
NTPC Limited.		Director sitting fees to nominee directors	0.02	0.05
D. C. I.C	Entities having	Director sitting fees to nominee directors	0.02	0.03
Power Grid Corporation of India Limited.	significance influence on the	Services received (wheeling charges)	0.08	0.06
Power Finance Corporation Limited	company	Director sitting fees to nominee directors	0.01	0.05
NHPC Limited		Director sitting fees to nominee directors	0.02	0.03
Shri K V Eapen			0.02	-
Shri Dhirendra Swarup			0.05	0.05
Shri Kamlesh Bajaj			0.004	0.01
Shri H.L. Bajaj			0.03	0.12
Dr. Nagesh Singh			0.09	-
Shri Thomas Mathew T.			0.05	-
Life Insurance Corporation of India for its nominee director Shri Krishna Singh Nagnyal			-	0.01
Shri Jayant Purushottam Gokhale			0.06	0.07
Shri Rakesh Kacker	1		0.18	0.11
Ms. Sushama Nath			0.09	0.14
Ms. Bharti Prasad			0.09	0.09
Shri Harun Rasid Khan			-	0.08
Shri Sutirtha Bhattacharya			-	0.05
Smt. Pravin Tripathi	Non-executive		0.20	0.18
Shri Kamlesh S. Vikamsey	independent	Director sitting fee	0.13	0.10
Shri Ramesh Narain Misra	director		0.03	0.01
Shri Santosh B Nayar			0.11	0.07
Shri C. Gangopadhyay			0.01	0.08
Shri Devendra Swaroop Saksena			0.04	0.04
Ms. Monica Singh			-	0.00
Dr. Atmanand			0.02	0.01
Shri R N Nayak			0.05	0.05
Pranurja Solutions Limited	Associate	Equity investment made in the associate	12.50	-
		Contribution for CSR	13.89	14.20
PTC Foundation	Controlled Trust	Recovery of cost of employees on deputation in Controlled trust	0.55	0.50
		Payment of expenses on behalf of Controlled trust	0.0004	0.003
		Rental income (including GST)	0.04	0.03



(₹ in crore)

Compensation to Key management personnel	Influence	Year ending March 31, 2020	Year ending March 31, 2019
Shri Deepak Amitabh		1.63	1.54
- Short term employee benefits		1.61	1.45
- Post employment benefits		0.01	0.01
- Other long term benefits		0.01	0.08
Dr. Rajib Kumar Mishra		1.36	1.21
- Short term employee benefits		1.31	1.14
- Post employment benefits		0.04	0.03
- Other long term benefits		0.01	0.04
Shri Ajit Kumar		1.36	1.32
- Short term employee benefits		1.29	1.26
- Post employment benefits	Whole time director	0.04	0.02
- Other long term benefits		0.03	0.04
Dr. Ashok Haldia		0.10	0.99
- Short term employee benefits		_	0.95
- Post employment benefits		0.09	0.02
- Other long term benefits		0.01	0.02
Dr. Pawan Singh		1.10	0.95
- Short term employee benefits		1.00	0.85
- Post employment benefits		0.06	0.04
- Other long term benefits		0.04	0.06
Mr. Naveen Kumar		0.86	0.68
- Short term employee benefits		0.83	0.65
- Post employment benefits		0.01	0.01
- Other long term benefits		0.02	0.02
Shri Pankaj Goel		0.87	0.78
- Short term employee benefits		0.79	0.70
- Post employment benefits	Chief Financial Officer	0.04	0.03
- Other long term benefits		0.04	0.05
Shri Rajiv Maheshwari		0.62	0.55
- Short term employee benefits		0.56	0.50
- Post employment benefits	Company Secretary	0.02	0.04
- Other long term benefits		0.04	0.01
Shri Sanjay Rustagi		0.53	0.48
- Short term employee benefits	C1. (5)	0.50	0.45
- Post employment benefits	Chief Financial Officer	0.01	0.01
- Other long term benefits		0.02	0.02
Shri Vishal Goyal		0.57	0.52
- Short term employee benefits		0.52	0.45
- Post employment benefits	Company Secretary	0.04	0.03
- Other long term benefits		0.01	0.04
Total Compensation to Key management personnel		9.00	9.02

Equity investment (net of loss) as at the balance sheet date without provision for impairment loss

			(· m crore)
Name of the company	Relationship	As at 31.03.2020	As at 31.03.2019
Krishna Godavari Power Utilities Limited	Associate	37.55	37.55
R.S. India Wind Energy Private Limited	Associate	47.37	47.37
Varam Bio Energy Private Limited	Associate	4.39	4.39
RS India Global Energy Limited	Associate	22.89	22.89
Pranurja Solutions Limited	Associate	12.46	-



Investment in debentures at the balance sheet date without considering provision for impairment loss

(₹ in crore)

Name of the company	Relationship	As at 31.03.2020	As at 31.03.2019
Varam Bio Energy Private Limited	Associate	4.29	4.29

Provision for impairment loss

(₹ in crore)

Name of the company	Relationship	As at 31.03.2020	As at 31.03.2019
Krishna Godavari Power Utilities Limited (equity shares)	Associate	37.55	37.55
R.S. India Wind Energy Private Limited (equity shares)	Associate	47.37	47.37
Varam Bio Energy Private Limited (equity shares)	Associate	4.39	4.39
RS India Global Energy Limited (equity shares)	Associate	22.89	22.89
Varam Bio Energy Private Limited (debentures)	Associate	4.29	4.29

Terms and conditions of transactions with the related parties

- (a) Transactions with the related parties are made on normal commercial terms and conditions and at market rates.
- (b) Outstanding balances of related parties at the year-end, are unsecured and interest free and settlement occurs through banking transaction. For the year ended 31 March 2020, the Group has not recorded any impairment of receivables relating to amounts owed by related parties (31 March 2019: ₹ Nil). This assessment is undertaken each financial year through examining the financial position of the related party and the market in which the related party operates.

Note No.43 - Disclosure as per Ind AS 36 'Impairment of Assets'

As required by Ind AS 36, an assessment of impairment of assets was carried out and based on such assessment, the Group has accounted impairment losses as below:

The Group has invested ₹ 37.55 crore as 49% of equity in its associate "Krishna Godavari Power Utilities Limited (KGPUL)" for 60 MW Thermal imported coal based project .The project was 90% completed and further progress on the project was stopped due to paucity of funds. One of the lenders has carried out the valuation of assets of the project and based on the valuation report, the Group has recognized an impairment loss of ₹ 37.55 crore in respect of such investment and disclosed as an exceptional item in the Statement of Profit and Loss for the year ended 31 March, 2016.

The Group had contributed equity of ₹ 23.40 crore constituting 48% in R.S. India Global Energy Limited (₹ 21.60 crore in FY 2008-09 and ₹ 1.80 crore in FY 2009-10). The Group came to know that RSIGEL and its promoters had made several misrepresentations and induced the Group to invest money as equity in RSIGEL (even project has also not come up). On prudent basis, the Group had made 100% provision for diminution in value of investment in FY 2014-15 without considering the underlying value of investment. The Group is taking suitable steps under civil and criminal law to safeguard its investments and recover the same including enforcing its rights as shareholder.

In the year 2014-15, based on an independent investigation into the affairs of R. S. India Wind Energy Private Limited (Associate), the Group had concluded that in earlier years, the Associate and its promoters had misrepresented various facts to it and induced it to make investments aggregating ₹ 61.12 crore in the Associate. The Group had filed a criminal complaint against the Associate and its promoters and is taking suitable steps both under civil and criminal law to safeguard its investments and to recover the same. Pending outcome thereof, the Group has fully provided for the diminution in value of investment held in this Associate.

Note No 44 - Fair Value Measurements

(a) Financial instruments by category

(₹ in crore)

Particulars	As	at 31 March	1 2020	As	at 31 March	2019
	FVTPL	FVTOCI	Amortised Cost	FVTPL	FVTOCI	Amortised Cost
Financial assets						
Investments						
- Equity instruments / security receipts	151.71	195.68	203.97	95.87	194.96	
- Mutual funds	-	-	-	-	-	
Derivative assets	13.79	7.83	-	19.97	-	
Trade Receivables	-	-	7,010.84	-	-	4,909.35
Cash and bank balances	-	-	742.68	-	-	208.48
Loans	-	-	9,414.60	-	-	11,438.50
Finance lease receivables	-	-	-	-	-	659.86
Other financial assets	-	-	861.88	-	-	1,181.65
Total	165.50	203.51	18,233.97	115.84	194.96	18,397.84
Financial liabilities						
Borrowings	-	-	10,088.88	-	-	11,204.3
Trade payables	-	-	4,360.42	-	-	2,954.0
Other financial liabilities	-	-	1,632.55	0.23	-	2,362.00
Total		-	16,081.85	0.23		16,520.39

Details of assets pledged as collateral/security

The carrying amount of financial assets and property, plant and equipment as at 31st March, 2020 and 2019 that the company has provided as collateral for obtaining borrowings and other facilities from the bankers as follows:

(₹ in crore)

		(/
Particulars	As at	As at
	31.03.2020	31.03.2019
Financial Assets		
Trade receivable	7,037.14	4,927.44
Cash and Cash Equivalents	8.29	12.99
Fixed deposits with banks	74.83	58.04
Loans	10,717.36	13,313.77
Property, Plant and Equipments (Gross Carrying value)	2,133.10	2,133.10

(b) Fair value hierarchy

This section explains the judgements and estimates made in determining the fair values of the financial instruments that are (a) recognised and



measured at fair value and (b) measured at amortised cost and for which fair values are disclosed in the financial statements. To provide an indication about the reliability of the inputs used in determining fair value, the Group has classified its financial instruments into the three levels prescribed under the accounting standard. An explanation of each level follows underneath the table.

(₹ in crore)

				₹ in crore)
Financial assets and	Level	Level	Level 3	Total
liabilities measured at fair	1	2		
value- recurring fair value				
measurement				
As at 31 March 2020				
Financial assets:				
Investments in unquoted equity	_	_	347.39	347.39
instruments			3 11.33	3 11.33
Derivative instruments		21.62	-	21.62
Total		21.62	347.39	369.01

(₹ in crore)

				(in crore)
Financial assets and	Level	Level	Level 3	Total
liabilities measured at fair	1	2		
value- recurring fair value				
measurement				
As at 31 March 2019				
Financial assets:				
Investments in unquoted equity instruments	-	-	290.83	290.83
Derivative instruments	-	19.74	-	19.74
Total	-	19.74	290.83	310.57

Fair value measurements using significant unobservable inputs (level 3)

The following table presents the changes in level 3 items for the periods ended March 31, 2020 and March 31, 2019 :

Particulars	Equity Investments (₹ in Crore)
As at March 31, 2019	290.83
Acquisitions	79.90
Gains/(losses) recognized in profit or loss	(4.73)
Gains/(losses) recognized in other comprehensive income	0.72
Disposal/acquisition	(19.33)
As at March 31, 2020	347.39

There are no financial liabilities measured at fair value on recurring basis. There were no transfers between the 3 levels in the reporting periods.

The fair value of the financial assets and liabilities are included at the amount that would be received to sell an asset and paid to transfer a liability in an orderly transaction between market participants. Fair values are categorized into different levels in a fair value hierarchy based on the inputs used in the valuation techniques as follows.

Level 1: Level 1 hierarchy includes financial instruments measured using quoted prices. This includes investments in quoted equity instruments. Quoted equity instruments are valued using quoted prices at stock exchanges.

Level 2: The fair value of financial instruments that are not traded in an active market is determined using valuation techniques which maximize the use of observable market data and rely as little as possible on entity specific estimates. If all significant inputs required to fair value an instrument are observable, the instrument is included in level 2. This level includes mutual funds which are valued using the closing NAV and derivative instruments.

Level 3: If one or more of the significant inputs is not based on observable market data, the instrument is included in level 3. This is the case for unquoted equity instruments included in level 3.

There have been no transfers in either direction for the years ended 31 March 2020 and 31 March 2019.

Valuation technique used to determine fair value

Specific valuation techniques used to value financial instruments include:

- the use of quoted market prices
- the fair value of the remaining financial instruments is determined using discounted cash flow/net adjusted asset value/book value analysis/sale price observable in the market.
- -The Group's foreign currency and interest rate derivative contracts are not traded in active markets. Fair valuation of such instruments are provided by the dealer who are recognised banks and use widely acceptable techniques. The effects of non-observable inputs are not significant for foreign currency forward contracts.
- -The Group performs valuations in consultation with third party valuation specialists for complex valuations. Valuation techniques are selected based on the characteristics of each instrument, with the overall objective of maximizing the use of market-based information.

-Management uses its best judgment in estimating the fair value of its financial instruments. However, there are inherent limitations in any estimation technique. Therefore, for substantially all financial instruments, the fair value estimates presented above are not necessarily indicative of all the amounts that the Group could have realized or paid in sale transactions as of respective dates. as such, the fair value of the financial instruments subsequent to the respective reporting dates may be different from the amounts reported at each Year end.

Fair value of the Group's financial assets and financial liabilities that are not measured at fair value (but fair value disclosures are required)

Except as detailed out in the following table, the management considers that the carrying amounts of financial assets and financial liabilities recognised in the consolidated financial statements approximate their fair values.

(₹ in crore)

Particulars	As at March 31, 2020		As at 2020 March 31, 2019	
	Carrying Fair amount value		Carrying amount	
Financial Liabilities				
Infrastructure Bonds (₹ in crore)	136.37	136.37	140.86	140.88
Debentures (₹ in crore)	276.61	281.26	391.44	392.68

(₹ in crore)

Particulars	Fair value hierarchy			
	As at March 31, 2020			
	Level 1 Level 2 Level 3 To			
Financial Liabilities at amortised cost				
Infrastructure Bonds	-	-	136.37	136.37
Debentures	- 281.26 281.2			

Particulars	Fair value hierarchy				
	As at March 31, 2019				
	Level 1 Level 2 Level 3 To				
Financial Liabilities at amortised cost					
Infrastructure Bonds	-	-	140.88	140.88	
Debentures	-	-	392.68	392.68	



C) Fair value of financial assets and liabilities measured at amortised cost

The fair value of the financial assets and liabilities are included at the amount that would be received to sell an asset and paid to transfer a liability in an orderly transaction between market participants. The following methods and assumptions were used to estimate the fair values:

-Valuation technique used to determine fair value

Specific valuation techniques used to value financial instruments, as described below:

- Security receipts are valued with reference to sale price observable in the market
- b) The Group's foreign currency and interest rate derivative contracts are not traded in active markets. Fair valuation of such instruments are provided by the dealer who are recognised banks and use widely acceptable techniques. The effects of non-observable inputs are not significant for foreign currency forward contracts.

The Group performs valuations in consultation with third party valuation specialists for complex valuations. Valuation techniques are selected based on the characteristics of each instrument, with the overall objective of maximizing the use of market-based information.

Trade receivables, cash and cash equivalents, other bank balances, loans, other current financial assets, current borrowings, trade payables and other current financial liabilities: Approximate their carrying amounts largely due to the short-term maturities of these instruments.

Management uses its best judgment in estimating the fair value of its financial instruments. However, there are inherent limitations in any estimation technique. Therefore, for substantially all financial instruments, the fair value estimates presented above are not necessarily indicative of all the amounts that the Group could have realized or paid in sale transactions as of respective dates. as such, the fair value of the financial instruments subsequent to the respective reporting dates may be different from the amounts reported at each year end.

Note No.45. Comparison between ECL as per Ind AS 109 and provision as per RBI norms

Asset classification as per RBI norms	Asset classification as per Ind AS 109	Gross carrying amount as per Ind AS	Loss allowance (provisions) as required under Ind AS 109	Net carrying amount	Provisions required as per IRACP norms	Difference between Ind AS 109 provisions and IRACP norms
Performing Assets						
Standard	Stage 1	8,848.39	46.91	8,801.49	35.39	11.51
	Stage 2	1,045.53	23.79	1,021.74	10.09	13.70
Subtotal		9,893.93	70.69	9,823.23	45.49	25.21
Non-Performing Assets (NPA)						
Substandard	Stage 3	149.53	23.93	125.60	15.00	8.93
Doubtful - upto 1 year	Stage 3	212.92	52.38	160.54	68.46	(16.08)
1 to 3 years	Stage 3	440.80	213.40	227.41	227.11	(13.71)
More than 3 years	Stage 3	150.00	118.51	31.49	146.41	(27.90)
Subtotal for doubtful		803.72	384.29	419.43	441.98	(57.69)
Loss	Stage 3	-	-	-	-	-
Subtotal for NPA		953.25	408.23	545.02	456.98	(48.75)
Other items such as guarantees, loan commitments, etc. which are in the scope of Ind AS 109 but not covered under current Income Recognition, Asset Classification and Provisioning (IRACP) norms	Stage 3			-		-
Subtotal		-	-	-	-	-
Total	Stage 1	8,848.39	46.91	8,801.49	35.39	11.51
	Stage 2	1,045.53	23.79	1,021.74	10.09	13.70
	Stage 3	953.25	408.23	545.02	456.98	-48.75

Note: ₹ 57.69 Crore (being the excess of provision required as per IRACP norms and ECL Provision required under INDAS 109) has been recognised as "Impairment Reserve" in the Balance Sheet.



Note No.46 . Financial Risk Management

The Group's activities expose it to market risk, liquidity risk and credit risk. This note explains the sources of risk which the entity is exposed to and how the entity manages the risk and the related impact in the financial statements.

Risk	Exposure arising from	Measurement	Management
Credit Risk	Loan receivables, Cash and bank balances, trade receivables, derivative financial instruments, financial assets measured at amortized cost	Ageing analysis Credit ratings Expected credit loss analysis	Investment policy for bank deposits, credit limits and letters of credit/ bank guarantee. Credit risk analysis, diversification of customers/asset base, credit limits and collateral.
Liquidity risk	Borrowings & Other liabilities	Rolling cash flow forecasts	Availability of committed credit lines and borrowing facilities. Monitoring of receivables and exposure limit
Market risk – foreign currency risk	- Future commercial transactions - Recognised financial assets and liabilities not denominated in Indian rupee (₹)	Cash flow forecasting Sensitivity analysis	Foreign currency risk management policy. Hedging mechanism/ derivative contracts.
Market risk - interest rate	Non-current borrowings at variable rates	Sensitivity analysis	Interest rate swaps
Market risk - Security price risk	Investments in equity securities	Sensitivity analysis. IRR expectation	Invested as per strategic decisions made by the Board. Nominee in the board of investee company. Portfolio diversification, exposure limits, Interest rate swaps
Market risk - net asset value	Investments in mutual funds	Sensitivity analysis	Investment limits, performance ratings etc.

Risk management framework

The Group's activities make risk an integral and unavoidable component of business. The Group manages risks in a proactive and effective manner and has taken adequate measures to address such concerns by developing adequate systems and practices.

In order to institutionalize the risk management process in the Group, there is a Risk Management Group (RMG) and an elaborate Risk Management Policy (RMP) has been formulated.

Governance Framework

The Governance framework of the Risk Management process is constituted by three layers of authority:

- i) Board of Directors and Audit Committee
- ii) Executive Management Team
- iii) Functional Head(s)

The process of escalation to and monitoring of risks by the three layers in the Governance framework is built around the following key facilitating roles. A cross functional team approach has been followed to establish a workable and business focused risk management process in the PTC Group.

- i) Chief Risk Officer (reporting to Audit Committee)
- Risk Owners (typically Vice President level functionaries reporting to Functional Heads)
- iii) Risk Monitors

Roles and Responsibilities

Board and Audit Committee: The Board, on the recommendation of Audit Committee, approves the risk management policy framework and process and takes various decisions related to risk management policy and process.

Chief Risk Officer (CRO): The CRO provides inputs and insights in the establishment, monitoring and structuring risk management process and further monitor its compliance in accordance with relevant provisions of the policy. CRO coordinates between the Board and Executive Management Team to establish an advance / proactive risk reporting system, based on ethical principles, so that risks are understood in a simple and transparent manner.

Executive Management Team: The CEO, Whole Time Directors and other Functional heads of respective Business Units / Functions constitute the Executive Management Team. By virtue of their roles, they are the best equipped to have knowledge and understanding of their respective business functions. Hence, they constitute the first layer of risk review and escalation by risk owners.

Risk Owners: Risk Owners have been delegated the ownership of risks. The Risk Owner is typically an officer of a sufficiently experienced level like Vice President / Sr. Vice President. The risk owner's responsibilities are guided in accordance with the relevant sections of the Risk Management Policy.

Risk Management Group: Members of the Risk Management Group, supporting the CRO, monitor effective implementation and compliance of the risk management policy. They coordinate among various managerial levels of PTC and the Group Companies to establish processes and ensure smooth and timely flow of information.

Risk Monitors: Risk monitors in each Business Unit constitute a cross functional team that works closely to engage in the deployment of an active risk management process that permeates the group. A Risk Monitor a) takes up new risks for discussion b) helps evolve risk responses and c) works as an extended arm of Risk Management Group in the unit / function in managing and reporting risks."

The RMG meets every quarter or as needed. Risks are regularly monitored through reporting of key performance indicators and tools like Risk Matrix at transaction level. Outcomes/exceptions and aggregate level reports are submitted for information of the Board of Directors.

Group on Common Exposures: Constituted for consultation of senior management of PTC and group companies on exposures to common customers

Credit risk

Credit risk is the risk of financial loss to the Group if a customer or counterparty to a financial instrument fails to meet its contractual obligations resulting in a financial loss to the Group. Credit risk arises principally from trade receivables, investment in debt securities, loans & advances (including loan financing), cash & cash equivalents and deposits with banks and financial institutions.

Credit risk management policy provides for identification and assessment of credit risk, assessment and management of portfolio credit risk, and risk monitoring and control. The issues relating to the establishment of exposure limits for various categories, for example, based on geographical regions, fuel specific, industry and rating are also covered. The policy also deals with rating models aiming at high quality, consistency and uniformity in the appraisal of proposals. The group has established for its NBFC subsidiary various internal risk management process to provide early identification of possible changes in the creditworthiness of counterparties, including regular collateral revisions. Counterparty limits are established by the use of a credit risk classification system, which assigns each counterparty a risk rating. Risk ratings are subject to regular revision. The credit quality review process aims to allow the Company to assess the potential loss as a result of the risks to which it is exposed and take corrective actions.

The Group has Risk Governance System. To determine whether operations are within the risk appetite of the organization at any given time, the following



parameters are reported to the appropriate layer of the Risk Governance system, and in particular to the Board of Directors and Audit Committee periodically:-

For Marketing – a) Short Term: List of all open positions and periods involved in each such position; this is reported on a periodic basis to ensure timely corrective action in case of exigency.

b) Long-Term: List of all agreements where take-or-pay liability was taken by PTC and periods involved in each such position; this is reported on at least a periodic basis to ensure timely corrective action in case of exigency.

Trade receivables

The company mainly sells electricity to bulk customers comprising mainly state power utilities owned by State Governments. The company has no experience of significant impairment losses in respect of trade receivables in the past years.

For purchase of power through Power Exchange(s), the company either takes payments from the clients on advance basis or ensures security mechanism in the form of Bank Guarantee/Letter of Credits.

Investments in marketable securities

The Group invests in marketable securities to churn its short term working capital funds.

The Board of directors has established an investment policy by taking into account liquidity risk as well as credit risk. The investment policy prescribes guidelines for investible funds on fulfillment of certain conditions i.e investment in AMC who invest as per SEBI Guidelines, limit of investment in single AMC, performance rating etc. The Group's treasury department operates in line with such policy. The treasury department actively monitors the return rate and maturity period of the investments. The Group has not experienced any significant impairment losses in respect of any of the investments. "

Loans & advances

The Group has given open access advances and security deposits. The open access advances are paid on account of state owned power utilities, hence the risk is insignificant. Security deposits are made mostly on back to back basis.

From credit risk perspective, Group's lending portfolio can be segregated into following broad categories:

Low credit risk

Moderate credit risk

High credit risk

Other financial assets measured at amortized cost

Other financial assets measured at amortized cost includes security deposits and others. Credit risk related to these other financial assets is managed by monitoring the recoverability of such amounts continuously."

Cash and cash equivalents

The Group held cash and cash equivalents of ₹ 421.02 crore (31 March 2019: ₹ 111.82 crore). The cash and cash equivalents are held with banks with high credit ratings.

Deposits with banks and financial institutions

The Group held deposits with banks and financial institutions of \ref{thm} 314.83 crore (31 March 2019: \ref{thm} 88.49). In order to manage the risk, the Group makes these deposit with high credit rating as per investment policy of the Group.

From credit risk perspective, Group's lending portfolio can be segregated into following broad categories:

Low credit risk

Moderate credit risk

High credit risk

(i) Exposure to credit risk

The carrying amount of financial assets represents the maximum credit exposure. The maximum exposure to credit risk at the reporting date was:

- · ·		
Particulars	As at	As at
	31.03.2020	31.03.2019
Financial assets for which loss		
allowance is measured using 12		
months Expected Credit Losses		
(ECL)		
Non-current investments	551.36	290.83
Non-current loans	9,414.33	11,438.19
Cash and cash equivalents	421.02	111.82
Other bank balances	321.66	96.66
Current loans	0.27	0.31
Other current financial assets	861.54	1,181.31
Other non-current financial assets	21.96	20.31
Total	11,592.14	13,139.43
Financial assets for which loss		
allowance is measured using Life		
time Expected Credit Losses (ECL)		
Trade receivables	7,010.84	4,909.35
Other non-current financial assets	-	659.86
Total	7,010.84	5,569.21

Significant increase in credit risk and credit impaired financial assets The Group considers a financial instrument to have experienced a significant increase based on the staging criteria, which is aligned with EWS framework. As per EWS framework, loan accounts with rating OR1-OR6 may be classified as stage 1 and assets with rating OR7-OR10 may be classified as stage 2 accounts. However, if the loan account was rated OR7-OR10 during the sanction process then the loan account may be classified as stage 1 account as the risk prescription/credit quality has not changed since initial risk assessment.

Definition of default

The Group defines a financial instrument as in default, any borrower whose contractual payments are due for more than 90 days is termed as default, which is in line with RBI guidelines.

Explanation of inputs, assumptions and estimation techniques

Probability of default (PD) computation model

Probability of Default is the likelihood that the borrower will not be able to meets its obligations as and when it falls due.

Transition Matrix Approach was used for estimation of PD. ICRA's oneyear transition matrix was used as the base probability of default matrix.

Stage 1: 12-month PDs were taken directly from one-year transition matrix and so, PIT conversion was not done, as it is already giving PIT PDs.

Stage 2: PD for second year onwards was estimated using Matrix Multiplication Approach. As a matter of following a best practice, it was decided to keep the PDs constant after 5th year.

Stage 3: As the accounts classified into stage 3 are non-performing assets so probability of default was assumed to be 100%.

Loss given default (LGD) computation model

Loss Given Default is the percentage of total exposure which the borrower would not be able to recover in case of default.



Basis of calculating loss rates

First step involved in ECL computation is staging of the assets into three categories. Staging of the financial assets depend on the deterioration of the credit quality of the assets over its lifetime. Performing assets fall under Stage I, Underperforming assets fall under Stage II and Impaired assets (non-performing) fall under Stage III.

The following points were considered for stage wise classification of credit exposures:

- Stage III exposures were exposures where actual default events have occurred i.e. all credit exposures classified as Doubtful or Sub-Standard, or where significant deterioration in credit quality was envisaged.
- Stage II exposure were exposures which were not considered impaired asset but were classified as 'Stressed Accounts' or were flagged as High-Risk Category.
- All other accounts not meeting the first two criteria were classified as Stage 1 accounts.

Quantitative and qualitative factors considered along with quantification i.r.t loss rates

Impact of specific risk factors was taken into account while staging of accounts and computation of PD. External credit rating was also used for staging criteria. The industry of the borrower was also considered for classification of the borrower. If a borrower belonged to an industry under stress, then the borrower was classified as stage 2 or 3 account.

For computation of loss given default, haircuts on collateral, based on subjective parameters were used.

Sector/Sub-sector

Source of Power Generation

- PPA Status
- COD Status"

Forward looking information incorporated in ECL models

The PDs derived from the transition matrix were adjusted using Index for Industrial Production (IIP) for electricity segment prepared by Government of India and published by Reserve Bank of India. A scenario analysis methodology was used to shock the Point-in-Time PDs using IIP data. These shocked PDs were used to compute lifetime ECL for stage 2 accounts.

Loss allowance for loans

The loss allowance recognized in the period is impacted by a variety of factors, as described below:

- Transfers between Stage 1 and Stages 2 or 3 due to financial instruments experiencing significant increases (or decreases) of credit risk or becoming credit-impaired in the period, and the consequent "step up" (or "step down") between 12-month and Lifetime ECL.
- Additional allowances for new financial instruments recognised during the period, as well as releases for financial instruments derecognised in the period
- Impact on the measurement of ECL due to changes in PDs, EADs and LGDs in the period, arising from regular refreshing of inputs to models
- Financial assets derecognized during the period and write-offs of allowances related to assets that were written off during the period

The following tables explain the changes in the loss allowance between the beginning and the end of the annual period due to these factors:

Loss allowance	Stage 1	Stage 2	Stage 3	Total
	12 months ECL	Lifetime ECL	Lifetime ECL	
Loans and advances to customers at amortized Cost				
Balance as at April 1, 2018	50.78	97.68	913.65	1,062.11
Transfer to life time ECL not credit impaired	(1.16)	1.16	-	-
Transfer to Lifetime ECL credit impaired	-	(90.84)	90.84	-
Movement of loss allowance during the year	(2.08)	9.93	46.06	53.91
Write offs	-	-	(385.78)	(385.78)
Balance as at March 31, 2019	47.54	17.93	664.77	730.24
Loans and advances to customers at amortized Cost				
Balance as at April 1, 2019	47.54	17.93	664.77	730.24
Transfer to life time ECL not credit impaired	(11.90)	11.90	-	-
Transfer to Lifetime ECL credit impaired	-	(76.32)	76.32	-
Movement of loss allowance during the year	11.25	70.27	106.63	188.15
Write offs	-	-	(439.47)	(439.47)
Balance as at March 31, 2020	46.89	23.78	408.25	478.92



The following table further explains changes in the gross carrying amount of the Loan portfolio to help explain their significance to the changes in the loss allowance for the same portfolio as discussed above:

(₹ in crore)

Loss allowance	Stage 1	Stage 2	Stage 3	Total
	12 months ECL	Lifetime ECL	Lifetime ECL	
Loans and advances to customers at amortized Cost				
Balance as at April 1, 2018	10,628.54	522.48	1,717.26	12,868.28
Transfer to/from life time ECL not credit impaired	(376.22)	376.22	-	-
Transfer to/from Lifetime ECL credit impaired	-	(237.47)	237.47	-
New Financial assets originated or purchased	3,970.55	52.10	1.66	4,024.31
Financial Assets that have been derecognized	(2,934.24)	(36.38)	(222.78)	(3,193.40)
Write offs	-	-	(385.78)	(385.78)
Balance as at March 31, 2019	11,288.63	676.95	1,347.83	13,313.41
Loans and advances to customers at amortized Cost				
Balance as at 1 April, 2019	11,288.63	676.95	1,347.83	13,313.41
Transfer to/from life time ECL not credit impaired	(558.33)	558.33	-	-
Transfer to/from Lifetime ECL credit impaired	-	(341.25)	341.25	-
New Financial assets originated or purchased	2,151.62	169.57	-	2,321.19
Financial Assets that have been derecognized	(4,163.66)	(18.07)	(296.35)	(4,478.08)
Write offs			(439.48)	(439.48)
Balance as at March 31, 2020	8,718.26	1,045.53	953.25	10,717.04

Concentration of credit risk

The Group monitors concentration of credit risk by type of industry in which the borrower operates, further bifurcated into type of borrower, whether state or private.

Particulars	As at March 31, 2020	As at March 31, 2019
Gross carrying amount of loans		
Concentration by industry		
Thermal	1,239.20	1,874.93
Renewable energy	5,417.73	7,741.12
Hydro	207.77	232.16
Others	3,852.34	3,465.20
	10,717.04	13,313.41

(iii) Ageing analysis of trade receivables

The ageing analysis of the trade receivables is as below:

(₹ in crore)

Ageing	0-30 days	31-90 days	91-180 days	180 days- 365 days	More than 1 year less than 3 years	More than 3 years	Total
Gross carrying amount as 31.3.2020	1,904.16	1,441.05	758.68	1,653.17	934.62	345.46	7,037.14
Gross carrying amount as 31.3.2019	1,951.47	869.38	637.02	612.12	567.44	290.00	4,927.44

Trade receivables include ₹ 255 crore of bill of exchange drawn on state utilities (customers) and discounted with banks based on arrangements between Company, banks and state utilities.



(iv) Reconciliation of impairment loss provisions

The movement in the allowance for impairment in respect of financial assets other than loan during the year was as follows:

(₹ in crore)

Particulars	Investments	Trade receivables	Advances	Total
Balance as at 31 March, 2018	116.49	11.86	0.94	129.29
Impairment loss recognised	-	6.23	-	6.23
Amounts written off/ transferred	-	-	-	-
Balance as at 31 March 2019	116.49	18.09	0.94	135.52
Balance as at 31 March, 2019	116.49	18.09	0.94	135.52
Impairment loss recognised	-	8.99	1.99	10.98
Amounts written off/ transferred	-	(0.78)	-	(0.78)
Balance as at 31 March 2020	116.49	26.30	2.93	145.72

Based on historic default rates, the Group believes that, apart from the above, no impairment allowance is necessary in respect of any other assets.

Liquidity risk

Liquidity risk is the risk that the Group will encounter difficulty in meeting the obligations associated with its financial liabilities that are settled by delivering cash or another financial asset. The Group's approach to managing liquidity is to ensure, as far as possible, that it will always have sufficient liquidity to meet its liabilities when due, under both normal and stressed conditions, without incurring unacceptable losses or risking damage to the Group's reputation.

The Group has an appropriate liquidity risk management framework for the management of short, medium and long term funding and liquidity management requirements. The Group manages liquidity risk by maintaining adequate cash reserves and marketable securities, banking facilities and reserve borrowing facilities by continuously monitoring forecast and actual cash flows and matching the maturity profiles of financial assets and liabilities.

The Group's treasury department is responsible for managing the short term and long term liquidity requirements of the Group. Short term liquidity situation is reviewed daily by Treasury. Management of the Group monitors forecast of liquidity position and cash and cash equivalents on the basis of expected cash flows. The Asset Liability Management Policy aims to align market risk management with overall strategic objectives, articulate current interest rate view and determine pricing, mix and maturity profile of assets and liabilities. The asset liability management policy involves preparation and analysis of liquidity gap reports and ensuring preventive and corrective measures. It also addresses the interest rate risk by providing for duration gap analysis and control by providing limits to the gaps. The Board of directors has established an investment policy by taking into account liquidity risk as well as credit risk. The Group's treasury department operates in line with such policy. Long term liquidity position is reviewed by the Board of Directors and appropriate decisions are taken according to the situation.

Commercial department monitor the Group's net liquidity position by monitoring the level of expected cash inflows on trade and other receivables together with expected cash outflows on trade and other payables.

Typically the Group ensures that it has sufficient cash on demand to meet expected operational expenses and payments to trade payables including the servicing of financial obligations, this excludes the potential impact of extreme circumstances that cannot reasonably be predicted, such as natural disasters.

(i) Financing arrangements

The Group had access to the following undrawn borrowing facilities at the end of the reporting period:

(₹ in crore)

		(VIII CIOIC)
Particulars	As at	As at
	31.03.2020	31.03.2019
Floating-rate borrowings		
Cash credit	1,124.21	681.12
Short term loans	1,013.61	298.99
Short term loans interchangeable with non-fund based limits	3.51	365.51
Long Term Loans	240.82	36.58
Total	2,382.15	1,382.20

(ii) Maturities of financial liabilities

The following are the contractual maturities of financial liabilities, based on contractual cash flows:

31-Mar-20

(₹ in crore)

Contractual maturities of	Contractual cash flows				
financial liabilities	Less		3-5		Total
	than 1	year	year	than 5	
	year			years	
Financial liabilities					
Borrowings	2,919.57	2,825.40	2,446.10	3,204.12	11,395.19
Finance lease obligations	3.87	8.42	-	0.71	13.00
Trade and other payables	4,581.29	48.89	-	43.48	4,673.66

31-Mar-19

Contractual maturities of					
financial liabilities	Less than 1	1-3 year			Total
	year			years	
Financial liabilities					
Borrowings	3,740.90	1,420.20	3,646.94	3,851.95	12,659.99
Finance lease obligations	40.83	40.71	121.25	457.78	660.57
Trade and other payables	3,124.87	21.01	10.74	43.44	3,200.06



Market risk

Market risk is the risk that changes in market prices, such as foreign exchange rates and interest rates, will affect the Group's income or the value of its holdings of financial instruments. The objective of market risk management is to manage and control market risk exposures within acceptable parameters, while optimising the return.

The Board of directors is responsible for setting up of policies and procedures to manage market risks of the Group. At present, the Group has a Forex Risk Management Policy for hedging of foreign currency risk.

Currency risk

The Group is exposed to foreign currency risk on certain transactions that are denominated in a currency other than entity's functional currency, hence exposure to exchange rate fluctuations arises. The risk is that the functional currency value of cash flows will vary as a result of movements in exchange rates.

The Group is exposed to foreign exchange risk arising from foreign currency transactions. The policy on foreign exchange risk management covers the management of foreign exchange risk related to existing and future foreign currency loans or any other foreign exchange risks derived from borrowing and lending. The objective of the policy is to serve as a guideline for transactions to be undertaken for hedging of foreign exchange related risks. It also provides guiding parameters within which the Asset Liability Management Committee can take decisions for managing the above mentioned risks. Foreign exchange risk arises from recognised assets and liabilities denominated in a currency that is not the functional currency of the Group. The Group as per its overall strategy uses derivative contracts to mitigate its risks associated with fluctuations in foreign currency and interest rates on borrowings. The Group does not use derivative contracts for speculative purposes.

The currency profile of financial assets as at March 31, 2020 and March 31, 2019 are as below:

(₹ in crore)

Particulars	As at 31.03.2020	As at 31.03.2019
	US	SD
Financial assets		
Foreign currency loan (₹ in crore)	317.01	371.47
Trade and other receivables (₹ in crore)	47.35	-

Sensitivity analysis

A strengthening of the Indian Rupee, as indicated below, against the USD at 31 March, 2020 would have increased (decreased) equity and profit or loss by the amounts shown below. This analysis is based on foreign currency exchange rate variances that the Group considered to be reasonably possible at the end of the reporting period. The analysis is performed on the same basis for previous year as indicated below.

a) Trade receivables

(₹ in crore)

Effect in	Profit or loss		Equity (ne	t of tax)
₹ in crore	Strengthening	Weakening	Strengthening	Weakening
5% movement in USD				
31-Mar-20	0.25	(0.25)	1.79	(1.79)
31-Mar-19	-	-	-	-

b) Other-foreign currency denominated financial instruments

The sensitivity to changes in the exchange rates arises mainly from foreign currency denominated financial instruments.

(₹ in crore)

Particulars	As at March 31, 2020	As at March 31, 2019
USD sensitivity*		
INR/USD- increase by 531 bp (March 31, 2019: 680 bp)	16.83	17.30
INR/USD- decrease by 531 bp (March 31, 2019: 680 bp)	(16.83)	(17.30)

^{*} Holding all other variables constant

Liabilities

Interest rate risk

The Group is exposed to interest rate risk arising mainly on long term loans and borrowings, financial lease obligations and financial lease receivables. The Group is exposed to interest rate risk because the cash flows will fluctuate with changes in interest rates. The policy of the Group is to minimize interest rate cash flow risk exposures. As at March 31, 2020, the Group is exposed to changes in market interest rates through loans and bank borrowings at variable interest rates.

Interest rate risk exposure

Below is the overall exposure of the Group to interest rate risk:(₹ in crore)

(₹ in crore)

Particulars	As at	As at
	March 31, 2020	March 31, 2019
Variable rate borrowing	10,028.21	11,048.32
Finance lease obligations	13.00	660.57
Fixed rate borrowing	1,366.97	1,611.44
Total borrowings	11,408.18	13,320.33

Sensitivity

Below is the sensitivity of profit or loss and equity changes in interest rates:-

(₹ in crore)

Particulars	As at March 31, 2020	As at March 31, 2019
Interest sensitivity*		
Interest rates – increase by 100 basis points (March 31, 2019:100 bps)	(97.39)	(68.75)
Interest rates – decrease by 100 basis points (March 31, 2019:100 bps)	97.39	68.75

^{*} Holding all other variables constant

In financial lease obligation, the company's risk is minimal since finance lease transactions are almost on back to back basis.

Assets

The Group's fixed deposits are carried at amortized cost and are fixed rate deposits. They are therefore not subject to interest rate risk as defined in Ind AS 107, since neither the carrying amount nor the future cash flows will fluctuate because of a change in market interest rates.



Interest rate risk exposure

Below is the overall exposure of the loans:-(₹ in crore)

(₹ in crore)

Particulars	As at March 31, 2020	As at March 31, 2019
Variable rate loans	9,512.40	12,086.28
Finance lease receivables	-	659.86
Fixed rate loans	1,204.64	1,227.13
Total loans	10,717.04	13,973.27

Sensitivity

Below is the sensitivity of profit or loss and equity changes in interest rates:-

(₹ in crore)

		(\ III CIOIE)
Particulars	As at	As at
	March 31, 2020	March 31, 2019
Interest sensitivity*		
Interest rates – increase by 100 basis points (March 31, 2019:100 bps)	96.43	121.47
Interest rates – decrease by 100 basis points (March 31, 2019:100 bps)	(96.43)	(121.47)

^{*} Holding all other variables constant

Fair value sensitivity analysis for fixed-rate instruments

The Group's fixed rate instruments are carried at amortized cost. They are therefore not subject to interest rate risk, since neither the carrying amount nor the future cash flows will fluctuate because of a change in market interest rates.

Note No.47 - (a) Capital Management

For the purpose of the Group's capital management, capital includes issued equity capital, share premium and all other equity reserves attributable to the equity holders of the Group. The primary objective of the Group's capital management is to maximize the shareholder value and ensure the ability to continue as a going concern.

The Group manages its capital structure and makes adjustments in light of changes in economic conditions. To maintain or adjust the capital structure, the Group may adjust the dividend payment to shareholders, return capital to shareholders, raise debts or issue new shares. The Group monitors Gearing ratio, which is total net debt divided by total equity. The objectives for managing capital are being achieved by way of maintaining an optimal gearing ratio as given in below table.

Gearing Ratio

(₹ in crore)

Particulars	As at March	As at March
	31, 2020	31, 2019
Debt	11,408.18	13,320.33
Cash and bank balances	(742.68)	(208.48)
Net debt	10,665.50	13,111.85
Total equity	4,187.45	3,961.93
Net debt to equity ratio	2.55	3.31

(b) Regulatory capital (PFSL)

As contained in RBI Master Directions - Non-Banking Financial Company - Systemically Important Non-Deposit taking Company and Deposit taking Company (Reserve Bank) Directions, 2016 (hereinafter referred to as "RBI Master Directions"), PFSL is required to maintain a capital ratio consisting of Tier I and Tier II capital not less than 15% of its aggregate risk weighted assets on-balance sheet and of risk adjusted

value of off- balance sheet items. Out of this, Tier I capital shall not be less than 10%. The BoDs regularly monitors the maintenance of prescribed levels of Capital Risk Adjusted Ratio (CRAR). Further, the PFSL also ensures compliance of guidelines on "Capital Restructuring of Central Public Sector Enterprises" issued by Department of Investment and Public Asset Management (DIPAM), Ministry of Finance, Department of Public Enterprises in respect of issue of bonus shares, dividend distribution, buy back of equity shares etc.

Capital Adequacy Ratio (CAR) and other key financial parameters of PFSL are as under:

Capital Adequacy ratio - Tier I	23.03%
Capital Adequacy ratio - Tier II	0.58%
	22 610/-

Note No. 48 Corporate social responsibilities expenses (CSR)

The Group incurs CSR expenses in accordance with its CSR Policy. The details of CSR expenses for the year are as under:

(₹ in crore)

		(VIII CIOIC)
Particulars	As at	As at
	31.03.2020	31.03.2019
A. Amount required to be spent during the year	14.67	16.81
B. Amount spent during the year on-		
(i) Construction/ acquisition of any asset	-	-
(ii) On purposes other than (i) above	14.09	16.46
Total	14.09	16.46
Balance amount	0.58	0.35

Amount spent during the year ended 31 March 2020:

(₹ in crore)

Par	ticulars	In cash	Yet to be paid in cash	Total
(i)	Construction/ acquisition of any asset	-	-	-
(ii)	On purposes other than (i) above	14.09	-	14.09

Amount spent during the year ended 31 March 2019:

(₹ in crore)

				(VIII CIOIC)
Par	rticulars	In cash	Yet to be paid in cash	Total
(i)	Construction/ acquisition of any asset	-	-	-
(ii)	On purposes other than (i) above	16.46	-	16.46

Break-up of the CSR expenses under major heads is as under:

			(VIII CIOIC)	
Par	rticulars	For the	For the	
		year ended	year ended	
		31.03.2020	31.03.2019	
1.	Contribution to controlled trust for the purpose of CSR	13.89	14.20	
2.	Prime Minister Relief Fund	-	2.00	
3.	Other CSR activities	0.20	0.26	
To	tal	14.09	16.46	



Note No.49- Disclosure as per Ind AS 108 'Operating segments'

A. General Information

The Group has two reportable segments, as described below, which are the Group's strategic businesses. The strategic businesses offer different products and services, and are managed separately because they require different technology and marketing strategies. For each of the strategic business, the Chief operating decision maker (CODM) reviews internal management reports on at least a quarterly basis.

The following summary describes the operations in each of the Group's reportable segments:

Power: it includes trading & generation of power.

Investment: It includes investing in equity or extending debt to power projects in generation, transmission, distribution, fuel resources and fuel related infrastructure. Information regarding the results of each reportable segment is included below. Performance is measured based on segment profit before income tax, as included in the internal management reports that are reviewed by the Board of Directors. Segment profit is used to measure performance as management believes that such information is the most relevant in evaluating the results of certain segments relative to other entities that operate within these industries.

B. Information about reportable segments and reconciliations to amounts reflected in the financial statements:

(₹ in crore)

Particulars	Pov	Power		ment	То	tal
	31 March 2020	31 March 2019	31 March 2020	31 March 2019	31 March 2020	31 March 2019
Segment revenue						
Revenue from operation	16,751.55	13,831.20	1,349.26	1,323.88	18,100.81	15,155.08
Other income	9.67	120.74	5.49	0.06	15.16	120.80
	16,761.22	13,951.94	1,354.75	1,323.94	18,115.96	15,275.88
Unallocated corporate interest and other income	-	-		-	7.60	9.37
Total	16,761.22	13,951.94	1,354.75	1,323.94	18,123.57	15,285.25
Segment result	440.56	481.88	172.03	288.90	612.59	770.78
Unallocated corporate interest and other income	-	-	-	-	7.60	9.37
Unallocated corporate expenses, interest and finance charges	-	-	-	-	30.90	35.92
Profit before tax					589.29	744.23
Income tax (net)	-	-	-	-	183.23	254.48
Profit after tax					406.06	489.75

(₹ in crore)

Particulars	Power		Investment		Unallocated		Total	
	31 March	31 March				31 March		31 March
	2020	2019	2020	2019	2020	2019	2020	2019
Depreciation/amortization/impairment	92.10	93.28	-	-	8.37	3.80	100.47	97.08
Non-cash expenses other than depreciation	13.18	6.01	195.71	60.58	0.06	-	208.95	66.59
Capital expenditure	-	0.03	-	-	2.00	2.15	2.00	2.18

Particulars	Pov	Power		ment	Total	
	31 March 2020	31 March 2019	31 March 2020	31 March 2019	31 March 2020	31 March 2019
Segment assets	9,235.72	7,804.27	10,844.06	12,740.27	20,079.78	20,544.54
Unallocated corporate and other assets	-	-	-	-	1,029.43	733.62
Total assets	9,235.72	7,804.28	10,844.06	12,740.26	21,109.21	21,278.16
Segment liabilities	6,653.16	5,457.85	9,521.78	11,118.02	16,174.94	16,575.87
Unallocated corporate and other liabilities	-	-	-	-	6.85	17.29
Total liabilities	6,653.16	5,457.85	9,521.78	11,118.02	16,181.79	16,593.16



C. Information about major customers

Revenue from three major customers under 'Power' segment is ₹ 3532.89 crore, 2455.65 crore and ₹ 1845.24 crore (March 31, 2019: two major customers are ₹ 3785.03 crore and ₹ 2235.64 crore) which is more than 10% of the Group's total revenues.

Note No.50 - Disclosure as per Ind AS 112 'Disclosure of Interest in Other Entities'

(a) Subsidiaries

The group's subsidiaries at 31 March 2020 are set out below. Unless otherwise stated, they have share capital consisting solely of equity shares that are held directly by the group, and the proportion of ownership interests held equals the voting rights held by the group. The country of incorporation or registration is also their principal place of business.

Name of entity	Place of business/	Ownership inte	erest held by the	Ownership interest held by non- controlling interests		
	country of incorporation	31 March 2020	31 March 2019	31 March 2020	31 March 2019	Principal activities
		%	%	%	%	
PTC India Financial Services Limited (PFS)	India	64.99	64.99	35.01	35.01	Non-banking finance company
PTC Energy Limited (PEL)	India	100.00	100.00	-	-	Generation of energy

(b) Non-controlling interests (NCI)

Set out below is summarised financial information for each subsidiary that has non-controlling interests that are material to the group. The amounts disclosed for each subsidiary are before inter-company eliminations and consolidation adjustments.

Summarised balance sheet

(₹ in crore)

Particulars	PTC India Financial Services Limited (PFS)			
	As at 31 March 2020	As at 31 March 2019		
Current assets	1,291.67	1,194.32		
Current liabilities	2,132.95	3,710.93		
Net current assets	(841.28)	(2,516.61)		
Non-current assets	10,350.17	11,998.80		
Non-current liabilities	7,394.07	7,415.64		
Net non-current assets	2,956.10	4,583.16		
Net assets	2,114.82	2,066.55		
Accumulated NCI	740.40	723.50		

Summarised statement of profit and loss

(₹ in crore)

Particulars	PTC India Financial	Services Limited (PFS)
	For 31 March 2020	For 31 March 2019
Revenue	1,369.71	1,336.51
Profit for the year	110.00	184.14
Other comprehensive income	(2.43)	(33.61)
Total comprehensive income	107.57	150.53
Profit allocated to NCI	37.66	52.70
Dividends paid to NCI	17.99	4.50

Summarised cash flows

Particulars PTC India Financial Services Lin		
	For 31 March 2020	For 31 March 2019
Cash flows from operating activities	3,228.32	237.63
Cash flows from investing activities	(385.68)	(0.25)
Cash flows from financing activities	(2,651.69)	(258.45)
Net increase/ (decrease) in cash and cash equivalents	190.95	(21.07)
Net increase/ (decrease) in cash and cash equivalents attributable to NCI	66.85	(7.38)



(c) Details of significant restrictions

In respect of investments in subsidiary Companies, the Company has restrictions for their disposal as at 31st March 2020 as under:

Name of the Subsidiary	Period of restrictions for disposal of investments	Carrying amount (₹ crore)		
	as per related agreements	As at 31 March 2020	As at 31 March 2019	
PTC India Financial Services Limited (PFS)	The company holds 41,74,50,001 equity shares of PTC India Financial Services Limited as on 31.03.2020. Out of the above, 8,02,00,000 shares were Lock in period which stood released on 28.02.2020.		754.77	
PTC Energy Limited (PEL)	The company has to own not less than 51% of the equity share capital during the tenure of the loans taken by PTC Energy Limited.	654.12	654.12	

(d) Interests in associates

Set out below are the associates of the group as at 31 March 2020. The entities listed below have share capital consisting solely of equity shares, which are held directly by the group. The country of incorporation or registration is also their principal place of business, and the proportion of ownership interest is the same as the proportion of voting rights held.

(₹ in crore)

Name of entities	Place of	% of	Relationship	Accounting	Carrying	Amount
	business	ownership		method	As at	As at
		interest			31 March 2020	31 March 2019
Pranurja Solutions Limited	India	49.02	Associate	Equity method	12.46	
Krishna Godavari Power Utilities Limited *	India	49.00	Associate	Equity method	-	-
RS India Wind Energy Private Limited (formally known as R.S. India Wind Energy Limited) *	India	37.00	Associate	Equity method	-	-
Varam Bio Energy Private Limited *	India	26.00	Associate	Equity method	-	-
RS India Global Energy Limited *	India	48.00	Associate	Equity method	-	-

Group has interest in associates that are unlisted and hence no quoted prices are available.

Name of entities	Group share	Group share	Group share
	in Profit /	in other	in total
	(loss)	comprehensive	comprehensive
		income	income
Pranurja Solutions Limited	(0.04)	-	(0.04)

^{*}The summarised financial information as required by Ind As 112 is not disclosed as the financial statements of the associate company are not available with the parent company.

(e) Details of significant restrictions

In respect of investments in Pranurja Solution Limited, the restriction for their disposal as at 31st March 2020 is disclosed note no. 37.

In respect of investments in other four associates, the Group has no restriction for their disposal as at 31st March 2020.

Note No. 51 - Additional information required by Schedule III

Name of the entity in the Group	Net Assets, i.e., total assets minus total liabilities		Share in profit or loss		Share in other comprehensive income		Share in total comprehensive income	
	As % of consoli- dated net assets	(₹ in crore)	As % of consolidat- ed profit or loss	(₹ in crore)	As % of con- solidated other comprehensive income	(₹ in crore)	As % of total com- prehensive income	(₹ in crore)
Parent								
PTC India Limited								
31 March 2020	42%	2,091.05	71%	286.71	(31%)	0.58	71%	287.29
31 March 2019	41%	1,918.73	52%	253.97	27%	(12.67)	54%	241.30
Subsidiaries (Indian)								
PTC India Financial Services Limited (PFS)								
31 March 2020	43%	2,114.82	27%	110.00	129.93%	(2.43)	27%	107.57
31 March 2019	44%	2,066.55	38%	184.16	73%	(33.62)	34%	150.54



Name of the entity in the Group	the Group Net Assets, i.e., total assets minus total liabilities		Share in p	Share in profit or loss		other e income	Share in total comprehensive income	
	As % of consoli- dated net assets	(₹ in crore)	As % of consolidat- ed profit or loss	(₹ in crore)	As % of con- solidated other comprehensive income	(₹ in crore)	As % of total com- prehensive income	(₹ in crore)
PTC Energy Limited (PEL)								
31 March 2020	14%	709.09	2%	9.39	1%	(0.02)	2%	9.37
31 March 2019	15%	699.72	11%	51.62	0%	(0.01)	12%	51.61
Associates (Investment as per equity method)								
Pranurja Solutions Limited*								
31 March 2020	0%	12.46	0%	(0.04)	-	-	0%	(0.04)
31 March 2019		-	-	-	-	-		-
Krishna Godavari Power Utilities Limited*								
31 March 2020		-	-	-	-	-		-
31 March 2019		-	-	-	-	-		-
RS India Wind Energy Private Limited* (formally known as R.S. India Wind Energy Limited)								
31 March 2020		-	-	-	-	-		-
31 March 2019		-	-	-	-	-		-
Varam Bio Energy Private Limited*								
31 March 2020		-	-	-	-	-		-
31 March 2019		-	-	-	-	-		-
RS India Global Energy Limited*								
31 March 2020		-	-	-	-	-		-
31 March 2019		-	-	-	-	-		-
Total								
31 March 2020	100%	4,927.42	100%	406.06	100%	(1.87)	100%	404.19
31 March 2019	100%	4,685.00	100%	489.75	100%	(46.30)	100%	443.45

*The Group have five associates viz; Pranurja Solutions Limited, R.S. India Wind Energy Private Limited, Varam Bio Energy Private Limited, Krishna Godavari Power Utilities Limited and R.S. India Global Energy Limited. The financial statements of associate Companies except Pranurja Solutions Limited are not available with the Group. However, for the purpose of consolidated financial statements, the Group had accounted diminution in the value of net investment in these associates in earlier years. The Group does not have any further obligations over and above the cost of the investments.

Note No. 52 - The Details of the Employee Stock Options Scheme (ESOP) is given as under:

i) Particulars of scheme

Date of grant	21-Aug-2008, 22-July-2009
Date of board approval	21-Aug-08
Date of shareholders' approval	6-Aug-08
Number of options granted	6,254,023
Method of settlement	Equity
Vesting period	1 to 4 years
Exercise period	5 years from the date of first vesting
Vesting conditions	Employee's continued employment during vesting period (as per clause 10 of the Plan) with the Company or
	group.

ii) Details of vesting:

Vesting period from the grant date	Vesting schedule
On completion of 1st year	15%
On completion of 2nd year	15%
On completion of 3rd year	30%
On completion of 4th year	40%

iii) The details of activity under the plan have been summarized below:-

Particulars	As at 31.03.2020		As at 31.03.2019		
	Number of shares (Nos)	Weighted average exercise price (₹)	Number of shares (Nos)	Weighted average exercise price (₹)	
Outstanding at the beginning of the year	21,000	25.73	21,000	25.73	
Outstanding at the end of the year	21,000	25.73	21,000	25.73	
Exercisable at the end of the year	21,000	25.73	21,000	25.73	



iv) The details of exercise price for stock options outstanding at the end of the year are as given:-

Particulars	As at 31.03.2020	As at 31.03.2019
Range of exercise prices (₹)	25.73	25.73
Number of options outstanding	21,000	21,000
Weighted average exercise price (₹)	25.73	25.73

v) Effect of ESOP scheme on profit & loss and financial position:-

 a) Effect on profit & loss:- There is no impact on profit or loss in FY 2019-20 as well in FY 2018-19

b) Effect on financial position:-

(₹ in crore)

Particulars	As at 31.03.2020	As at 31.03.2019
Liability for employee stock options outstanding as at the year end	0.12	0.12

vi) Impact on reported profit and earnings per share, if the employee compensation cost would have been computed using the fair value method: FY 2019-20, Nil (FY 2018-19, Nil)

(vii) Earnings per share (₹)

Particulars	Year ended	Year ended	
	31.03.2020	31.03.2019	
Basic			
- As reported	12.42	14.37	
- As pro forma	12.42	14.37	
Diluted			
- As reported	12.42	14.37	
- As pro forma	12.42	14.37	

(viii) The fair value of each stock option issued in the year 2009-10 and 2008-09 has been estimated using Black Scholes Options Pricing model after applying the following key assumptions (weighted value):

Particulars	Options granted in the year 2009-10	Options granted in the year 2008-09
Volatility	52.04%	67.53%
Expected dividend	1.47%	1.23%
Risk free rate of interest	6.80%	9.10%
Option life (years)	6	6
The price of underlying share in the market	81.90	81.36
Fair value per option	46.45	66.18

Note No. 53: Disclosure of Ind AS 115

Disaggregation of revenue

Set out below is the disaggregation of the Group's revenue from contracts with customers:

Particulars	For the year ended March 31,	For the year ended March 31,
	2020	2019
Type of goods or service		
Sale of electricity	16,493.18	13,441.46
Revenue from power supply of agency nature	20.97	27.28
Consultancy Services	24.57	15.20
Interest Loan Financing	1,297.30	1,277.87
Interest on debenture	13.06	
Fee based income	34.87	34.75
Generation based incentive on wind energy	28.00	30.69
Total Revenue from contracts with	17,911.95	14,827.25
customers		
Geographical markets		
India	17,372.48	13,930.02
Outside India	539.47	897.23
Total Revenue from contracts with	17,911.95	14,827.25
customers		
Timing of revenue recognition		
Power transferred at a point in time	16,542.15	13,499.43
Interest on Loan Financing/debenture over the	1,310.36	1,277.87
period		
Services transferred over time	59.44	49.95
Total Revenue from contracts with	17,911.95	14,827.25
customers		

Contract Balances

Particulars	As at 31.03.2020	
Trade receivables	7,010.84	4,909.35
Contract Liabilities (Advance received from customers)	68.72	53.83

Reconciling the amount of revenue recognised in the statement of profit and loss with the contracted price

Particulars	For the year ended March 31, 2020	For the year ended March 31, 2019
Revenue as per contracted price	18,003.61	14,919.87
Adjustments		
Rebate	91.66	92.62
Revenue from contracts with customers	17,911.95	14,827.25

Performance obligation

Information about the Group's performance obligations are summarised below:

i) Sale of Power

The performance obligation is satisfied upon delivery of power and payment is generally due within 30 to 60 days from delivery. The contract generally provide customers with a right to early payment rebate which give rise to variable consideration subject to constraint.



ii) Rendering of Service

The performance obligation is satisfied over-time and payment is generally due upon completion of stage of service and acceptance of the customer. In some contracts, short-term advances are required before the consultancy is provided.

iii) Transactions identified as of agency nature

There are contracts with customers where the Group acts in accordance with timely instruction of the customer and bids at Exchange platform in accordance with the procedures laid down by the Exchange. The performance obligation is satisfied and payment is due upon delivery of power to the customer.

iv) Loan financing/Debenture

The performance obligation is satisfied over-time and payment.

Note No. 54: Impact of Covid 19

i) Power

a) Power Trading

The parent company i.e. PTC India Limited is principally engaged in trading of power which is an essential service as emphasized by the Ministry of Power, Government of India. The COVID 19 disruption has caused a reduction in immediate electricity demand in the month of April 2020. However, in May 2020 demand has shown upward trend and is likely to further improve after the lockdown and associated restrictions are eased.

Due to risk aversive business approach, there will be pressure on rebate income for limited period. However, subsequent to liquidity infusion announced by Govt of India, business is expected to be as usual. Further, CERC vide notification dated April 03, 2020 has reduced the rate of late payment surcharge to 12% p.a. till June 30, 2020 which is likely to result in lower surcharge income for the limited period.

The parent company has considered the possible effects that may result from the pandemic relating to COVID-19. Based on current estimates, the parent company expects that the carrying amount of its assets does not deteriorate and will be recovered. Management believes that it has taken into account all the known impacts arising from COVID 19 pandemic in the preparation of the financial results. However, the impact assessment of COVID 19 is a continuing process given the uncertainties associated with its nature and duration. Management will continue to monitor any material changes to future economic conditions and the impact thereof on the parent company, if any. The eventual outcome of the impact of Covid-19 pandemic on the parent's company business in the subsequent period is highly depend on circumstances as they evolved.

Wind power generation

The subsidiary company i.e. PTC Energy limited (PEL) in engaged in wind power generation. The SARS-CoV-2 virus responsible for COVID-19, which has been declared a Global pandemic by the World Health Organization, continues to spread across the globe, and has contributed to a significant decrease in global and local economic activities, and most of the governments including the Indian Government, have announced the strict lockdowns across their respective countries as one of the strongest measures to contain the spread of the virus. As at the date of approval of the financial statements of PEL, it is estimated that the impact of Covid-19 on the financial statements is not significant. Extent to which the COVID-19 pandemic will impact the PEL's future activities and financial results will depend on future developments which are highly uncertain, therefore the impact of COVID-19 on the financial statements may differ from that estimated as at the date of approval of the financial statements.

ii) financing business

The subsidiary company i.e. PTC India Financial Services Limited (PFS) in a NBFC company. COVID-19 virus, a global pandemic has affected the world economy including India leading to significant decline in economic activity and volatility in the financial markets. Govt. announced various relief packages to support all segment. In line with Govt. initiative, RBI issued guidelines relating to COVID-19 Regulatory Package dated March 27, 2020, April 17, 2020 and May 23, 2020. The Group has granted a moratorium of upto six months on the payment of all installments and / or interest, as applicable, falling due between March 1, 2020 and August 31, 2020 to the eligible borrowers those who applied for moratorium. Group allowed moratorium to borrowers which constitute 50% of loan book, even after allowing moratorium, Group has sufficient liquidity in form of High Quality Liquid Assets (HQLA) and undrawn lines of credit to meet its financial obligation in near future. Group does not foresee any significant concern in case of borrowers where projects have been commissioned/ completed, considering 50% of loan book constitute renewable energy which are commissioned projects and have must run status. However, it would be difficult to assess the impact on borrower's ability to service the debt where projects are under construction considering construction activities halted due to lockdown restriction. However respective Govt. Authorities have issued the circulars for allowing extension in SCOD. The overall growth of financing business during FY has been impacted due to various factors including lockdown situation in country as activities related to clearances, land acquisition for new/under construction projects specifically in renewable and road sectors. Group has considered external information (i.e. valuation report, one time settlement (OTS) proposal, asset value as per their last financials with applicable haircut as per ECL methodology) to determine the impairment. However, the eventual outcome for NPA and stress assets may be different because of future economic conditions which may emerge due to outbreak of COVID 19.

Moratorium

RBI issued guidelines vide circular "COVID-19 – Regulatory Package" on March 27, 2020, which allows banks/ NBFC to provide moratorium for installments (principal + interest) falling due from 1st March 2020 to 31st May 2020 without reclassifying the loan account as restructured. In line with RBI circular, PFS has a Board approve policy and approved moratorium for instalment (principal + interest) falling due from 1st March 2020 to 31st May 2020 to its eligible borrowers having close to 50% exposure to total loan asset. Moreover, PFS has not applied for moratorium for his obligation and is in a position to meet its debt obligation inspite of allowing moratorium to its borrowers.

Note No. 55: Trade receivables

Andhra Pradesh Southern Power Distribution Company Limited (APSPDCL), the state utility to whom the electricity is supplied, vide its letter dated 12.07.2019 asked the PTC Energy Limited (PEL) to either reduce the tariff of electricity supplied to it from ₹ 4.84 per unit (as agreed in the Power Purchase Agreement / PPA) to ₹. 2.43 per unit, or face the termination of PPA. The said action of APSPDCL, was challenged by the PEL and other Wind Power Generators in the Hon'ble High Court of Andhra Pradesh, and the Hon'ble High Court vide its interim order, set aside the action of APSPDCL, and directed for resolution of the said matter by Andhra Pradesh Electricity Regulatory Commission (APERC), and till then the payment to the Wind Power Generators should be made at an interim rate of ₹ 2.43 per unit. Simultaneously, the PEL filed another petition with Hon'ble High Court for release of outstanding dues, and the Hon'ble Court directed APSPDCL to clear all the outstanding bills of the PEL at the interim rate of ₹ 2.43 per unit in three instalments starting from 01.11.2019 onwards. Pursuant to this order, certain payments have been received from APSPDCL. The said matter is pending for final resolution with APERC. Further, the authority of APERC for re-opening the tariff has been again challenged by Wind Power Generators including the PEL in the higher bench of Hon'ble High Court and hearings are in progress for same.



Further, amounts have also been deducted / withheld by APSPDCL, while making payment to the PEL on account of Generation Based Incentive (GBI), which is receivable in addition to the tariff rates from the Andhra Pradesh Government as per PPA. APSPDCL is disputing that the said amount is also considered to be part of tariff rate, and if paid by the government then it should be deducted from the billing of the electricity to that extent. The various Wind Power Generators including the PEL has challenged the same by filing a separate petition in the Hon'ble High Court of Andhra Pradesh, for which a stay was granted by the Hon'ble Court against deduction of GBI amount by APSPDCL. The matter is pending for final decision.

Considering that the above amounts have been billed to and are recoverable from the Andhra Pradesh Government / APSPDCL as per the terms of agreement / PPA, the management of PEL including its legal advisers are of the view that the above actions of APSPDCL may not be legally sustainable, and therefore the management believes that the ultimate outcome of the same will not have any material adverse effect on the PEL's financial position and results of operations, and the amounts dues from APSPDCL are good for recovery.

Note No.56 - Other information

a) Dividend paid to non-resident shareholders (in foreign currency):

Number of shareholders	1,988	2,190
Number of shares held	3,914,452	93,267,897
Dividend remitted (₹ in crore)	1.57	37.31
Year to which it relates	2018-19	2018-19

- (i) In accordance with the accounting policy, the surcharge recoverable on late/ non-payment of dues by customers is recognized when no significant uncertainty as to measurability or collectability exists. Correspondingly surcharge liabilities on late/ non-payments to the suppliers, in view of the matching concept, is not being recognized in the accounts. The estimated liability in this regard, however is lower than the Group's claims from its customers.
- (ii) During the year, the Group has recognized surcharge of ₹ 183.45 crore (previous year, ₹ 139.55 crore) from customers on amounts overdue on sale of power which has been included in "Revenue from operations". Correspondingly surcharge expense of ₹ 23.93crore (previous year, ₹ 23.11 crore) paid/payable to sundry creditors has been included in "Operating expenses".
- c) Some of the balances of trade payables, trade receivables and advances are subject to confirmation/ reconciliation. Adjustment, if any will be accounted for on confirmation/ reconciliation of the same, which in the opinion of the management will not have a material impact.
- d) Amount in the financial statements are presented in ₹ crore (upto two decimals) except for per share data and as other-wise stated.

e) Disclosures required under Section 22 of the Micro, Small and Medium Enterprises Development Act, 2006

(₹ in crore)

Particulars	As at	As at
	March 31, 2020	March 31, 2019
Principal amount remaining unpaid to any supplier as at the end of the accounting year/period.	0.14	0.14
Interest due thereon remaining unpaid to any supplier as at the end of the accounting year/period.	-	-
The amount of interest paid along with the amounts of the payment made to the supplier beyond the appointed day.	-	-
The amount of interest due and payable for the year/period.	-	-
The amount of interest accrued and remaining unpaid at the end of the accounting year/period.	-	-
The amount of further interest due and payable even in the succeeding year, until such date when the interest dues as above are actually paid.	-	-

The figures for the corresponding previous year have been regrouped/ reclassified/ recasted, wherever necessary, to make them comparable.

As per our report of even date attached For K G Somani & Co. Chartered Accountants Firm Regn. No. 006591N

Sd/-(Vinod Somani) Partner M.No.085277

Place: New Delhi Date: June 19, 2020 For and on behalf of the Board of Directors

Sd/-(Ajit Kumar) Director DIN 06518591

Sd/-(Pankaj Goel) Chief Financial Officer Sd/-(Deepak Amitabh) Chairman & Managing Director DIN 01061535

> Sd/-(Rajiv Maheshwari) Company Secretary

Notes

Notes



PTC India Limited

CIN: L40105DL1999PLC099328

2nd Floor, NBCC Tower,
15 Bhikaji Cama Place, New Delhi - 110066
Tel. No. - +91-11-41659500, 41595100, Fax No. - 011-41659144
E-mail: info@ptcindia.com | Website: www.ptcindia.com