


Samrat Pharmachem Limited

23rd Annual Report 2014-2015



Non-Violence is the highest religion.

Lord Mahavir

Someone is sitting in the shade today because someone planted a tree a long time ago.



Warren Buffett




Till my last breath I will work. To retire there is only one place – the cremation ground.

Dhirubhai Ambani

Don't compare yourself with anyone else in the world ... If you do so, you are insulting yourself.



Bill Gates



Mahatma Gandhi

Be the change that you wish to see in the world.

CONTENTS

Sr. No.	Particulars	Page No.
1.	Contents	1
2.	Board of Directors & General Information	2
3.	Notice of Annual General Meeting	3
4.	Explanatory Statement	8
5.	Directors' Report	9
6.	Management Discussion & Analysis	29
7.	Corporate Governance Report	32
8.	Certification by CEO	45
9.	Certification by CFO	46
10.	Auditors' Certificate on Corporate Governance	47
11.	Independent Auditors' Report	48
12.	Balance Sheet	52
13.	Profit & Loss Account	54
14.	Schedules to Accounts & Notes forming part of the accounts	56
15.	Cash Flow Statement	89
16.	Attendance Slip & Proxy Form	91

BOARD OF DIRECTORS

Mr. Lalit Mehta	Chairman & Managing Director
Mr. Rajesh Mehta	Executive Director
Mr. Mahendra Pipalia	Director
Mr. Samir Kothary	Director
Ms. Renu Dharod	Director

REGISTERED OFFICE & FACTORY

Plot No. A2/3445, GIDC, Phase 4, Ankleshwar - 393 002, Gujarat

CORPORATE OFFICE

701/702, Business Square, M. A. Road, Andheri (West), Mumbai - 400 058

STATUTORY AUDITORS

Shah, Shah & Shah

Chartered Accountants
502, Damji Shamji Trade Centre, Vidyavihar (West), Mumbai – 400 086

PRINCIPAL BANKER

ICICI Bank Ltd.

Sagar Avenue, S. V. Road, Andheri (West), Mumbai – 400 058

CO-BANKERS

HDFC Bank Ltd.

Jamuna Apts, S. V. Road, Andheri (West), Mumbai - 400 058

State Bank of India

Rahul Apartments, S. V. Road, Andheri (West), Mumbai - 400 058

UCO Bank

FCC Branch, D. N. Road, Fort, Mumbai - 400 001

REGISTRARS & SHARE TRANSFER AGENTS

Link Intime India Pvt Ltd.

C/13, Pannalal Silk Mills Compound, LBS Marg, Bhandup (West), Mumbai - 400 078

NOTICE OF ANNUAL GENERAL MEETING

NOTICE is hereby given that the **TWENTY-THIRD** ANNUAL GENERAL MEETING of the Members of the Company will be held on Saturday, the 26th September, 2015 at 1.00 p.m. at the Registered Office of the Company at Plot No. A2/3445, GIDC, Phase 4, Ankleshwar - 393 002, Gujarat to transact the following business:

ORDINARY BUSINESS

- 1. To receive, consider and adopt the Audited Balance Sheet as at 31 March 2015 and the Profit and Loss Account of the company for the year ended as on that date, together with Directors' and Auditors' Reports thereon.
- 2. To appoint a Director in place of Mr. Rajesh Mehta (DIN 00216731), who retires by rotation and, being eligible, offers himself for re-appointment.
- 3. To appoint M/s. Shah, Shah & Shah, Chartered Accountants (Firm Registration No. 116457W; Membership No. 049361), as Statutory Auditors of the Company to hold office from the conclusion of this Annual General Meeting until the conclusion of next Annual General Meeting to be held after this meeting, and to fix their remuneration for the financial year ending 31st March, 2016.

SPECIAL BUSINESS

4. Appointment of Ms. Renu Dharod as an Independent Director of the Company

To consider and if thought fit to pass with or without modification(s) the following resolution as an Ordinary Resolution:

"RESOLVED THAT pursuant to the provisions of Sections 149, 150, 152, 161 and other applicable provisions, if any, of the Companies Act, 2013 and the Rules framed thereunder, read with Schedule IV to the said Act, as amended from time to time, Ms. Renu Dharod (DIN 07063088), who was appointed as an Additional Director of the Company by the Board of Directors with effect from 14th February, 2015 to hold office up to the date of Annual General Meeting, be and is hereby appointed as an Independent Director of the Company to hold office for a term up to five consecutive years commencing from September 26, 2015."

NOTES

- 1. A MEMBER ENTITLED TO ATTEND AND VOTE AT THE MEETING IS ENTITLED TO APPOINT A PROXY TO ATTEND AND VOTE INSTEAD OF HIMSELF AND THE PROXY SO APPOINTED NEED NOT BE A MEMBER OR MEMBERS, AS THE CASE MAY BE, OF THE COMPANY.
- 2. Proxy, if any, in order to be effective, must be received at the Registered Office of the Company at Plot No. A2/3445, GIDC, Phase 4, Ankleshwar 393 002, Gujarat, not less than 48 hours before the commencement of the meeting. Proxies shall not have any right to speak at the meeting.
- 3. An explanatory statement as required U/s. 102 of the Companies Act, 2013, is annexed to the notice in respect of Item No. 4 of agenda of notice.
- 4. The Register of Members and the Share Transfer Books of the Company will remain closed for a period of 15 days from Saturday, 12th September, 2015 to Saturday, 26th September, 2015 (both days inclusive).
- 5. Members are requested to kindly notify to the Registrar and Transfer Agent of the company M/s. Link Intime India Pvt Ltd. (Kind Attn: Mr. Amit Patel), C/13 Pannalal Silk Mills Compound, LBS Marg, Bhandup (West), Mumbai 400 078, immediately of any change in their addresses.
- 6. Information pursuant to Clause 49 of the Listing Agreement for re-appointment of Directors.

Name of the Director	Date of Birth	Date of Appointme nt	Qualific- ation	Expertise in specific functional areas	No. of shares held in the company	Directorship in Other companies in India	Chairman/ Member of other committees of other
Mr. Rajesh Mehta	25/06/1964	16/06/1992	B.Com, CA	Finance	372,853	Nil	companies No
Ms. Renu Dharod	03/03/1964	14/02/2015	B.A, DBM, LLB	Legal, HR & CSR	Nil	Nil	No

- 7. Members holding shares in dematerialized form are requested to intimate all changes pertaining to their bank details, mandates, nominations, power of attorney, change of address, change of name, e-mail address, contact numbers etc., to their Depository Participant (DP). Changes intimated to the DP will then be automatically reflected in the Company's records which will help the Company and the Company's Registrars and Transfer Agents, M/s Link Intime India Pvt. Ltd. to provide efficient and better services. Members holding shares in physical form are requested to intimate such changes to M/s. Link Intime India Pvt. Ltd.
- 8. Members holding shares in physical form are requested to consider converting their holding to dematerialized form to eliminate all risks associated with physical shares and for ease of portfolio management. Members can contact the Company or Registrar and Transfer Agent of the company M/s. Link Intime India Pvt Ltd. for assistance in this regard.
- 9. Members holding shares in physical form in identical order of names in more than one folio are requested to send to the Company or M/s., the details of such folios together with the share certificates for consolidating their holdings in one folio. A consolidated share certificate will be returned to such Members after making requisite changes thereon.
- 10. In case of joint holders attending the Meeting, the Member whose name appears as the first holder in the order of names as per the Register of Members of the Company will be entitled to vote.
- 11. Members are requested to quote their Folio / DP Id No. in all their correspondence.
- 12. Members desirous of having any information regarding Accounts, are requested to write to the Company at least 7 days in advance of the date of Annual General Meeting so as to enable the Management to keep the information ready at the meeting.

- 13. The Notice of the AGM along with the 23rd Annual Report (2014-15) is being sent by electronic mode to those Members whose e-mail addressess are registered with the Company / Depositories, unless any Member has requested for a physical copy of the same. For members who have not regsitered their e-mail addresses, physical copies are being sent by the permitted mode.
- 14. Members are requested to bring their copies of the Annual Report to the Meeting.
- 15. Members/ proxies are requested to bring with them the duly filled in attendance slip for attending the meeting.
- 16. To support the 'Green Initiative', members who have not registered their e-mail addresses are requested to register the same with M/s. Link Intime India Pvt Ltd. / Depositories.
- 17. In accordance with the applicable provisions of the Listing Agreement and Companies Act, 2013, read with Companies (Management and Administration) Rules, 2014 (the Rules), the Company is pleased to provide facility to its members, to cast their vote electronically for all the resolutions proposed at the 23rd Annual General Meeting of the Company. The Company has appointed Central Depository Services (India) Ltd. (CDSL) to povide remote e-voting facility to its members.
- 18. Mr. Aqueel A Mulla of M/s A. A. Mulla & Associates, Practicing Company Secretary (Membership No. FCS 2973), has been appointed as the Scrutinizer to scrutinize the remote e-voting process (including the Ballot Form received from the Members who do not have access to the remote e-voting process) in a fair and transparent manner.
- 19. A Member can opt for only one mode of voting i.e. either through remote e-voting or by Ballot. If a Member casts votes by both modes, then voting done through remote e-voting shall prevail and Ballot shall be treated as invalid.
- 20. Members who do not have access to remote e-voting facility may send duly completed Ballot Form (enclosed with the Annual Report) so as to reach the Scrutinizer appointed by the Board of Directors of the Company, Mr. A. A. Mulla, Practicing Company Secretary, (Membership No. FCS 2973), at the Registered Office of the Company not later than Friday, September 25, 2015 (6.00 p.m. IST).

The Procedure and Instructions for remote e-voting are as under:

- (i) The shareholders should log on to remote e-voting website www.evotingindia.com
- (ii) Click on Shareholders
- (iii) Now enter your User Id
 - a. For CDSL: 16 digits beneficiary ID
 - b. For NSDL: 8 character DP ID followed by 8 digits Client ID
 - c. Members holding shares in Physical Form should enter Folio Number registered with the Company
- (iv) Next enter the Image Verification as displayed and Click on Login.
- (v) If you are holding shares in demat form and had logged on to www.evotingindia.com and voted on an earlier voting of any company, then your existing password is to be used.
- (vi) If you are a first time user follow the steps given below:

	For Members holding shares in Demat Form and Physical Form
PAN	Enter your 10 digit alpha-numeric *PAN issued by Income Tax Department (Applicable for both demat shareholders as well as physical shareholders)
DOB#	Enter the Date of Birth as recorded in your demat account or in the company records for the said demat account or folio in dd/mm/yyyy format.
Dividend Bank Details#	Enter the Dividend Bank Details as recorded in your demat account or in the company records for the said demat account or folio.

^{*} Members who have not updated their PAN with the Company/Depository Participant are requested to use the sequence number which is printed on Attendance Slip. Any person who becomes a member of the company after dispatch of the Notice and holds shares of the Company as on the cut-off date i.e. Saturday, September 19, 2015 and whose PAN is not registered with the Company may obtain the sequence number detail by writing to the Company at samrat@bom4.vsnl.net.in or contact the Compliance Officer.

[#] Please enter any one of the details relating to DOB or Dividend Bank Details in order to login. In case both the details are not recorded with the depository or company, please enter the number of shares held by you as on the cut-off date in the dividend details field.

- (vii) After entering these details appropriately, click on "SUBMIT" tab.
- (viii) Members holding shares in physical form will then directly reach the Company selection screen. However, members holding shares in demat form will now reach "Password Creation" menu wherein they are required to mandatorily enter the login password in the new password field. Kinldy note that this password is to be also used by the demat holders for voting for resolutions of any other company on which they are eligible to vote, provided that company opts for remote e-voting through CDSL platform. It is strongly recommended not to share your password with any other person and take utmost care to keep your password confidential.
- (ix) For Members holding shares in physical form, the details can be used only for remote e-voting on the resolutions contained in this Notice.
- (x) Click on the EVSN for **Samrat Pharmachem Limited** to vote.
- (xi) On the voting page, you will see"RESOLUTION DESCRIPTION" and against the same the option "YES/NO" for voting. Select the option YES or NO as desired. The option YES implies that you assent to the Resolution and option NO implies that you dissent to the Resolution.
- (xii) Click on the "RESOLUTIONS FILE LINK" if you wish to view the entire Resolution details.
- (xiii) After selecting the resolution you have decided to vote on, click on "SUBMIT". A confirmation box will be displayed. If you wish to confirm your vote, click on "OK", else to change your vote, click on "CANCEL" and accordingly modify your vote.
- (xiv) Once you "CONFIRM" your vote on the resolution, you will not be allowed to modify your vote.
- (xv) You can also take out print of the voting done by you by clicking on "Click here to print" option on the voting page.
- (xvi) If Demat account holder has forgotten the same password then enter the User ID and the image verification code and click on Forgot Password & enter the details as prompted by the system.
- (xvii) Note for Non-Individual Shareholders and Custodians
 - Institutional shareholders (i.e. other than Individuals, HUF, NRI etc.) and Custodian are required to log on to www.evotingindia.com and register themselves as Corporates.
 - They should also submit a scanned copy of the Registration Form bearing the stamp and sign of the entity to helpdesk.evoting@cdslindia.com
 - After receiving the login details a compliance user should be created using the admin login and password. The Compliance user would be able to link the account(s) for which they wish to vote on.
 - The list of accounts should be mailed to helpdesk.evoting@cdslindia.com and on approval of accounts they would be able to cast their vote.
 - They should upload a scanned copy of the Board Resolution and Power of Attorney (POA) which
 they have issued in favour of the Custodian, if any, in PDF format in the system for the scrutinizer
 to verify the same and send the scan copy of the Board resolution/ POA to
 scrutinizer@samratpharmachem.com
- (xviii) In case you have any queries or issues regarding remote e-voting, you may refer the Frequently Asked Questions ("FAQs") and remote e-voting manual available at www.evotingindia.com under help section or write an email to helpdesk.evoting@cdslindia.com.
- (xix) Any person having any grievances in connection to remote e-voting may write to Mr. Rajesh Mehta, (Compliance Officer of the company) at the Corporate Office of the company at 701/702, Business Square, M. A. Road, Andheri (West), Mumbai 400 058., Email: samrat@bom4.vsnl.net.in; Tel: 022-26701050/1/2; Fax: 022-26701053
- B. In case a Member receives physical copy of the Notice of the AGM (for Members whose email addressess are not registered with the Company/Depositories):
 - Initial password is provided in the enclosed ballot form: EVEN (e-voting Event Number), user ID and password.
 - ii. Please follow all steps from Sl. No. (i) to Sl. No. (xv) above, to cast vote.
- C. Other instructions:

- i. The remote e-voting period commences on Wednesday, September 23, 2015 (9.00 a.m. IST) and ends on Friday, September 25, 2015 (6.00 p.m. IST). During this period, Members of the Company, holding shares either in physical form or dematerialized form, as on Saturday, September 19, 2015, i.e. cut-off date, may cast their vote electronically. The remote e-voting module shall be disabled by CDSL for voting thereafter. Once the vote on a resolution is cast by the Member, he / she shall not be allowed to change it subsequently.
- ii. The voting rights of Members shall be in proportion to their shares of the paid up equity share capital of the Company as on cut-off date i.e. September 19, 2015.
- iii. The Scrutinizer shall, within a period not exceeding three working days from the conclusion of the voting, would count the votes cast at the meeting, thereafter unblock the votes cast through remote e-voting in the presence of at least two witnesses not in the employment of the Company and make a consolidated Scrutinizer's Report of the total votes cast in favour or against, if any, to the Chairman of the Company who shall countersign the same.
- iv. Members have the option to request for physical copy of the Ballot Form by sending an e-mail to samrat@bom4.vsnl.net.in by mentioning their Folio/ DP ID and Client ID No. However, the duly completed Ballot Form should reach the Registered Office of the Company not later than Friday, September 25, 2015 (6.00 p.m. IST)
- v. Ballot Form received after this date will be treated as invalid.
- vi. The results declared along with the Scrutinizer's Report shall be placed on the Company's website www.samratpharmachem.com and on the website of CDSL www.evotingindia.com within two days of the passing of the resolutions at the Twenty-third AGM of the Company on September 26, 2015 and shall be communicated to BSE Limited ("BSE"), where the shares of the Company are listed.

By order of the Board of Directors For Samrat Pharmachem Limited

Place: Mumbai Date: 30 May 2015

Lalit Mehta
Chairman & Managing Director

DIN: 00216681

Explanatory Statement

Pursuant to section 102 of the Companies Act

As required by Section 102 of the Companies Act, 2013 (Act), the following explanatory statements set out all material facts relating to the business mentioned under Item Nos. 4 of the accompanying Notice:

Item No. 4. Appointment of Ms. Renu Dharod

The Board of Directors of the company at its meeting appointed Ms. Renu Dharod as an Additional Director of the Company with effect from 14th February, 2015 to hold the office up to the date of AGM.

It is proposed to appoint Ms. Renu Dharod as Independent Director under Section 149 of the Act and Clause 49 of the Listing Agreement to hold office for 5 (five) consecutive years for a term up to the conclusion of the 28th Annual General Meeting of the company in the calendar year 2020.

The company has received notice in writing from a member along with the deposit of requisite amount under section 160 of the Act proposing the candidature of Ms. Renu Dharod for office of Director of the Company.

The company has also received declaration from Ms. Renu Dharod that she meets with the criteria of independence as prescribed under section 149 (6) of the Act and under Clause 49 of the Listing Agreement.

In the opinion of the Board, Ms. Renu Dharod fulfills the conditions for appointment of Independent Director as specified in the Act and the Listing Agreement. Ms. Renu Dharod is independent of the Management.

Copy of the draft letter for appointment of Ms. Renu Dharod as Independent Director setting out the terms and conditions is available for inspection by members at the registered office of the Company.

The Board commends the Resolution at Item No. 4 for approval by the Members.

Except Ms. Renu Dharod, none of the other Directors or Key Managerial Personnel (KMP) or relatives of directors/KMP is concerned or interested in the Resolution at Item No. 4 of the accompanying Notice.

By order of the Board of Directors For Samrat Pharmachem Limited

Place: Mumbai Date: 30 May 2015

Lalit Mehta

Chairman & Managing Director

DIN: 00216681

DIRECTORS' REPORT

To,

The Members

Samrat Pharmachem Limited

The Directors are pleased to present the Twenty-Third Annual Report on the business and operations of the company and the financial accounts for the year ended 31 March 2015

FINANCIAL PERFORMANCE

Particulars	31 March 2015	31 March 2014
	Rs.	Rs.
Turnover	473,944,268	648,406,345
Profit before tax (PBT) Provision for tax Other tax adjustments Net Deferred Tax Liability for current year Profit after tax (PAT)	4,790,643 -950,011 -121,813 -558,880 3,159,939	4,074,680 -817,853 -132,770 -705,608 2,418,449
Profit & Loss account Opening Balance	100,490,854	98,072,405
Profit of the current year after tax	3,159,939	2,418,449
Balance carried forward to Balance Sheet	103,650,793	100,490,854

OPERATIONS

Your company has performed reasonably well during the year. In a highly competitive business environment, your Company achieved a turnover of Rs. 4739.44 Lakhs as against Rs. 6484.06 Lakhs achieved last year - a decrease of around 26.91%. Production of 212.4565 tons of pharmaceutical chemicals was achieved during the year.

DIVIDEND

In order to conserve the resources, your Directors do not recommend payment of Dividend for the financial year ended 31st March, 2015.

EXPORTS

During the year 2014-2015 your company's export division registered sales of Rs. 855.38 Lacs, down from Rs. 1,753.71 Lacs last year. Your Company has initiated several export promotion measures to increase exports. The products of your Company have been well accepted in the international market and the Company expects better export turnover in the coming years.

DEMATERIALISATION

The equity shares of the Company have been dematerialized by joining the depositories viz. National Securities Depository Limited (NSDL) & Central Depository Services (India) Limited (CDSL). The ISIN (International Securities Identification Number) No. allotted to the Company is INE103E01016.

LISTING OF SHARES

The Company's shares are listed on the Bombay Stock Exchange Ltd, Ahmedabad Stock Exchange Ltd and Vadodara Stock Exchange Ltd. It has paid the listing fees of all the exchanges for the period upto 31st March, 2016 from whom the payment notices were received. Your Company has not been delisted on any of these exchanges for non-payment of listing fees.

INSURANCE

The assets of the company have been adequately insured against all possible risks with ICICI Lombard General Insurance Co Ltd & United India Insurance Co. Ltd.

WEBSITE

Your company's website address is www.samratpharmachem.com. The performance of the Company is regularly updated and made available on this website. The website provides other vital information about the Company.

SAFETY, HEALTH & ENVIRONMENT (SHE) POLICY

As a responsible corporate citizen, the Company is fully aware of its responsibilities for protection of the environment and to provide its employees a safe and hazard free work place. The Company has adopted a Safety, Health & Environment Policy that applies to all employees and activities. The work culture encourages total involvement and commitment of the employees to the SHE Policy.

Some of the activities carried out during the year are as follows.

Safety:

- Providing necessary equipment's and apparatus required for the safe operation of the manufacturing activities
- Observing the rules and regulations with regard to safety & precaution
- Consulting emergency control management team to monitor the safety of the plant
- Conducting regular safety audit
- Encouraging the workforce to use protective equipments and maintain cleanliness
- Conducting seminars to impart knowledge to employees on safe operations
- Organising safety week to create safety awareness

Health:

- Conducting medical health check up for all the employees of the Company periodically
- Conducting lecture meetings for providing guidance and counseling on matters of health, diet and exercise
- Conducting seminars to impart knowledge on meditation, yoga and anti-stress therapy

Environment:

- Ensuring smooth functioning of the effluent treatment plant with respect to air, water and solid waste.
- Updating the ETP plant to make it more nature friendly
- Proper monitoring of the pollution levels in and around the plants
- Planting trees in and around the factory
- Complying with the prescribed norms of pollution control

PERSONNEL

As on 31st March 2015, the total number of employees on the payroll of the company were 29. Industrial relations with employees at various levels continue to be cordial.

DIRECTORS & KEY MANAGERIAL PERSONNEL

In pursuance to the provisions of the Companies Act, 2013, and Articles of Association of the company Mr. Rajesh Mehta, Director retires by rotation and being eligible has offered himself for re-appointment.

During the year Ms. Renu Dharod was apointed as an Additional Director effective from 14th February, 2015 to hold office upto the date of next Annual General Meeting of the company. It is proposed to appoint her as an Independent Director from the date of AGM for a period of 5 years till September 2020.

The company has received declaration from all the independent directors confirming that they meet the criteria of independence as prescribed both under the Act and Clause 49 of the Listing Agreement with the Stock Exchange.

The company has devised a policy for the performance evaluation of independent directors, Board committees and other individual directors which include criteria for performance evaluation of non-executive directors and executive directors. The manner in which the evaluation is carried out has been explained in the Corporate Governance Report.

SUBSIDIARIES, JOINT VENTURES OR ASSOCIATE COMPANIES

Your company has no subsidiaries, joint ventures or any associate companies during the year.

MEETING OF THE BOARD

During the year under review five (5) Board Meetings were held. The inetervening gap between the meetings was within the period prescribed under the Companies Act, 2013. For further details please refer to the Corporate Governance Report attached to this Annual Report.

NOMINATION AND REMUNERATION COMMITTEE

The Nomination and Remuneration Committee comprises of the 3 Directors namely, Mr. Samir Kothary (Chairman), and Mr. Mahendra Pipalia and Mr. Rajesh Mehta as other members of the committee.

This committee recommends and reviews the appointment and remuneration of Directors. It has adopted a policy which deals with the appointment and remuneration of directors and key managerial personnel. The adopted policy decides about the manner of selection of executive directors, key managerial personnel, and independent directors. The policy also decides about the criteria to be followed for recommending the remuneration of directors and key managerial personnel.

BOARD EVALUATION

The Board of Directors have carried out an annual evaluation of its own performance, Board Committees and individual directors pursuant to the provision of Act and the Corporate Governance requirement as prescribed by Securities and Exchange Board of India (SEBI) under clause 49 of listing Agreement. The performance of Board was evaluated by the Board of Directors after seeking inputs from all directors on the basis of criteria such as Board Composition & Structure, Effectiveness of Board Process, Information and functioning, etc.

In separate meeting of Independent directors' performance of Non-Independent Directors, performance of the Board as whole and performance of Chairman was evaluated, taking into account the views of executive directors and non-executive directors.

VIGIL MECHANISM

The vigil mechanism of the company, which also incorporates a whistle blower policy in terms of the Listing Agreement, includes an Ethics and Compliance Task Force comprising of senior executives of the company. It deals with instance of fraud and mismanagement, if any in the company. In staying true to our values of Strength, Performance and Passion and in line with our vision of being one of the most respected companies in India, the Company is committed to the high standards of Corporate Governance and stakeholder responsibility. The whistle blower Policy ensures that strict confidentiality is maintained while dealing with concerns and also that no discrimination is meted out to any person for a genuinely raised concern.

REMUNERATION RATIO OF THE DIRECTORS / KEY MANAGERIAL PERSONNEL (KMP) / EMPLOYEES

The information required under Section 197 of the Act read with rule 5(1) of the Companies (Appointment and Remuneration of Managerial Personnel) Rules, 2014 are given below:

(`lakh)

Sr. No.	Name & Designation	Remuneration Paid FY 2014-15	Paid FY Paid FY		Ratio/Times per Median of employee remuneration	
1	Mr. Lalit Mehta, CMD	1,500,000	480,000	1,020,000	15.65	
2	Mr. Rajesh Mehta, ED	1,440,000	420,000	1,020,000	15.03	

DIRECTORS' RESPONSIBILITY STATEMENT

Pursuant to Section 134(5) of the Companies Act, 2013, the Board of Directors report that: -

- 1. That the preparation of accounts for the Financial Year ended 31st March 2015, the applicable accounting standards read with requirements set out under Schedule III of the Act, have been followed along-with proper explanation relating to material departures;
- 2. That the Directors have selected such accounting policies and applied them consistently and made judgments and estimates that were reasonable and prudent so as to give true and fair view of the state of affairs of the Company at the end of the Financial Year and the Profit or Loss of the Company for the year on that date;
- 3. That the Directors have taken proper and sufficient care for the maintenance of adequate accounting records in accordance with the provisions of the Companies Act, 2013, for safeguarding the assets of the Company and for preventing and detecting fraud and other irregularities;
- 4. That the Directors' have prepared the accounts for the financial year ended 31st March 2015 on a going concern basis.
- 5. That the Directors have laid down internal financial control to be followed by the company and that such internal financial controls are adequate and are operating effectively; and
- 6. That the Directors have devised proper systems to ensure compliance with the provisions of all applicable laws and that such system are adequate and operating effectively

Based on the framework of internal financial controls and compliance systems established and maintained by the Company, work performed by the internal, statutory and secretarial auditors and external consultants and the reviews performed by the management and the relevant board committees, including the audit committee the board is of the opinion that the company's internal financial controls were adequate and effective during the financial year 2014-15.

MANAGEMENT DISCUSSION & ANALYSIS REPORT

As required under Clause 49 of the Listing Agreements with Stock Exchanges, the Management Discussion and Analysis Report is enclosed as a part of this report.

CORPORATE GOVERNANCE & SHAREHOLDERS INFORMATION

The Company has taken adequate steps to adhere to all the stipulations laid down in Clause 49 of the Listing Agreement. A report on Corporate Governance is included as a part of this Annual Report. Certificate from the Statutory Auditors of the company M/s. Shah, Shah & Shah, Chartered Accountants confirming the compliance with the conditions of Corporate Governance as stipulated under Clause 49 of the Listing Agreement is included as a part of this report.

SEXUAL HARASSMENT OF WOMEN AT WORK PLACE

During the year under review, there were no cases reported pursuant to the Sexual Harassment of Women at Workplace (Prevention, Prohibition and Redressal) Act, 2013.

AUDIT COMMITTEE

The Audit committee comprises 3 Directors namely Mr. Mahendra Pipalia (Chairman), Mr. Rajesh Mehta (Executive Director-Member) and Mr. Samir Kothary (Member). All the recommendations made by the Audit Committee was accepted by the Board.

AUDITORS

M/s. Shah, Shah & Shah, Chartered Accountants, who are the Statutory Auditors of the Company, hold office till the conclusion of the forthcoming AGM and are eligible for re-appointment. Pursuant to the provisions of Section 139 of the Companies Act, 2013 and the Rules framed thereunder, it is proposed to appoint M/s. Shah, Shah & Shah as statutory auditors of the Company from the conclusion of the forthcoming AGM till the conclusion of the Twenty-Fifth AGM to be held in the year 2017, subject to ratification of their appointment at every AGM.

AUDITORS REPORT

The report of auditors is self explanatory and do not require any further elucidation.

SECRETARIAL AUDITOR

Pursuant to provisions of Section 204 of the Companies Act, 2013 and The Companies (Appointment and Remuneration of Managerial Personnel) Rules, 2014 the company has appointed M/s. A. A. Mulla & Associates a firm of company Secretaries in practice to undertake the Secretarial Audit of the Company for the financial year 2014-15. The Secretarial Audit Report submitted by the Secretarial Auditor is enclosed herewith as a part of this report and shown as Annexure I.

RELATED PARTY TRANSACTION / DISCLOSURE

There are no related party transactions made by the company during the year. AOC 2 report is attached to this report as Annexure II.

EXTRACT OF ANNUAL RETURN

As provided under Section 92(3) of the Act, the extract of annual report is given in the Annexure III in the prescribed Form MGT-9, which forms part of this report.

LOANS, GUARANTEES AND INVESTMENTS

Details of Loans, Guarantees and Investments covered under the provisions of Section 186 of the Companies Act, 2013 are given in the notes to the Financial Statements.

PARTICULARS OF EMPLOYEES

Under the provision of Section 197(12) of the Companies Act, 2013 read with Rule 5(2) and 5(3) of the Companies (Appointment and Remuneration of Managerial Personnel), 1956 read with Companies (Particulars of Employees) Rules, 2014, the particulars of the employees as required to be mentioned in the Annual Report is not aplicable to the company.

SHARES ISSUED UNDER EMPLOYEE STOCK OPTION SCHEME (ESOS)

No shares have been issued to the employees under Employee Stock Option Scheme (ESOS) during the year.

PUBLIC DEPOSITS

The Company has not invited and accepted deposits from the public during the financial year ended 31st March 2015.

DISCLOSURE OF PARTICULARS RELATING TO CONSERVATION OF ENERGY, TECHNOLOGY ABSORPTION & FOREIGN EXCHANGE EARNING & OUTGO

The particulars relating to conservation of energy, technology absorption, foreign exchange earnings and outgo, as required to be disclosed pursuant to the provisions of Section 134 of the Act read with Rule 8 of the Companies (Accounts Rules), 2014, is given hereunder.

CONSERVATION OF ENERGY AND TECHNOLOGY ABSORPTION

Your Company continues to explore & implement measures that will help in conservation and saving of energy.

Measures taken & benefits derived are as follows:

- Hot water coming from steam traps is recycled & used as boiler feed water.
- Using economiser effectively to pre-heat boiler feed water.
- Timely & routine preventive maintenance of boiler.
- Improvement in unit operations leading to reduction in processing time in reactor, centrifuge, drier & other equipments to minimize use of electricity.
- Hot water coming from steam traps is recycled & used as boiler feed water.

TECHNOLOGY ABSORPTION

The management has focused on productivity and quality improvement in order to optimize manufacturing costs. This has helped in achieving optimum manufacturing costs, improved quality of products and consequently enhanced customer satisfaction. The company uses indigenous technology.

FOREIGN EXCHANGE EARNINGS AND OUTGO

Foreign exchange earned Rs. 85,538,479

F.O.B. Value of export of finished goods (Previous year Rs. 175,371,348)

Foreign exchange used Rs. 315,936,028 Import of raw materials

(Previous year Rs. 479,701,130)

ACKNOWLEDGEMENTS

The Directors wish to place on record their appreciation towards all associates including customers, suppliers, financial institutions, bankers, employees, consultants, shareholders and to all those who have extended their committed support to the progress of the Company.

By order of the Board of Directors For Samrat Pharmachem Limited

Place: Mumbai Date: 30 May 2015

Lalit Mehta

Chairman & Managing Director

DIN: 00216681

Annexure I Form MR-3 Secretarial Audit Report

For the year ended 31st March, 2015

[Pursuant to section 204(1) of the Companies Act, 2013 and Rule 9 of the Companies (Appointment and Remuneration Personnel) Rules, 2014]

To,

The Members, Samrat Pharmachem Limited

I have conducted the secretarial audit of the compliance of applicable statutory provisions and the adherence to good corporate practices by M/s. Samrat Pharmachem Limited (hereinafter called "the Company"). Secretarial Audit was conducted in a manner that provided me a reasonable basis for evaluating the corporate conducts/statutory compliances and expressing my opinion thereon.

Based on my verification of the Samrat Pharmachem Limited's books, papers, minute books, forms and returns filed and other records maintained by the company and also the information provided by the company, its officers, agents and authorized representatives during the conduct of secretarial audit and as per the explanation given to me and the representations made by the Management, I hereby report that in my opinion, the Company has, during the audit period covering the financial year ended on 31st March, 2015 generally complied with the statutory provisions listed hereunder and also that the Company has proper Board processes and compliance mechanism in place to the extent, in the manner and subject to the reporting made hereinafter:

I have examined the books, papers, minute books, forms and returns filed and other records made available to me and maintained by M/s. Samrat Pharmachem Limited for the financial year ended on 31st March, 2015, according to the applicable provisions of:

- i. The Companies Act, 1956 and the Companies Act, 2013 (the Act) and the rules made there under, as applicable;
- ii. The Securities Contracts (Regulation) Act, 1956 ('SCRA') and the Rules made there under;
- iii. The Depositories Act, 1996 and the Regulations and Bye-laws framed there under;
- iv. Foreign Exchange Management Act, 1999 and the Rules and Regulations made there under to the extent of Foreign Direct Investment, Overseas Direct Investment and External Commercial Borrowings.
- v. The following Regulation and Guidelines prescribed under The Securities and Exchange Board of India Act, 1992 ('SEBI Act'):
 - a. The Securities and exchange Board of India (Substantial Acquisition of Shares and takeovers) Regulation, 2011
 - h The Securities and exchange Board of India (Prohibition of Insider Trading) Regulations, 1992;
- vi. Other laws applicable to the Company as per the representations made by the Management.

I have also examined compliance with the applicable clauses of the following:

- i. Secretarial Standards of The Institute of Company Secretaries of India with respect to board and general meetings are yet to be specified under the Act by the Institute.
- ii. The Listing Agreements entered into by the Company with BSE Limited and other stock exchanges.

Samrat Pharmachem Limited

During the period under review and as per the explanations and clarifications given to me and the representations made by the Management, the Company has generally complied with the provisions of the Act, Rules, Regulations, Guidelines, etc. mentioned above. However, the Company has been fined Rs. 5,618/- (Rupees Five Thousand Six Hundred and Eighteen) for Non-submission of Annual Report within period prescribed under the Listing Agreement Clause 31 with BSE Limited for the year ended 31, March 2014, which the company has paid and complied with.

I further report that:

The Board of Directors of the Company is duly constituted with proper balance of Executive Directors and Non-executive Independent Directors. The changes in the compostion of the Board of Directors that took place during the period under review were carried out in compliance with the provisions of the Act.

Adequate notice was given to all Directors at least seven days in advance to schedule the Board Meetings. Agenda and detailed notes on agenda were sent in advance, and a system exists for seeking and obtaining further information and clarifications on the agenda items before the meeting and for meaningful participation at the meeting.

Decisions at the Board Meetings, as represented by the management, were taken unanimously.

I further report that as per the explanations given to me and the representations made by the Management and relied upon by me there are adequate systems and processes in the Company commensurate with the size and operations of the Company to monitor and ensure compliance with applicable laws, rules, regulations and guidelines.

Place : Mumbai Date : 30 May 2015 For A.A. Mulla & Associates Company Secretaries

Aqueel A. Mulla Proprietor FCS NO. 2973 C.P. No.3237

* This report should be read with my letter of even date which is annexed as Annexure A and forms an integral part of this report.

'Annexure A'

To.

The Members, Samrat Pharmachem Limited

My report of even date is to be read along with this letter.

- Maintenance of Secretarial record is the responsibility of the management of the Company. My responsibility is to express an opinion on these secretarial records based on my audit.
- I have followed the audit practices and process as were appropriate to obtain reasonable assurance about the correctness of the contents of the Secretarial records. The verification was done on test basis to ensure that correct facts are reflected in Secretarial records. I believe that the process and practices I followed provide a reasonable basis for my opinion.
- I have not verified the correctness and appropriateness of financial records and Books of Accounts of the Company.
- 4 Where ever required, I have obtained the Management representation about the Compliance of laws, rules and regulations and happening of events etc.
- The Compliance of the provisions of Corporate and other applicable laws, rules, regulations, standards is the responsibilty of management. My examiniation was limited to the verification of procedure on test basis.
- The Secretarial Audit Report is neither an assurance as to the future viability of the Company nor of the efficacy or effectiveness with which the management has conducted the affairs of the Company.

For A.A. Mulla & Associates Company Secretaries

Place : Mumbai Date : 30 May 2015

> Aqueel A. Mulla Proprietor FCS NO. 2973 C.P. No.3237

Annexure II AOC 2

[Pursuant to Clause (h) of sub-section 3 of Section 134 of the Companies Act, 2013 and rule 8(2) of the Companies (Accounts) Rules, 2014.

Form for disclosure of particulars of contracts / arrangements entered into by the company with related parties referred to in sub-section (1) of Section 188 of the Companies Act, 2013, including certain arm's length transactions under third poviso thereto.

Details of contracts or arrangements or transactions not at arm's length basis.

There were no contracts or arrangements or transaction entered into during the year.

Details of contracts or arrangements or transactions at arm's length basis.

No material transactions.

(a.) Name(s) of the related party and nature of relationship	(b.) Nature of contracts / arrangements / transactions	(c.) Duration of the contracts / arrangements / transactions	(d.) Salient terms of the contracts / arrangements / transactions, including the value, if any.	(e.) Date(s) of approval by the Board, if any.	(f.) Amount paid as advances, if any.
Nil	Nil	Nil	Nil	Nil	Nil

By order of the Board of Directors For Samrat Pharmachem Limited

Place : Mumbai Date : 30 May 2015

Lalit Mehta

Chairman & Managing Director

DIN: 00216681

Annexure III

FORM NO. MGT 9 EXTRACT OF ANNUAL RETURN on financial year ended on March 31, 20

as on financial year ended on March 31, 2015

[Pursuant to Section 92 (3) of the Companies Act, 2013 and rule 12(1) of the Company (Management & Administration) Rules, 2014]

I. REGISTRATION AND OTHER DETAILS

i. CIN : L24230GJ1992PLC017820

ii. Registration Date : June 16, 1992

iii. Name of the Company : Samrat Pharmachem Limited

iv. Category / Sub-Category of the Company : Public Company / Limited by shares

v. Address of Registered Office & contact details : Plot No. A2/3445,

GIDC, Phase 4,

Ankleshwar - 393 002,

Gujarat, India. Tel # 02646-220774

Fax # 02646-251291

Email # samrat@bom4.vsnl.net.in Website # www.samratpharmachem.com

vi. Whether listed company : Yes

vii. Name, Address and Contact details of Registrar and Transfer Agent, if any : Link Intime India Pvt Ltd

C-13, Pannalal Silk Mills Compound,

L. B. S. Marg, Bhandup (West),

Mumbai - 400 078.

Tel #91-22-25946970/25963838

Fax # 91-22-25946969

Email # amits.patel@linkintime.co.in Website # www.linkintime.co.in

II. PRINCIPAL BUSINESS ACTIVITIES OF THE COMPANY

Sr. No.	Sr. No. Name and Desciption of main products/ services		% to total turnover of the company		
1	Pharmaceuticals	210	100%		

III. PARTICULARS OF HOLDING, SUBSIDIARY AND ASSOCIATE COMPANIES

Sr. No.	Name and Address of the Company	CIN / GLN	Holding/Subsidiary/Associate	% of shares held	Applicable Section
1	Nil	-	-	-	-

Place: Mumbai Date: 30th May 2015 By order of the Board of Directors For Samrat Pharmachem Limited

Lalit Mehta Chairman & Managing Director DIN: 00216681

VI. SHARE HOLDING PATTERN (Equity Share Capital Breakup as percentage of Total Equity)

i Category-wise Share Holding

	Octobromod	No. of Shares	s held at the be i.e. 01.04.20		ie year	No. of Shar	res held at the e 31.03.201		ar i.e.	%
	Category of Shareholders	Demat	Physical	Total	% of Total Share	Demat	Physical	Total	% of Total Share	Change during the year
Α	Promoters									
1	Indian									
а	Individuals/ Hindu Undivided Family	1,445,431	0	1,445,431	46.78	1,455,985	0	1,455,985	47.12	0.34
b	Central Government/ State Governments	0	0	0	0.00	0	0	0	0.00	0.00
С	Bodies Corporate	0	0	0	0.00	0	0	0	0.00	0.00
d	Financial Institutions/ Banks	0	0	0	0.00	0	0	0	0.00	0.00
е	Any Other (specify)	0	0	0	0.00	0	0	0	0.00	0.00
Su	b-Total (A) (1)	1,445,431	0	1,445,431	46.78	1,455,985	0	1,455,985	47.12	0.34
2	Foreign									
а	Individuals (Non- Resident Individuals/ Foreign Individuals)	0	0	0	0.00	0	0	0	0.00	0.00
b	Bodies Corporate	0	0	0	0.00	0	0	0	0.00	0.00
С	Institutions	0	0	0	0.00	0	0	0	0.00	0.00
d	Qualified Foreign Investor - Corporate	0	0	0	0.00	0	0	0	0.00	0.00
е	Qualified Foreign Investor - Ind	0	0	0	0.00	0	0	0	0.00	0.00
f	Any Other (specify)	0	0	0	0.00	0	0	0	0.00	0.00
Su	b-Total (A) (2)	0	0	0	0.00	0	0	0	0.00	0.00
Pro Pro	tal Shareholding of omoter and omoter Group =(A)(1)+(A)(2)	1,445,431	0	1,445,431	46.78	1,455,985	0	1,455,985	47.12	0.34
В	Public Shareholding									
1	Institutions									
а	Mutual Funds/ UTI	0	0	0	0.00	0	0	0	0.00	0.00
b	Financial Institutions/ Banks	0	0	0	0.00	0	0	0	0.00	0.00
С	Central Government/ State Governments	0	0	0	0.00	0	0	0	0.00	0.00
d	Venture Capital Funds	0	0	0	0.00	0	0	0	0.00	0.00
е	Insurance Companies	0	0	0	0.00	0	0	0	0.00	0.00
f	Foreign Institutional Investors	0	100,000	100,000	3.24	0	100,000	100,000	3.24	0.00

Samrat Pharmachem Limited

_	Foreign Venture	0	0	0	0.00	0	0	0		0.00
g	Capital Investors	0	0	0	0.00	0	0	0		
h	Qualified Foreign Investors (Corporate)	0	0	0	0.00	0	0	0	0.00	0.00
i	Qualified Foreign Investors (Ind)	0	0	0	0.00	0	0	0	0.00	0.00
j	Any Other (specify)	0	0	0	0.00	0	0	0	0.00	0.00
Su	b-Total (B) (1)	0	100,000	100,000	3.24	0	100,000	100,000	3.24	0.00
2	Non-Institutions									
а	Bodies Corporate	136,474	1,500	137,974	4.47	184,391	1,500	185,891	6.02	1.55
b	Individuals -									
1	Individual shareholders holding nominal share capital up to Rs 1 lakh	598,855	309,110	907,965	29.39	564,763	300,910	865,673	28.02	-1.37
2	Individual shareholders holding nominal share capital in excess of Rs. 1 lakh.	450,581	0	450,581	14.58	426,519	0	426,519	13.80	-0.78
С	Qualified Foreign Investor - Corporate	0	0	0	0.00			0	0.00	0.00
d	Qualified Foreign Investor - Ind	0	0	0	0.00			0	0.00	0.00
е	Any Others (specify)									
1	Clearing member	2,099	0	2,099	0.07	10,859	0	10,859	0.35	0.28
2	NRIs (REPAT)	15,250	28,800	44,050	1.43	14,873	28,300	43,173	1.40	-0.03
3	NRIs (NON- REPAT)	1,600	0	1,600	0.05	1,600	0	1,600	0.05	0.00
Su	b-Total (B) (2)	1,204,859	339,410	1,544,269	49.98	1,203,005	330,710	1,533,715	49.64	-0.34
Sh	tal Public areholding =(B)(1)+(B)(2)	1,204,859	439,410	1,644,269	53.22	1,203,005	430,710	1,633,715	52.88	-0.34
Tot	tal (A)+(B)	2,650,290	439,410	3,089,700	100.0 0	2,658,990	430,710	3,089,700	100.0 0	0.00
С	Shares held by custodians and against which Depository receipts have been issued	0	0	0	0.00	0	0	0	0.00	0.00
	and Total +(B)+(C)	2,650,290	439,410	3,089,700	100.0 0	2,658,990	430,710	3,089,700	100.0 0	0.00

ii. Shareholding of Promoters

	Shareholder's Name	Shareholding	at the beginning 01.04.2014	ng of the year	Shareholding at	%		
С		No. of Shares	% of total shares of the company	% of shares Pledged /encumbered to total shares	No. of Shares	% of total shares of the company	% of shares Pledged/encu mbered to total shares	change in share holding during the year
1	Lalit Damodar Mehta	417,198	13.50	0.00	423,176	13.70	0.00	0.19
2	Rajesh Lalit Mehta	372,853	12.07	0.00	379,542	12.28	0.00	0.22
3	Premal Lalit Mehta	174,281	5.64	0.00	174,281	5.64	0.00	0.00
4	Kaushal Lalit Mehta	150,586	4.87	0.00	150,586	4.87	0.00	0.00
5	Jaya Lalit Mehta	119,300	3.86	0.00	119,300	3.86	0.00	0.00
6	Rupal Rajesh Mehta	73,300	2.37	0.00	73,300	2.37	0.00	0.00
7	Kalpana Premal Mehta	69,300	2.24	0.00	69,300	2.24	0.00	0.00
8	Falguni Kaushal Mehta	66,400	2.15	0.00	66,400	2.15	0.00	0.00
9	Megh Rajesh Mehta	2,213	0.07	0.00	100	0.00	0.00	-0.07
		1,445,431	46.78	0.00	1,455,985	47.12	0.00	0.34

iii. Change in Promoters' Shareholding (please specify, if there is no change)

		Shareholding at the beginning of the year		Cumulative Shareholding during the year		
Sr. No.		No. of shares	% of total shares of the company	No. of shares	% of total shares of the company	
1	At the beginning of the year	1,445,431	46.78	1,455,985	47.12	
2	Date wise Increase / Decrease in Promoters Shareholding during the year specifying the reasons for increase / decrease (e.g. allotment /transfer / bonus/ sweat equity etc.):	*				
	Lalit Damodar Mehta	417,198	13.50	423,176	13.70	
	2. Rajesh Lalit Mehta	372,853	12.07	379,542	12.28	
	3. Premal Lalit Mehta	174,281	5.64	174,281	5.64	
	4. Kaushal Lalit Mehta	150,586	4.87	150,586	4.87	
	5. Jaya Lalit Mehta	119,300	3.86	119,300	3.86	
	6. Rupal Rajesh Mehta	73,300	2.37	73,300	2.37	
	7. Kalpana Premal Mehta	69,300	2.24	69,300	2.24	
	8. Falguni Kaushal Mehta	66,400	2.15	66,400	2.15	
	9. Megh Rajesh Mehta	2,213	0.07	100	0.00	
3	At the end of the year	1,445,431	46.78	1,455,985	47.12	

^{*} Due to multiplicity of trades the date wise purchase & sales data is not given.

iv. Shareholding Pattern of top ten Shareholders (Other than Directors, Promoters and Holders of GDRs and ADRs):

	Top 10 Shareholders*		e beginning of the 04-2015	Cumulative Shareholding at the end of the year 31-03-2015	
Sr. No.		No. of shares	% of total shares of the company	No. of shares	% of total shares of the company
1	Mala R Bhavnani	158,519	5.13	160,701	5.20
2	Llyods Securities Overseas Limited	100,000	3.24	100,000	3.24
3	Lake City Traders Private Limited	72,486	2.35	-	-
4	Sangeeta S	69,400	2.25	53,890	1.74
5	Savitha S	52,000	1.68	50,200	1.62
6	Sathya S	45,700	1.48	45,700	1.48
7	Eugene Napoleon Jacob	26,000	0.84	26,000	0.84
8	Joindre Capital Services Ltd	25,000	0.81	25,000	0.81
9	Laxmikant Kabra	20,000	0.65	10,000	0.32
10	Kishor Dhirajlal Sheth	18,750	0.61	18,750	0.61

^{*} The shares of the company are traded on a daily basis and hence the datewise increase / decrease in shareholding is not indicated.

v. Shareholding of Directors and Key Managerial Personnel:

Sr. No.	Folio/Beneficiary Account No.	Name of the Shareholder	Date	Reason	Shareholding at the beginning of the year		Cumulative Shareholding during the year		
					No of Shares	% of total shares of the company	No of Shares	% of total shares of the company	
1	IN30267932162257	Lalit Damodar Mehta	1/Apr/2014	At the beginning of the year	417,198	13.50			
			31/Mar/2015	At the end of the year			423,176	13.70	
2	IN30267932162257	Rajesh Lalit Mehta	1/Apr/2014	At the beginning of the year	372,853	12.07			
			31/Mar/2015	At the end of the year			379,542	12.28	
				Total:	790,051	25.57	802,718	25.98	
Key	Key Managerial Personnel - Nil								

V. INDEBTEDNESS

Indebtedness of the Company including interest outstanding/accrued but not due for payment.

		Secured Loans excluding deposits ¹	Unsecured Loans ²	Deposits ³	Total indebtedne ss
Inde	btedness at the beginning of the financial year				
i.	Principal Amount	31,450,437	0	0	31,450,437
ii.	Interest due but not paid	0			0
iii.	Interest accrued but not due	0			0
Tota	Total (i+ii+iii)		0	0	31,450,437
Cha	nge in indebtedness during the financial year				
•	Addition	1,164,416	0	0	1,164,416
•	Reduction	0	0	0	0
Net Cha	nge	1,164,416	0	0	1,164,416
Inde	btedness at the end of the financial year				
i.	Principal Amount	32,614,853	0	0	32,614,853
ii.	Interest due but not paid	0			0
iii.	Interest accrued but not due	0			0
Tota	Total (i+ii+iii)		0	0	32,614,853

Notes:

VI. REMUNERATION OF DIRECTORS AND KEY MANAGERIAL PERSONNEL

A. Remuneration to Managing Director, Whole-time Directors and/or Manager:

(`lakh)

		Name of M	ID/WTD/Manager	Total Amount	
Sr. No.	Particulars of Remuneration	Mr. Lalit Mehta Chairman & MD	Mr. Rajesh Mehta ED		
1	Gross Salary				
	Salary as per provisions contained in (a) section 17(1) of the Income-tax Act, 1961	15.00	14.40	29.40	
	(b) Value of perquisites u/s 17(2) Incometax Act, 1961	-	-	-	
	(c) Profits in lieu of salary under section 17(3) Income- tax Act, 1961	-	-	-	
2	Stock Option	-	-	-	
3	Sweat Equity	-	-	-	
4	Commission				
	- as % of profit	-	-	-	
5	Others	-	-	-	
	Total (A)	15.00	14.40	29.40	
	Ceiling as per the Act @ 10% of the Profit calculated as per Section 198 of the Companies Act, 2013 ~			7.73	

[~] Due to inadequate profit, the remuneration paid to MD / WTD / ED is calculated as per Schedule V of the Companies Act, 2013.

B. Remuneration to other directors

(`lakh)

Sr. No.	Particulars of Remuneration	Fee for attending board/ committee meetings	Commission	Others, please	Total amount
1	Independent Directors				
	Mr. Mahendra Pipalia	0.30	-	-	0.30
	Mr. Samir Kothary	0.30	-	-	0.30
	Ms. Renu Dharod	-	-	-	-
	Total (1)	0.60	-	1	0.60
2	Other Non-Executive Directors	-	-	-	-
	Total (2)	-	-	-	-
	Total B=(1+2)	0.60	-	-	0.60
	Total Managerial Remuneration	0.60	-	-	0.60
	Ceiling as per the Act (@1% of Profit calculated u/s 198 of the Companies Act 2013) ***				

^{***} No Commission is paid to Non-executive Independent Directors.

C. Remuneration To Key Managerial Personnel Other Than MD / Manager / WTD

(`lakh)

Sr. No.	Particulars of Remuneration	Key Ma	nagerial Personnel	Total Amount
1	Gross Salary (a) Salary as per provisions contained in section 17(1) of the Income-tax Act, 1961 (b) Value of perquisites u/s 17(2) Income-tax Act, 1961 (c) Profits in lieu of salary under section 17(3) Income- tax Act, 1961	Nil	Nil	Nil
2	Stock Option			
3	Sweat Equity			
4	Commission			
	- as % of profit		_	
5	Others			
	Total (A)			

VII. PENALTIES/ PUNISHMENT/ COMPOUNDING OF OFFENCES:

There were no penalties, punishment or compounding of offences during the year ended March 31, 2015.

MANAGEMENT DISCUSSION AND ANALYSIS

INDUSTRY STRUCTURE AND DEVELOPMENTS

Your Company is a producer of pharmaceutical chemicals. The intermediates produced are used in pharmaceutical and chemical industries. Your Company is amongst the manufacturers who produce for local and international needs of the pharmaceuticals and chemicals industry. The pharmaceutical and chemical industry is growing at a rapid pace every year. This results into growth of the support or intermediate industry like us.

OPPORTUNITIES AND THREATS

The company looks forward optimistically for all round growth in turnover & profitability in the ensuing years. Your company has taken effective steps to realize the dream performance in the years to come. The company intends to double its turnover in a short period of time. The company has taken effective measures to improve quality of products and its productivity to outwit competitor from domestic and international market.

The profit margin has come down drastically over the years and unless the quantitative volume of sales is increased it would be difficult to achieve the target of profitability set by the directors. The company should also plan to widen the product range by increasing the basket of products thereby enlarging the customer and sales base.

PRODUCT PERFORMANCE

The company has two plants producing varied items. The basic purpose of producing in two different plants is to improve efficiency and manageability. Your Company shall achieve sustainable growth in both plants by modernization and automation of operations. According to your Directors, these plants facilitate better division of labour, enable us to develop expertise in each plant and their respective items, and hence improve productivity and profitability of the Company.

OUTLOOK

According to Yes Bank Report titled "Indian Pharmaceutical Industry: Vision 2015", the Indian Pharmaceutical & Chemical industry is projected to grow at an annual rate of 14.2%. Currently valued at USD 10 Billion, the projected turnover to touch USD 50 Billion by the year 2015.

RISKS AND CONCERNS

<u>Currency Risk</u>: The year 2014-15 saw some volatility on the currency exchange front. Imports constitute a major portion of our business activity. The company does selective hedging from time to time. However it is difficult to fully contain such adverse fluctuations, the management shall continue to take remedial steps to reduce its severity from time to time.

<u>Competition Risk</u>: We feel that the major business risks are the stiff competition due to low priced products from countries like China and also from domestic manufacturers for certain products. However the company is trying to expand its range of products to cater to different segment of customers and market in order to absorb fall in sales and margins.

Samrat Pharmachem Limited

<u>Credit Risk:</u> We have been able to reduce the irrecoverable amounts to a very negligible level, notwithstanding the inevitability of having some debts which are not recoverable. Due to strict monitoring and disciplined distribution channels, we do not foresee any material risk on this count.

<u>Dead Stocks/Slow moving items/Rejections Risk:</u> Sometimes the quality of finished product becomes bad or is rejected by a customer. The Company has taken every step in the raw material procurement stage, production stage, packing stage, testing stage and delivery stage to minimize the risk of rejection. If due to some unforeseen reasons the goods are rejected or are not as per our in-house standards, the company has made a system to reprocess all such failed material. Minimum cost is incurred to make them into acceptable standards again. Further the products that have irregular demand or are sold in lesser quantities round the year are manufactured as per customers order only. Thus the company is successful in handling dead stocks, slow moving items and rejections.

<u>Fire, Theft & Explosion Risk</u>: The Company has been quite conscious of the inherent risk in our business. A lot of measures to safeguard the fixed assets and stocks in the factory are taken. The management has been regularly updating the risk profile and take necessary corrective steps like educating workers, insisting workers to wear gum boots, gloves, eye goggles, helmets etc, installing fire fighting equipments, putting sign boards, banning smoking in the premises, keeping hazardous materials in a safe and protected place etc. Apart from these measures, the company has also underwritten the various risks like fire, theft & burglary, earthquake, floods, riots, public liability, sale/purchase in transit etc with ICICI Lombard General Insurance Co Ltd & United India Insurance Co. Ltd

INTERNAL CONTROL SYSTEM AND ITS ADEQUACY

The Company has instituted adequate internal controls, managed by professionals. The control mechanism duly supported by efficient integrated software ensures a proper documentation, accounting, reporting and safeguarding of assets. The Company has also well defined and established system of internal audit, which is periodically reviewed by the audit committee and steps taken to strengthen the control measures. The management and audit committee of the Board periodically reviews the observations and findings of the statutory auditors and ensures adherence to the well laid down policies, guidelines and procedures forming part of the internal control system.

FINANCIAL PERFORMANCE WITH RESPECT TO OPERATIONAL PERFORMANCE

A satisfactory business performance with average volume growth in key products and business units, combined with productivity improvement, cost management and working capital management have contributed to the good operating results for the year. Also sharp focus on cost and margins has resulted in enhanced operational efficiency.

MATERIAL DEVELOPMENT IN HUMAN RESOURCES/INDUSTRIAL RELATIONS FRONTS

The industrial relations have been satisfactory in the Registered Office Cum Factory and at the Corporate Office. There was no loss of man-days during the year. A lot of initiatives have been undertaken by the Human Resource Department during the year. Apart from improvement in the system to align the compensation to the performance of the employees, steps are being taken by the management to provide training both in-house and at recognized institutes to enhance the effectiveness of the employees. Steps are also being taken to focus on managerial and behavioral competence across the organization. Information Technology has been a focused area for improving the operational efficiency and as a tool for decision-making.

CAUTIONARY STATEMENT

Statement in the report of Management Discussion and Analysis describing the Company's objectives, projections, estimates, expectations or predictions may be "forward looking statements" within the meaning applicable securities laws or regulations. These statements are based on certain assumptions and expectations for future events. Actual results could differ materially from those of future events. Actual results could differ materially from those expressed or implied. Important factors that could make a difference to the Company's operations include economic conditions affecting global and domestic demand supply, finished goods prices in the domestic and overseas market in which the Company operates, raw materials cost and availability, changes in Government regulations, tax regimes, economic developments within India and other factors such as litigation and industrial relations. The Company assumes no responsibility to publicly amend, modify or revise and forward looking statements, on the basis of any subsequent development, information or events.

Place : Mumbai Date : 30 May 2015 By order of the Board of Directors For Samrat Pharmachem Limited

Lalit Mehta
Chairman & Managing Director

DIN: 00216681

CORPORATE GOVERNANCE REPORT

(As per Clause 49 of the Listing Agreement with the Stock Exchanges)

We at Samrat believe that for a Company to succeed it must maintain global standards of Corporate Conduct towards its customers, suppliers, employees, bankers, shareholders and the society at large. The Company believes that it is rewarding to be better managed and governed and to identify and align its activities with national interest. To that end we as a Company have always focused on Good Corporate Governance - which is a key driver of sustainable corporate growth and long term value & wealth creation.

Above all else, Corporate Governance must balance individual interest with Corporate Goals and operate within accepted norms of propriety, equity, fair play and a sense of justice. Achieving this balance depends upon how accountable and transparent companies are. Accountability improves decision-making and thereby builds stakeholders confidence.

Corporate Governance is not merely compliance - it is an ongoing measure of superior delivery of company's objects with a view to translate opportunities into reality. It involves leveraging its resources and aligning its activities to consumer need, shareholders benefit and employee growth, thereby delighting all its stakeholders while minimizing risks.

Your Company has implemented the mandatory requirements of Corporate Governance as set out in Revised Clause 49 of the Listing Agreement with the Stock Exchanges.

COMPANY'S PHILOSOPHY

Samrat Pharmachem Limited is committed to the best practices in the area of Corporate Governance. The company believes that proper corporate governance facilitates effective management and control of business. This in turn, enables the company to maintain a high level of business ethics and to optimize the value of all its stakeholders. The objectives can be summarized as under:

- To enhance shareholders value.
- To protect interest of shareholders and other stakeholders including customers, suppliers, banks, employees and society at large.
- To ensure transparency and integrity in communication and to make available full, accurate and clear information to all concerned.
- To ensure accountability for performance and to achieve excellence at all levels.
- To provide corporate leadership of highest standards for other to follow.

Samrat Pharmachem Limited is committed to:

- Ensuring that the Board of Directors of the Company meet regularly, provide effective leadership, exercise control over management and monitor executive performance.
- Establishing a framework of strategic control and continuously reviewing its efficacy.
- Establishing clearly documented and transparent management processes for policy development, implementation and review, decision-making, monitoring, control and reporting.
- Providing free access to the Board to all relevant information, advices and resources as are necessary to enable it to carry out its role effectively.
- Ensuring that all employees are responsible for compliance issues with all applicable statutes, regulations, code of conduct, policies as laid down by the Board and report deviation or misconduct, if any, to the Board.

The concept of Corporate Governance hinges on the total transparency, integrity and accountability of the management team. Even before the code become mandatory, the Company has been following the Corporate Governance practices like striking out reasonable balance in the composition of Board of Directors and setting up business committees, adequate disclosure and business to be deliberated by the Board etc. Your Company is committed to follow good corporate governance practices and improve upon them year after year.

II. BOARD OF DIRECTORS

i. Composition of the Board

The composition of the board is in conformity with Clause 49 of the Listing Agreements entered into with the stock exchanges. As of March 31, 2015, the Company has five directors. Of the five Directors, two (i.e. 40%) are executive directors and 3 (i.e. 60%) are non-executive independent directors.

ii. Independent Directors

Independent directors are non-executive directors as defined under Clause 49(II)(B)(1) of the Listing Agreements entered into with the Stock Exchanges. The maximum tenure of the independent directors is in compliance with the Companies Act, 2013 ("Act"). All the Independent Directors have confirmed that they meet the criteria as mentioned under clause 49 of the Listing Agreement and Section 149 of the Companies Act, 2013.

iii. Directors' attendance record and Directorship held

The names and categories of the directors on the board, their attendance at board meetings held during the year and the number of directorships and committee chairmanships / memberships held by them in other public companies as on March 31, 2015 are given herein below. Other directorships do not include directorships of private limited companies, Section 8 companies and of companies incorporated outside India. Chairmanships / memberships of board committees shall include only audit committee and stakeholders' relationship committee.

Name of Director	Category	Number of Board meetings during the year 2014-15		Whether attended last AGM held on September 27,	Number of Directors in other Public Companies	Number of committee positions held in other Public	
		Held	Attended	2014		Companies	
Mr. Lalit Mehta (Chairman & MD) DIN 00216681	Non-Independent, Executive	5	5	Yes	-	-	
Mr. Rajesh Mehta (CFO) DIN 00216731	Non-Independent, Executive	5	5	Yes	-	-	
Mr. Mahendra Pipalia DIN 00216959	Independent, Non-Executive	5	4	Yes	-	-	
Mr. Samir Kothary DIN 00216603	Independent, Non-Executive	5	4	Yes	-	-	
Ms. Renu Dharod DIN 00216731	Independent, Non-Executive	5	0	N.A.	-	-	

^{*} Appointed as an Additional Non-Executive Independent Director w.e.f. February 14, 2015

None of the Directors is a member of more than 10 Board-level Committees, or a Chairman of more than 5 such committees, as required Under Clause 49 of the Listing Agreement.

iv. Number of Board Meetings

Five (5) board meetings were held during the year and the maximum interval between 2 board meetings was not more than 4 calendar months. The dates on which the said meetings were held is as under :-

May 30, 2014, August 14, 2014, November 14, 2014, February 14, 2015 and March 31, 2015. The necessary quorum was present for all the meetings.

v. Selection of Independent Directors

The company has constituted Nomination and Remuneration Committee for appointment of independent directors on the Board of the company. The committee inter alia considers qualification, positive attributes, area of expertise and no. of directorship and membership held in various committees of other companies. The Board considers the committee's recommendation and take appropriate decision. Every independent Director at the first meeting of Board in which he / she participates as a Director and thereafter at every first meeting of the Board in every financial year gives a declaration that he meets with the criteria of independence as provided under law.

vi. Independent Directors Meeting

During the year a separate meeting of the independent directors was held inter-alia to review the performance of non-independent directors and the board as a whole.

vii. Directors Induction and Familiarization program

The Program aims to provide insights into the Company to enable the Independent Directors to understand its business in depth and contribute significantly to the Company. The provision of an appropriate induction program for new Directors and ongoing training for existing directors is a major contributor to the maintenance of high Corporate Governance standards of the Company. The Independent Directors, from time to time request management to provide detailed understanding of any specific project, activity or process of the Company. The management provides such information and training either at the meeting of Board of Directors or otherwise. The induction process is designed to:

- a. Familiarize with the nature of Business of the Company.
- b. Roles and Responsibilities.
- c. Nature of industry including competition/export potential.
- d. The business model and Corporate Plans [Long Term and Short Term] of the Company

viii. Code of Conduct

The company has in place a comprehensive Code of Conduct applicable to all the employees and on Executive Directors including Independent Directors. The code is applicable to Non- Executive Directors including Independent Directors to such an extent as may be applicable to them depending on their roles and responsibilities. The code gives guidance and support needed for ethical conduct of business and compliance of law. A copy of the Code has been posted on the website of the company www.samratpharmachem.com. The code is circulated to the Directors and management personnel and its compliance is affirmed by them annually.

III. COMMITTEES OF THE BOARD

A Audit Committee

- i. The audit committee of the Company is constituted in line with the provisions of Clause 49 of the Listing Agreements entered into with the stock exchanges read with Section 177 of the Act.
- ii. The audit committee performs the following functions:
 - Overseeing the company's financial reporting process and disclosure of financial information to ensure that the financial statement is correct, sufficient and credible;
 - Recommending the appointment of auditors of the Company, terms of appointment, fixation of audit fee and approval for payment of any other services;
 - Reviewing with the management, the annual financial statements and auditors' report thereon before submission to the board for approval, with particular reference to:
 - ⇒ Matters required to be included in the directors' responsibility statement to be included in the board's report in terms of clause (c) of sub-section 3 of section 134 of the Act
 - ⇒ Changes, if any, in accounting policies and practices and reasons for the same
 - ⇒ Major accounting entries involving estimates based on the exercise of judgment by management
 - Significant adjustments made in the financial statements arising out of audit findings
 - ⇒ Compliance with listing and other legal requirements relating to financial statements
 - □ Disclosure of any related party transactions
 - □ Qualifications in the draft audit report
 - Reviewing with the management, the quarterly financial statements before submission to the board for approval;
 - Reviewing with the management and external and internal auditors, the adequacy of internal control system;
 - Reviewing the adequacy of internal audit system;
 - Discussing with internal auditors any significant finding and follow up on such issues:
 - Reviewing the findings of any internal investigation by internal auditors in matters where there is suspected fraud or irregularity or a failure of internal control systems of a material nature and then reporting such matter to the Board;
 - Discussing with the statutory auditors before the audit commences on the nature and scope of audit as well as having post-audit discussion to ascertain any area of concerns;
 - Examining reasons for substantial default in the payment to depositors, bankers, shareholders (in case of non-payment of declared dividends) and creditors, if any;
 - Establish a vigil mechanism for directors and employees to report genuine concerns in such manner as may be prescribed;
 - To review the functioning of whistle blower mechanism
 - The audit committee may call for the comments of the auditors about internal control systems, the scope of audit, including the observations of the auditors and review of financial statement before their submission to the board and may also discuss any related issues with the internal and statutory auditors and the management of the Company;
 - Carrying out any other function as is mentioned in the terms of reference of the audit committee;
 - To mandatorily review the following information:
 - ⇒ Management discussion and analysis of financial condition and results of operations;
 - ⇒ Statement of significant related party transactions (as defined by the audit committee), submitted by management;
 - Management letters / letters of internal control weaknesses issued by the statutory auditors;
 - ⇒ Internal audit reports relating to internal control weaknesses; and
 - ⇒ The appointment, removal and terms of remuneration of the chief internal auditor.
- iii. The previous annual general meeting (AGM) of the Company was held on September 27, 2014 and was attended by Mr. Mahendra Pipalia, Chairman of the audit committee.

iv. Composition of Audit Committee and details of meetings attended:

Name	Category	during the fir	Number of meetings during the financial year 2014-15	
		Held	Attended	
Mr. Mahendra Pipalia (Chairman)	Non-Executive, Independent	4	4	
Mr. Samir Kothary (Member)	Non-Executive, Independent	4	4	
Mr. Rajesh Mehta (Member)	Executive, Non-Independent	4	4	

v. Four audit committee meetings were held during the year and the gap between two meetings did not exceed four months. The dates on which the said meetings were held are as follows:

May 30, 2015; August 14, 2014; November 14, 2014 and February 14, 2015 The necessary quorum was present for all the meetings.

B Nomination and Remuneration Committee

- i. The nomination and remuneration committee of the Company is constituted in line with the provisions of the Act and Clause 49 of the Listing Agreement.
- ii. The nomination and remuneration committee performs the following functions:
 - Recommend to the board the appointment or reappointment of directors.
 - Devise a policy on board diversity.
 - Carry out evaluation of every director's performance and support the board and independent directors in evaluation of the performance of the board, its committees and individual directors. This shall include "formulation of criteria for evaluation of independent directors and the board".
 - Recommend to the board the remuneration policy for directors, executive team or key managerial personnel as well as the rest of the employees.
 - On an annual basis, recommend to the board the remuneration payable to the directors and oversee the remuneration to executive team or key managerial personnel of the Company.
 - Oversee familiarisation programmes for directors.
 - Performing such other duties and responsibilities as may be consistent with the provisions of the committee charter.
- iii. Composition of Nomination and Remuneration Committee and details of meetings attended:

Name	Category	during the fi	Number of meetings during the financial year 2014-15	
		Held	Attended	
Mr. Samir Kothary (Chairman)	Non-Executive, Independent	4	4	
Mr. Mahendra Pipalia (Member)	Non-Executive, Independent	4	4	
Mr. Rajesh Mehta (Member)	Executive, Non-Independent	4	4	

During the year four meetings of the nomination and remuneration committee The dates on which the said meetings were held are as follows:

May 30, 2014; August 14, 2014; November 14, 2014 and February 14, 2015

v. The Company does not have any employee stock option scheme.

vi. Remuneration to Directors: sitting fees, salary, perquisites and commissions

a. Executive Directors

(`lakh)

Name	Salary	Perquisites
Mr. Lalit Mehta	15.00	-
Mr. Rajesh Mehta	14.40	-

b. Independent Non-Executive Directors

(`lakh)

Name	Commission	Sitting Fees
Mr. Mahendra Pipalia	-	0.30
Mr. Samir Kothary	-	0.30
Ms. Renu Dharod*	-	-

^{*} Appointed as an Additional Non-Executive Independent Director w.e.f. February 14, 2015

vii. Equity shares of the company held by the Directors as on March 31, 2015

Name	Number of equity shares
Mr. Lalit Mehta	423,176
Mr. Rajesh Mehta	379,542

C Stakeholders' relationship committee

- i. The Company had a shareholders / investors grievance committee of directors to look into the redressal of complaints of investors such as transfer or credit of shares, non-receipt of dividend / notices / annual reports, etc. The nomenclature of the said committee was changed to stakeholders' relationship committee in the light of provisions of the Act and revised clause 49 of the Listing Agreement.
- ii. Four (4) meetings of the stakeholders' relationship committee was held during the year on March 13, 2015.
- iii. Composition of Stakeholders' Relationship Committee and details of meetings attended:

Name	Category	Number of during the fi 2014	nancial year
		Held	Attended
Ms. Rajesh Mehta (Chairman)	Executive, Non-Independent	4	4
Mr. Samir Kothary (Member)	Non-Executive, Independent	4	4
Ms. Mahendra Pipalia (Member)	Non-Executive, Independent	4	4

Meeting held on May 30, 2015; August 14, 2014; November 14, 2014 and February 14, 2015

- iv. Mr. Rajesh Mehta acts as compliance officer of the company.
- v. Investor complaints received and redressed during the year 2014-15

Opening balance	Received during the year	Resolved during the year	Closing balance
0	2	2	0

D Other committees

i. Risk management committee

The board of the Company has formed a risk management committee to frame, implement and monitor the risk management plan for the Company. The committee is responsible for reviewing the risk management plan and ensuring its effectiveness. Major risks identified by the businesses and functions are systematically addressed through mitigating actions on a continuing basis.

During the year, one meeting of the risk management committee were held on November 14, 2014.

Composition of Risk Management Committee and details of meetings attended:

Name	Category	Number of during the fi 2014	nancial year
		Held	Attended
Mr. Rajesh Mehta (Chairman)	Executive, Non-Independent	1	1
Mr. Samir Kothary (Member)	Non-Executive, Independent	1	1
Mr. Mahendra Pipalia (Member)	Non-Executive, Independent	1	1

ii. Health, safety and sustainability committee:

The Health, safety and sustainability committee of directors is responsible for framing and implementation of broad guidelines / policies with regard to the health, safety and sustainability activities of the Company, review the policies, processes and systems periodically and recommend measures for improvements from time to time.

During the year, one meeting of the Health, safety and sustainability committee was held on November 14, 2015.

Composition of Health, Safety and Sustainability Committee and details of meetings attended:

Name	Category	during the fi	Number of meetings during the financial year 2014-15	
		Held	Attended	
Mr. Samir Kothary (Chairman)	Non-Executive, Independent	1	1	
Mr. Mahendra Pipalia (Member)	Non-Executive, Independent	1	1	
Mr. Rajesh Mehta (Member)	Executive, Non-Independent	1	1	

IV. GENERAL BODY MEETINGS

i. General meeting

a. Annual General Meeting:

Details of the last three Annual General Meetings (AGMs) along with special resolutions passed:

Financial Year	Date	Time	Venue	Special Resolutions Passed
2011-12	Sept 29, 2012	1.00 p.m.	Plot No. A2/3445, GIDC, Phase 4, Ankleshwar - 393 002, Gujarat.	1. Authorization for borrowings u/s 293(1)(d) of the Companies Act, 1956
2012-13	Sept 28, 2013	1.00 p.m.	Plot No. A2/3445, GIDC, Phase 4, Ankleshwar - 393 002, Gujarat.	No Special Resolutions passed.
2013-14	Sept 27, 2014	1.00 p.m.	Plot No. A2/3445, GIDC, Phase 4, Ankleshwar - 393 002, Gujarat.	Re-appointment of Mr. Lalit Mehta as a Managing Director of the Company Re-appointment of Mr. Rajesh Mehta as an Executive Director of the Company

b. Extraordinary general Meeting:

No extraordinary general meeting of the members was held during the year 2014-15.

ii. Postal Ballot

During the year three special resolutions were passed by shareholders through postal ballot. In the Postal Ballot conducted pursuant to Clause 35B of the Listing Agreement, the Company has also offered e-voting facility, through Central Depository Services Limited (CDSL), as an alternate, to enable the shareholders to cast their votes electronically.

The Board had appointed Mr. Aqueel A Mulla, Practicing Company Secretary, as the scrutinizer to conduct the Postal Ballot process. The results of the Postal Ballot were declared on March 4, 2015.

Details of voting pattern

Sr. No.	Special Resolution	No. of total valid postal ballot forms / e-votes	Vote Cast (No. of shares)	
		received	For	Against
1	Authorization for borrowings under Section 180(1)(c) of the Companies Act, 2013	41	1,466,829	200
2	Creation of Security under Section 180(1)(a) of the Companies Act, 2013	41	1,466,829	200
3	Adoption of new set of Articles of Association of the Company	41	1,466,829	200

V. DISCLOSURES

i. Related Party transactions

The company has not entered into any transaction of a material nature with the Promoters, Directors or the Management, their relatives etc. that may have any potential conflict with the interests of the company.

ii. Stock Exchange/ SEBI Compliances

The company has complied with the requirements of the stock exchanges, SEBI and other statutory authorities on all matters related to capital markets during the last three years. The Company has been fined Rs. 5,618/- (Rupees Five Thousand Six Hundred and Eighteen) for Non-submission of Annual Report within period prescribed under the Listing Agreement Clause 31 with BSE Limited for the year ended 31, March 2014, which the company has paid and complied with. No other penalties were imposed nor any strictures issued on the Company by the Stock Exchanges, SEBI or any other statutory authority relating to the above.

Whistle Blower

iii. Policy

The Company has adopted a whistle blower policy and has established the necessary vigil mechanism for employees and directors to report concerns about unethical behaviour. No person has been denied access to the chairman of the audit committee.

iv. Reconciliation of share capital audit

A qualified practicing Company Secretary carried out a share capital audit to reconcile the total admitted equity share capital with the National securities depository limited (NSDL) and the Central Depository Services (India) Limited (CDSL) and the total issued and listed equity share capital. The audit report confirms that the total issued / paid-up capital is in agreement with the total number of shares in physical form and the total number of dematerialised shares held with NSDL and CDSL.

v. Code of Conduct

The members of the board and senior management personnel have affirmed the compliance with the Code applicable to them during the year ended March 31, 2015. The Annual Report of the Company contains a Certificate by the CEO and Managing Director in terms of Clause 49 of the listing agreement.

VI. MEANS OF COMMUNICATION

The quarterly, half-yearly and annual results of the Company are sent to the stock exchanges immediately after they are approved by the Board and are published in leading newspapers in India which include The Indian Express and Vadodara Samachar. The results are also displayed on the Company's website "www.samratpharmachem.com". Press Releases made by the Company from time to time are also displayed on the Company's website.

VII. GENERAL SHAREHOLDER INFORMATION

Annual General Meeting

AGM No.	23rd Annual General Meeting	
Date	September 26, 2015	
Time	1.00 p.m.	
Venue	Plot No. A2/3445, GIDC, Phase 4, Ankleshwar - 393 002, Gujarat, India.	

ii. Financial Calendar

Financial Year	April 1, 2014	То	March 31, 2015
----------------	---------------	----	----------------

iii. Book Closure

The annual book closure period is from & to following dates, inclusive of both days.

Book Closure Date (From)	Book Closure Date (To)	
Saturday, September 12, 2015	Saturday, September 26, 2015	

iv. Listing on Stock Exchanges

Name of the Stock Exchange	Stock Code	Address
BSE Limited (BSE)	530125	25th Floor, P. J. Towers,
		Dalal Street,
		Mumbai - 400 001, Maharashtra.
Vadodara Stock Exchange Limited (VSE)	-	3rd Floor, Fortune Tower,
		Jetalpur Rd, Opposite Parsi Agiary,
		Sayajigunj,
		Vadodara - 390 005, Gujarat.
Ahmedabad Stock Exchange Limited (ASE)	-	A-2, Kamdhenu Complex,
		Opp. Sahajanand College, 120 Feet Ring Rd,
		Panjara Pol, Ambawadi,
		Ahmedabad - 380 015, Gujarat.

Listing fees as applicable have been paid.

v. Corporate Identity number (CIN) of the Company

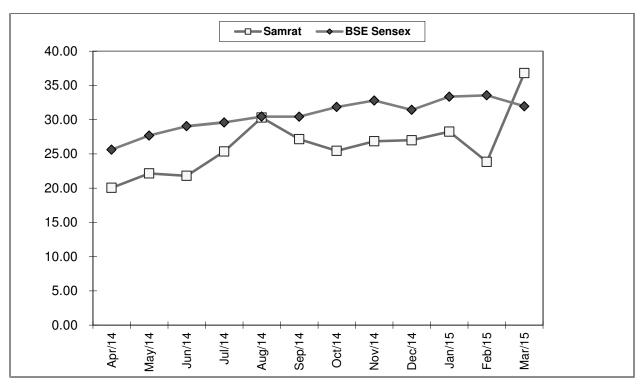
Corporate Identity Number	L24230GJ1992PLC017820
---------------------------	-----------------------

vi. Market Price Data

Monthly high and low (based on daily closing prices) of Samrat Pharmachem Limited on BSE for the year ended 31st March, 2015

Month	High	Low
April 2014	23.65	18.00
May 2014	27.00	16.95
June 2014	25.80	18.10
July 2014	34.35	20.95
August 2014	30.50	23.55
September 2014	32.80	24.25
October 2014	28.95	23.25
November 2014	29.45	24.50
December 2014	28.75	21.60
January 2015	30.40	25.20
February 2015	29.60	21.80
March 2015	49.70	20.10





viii. Registrars and transfer agents:

Name and address	Link Intime India Private Limited
	C-13, Pannalal Silk Mills Compound
	L. B. S. Marg, Bhandup (West),
	Mumbai - 400 078.
Telephone	91-22-25946970/ 25963838
Fax	91-22-25946969
Contact Person (Client Relation Team)	Mr. Amit Patel
Email	amits.patel@linkintime.co.in
Website	www.linkintime.co.in

ix. Share transfer system:

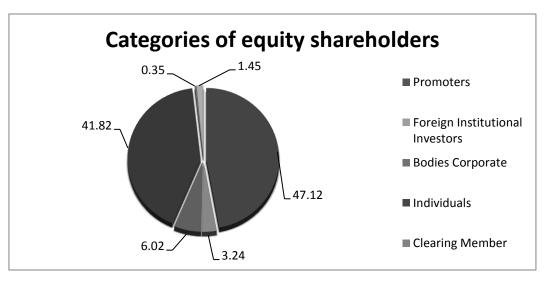
86% of the equity shares of the Company are in electronic form. Transfers of these shares are done through the depositories with no involvement of the Company. Shares in physical form are processed by Registrar and Transfer Agent, M/s. Link Intime India Pvt. Ltd. The share transfers are processed within a period of 15 days from the date of receipt of the transfer documents by M/s Link Intime India Pvt. Ltd.

- x. Shareholding as on March 31, 2015
 - a. Distribution of equity shareholding as on March 31, 2015

Distribution of equi	ty J	nai cholai	Number of	Percentage of	Number of	Percentage
			Shareholders	Shareholders	Shares Held	of shares
			onarenoluers	Silaienolders	Onales Held	held
						Heiu
1	-	500	1,902	84.12	404,636	13.10
501	-	1000	188	8.31	146,240	4.73
1001	-	2000	71	3.14	105,606	3.42
2001	-	3000	32	1.42	81,134	2.63
3001	-	4000	12	0.53	41,917	1.36
4001	-	5000	15	0.66	70,692	2.29
5001	-	10000	17	0.75	130,937	4.24
10001	-	**	24	1.06	2,108,538	68.24
			2,261	100.00	3,089,700	100.00

b. Categories of equity shareholders as on March 31, 2015

Category	Number of equity shares held	Percentage of holding
Promoters	1,455,985	47.12
Foreign Institutional Investors	100,000	3.24
Bodies Corporate	185,891	6.02
Individuals	1,292,192	41.82
Clearing Member	10,859	0.35
NRI	44,773	1.45
GRAND		
TOTAL	3,089,700	100.00



xi. Dematerialisation of shares and liquidity

The Company has arrangement with National Securities Depository Ltd. (NSDL) and Central Depository Services [India] Ltd. (CDSL) for demat facility.

		Percentage of
Dematerialisation Status as on 31/03/2015	No. of Shares	Capital
Held in dematerialised form in National Securities Depository Ltd. (NSDL)	2319195	75.06
Held in dematerialised form in Central Depository Services (I) Ltd. (CDSL)	339795	11.00
Physical	430710	13.94
Total	3089700	100.00

xii. Plant Locations

Plot No. A2/3445, GIDC, Phase 4, Ankleshwar-393 002, Gujarat,

1) India

Plot No. A2/3444, GIDC, Phase 4, Ankleshwar-393 002, Gujarat,

2) India.

xii. Address for correspondence

Samrat Pharmachem Limited

Plot No. A2/3445, GIDC, Phase 4,

Ankleshwar - 393 002,

Gujarat, India.

Tel : 02646-220774 Fax : 02646-251291

Email: samrat@bom4.vsnl.net.in Website: www.samratpharmachem.com

By order of the Board of Directors For Samrat Pharmachem Limited

Place : Mumbai Date : 30 May 2015

Lalit Mehta

Chairman & Managing Director

DIN: 00216681

CERTIFICATION BY CHIEF EXECUTIVE OFFICER (CEO)

30th May, 2015

The Board of Directors Samrat Pharmachem Limited Plot No. A2/3445, GIDC, Phase 4, Ankleshwar - 393 002, Gujarat.

I, Mr. Lalit Mehta, Chief Executive Officer (CEO) of Samrat Pharmachem Limited certify to the Board in terms of the requirements of Clause 49 (V) of the Listing Agreement, that I have reviewed the financial statement and cash flow statement of the company for the financial year ended 31st March, 2015.

- To the best of my knowledge, I certify that:
 - a) these statements do not contain any materially untrue statement or omit any material fact or contain statements that are misleading
 - b) these statements together present a true and fair view of the company's affairs and are in compliance with existing accounting standards, applicable laws and regulations, and
 - c) there are no transactions entered into by the company during the year which are fraudulent, illegal or violative of the company's code of conduct
- For the purposes of financial reporting, I accept the responsibility for establishing and maintaining internal controls and that I have evaluated the effectiveness of the internal control systems of the company pertaining to financial reporting and I accept the responsibility to the auditors and the audit committee, and further state that there were no deficiencies in the design or operation such internal control.
- I do further certify that there has been:
 - a) no significant changes in internal controls during the year
 - b) no significant changes in accounting policies during the year, and
 - c) no instances of fraud, of which I am aware during the period
- I further declare that all Board members and senior managerial personnel have affirmed compliance with the code of conduct for the current year.

Lalit Mehta
Chief Executive Officer

Place : Mumbai Date : 30 May 2015

CERTIFICATION BY CHIEF FINANCIAL OFFICER (CFO)

I, Mr. Rajesh Mehta, Chief Financial Officer (CFO), of Samrat Pharmachem Limited, to the best of my knowledge and belief, certify that:-

- 1. I have reviewed the Balance Sheet and Profit and Loss account (both consolidated and unconsolidated), and all its schedules and notes on accounts, as well as the Cash Flow Statements and the Directors' Report and annexure thereto.
- 2. Based on my knowledge and information, these statements do not contain any materially untrue statement or omit any material fact or contain statements that might be misleading.
- 3. Based on my knowledge and information, these statements together present true and fair view of the Company's affairs and are in compliance with existing accounting standards, applicable laws and regulations.
- 4. To the best of my knowledge and belief, no transactions entered into by the Company during the year are fraudulent, illegal or violative of the Company's Code of Conduct.
- 5. The Company's other certifying officers and I, are responsible for establishing and maintaining disclosure controls and procedures for the Company, and we have:
 - a) Designed such disclosure controls and procedures to ensure that material information relating to the Company, including its consolidated subsidiaries, is made known to us by others within those entities, particularly during the period in which this report is being prepared; and
 - b) Evaluated the effectiveness of the Company's disclosure, controls and procedure.
- 6. The Company's other certifying officers and I, have disclosed based on our most recent evaluation, wherever applicable, to the Company's auditors and audit committee of the Company's Board of Directors (and persons performing the equivalent functions):
 - a) All significant deficiencies in the design or operation of internal controls;
 - b) All significant changes in internal control during the year;
 - c) All significant changes in accounting policies during the year and the same have been disclosed in the notes to the financial statements; and
 - d) Instances of significant fraud, if any, of which we are aware and the involvement therein, if any, of the management or an employee having a significant role in the Company's internal control system.
- 7. I further declare that all Board members and senior management personnel have affirmed Compliance with the Code of Conduct for Board and Senior Management Personnel for the current year.

Rajesh Mehta Chief Financial Officer

Place: Mumbai Date: 30 May 2015

Auditor's Certificate on Corporate Governance

To the Members of Samrat Pharmachem Limited

We have examined the compliance of conditions of corporate governance by **Samrat Pharmachem Limited** for the year ended **31st March 2015**, as stipulated in clause 49 of the Listing Agreement of the said Company with Stock Exchange in India.

The compliance of conditions of Corporate Governance is the responsibility of the Management. Our examination was limited to procedures and implementation thereof, adopted by the Company for ensuring the compliance of the conditions of the Corporate Governance. It is neither an audit nor an expression of opinion on the financial statements of the Company.

In our opinion and to the best of our information and according to the explanation given to us, we certify that the Company has complied in all material respects with the conditions of Corporate Governance as stipulated in the clause 49 of the above-mentioned Listing Agreement.

We further state that such compliance is neither an assurance as to the future viability of the Company nor the efficiency or effectiveness with which the management has conducted the affairs of the Company.

For Shah, Shah & Shah Chartered Accountants

Mehul Shah Partner

Mumbai 30 May 2015

M. No. 049361 FRN: 116457W

Independent Auditors' Report

Tο

The Members,

Samrat Pharmachem Limited

We have audited the accompanying financial statements of **Samrat Pharmachem Limited** ("the Company"), which comprise of the Balance Sheet as at **March 31, 2015**, and the Statement of Profit and Loss, and Cash Flow Statement of the Company for the year ended on that date, and a summary of significant accounting policies and other explanatory information.

Management's Responsibility for the Financial Statements

The Company's Board of Directors is responsible for the matters stated in Section 134 (5) of the Companies Act, 2013 ("the Act") with respect to the preparation of these standalone financial statements that give a true and fair view of the financial position, financial performance and cash flows of the Company in accordance with the accounting principles generally accepted in India, including the Accounting Standards specified under Section 133 of the Act, read with Rule 7 of the Companies (Accounts) Rules, 2014. This responsibility also includes maintenance of adequate accounting records in accordance with the provisions of the Act for safeguarding the assets of the Company and for preventing and detecting frauds and other irregularities; selection and application of appropriate accounting policies; making judgments and estimates that are reasonable and prudent; and design, implementation and maintenance of adequate internal financial controls, that were operating effectively for ensuring the accuracy and completeness of the accounting records, relevant to the preparation and presentation of the financial statements that give a true and fair view and are free from material misstatement, whether due to fraud or error.

Auditors' Responsibility

Our responsibility is to express an opinion on these financial statements based on our audit. We have taken into account the provisions of the Act, the accounting and auditing standards and matters which are required to be included in the audit report under the provisions of the Act and the Rules made thereunder. We conducted our audit in accordance with the Standards on Auditing specified under Section 143(10) of the Act. Those Standards require that we comply with ethical requirements and plan and perform the audit to obtain reasonable assurance about whether the financial statements are free from material misstatement.

An audit involves performing procedures to obtain audit evidence about the amounts and disclosures in the financial statements. The procedures selected depend on the auditor's judgment, including the assessment of the risks of material misstatement of the financial statements, whether due to fraud or error. In making those risk assessments, the auditor considers internal financial control relevant to the Company's preparation of the financial statements that give a true and fair view in order to design audit procedures that are appropriate in the circumstances. An audit also includes evaluating the appropriateness of accounting policies used and the reasonableness of the accounting estimates made by Company's Directors, as well as evaluating the overall presentation of the financial statements.

We believe that the audit evidence we have obtained is sufficient and appropriate to provide a basis for our audit opinion.

Opinion

In our opinion, and to the best of our information, and according to the explanations given to us, the financial statements give the information required by the Act in the manner so required and give a true and fair view in conformity with the accounting principles generally accepted in India:

- (i) in case of the Balance Sheet, of the state of affairs of the Company as at 31st March 2015;
- (ii) in case of Statement of Profit and Loss, of the **profit** of the Company for the year ended on that date.
- (iii) in case of cash flow statement, of cash flow of the Company for the year ended on that date.

Samrat Pharmachem Limited

Report on Other Legal and Regulatory Requirements

As required by Section143 (3) of the Act, we report that:

- (a) we have sought and obtained all the information and explanation, which to the best of our knowledge and belief were necessary for the purpose of our audit;
- (b) in our opinion, proper books of account as required by law have been kept by the Company so far as appears from our examination of those books:
- (c) the Balance Sheet and Statement of Profit and Loss, and the Cash Flow Statement dealt with by this Report are in agreement with the books of account;
- (d) in our opinion, the aforesaid financial statements comply with the Accounting Standards specified under Section 133 of the Act, read with Rule 7 of the Companies (Accounts) Rules, 2014.
- (e) on the basis of written representations received from the Directors as on 31st March 2015 taken on record by the board of directors, none of the directors is disqualified as on 31st March 2015 from being appointed as a director in terms of Section 164 (2) of the Act.
- (f) With respect to the other matters to be included in the Auditor's Report in accordance with Rule 11 of the Companies (Audit and Auditors) Rules, 2014, in our opinion and to the best of our information and according to the explanations given to us:
- i. The Company has disclosed the impact of pending litigations on its financial position in its Standalone Financial Statements Refer Note 25 (20) to the Financial Statements
- ii. The Company has made provisions, as required under the applicable law or accounting standard, for material foreseeable losses, if any, on long-term contracts including derivative contracts.
- iii. There has been no delay in transferring amounts, required to be transferred, to the Investor Education and Protection Fund by the Company.

For SHAH, SHAH & SHAH CHARTERED ACCOUNTANTS

(Mehul Shah)
PARTNER

Mumbai: 30 May 2015

M. No. 049361 FRN: 116457W

ANNEXURE REFERRED TO IN REPORT ON OTHER LEGAL AND REGULATORY REQUIREMENTS OF OUR REPORT OF EVEN DATE

IN CASE OF Samrat Pharmachem Limited

- (i) (a) The Company is maintaining proper records showing full particulars of, including quantitative details and situation, of fixed assets.
- (b) The management at reasonable intervals has verified the fixed assets. We have been informed that, no material discrepancies on such verification have been noticed.
- (ii) (a) As per the records maintained, the management has conducted verification of inventory at reasonable intervals.
- (b) In our view, the procedures of physical verification of inventory followed by the management are reasonable and adequate in relation to the size of the Company and nature of its business.
- (c) In our view, the Company has maintained proper records of inventory. The discrepancies noticed on physical verification of stocks as compared to the book records have been properly dealt with in the books of account on a periodical intervals.
- (iii) (a) The Company has not granted any loans, secured or unsecured to companies, firms or other parties covered in the register maintained under section 189 of the Act.
- (b) Since no loans are granted, the sub-clause dealing with receipt of the principal amount and interest on regular basis is not applicable.
- (c) Since no loans are granted, the sub-clause dealing with overdue amount more than rupees one lakh is not applicable.
- (iv) In our view, there is an adequate internal control system commensurate with the size of the Company and nature of its business, for the purchase of inventory and fixed assets, and for sale of goods and services. In our view, there has been no continuing failure to correct major weakness in internal control systems of the Company.
- (v) The Company has not accepted any deposits from public within the meaning of the provisions of section 73 or any other provisions of the Companies Act, 2013 and the rules made there under. We have been informed by the management that there has been no order passed by the Company law Board or National Company Law Tribunal or Reserve Bank of India or any Court or any other Tribunal on the Company with respect to compliance of the provisions of section 73 or any other provisions of the Companies Act 2013.
- (vi) We have been informed by the management that, the Central Government has not prescribed the method of maintenance of cost records u/s. 148 (1) of the Companies Act, 2013 to the industry to which the Company pertains.
- (vii) (a) We have been informed by the management that, the Company is generally regular in depositing all undisputed statutory dues with the appropriate authorities and there have been no material arrears of outstanding dues as at the last day of this financial year for more than six months from the date they became payable.

(b) In our opinion and according to the information and explanation given to us, there are no undisputed dues of Income tax, Sales tax, Wealth Tax, and Service tax, Custom Duty, Excise Duty or Cess, or value added tax as applicable to it which have not been deposited on account of any dispute except mentioned hereunder:

Assessment Year	Type of Demand	Amount in Dispute (INR)	Forum where Dispute is pending
2011-12	Income-tax	3,580,450.00	Commissioner of Incometax (Appeal)

- (c) In our opinion, the company is not required to transfer any amount to investor education and protection fund in accordance with the relevant provision of the Companies Act, 1956 (1 of 1956) and rules made thereunder.
- (viii) There are no accumulated losses at the end of the financial year. The Company has not reported any cash losses during the year or immediately preceding financial year.
- (ix) As informed to us by the management, the Company has not defaulted in repayment of any dues to financial institution or banks; whereas there are no debenture holders
- (x) The management has informed us that, the Company has not given any guarantee for loans taken by others from any bank or financial institutions.
- (xi) As per the explanation given by the management, the term loans were applied for the purposes for which they were obtained.
- (xii) As informed by the management, there has not been noticed or reported any fraud on or by the Company during the year.

For SHAH, SHAH & SHAH CHARTERED ACCOUNTANTS

(Mehul Shah) PARTNER

Mumbai: 30 May 2015

M. No. 049361 FRN: 116457W BALANCE SHEET AS AT 31 MARCH, 2015

	LANCE SHEET AS AT 31 MARC	Note No.	21/Mo	r/2015	21/Ma	×/001.4
	Particulars	INO.		31/Mar/2015 Rs. Rs.		r/2014 Rs.
A.	EQUITY AND LIABILITIES		ns.	ns.	Rs.	ns.
1	Shareholders' Funds					
	(a) Share capital	1	30,897,000		30,897,000	
	(b) Reserves and surplus	2	103,650,793		100,490,854	
	(c) Money received against share warrants		0	134,547,793	0	131,387,854
2	Share application money pending allotment			0		0
3	Non-current liabilities					
	(a) Long-term borrowings	3	2,569,083		6,562,037	
	(b) Deferred tax liabilities (Net)	4	4,255,803		3,696,923	
	(c) Other Long term liabilities		0		0	
	(d) Long-term provisions		0	6,824,886	0	10,258,960
4	Current liabilities					
	(a) Short-term borrowings	5	30,045,770		24,888,400	
	(b) Trade payables	6	89,342,920		144,229,425	
	(c) Other current liabilities	7	1,922,204		2,530,622	
	(d) Short-term provisions	8	0	121,310,894	571,451	172,219,898
	Total			262,683,573		313,866,712
В.	<u>ASSETS</u>					
1	Non-current assets					
	(a) Fixed assets	9				
	(i) Tangible assets		72,021,903		74,848,244	
	(ii) Intangible assets		191,063		243,904	
	(iii) Capital work-in-progress		0		0	
	(iv) Intangible assets under development		70.010.000		0	
	(h) New august in restments		72,212,966		75,092,148	
	(b) Non-current investments		0		0	
	(c) Deferred tax assets (net) (d) Long-term loans and advances	10	1,309,500		0 1,321,000	
	(e) Other non-current assets	11	4,196,673	77,719,139	2,062,243	78,475,391
2	Current assets					
			0		0	
	(a) Current investments (b) Inventories	12	44,722,661		74,804,898	
	(c) Trade receivables	13	96,232,151		112,288,222	
	(d) Cash and Bank Balances	14	39,512,535		43,603,824	
	(e) Short-term loans and advances	15	258,000		300,000	
	(f) Other current assets	16	4,239,087	184,964,434	4,394,376	235,391,321
	Total			262,683,573		313,866,712

Samrat Pharmachem Limited

Contingent Liabilities & Commitments NOTES ON ACCOUNT	17 25			
AS PER OUR REPORT OF EVEN	•			
FOR AND ON BEHALF OF THE BOARD OF				

FOR AND ON DIRECTORS
Chartered Accountants

Lalit Mehta Rajesh Mehta
Managing Director Executive Director

Mehul Shah Partner

Membership No.: 49361

FRN: 116457W

PLACE : Mumbai Mahendra Pipalia Samir Kothary Renu Dharod Director Director Director

DATED: 30 May 2015

PROFIT AND LOSS ACCOUNT FOR THE YEAR ENDED 31 MARCH, 2015

	Particulars	Note No.	31/Ma	r/2015	31/Mar	/2014
			Rs.	Rs.	Rs.	Rs.
A.	Revenue from operations	18		473,944,268		648,406,345
В.	Other income	19		3,476,916		7,988,239
C.	Total Revenue			477,421,185		656,394,584
D.	Expenses					
	Cost of Material Consumed	20	384,960,263		569,769,536	
	Purchase of Traded Goods	20	21,673,076		6,373,688	
	Changes in the inventories of FG, WIP & Traded goods	21	20,457,655		27,999,502	
	Employee benefits expense	22	9,120,368		6,609,814	
	Finance costs	23	5,854,574		7,533,825	
	Depreciation and amortization expense	9	4,375,527		3,308,508	
	Other expenses	24	26,189,079		30,725,032	
	Total expenses			472,630,542	,,	652,319,904
	·					
	Profit before exceptional and extraordinary					
E.	items and tax (III-IV)			4,790,643		4,074,680
F.	Exceptional items			0		0
G.	Profit before extraordinary items and tax (V - VI)			4,790,643		4,074,680
H.	Extraordinary Items			0		0
I.	Profit before tax (VII- VIII)			4,790,643		4,074,680
J.	Tax expense:					
	Provision for Taxation					
	- Current Tax		968,326		846,377	
	- Taxation of Earlier Years		103,498		104,246	
	- Deferred Tax		558,880		705,608	
			,	1,630,704	,	1,656,231
	Profit (Loss) for the period from continuing					
K.	operations (VII-VIII)			3,159,939		2,418,449
L.	Profit/(loss) from discontinuing operations			0		0
	Transference and a second a second and a second a second and a second					
М.	Tax expense of discontinuing operations			0		0
N.	Profit/(loss) from Discontinuing operations (after tax) (XII-XIII)			0		^
	(מונטו נפא) (אוו־אווו)			U		0
0.	Profit (Loss) for the period (XI + XIV)			3,159,939		2,418,449

Samrat Pharmachem Limited

P.	Earnings per equity share:			
	(1) Basic		1.02	0.78
	(2) Diluted		1.02	0.78
	NOTES ON ACCOUNT	25		

AS PER OUR REPORT OF EVEN DATE

For Shah, Shah & Shah

Chartered Accountants

FOR AND ON BEHALF OF THE BOARD OF DIRECTORS

Lalit Mehta Rajesh Mehta
Managing Director Executive Director

Mehul Shah Partner

Membership No.: 49361

FRN: 116457W

Mahendra Pipalia Samir Kothary Renu Dharod
PLACE : Mumbai Director Director Director

DATED: 30 May 2015

Note 1 SHARE CAPITAL

Disclosure pursuant to Note no. 6(A)(a,b & c) of Part I of Schedule III to the Companies Act 2013

Share Capital	31 Ma	rch 2015	31 March 2014	
Silale Capital	Number	Rs.	Number	Rs.
Authorised				
Equity Shares of Rs. 10 each	5,000,000	50,000,000	5,000,000	50,000,000
Issued				
Equity Shares of Rs. 10 each	3,089,700	30,897,000	3,089,700	30,897,000
Subscribed & Paid up				
Equity Shares of Rs. 10 each fully paid	3,089,700	30,897,000	3,089,700	30,897,000
Subscribed but not fully Paid up				
Equity Shares of Rs. 10 each, not fully paid up	-	1	-	1
Total	3,089,700	30,897,000	3,089,700	30,897,000

Disclosure pursuant to Note no. 6(A)(d) of Part I of Schedule III to the Companies Act 2013

Particulars - Equity Shares	31 Ma	rch 2015	31 Ma	rch 2014
Faiticulars - Equity Shares	Number	Rs.	Number	Rs.
Shares outstanding at the beginning of the year	3,089,700	30,897,000	3,089,700	30,897,000
Shares Issued during the year	-	-	-	-
Shares bought back during the year	-	-	-	-
Shares outstanding at the end of the year	3,089,700	30,897,000	3,089,700	30,897,000

Particulars - Preference Shares	31 Ma	rch 2015	31 March 2014	
Faiticulais - Fleterence Shares	Number	Rs.	Number	Rs.
Shares outstanding at the beginning of the year	-	-	-	-
Shares Issued during the year	-	-	-	-
Shares bought back during the year	-	-	-	-
Shares outstanding at the end of the year	-	-	-	-

Disclosure pursuant to Note no. 6(A)(f) of Part I of Schedule III to the Companies Act 2013

NIL Equity Shares (NIL Previous year) are held by None, the holding company.

Disclosure pursuant to Note no. 6(A)(g) of Part I of Schedule III to the Companies Act 2013 (more than 5%)

	31 Ma	rch 2015	31 March 2014		
Name of Shareholder	No. of	% of Holding	No. of	% of Holding	
	Shares		Shares		
	held		held		
Lalit Mehta	-	0.00%	417,198	13.50%	
Rajesh Mehta	-	0.00%	372,853	12.07%	
Premal Mehta	-	0.00%	174,281	5.64%	

Disclosure pursuant to Note no. 6(A)(i) of Part I of Schedule III to the Companies Act 2013 (Following disclosure should be made for each class of Shares)

Dantiandana	Year (Aggregate No. of Shares)					
Particulars	2009-10	2010-11	2011-12	2012-13	2013-14	
Equity Shares :						
Fully paid up pursuant to contract(s) without payment being received in cash	-	-	-	-	-	
Fully paid up by way of bonus shares	-	-	-	-	-	
Shares bought back	-	-	-	-	-	
Convertible Shares Warrents	-	-	-	-	-	
Preference Shares :						
Fully paid up pursuant to contract(s) without payment being received in cash	-	-	-	-	-	
Fully paid up by way of bonus shares	-	-	-	-	-	
Shares bought back	-	-	-	-	-	

Disclosure pursuant to Note no. 6(A)(k) of Part I of Schedule III to the Companies Act 2013

Unpaid Calls	Rs.
By Directors	-
By Officers	-
Others	-

Disclosure pursuant to Note no. 6(A)(I) of Part I of Schedule III to the Companies Act 2013

Particulars - Equity Shares	31 M	arch 2015	31 March 2014	
Farticulars - Equity Silares	Number	Rs.	Number	Rs.
Forfeited shares (amount originally paid up)	-	-	1	ı

Particulars - Preference Shares	31 M	arch 2015	31 March 2014	
raiticulais - Fielelelice Silaies	Number	Rs.	Number	Rs.
Forfeited shares (amount originally paid up)	ı	-	-	-

Disclosure pursuant to Note no. 6 (A) (e, h, j) of Part I of Schedule III to the Companies Act 2013

Rights, preferences and restrictions attaching to each class of shares including restrictions on the distribution of dividends and the repayment of capital.

Particulars	31 Mar	ch 2015	31 March 2014	
raiticulais	Number	Description	Number	Description
Equity Shares	3,089,700	Parri Pasu	3,089,700	Parri Pasu
Restrictions on the distribution of dividends		None		None
Voting rights or with differential voting rights as to dividend		All shares have equal Voting Rights		All shares have equal Voting Rights

Particulars	Number	Description	Number	Description
Preference Shares	-		1	
Preferential rights in respect of payments of fixed dividend and repayment of capital.	-	Not Applicable	-	Not Applicable
Voting rights or with differential voting rights as to dividend		Not Applicable		Not Applicable
Full or partial participating rights in surplus profits or surplus capital		Not Applicable		Not Applicable
Cumulative, noncumulative, redeemable, convertible, nonconvertible		Not Applicable		Not Applicable

Shares reserved for issue under options and contracts / commitments for the sale of shares / disinvestment, including the terms and amounts

Particulars	31 Ma	arch 2015	31 March 2014	
rai (iculai 5	Number	Description	Number	Description
Equity Shares	ı	1	-	1
Preference Shares	ı	ı	-	-

Terms of any securities convertible into equity / preference shares issued along with the earliest date of conversion in descending order starting from the farthest such date.

Particulars	31 Mai	31 March 2015		ch 2014
Particulars	Number	Description	Number	Description
Equity Shares	-	-	-	-
Preference Shares	-	-	-	-
Warrants / Bonds	-	-	-	-
Debentures	-	-	-	-

Note 2 RESERVES AND SURPLUS

Disclosure pursuant to Note no. 6(B) of Part I of Schedule III to the Companies Act 2013

Disclosure pursuant to Note no. 6(b) of Part 1 of Schedule 1	31/03/2015	31/03/2014
Particulars	31/03/2015 Rs.	31/03/2014 Rs.
a. Capital Reserves	. 10.	. 10.
Opening Balance	-	-
(+) Current Year Transfer	-	-
(-) Written Back in Current Year	-	-
Closing Balance	-	-
b. Capital Redemption Reserve		
Opening Balance	-	_
(+) Current Year Transfer	-	-
(-) Written Back in Current Year	-	-
Closing Balance	-	-
a Consulting Dynamium Annual		
c. Securities Premium Account	_	_
Opening Balance Add: Securities premium credited on Share issue	_	_
Less: Premium Utilised for various reasons	_	_
Premium on Redemption of Debentures	_	_
For Issuing Bonus Shares	_	_
For Other Reasons (Please indicate)	_	_
Closing Balance	-	-
d. Debenture Redemption Reserve		
Opening Balance	_	_
(+) Current Year Transfer	_	_
(-) Written Back in Current Year	-	_
Closing Balance	-	-
e. Revaluation Reserve		
Opening Balance	_	_
(+) Current Year Transfer	_	_
(-) Written Back in Current Year	_	_
	_	_
Closing Balance	_	_
f. Share Options Outstanding Account		
Opening Balance	-	-
(+) Current Year Transfer	-	-
(-) Written Back in Current Year	-	-
Closing Balance	-	-

g. Other Reserves (Specific nature and purpose)		
Opening Balance	-	-
(+) Current Year Transfer	-	-
(-) Written Back in Current Year	-	-
Closing Balance	-	-
h. Surplus		
Opening balance	100,490,854	98,072,405
(+) Net Profit/(Net Loss) for the current year	3,159,939	2,418,449
(+) Transfer from Reserves	-	-
(-) Proposed Dividends	-	-
(-) Interim Dividends	-	-
(-) Transfer to Reserves	-	-
Closing Balance	103,650,793	100,490,854
Total Reserves & Surplus	103,650,793	100,490,854

Note 3 LONG-TERM BORROWINGS

Disclosure pursuant to Note no. 6(C) of Part I of Schedule III to the Companies Act 2013

Particulars			31/03/2015	31/03/2014
			Rs.	Rs.
Secured (a) Bonds/debentures NIL (Previous Year: NIL) NIL % Debentures of redeemable at Par on N.A.(secured by N. A.) (of the above, Rs. NIL is guaranteed by Direct Details of redeemed bonds/debentures which the compa	ors and / or otl	hers)	-	-
(b) Term loans From Banks HDFC Bank (Secured against mortgage of Office Premises) Terms of Repayment Period of Maturity Number and amount of balance emi (incl interest) Rate of Interest Other significant terms	Repayable u	onder EMI Oct-16 7,266,835 12%	2,569,083	6,562,037

From other parties	-	-
(Secured against Not		
Applicable)		
(of the above, Rs. None is guaranteed by Directors and / or others)		
Terms of Repayment : Not Applicable		
(c) Deferred payment liabilities	-	-
(Secured by Not Applicable)		
(of the above, Rs. None is guaranteed by Directors and / or others)		
(d) Deposits	_	_
(Secured By Not Applicable)		
(of the above, Rs. None is guaranteed by Directors and / or others)		
(e) Loans and advances from related parties	_	_
(Secured By Not Applicable)		
(of the above, Rs. None is guaranteed by Directors and / or others)		
Terms of Repayment Not Applicable.		
(f) Long term maturities of finance lease obligations	_	_
(Secured By Not Applicable)	_	_
(of the above, Rs. None is guaranteed by Directors and / or others)		
(g) Other loans and advances (Specify Nature if any)		
	-	-
(Secured By Not Applicable)		
(of the above, Rs. None is guaranteed by Directors and / or others)		
Torms of Dangyment Not Applicable		
Terms of Repayment Not Applicable.		
Terms of Repayment Not Applicable. Total Secured Long Term Borrowings	2.569.083	6.562.037
Total Secured Long Term Borrowings	2,569,083	6,562,037
Total Secured Long Term Borrowings In case of continuing default as on the balance sheet date in repayment	2,569,083	6,562,037
Total Secured Long Term Borrowings In case of continuing default as on the balance sheet date in repayment of loans and interest with respect to (b) (e) & (g)	2,569,083	6,562,037
Total Secured Long Term Borrowings In case of continuing default as on the balance sheet date in repayment of loans and interest with respect to (b) (e) & (g) 1. Period of default - None	2,569,083	6,562,037
Total Secured Long Term Borrowings In case of continuing default as on the balance sheet date in repayment of loans and interest with respect to (b) (e) & (g)	2,569,083	6,562,037
Total Secured Long Term Borrowings In case of continuing default as on the balance sheet date in repayment of loans and interest with respect to (b) (e) & (g) 1. Period of default - None	2,569,083	6,562,037
Total Secured Long Term Borrowings In case of continuing default as on the balance sheet date in repayment of loans and interest with respect to (b) (e) & (g) 1. Period of default - None 2. Amount - NIL	2,569,083	6,562,037
Total Secured Long Term Borrowings In case of continuing default as on the balance sheet date in repayment of loans and interest with respect to (b) (e) & (g) 1. Period of default - None 2. Amount - NIL Unsecured	2,569,083	6,562,037
Total Secured Long Term Borrowings In case of continuing default as on the balance sheet date in repayment of loans and interest with respect to (b) (e) & (g) 1. Period of default - None 2. Amount - NIL Unsecured (a) Bonds/debentures	2,569,083	6,562,037
Total Secured Long Term Borrowings In case of continuing default as on the balance sheet date in repayment of loans and interest with respect to (b) (e) & (g) 1. Period of default - None 2. Amount - NIL Unsecured (a) Bonds/debentures NIL (Previous Year: NIL) NIL % Debentures of Rs. NIL each	2,569,083	6,562,037
Total Secured Long Term Borrowings In case of continuing default as on the balance sheet date in repayment of loans and interest with respect to (b) (e) & (g) 1. Period of default - None 2. Amount - NIL Unsecured (a) Bonds/debentures NIL (Previous Year: NIL) NIL % Debentures of Rs. NIL each redeemable at Par on N.A.	2,569,083	6,562,037
In case of continuing default as on the balance sheet date in repayment of loans and interest with respect to (b) (e) & (g) 1. Period of default - None 2. Amount - NIL Unsecured (a) Bonds/debentures NIL (Previous Year: NIL) NIL % Debentures of Rs. NIL each redeemable at Par on N.A. (of the above, Rs. NIL is guaranteed by Directors and / or others)	2,569,083	6,562,037
In case of continuing default as on the balance sheet date in repayment of loans and interest with respect to (b) (e) & (g) 1. Period of default - None 2. Amount - NIL Unsecured (a) Bonds/debentures NIL (Previous Year: NIL) NIL % Debentures of Rs. NIL each redeemable at Par on N.A. (of the above, Rs. NIL is guaranteed by Directors and / or others) Details of redeemed bonds/debentures which the company has power to	2,569,083	6,562,037
In case of continuing default as on the balance sheet date in repayment of loans and interest with respect to (b) (e) & (g) 1. Period of default - None 2. Amount - NIL Unsecured (a) Bonds/debentures NIL (Previous Year: NIL) NIL % Debentures of Rs. NIL each redeemable at Par on N.A. (of the above, Rs. NIL is guaranteed by Directors and / or others) Details of redeemed bonds/debentures which the company has power to	2,569,083	6,562,037
Total Secured Long Term Borrowings In case of continuing default as on the balance sheet date in repayment of loans and interest with respect to (b) (e) & (g) 1. Period of default - None 2. Amount - NIL Unsecured (a) Bonds/debentures NIL (Previous Year: NIL) NIL % Debentures of Rs. NIL each redeemable at Par on N.A. (of the above, Rs. NIL is guaranteed by Directors and / or others) Details of redeemed bonds/debentures which the company has power to reissue: None	2,569,083	6,562,037
Total Secured Long Term Borrowings In case of continuing default as on the balance sheet date in repayment of loans and interest with respect to (b) (e) & (g) 1. Period of default - None 2. Amount - NIL Unsecured (a) Bonds/debentures NIL (Previous Year: NIL) NIL % Debentures of Rs. NIL each redeemable at Par on N.A. (of the above, Rs. NIL is guaranteed by Directors and / or others) Details of redeemed bonds/debentures which the company has power to reissue: None (b) Term loans	2,569,083	6,562,037
In case of continuing default as on the balance sheet date in repayment of loans and interest with respect to (b) (e) & (g) 1. Period of default - None 2. Amount - NIL Unsecured (a) Bonds/debentures NIL (Previous Year: NIL) NIL % Debentures of Rs. NIL each redeemable at Par on N.A. (of the above, Rs. NIL is guaranteed by Directors and / or others) Details of redeemed bonds/debentures which the company has power to reissue: None (b) Term loans From banks	2,569,083	6,562,037
In case of continuing default as on the balance sheet date in repayment of loans and interest with respect to (b) (e) & (g) 1. Period of default - None 2. Amount - NIL Unsecured (a) Bonds/debentures NIL (Previous Year: NIL) NIL % Debentures of Rs. NIL each redeemable at Par on N.A. (of the above, Rs. NIL is guaranteed by Directors and / or others) Details of redeemed bonds/debentures which the company has power to reissue: None (b) Term loans From banks From other parties	2,569,083	6,562,037

Samrat Pharmachem Limited

(c) Deferred payment liabilities	-	-
(of the above, Rs. None is guaranteed by Directors and / or others)		
(d) Deposits	-	-
(of the above, Rs. None is guaranteed by Directors and / or others)		
(e) Loans and advances from related parties	-	-
(of the above, Rs. None is guaranteed by Directors) Terms of Repayment : Not Applicable		
(f) Long term maturities of finance lease obligations	-	-
(of the above, Rs. None is guaranteed by Directors and / or others)		
(g) Other loans and advances (specify nature if any)	-	-
(of the above, Rs. None is guaranteed by Directors and / or others) Terms of Repayment Not Applicable		
Total Unsecured Long Term Borrowings	-	-
In case of continuing default as on the balance sheet date in repayment of loans and interest with respect to (b) (e) & (g)		
Period of default - None		
2. Amount - NIL		
Total Long Term Borrowings	2,569,083	6,562,037

Note 4 DEFERRED TAX LIABILITY (NET)

The Company has accounted for taxes on income in accordance with AS-22 – Accounting for Taxes on Income issued by the Ministry of Corporate Affairs. Consequently, the net incremental deferred tax (liability) / asset is charged / credited to Profit and Loss Account. The year end position of taxes on income is as under:

Particulars	31/03/2015	31/03/2014
Particulars	Rs.	Rs.
Deferred tax liability		
Fixed Assets: Impact of Difference between tax depreciation and depreciation / amortisation charged for financial reporting	4,694,094	4,316,626
Others	-	-
Gross deferred tax liability	4,694,094	4,316,626
Deferred tax asset		
Impact of expenditure charged to the statement of profit and loss in the current year but allowed for tax purposes on payment basis	-	-
Unabsorbed Depreciation as per Tax	-	-
Difference in stock value as per accounts and as per tax	518,503	699,915
Reserve for doubtful debts	-80,212	-80,212
Gross deferred tax asset	438,291	619,703
Net deferred tax liability / (asset)	4,255,803	3,696,923

Note 5 SHORT-TERM BORROWINGS

Disclosure pursuant to Note no. 6(F) of Part I of Schedule III to the Companies Act 2013

Particulars	31/03/2015	31/03/2014
Particulars	Rs.	Rs.
Secured		
(a) Loans repayable on demand		
From banks	-	-
from other parties		
(Secured By None)		
(b) Loans and advances from related parties (Secured By Not Applicable)	-	-
(of the above, Rs. NIL is guaranteed by Directors and / or others)		
(c) Deposits	-	-
(Secured By Not Applicable)		
(of the above, Rs. NIL is guaranteed by Directors and / or others)		

(d) Other loans and advances			
Cash Credit from ICICI bank		26.052.816	21 262 251
(Secured by hypothecation of Stock, Book charge over Fixed Assets. As a collataral s directors Mr. Lalit Mehta and Mr. Rajesh M their personal guarantee)	security, the promoter lehta have given	26,052,816	21,362,351
Period of Maturity	Cash Credit Account		
Number and amount of Installments due Rate of Interest Other significant terms Principal of Term Loan falling due withi	Not Applicable 14.50%	3,992,954	3,526,050
Total Secured Short Term Borrowings		30,045,770	24,888,400
In case of continuing default as on the balarepayment of loans and interest with respect 1. Period of default - None 2. Amount - NIL Unsecured (a) Loans repayable on demand from banks from other parties (of the above, Rs. NIL is guaranteed by Dirothers)	ect to (a) (b) & (d)	-	-
(b) Loans and advances from related parties (of the above, Rs. NIL is guaranteed by Dirothers)	rectors and / or	-	-
(c) Deposits (of the above, Rs. NIL is guaranteed by Directors and / or others)		-	-
(d) Other loans and advances (specify nature) (of the above, Rs. NIL is guaranteed by Directors and / or others)		-	-
Total Unsecured Short Term Borrowings		-	-
In case of continuing default as on the bala repayment of loans and interest with respect 1. Period of default - None 2. Amount - NIL		-	-
Total Short Term Borrowings		30,045,770	24,888,400
. J.a. Jilott Tollil Bollowings		,,	,000, .00

Note 6 TRADE PAYABLES

Disclosure pursuant to Note no. 6(D) of Part I of Schedule III to the Companies Act 2013

Particulars	31/03/2015	31/03/2014
Particulars	Rs.	Rs.
(a) Trade Payables	89,342,920	144,229,425
(b) Others	-	-
Total Trade Payables	89,342,920	144,229,425

Note 7 OTHER CURRENT LIABILITIES

Disclosure pursuant to Note no. 6(G) of Part I of Schedule III to the Companies Act 2013

Particulars	31/03/2015	31/03/2014
Particulars	Rs.	Rs.
(a) Current maturities of long-term debt	-	-
(b) Current maturities of finance lease obligations	-	-
(c) Interest accrued but not due on borrowings	-	-
(d) Interest accrued and due on borrowings	-	-
(e) Income received in advance	-	-
(f) Unpaid dividends	-	-
(g) Application money received for allotment of securities and due for refund	-	-
interest accrued on (g) above		
Number of shares proposed to be issued:		
Amount of premium (if any):		
Terms and conditions of shares proposed to be issued:		
Date by which shares shall be alloted:		
Whether the company has sufficient authorized capital to cover the share capital amount resulting from allotment of shares out of such share application money		
The period overdue from the last date of allotment is; reason being		
(h) Unpaid matured deposits and interest accrued thereon(i) Unpaid matured debentures and interest accrued thereon(j) Other payables (specify nature)	-	- -
- Sundry Creditors For Fixed Assets	76,874	-28,645
- Advances Received Against Order/Goods	-	-
- Hdfc Bank Current Account	120,787	-
- Service Tax Payable	928	-
- Excise Liability On Finished Goods	1,607,815	2,472,587
- Tds / Tcs Payable	115,800	86,680
Total Other Current Liabilities	1,922,204	2,530,622

Note 8 SHORT TERM PROVISIONS

Disclosure pursuant to Note no. 6(H) of Part I of Schedule III to the Companies Act 2013

Position laws	31/03/2015	31/03/2014
Particulars	Rs.	Rs.
(a) Provision for employee benefits		
Salary & Reimbursements	-	-
Contribution to PF	-	-
Gratuity (Unfunded)	-	-
Leave Encashment (funded)	-	-
Superannuation (funded)	-	-
ESOP/ESOS	-	-
(b) Others	-	-
(b) Others (Specify nature)		
Provision for Taxation	-	571,451
Total Short Term Provisions	-	571,451

Samrat Pharmachem Limited

Note 9 FIXED ASSETS

Disclosure pursuant to Note no. I (i), (iii); Note no. J (i),(ii); Note no. J and Note no. L of Part of Schedule III to the Companies Act 2013

2013			Gross	Block		Accı	ımulated	d Deprecia	ation	Net E	Block
	Particulars	31/03/14	Addition	Deductio	31/03/15	31/03/14	for year	on disposal	31/03/15	31/03/1	31/03/1
	T articulars	Rs.	s Rs.	n Rs.	Rs.	Rs.	Rs.	Rs.	Rs.	4 Rs.	5 Rs.
		110.	110.	113.	113.	113.	113.	113.	113.	113.	113.
а	Tangible Assets										
	Land	891,494	-	=	891,494	-	=	=	-	891,494	891,494
	Factory Building	18,977,238	-	-	18,977,238	3,366,618	633,839	=	4,000,457	15,610,620	14,976,781
	Office Premises	29,625,684	=	=	29,625,684	482,899	482,899	E	965,798	29,142,785	28,659,886
	Plant And Machinery	30,862,150	1,269,409	1,121,074	31,010,484	11,225,245	1,683,200	872,443	12,036,003	19,636,905	18,974,482
	Office Equipment	2,029,094	159,528	-	2,188,622	421,904	398,034	-	819,938	1,607,190	1,368,684
	Computer System	2,640,893	306,750	=	2,947,643	1,735,223	380,346		2,115,569	905,670	832,074
	Furniture And Fixtures	7,660,316	9,400	30,415	7,639,301	696,020	724,679	30,305	1,390,394	6,964,296	6,248,908
	Vehicles	256,040	-	=	256,040	166,757	19,689	=	186,446	89,283	69,594
	Others (specify nature)	-	-	-	-	-	-	-	-	-	-
	Assets under lease (specify nature)	-	-	-	-	-	-	-	-	-	-
	T + 1/0										
	Total (Current Year)	92,942,909	1,745,087	1,151,489	93,536,507	18,094,666	4,322,686	902,747	21,514,604	74,848,244	72,021,903
	Total (Previous Year)	52,344,861	40,598,048	-	92,942,909	14,841,591	3,253,075	-	18,094,666	37,503,270	74,848,244
b	Intangible Assets										
	Goodwill	-	-	-	-	-	-	-	-	-	-
	Brands /trademarks	-	-	-	-	-	-	-	-	-	-
	Computer software	422,031	-	-	422,031	178,127	52,841	-	230,968	243,904	191,063
	Mastheads and publishing titles	-	-	-	-	-	-	-	-	-	-
	Mining rights	-	ı	-	-	-	-	-	-	-	-
	Copyrights, and patents and other intellectual property rights, services and operating rights	-	-	-	-	-	-	-	-	-	-
	Recipes, formulae, models, designs and	-	-	-	-	-	-	-	-	-	-
	prototypes Licenses and franchise	-	-	-	-	-	-	-	-	-	-
	Total (Current Year)	422,031	-	-	422,031	178,127	52,841	-	230,968	243,904	191,063
	Total (Previous Year)	422,031	-	_	422,031	122,694	55,433	-	178,127	299,337	243,904
		,001	_		.22,001	,004	55,100		,127	200,007	o,oo-r
С	Capital Work-in- progress	-	-	-	-	-	-	-	-	-	-
	Total (Current Year)							-			
	Total (Previous Year)	35,146,188	-	35,146,188	_	-	-	-	-	35,146,188	-
d	Intangible assets under development	-	-	-	-	-	-	-	-	-	-
	Total	-	-	-		-	-	-	_	-	-
<u> </u>											

Disclosure pursuant to Note no.I (iv) and J (iii) of Part I of Schedule III to the Companies Act 2013

Where sums have been written off on a reduction of capital or revaluation of assets or where sums have been added on revaluation of assets

				Yea	Year			
Particulars	2010-11	2011-12	2012-13	2013-14	2014-15			
	Rs.	Rs.	Rs.	Rs.	Rs.			
Asset details:								
Balance as at 1st April	-	-	-	-	-			
Impairment/ Revaluation	-	-	-	ı	-			
Balance as at 31st March	-	-	1	1	-			

Note 10 LONG TERM LOANS AND ADVANCES

Disclosure pursuant to Note no. L (i),(ii) and (iii) of Part I of Schedule III to the Companies Act 2013

Particulars	31 Marc	ch 2015	31 March 2014		
raiticulais	Rs.	Rs.	Rs.	Rs.	
a. Capital Advances					
Total (a)		-		-	
b. Loans and advances to related parties					
Total (b)		-		-	
c. Other loans and advances Secured, considered good	-	-	-	-	
Unsecured, considered good Staff Loans	1,309,500	1,309,500	1,321,000	1,321,000	
Doubtful Less: Provision for		ı	1 1	-	
Total (c)		1,309,500		1,321,000	
Total Long Term Loans and Advances		1,309,500		1,321,000	

Disclosure pursuant to Note no. L (iv) of Part I of Schedule III to the Companies Act 2013

Loans and advances to related parties	31 Marc	ch 2015	31 March 2014		
Loans and advances to related parties	Rs.	Rs.	Rs.	Rs.	
Directors *		-		-	
Other officers of the Company *		-		-	
Firm in which director is a partner *		-		-	
Private Company in which director is a member		-		-	
		-		-	

^{*}Either severally or jointly

Note 11 OTHER NON CURRENT ASSETS

Disclosure pursuant to Note no.M (i),(ii) and (iii) of Part I of Schedule III to the Companies Act 2013

Doutioulous	31 Marc	ch 2015	31 March 2014		
Particulars	Rs.	Rs.	Rs.	Rs.	
a. Long term trade receivables					
Total (a)		_		-	
b. Security Deposits Unsecured, considered good					
Deposits with various authorities	1,577,359	1,577,359	1,780,979	1,780,979	
Total (b)		1,577,359		1,780,979	
c. Income tax refund receivable		829,089		281,264	
Income tax deposited under appeal		1,790,225		-	
Total (c)		2,619,314		281,264	
d. Debts due by related parties					
Total (d)		-		-	
Total Other Non-Current Assets		4,196,673		2,062,243	

Disclosure pursuant to Note no. M (iii) (iii) of Part I of Schedule III to the Companies Act 2013 Details of debts due by related parties

Particulars	31/03/15	31/03/14
Faiticulais	Rs.	Rs.
Directors *	-	-
Other officers of the Company *	-	-
Firm in which director is a partner *	-	-
Private Company in which director is a member	-	-
Total debts due by related parties	-	-

^{*}Either severally or jointly

Note 12 INVENTORIES

Disclosure pursuant to Note no.O (i), (ii) and (ii) of Part I of Schedule III to the Companies Act 2013

Particulars	31 Marc		31 March 2014		
Particulars	Rs.	Rs.	Rs.	Rs.	
a. Raw Materials and components	14,782,932		22,055,611		
(Valued at lower of cost or net realisable value)					
Traded goods	-		6,373,688		
Goods-in transit	-	14,782,932	-	28,429,299	
b. Work-in-progress	12,755,554		15,995,538		
(Valued at lower of cost or net realisable value)					
Goods-in transit	-	12,755,554	-	15,995,538	
c. Finished goods	16,559,787		29,876,358		
(Valued at lower of cost or net realisable value)	10,333,767		20,070,000		
Goods-in transit		16,559,787	_		
GOODS-III HAIISH		10,555,767		29,876,358	
d. Stores and spares	-		-		
(Valued at lower of cost or net realisable value)					
Goods-in transit	-	-	-	-	
e. Loose Tools	-		-		
(Valued at Not Applicable)					
Goods-in transit	-	-	-	-	
f. Packing Material	624,388		503,704		
(Valued at lower of cost or net realisable value)					
Goods-in transit	-	624,388	-	503,704	
Total Inventories		44,722,661		74,804,898	

Note 13 TRADE RECEIVABLES

Disclosure pursuant to Note no.P (i), (iii), (iii) and (iv) of Part I of Schedule III to the Companies Act 2013

Deuticuleus	31/03/15	31/03/14	
Particulars	Rs.	Rs.	
A. Trade receivables outstanding for a period less than six months from the date they are due for payment			
Secured, considered good	-	-	
Unsecured, considered good	91,807,870	109,589,978	
Unsecured, considered doubtful	-	-	
	91,807,870	109,589,978	
<u>Less</u> : Provision for doubtful debts	-	-	
Sub Total (A)	91,807,870	109,589,978	
B. Trade receivables outstanding for a period exceeding six months from the date they are due for payment			
Secured, considered good	-	-	
Unsecured, considered good	4,424,281	2,698,245	
Unsecured, considered doubtful	259,586	259,586	
	4,683,867	2,957,831	
<u>Less</u> : Provision for doubtful debts	259,586	259,586	
Sub Total (B)	4,424,281	2,698,245	
Total Trade Receivables (A+B)	96,232,151	112,288,222	

Details of Debts Due from Related Parties		
Particulars	31/03/15	31/03/14
r ai ticulai s	Rs.	Rs.
Directors *	-	-
Other officers of the Company *	-	-
Firm in which director is a partner *	-	-
Private Company in which director is a member	-	-
Total Debts Due by Related Parties	-	-

^{*}Either severally or jointly

Note 14 CASH AND BANK BALANCES

Disclosure pursuant to Note no.Q (i), (ii), (iii), (iv) and (v) of Part I of Schedule III to the Companies Act 2013

Particulars		ch 2015		ch 2014
Particulars	Rs.	Rs.	Rs.	Rs.
CASH AND CASH EQUIVALENTS A. Balances with banks*				
State Bank Of India	94,575		34,313	
Icici Bank A/C 102	17,650,367		22,414,969	
Citi Bank N.A	0		, ,	
In-Transit	0		1,534	
Hdfc Bank	-		78,404	
Uco Bank	24,847	17,769,789	25,000	22,554,219
B. Cash on hand		798,751		216,886
C. Cheques, drafts on hand		-		-
D. OTHER BANK BALANCES Earmarked Balances (eg unpaid dividend a/c) Margin money Security against borrowings Guarantees Fixed deposit with banks (Maturity wilth less than 12 months)	- - - -	18,568,540	- - - -	22,771,105
Fixed deposit with banks (Maturity wilth more than 12 months)				
Fixed Deposit With Icici Bank	20,943,995		20,832,719	
Fixed Deposit With Citi Bank	-	20,943,995	-	20,832,719
E. Others (specify nature)	_		_	,332,. 10
Total Cash and cash equivalents (A+B+C+D)		39,512,535		43,603,824

Note 15 SHORT TERM LOANS AND ADVANCES

Disclosure pursuant to Note no.R (i), (ii) & (iii) of Part I of Schedule III to the Companies Act 2013

Particulars		rch 2015	31 March 2014	
Particulars	Rs.	Rs.	Rs.	Rs.
A. Loans and advances to related parties (refer note 2)				
Secured, considered good		-		-
Unsecured, considered good		-		-
Doubtful	-		-	
Less: Provision for doubtful loans and advances	-	-	-	-
Sub Total (A)	_	-	_	-

B. Others				
Secured, considered good		-		-
Unsecured, considered good		258,000		300,000
(Current portion of Staff Loans)				
To be recoverable in cash or in kind for the value to be received.		-		-
Doubtful	-	-	-	-
Less: Provision for doubtful	-	-	-	-
Sub Total (B)	-	258,000	-	300,000
Total Short-term loans and advances		,		,
(A+B)		258,000		300,000

Disclosure pursuant to Note no.R (iv) of Part I of Schedule III to the Companies Act 2013 Details of Loans and advances to related parties

Particulars	3	31 March 2015	31 March 2014	
rai liculais	Rs.	Rs.	Rs.	Rs.
Directors *		-		-
Other officers of the Company *		-		-
Firm in which director is a partner *		-		-
Private Company in which director is a member		-		-
Total Loans and advances to related parties		-		-

^{*}Either severally or jointly

Note 16 OTHER CURRENT ASSETS

Disclosure pursuant to Note no.R (i), (ii) & (iii) of Part I of Schedule III to the Companies Act 2013

Particulars	31 Marc	ch 2015	31 March 2014	
ratticulais	Rs.	Rs.	Rs.	Rs.
<u>Taxation</u>				
	-		-	
Non-Taxation				
Central Excise Refund Receivable	634,766		-	
Cenvat Credit Balance	3,148,611		3,648,623	
Central Excise-Pla A/C	-		-	
Export Incentive Receivable	248,457		602,838	
Prepaid Expenses	207,254		142,915	
Advances For Fixed Assets	-	4,239,087	-	4,394,376
Total Other Current Assets		4,239,087		4,394,376

Note 17 CONTINGENT LIABILITIES AND COMMITMENTS

Disclosure pursuant to Note no. 6(T) of Part I of Schedule III to the Companies Act 2013

Particulars	31 Marc	ch 2015	31 March 2014		
Particulars	Rs.	Rs.	Rs.	Rs.	
A. Contingent Liabilities					
(1) Claims against the company not acknowledged as debt a. Income tax assessment dues for AY 2011-12 under appeal pending before first appellate authority	3,580,450		3,580,450		
b. Contract labour claim	150,000		-		
(2) Guarantees	-		-		
(3) Other money for which the company is contingently liable					
LC issued by Company's bankers	31,195,255		7,211,976		
Sub Total (A)		34,925,705		10,792,426	
B. Commitments					
(1) Estimated amount of contracts remaining to be executed on capital account and not provided for	-		-		
(2) Uncalled liability on shares and other investments partly paid	-		-		
(3) Other commitments (specify nature)	-		-		
Sub Total (B)		-		-	
Total Contingent Liabilities and Commitments (A+B)		34,925,705		10,792,426	

SPECIFIC DISCLOSURES

1 Disclosure pursuant to Note no. 6(U) of Part I of Schedule III to the Companies Act 2013

Particulars	Total Rs.	Per share Rs.
Dividends proposed to be distributed to equity shareholders	-	-
Dividends proposed to be distributed to preference shareholders	-	-
Arrears of fixed cumulative dividends on preference shares	-	-

2 Disclosure pursuant to Note no. 6(V) of Part I of Schedule III to the Companies Act 2013

Where in respect of an issue of securities made for a specific purpose, the whole or part of the amount has not been used for the specific purpose at the balance sheet date, Indicate below how such unutilized amounts have been used or invested.

Not Applicable

3 Disclosure pursuant to Note no. 6(W) of Part I of Schedule III to the Companies Act 2013

If, in the opinion of the Board, any of the assets other than fixed assets and non-current investments do not have a value on realization in the ordinary course of business at least equal to the amount at which they are stated, the fact that the Board is of that opinion, shall be stated.

Name of Assets	Realisable Value	Value in Balance Sheet	Opinion of Board
		Not Applicable	

Note 18 REVENUE FROM OPERATIONS

Disclosure pursuant to Note no. 2 of Part II of Schedule III to the Companies Act 2013

In respect of a company **other than a finance company** revenue from operations shall disclose separately in the notes revenue from

Particulars	31 Marc	ch 2015	31 March 2014	
Faiticulais	Rs.	Rs.	Rs.	Rs.
Sale of products	473,416,006		714,073,378	
Sale of services	-		-	
Other operating revenues				
Foreign Exchange Fluctuation	528,262		908,222	
Gross Revenue		473,944,268		714,981,600
<u>Less</u> :		-		
Excise duty	-		52,799,328	
Sales tax	-	1	13,775,927	66,575,255
Net Revenue From Operations		473,944,268		648,406,345

In respect of a **finance company**, revenue from operations shall include revenue from

Particulars	31 March 2015		31 March 2014	
rai liculai s	Rs.	Rs.	Rs.	Rs.
Interest; and	-		-	
Other financial services	-		-	
Net Revenue From Operations		-		-

Note 19 OTHER INCOME

Disclosure pursuant to Note no. 4 of Part II of Schedule III to the Companies Act 2013

Particulars	31 March 2015		31 March 2014	
Particulars	Rs.	Rs.	Rs.	Rs.
Interest Income (in case of a company other than a finance company)				
Fdr & Other Interest Received	1,740,681		2,121,543	
Interest on Deposits	1	1,740,681	ı	2,121,543
Export Incentives	1,724,235		4,941,063	
Income From Sale Of Scrap	12,000		12,000	
Licences Sale	-	1,736,235	909,044	5,862,107
Net gain / (loss) on sale of				
investments		-		-
Other non-operating income (net of expenses directly attributable to such income)		-		4,589
Total Other Income		3,476,916		7,988,239

Note 20 Cost of Material Consumed

Disclosure pursuant to Note no. 3 of Part II of Schedule III to the Companies Act 2013

Particulars	31 Mar	ch 2015	31 March 2014	
Fai liculais	Rs.	Rs.	Rs.	Rs.
Materials Consumed				
Opening Stock				
Raw Materials	22,055,611		12,356,067	
Packing Materials	503,704		503,044	
Consumables including Spare Parts	-			
		22,559,315		12,859,111
Add : Cost of Purchases		377,808,268		579,469,740
Less : Closing Stock				
Raw Materials	14,782,932		22,055,611	
Packing Materials	624,388		503,704	
Consumables including Spare Parts	-		-	
		15,407,320		22,559,315
Cost of Material consumed		384,960,263		569,769,536

Note 21 (INCREASE) / DECREASE IN INVENTORIES

Disclosure pursuant to Note no. 3 of Part II of Schedule III to the Companies Act 2013

Particulars	31 March 2015		31 March 2014	
raiticulais	Rs.	Rs.	Rs.	Rs.
Inventories at the end of the year				
Work-in-progress	12,755,554		15,995,538	
Finished Goods	16,559,787		29,876,358	
Traded Goods	-	29,315,341	6,373,688	52,245,583
Inventories at the beginning of the year				
Work-in-progress	15,995,538		23,712,230	
Finished Goods	27,403,771		56,532,855	
Traded Goods	6,373,688	49,772,996	-	80,245,085
Net (Increase) / Decrease in Inventories		20,457,655		27,999,502

Note 22 EMPLOYEE BENEFIT EXPENSES

Disclosure pursuant to Note no. 5(1)(a) of Part II of Schedule III to the Companies Act 2013

Particulars	31 M	larch 2015	31 March 2014	
Particulars	Rs.	Rs.	Rs.	Rs.
(a) Salaries, Wages and bonus				
Other Employees		4,695,486		4,275,340
Directors' Remuneration		2,940,000		900,000
(b) Contributions to -				
Provident fund	489,012		444,709	
Profession tax	2,400		-	
Employee State Insurance Corporation	95,778		96,256	
Employee Insurance	13,273		13,273	
(c) Gratuity fund contributions	-		131,114	
(d) Social security and other benefit plans for overseas employees	-		-	
(e) Expense on Employee Stock Option Scheme (ESOP) and Employee Stock Purchase Plan (ESPP)	-		-	
(f) Staff welfare expenses	884,419	1,484,882	749,122	1,434,474
Total Employee Benefit Expenses		9,120,368		6,609,814

Note 23 FINANCE COST

Disclosure pursuant to Note no. 3 of Part II of Schedule III to the Companies Act 2013

Particulars	31 March 2015		31 March 2014	
Particulars	Rs.	Rs.	Rs.	Rs.
Interest Charges				
Interest on term Loan	1,035,095		1,450,728	
Interest on other borrowings	1,509,807	2,544,902	1,591,441	3,042,169
Other borrowing costs Bank Charges and commission incl L/c, others Car hire Purchase Finance charges	3,309,672	3,309,672	4,491,656 -	4,491,656
Applicable net loss (gain) on foreign currency transactions and translation		-		-
Total Finance Cost		5,854,574		7,533,825

Note 24 OTHER EXPENSES

Particulars	31 Mar	ch 2015	31 Mar	31 March 2014	
Farticulars	Rs.	Rs.	Rs.	Rs.	
1. Manufacturing Expenses					
Contract Labour	3,170,465		3,125,284		
Job Work Charges	-		536,250		
Power Charges	1,954,628		2,195,162		
Gas Charges	5,139,197		3,870,453		
Water Charges	240,053		218,572		
Analytical & Testing Charges	609,251		499,073		
Insurance Charges	189,131		212,508		
Central Excise / Service Tax	18,153		4,090		
Notional Excise On Stock Of Finished Goods	1,607,815		2,472,587		
Repairs To Factory Building	125,390		406,166		
Repairs To Plant & Machinery	2,156,188		2,691,239		
Effluent Treatment & Pollution Control	515,617		351,673		
Other Manufacturing Expenses	2,000		51,278		
<u> </u>		15,727,888		16,634,3	
2. Administrative & Other Expenses :	67.416		78 708		
Directors' Sitting Fees	67,416		78,708		
Office Electricity	128,600		126,650		
Society Maintenance Charges	248,215		-		
Factory Cess & Taxes	64,566		-		
Legal & Professional Charges	1,980,432		2,158,122		
Printing, Stationery & Periodicals	649,781		629,616		
Conveyance - Local	310,165		260,059		
Vehicle Expenses	151,162		101,671		
Travelling - Outdoor	191,115		184,500		
Telephone & Communication Expenses	399,013		654,072		
Postage & Courier Charges	320,371		253,631		
Auditor'S Remuneration	210,000		272,000		
Stock Exchange, Mca & Custodial Fees	239,085		64,593		
Office Maintenance, Repairs & Renewals	120,603		237,191		
Insurance	48,490		82,289		
Advertisement (Statutory)	94,604		87,502		
Agm Expenses	-		25,315		
Factory Security Charges	219,000		231,657		
Sundry Expenses	273,967		541,366		
Donation	92,500		10,000		
		5,809,087		5,998,9	

3. Selling & Distribution Expenses				
Export Expenses	107,647		3,351,289	
Clearing & Forwarding	2,039,279		-	
Advertisement & Publicity	249,425		267,844	
Business Promotion	414,925		119,979	
Bad Debts Written Off	-		789,792	
Reserve For Doubtful Debts	-		259,586	
Discount	-20,459		388,627	
Commission & Brokerage	1,115,841		1,512,340	
Sales Tax	-		519,940	
Insurance - Goods-In-Transit (Sales)	251,808		327,059	
Octroi	-120,458		-	
Delivery Charges	457,904		555,300	
		4,495,913		8,091,756
4. Loss on Disposal of Fixed Assets		156,192		-
Total Other Expenses		26,189,079		30,725,032

NOTE 25. OTHER NOTES

1. SIGNIFICANT ACCOUNTING POLICIES:

ACCOUNTING CONCEPTS:

The Company follows mercantile system of accounting, and recognises income and expenses on accrual basis that are of significant nature. The financial statement have been prepared to comply in all material respect with the mandatory Accounting standards issued by the Institute of Chartered Accountants of India, in accordance with Indian Generally Accepted Accounting Policies and as per the provision of the Companies A 2013.

FIXED ASSETS:

Fixed Assets are stated at cost (net of Cenvat & VAT Credit) of acquisition/construction less accumulated depreciation and impairment loss. Cost includes direct expenses as well as clearly identifiable indirect expenses incurred to bring the assets to their working condition for its intended use, net of CENVAT and VAT recoverable.

DEPRECIATION:

- Depreciation on the Fixed assets has been provided on Straight Line basis as per the provision of Section 123 of the Companies Act 2013, at the rates and in the manner specified in Schedule II to the Companies Act 2013.
- Individual assets of value less than Rs.5000 are depreciated in the year of purchase.

INVESTMENTS:

A current investment is an investment that is by its nature readily realizable and is intended to be held for not more than one year from the date on which such investment is made. A long term investment is an investment other than a current investment. An investment property is an investment in land or buildings that are not intended to be occupied substantially for use by, or in the operations of, the investing enterprise. Long term investments and are stated at cost. The carrying amount for current investments is the lower of cost and fair value.

BORROWING COSTS:

Borrowing costs that are attributable to the acquisition or construction of qualifying assets, the assets that take substantial period of time to get ready for intended use, are capitalised as part of the cost of such assets.

INTANGIBLE ASSET:

An intangible asset is an identifiable non-monetary asset, without physical substance, held for use in the production or supply of goods or services, for rental to others, or for administrative purposes. Intangible Assets are stated at cost of acquisition less accumulated depreciation. All costs, including financing costs till commencement of commercial operations are capitalised.

INVENTORIES

Inventories of finished goods, raw materials, and work in progress are carried at lower of cost or net realisable value. The cost of inventories of items that are not ordinarily interchangeable are assigned by specific identification of their individual costs. Other inventory items are recorded using first-in-first-out cost formula. The inventories include the relevant duties, taxes, and cess other than those subsequently recoverable by the enterprise from the taxing authorities that were incurred to bring the inventory to their present location and conditions.

FOREIGN EXCHANGE TRANSACTIONS

- Initial Recognition: Transactions denominated in foreign currencies are recorded at daily bank rate for Sales and Custom rates for Purchases as on date of the transaction.
- Conversion: At the year-end, monetary items denominated in foreign currencies are converted into rupee equivalents at the year-end exchange rates.
- Exchange Differences: Any exchange gain or losses arising out of fluctuations are accounted for in the books of the account as per Accounting Standard -11 "The Effects of Changes in Foreign Exchange Rates".

CASH FLOW STATEMENT

Cash flows are reported using the indirect method, whereby the net profit before tax is adjusted for the effects of transactions of a non-cash nature and any deferrals or accruals of the past or future cash receipts or payments. The cash flows from regular revenue generating, investing & financing activities of the company are segregated.

REVENUE RECONGNITION:

Sales turnover for the year includes sales value of goods and other recoveries such as Octroi, Transportation Charges etc, but excludes excise duty and VAT. Revenue is recognized to the extent that it is probable that the economic benefits will flow to the Company and the revenue can be reliably measured. Revenue from sale of goods is recognised when the significant risks and rewards of ownership of the goods have passed to the buyer.

RETIREMENT BENEFITS:

The Company's contribution to Provident Fund and ESIC is accounted on accrual basis and charged to Profit and Loss Account. The Company accounts for liability for Gratuity of employees on the basis of Actuarial Valuation. Gratuity is payable to Employees after Retirement or Resignation of Employees; whereas there is no defined policy enabling the employees to avail encashment of leave.

IMPAIRMENT OF ASSETS

An asset is treated as impaired when the carrying cost of the Asset exceeds its recoverable value. An impairment loss is charged to the Profit & Loss account in the year in which an asset is identified as impaired. The Impairment loss recognized in prior accounting periods is increased / reversed where there has been change in the estimate of recoverable amount. The recoverable value is the higher of the net selling price and value in use.

USE OF ESTIMATES

The preparation of financial statements requires management to make estimates and assumption that affect the reported amounts of assets and liabilities on the date of financial statements, the reported amount of revenues and expenses and the disclosures relating to contingent liabilities as on the date of financial statements. Actual results could differ from those of estimates. Any revision in accounting estimates is recognized in accordance with the respective accounting standard.

EARNINGS PER SHARE

The Company reports basic and diluted earnings per share in accordance with AS–20 "Earnings Per Share". Basic earnings per share are computed by dividing the net profit or loss for the period by the weighted average number of Equity Shares outstanding during the period. Diluted earnings per share is computed by dividing the net profit or loss for the period by the weighted average number of Equity Shares outstanding during the period as adjusted for the effects of all dilutive potential equity shares.

PROVISIONS, CONTINGENT LIABILITIES AND CONTINGENT ASSETS

Contingent liabilities as defined in AS-29 "Provisions, Contingent Liabilities and Contingent Assets" are disclosed by way of notes to accounts. Provision is made if it becomes probable that an outflow of future economic benefits will be required for an item previously dealt with as a contingent liability.

TAXES ON INCOME:

Tax expenses comprise both current & deferred taxes.

Current tax is determined as the tax payable in respect of taxable income for the year.

Deferred tax for the year is recognised on timing difference; being difference between taxable incomes and accounting income that originate in one period and are capable of reversal in one or more subsequent periods.

Deferred tax assets and liabilities are measured assuming the tax rates and tax laws that have been enacted or substantially enacted by the Balance Sheet date. Deferred tax assets are recognised and carried forward only if there is a reasonable / virtual certainty of realisation.

LEASES

Assets leased by the Company in its capacity as lessee, where the Company has substantially all the risks and rewards of ownership are classified as finance lease. Such a lease is capitalized at the inception of the lease at lower of the fair value or the present value of the minimum lease payments and a liability is recognized for an equivalent amount. Each lease rental paid is allocated between the liability and the interest cost so as to obtain a constant periodic rate of interest on the outstanding liability for each year.

- 1. Lease arrangements where the risks and rewards incidental to ownership of an asset substantially vest with the lessor, are recognized as operating leases. Lease rentals under operating leases are recognized in the statement of profit and loss on a straight-line basis.
- 2. The value on realization of current assets in the ordinary course of business would not be less than the amount at which they are stated in the Balance Sheet. According to the management, provision for all the known liabilities is adequate.
- 3. Balances in Debtors, Creditors, loans, advances, and other current assets are subject to confirmation and reconciliation.
- 4. Auditors' remuneration in accordance with paragraph 4B of part II of Schedule III to the Companies Act 2013 is as under:

Particulars	31 March 2015	31 March 2014
As Statutory Auditors	75,000	75,000
As Tax Auditors	25,000	25,000
As VAT Auditors	25,000	25,000
As Cost Auditors	25,000	25,000
As Secretarial Auditors	40,000	40,000
Company Law Matters	-	-
Management Services	-	-
Other Services	20,000	82,000
Reimbursement of expenses	-	-
	210,000	272,000

5. Earning per share is calculated as under:

Particulars	31 March 2015	31 March 2014
Basic earning per share		
Net profit after Taxation	3,159,939	2,418,449
Number of shares issued (Nominal Value Rs.10)	3,089,700	3,089,700
Basic earning per share	1.02	0.78
Diluted earning per share		
Net profit after Taxation	3,159,939	2,418,449
Number of shares issued (Nominal Value Rs.10)	3,089,700	3,089,700
Diluted earning per share	1.02	0.78

6. Directors' Remuneration	31 March 2015	31 March 2014
Within the limits of Schedule V to the Companies Act 2013.	2,940,000	900,000

7. "The Micro, Small and Medium Enterprise Development Act, 2006" has repealed the provision of interest on delayed payment to small scale and ancillary industrial undertaking Act, 1993. The management does not find it necessary to provide for interest on delayed payments to the suppliers covered by the said Act in view of insignificant amount and probability of its outgo.

8. Disclosure of Provisions as required by AS-29 is as under:

Particulars	Opening Balance	Additional	Amount Used &	Closing Balance
		provisions during	Unused amount	
		the year	reversed during the	
			year	
	Rs.	Rs.	Rs.	Rs.
Income tax provision	571,451	968,326	1,539,777	0

9. Related Party Disclosures, as required by AS-18 are given below:

A. Relationships:

Category I: Holding Company NIL

Category II: Key management Personnel

Managing Director

Remuneration Rs. 1500000

Executive Director

Remuneration Rs. 1440000

Category III: Others (Relatives of Key Management Personnel and Entities in which the Key Management Personnel have control or significant influence)

B. Transactions with related Parties:

	Relationship	Current Year Rs.	Previous Year Rs.
TRANSACTIONS DURING THE YEAR		ns.	ns.
Opening Balances	Key Managerial Persons	-	-
	Others	-	-
Loans & Advances received during the year	Key Managerial Persons	-	-
	Others	-	-
Amounts repaid during the year	Key Managerial Persons	-	-
	Others	-	-
Interest paid on loans and advances	Key Managerial Persons	-	-
	Others	-	-
Remuneration & Reimbursements	Key Managerial Persons	2,940,000	900,000
	Others	-	-
Closing Balances	Key Managerial Persons	-	-
	Others	-	-

10. Value of imports calculated on C.I.F basis by the company during the financial year in respect of -

Pa	rticulars	31 March 2015	31 March 2014
i	Raw materials;	315,936,028	563,632,955
ii	Components and spare parts	-	-
iii	Capital goods	-	-
iv	Trading Goods	-	-

11. Other Expenses in Foreign Currency:

Particulars	31 March 2015	31 March 2014
i. Royalty, Know-how, Professional and Consultation fees, Interest, and Other matters	-	38,537
ii. Total value if all imported / indigenious raw materials, spare parts and components consumed and the percentage of each to the total consumption	-	-
iii. Amount remitted in foreign currencies on account of dividends with a specific mention of the total number of non-resident shareholders, the total number of shares held by them on which the dividends were due and the year to which the dividends related;	-	-
iv. Earnings in foreign exchange classified under the following heads, namely		
*Export of goods calculated on F.O.B. basis	85,538,479	177,296,202
Royalty, know-how ,professional and consultation fees;	-	-
Interest and dividend	-	-
Other income, indicating the nature thereof	-	-

12. Information of major Raw Material Consumption

Particulars	31 March 2015 31 March 201			h 2014	
Quantity		Rupees	Quantity	Rupees	
Iodine Crude	139.98 MT	311,702,229	153.88 MT	581,039,214	
Grand Total	139.98 MT	311,702,229	153.88 MT	581,039,214	

- 13. The excise duty and sales tax, shown as deduction from turnover, are total tax on sale of goods for the year.
- 14. The disclosure of "Employee Benefits" as per Accounting Standard 15 are as follows;

(A) Defined contribution plans:

Provident fund:

The Company has recognized the following amounts in the Profit and Loss Account for the year:

(i) Contribution to Provident Fund (Employer's Contribution) Rs. 489012

(B) Defined Benefit Plans

(i) Disclosure of Gratuity Liabilities

The Company has accounted for provision of gratuity based on actuarial valuation done by Life Insurance Corporation of India amounting to total liability till date of Rs. NIL.

15. The Company has only one reportable business segment hence no further disclosure is required under Accounting Standard-17 on "Segment reporting".

16. Disclosure of Deferred Taxes

Deferred Tax Asset	31/03/2015	31/03/2014
Due to Accumulated Depreciation	-	-
Addition / Disallowance under the Income-tax creating timing difference	(518,503)	(699,915)
Sub-total	(518,503)	(699,915)
Due to Difference between tax Depreciation and book depreciation	4,694,094	4,316,626
Reserve for doubtful debts	80,212	80,212
Sub-total	4,774,306	4,396,838
Net Deferred Tax Liability	4,255,803	3,696,923

- 17. The management has made full inquiries and is of the view that assets of the Company in form of fixed assets and Inventories are good in nature, and are stated at appropriate value of the respective assts; and there is no necessity as to impairment / write down provision in the accounts.
- 18. Disclosures required under Accounting Standard-19 on "Leases".

Finance Lease - Assets Given on Lease

The Company has not given any of its assets on lease.

Operating Lease - Assets Taken on Lease	31/03/2015	31/03/2014
Total of future minimum lease payments under non-cancelable operating leases for each of the following periods:	-	-
- Not later than one year,	-	-
- Later than one year and not later than five years;	-	-
- Later than five years;	-	-
Total of future minimum sublease payments expected to be received under non-cancelable subleases at the balance sheet date	-	-
Lease payments recognized in the statement of profit and loss for the period, with separate amounts for minimum lease payments and contingent rents	248,215	-
sub-lease payments received (or receivable) recognized in the statement of profit and loss for the period	0	0
General description of the lessee's significant leasing arrangements including, but not limited to, the following: Basis on which contingent rent payments are determined; Existence and terms of renewal or purchase options and escalation clauses; and Restrictions imposed by lease arrangements, such as those concerning dividends, additional debt, and further leasing.	Not Applicable	Not Applicable

Operating Lease - Assets Given on Lease	31/03/2015	31/03/2014
Gross carrying amount	-	-
Accumulated depreciation	-	-
Accumulated impairment losses	-	-
the depreciation recognized in the statement of profit and loss for the period	-	-
Impairment losses recognized in the statement of profit and loss for the period	-	-
impairment losses reversed in the statement of profit and loss for the period;	-	-
Future minimum lease payments under non-cancelable operating leases in the aggregate and for each of the following periods	-	1
Not later than one year;	-	-
Later than one year and not later than five years;	-	-
Later than five years;	-	-
Total contingent rents recognized as income in the statement of profit and loss for the period	-	-

- 19. The Company has a process whereby periodically all long term contracts are assessed for material foreseeable losses. At the year end, the Company has reviewed and ensured that adequate provision as required under any law / accounting standards for material foreseeable losses on such long term contracts has been made in the books of account.
- 20. The Company has a system of reviewing its pending litigations and proceedings, if any, and provide for where Provisions are required and disclose the contingent liabilities where applicable, in its financial statements. The Company does not expect the outcome of these proceedings to have a materially adverse effect on its financial results. In respect of litigations, where the management assessment of a financial outflow is probable, the Company has made adequate provision in the financial statements and the contingent liabilities are disclosed in Note 17.
- 21. The previous year's figures have been regrouped / rearranged / reclassified wherever considered necessary to correspond with the figures of current year.
- 22. Notes 1 to 25 form an integral part of the accounts and have been duly authenticated.

AS PER OUR REPORT OF EVEN DATE

For Shah, Shah & Shah FOR AND ON BEHALF OF THE BOARD OF DIRECTORS

Chartered Accountants For Samrat Pharmachem Limited

Mehul ShahLalit MehtaRajesh MehtaPartnerManaging DirectorExecutive Director

Membership No.: 49361

FRN: 116457W

Mumbai 30 May 2015 Mahendra Pipalia Samir Kothary Renu Dharod

Director Director Director

CASH FLOW STATEMENT FOR THE YEAR ENDED

31 MARCH, 2015

CASH I LOW STATEMENT FOR THE TEAR ENDED	31 WAITOI	, =0.0
Particulars	31/Mar/2015	31/Mar/2014
	Rs.	Rs.
A. CASH FLOW FROM OPERATING ACTIVITIES		
A. CASITI EOW I NOW OF ENATING ACTIVITIES		
NET DOCKT REFORE TAY AND EVER A ORDINARY ITEMO	4 700 640	4.074.000
NET PROFIT BEFORE TAX AND EXTRAORDINARY ITEMS	4,790,643	4,074,680
ADJUSTMENTS FOR :		
DEPRECIATION	4,375,527	3,308,508
DEPRECIATION - EXCESS PROVISION REVERSED	0	-51,668
PROFIT/LOSS ON SALE OF ASSETS	156,192	0
PROFIT/LOSS ON SALE OF INVESTMENTS	0	0
PRELIMINARY		ľ
EXPENSES	0	0
INTEREST/DIVIDEND	4,113,892	5,412,282
	8,645,611	8,669,122
	3,3-13,3-11	0,000,122
OPERATING PROFIT BEFORE WORKING CAPITAL CHANGES	13,436,254	12,743,803
ADJUSTMENTS FOR :		
TRADE AND OTHER RECEIVABLES	14,566,979	28,540,504
INVENTORIES	30,082,238	22,491,774
TRADE PAYABLES	-55,615,711	
110.021717.0220	-10,966,494	33,757,997
	-10,900,494	33,737,997
CASH GENERATED FROM OPERATIONS	2,469,760	46,501,799
INTEREST & FINANCE CHARGES PAID	-5,854,574	-7,533,825
DIRECT TAXES PAID	-2,191,099	-379,172
	-8,045,673	-7,912,998
	3,5 13,51 5	7,012,000
OAGUELOW REFORE EVERAGREINARY/ITEMO	F F7F 010	00 500 000
CASH FLOW BEFORE EXTRAORDINARY ITEMS	-5,575,913	38,588,802
EXTRAORDINARY ITEMS	0	0
NET CASH FROM OPERATING ACTIVITIES	-5,575,913	38,588,802
		, , , , , , , , , , , , , , , , , , ,
B. CASH FLOW FROM INVESTING ACTIVITIES		
B. CASH FLOW FROM INVESTING ACTIVITIES		
PURCUAGE OF FIVER ACCETS		
PURCHASE OF FIXED ASSETS	-1,745,087	-40,598,048
SALE/REALIZATION OF FIXED ASSETS	92,550	0
CAPITAL WORK-IN-PROGRESS	0	35,146,188
SALE/REALIZATION OF INVESTMENTS	0	0
INTEREST/DIVIDEND RECEIVED	1,740,681	2,121,543
NET CASH USED IN INVESTING ACTIVITIES	88,145	-3,330,318
3. 10. 10. 10. 10. 10. 10. 10. 10. 10. 10	55,. 16	

Particulars	31/03/2015	31/03/2014
	Rs.	Rs.
C. CASH FLOW FROM FINANCING ACTIVITIES		
PROCEEDS FROM ISSUE OF SHARE CAPITAL	0	0
SUBSIDY FROM GOVERNMENT	0	0
PROCEEDS FROM LONG TERM BORROWINGS	-3,526,050	-3,113,741
SHORT TERM BORROWINGS	4,811,252	-8,480,378
NET CASH USED IN FINANCING ACTIVITIES	1,285,203	-11,594,119
NET INCREASE IN CASH AND CASH EQUIVALENTS	-4,202,565	23,664,365
CASH AND CASH EQUIVALENTS AT 1/Apr	22,771,105	-893,259
(Opening Balance)		
CASH AND CASH EQUIVALENTS AT 31/Mar	18,568,540	22,771,105
(Closing Balance)		

For Shah, Shah & Shah

FOR AND ON BEHALF OF THE BOARD OF DIRECTORS

Chartered Accountants

For Samrat Pharmachem Limited

lartered Accountants For Samrat Pharmachem Limited

Lalit Mehta Rajesh Mehta
Managing Director Executive Director

Mehul Shah Partner

Mahendra Pipalia Samir Kothary Renu Dharod
PLACE: Mumbai Director Director Director

PLACE: Mumbai Director Director Director Director

Client ID No.

Folio No.

2.

Samrat Pharmachem Limited

Corporate Identification No. (CIN) - L24230GJ1992PLC017820

Registered Office: Plot No. A2/3445, GIDC, Phase 4, Ankleshwar - 393 002, Gujarat, India.

Phone: 02646-220774 Fax: 02646-251291 Email: samrat@bom4.vsnl.net.in Website: www.samratpharmachem.com

ATTENDANCE SLIP

(Please complete this attendance slip and hand it over at the entrance of the Meeting Hall.)

23^{RD} annual general meeting on Saturday, september 26, 2015 at 1.00 p.m.

at Plot No. A2/3445, GIDC, Phase 4, Ankleshwar - 393 002, Gujarat, India.

DP ID No.

Name	Name of the Member			Signature		
Name	Name of the Proxyholder				Signature	
1. 2.	5 , 5 55, 5 , 5 5 5 5 5 5 5 5					
	Registere	Samra Corporate Identificed Office : Plot No. A2/3	t Pharmach cation No. (CIN) 445, GIDC, Phase	nem Limited - L24230GJ1992PLC01782 e 4, Ankleshwar - 393 002 n4.vsnl.net.in Website: w	0 , Gujarat, India.	
			PROXY FO	DRM		
Name	(Pursuant to Section 105(6) of the Member(s)			f the Companies (Manageme		
Registe	ered address	:				
E-mail	ld	:				
Folio N	o./ Client ID No.	:				
1.	I/We, being the member(s) of Name Address			Shares of Samrat Pharma	chem Limited, here	eby appoint
	, and the same and				Signature	
2.	or failing him Name Address				Email ID	
					Signature	
3.	or failing him Name Address				Email ID	
					Signature	
	as my/our proxy to attend and vote (or September 26, 2015 at 1.00 p.m. at Plot as are indicated below:		• •	•	_	
1. 2. 3. 4.	Adoption of Statement of Profit and Loss Re-appointment of Mr. Rajesh Mehta as Ratification of Appointment of Statutory Appointment of Ms. Renu Dharod as an	a Director of the Company Auditors.	y.	s and Auditors.		
Signed	this	day of	2015			Please Affix Revenue Stamp
Signatu	ure of shareholder			Signature of Proxyholder	(s)	
Note:	This form in order to be efefctive should be	e duly completed and deposited	at the Registered Offi	ce of the Company, not less than 48	3 hours before the com	mencement of the Meeting.

91

Those Members who have multiple folios with different joint holders may use copies of this Attendance Slip/Proxy.

23 rd	Annual	Report	(2014-2015
23	Alliluai	vehore	(てのエサーてのエン

www.samratpharmachem.com



Samrat Pharmachem Limited

Manufacturers, Importers & Exporters of Pharmaceutical Chemicals

The King of Jodine Chemistry

	Product Profile					
1.	3-5 – Di Iodosalicylic Acid	21.	Lithium Iodide			
2.	Aluminium Iodide	22.	Magnesium Iodide			
3.	Ammonium Iodide	23.	Mercuric lodide			
4.	Arsenic Iodide	24.	Methyl lodide			
5.	Barium Iodide	25.	Periodic Acid			
6.	Barium Mercuric Iodide	26.	Potassium Iodate FCC			
7.	Cadmium Iodide	27.	Potassium Iodide LR/AR			
8.	Calcium Iodate	28.	Potassium Mercuric Iodide			
9.	Calcium Iodide	29.	Potassium Metaper Iodate			
10.	Clioquinol *	30.	Potassium Tri Iodide Monohydrate			
11.	Copper Iodide	31.	Povidone Iodine			
12.	Cuprous Mercuric Iodide	32.	Sodium Metaper Iodate			
13.	Ethyl lodide	33.	Sodium Iodate			
14.	Ethylenediamine Dihydroiodide	34.	Sodium Iodide			
15.	Hydriodic Acid 57%	35.	Tetra Butyl Ammonium Iodide *			
16.	Iodic Acid	36.	Tetra Ethyl Ammonium Iodide			
17.	Iodine LR/AR	37.	Tetra Methyl Ammonium Iodide			
18.	Iodine Monochloride	38.	Tri Methyl Sulphonium Iodide *			
19.	lodophor *	39.	Tri Methyl Sulphoxonium Iodide			
20.	lohexol *	40.	Zinc Iodide			



www.samratpharmachem.com



*Proposed

An ISO 9001:2008 Certified Company
A Fami-qs Certified Company
A Govt. Recognised Export House
A BSE Listed Company
Crisil Certification under progress
GMP Compliance Certification under progress

Book-Post



If undelivered please return to: **Samrat Pharmachem Limited**Plot No. A2/3445,
GIDC, Phase 4,
Ankleshwar - 393 002,
Gujarat.



Samrat Pharmachem Limited

Manufacturers, Importers & Exporters of Pharmaceutical Chemicals

Regd Office & Factory

Plot No. A2/3445, GIDC, Phase 4, Opp. PCI, Ankleshwar – 393 002, Gujarat, India

Tel: (02646) 220774 Fax: (02646) 251291

Web: www.samratpharmachem.com

CIN: L24230GJ1992PLC017820

Corporate Office

701/702, Business Square, M. A. Road, Andheri (West), Mumbai – 400 058, India. Tel: (91-22) 26701050/1/2

Fax: (91-22) 26701053 Email: samrat@bom4.vsnl.net.in

September 3, 2015

To,
The Listing Compliance
Bombay Stock Exchange Limited
P J Towers,
Dalal Street, Fort,
Mumbai - 400 001.

Dear Sir/ Madam,

Sub: Annual Report alongwith Form A for the financial year ended 31-Mar-2015

In pursuance of Clause 31 of the Listing Agreement, please find attached herewith soft copy of Annual Report alongwith Form A for the financial year ended 31st March, 2015.

Kindly acknowledge the same.

Yours faithfully, For Samrat Pharmachem Limited

Rajesh Mehta Compliance Officer

3 held



Samrat Pharmachem Limited

Manufacturers, Importers & Exporters of Pharmaceutical Chemicals

Form A (Pursuant to Clause 31(a) of the Listing Agreement)

No.	Particulars	Details
1	Name of the Company	Samrat Pharmachem Limited
2	Annual standalone financial statements for the year ended	31st March, 2015
3	Type of Audit Observation	Nil
4	Frequency of Observation	-
5	To be Signed by: Managing Director	Mr. Lalit Mehta
	• CFO	Mr. Rajesh Mehta
	Audit Committee Chairman	Mr. Mahendra Pipalia
	Auditors of the Company	Refer our Audit Report dated 30th May, 2015 On the Standalone financial statements of the Company For Shah, Shah & Shah Chartered Accountants (Firm Registration no. 116457W) Mehal Shah (Partner) Membership No. 049361 Mumbai, 26-Aug-2015