## Tel.: +91 265 61 98111 Fax: +91 265 23 10312 Website : www.gfl.co.in : L24110 GJ1987 PLC009362 CIN

# **GUJARAT** FLUOROCHEMICALS LIMITED

ABS Towers, 2nd Floor, Old Padra Road, Vadodara - 390 007, Gujarat, India

## **FORM A**

<u>Covering letter of the annual audit report to be filed with the stock exchanges</u>

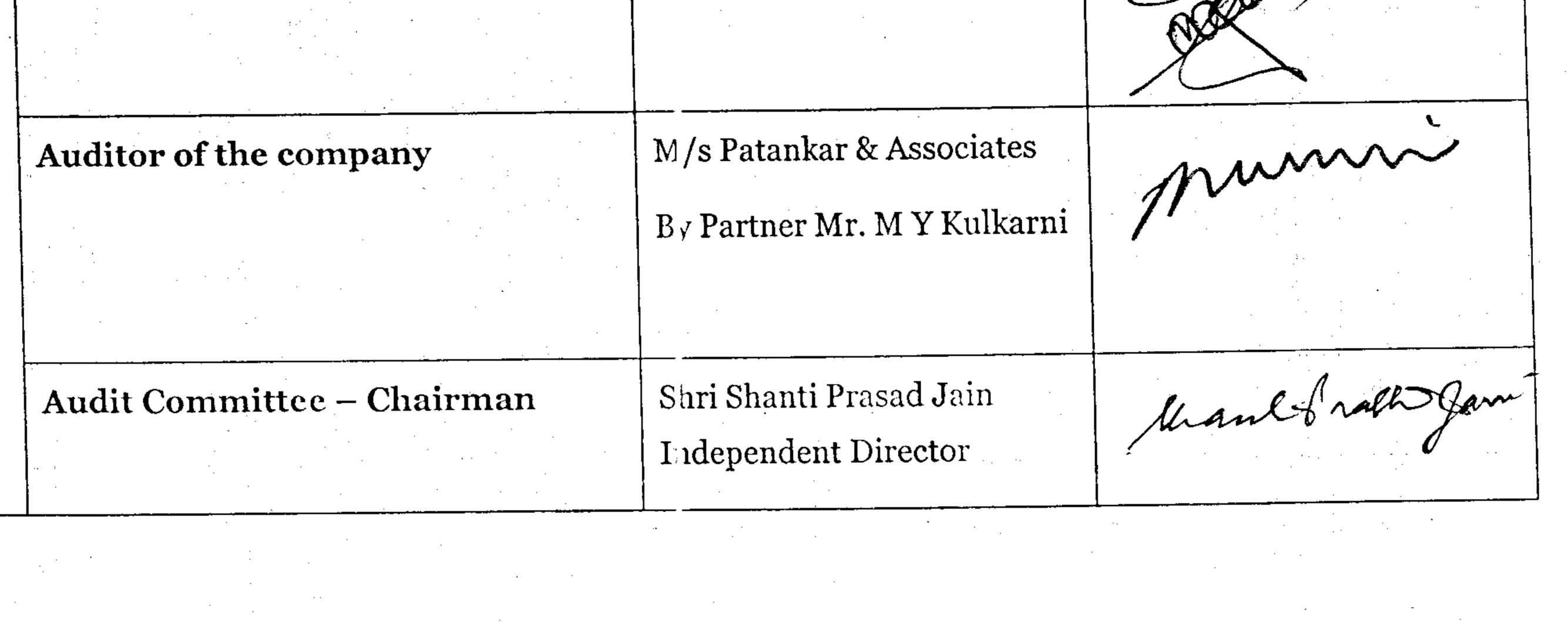
.

Name of the Company 1.

Gu arat Fluorochemicals Limited

.


	1		
	2.	Annual financial statements for the year ended	31 March 2014
· · · · · · · · · · · · · · · · · · ·	3.	Type of Audit observation	Un-qualified
  	4.	Frequency of observation	Nct applicable
	5.	To be signed by-	Name and Signature
		Managing Director	Shri Vivek Jain
		Chief Finance Officer	Shri Manoj Agrawal



. 

.

: Survey No. 16/3,26,27, Ranjitnagar - 389 380, Taluka Ghoghamba, Dist. Panchmahals, Gujarat. Telefax : +91 (2678) 248153 **Regd. Office** : Inox Tower, 17 Sector 16A, Noida - 201 301, IP Tel. : +91 (120) 6149600 Fax : +91 (120) 6149610 Delhi Office Mumbai Office : 68, Jolly Maker Chambers II, Nariman Point, Mumbai - 400 021, Tel. : +91 (22) 22026314, Fax : +91 (22) 22025588








27th Annual Report 2013-14

## Creating the right formula for **growth**





### CONTENT

Board of Directors
Notice
Directors' Report
Corporate Governance Report
Auditors' Report
Balance Sheet
Statement of Profit and Loss
Cash Flow Statement
Notes to Financial Statements
Consolidated Accounts

### **GUJARAT FLUOROCHEMICALS LIMITED**

#### **TWENTY-SEVENTH ANNUAL GENERAL MEETING**

Wednesday, the 10<sup>th</sup> September, 2014

at 3.30 p.m.

at

Survey No. 16/3, 26 & 27 Village Ranjitnagar 389 380 Taluka Ghoghamba **District Panchmahal** Gujarat

#### **Request to Shareholders**

- 1. Shareholders are requested to bring their copy of the Annual Report alongwith them at the Annual General Meeting as copies of the Report will not be distributed at the Meeting.
- 2. Kindly send all your transfer deeds together with Share Certificates for transfer of Shares to our Registrar and Share Transfer Agents at the following address :

Link Intime India Private Limited

B-102 & 103,

Shangrila Complex, First Floor,

Near Radhakrishna Char Rasta,

Akota, Vadodara - 390 020

3. Kindly notify change of your address and write only to the Registrar and Share Transfer Agents in respect of any matter connected with your Shares.

#### **BOARD OF DIRECTORS**

Shri Devendra Kumar Jain Shri Shailendra Swarup Shri Pavan Jain Shri Vivek Jain Shri Dinesh Kumar Sachdeva Shri Jitendra Singh Bedi Shri Om Prakash Lohia Dr. S. Rama lyer Shri Deepak Asher

Shri Shanti Prasad Jain

#### Audit Committee

Shri Devendra Kumar Jain Shri Shanti Prasad Jain Shri Shailendra Swarup

**Company Secretary** 

Shri Bhavin Desai

#### **Auditors**

M/s. Patankar & Associates Chartered Accountants

#### **Bankers**

The Royal Bank of Scotland HDFC Bank Limited DBS Bank Ltd. **BNP** Paribas Axis Bank Limited Societe Generale **ICICI Bank Limited** 

#### **Registered Office**

Survey Number 16/3, 26 & 27, Village Ranjitnagar 389 380 Taluka Ghoghamba, District Panchmahal, Gujarat. Tel.: 02678-248 153

#### **Corporate Office**

ABS Towers, 2nd Floor, Old Padra Road. Vadodara 390 007, Gujarat. 0265 - 6198111

#### **PLANT LOCATION**

#### **Ranjitnagar Plant**

Survey No. 16/3, 26 & 27, Village Ranjitnagar 389 380, Taluka Ghoghama, District Panchmahal, Gujarat - State

#### Dahej Plant

Plot No. 12A, GIDC Dahej Industrial Estate, Taluka Vagra, District Bharuch, Gujarat - State

Citibank N.A.

Non-Executive Director

Non-Executive Director

Independent Director

Managing Director

Whole-Time Director

Whole-Time Director

Independent Director

Independent Director

Independent Director

Corporate Finance

Yes Bank Limited

ING Vysya Bank Limited Indusind Bank Limited

Kotak Mahindra Bank Limited

Director and Group Head

#### **GUJARAT FLUOROCHEMICALS LIMITED**

Registered office: Survey no 16/3, 26 & 27, Village Ranjitnagar 389380, Taluka Ghoghamba, District Panchmahal CIN: L24110GJ1987PLC009362, Website: www.gfl.co.in, Email id : contact@gfl.co.in

#### NOTICE

NOTICE is hereby given to the Members of **Gujarat Fluorochemicals Limited** that the **Twenty-Seventh Annual General Meeting** of the Company will be held at the Registered Office of the Company at Survey No. 16/3, 26 & 27, Ranjitnagar 389 380, Taluka Ghoghamba, District Panchmahal, Gujarat, on Wednesday, the 10<sup>th</sup> September, 2014, at 03:30 pm, to transact the following business:

#### **ORDINARY BUSINESS**

- 1. To receive, consider and adopt the Audited Standalone and Consolidated Financial Statements including Profit and Loss Account for the year ended 31<sup>st</sup> March, 2014, the Balance Sheet and Cash Flow Statement as at that date, the report of the Auditors thereon and the report of the Board of Directors for the said year.
- 2. To declare dividend on Equity Shares for the year ended 31<sup>st</sup> March, 2014.
- 3. To appoint a Director in place of Shri Deepak Asher (DIN: 00035371) who retires by rotation and being eligible offers himself for re-appointment.
- 4. To appoint Auditors to hold office from the conclusion of this Meeting until the conclusion of the next Annual General Meeting and to fix their remuneration.

#### **SPECIAL BUSINESS**

5. To consider and, if, thought fit, to pass, with or without modification, the following resolution as an Ordinary Resolution:

"RESOLVED THAT pursuant to the provisions of Sections 149, 152 and any other applicable provisions of the Companies Act, 2013 (Act) and the Companies (Appointment and Qualification of Directors) Rules, 2014 (including any statutory modification(s) or reenactment thereof for the time being in force) read with Schedule IV to the Act and Clause 49 of the Listing Agreement, Shri Shailendra Swarup (DIN: 00167799), Independent Director of the Company whose period of office is liable to determination by retirement of Directors by rotation under the provisions of the Companies Act, 1956 and in respect of whom the Company has received a notice in writing from a Member under Section 160 of the Companies Act, 2013 proposing his candidature for the office of Independent Director, be and is hereby appointed as an Independent Director of the Company to hold office for five (5) consecutive years for a term upto 31st March, 2019."

6. To consider and, if, thought fit, to pass, with or without modification, the following resolution as an Ordinary Resolution:

"RESOLVED THAT pursuant to the provisions of Sections 149, 152 and any other applicable provisions of the Companies Act, 2013 (Act) and the Companies (Appointment and Qualification of Directors) Rules, 2014 (including any statutory modification(s) or reenactment thereof for the time being in force) read with Schedule IV to the Act and Clause 49 of the Listing Agreement, Shri Om Prakash Lohia (DIN: 00206807), Independent Director of the Company whose period of office is liable to determination by retirement of Directors by rotation under the provisions of the Companies Act, 1956 and in respect of whom the Company has received a notice in writing from a Member under Section 160 of the Companies Act, 2013 proposing his candidature for the office of Independent Director, be and is hereby appointed as an Independent Director of the Company to hold office for five (5) consecutive years for a term upto 31st March, 2019."

7. To consider and, if, thought fit, to pass, with or without modification, the following resolution as an Ordinary Resolution:

"RESOLVED THAT pursuant to the provisions of Sections 149, 152 and any other applicable provisions of the Companies Act, 2013 (Act) and the Companies (Appointment and Qualification of Directors) Rules, 2014 (including any statutory modification(s) or reenactment thereof for the time being in force) read with Schedule IV to the Act and Clause 49 of the Listing Agreement, Dr. S Rama lyer (DIN: 00076549), Independent Director of the Company whose period of office is liable to determination by retirement of Directors by rotation under the provisions of the Companies Act, 1956 and in respect of whom the Company has received a notice in writing from a Member under Section 160 of the Companies Act, 2013 proposing his candidature for the office of Independent Director, be and is hereby appointed as an Independent Director of the Company to hold office for five (5) consecutive years for a term upto 31st March, 2019."

8. To consider and, if, thought fit, to pass, with or without modification, the following resolution as an Ordinary Resolution:

"RESOLVED THAT pursuant to the provisions of Sections 149, 152 and any other applicable provisions of the Companies Act, 2013 (Act) and the Companies (Appointment and Qualification of Directors) Rules, 2014 (including any statutory modification(s) or reenactment thereof for the time being in force) read with Schedule IV to the Act and Clause 49 of the Listing Agreement, Shri Shanti Prasad Jain (DIN: 00023379), Independent Director of the Company whose period of office is liable to determination by retirement of Directors by rotation under the provisions of the Companies Act, 1956 and in respect of whom the Company has received a notice in writing from a Member under Section 160 of the Companies Act, 2013 proposing his candidature for the office of Independent Director, be and is hereby appointed as an Independent Director of the Company to hold office for five (5) consecutive years for a term upto 31st March, 2019."

## GL Gujarat Fluorochemicals Limited

9. To consider and, if, thought fit, to pass, with or without modification, the following resolution as a Special Resolution :

"RESOLVED THAT pursuant to the provisions of Sections 196, 197, 203 read with Schedule V and all other applicable provisions, if any, of the Companies Act, 2013 and the Companies (Appointment and Remuneration of Managerial Personnel) Rules, 2014 including statutory modifications or re-enactment thereof, for the time being in force, Shri Dinesh Kumar Sachdeva (DIN: 00050740) be re-appointed, as Whole-time Director of the Company for a further period of one year commencing from 29<sup>th</sup> November, 2014 on such terms and conditions including remuneration as set out below, with the liberty to the Board of Directors (hereinafter referred to as "the Board" which term shall deemed to include the Nomination and Remuneration Committee of the Board) to alter and vary the terms and conditions of the said re-appointment and /or remuneration as it may deem fit and as may be acceptable to Shri Dinesh Kumar Sachdeva, subject to the same not exceeding limits specified under Schedule V to the Companies Act, 2013 or any statutory modifications (s) thereof:

Remuneration of upto Rs 30 lacs per annum.

The aforesaid remuneration is to be bifurcated by way of salary, allowances, performance pay and perquisites as per the rules and regulations of the Company.

In addition to remuneration within the above range, Shri Dinesh Kumar Sachdeva would also be entitled to the Company car with driver, telephone facility, and insurance for self. Use of car and telephone for the Company's business will not be considered as perquisites. All the perquisites and benefits are to be evaluated as per the Income Tax Rules, 1961."

"RESOLVED FURTHER THAT the Board be and is hereby authorized to do all acts and take all such steps as may be necessary, proper and expedient to give effect to this resolution."

10. To consider and, if, thought fit, to pass, with or without modification, the following resolution as an Ordinary Resolution:

"RESOLVED THAT pursuant to the provisions of Sections 196, 197, 203 read with Schedule V and all other applicable provisions, if any, of the Companies Act, 2013 and the Companies (Appointment and Remuneration of Managerial Personnel) Rules, 2014 including statutory modifications or re-enactment thereof, for the time being in force, Shri Jitendra Singh Bedi (DIN: 01670022) be re-appointed, as Whole-time Director of the Company for a further period of one year commencing from 1<sup>st</sup> December, 2014 on such terms and conditions including remuneration as set out below, with the liberty to the Board of Directors (hereinafter referred to as "the Board" which term shall deemed to include the Nomination and Remuneration Committee of the Board) to alter and vary the terms and conditions of the said re-appointment and /or remuneration as it may deem fit and as may be acceptable to Shri Jitendra Singh Bedi, subject to the same not exceeding limits specified under Schedule V to the Companies Act, 2013 or any statutory modifications (s) thereof:

Remuneration of upto Rs 80 lacs per annum.

The aforesaid remuneration is to be bifurcated by way of salary, allowances, performance pay and perquisites as per the rules and regulations of the Company.

In addition to remuneration within the above range, Shri Jitendra Singh Bedi would also be entitled to the Company car with driver, telephone facility, and insurance for self. Use of car and telephone for the Company's business will not be considered as perquisites. All the perquisites and benefits are to be evaluated as per the Income Tax Rules, 1961."

"RESOLVED FURTHER THAT the Board be and is hereby authorized to do all acts and take all such steps as may be necessary, proper and expedient to give effect to this resolution."

11. To consider and, if, thought fit, to pass, with or without modification, the following resolution as an Ordinary Resolution:

"RESOLVED THAT pursuant to the provisions of Sections 196, 197, 203 read with Schedule V and all other applicable provisions, if any, of the Companies Act, 2013 and the Companies (Appointment and Remuneration of Managerial Personnel) Rules, 2014 including statutory modifications or re-enactment thereof, for the time being in force, Shri Paresh Nanubhai Trivedi (DIN: 02559529) be appointed, as Whole-time Director of the Company for a period from 22<sup>nd</sup> October, 2013 to 27<sup>th</sup> June, 2014 on such terms and conditions including remuneration as set out below, with the liberty to the Board of Directors (hereinafter referred to as "the Board" which term shall deemed to include the Nomination and Remuneration Committee of the Board) to alter and vary the terms and conditions of the said appointment and /or remuneration as it may deem fit and as may be acceptable to Shri Paresh Nanubhai Trivedi, subject to the same not exceeding limits specified under Schedule V to the Companies Act, 2013 or any statutory modifications (s) thereof:

Remuneration of upto Rs 41 lacs.

The aforesaid remuneration is to be bifurcated by way of salary, allowances, performance pay and perquisites as per the rules and regulations of the Company.

In addition to remuneration within the above range, Shri Paresh Nanubhai Trivedi would also be entitled to the Company car with driver, telephone facility, and insurance for self. Use of car and telephone for the Company's business will not be considered as perquisites. All the perquisites and benefits are to be evaluated as per the Income Tax Rules, 1961."

"RESOLVED FURTHER THAT the Board be and is hereby authorized to do all acts and take all such steps as may be necessary, proper and expedient to give effect to this resolution."

12. To consider and, if, thought fit, to pass, with or without modification, the following resolution as a Special Resolution:

"RESOLVED THAT in supersession of earlier resolution passed under Section 293(1)(d) of the Companies Act, 1956 by Shareholders on 29<sup>th</sup> September, 2007 and subject to the provisions of Section 180(1) (c), 180(2) and other applicable provisions and Rules, if any, of the Companies Act, 2013, any amendments/enactments/re-enactments thereof, consent of the Company be hereby accorded to the Board of Directors of the Company (hereinafter referred to as "the Board" which term shall be deemed to include GFL Committee of Directors for Operations), for borrowing from time to time and in any manner, any sum or sums of money upon such terms and conditions and with or without security as the Board may in its absolute discretion think fit, notwithstanding that the money to be borrowed together with the money already borrowed by the Company will exceed the aggregate of its paid-up share capital and free reserves, apart from the temporary loans obtained or to be obtained from time to time from the Company's Bankers/Lenders in the ordinary course of business, provided however that the sums so borrowed and remaining outstanding on account of principal amount shall not, at any time, exceed Rs. 50,00,00,00,00/- (Rupees Five Thousand Crores only)."

"RESOLVED FURTHER THAT the Board of Directors of the Company be and is hereby authorised to take such actions and steps, including delegation of authority, as may be necessary and to settle all matters arising out of and incidental thereto; and to sign and to execute deeds, applications, documents and writings that may be required, on behalf of the Company and generally to do all such acts, deeds, matters and things as may be necessary, proper, expedient or incidental for giving effect to this resolution."

13. To consider and, if, thought fit, to pass, with or without modification, the following resolution as a Special Resolution:

"RESOLVED THAT in supersession of earlier resolution passed under Section 293(1)(a) of the Companies Act, 1956 by Shareholders on 29th September, 2007, consent of the Company be and is hereby accorded to the Board of Directors of the Company (hereinafter referred to as "the Board" which term shall be deemed to include GFL Committee of Directors for Operations) under Section 180 (1) (a) and other applicable provisions and Rules, if any, of the Companies Act, 2013, (including any amendment thereto or enactment/re-enactment thereof), to sell, lease or otherwise dispose of whole or substantially the whole of undertaking of the Company or where the Company owns more than one undertaking, of the whole or substantially the whole of any such undertakings or create such charges, mortgages, hypothecations and pledges in addition to the existing charges, mortgages, hypothecations and pledges created by the Company, on such movable and immovable properties, both present and future, and in such manner as the Board may deem fit, together with power to take over the management and concern of the Company in certain events, in favour of the Banks/Financial Institutions/NBFCs/Lenders, other investing agencies and trustees for the holders of debentures/bonds and/or other securities/instruments to secure rupee/foreign currency loans and/or the issue of any securities/ debentures whether partly/fully convertible or non-convertible and/or securities linked to ordinary shares and/or rupee/foreign currency convertible bonds/securities and/or bonds/securities with detachable share warrants and any other form of loan/borrowing of whatever nature or by whatever name (hereinafter collectively referred to as "Loans") provided that the total amount of Loans together with interest thereon, additional interest, compound interest, liquidated damages, commitment charges, premia on prepayment or on redemption, costs, charges, expenses and all other monies payable by the Company in respect of the said Loans, for which such charges, mortgages or hypothecations are created, shall not, at any time exceed the limit of Rs. 50,00,00,000/-(Rupees Five Thousand Crores only)."

"RESOLVED FURTHER THAT the Board of Directors be and is hereby authorised to take such actions and steps, including delegation of authority, as may be necessary and to settle all matters arising out of and incidental thereto; and to sign and to execute deeds, applications, documents and writings that may be required, on behalf of the Company and generally to do all such acts, deeds, matters and things as may be necessary, proper, expedient or incidental for giving effect to this resolution."

14. To consider and, if, thought fit, to pass with or without modification the following resolution as an Ordinary Resolution:

"RESOLVED THAT pursuant to the provisions of Section 148 and all other applicable provisions of the Companies Act, 2013 read with the Companies (Audit and Auditors) Rules, 2014 (including any statutory modification(s) or re-enactment thereof, for the time being in force), the remuneration of Rs. 2,40,000/- (Rupees Two Lacs Forty Thousand Only) plus service tax as applicable and reimbursement of out of pocket expenses, at actual, as approved by Board of Directors of the Company, to be paid to M/s. Kailash Sankhlecha & Associates, Cost Auditors (Membership no M / 12055) of the Company for conducting the audit of the cost records of the Company for the financial year ending March 31, 2015, be and is hereby ratified and confirmed.

"RESOLVED FURTHER THAT the Board of Directors of the Company or be and is hereby authorised to do all such acts, deeds & things and to take all such steps as they may deem necessary, proper or expedient to give effect to this resolution."

15. To consider and, if, thought fit, to pass, with or without modification, the following resolution as a Special Resolution:

"RESOLVED THAT pursuant to the provisions of sub-section (1) of the Section 197 and other applicable provisions of the Companies Act, 2013 (Act), Shri Devendra Kumar Jain (DIN: 00029782), Director of the Company be paid remuneration by way of commission for a period of five financial years commencing from the financial year 2014-15, of an amount equal to one percent of the net profits of the Company to be computed in accordance with the provisions of Section 198 of the said Act."

"RESOLVED FURTHER THAT the Board be and is hereby authorized to take all such steps as may be necessary, proper and expedient to give effect to this resolution."

## Gujarat Fluorochemicals Limited

16. To consider and, if, thought fit, to pass, with or without modification, the following resolution as a Special Resolution:

"RESOLVED THAT, in compliance Section 188 of the Companies Act, 2013 (hereinafter referred to as "Act") read with Rule (15) of the Companies (Meeting of Board and its powers) Rules, 2014 and other applicable provisions, if any, of the Act, and subject to other approvals, consents, permissions and sanctions of authorities as may be necessary, consent of the Company be and is given to the Board of Directors to enter into the following transactions continuing as on date and also to renew these transactions from time to time at anytime in future, with the Related Parties as defined under Section 2 of the Act:

Name of Related Party	Nature of relationship as defined under the Companies Act, 2013	Nature and Particulars of Contract	Amount per annum (Rs in lacs)
Inox Wind Limited	2 (76) (viii) – Subsidiary Company.	Purchase of Power	195.00
		Sale of Spare Parts	15.00
		Sharing of Noida office facilities of the Company on long term basis (Receipt of office facilities charges)	41.00
Inox Wind Infrastructure Services Limited	2 (76) (viii) – Step down Subsidiary Company.	Operation & Maintenance charges for Windmills	417.00
Inox India Limited	2 (76) (v) – Shri Devendra Kumar Jain, Shri Pavan Jain and Shri Vivek Jain are Directors and holding more than two percent share capital.	Purchase of Assets & disposable cylinders	2650.00
Gujarat Fluorochemicals Americas LLC, USA	2 (76) (viii) – Subsidiary Company.	Sale of Poly Tetra Fluoro Ethylene	5200.00
Gujarat Fluorochemicals GmbH, Germany	2 (76) (viii) – Subsidiary Company.	Sale of Poly Tetra Fluoro Ethylene	7100.00
Xuancheng HengYuan Chemical Technology Co. Ltd	2 (76) (viii) – Joint Venture Company.	Purchase of Anhydrous Hydro Fluoric Acid	220.00
Inox Leisure Limited	2 (76) (viii) – Subsidiary Company.	Sale of Refrigerant gases R-22	1.00
Devansh Gases Private Limited	2 (76) (iv) – Shri Pavan Jain and Shri Vivek Jain are Director and Member.	Taking the residential premises on lease at New Delhi (Payment of lease rent)	24.00
Inox Leasing and Finance Limited	2 (76) (viii) – Holding Company.	Taking office premises on lease at Mumbai (Payment of lease rent)	68.00
Devansh Trading and Finance Private Limited	2 (76) (iv) – Shri Pavan Jain and Shri Vivek Jain are Director and Member.	Sharing of Delhi office facilities of the Company (Receipt of office facilities charges)	0.13
Siddhapavan Trading and Finance Private Limited	2 (76) (iv) – Shri Pavan Jain and Shri Vivek Jain are Director and Member.	Sharing of Delhi office facilities of the Company (Receipt of office facilities charges)	0.13
Inox Chemicals Private Limited	2 (76) (iv) – Shri Pavan Jain and Shri Vivek Jain are Director and Member.	Sharing of Delhi office facilities of the Company (Receipt of office facilities charges)	0.13
Siddhomal Investment Private Limited	2 (76) (iv) – Shri Pavan Jain and Shri Vivek Jain are Director and Member.	Sharing of Delhi office facilities of the Company (Receipt of office facilities charges)	0.13
Devansh Gases Private Limited	2 (76) (iv) – Shri Pavan Jain and Shri Vivek Jain are Director and Member.	Sharing of Delhi office facilities of the Company (receipt of office facilities charges)	0.13
Rajni Farms Private Limited	2 (76) (iv) – Shri Pavan Jain and Shri Vivek Jain are Director and Member.	Sharing of Delhi office facilities of the Company (Receipt of office facilities charges)	0.13
Shri Dinesh Kumar Sachdeva	2 (76) (i) – Whole-time Director.	Taking on lease residential premises at Vadodara (Payment of lease rent)	1.20

## Gujarat Fluorochemicals Limited

"RESOLVED FURTHER THAT the Board of Directors of the Company be and is hereby authorised to do all such acts, matters and things as may be necessary to give effect to the above resolution."

By Order of the Board of Directors

Noida 29<sup>th</sup> July, 2014 Bhavin Desai Company Secretary

#### Notes :

- 1. A Member entitled to attend the Meeting and vote thereat is entitled to appoint a proxy to attend and vote instead of himself. The proxy need not be a Member. Duly executed proxies must be registered with the Company not later than forty-eight hours before the scheduled time of the Meeting.
- 2. A person can act as a proxy on behalf of members not exceeding fifty (50) and holding in the aggregate not more than 10 percent of the total share capital of the Company. However, a member holding more than 10%, of the total share capital of the Company carrying voting rights may appoint a single person as proxy and such person shall not act as proxy for any other person or member.
- 3. The Statement pursuant to Section 102 of the Companies Act, 2013 in respect of the Special Business as set out above is annexed hereto.
- 4. The Register of Members and the Share Transfer Books of the Company will be closed from 03<sup>rd</sup> September, 2014 to 10<sup>th</sup> September, 2014 (both days inclusive).
- 5. Those Members who have not received interim dividend and / or final dividend for 2007-08 and / or 2008-09 and / or 2009-10 and / or 2010-11 and / or 2011-12 and / or 2012-13 and / or 2013-14 declared and paid by the Company, are requested to write to our Registrar & Share Transfer Agents.
- 6. Appointment / Re-appointment of Directors:

The information required to be provided under clause 49 of the Listing Agreement in respect of Director/s being appointed /re-appointed is given herein below:

Name of the Director	Shri Deepak Asher
Director Identification Number	00035371
Date of appointment on Board	22 <sup>nd</sup> January, 2008
Date of Birth	15 <sup>th</sup> January, 1959
Experience	Shri Deepak Asher, graduated in Commerce and Law, and is a Chartered Accountant and a Cost Accountant by profession. He has been associated with the Inox Group for more than twenty five years now, in different capacities. He is the founder President of the Multiplex Association of India, and was awarded the Theatre World Newsmaker of the Year Award for his contribution to the cinema exhibition industry. He has been responsible for spearheading the Group's diversification into the cinema and CDM businesses, and now its foray into the wind energy business.
Directorship held in other companies	<ol> <li>Gujarat Fluorochemicals Limited</li> <li>Inox Leisure Limited</li> <li>Inox Infrastructure Limited</li> <li>Inox Wind Limited</li> <li>Inox Renewables Limited</li> <li>Inox Renewables (Jaisalmer) Limited</li> <li>Swanston Multiplex Cinemas Private Limited</li> <li>GFL GM (Fluorspar) SA</li> </ol>

Committee Memberships	Gujarat Fluorochemicals Limited• GFL Committee of Directors for Operations• GFL Committee of Directors for Wind Power Projects• Inox Wind Limited Committee for Fund Raising Initiatives• Corporate Social Responsibility Committee• Nomination and Remuneration Committee
	<ul> <li>Inox Leisure Limited</li> <li>Audit Committee</li> <li>Stakeholders Relationship Committee</li> <li>Nomination and Remuneration Committee</li> <li>Corporate Social Responsibility Committee</li> </ul>
	<ul> <li>Inox Wind Limited</li> <li>Audit Committee</li> <li>Stakeholders Relationship Committee</li> <li>Issue Committee</li> <li>IWL Committee of Board of Directors for Operations</li> </ul>
	Inox Infrastructure Limited <ul> <li>Audit Committee</li> </ul>
	<ul> <li>Inox Renewables Limited</li> <li>Audit Committee</li> <li>IRL Committee of Board of Directors for Operations</li> </ul>
	<ul> <li>Inox Renewables (Jaisalmer) Limited</li> <li>Audit Committee</li> <li>IRJL Committee of Board of Directors for Operations</li> </ul>
No of shares held in the Company	0

Name of the Director	Shri Dinesh Kumar Sachdeva
Director Identification Number	00050740
Date of appointment on Board	29 <sup>th</sup> November, 1996
Date of Birth	12 <sup>th</sup> December, 1944
Experience	Shri Dinesh Kumar Sachdeva is B.Tech (Chemical Engineering) from the Indian Institute of Technology, Kharagpur, and has over 42 years of experience in the technical field of various chemical / process plants.
Directorship held in other companies	Nil
Committee Memberships	Nil
No of shares held in the Company	0
Name of the Director	Shri Jitendra Singh Bedi
Director Identification Number	01670022
Date of appointment on Board	31 <sup>st</sup> October, 2006
Date of Birth	13 <sup>th</sup> August, 1953
Experience	Shri Jitendra Singh Bedi is a Chemical Engineer and has over 36 years of experience in the technical field of various chemical / process plants.
Directorship held in other companies	Nil
Committee Memberships	Nil
No of shares held in the Company	0

Name of the Director	Shri Paresh Nanubhai Trivedi	
Director Identification Number	02559529	
Date of appointment on Board	22 <sup>nd</sup> October, 2013	
Date of Birth	22 <sup>nd</sup> November, 1962	
Experience	Shri Paresh Nanubhai Trivedi is a Chemical Engineer with 29 years' experience. He was previously with India's largest petrochemical company and has experience in projects, operations, technology, R&D, SHE.	
Directorship held in other companies	GM Breweries Limited	
Committee Memberships	Nil	
No of shares held in the Company	0	

Name of Director	Shri Shailendra Swarup
Director Identification Number	00167799
Date of appointment on Board	1 <sup>st</sup> January, 1988
Date of Birth	20 <sup>th</sup> November, 1944
Experience	Shri Shailendra Swarup is a law graduate and a Senior Advocate. He is practising in the High Court and Supreme Court of India. He has over 44 years of experience in handling various legal matters. He is also on the Board of several professionally managed companies. Shri Swarup was a Member of the Task Force on Corporate Governance constituted by the Confederation of Indian Industry under the Chairmanship of Shri Rahul Bajaj. He was a member of Consultative Group constituted by the Reserve Bank of India under the Chairmanship of Dr. AS Ganguly.
Directorship held in other companies	<ol> <li>India Thermit Corporation Limited</li> <li>Subros Limited</li> <li>Bengal &amp; Assam Company Limited</li> <li>Eros Energy Private Limited</li> <li>Vis Legis Consult Private Limited</li> <li>Xerox India Enterprises Private Limited</li> <li>Kangaroo Properties Private Limited</li> <li>Dev Valley Devcon Private Limited</li> <li>Inox Infrastructure Limited</li> <li>JK Paper Limited</li> <li>Limited</li> </ol>
Committee Memberships	Gujarat Fluorochemicals Limited         • Audit Committee         Inox Infrastructure Limited         • Audit Committee
No of shares held in the Company	10000 Shares

Name of the Director	Shri Om Prakash Lohia
Director Identification Number	00206807
Date of appointment on Board	31 <sup>st</sup> October, 2006
Date of Birth	26 <sup>th</sup> May, 1949
Experience	Shri Om Prakash Lohia is Chairman and Managing Director of Indo Rama Synthetics (India) Limited. He is a commerce graduate from Kolkata University and after graduation, joined the family textile business, which gave him management exposure in all disciplines of business management. Shri Lohia has been awarded Udyog Ratna award by the Madhya Pradesh Government in 2005.

Directorship held in other companies	<ol> <li>Indo Rama Synthetics (India) Limited</li> <li>Lohia Industries Private Limited</li> <li>Indo Rama Retail Holdings Private Limited</li> <li>Maharashtra Airport Development Company Limited</li> <li>Federation of Indian Chamber of Commerce &amp; Industry</li> <li>Gujarat Fluorochemicals Limited</li> </ol>
Committee Memberships	<ul><li>Gujarat Fluorochemicals Limited</li><li>Nomination and Remuneration Committee</li></ul>
No of shares held in the Company	0

Dr S Rama lyer
00076549
19 <sup>th</sup> December, 2007
19 <sup>th</sup> August, 1931
Dr. S Rama lyer is B E Chemical Engineer and has done his M Tech and Ph. D from Indian Institute of Technology, Mumbai. He is involved with Process Technology, Design Engineering, Project Management and Construction Management of large projects both in India and abroad. He is receipt of Distinguished Alumnus award from Indian Institute of Technology, Mumbai in the year 1996, Achiever of the Year Award from Chemtech Foundation in the year 2003 and Business Leader of the Year Award from Chemtech Foundation in the year 2005.
<ol> <li>Deepak Fertilisers and Petrochemicals Corporation Limited</li> <li>Thirumalai Chemicals Limited</li> <li>L&amp;T Infotech Limited</li> <li>Equirus Capital Private Limited</li> <li>Inox Wind Limited</li> <li>Inox Wind Infrastructure Services Limited</li> <li>Inox Renewables Limited</li> <li>Inox Renewables (Jaisalmer) Limited</li> <li>Gujarat Fluorochemicals Limited</li> </ol>
<ul> <li>Deepak Fertilisers and Petrochemicals Corporation Limited</li> <li>Audit Committee</li> <li>Operations &amp; Project Committee</li> </ul>
<ul> <li>Thirumalai Chemicals Limited</li> <li>Business Review Committee</li> </ul>
<ul> <li>Inox Wind Limited</li> <li>Audit Committee</li> <li>Nomination and Remuneration Committee</li> </ul>
<ul> <li>Inox Wind Infrastructure Services Limited</li> <li>Audit Committee</li> <li>Nomination and Remuneration Committee</li> </ul>
<ul> <li>Inox Renewables Limited</li> <li>Audit Committee</li> <li>Nomination and Remuneration Committee</li> </ul>
<ul> <li>Inox Renewables (Jaisalmer) Limited</li> <li>Audit Committee</li> <li>Nomination and Remuneration Committee</li> </ul>
10000 Shares

Name of the Director	Shri Shanti Prasad Jain
Director Identification Number	00023379
Date of appointment on Board	22 <sup>nd</sup> May, 2009
Date of Birth	1 <sup>st</sup> February, 1940
Experience	Shri Shanti Prasad Jain is a leading Chartered Accountant and practising since 1963. He has specialized in taxation matters of various reputed companies and banks.
Directorship held in other companies	<ol> <li>Inox Wind Limited</li> <li>Inox Wind Infrastructure Services Limited</li> <li>Inox Renewables Limited</li> <li>Inox Renewables (Jaisalmer) Limited</li> <li>Inox Infrastructure Limited</li> <li>Gujarat Fluorochemicals Limited</li> </ol>
Committee Memberships	Gujarat Fluorochemicals Limited• Audit Committee• Corporate Social Responsibility Committee• Nomination and Remuneration Committee
	<ul> <li>Inox Wind Limited</li> <li>Audit Committee</li> <li>Stakeholders Relationship Committee</li> <li>Corporate Social Responsibility Committee</li> <li>Nomination and Remuneration Committee</li> </ul>
	<ul> <li>Inox Wind Infrastructure Services Limited</li> <li>Audit Committee</li> <li>Nomination and Remuneration Committee</li> </ul>
	<ul> <li>Inox Renewables Limited</li> <li>Audit Committee</li> <li>Corporate Social Responsibility Committee</li> <li>Nomination and Remuneration Committee</li> </ul>
	<ul> <li>Inox Renewables (Jaisalmer) Limited</li> <li>Audit Committee</li> <li>Corporate Social Responsibility Committee</li> <li>Nomination and Remuneration Committee</li> </ul>
	Inox Infrastructure Limited <ul> <li>Audit Committee</li> </ul>
No of shares held in the Company	1000

7. In compliance with provisions of Section 101 of the Companies Act, 2013 read with Rule 18 of the Companies (Management and Administration) Rules, 2014, Annual Report for Financial Year 2013- 2014 of your Company has been sent via Electronic Mode (E-mail) to the Members whose E-mail ID was made available to us by the Depositories Participants. We request the Members to register / update their e-mail address with their Depository Participant, in case they have not already registered / updated the same. Members who are holding shares in physical form are requested to get their e-mail addresses registered with the Registrar and Share Transfer Agents.

#### 8. Voting through electronic means

I. In compliance with provisions of Section 108 of the Companies Act, 2013 read with rule 20 of the Companies (Management and Administration) Rules 2014, the Company is pleased to provide e-voting facility to all Members through the e-voting platform of CDSL. In this regard, your demat account/folio number has been enrolled by the Company for your participation in e-voting on the resolutions placed by the company on the e-voting system. Instructions and manner of e-voting process can be downloaded from the link <u>https://www.evotingindia.com</u>. **E-voting is optional**. The e-voting rights of the shareholders/beneficial owners shall be reckoned on the equity shares held by them as on 25<sup>th</sup> July, 2014.

#### The process and instructions for e-voting are as under:

#### In case of members receiving e-mail:

- (i) Log on to the e-voting website <u>www.evotingindia.com</u>
- (ii) Click on "Shareholders" tab.
- (iii) Now Enter your User ID
  - a. For CDSL: 16 digits beneficiary ID,
  - b. For NSDL: 8 Character DP ID followed by 8 Digits Client ID,
  - c. Members holding shares in Physical Form should enter Folio Number registered with the Company.
- (iv) Next enter the Image Verification as displayed and Click on Login.
- (v) If you are holding shares in demat form and had logged on to <u>www.evotingindia.com</u> and voted on an earlier voting of any company, then your existing password is to be used.
- (vi) If you are a first time user follow the steps given below:

	For Members holding shares in Demat Form and Physical Form					
PAN*	Enter your 10 digit alpha-numeric *PAN issued by Income Tax Department (Applicable for both demat shareholders as well as physical shareholders)					
	• Members who have not updated their PAN with the Company/Depository Participant are requested to use the first two letters of their name and the last 8 digits of the demat account/folio number in the PAN Field.					
	• In case the folio number is less than 8 digits enter the applicable number of 0's before the number after the first two characters of the name in CAPITAL letters. Eg. If your name is Ramesh Kumar with folio number 100 then enter RA00000100 in the PAN Field.					
DOB#	Enter the Date of Birth as recorded in your demat account or in the Company records for the said demat account or folio in dd/mm/yyyy format.					
Dividend Bank Details#	Enter the Dividend Bank Details as recorded in your demat account or in the company records for the said demat account or folio.					
	• Please enter the DOB or Dividend Bank Details in order to login. If the details are not recorded with the depository or company please enter <b>the number of shares held by you as on the cut off date i.e. 25<sup>th</sup> July, 2014</b> in the <b>Dividend Bank details field</b> .					

(vii) After entering these details appropriately, click on "SUBMIT" tab.

- (viii) Members holding shares in physical form will then reach directly the Company selection screen. However, members holding shares in demat form will now reach 'Password Creation' menu wherein they are required to mandatorily enter their login password in the new password field. Kindly note that this password is to be also used by the demat holders for voting for resolutions of any other company on which they are eligible to vote, provided that company opts for e-voting through CDSL platform. It is strongly recommended not to share your password with any other person and take utmost care to keep your password confidential.
- (ix) For Members holding shares in physical form, the details can be used only for e-voting on the resolutions contained in this Notice.
- (x) Click on the EVSN for the relevant <Company Name> on which you choose to vote.

- (xi) On the voting page, you will see "RESOLUTION DESCRIPTION" and against the same the option "YES/NO" for voting. Select the option YES or NO as desired. The option YES implies that you assent to the resolution and option NO implies that you dissent to the resolution.
- (xii) Click on the "RESOLUTIONS FILE LINK" if you wish to view the entire resolution details.
- (xiii) After selecting the resolution you have decided to vote on, click on "SUBMIT". A confirmation box will be displayed. If you wish to confirm your vote, click on "OK", else to change your vote, click on "CANCEL" and accordingly modify your vote.
- (xiv) Once you "CONFIRM" your vote on the resolution, you will not be allowed to modify your vote.
- (xv) You can also take out print of the voting done by you by clicking on "Click here to print" option on the Voting page.
- (xvi) If Demat account holder has forgotten the changed password then enter the User ID and the image verification code and click on Forgot Password & enter the details as prompted by the system.
  - Institutional shareholders (i.e. other than Individuals, HUF, NRI etc.) are required to log on to <u>https://</u><u>www.evotingindia.com</u> and register themselves as Corporates.
  - They should submit a scanned copy of the Registration Form bearing the stamp and sign of the entity to <u>helpdesk.evoting@cdslindia.com</u>.
  - After receiving the login details they have to create a user who would be able to link the account(s) which they wish to vote on.
  - The list of accounts should be mailed to <u>helpdesk.evoting@cdslindia.com</u> and on approval of the accounts they would be able to cast their vote.
  - They should upload a scanned copy of the Board Resolution and Power of Attorney (POA) which they have issued in favour of the Custodian, if any, in PDF format in the system for the scrutinizer to verify the same.

#### In case of members receiving the physical copy:

- i. Please follow all steps from sl. no. (i) to sl. no. (xvii) above to cast vote.
- ii. The voting period begins on 03<sup>rd</sup> September, 2014 (9:00 am) and ends on 05<sup>th</sup> September, 2014 (6:00 pm). During this period shareholders' of the Company, holding shares either in physical form or in dematerialized form, as on the cut-off date of 25<sup>th</sup> July, 2014, may cast their vote electronically. The e-voting module shall be disabled by CDSL for voting thereafter.
- iii. In case you have any queries or issues regarding e-voting, you may refer the Frequently Asked Questions ("FAQs") and e-voting manual available at <u>www.evotingindia.com</u> under help section or write an email to <u>helpdesk.evoting@cdslindia.com</u>.
- II. The voting rights of shareholders shall be in proportion to their shares of the paid up equity share capital of the Company as on the cut-off date of 25<sup>th</sup> July, 2014.
- III. A copy of this notice has been placed on the website of the Company and the website of CDSL.
- IV. M/s Samdani Shah and Associates, Practicing Company Secretary (Certificate of Practice Number 2863) has been appointed as the Scrutinizer for conducting the e-voting process in a fair and transparent manner.
- V. The Scrutinizer shall within a period not exceeding three (3) working days from the conclusion of the e-voting period unblock the votes in the presence of at least two (2) witnesses not in the employment of the Company and make a Scrutinizer's Report of the votes cast in favour or against, if any, forthwith to the Director or Company Secretary of the Company.
- VI. The Results declared along with the Scrutinizer's Report shall be placed on the Company's website <u>www.gfl.co.in</u> and on the website of CDSL within two (2) days of passing of the resolutions at the AGM of the Company and communicated to the BSE Limited and National Stock Exchange Limited.



#### **ANNEXURE TO THE NOTICE**

#### Statement pursuant to Section 102 of the Companies Act, 2013

#### Item No. 5 to 8

Shri Shailendra Swarup (DIN: 00167799), Shri Om Prakash Lohia (DIN: 00206807), Dr S Rama Iyer (DIN: 00076549) and Shri Shanti Prasad Jain (DIN: 00023379) are on the Board of the Company as Independent Directors for a period of more than 10 years and hold this position as per the current provisions of the Listing Agreement.

It is proposed to appoint Shri Shailendra Swarup, Shri Om Prakash Lohia, Dr S Rama Iyer and Shri Shanti Prasad Jain as Independent Directors under Section 149 of the Companies Act, 2013 (Act) and Clause 49 of the Listing Agreement to hold office for 5 (five), consecutive years for a term up to 31<sup>st</sup> March, 2019 and they shall not be included in the total number of directors liable to retire by rotation at the Annual General Meeting.

Shri Shailendra Swarup, Shri Om Prakash Lohia, Dr S Rama Iyer and Shri Shanti Prasad Jain are not disqualified from being appointed as Directors in terms of Section 164 of the Act and have given their consent to act as Directors.

The Company has received notices in writing from members along with the deposit of requisite amount under Section 160 of the Act proposing the candidatures of each of Shri Shailendra Swarup, Shri Om Prakash Lohia, Dr S Rama Iyer and Shri Shanti Prasad Jain for the office of Directors of the Company.

The Company has also received declarations from Shri Shailendra Swarup, Shri Om Prakash Lohia, Dr S Rama Iyer and Shri Shanti Prasad Jain that they meet with the criteria of independence as prescribed both under sub-section (6) of Section 149 of the Act and under Clause 49 of the Listing Agreement.

In the opinion of the Board, Shri Shailendra Swarup, Shri Om Prakash Lohia, Dr S Rama Iyer and Shri Shanti Prasad Jain fulfil the conditions for appointment as Independent Directors as specified in the Act and the Listing Agreement. Shri Shailendra Swarup, Shri Om Prakash Lohia, Dr S Rama Iyer and Shri Shanti Prasad Jain are independent of the management.

Brief resume of Shri Shailendra Swarup, Shri Om Prakash Lohia, Dr S Rama Iyer and Shri Shanti Prasad Jain, nature of their experience in specific functional areas and names of companies in which they hold directorships and memberships / chairmanships of Board Committees, shareholding and relationships between directors inter-se as stipulated under Clause 49 of the Listing Agreement with the Stock Exchanges, are provided in the Note no 6 of the Notice.

Copy of the letters for respective appointments of Shri Shailendra Swarup, Shri Om Prakash Lohia, Dr S Rama Iyer and Shri Shanti Prasad Jain as Independent Directors setting out the terms and conditions are available for inspection by members at the Registered Office of the Company.

This Statement may also be regarded as a disclosure under Clause 49 of the Listing Agreement with the Stock Exchanges.

Shri Shailendra Swarup, Shri Om Prakash Lohia, Dr S Rama Iyer and Shri Shanti Prasad Jain are interested in the resolutions set out respectively at Item Nos. 5 to 8 of the Notice with regard to their respective appointments. The relatives of Shri Shailendra Swarup, Shri Om Prakash Lohia, Dr S Rama Iyer and Shri Shanti Prasad Jain may be deemed to be interested in the resolutions set out respectively at Item Nos. 5 to 8 of the Notice, to the extent of their shareholding interest, if any, in the Company.

Save and except the above, none of the other Directors / Key Managerial Personnel of the Company / their relatives are, in any way, concerned or interested, financially or otherwise, in these resolutions.

The directors commend the proposed Resolutions as stated at Item No. 5 to 8 of the Notice be approved.

#### Item No 9

At the Twenty-Sixth Annual General Meeting of the Company, the Members had re-appointed Shri Dinesh Kumar Sachdeva (DIN 00050740) as a Whole-Time Director of the Company for a period of one year from 29<sup>th</sup> November, 2013 to 28<sup>th</sup> November, 2014. It is desirable that the Company should continue to avail his services of Shri Dinesh Kumar Sachedva who has attained age of seventy years considering his valuable services to the Company as a Whole-Time Director of the Company, on the terms as contained in the Resolution.

The Directors commend that the proposed Resolution at Item No. 9 of the Notice be approved.

None of the Directors of the Company is concerned or interested in the proposed Resolution except Shri Dinesh Kumar Sachdeva to the extent of his re-appointment as a Whole-Time Director of the Company.

#### Item No 10

At the Twenty-Sixth Annual General Meeting of the Company, the Members had re-appointed Shri Jitendra Singh Bedi (DIN: 01670022) as a Whole-Time Director of the Company for a period of one year from 1<sup>st</sup> December, 2013 to 30<sup>th</sup> November, 2014. It is desirable that the Company should continue to avail his services as a Whole-Time Director of the Company, on the terms as contained in the Resolution.

The Directors commend that the proposed Resolution at Item No. 10 of the Notice be approved.

None of the Directors of the Company is concerned or interested in the proposed Resolution except Shri Jitendra Singh Bedi to the extent of his re-appointment as a Whole-Time Director of the Company.

#### ltem No 11

At the Meeting of the Board of Directors of the Company held on 22<sup>nd</sup> October, 2013, it had appointed Shri Paresh Nanubhai Trivedi (DIN: 02559529) as an Additional and Whole-Time Director of the Company for a period of one year from 22<sup>nd</sup> October, 2013. However, prior to the completion of the tenure of his office, Shri Paresh Nanubhai Trivedi has resigned as Director and Whole-time Director with effect from 27<sup>th</sup> June, 2014. It is proposed that the Company should ratify his appointment as a Director and Whole-Time Director of the Company, on the terms as contained in the Resolution.

The Directors commend that the proposed Resolution at Item No. 11 of the Notice be approved.

None of the Directors of the Company is concerned or interested in the proposed Resolution.

#### Items No 12 and 13

The Shareholders of the Company had, vide resolution dated 29<sup>th</sup> September, 2007, authorized the Board of Directors of the Company to;

- borrow monies on behalf of the Company (apart from temporary loans obtained or to be obtained from the Company's bankers in the ordinary course of business) in excess of the aggregate of the paid-up share capital of the Company and its free reserves, subject to the total outstanding amount so borrowed not exceeding a sum of Rs. 1,500 crores at any point of time; and
- creation of a mortgage or charge for the said borrowings, as security by way of mortgage/hypothecation on the Company's
  assets in favour of Company's Bankers/Financial Institutions/other investing agencies and trustees for the amounts
  borrowed i.e. upto Rs. 1,500 crores, including interest, charges, etc., payable thereon

under the provisions of Section 293(1) (d) and 293 (1) (a) of the Companies Act, 1956 respectively by way of Ordinary Resolutions.

Under Section 180 of the Companies Act, 2013, ("the Act") the above powers of the Board are required to be exercised only with the consent of the Shareholders by a <u>Special Resolution</u>.

The Ministry of Corporate Affairs ("MCA") has vide its General Circular No. 4/2014 dated March 25, 2014 clarified that the Ordinary Resolutions passed under Sections 293 (1) (a) and 293 (1) (d) of the Companies Act, 1956 would be sufficient compliance of Section 180 of the Act until 11<sup>th</sup> September, 2014.

The approval of the Shareholders for the said borrowings and creation of mortgage or charge for the said borrowing or to sale, lease or otherwise dispose off whole or substantially the whole of undertaking of the Company is therefore now being sought, by way of Special Resolutions, pursuant to Section 180(1)(c) and 180 (1) (a) of the Act, respectively as mentioned in Item Nos. 12 and 13 of the Notice. As per the provisions of Section 110 of the Companies Act, 2013 read with Rule 26 of the Companies (Management and Administration) Rules, 2014, a Special Resolution to be passed under Section 180 (1) (a) of the Act requires to be passed by voting through a Postal Ballot only. Accordingly, the Postal Ballot form is sent with this Notice of Annual General Meeting and e-voting facility is provided to the Shareholders to cast their vote on the Item no 13 of the Notice. All the Shareholders are requested to kindly refer to the instructions given on the Postal Ballot form.

The Directors commend the proposed Resolutions at Item Nos. 12 and 13 of the Notice be approved.

None of the Directors and Key Managerial Personnel of the Company or their respective relatives is concerned or interested in the porposed Resolutions at Item Nos. 12 and 13.



#### Item No 14

In accordance with the provisions of Section 148 of the Comapnies Act, 2013 (Act) read with the Companies (Audit and Auditors) Rules, 2014, the remuneration payable to the Cost Auditors has to be ratified by the shareholders of the Company.

Accordingly, consent of the Members is sought for passing an Ordinary Resolution as set out at Item No. 14 of the Notice for ratification of the remuneration payable to the Cost Auditors for the financial year ending 31<sup>st</sup> March, 2015.

The directors commend the proposed Resolution as stated at Item No 14 of the Notice be approved.

None of the Directors / Key Managerial Personnel of the Company / their relatives are, in any way, concerned or interested, financially or otherwise, in the resolution set out at Item No. 14 of the Notice.

#### Item No 15

Section 197 of the Companies Act, 2013 (Act) permits payment of remuneration to a director who is not in whole time employment of the Company, with the approval of the Shareholders in General Meeting.

Shri Devendra Kumar Jain (DIN: 00029782), Director of your Company, has given valuable guidance to the Company on various aspects of general management, corporate governance and business. It is, therefore, desirable to continue to avail his services for future growth and better prospects of the Company and pay remuneration to him as is permissible under Section 197 of the Companies Act, 2013.

The Directors commend that the proposed resolution as stated at Item No. 15 of the Notice be approved.

None of Directors of the Company are concerned or interested in the proposed Resolution, except Shri Devendra Kumar Jain himself, and Shri Pavan Jain and Shri Vivek Jain, being relatives of Shri Devendra Kumar Jain, to the extent of payment of commission to Shri Devendra Kumar Jain, Director of the Company. The relatives of Shri Devendra Kumar Jain may be deemed to be interested in the resolution to the extent of their shareholding interest, if any, in the Company.

#### Item No 16

Section 188 of the Companies Act, 2013 (Act) states that no company shall enter into transactions with Related Party as defined under Section 2 (76) of the said Act except with the consent of the Board and Shareholders of the Company which are either not (a) in Ordinary Course of Business or (b) on arm's length basis or otherwise. The Company had entered into the transactions with Related Parties as mentioned in item no 16 of the Notice prior to commencement of the Act which are continuing as on date. In view the requirements of the referred Section as also Clause 49 of the Listing Agreement effective from 01<sup>st</sup> October, 2014, the Company is required to obtain approval of the Shareholders in respect of Related Party transactions which are continuing one prior to the commencement of the Act.

The Directors commend that the proposed resolution as stated at Item No. 16 of the Notice be approved.

None of Directors of the Company are concerned or interested in the proposed Resolution, except Shri Devendra Kumar Jain or Shri Pavan Jain or Shri Vivek Jain either for himself through relatives in all the companies mentioned in the resolution and Shri Deepak Asher who is Director of Inox Wind Limited.

By Order of the Board of Directors

Bhavin Desai Company Secretary

Noida 29<sup>th</sup> July, 2014

**Registered Office :** Survey No. 16/3, 26 & 27, Ranjitnagar 389 380 Taluka Ghoghamba, District Panchmahal, Gujarat

### **DIRECTORS' REPORT**

#### To the Members of

#### **GUJARAT FLUOROCHEMICALS LIMITED**

Your Directors take pleasure in presenting to you their Twenty-Seventh Annual Report for the year ended 31st March, 2014.

#### **1. FINANCIAL RESULTS**

Following are the working results for the year 2013-2014:

Continuing Operations	2013-2014	2012-2013
	112497	150416
Net Sales / Income from Operations	113487	150416
Other Operating Income	607	9192
Total Income from Operations	114094	159608
Less: Total Expenses	105287	99019
Profit from operations before other income and	8807	60589
finance cost and exceptional items		
Add: Other Income	6506	5690
	15313	66279
Less: Finance Cost	5528	6895
Profit from ordinary activities after finance cost but before exceptional items	9785	59384
Profit from ordinary activity before Taxation	9785	59384
Provision for Taxation	2243	19594
Profit for the year from Ordinary Activity	7442	39790
Discontinuing Operations		
Profit / (Loss) before Tax	0	65
Tax Expense	0	21
Net Profit / (Loss)	0	44
Net Profit / (Loss) for the year	7442	39834
Profit brought forward form earlier year	722	374
Profit available for appropriations	8164	40208
Appropriations		
Transferred to General Reserves	3000	35000
Interim Dividend	0	1648
Proposed Dividend subject to approval of the Shareholders	3845	2197
Tax on Dividend	653	640
Balance Carried forward to Balance Sheet	666	723
TOTAL	8164	40208

#### (2) MANAGEMENT DISCUSSION AND ANALYSIS REPORT – 2013-14

#### a. PTFE / Chemicals Business

#### Industry structure and developments

Total global PTFE market is around 150000 tpa, of which 60% is granular and 40% is fine powder and aqueous dispersion grades. The market is growing at a CAGR of 3-4% for last several years. However, it had witnessed significant upheaval during last 3-4 years. After having seen a period of shortage and rising prices, the market entered a period of surplus and falling prices. During the financial year the prices remained subdued and demand sluggish, though there have been some signs of recovery towards the end of the year. Going forward, demand is expected to get a boost due to increased usage in architectural and household applications.

In terms of supply, the industry is dominated by two kinds of players – long term, high quality, large players from developed countries, who command around 50% market share, and new players from developing countries who have around 50% market share. There is a distinct shift occurring towards the later.

The Company entered the PTFE business in 2008, and in a short span of time, became a significant player in the global market. The Company is perceived as a high quality PTFE supplier, who works closely with customers to meet their requirements. With the present capacity of about 16,000 tpa, your Company caters to a significant share of the global market, putting it in the bracket of the top 3-4 PTFE suppliers globally. The Company has also introduced in the market various grades of fine powders and aqueous dispersion PTFE. Consistent with its commitment towards the environment, the Company manufactures fine powder and aqueous dispersion PTFE grades manufactured by using environment friendly surfactant technology.

Your company has managed to retain its market share and has added a number of key customers with its relentless marketing efforts. In its efforts to be closer to the customer, your Company has incorporated a subsidiary in Germany, in addition to the subsidiary in the US.

Indian market for PTFE is around 3000 - 3500 tpa, growing at a healthy 7 - 8% per annum. The Company has around 70% market share in India, being the only significant producer in the country. There is an immense latent potential for higher PTFE demand and the Company is working with Indian PTFE processors to develop new products and applications to spur higher growth and demand in the domestic market.

Globally, established players are moving to higher value added polymers, leaving the space in the traditional PTFE markets for players like your Company. The Company also plans to enter the segment of higher value added fluoropolymers and fluoroelastomers in the near future. Due to its continued marketing efforts the Company has been able to increase its market penetration and enlarge its customer base.

The Company enjoys a significant competitive advantage, because of its integrated operations. It is amongst the most integrated players globally, giving it significant cost competiveness amongst other global players. The Company has placed enormous emphasis on high and consistent quality of all PTFE grades matching the best in the business, by continuous operations and process improvements. The Company has adopted marketing strategies to be proximate with customers and provide value added services such as office and warehousing facilities in the US and EU markets, and technical services to drive value for customers. The Company has enlarged its sales field force both in domestic as well as in international market to further increase its market share.

#### **Opportunities and threats**

The key opportunities in the PTFE business include the vast undeveloped potential in the Indian markets that would be converted into market demand by new product and application development, and the market gaps created by established players moving to higher value added polymers. There also exists the potential to work with reputed global players of PTFE based components to expand the PTFE market in India. Your company also sees major opportunities in US, Latin America and Far East to boost its sales and global market share. The Company has accordingly deployed sales personnel in these markets to achieve this goal.

Some of the significant threats include further capacity expansions in China, and the impact of such expansion on PTFE prices.

#### Segment-wise product-wise performance

Caustic Soda accounts for around 25% of the Company's sales in value terms. Caustic soda sales, though increased by 8% in volume terms compared to last year, dropped by around 4% in value terms, largely due to lower price realisations.

Chloromethanes account for around 19% of the Company's sales in value terms. Chloromethane sales has increased by around 15% in value terms, due to higher price realisations despite remaining the same in volume terms.

PTFE accounts for around 38% of the Company's sales in value terms. PTFE sales recorded increase by 34% in volume terms and 12% in value terms.

Around 24% of the Company's PTFE sales last financial year came from the domestic market and more than 76% of PTFE sales came from the export markets, in value terms. The Company witnessed a 21% fall in its PTFE exports in value terms.

A bulk of the Company's PTFE sales, more than 78%, comes from granular PTFE (including modified granular) with dispersion PTFE accounting for 18%, and APTFE for around 4% Granular PTFE sales increased by around 9%.

#### Outlook

The demand sluggishness and consequently subdued prices witnessed in the previous year spilled over in this year too. However, the US economy in particular, fuelled by shale gas discovery, is expected to do well in the coming year. This is expected to boost the global economy. Therefore, the Company expects the growth momentum in PTFE sales to pick up during this coming financial year.

With the introduction of fine powder and aqueous dispersion grades of PTFE in the product mix and growth in the modified and compounding businesses, the Company expects value addition in the PTFE business to increase further.

The Company is, in addition to being the largest PTFE producer in the country, also the largest producer of chloromethanes, and a significant player in the caustic soda business in India.

The Company is also seriously considering other products in the fluoropolymer, fluoroelastomers and speciality fluorochemicals segments, and would take investment decisions in these areas shortly, after a complete evaluation of the market, technologies and economics. This would provide an avenue of growth in the near future.

The Company has launched several profit improvement, cost reduction and energy saving projects some of which have already started yielding good results. During the forthcoming financial year there will be significant contribution on revenues and profitability from these projects.

#### **Risk and concerns**

As indicated in the "threats" section, the key risk includes increased competition and impact on pricing, due to any additional capacities set up by Chinese manufacturers.

However, the Company remains confident of being able to maintain a healthy return on investment due to the cost competiveness arising out of its integrated operations and its increased efforts in the market to retain and expand customers and enhance market share.

#### b. Wind Energy Business

The Company has floated two subsidiaries to pursue its wind energy business - Inox Wind Limited and Inox Renewables Limited. Inox Wind Limited manufactures state-of-the-art wind turbine generators, rotor blades and tubular towers, at its two manufacturing plants, one in Himachal Pradesh and one in Gujarat, with technology sourced from a leading European wind turbine technology developer. Inox Renewables Limited owns and operates wind farms.

Inox Wind Limited is one of India's leading wind power solutions providers. It manufactures wind turbine generators, and provides turnkey solutions by supplying WTGs and their components. Inox Wind Limited also, through its 100% subsidiary Inox Wind Infrastructure Services Limited, offers a variety of services including wind resource assessment, site acquisition, project development, erection and commissioning, and also long term operations and maintenance of wind power projects. During the financial year ended March 2014, Inox Wind Limited has emerged as one of the largest wind power solutions provider in the country.

Inox Renewables Limited, and its 100% subsidiary Inox Renewables (Jaisalmer) Limited, own and operate wind farms. By March 2014, Inox Renewables Limited with its subsidiary operates around 213.1 MW on wind capacity, making it one of the large wind IPPs in the country today.

The regulatory development in this business remains favourable, with various incentives like higher feed-in tariffs, generation based incentives, mandatory Renewable Purchase Obligations (RPOs) on distribution companies, and Renewable Energy Certificates (RECs) all adding to the revenue streams a wind energy producer can avail to improve the viability of investments in wind farms. With access to a significant pool of viable land banks, and access to efficient wind turbines, the Company's subsidiaries are well-poised to mark a significant presence in this business.

#### Discussion on financial performance with respect to operational performance

The financial performance of your Company continues to remain strong, and is expected to show an improvement in the coming years, with the higher production levels at the chemical complex at Dahej and the commencement of revenues from the Wind Energy business through its subsidiaries.



#### (3) **RESPONSIBILITY STATEMENT**

Your Directors would like to confirm that

- I. in the preparation of the Annual Accounts, the applicable Accounting Standards have been followed;
- II. the Directors have selected such Accounting Policies and applied them consistently and made judgements and estimates that are reasonable and prudent so as to give a true and fair view of the state of affairs of the Company at the end of the Financial Year and of the Profit or Loss of the Company for that period;
- III. the Directors have taken proper and sufficient care for the maintenance of adequate accounting records in accordance with the provisions of the Companies Act, 1956 for safeguarding the assets of the Company and for preventing and detecting fraud and other irregularities;
- IV. the Directors have prepared the Annual Accounts on a going concern basis.

#### 4. **DIVIDEND**

Your Directors have recommended dividend of Rs 3.50 per share (350%) subject to approval of the Members. The total dividend pay-out (including dividend distribution tax on dividend pay-out) for the year will be Rs 4498 lacs.

#### 5. **DIRECTORS**

Shri Deepak Asher (DIN: 00035371) retires by rotation and being eligible, offer himself for re-appointment.

Shri Shailendra Swarup (DIN: 00167799), Shri Om Prakash Lohia (DIN: 00206807), Dr. S Rama Iyer (DIN: 00076549) and Shri Shanti Prasad Jain (DIN: 00023379), Independent Directors of the Company were appointed as Independent Directors of the Company by the Board of Directors at its meeting held on 29<sup>th</sup> May, 2014 for a period of five consecutive years with effect from 1<sup>st</sup> April, 2014 subject to approval of Members at the ensuing Annual General Meeting.

The Board of Directors has re-appointed Shri Dinesh Kumar Sachdeva (DIN 00050740) and Shri Jitendra Singh Bedi (DIN: 01670022) as Whole-time Director /s of the Company for a period of one year subject to the approval of Members at the ensuing Annual General Meeting. Shri Paresh Trivedi who was appointed by the Board of Directors as an Additional and Whole-time Director at its meeting held on 22<sup>nd</sup> October, 2013 had resigned as Director and Whole-time Director with effect from 27<sup>th</sup> June, 2014. The appointment of Shri Paresh Trivedi and payment of remuneration to him during the said period is placed for approval of Members.

Necessary resolutions in respect of Directors seeking appointment / re-appointment and their brief resume pursuant to Clause 49 of the Listing Agreement are provided in the Notice of the Annual General Meeting forming part of this Annual Report.

#### 6. SUBSIDIARIES

In accordance with the General Circular issued by the Ministry of Corporate Affairs, Government of India, the Balance Sheet, Statement of Profit and Loss and other documents of the subsidiary companies are not being attached with the Balance Sheet of the Company. However, the financial information of the subsidiary companies is disclosed in the Annual Report in compliance with the said circular. The Company will provide a copy of separate annual accounts in respect of each of its subsidiary to any shareholder of the Company who asks for it and the said annual accounts will also be kept open for inspection at the Registered Office of the Company and that of the respective subsidiary companies.

#### 7. AUDITORS' REPORT

The notes forming part of the accounts are self-explanatory and do not call for any further clarifications under Section 217(3) of the Companies Act, 1956.

#### 8. AUDITORS

Members are requested to appoint Auditors for the current year and to fix, or authorise the Board to fix, their remuneration. The Auditors, M/s. Patankar & Associates, retire and offer themselves for re-appointment. A certificate has been received from them that their appointment, if made, will be in compliance with the provisions of the Companies Act, 2013.

#### 9. CORPORATE GOVERNANCE

Pursuant to Clause 49 of the Listing Agreements with the Stock Exchanges, a Management Discussion and Analysis, Corporate Governance Report and Auditors' Certificate regarding compliance of conditions of Corporate Governance are made a part of the Annual Report.

In compliance with the requirements of Clause 49(V), a certificate from the Managing Director and Director and Group Head (Corporate Finance) of the Company, who are responsible for the finance function, was placed before the Board.

All the Board Members and Senior Management Personnel of the Company had affirmed compliance with the Code of Conduct for Board and Senior Management Personnel. A declaration to this effect duly signed by the Managing Director is enclosed as a part of the Corporate Governance Report.

#### 10. CONSERVATION OF ENERGY, TECHNOLOGY ABSORPTION AND FOREIGN EXCHANGE EARNINGS AND OUTGO

Information pursuant to Section 217(1) (e) of the Companies Act, 1956, read with the Companies (Disclosure of Particulars in the Report of Board of Directors) Rules, 1988, relating to the matters contained therein is given by way of an Annexure to this Report.

#### **11. PARTICULARS OF EMPLOYEES**

In accordance with the provisions of Section 217 (2A) of the Companies Act, 1956 and the rules framed there under, the names and other particulars are set out in the Annexure to the Directors' Report. In terms of the provisions of Section 219(1) (b) (iv) of the Companies Act, 1956, the Directors' Report is being sent to all the Shareholders of the Company excluding the aforesaid annexure. The annexure is available for inspection at the Registered Office of the Company. Any Shareholder interested in obtaining a copy of the said annexure may write to the Company Secretary at the Registered Office of the Company.

#### **12. SUSTAINABLE DEVELOPMENT ACTIVITIES**

The Company undertakes sustainable development work as part of its ongoing efforts to improve the quality of life of the people in the areas surrounding its plant. Your company has spent around Rs 41.74 lakhs in the last financial year on these initiatives. Diligent and sincere efforts in this direction have had a positive and lasting impact on the neighbouring community. During the year, the Company has had its Corporate Social Responsibility initiatives certified by Ernst and Young.

#### **13. SAFETY, HEALTH AND ENVIRONMENT**

Safety, health and environment have been of prime concern to the Company and necessary efforts were made in this direction in line with the safety, health and environment policy laid down by the Company. The Company has achieved certification of ISO: 14001:2004 (Environment Management System) and ISO 18001:2007 (Occupational Health and Safety Management System) for its Ranjitnagar and Dahej Plant. Health of employees is being regularly monitored and environment has been maintained as per statutory requirements.

#### 14. INSURANCE

The Company's property and assets have been adequately insured.

#### **15. ACKNOWLEDGEMENT**

Your Directors express their gratitude to all other external agencies for the assistance, co-operation and guidance received. Your Directors place on record their deep sense of appreciation for the dedicated services rendered by the workforce of the Company.

## 16. INFORMATION UNDER THE SEXUAL HARASSMENT OF WOMEN AT WORKPLACE (PREVENTION, PROHIBITION AND REDRESSAL) ACT, 2013

In compliance with the provisions of The Sexual Harassment of Women at Workplace (Prevention, Prohibition and Redressal) Act, 2013, your Company has formed a Committee to look into such cases.

During the period under review, no case was filed with the Committee.

By Order of the Board of Directors

Devendra Kumar Jain Director Managing Director

Noida 29<sup>th</sup> July, 2014



### ANNEXURE

#### To The Directors' Report

Information as required under Section 217(1) (e) read with Companies (Disclosure of Particulars in the Report of Board of Directors) Rules, 1988

#### (A) CONSERVATION OF ENERGY

(a) Energy conservation measures taken

#### **Ranjitnagar Plant:**

- Process optimisation of both HF and HCFC plant resulting in significant reduction in Natural Gas and Power consumption. This is achieved without any investment.
- Replacement of old Chillers in Chilled water system resulted in 2% power reduction in Chilling system.

#### Dahej Plant:

- DC power in CA Plant reduced by 25 KWH by efficient operation against Budget for the financial year 2013-14 (Average Power) i.e. 2845 KWH.
- AC power in CA Plant reduced by 30 units due to increased production and consistent membrane efficiency. AC power reduced from 2576 KWH/MT to 2525 KWH/MT against budget for the financial year 2013-14.
- CA plant Auxiliary power reduced from 295 to 285 KWH/MT.
- Steam consumption norm reduced in CMS plant from 2.35 to 2.30 MT.
- TFE Plant NG consumption reduced from 16.5 to 15.5 MMBTU/MT.
- Water pumping energy reduced in TFE-I & II cooling tower by 5040 KWH/Day.
- Two chillers (-35) and (-15), both operated at (-35) to save 4385 KWH/Day in TFE-II utilities.
- Pumping energy for chilled brine reduced by 2160 KWH/Day in TFE Plant utilities.
- Out of 4, 3 DI water generation plants operated in PTFE and saved 2200 KWH/Day.
- Daily steam consumption reduction by 2 TPD at SPTFE.
- Steam consumption reduced in DPTFE from 18.5 to 16 TPD.
- 4000 units/day saved by stopping one CT in Power Plant.
- ID/FD fan power saving of 1500 KWH/Day achieved by increasing boiler bed height.
- Condensate recovery improved by power plant from 65% to 80%.
- STG-2 power generation increased, post wet steam washing by 12000 KWH/Day.
- Filter water pumping energy reduction by 720 KWH/Day.
- 289 KWH/Day saved by implementation of temperature and humidity based control mechanism for AHU's at DPTFE.

## (b) Additional investments and proposals, if any, being implemented for reduction of consumption of energy

#### **Ranjitnagar Plant:**

1. Upgrading Cross flow cooling towers for HCFC plant to Counter Current Cooling Tower with high efficiency fills and drift eliminator will result in better cooling efficiency thus saving in refrigeration system power consumption.

#### **Dahej Plant:**

- 1. Study and evolution started for next generation fluoropolymer products.
  - a. PFA
  - b. FEP
  - c. Other Fluorochemicals
- 2. Stabilization of Aqueous PTFE in domestic market.
- 3. Development of PTFE micro powder grade for grease and lubricant application.
- 4. To develop market and application of modified PTFE in domestic market.
- 5. Technical support to domestic customers for increasing applications in areas well proven in developed countries.
- (c) Impact of measures at (a) and (b) above for reduction of energy consumption and consequent impact on the cost of production of goods at Dahej;
  - (1) The impact of the measures indicated in (a) and (b) above are expected to be favourable i.e., reduced energy and resource consumption and its consequential effect on cost of production.

			Consumption per unit of production	Current Year	Previous Year
			Dahej Plant		
•			Power and Fuel Consumption		
	1		Electricity		
		Α	Purchased		
			Units (in lacs)	2778	2096
			Total Amount (Rs in lacs)	15589	12654
			Rate/Unit (Rs.)	6	6
		В	Own Generation		
			Units (in lacs)	2201	2727
			Total Amount (Rs in lacs)	9625	16078
			Rate/Unit (Rs.)	4	6
	2		Coal		
			Quantity (MT)	150332	138333
			Total amount (Rs in lacs)	6197	5719
			Average Rate (Rs)	4122	4134
	3		Furnace Oil		
			Quantity (k. ltrs.)	81	74
			Total Amount (Rs. in lacs)	40	33
			Average Rate (Rs.)	49	44
	4		RLNG SCM		
			Quantity (scm)	210	422
			Total Amount (Rs. in lacs)	5918	8310
			Average Rate (Rs.)	28	20
			Consumption per unit of production		
			Ranjitnagar (Fluorochemicals) Plant		
	1		Electricity KWH/MT	761	740
	2		Fuel Oil LTR/MT	2	2
	3		RLNG SCM/MT	267	280
	4		Coal	0	0
	5		Others	0	0
			Dahej (Chloroalkalies)		
	1		Electricity KWH/MT	1460	2015
	2		Fuel Oil LTR/MT	0.01	0.07
	3		RLNG SCM/MT	36	141
	4		Coal Qty MT/Coal Power unit lacs	193	217
	5		Others	0	0

#### (d) Total energy consumption and energy consumption per unit of production as per Form A;

## Gujarat Fluorochemicals Limited

#### (B) TECHNOLOGY ABSORPTION

(e) efforts made in technology absorption as per Form B ;

#### **Ranjitnagar Plant :**

#### **Research and Development**

- (1) Specific Area in which R &D carried out :
  - i. Development of TFE based process & non-TFE based process for the manufacturing of EDFA, a valuable intermediate for Agro and Pharma Industries.
  - ii. Development of commercially viable process for manufacture of 2-Bromo heptafluoropropane and RfA, key intermediates for Agro-industries.
  - iii. Development of process for manufacture of DHA, an intermediate in Agro-industries.
  - iv. Development of process for manufacture of EDFAA, an Agro-intermediate.
  - v. Development of process for the manufacture of DFMSC.
  - vi. Development of process for the manufacture of Difluoro acetone.

#### (2) Benefits derived as a result of the above R & D :

- i. Process for manufacture of EDFA by non-TFE route has been established. The commercial production has been started and the first 25 MT consignment will be supplied to BASF by mid-August.
- ii. Process for manufacture of 2-Bromoheptafluoro propane has been established. Commercial production will be started soon and the first 2 MT consignment will be supplied to PI Industries by mid-August. From September onwards it will be continuous supply of 15 MT/ month to PI Industries.
- iii. Process for the manufacture of EDFA by TFE route has been established.
- iv. Process for the manufacture of DHA has been established.
- v. Process for the manufacture of RfA has been established.
- vi. Process for the manufacture of DFMSC has been established.
- vii. Process for the manufacture of Difluoro acetone has been established.

#### (3) Future Plan of Action :

- i. Development of process for manufacture of Pyrazole derivative for PI industries.
- ii. Development of process for manufacture of Trifluoro acetyl chloride for LONZA.
- iii. Development of process for manufacture of 2-bromo-5-fluoro benzotrifluoride for BASF.
- iv. Development of process for manufacture of 3,5-difluoro aniline for BASF.
- v. Commercial Production of DHA as per requirement from Syngenta.
- vi. Commercial production of EDFAA as per requirement of PI Industries.

#### Dahej Plant :

#### **Research and Development**

R&D Centre at Dahej is recognized by DSIR (Department of Scientific and Industrial Research) for Research activities

- (1) Specific areas in which R & D carried out:
  - i. Development of PTFE Semi free flow moulding grade for Iso-static and large dimension sheets moulding.
  - ii. Development of Aqueous PTFE dispersion grades for Metal coating and Glass fabric coating.
  - iii. Development of high wear resistance PTFE filled grade for hydraulic sealing applications.

- iv. Development of special PTFE moulding grade for porous PTFE articles for Automobile and Optical application.
- v. Development of suspension and emulsion PTFE based micro-powder grades for various applications like plastic additives, coating additives, ink additives.
- vi. Development of modified PTFE fine powder grades for transparent tube application in automobile and semiconductor industry.

#### (2) Benefits derived as a result of the above R & D

- i. Product approval at various global OEMs like chemical, electrical and automotive industries to cater their requirement.
- ii. PTFE micropowder product approvals in Plastic blends, Anti corrosive coatings and Inks & food grade applications.
- iii. Technical support to marketing team in development of new applications and product approval in critical applications.
- iv. Customer satisfaction through better product and services as a part of the Company's policy to grow along with the company's valued customers.

#### (3) Future plan of action:

- i. Speciality fluoropolymer FKM, shall be commissioned in this year. The special rubber product has high end application in automotive and various industries for non corrosive and high resilient properties.
- ii. All dispersion grades of Dispersion PTFE shall be converted to non PFOA surfactants. Thus the product will enter into all application grades in the international market by fulfilling safety & health regulation.
- iii. To reduce the carbon footprint a CO2 plant to be added to capture the vented CO2 and make dry ice and liquid CO2 for utilization in food preservation and carbonated beverages.

#### (C) HEALTH, SAFETY & ENVIRONMENT

#### **Ranjitnagar Plant :**

- 1. 16\*2=32 m3 per day Sewage Treatment Plants commissioned.
- 2. Medical tests for all employees reviewed and implemented depending on risk assessment.

#### Dahej Plant :

- 1. Recruitment of 2 Nos MBBS doctors with CIH at the OHC for round the clock coverage.
- 2. Introduction of weekly visits of a Dietician to inculcate healthy eating habits in our employees, train the canteen staff on further improving hygiene and guide them on preparation of healthy food.
- 3. TMT introduced for employees aged 45 yrs and above
- 4. New, efficient & easy to understand Work Permit System (with pictures of PPE) introduced at site.
- 5. Liquid chlorine storage at site reduced substantially. Chlorine bullets safety further enhanced by erection of a triple barrier cross link fence in front.
- 6. Monthly interaction with neighbouring companies and sharing relevant HSE information for better understanding of hazards across the companies.
- 7. Safety trainings started in Night shift also to cover all employees
- 8. All the three statutory parameters (COD, pH & Flow) for treated effluent discharge, have been connected to the GPCB XGN thus providing continuous readings of these parameters to GPCB.
- 9. As an eco-friendly initiative, bricks manufacturing using flyash & brine sludge started on trial basis.
- 10. 150 TPD Sewage treatment plant (STP) commissioned.

#### Technology absorption, adaptation and innovation:

1. Efforts, in brief, made towards technology absorption, adaptation and innovation

#### **Ranjitnagar Plant:**

- i. Indigenous technology developed for the non-TFE based manufacture of EDFA has been successfully commercialized.
- ii. Process for the manufacture of EDFAA has been successfully commercialized.
- iii. Patent application filing is under progress for non-TFE based process for manufacture of EDFA.
- iv. Patent application has been filed for TFE based process for the manufacture of EDFA.
- v. Patent application filing is under progress for process for the manufacture of RfA.

#### **Dahej Plant:**

During the year, following technologies were absorbed successfully for process improvement / new product development

- i. During the current year, technology absorption completed in various modified & non modified grades of dispersion PTFE for application in low & high reduction ratios of extrusion.
- ii. Market build up took place in cable & wire application in automotive and aerospace where high end dispersion PTFE has established its properties.
- iii. Aq dispersed PTFE has successfully established in metal coating & impregnated application in the domestic & international market and certified for Non PFOA based safety regulation.
- iv. Technology of surfactant recovery from the spent resin has been absorbed by in house R&D experiments. First process trial in commercial grade started in plant. This will enable recycling of costly surfactant and save huge cost.
- v. Modified grade granular PTFE has been developed and accepted for high end application by processor for thin skive sheet & liner application.
- vi. Low particle size & high BD free flow grade granular PTFE launched into the European market for Iso-static moulding application.

#### 2. Benefits derived as a result of the above efforts.

- i. Improvements in operational efficiency.
- ii. Cost reduction in all operation steps
- iii. Product quality improvement and sustenance
- iv. People development by training, awareness and interactions
- v. Clean environment and zero accidents

#### (D) FOREIGN EXCHANGE EARNINGS AND OUTGO

Foreign exchange used

- Refer to Note No. 41 of Annual Accounts
- Foreign exchange earned Refer to Note No. 42 of Annual Accounts

By Order of the Board of Directors

Noida 29<sup>th</sup> July, 2014

(f)

Devendra Kumar Jain Director Vivek Jain Managing Director

### **CORPORATE GOVERNANCE REPORT**

In compliance with Clause 49 of the Listing Agreement with Stock Exchanges, the Company is pleased to submit this report on the matters mentioned in the said clause and the practices followed by the Company in this regard.

#### 1 **Company's philosophy on Code of Governance**

Corporate Governance is the system by which companies are directed and controlled by the management in the best interest of the shareholders and others ensuing greater transparency and better and timely financial reporting. Corporate Governance therefore generates long term economic value for its shareholders.

Gujarat Fluorochemicals Limited believes that the implementation of Corporate Governance principles generates public confidence in the corporate system. With this belief, the Company has initiated significant measures for compliance with corporate governance.

#### 2. **Board of Directors**

The Board of Directors consists of eleven Directors of which one is Managing Director and three are Whole-Time Directors. There are seven Non-executive Directors. The composition of the Board of Directors, with reference to the number of Executive and Non-Executive Directors, meets the requirements of Clause 49 of the Listing Agreement with the Stock Exchanges.

During the year, 2013-2014, the Board met four times on following dates, namely, 30th May, 2013, 14th August, 2013, 22nd October, 2013 and 14<sup>th</sup> February, 2014.

The following table gives details of the Board of Directors, details of attendance of Directors of Board Meetings, at the Annual General Meeting, number of other directorship (including the Company) and memberships held by Directors in the Board / Committees of various Companies:

Name	Category	Attend Particu		Number of other directorship / Committee Membership / Chairmanship*		
		Board Meeting	Last AGM	Other Directorship	Committee Membership	Committee Chairmanship
Shri Devendra Kumar Jain	Non-Independent Director	4	No	12	5	4
Shri Shailendra Swarup	IndependentDirector	4	No	11	2	-
Shri Vivek Jain	Managing Director	4	No	18	10	-
Shri Dinesh Kumar Sachdeva	Whole-time Director	-	Yes	-	-	-
Shri Pavan Jain	Non-Independent Director	-	No	17	7	6
Shri Om Prakash Lohia	Independent Director	2	No	6	1	-
Shri Jitendra Singh Bedi	Whole-time Director	1	No	-	-	-
Dr S Rama lyer	Independent Director	3	No	9	11	-
Shri Deepak Asher	Non-Independent Director	4	Yes	8	14	4
Shri Shanti Prasad Jain	Independent Director	4	No	6	3	13
Shri Paresh Nanubhai Trivedi**	Whole-Time Director	1	No	1	0	-

(\*) Committee membership includes member of Audit, Share Transfer, Share Transfer & Investor Grievance and committee chairmanship includes chairman of Audit committee and Share Transfer & Investor Grievance committee. (\*\*) Ceased to be a Director and Whole-time Director with effect from 27<sup>th</sup> June, 2014.

#### 3. Audit Committee

The composition of Audit Committee and the details of the Meetings attended by the Directors are given below:

Name	Category	Attendance					
		30th May, 2013	14th August, 2013	22nd October, 2013	14th February, 2014		
Shri Devendra Kumar Jain	Director	Yes	Yes	Yes	Yes		
Shri Shailendra Swarup	Director	Yes	Yes	Yes	Yes		
Shri Shanti Prasad Jain	Chairman	Yes	Yes	Yes	Yes		

The Company Secretary acts as the Secretary to the Audit Committee. The terms of reference and powers of the Audit Committee are in accordance with the Clause 49 of the Listing Agreement. The Chairman of Audit Committee was unable to attend last Annual General Meeting due to unavoidable circumstances.

#### 4. Directors Remuneration

The Board of Directors approves the remuneration of Directors before it is placed to the Shareholders for their approval. The remuneration payable to the Managing Director, Whole-time Directors and commission to Shri Devendra Kumar Jain was approved by the Board of Directors. The Remuneration Committee being optional is not formed so far. The following are the details of remuneration drawn by Directors:

Name of Director	Relationship With other Directors	Business Relationship with the Company, if any	All elements of Remuneration pack i.e. salary, benefits, bonuses, pension, e	Service Contracts, NoticePeriod, Severance Fee	
Shri Vivek Jain	Relative of Shri Devendra Kumar Jain and Shri Pavan Jain	Managing Director	ParticularsSalary & Allowances :Perquisites :Contribution To PF :Commission :Total :	Rs.in Lacs 37.50 48.77 4.50 387.68 478.45	Service Contract 01.01.2013 to 31.12.2017
Shri Dinesh Kumar Sachdeva	None	Whole-Time Director	ParticularsSalary:Allowances:Perquisites:Contribution To PF:Total:	Rs.in Lacs 16.02 17.82 1.20 1.92 36.96	Service Contract 29.11.2012 to 28.11.2013 29.11.2013 to 28.11.2014
Shri Jitendra Singh Bedi	None	Whole-Time Director	Particulars Salary : Allowances : Perquisites : Contribution To PF : Total :	Rs.in Lacs 19.91 39.69 0.00 2.39 61.99	Service Contract 01.12.2012 to 30.11.2013 01.12.2013 to 30.11.2014
Shri Paresh Nanubhai Trivedi	None	Whole-Time Director	Particulars Salary : Allowances : Perquisites : Contribution To PF : Total :	Rs.in Lacs 10.65 11.21 2.50 1.27 25.63	Service Contract 22.10.2013 to 27.06.2014
Shri Devendra Kumar Jain	Relative of Shri Pavan Jain and Shri Vivek Jain	Director	Particulars Commission :	Rs.in Lacs 96.92	

#### Remuneration paid during 2013-2014

The following are the details of sitting fees paid to the Directors for attending the Board / Committee Meetings:

Name of the Director	Total Rupees
Shri Devendra Kumar Jain	1,60,000
Shri Shailendra Swarup	1,60,000
Dr S Rama lyer	60,000
Shri Deepak Asher	80,000
Shri Shanti Prasad Jain	1,60,000

#### 5. Shareholders and Investors Grievance Committee

The Committee comprises of three members viz Shri Devendra Kumar Jain, Director, Shri Pavan Jain, Director and Shri Vivek Jain, Managing Director of the Company. The Committee approves the share transfers and issue of duplicate share certificates after the same are processed and approved by the Company's Registrar and Share Transfer Agent viz Link Intime India Private Limited. Shri Bhavin Desai, Company Secretary is Compliance Officer of the Company. During the year the company has received 19 complaints which were replied / resolved to the satisfaction of the shareholders and no requests for transfer were pending for approval as on 31<sup>st</sup> March, 2014.

The following table gives details of Directors / attendance of Directors of Share transfer and Investor Grievance Committee Meeting:

Name	Category	Attendance
Shri Devendra Kumar Jain	Director	7
Shri Vivek Jain	Managing Director	7
Shri Pavan Jain	Director	0

#### 6. General Body Meetings

The last three Annual General Meetings of the Company were held as under:

Year	Location	Date	Time
2010-2011	Survey No.16/3, 26 & 27, Ranjitnagar – 389 380 Taluka Ghoghamba, Dist. Panchmahal, Gujarat	15.07.2011	03.30 pm
2011-2012	Same as above	27.07.2012	03.30 pm
2012-2013	Same as above	23.08.2013	03.30 pm

#### Note

No special resolution was passed at the last Annual General Meeting held on 23<sup>rd</sup> August, 2013.

The Ordinary Resolution in respect of transfer, by way of slump sale, of wind energy business of the Company, to Inox Renewables Limited, a subsidiary of the Company, was passed on 15<sup>th</sup> March, 2011 by sending Postal Ballot Notice to the Shareholders of the Company who have conveyed their assent to the said resolution.

One special resolution at Item No. 13 of the Notice of Annual General Meeting is proposed to be passed by way of a Postal Ballot at the ensuing Annual General Meeting of the Company. Details of Postal Ballot as required under the Listing Agreement are given in the Notice of Annual General Meeting.

#### 7. Disclosures

#### (a) Disclosures on materially significant related party transactions

There are no related party transactions made by the Company with its Promoters, Directors or management, their subsidiaries or relatives etc. that may have potential conflict with interests of the Company at large. The register of contracts containing the transactions in which Directors are interested is placed before the Board for its approval.

Transactions with the related parties are disclosed in the Note No 50 in the Annual Report.

(b) Details of non-compliance by the Company, penalties, strictures imposed on the Company by the Stock Exchange or SEBI or any other authority on any matter related to capital markets during last three years.

There were no instances of non-compliance of any matter related to capital markets during last three years.

#### 8. Means of communication

- (a) The Company has published its quarterly results in Financial Express and Vadodara Samachar.
- (b) The Management discussion and analysis form part of the Annual Report, which is posted to the shareholders of the Company.

#### 9. General Shareholder information

9.1	Annual General Meeting	:	Wednesday, 10 <sup>th</sup> September, 2014
9.2	Financial Year	:	April to March
9.3	Book Closure Date	:	3 <sup>rd</sup> September, 2014 to 10 <sup>th</sup> September, 2014
9.4	Dividend Payment Date	:	On or before 25 <sup>th</sup> September, 2014
9.5	Listing of Equity Shares	:	National Stock Exchange of India Limited, Exchange Plaza, Bandra – Kurla Complex, Bandra (E), Mumbai 400 051
			BSE Limited, Phiroze Jeejeebhoy Towers, Dalal Street, Mumbai 400 001
			The Caluctta Stock Exchange Association Limited, 7, Lyons Range, Kolkata 700 001
			(The Company's application for voluntarily delisting of its equity shares with The Calcutta Stock Exchange Association
			Limited is pending with the stock exchange since 2004).
9.6	Stock Code		
	BSE Limited	:	500173
	National Stock Exchange of India Limited (symbol)	:	GUJFLUORO
	Demat ISIN Number in NSDL and CDSL	:	INE538A01037

#### 9.7 Market Price data

		Bombay Stock Exchange (BSE) (in Rs.)				itional Stock Rs.)	Exchange (l	NSE)
	Monthly low price	Monthly high price	Quantity in Nos.	Value in Rs. in lacs	Monthly low price	Monthly high price	Quantity in Nos.	Value Rs. in lacs
April, 2013	286.00	306.55	115074	478.76	274.30	306.00	533387	1583.90
May, 2013	276.00	301.10	91614	379.59	275.00	302.30	454367	1300.87
June, 2013	250.10	299.90	165508	1015.19	251.25	296.90	1418280	3916.37
July, 2013	245.20	288.10	60963	250.88	244.95	289.65	511431	1389.53
August, 2013	190.00	256.00	260689	682.76	189.05	255.00	1209899	2672.90
September, 2013	220.00	261.60	64285	251.39	218.10	261.00	697735	1717.20
October, 2013	217.00	262.40	577818	1529.03	228.40	262.00	776628	1894.13
November, 2013	232.10	261.00	60614	213.43	227.60	258.45	302950	740.79
December, 2013	225.10	251.30	221740	618.06	225.00	251.95	655036	1533.16
January, 2014	225.00	282.85	186633	893.08	224.10	282.90	1284189	3274.53
February, 2014	222.00	244.85	149954	395.69	221.00	244.75	350760	816.80
March, 2014	224.00	331.50	542518	2452.59	223.60	331.90	2686286	7915.13

#### 9.8 Company's share price performance in comparison to BSE Sensex based on share price on 31<sup>st</sup> March, 2014

Period	% chan	ge	Company in comparison to Sensex
	Co's share price	Sensex	
2013-2014	-41.78	18.67	-60.45

#### Company's share price performance in comparison to NIFTY based on share price on 31st March, 2014

Period	% chan	ge	Company in comparison to Nifty
	Co's share price	Nifty	
2013-2014	-41.44	17.53	-58.97

#### 9.9 Registrar and Transfer Agents

Link Intime India Private Limited, B-102 & 103, Shangrila Complex, First Floor, Near Radhakrishna Char Rasta, Akota, Vadodara - 390 020

#### 9.10 Share Transfer System

Presently, the share transfers which are received in physical form are processed and the share certificates returned within a period of 15 days from the date of receipt, subject to the documents being valid and complete in all respects.

#### 9.11 Distribution of Shareholding as on 31 March, 2014

Shareholding of nominal value of Rs	No of shareholders	% to total	Number of shares	Amount in Rs	% to total
1 - 500	9536	69.54	998906	998906	0.91
501 to 1000	2755	20.09	2586188	2586188	2.35
1001 to 2000	530	3.87	916766	916766	0.83
2001 to 3000	193	1.41	519095	519095	0.47
3001 to 4000	102	0.74	379982	379982	0.35
4001 to 5000	133	0.97	643948	643948	0.59
5001 to 10000	194	1.41	1457515	1457515	1.33
10001 and above	270	1.97	102347600	102347600	93.17
Total	13713	100.00	109850000	109850000	100.00

#### Shareholding pattern of the Company as on 31 March, 2014 is as under :

Sr. No.	Category	No of shares held	% of total share holding
Α	Shareholding of Promoters and Promoters' Group		
1	Indian Promoters	7,69,26,815	70.03
	Sub-Total of A	7,69,26,815	70.03
В	Non-Promoters Holding		
1	Institutions		
а	Mutual Funds and UTI	21,89,291	1.99
b	Banks, Financial Institutions, Insurance Companies	32,914	0.03
с	Central / State Government	1,000	0.00
d	Foreign Institutional Investors	17,58,036	1.60
е	OBC	0	0.00
f	Foreign Company	2,000	0.00
	Sub-Total of B (1)	39,83,241	3.63

## Gujarat Fluorochemicals Limited

Sr. No.	Category	No of shares held	% of total share holding
2	Non-Institutions		
а	Bodies Corporate	1,28,52,165	11.70
b	Individual	1,46,62,380	13.35
с	Non-Resident	7,47,011	0.68
f	Clearing Member	6,51,788	0.59
g	Others	26,600	0.02
	Sub-Total B (2)	2,89,39,944	26.34
	Sub-Total of B (1) + B (2)	3,29,23,185	29.97
	Grand Total (A+B)	10,98,50,000	100.00

#### Particulars of shareholding of Non-Executive Directors :

Sr No	Name of Non-Executive Director	No of shares held	% of total share holding
1	Shri Devendra Kumar Jain	20,100	0.02
2	Shri Pavan Jain	20,100	0.02
3	Shri Shailendra Swarup	10,000	0.01
4	Shri Shanti Prasad Jain	1,000	0.00

#### 9.12 Dematerialization of shares

Approximately 98.31% of the shares issued by the Company have been dematerialized upto 31st March, 2014.

#### Liquidity

Company's shares are traded on Bombay Stock Exchange Limited and National Stock Exchange of India Limited. Relevant data of Bombay Stock Exchange Limited and National Stock Exchange of India Limited for the Financial Year 2013-2014 is given 9.7 above.

#### 9.13 Plant location

#### **Ranjitnagar Plant**

Survey No. 16/3, 26 and 27, Ranjitnagar 389 380, Taluka Ghoghamba, District Panchmahal, Gujarat State.

#### Dahej Plant

Plot No 12-A, GIDC, Dahej Industrial Estate, Taluka Vagra, District Bharuch, Gujarat State.

#### 9.14 (i) Address for Investor Correspondence

Link Intime India Private Limited, B – 102 & 103, Shangrila Complex, First Floor, Near Radhakrishna Char Rasta, Akota, Vadodara 390020

#### (ii) Any query on Annual Report

Company Secretary, Gujarat Fluorochemicals Limited, ABS Towers, 2<sup>nd</sup> Floor, Old Padra Road, Vadodara 390 007

#### 9.15 Code of Conduct

The Board of Directors of the Company had laid down a Code of Conduct for all the Board Members and Senior Management of the Company. All the Board Members and Senior Management Personnel have affirmed compliance with the Code of Conduct.

#### 9.16 CEO / CFO Certification

The certificate in compliance with Clause 49(V) of the Listing Agreement was placed before the Board of Directors of the Company.

### DECLARATION

I, Vivek Jain, Managing Director of Gujarat Fluorochemicals Limited, declare that all the Board Members and Senior Management Personnel have affirmed compliance with the Code of Conduct for the Board and Senior Management Personnel for the year ended 31<sup>st</sup> March, 2014.

29<sup>th</sup> July, 2014 Noida Vivek Jain Managing Director

By Order of the Board of Directors

Noida 29<sup>th</sup> July, 2014 Devendra Kumar Jain Vivek Jain Director Managing Director

### CERTIFICATE

To the Members of Gujarat Fluorochemicals Limited

We have examined the compliance of conditions of corporate governance by Gujarat Fluorochemicals Limited, for the year ended on 31<sup>st</sup> March 2014, as stipulated in clause 49 of the Listing Agreement of the said company with stock exchanges.

The compliance of conditions of corporate governance is the responsibility of the management. Our examination was limited to procedures and implementation thereof, adopted by the company for ensuring the compliance of the conditions of the Corporate Governance. It is neither an audit nor an expression of opinion on the financial statements of the company.

In our opinion and to the best of our information and according to the explanations given to us, we certify that the company has complied with the conditions of Corporate Governance as stipulated in the abovementioned Listing Agreement, in all material respect except that the Chairman of the Audit Committee had not attended the last Annual General Meeting of the Company for the reasons mentioned in paragraph 3 of the Corporate Governance Report prepared by the Company.

We state that no investor grievance is pending for a period exceeding one month against the company as per the records maintained by the Shareholders/Investors Grievance Committee.

We further state that such compliance is neither an assurance as to the future viability of the company nor the efficiency or effectiveness with which the management has conducted the affairs of the company.

For and on behalf of Patankar & Associates Chartered Accountants Firm Registration No. 107628W

Pune 29<sup>th</sup> July, 2014 **MY Kulkarni** Partner Membership No. 35524



# **INDEPENDENT AUDITOR'S REPORT**

### TO THE MEMBERS OF GUJARAT FLUOROCHEMICALS LIMITED

### **Report on the financial statements**

We have audited the accompanying financial statements of Gujarat Fluorochemicals Limited ('the Company'), which comprise the Balance Sheet as at 31<sup>st</sup> March, 2014, the Statement of Profit and Loss and Cash Flow Statement of the Company for the year then ended, and a summary of significant accounting policies and other explanatory information.

# Management's responsibility for the financial statements

Management is responsible for the preparation of these financial statements that give a true and fair view of the financial position and financial performance and cash flows of the Company in accordance with the Accounting Standards notified under the Companies Act, 1956 ('the Act') read with the General Circular 15/2013 dated 13<sup>th</sup> September, 2013 of the Ministry of Corporate Affairs in respect of section 133 of the Companies Act, 2013. This responsibility includes the design, implementation and maintenance of internal controls relevant to the preparation and presentation of the financial statements that give a true and fair view and are free from material misstatement, whether due to fraud or error.

### Auditor's responsibility

Our responsibility is to express an opinion on these financial statements based on our audit. We conducted our audit in accordance with the Standards on Auditing issued by the Institute of Chartered Accountants of India. Those Standards require that we comply with ethical requirements and plan and perform the audit to obtain reasonable assurance about whether the financial statements are free from material misstatement.

An audit involves performing procedures to obtain audit evidence about the amounts and disclosures in the financial statements. The procedures selected depend on the auditor's judgment, including the assessment of the risks of material misstatement of the financial statements, whether due to fraud or error. In making those risk assessments, the auditor considers internal control relevant to the Company's preparation and fair presentation of the financial statements in order to design audit procedures that are appropriate in the circumstances but not for the purpose of expressing an opinion on the effectiveness of the entity's internal control. An audit also includes evaluating the appropriateness of accounting policies used and the reasonableness of the accounting estimates made by management, as well as evaluating the overall presentation of the financial statements.

We believe that the audit evidence we have obtained is sufficient and appropriate to provide a basis for our audit opinion. **Opinion** 

In our opinion and to the best of our information and according to the explanations given to us, the said financial statements give a true and fair view in conformity with the accounting principles generally accepted in India:

- i. in the case of the Balance Sheet, of the state of affairs of the Company as at 31<sup>st</sup> March, 2014;
- ii. in the case of the Statement of Profit and Loss, of the profit of the Company for the year ended on that date; and
- iii. in the case of the Cash Flow Statement, of the cash flows for the year ended on that date.

# **Report on Other Legal and Regulatory Requirements:**

- 1. As required by the Companies (Auditor's Report) Order, 2003 ('the Order') issued by the Central Government of India in terms of sub-section (4A) of section 227 of the Act, we give in the Annexure a statement on the matters specified in paragraphs 4 and 5 of the order.
- 2. As required by section 227(3) of the Act, we report that:
  - a. We have obtained all the information and explanations which to the best of our knowledge and belief were necessary for the purpose of our audit.
  - b. In our opinion proper books of account as required by law have been kept by the company so far as appears from our examination of those books.
  - c. The Balance Sheet, Statement of Profit and Loss and Cash Flow Statement dealt with by this Report are in agreement with the books of accounts.
  - d. In our opinion, the Balance Sheet, Statement of Profit and Loss and Cash Flow Statement comply with the Accounting Standards notified under the Companies Act, 1956 read with the General Circular 15/2013 dated 13<sup>th</sup> September, 2013 of the Ministry of Corporate Affairs in respect of section 133 of the Companies Act, 2013.
  - e. On the basis of written representation received from the directors as on 31<sup>st</sup> March, 2014, and taken on record by the Board of Directors, none of the directors is disqualified as on 31<sup>st</sup> March, 2014, from being appointed as a director in terms of clause (g) of sub-section (1) of section 274 of the Act.

For Patankar & Associates Chartered Accountants Firm Registration No. 107628W

> (M.Y.Kulkarni) Partner Membership No. 035524

Pune Dated: 29<sup>th</sup> May, 2014

# ANNEXURE TO INDEPENDENT AUDITOR'S REPORT TO THE MEMBERS OF GUJARAT FLUOROCHEMICALS LIMITED ON THE ACCOUNTS FOR THE YEAR ENDED 31<sup>ST</sup> MARCH, 2014 – REFERRED TO IN PARAGRAPH 1 UNDER THE HEADING "REPORT ON OTHER LEGAL AND REGULATORY REQUIREMENTS" OF OUR REPORT OF EVEN DATE.

In terms of the Companies (Auditor's Report) Order, 2003, on the basis of information and explanations given to us and the books and records examined by us in the normal course of audit and such checks as we considered appropriate, to the best of our knowledge and belief, we state as under :

1. The Company has maintained proper records showing full particulars including quantitative details and situation of fixed assets.

The Company has drawn out a regular program of verification of fixed assets which, in our opinion, is reasonable having regard to the size of the Company and the nature of its assets. No material discrepancies have been noticed on such verification.

Fixed assets disposed of during the year were not substantial and therefore do not affect the going concern assumption.

2. The inventories were physically verified by the management at reasonable intervals during the year.

In our opinion, the procedures of physical verification of inventories followed by the management are reasonable and adequate in relation to the size of the Company and the nature of its business.

In our opinion, the Company has maintained proper records of its inventories and no material discrepancies were noticed on physical verification of inventories as compared to book records.

3. The Company has granted loan to one company covered in the register maintained under section 301 of the Companies Act, 1956. The maximum amount involved during the year is Rs. 19670 lacs and the year-end balance is Rs. 16249 lacs. In our opinion, the rate of interest and other terms and conditions on which this loan is granted are not, prima facie, prejudicial to the interest of the Company. The Company is regular in repayment of principal and interest.

The Company has not taken any loan, secured or unsecured, from the parties covered in the register maintained under section 301 of the Companies Act, 1956.

- 4. In our opinion, there are generally adequate internal control systems commensurate with the size of the Company and nature of its business for purchase of inventory and fixed assets and for the sale of goods. During the course of our audit, no major weakness has been noticed in the internal control systems in respect of these areas.
- 5. In our opinion, the transactions that need to be entered into the register maintained under section 301 of the Companies Act, 1956 have been so entered.

In our opinion, the transactions made in pursuance of contract or arrangement entered in the register maintained under section 301 of the Companies Act, 1956 and exceeding value of rupees five lacs in respect of any party during the year have been made at a price which are, prima facie, reasonable having regard to the prevailing market prices at the relevant time.

- 6. The Company has not accepted any deposits from the public within the meaning of section 58A, 58AA or any other relevant provisions of the Companies Act, 1956 and the Rules framed there under and hence the provisions of clause 4(vi) of the Companies (Auditor's Report) Order, 2003 are not applicable to the Company.
- 7. In our opinion, the Company has an internal audit system commensurate with the size and nature of its business.
- 8. We have broadly reviewed the books of account maintained by the Company pursuant to the Rules made by the Central Government for the maintenance of cost records under section 209(1) (d) of the Companies Act, 1956 and are of the opinion that, prima facie, the prescribed accounts and records have been made and maintained.
- 9. The Company is generally regular in depositing with appropriate authorities undisputed statutory dues including Provident Fund, Investor Education & Protection Fund, Employee's State Insurance, Income Tax, Sales Tax, Wealth Tax, Service Tax, Customs Duty, Excise Duty, Cess and other material statutory dues applicable to it.

No undisputed amounts payable in respect of Income Tax, Wealth Tax, Sales Tax, Service Tax, Customs Duty, Excise Duty and Cess were in arrears, as at the end of the year, for a period of more than six months from the date they became payable.

# Gujarat Fluorochemicals Limited

Particulars of dues of Income Tax, Service Tax, Custom duty, Excise Duty or Cess, which have not been deposited on account of disputes, are as under:

Name of the Statute	Nature of dues	Period to which it relates	Amount (Rs. in lacs)	Forum where dispute is pending
Income Tax Act,1961	Penalty u/s 271 C for non deduction of TDS on discounts and rebates	2007-08 to 2009-10	122.73	Commissioner of Income Tax (Appeals)-VI, Vadodara
Finance act, 2004 and Service Tax Rules	Service tax credit taken on outward Freight	April 2005 to March 2006	2.43	Commissioner of Central Excise & Customs (Appeals), Vadodara
Finance act, 2004 and Service Tax Rules	Penalty for Cenvat Credit availed on input services in respect of Coal Captive power plant	2009-10 & 2010-11	20.54	Commissioner of Central Excise & Customs (Appeals), Vadodara
Finance act, 2004 and Service Tax Rules	Penalty on delay payment of Service tax on Banking & Financial services in respect of External Commercial Borrowings	September 2004 to June 2007	6.85	Customs, Excise and Service Tax Appellate Tribunal, Ahmedabad
Finance act, 2004 and Service Tax Rules	Short payment of Service tax on Consulting Engineering services in respect of R & D cess	April 2009 to September 2009	1.20	Customs, Excise and Service Tax Appellate Tribunal, Ahmedabad
Central Excise Act, 1944	Excise Duty on freight recovered from customers	April 2007 to November 2007	338.00	Customs, Excise and Service Tax Appellate Tribunal, Ahmedabad
Central Excise Act, 1944	Cenvat Credit availed on Capital goods	April 2006 to August 2011	48.06	Customs, Excise and Service Tax Appellate Tribunal, Ahmedabad
Central Excise Act, 1944	Excise Duty on freight recovered from customers	April 2012 to December 2012	134.84	Customs, Excise and Service Tax Appellate Tribunal, Ahmedabad

- 10. The Company does not have accumulated losses. The Company has not incurred cash losses during the current year and in the immediately preceding financial year.
- 11. The Company has not defaulted in repayment of dues to banks.
- 12. The Company has not granted loans and advances on the basis of security by way of pledge of shares, debentures or other securities.
- 13. The Company is not a chit fund or a nidhi/mutual benefit fund/society. Therefore, the provisions of clause 4(xiii) of the Companies (Auditor's Report) Order, 2003 are not applicable to the Company.
- 14. The Company is not dealing or trading in shares, securities, debentures and other investments and hence the provisions of clause 4(xiv) of the Companies (Auditor's Report) Order, 2003 are not applicable to the Company.
- 15. According to information and explanation given to us, the Company has not given any guarantee for loans taken by others from banks and financial institutions.
- 16. In our opinion, the term loans availed during the year by the Company were applied for the purpose for which they were raised.
- 17. In our opinion, on an overall examination of the Balance Sheet and the Cash Flow Statement, funds raised on short term basis have, prima facie, not been used during the year for long term investment.

# Gujarat Fluorochemicals Limited

- 18. During the year the Company has not made any preferential allotment of shares to parties and companies covered in the register maintained under section 301 of the Companies Act, 1956.
- 19 There are no debentures issued and outstanding during the year and hence the provisions of clause 4(xix) of the Companies (Auditor's Report) Order, 2003 are not applicable to the Company.
- 20. The Company has not raised any money by way of public issues during the year.
- 21. No fraud on or by the Company was noticed or reported during the course of our audit.

For Patankar & Associates Chartered Accountants Firm Registration No. 107628W

Pune Dated: 29<sup>th</sup> May, 2014 (M.Y.Kulkarni) Partner Membership No. 035524



# **Balance Sheet as at 31 st March, 2014**

			Am	ount (Rs. in Lac
		Note	As at 31 <sup>st</sup>	As at 31st
. EOUI		No.	March, 2014	March, 2013
. EQUI	IY AND LIABILITIES Shareholders' Funds			
(1)		Λ	1098.50	1009 E
	<ul><li>(a) Share capital</li><li>(b) Reserves and surplus</li></ul>	4	251370.78	1098.50 248427.15
	(b) Reserves and surplus	5		
(2)	Non-current liabilities		252469.28	249525.6
(-)	(a) Long-term borrowings	6	29310.33	33442.5
	(b) Deferred tax liabilities (Net)	43	20199.17	15831.5
	(c) Other Long term liabilities	7	235.98	205.2
	(d) Long-term provisions	8	741.93	719.1
			50487.41	50198.4
(3)	Current liabilities			
	(a) Short-term borrowings	9	35202.18	45620.0
	(b) Trade payables	10	12018.86	10229.3
	(c) Other current liabilities	11	10095.09	14075.0
	(d) Short-term provisions	12	5015.49	3042.8
			62331.62	72967.3
	TOTAL		365288.31	372691.52
I. ASSE	ſS			
(1)	Non-current assets			
	(a) Fixed assets			
	(i) Tangible assets	13	159458.70	160526.2
	(ii) Intangible assets	14	3353.40	1954.2
	(iii) Capital work-in-progress		42823.38	39099.1
	(b) Non-current investments	15	25418.38	26907.5
	(c) Long-term loans and advances	16	41277.80	39305.1
	(d) Other non current assets	17	1.00	0.5
(2)	C		272332.66	267792.8
(2)	Current assets (a) Current investments	18	20962.50	20500.0
	(b) Inventories	18	31695.40	42111.2
	(c) Trade receivables	20	31671.92	33088.8
	(d) Cash and bank balances	20 21	848.03	1925.8
	(e) Short-term loans and advances	21	5581.82	5782.9
	(f) Other current assets	22	2195.98	1489.8
	· · · · · · · · · · · · · · · · · · ·		92955.65	104898.6
	TOTAL		365288.31	372691.5
	panying notes are an integral part of the financial statemen			

As per our report of even date attached

For PATANKAR & ASSOCIATES Chartered Accountants	<b>V. K. JAIN</b> Managing Director	<b>S. SWARUP</b> Director	<b>S. P. JAIN</b> Director	<b>D. K. JAIN</b> Director
<b>M. Y. Kulkarni</b> Partner	<b>DEEPAK ASHER</b> Director & Group Head (Corporate Finance)	<b>O. P. LOHIA</b> Director	<b>S. RAMA IYER</b> Director	<b>B. V. DESAI</b> Company Secretary
Place : Pune Dated : 29 <sup>th</sup> May, 2014	Place : Noida Dated : 29 <sup>th</sup> May, 2014			

# Statement of Profit and Loss for the year ended 31st March, 2014

					۸mai	ınt (Rs. in Lacs
			Not			2012-2013
(A) CO	NTINUING OPERATIONS		No.			
Ι.	Revenue from operations	5	24	12202	23.98	167713.68
	Less: Excise Duty			793	<b>0.40</b>	8105.59
				11409	3.58	159608.09
П.	Other income		25	650	5.95	5690.38
	Total Revenue (I + II)			12059	9.53	165298.47
IV.	Expenses:	1	2	2200		20247.20
	Cost of materials consum Purchases of Stock-in-Tra		26 27		84.16 92.52	30347.28 209.56
	Changes in inventories of		21	-	JZ.JZ	209.30
	work-in-progress and Sto	<b>U</b>	28	410	4.84	(7508.26)
	Employee benefits expen		29		9.45	7453.33
	Finance costs		30	552	28.46	6894.60
	Depreciation and amortiz	ation expense	31	1017	0.12	9638.27
	Other expenses		32	5076	5.54	58879.70
	Total expenses			11081	15.09	105914.48
V.	Profit before tax (III-IV)			978	<b>34.44</b>	59383.99
VI.	(A) Tax expense:					
	(1) Current tax			_	0.00	16804.83
	<ul><li>(2) MAT credit entit</li><li>(3) Deferred tax</li></ul>	lement			0.00) 37.93	0.00 2763.80
	(5) Deferred tax					
	(B) Taxation pertaining	o earlier vears			57.93 5.29)	19568.63 25.11
VII	Profit for the year from	-	ns (V-VI)		1.80	39790.25
	-					
	SCONTINUED OPERATION		47		0.00	65.25
	Profit before tax from or Tax Expenses	unary activities			0.00	05.25
	-Tax on ordinary activities	s -Current Tax			0.00	21.17
х	Profit from discontinued	operations (VIII-IX)			0.00	44.08
(C) TO	TAL OPERATIONS					
XI	Profit for the year (VII+X)			744	1.80	39834.33
XII	Earnings per equity share					
	A) Basic and diluted Ear	0				
		ties (Continuing Operat			6.77	36.22
	<ul> <li>B) Basic and diluted Ear</li> <li>Total Operations</li> </ul>	nings Per Share of Re 1	eacn <b>4</b> 4		6.77	36.26
The acc	companying notes are an i	ntegral part of the fina			5.77	50.20
As per c	our report of even date attac	hed				
For PA	TANKAR & ASSOCIATES	V. K. JAIN	S. SWARUP	S. P. JAIN	D. K	. JAIN

 
 Chartered Accountants
 Managing Director
 Director
 Director
 Director

 M. Y. Kulkarni
 DEEPAK ASHER
 O. P. LOHIA
 S. RAMA IYER
 B. V. DESAI

 Partner
 Director & Group Head (Corporate Finance)
 Director
 Director
 Company Secretary

 Place
 Place
 Noida
 Dated
 29th May, 2014
 Dated
 29th May, 2014

# Cash Flow Statement for the year ended 31 st March, 2014

		An	nount (Rs. in Lacs)
		2013-2014	2012-2013
	ash flow from operating activities		
	rofit before tax from continuing operations	9784.44	59383.99
Р	rofit before tax from discontinued operations	0.00	65.25
Р	rofit before tax	9784.44	59449.24
A	adjustments for :		
D	Depreciation and Amortisation from continuing operations	10170.12	9638.27
L	oss on retirement /disposal of fixed assets (Net)	5.00	104.64
Р	rovision for diminution in value of investments	393.72	486.28
Р	rovision for doubtful debts (Net)	(0.83)	(0.88)
В	ad debts and remissions	16.85	18.06
L	iabilities and provisions written back	(329.57)	(649.02)
А	mounts written-off	13.15	4.87
U	Inrealised Foreign exchange (gain)/loss (Net)	(353.98)	583.24
Ir	ncome in respect of investing activities (Net)	(4926.23)	(4011.27)
F	inance costs	5528.46	6894.60
		10516.69	13068.79
C	Operative profit before working capital changes	20301.13	72518.03
A	<u>adjustments for :</u>		
C	Other Long term liabilities	30.78	0.00
L	ong-term provisions	22.75	98.02
Т	rade payables	1789.49	(1862.70)
C	Other current liabilities	(542.14)	(10553.24)
s	hort-term provisions	44.82	112.09
L	ong-term loans and advances	(51.07)	(116.18)
Ir	nventories	10415.80	(671.03)
Т	rade receivables	1310.38	(8445.43)
s	hort-term loans and advances	1900.82	(305.01)
C	Other current assets	489.21	(371.14)
		15410.84	(22114.62)
С	Cash generated from operations	35711.97	50403.41
Ir	ncome-tax paid (Net)	(2371.41)	(13696.40)
Λ	let cash from operating activities	33340.56	36707.01

		Am	ount (Rs. in Lacs)
		2013-2014	2012-2013
В	Cash flow from investing activities		
	Purchase of fixed assets (including change in capital work in progress and capital advances)	(14402.60)	(17720.19)
	Sale of fixed assets	189.70	90.36
	Purchase of shares of subsidiary company	(3036.56)	(992.92)
	Purchase of other investments	(49406.93)	(73016.77)
	Redemption/Sale of Investments	54259.51	55899.96
	Inter-corporate and other loans given (Net)	2471.00	(11370.00)
	Interest and Dividend received (Net of expenses)	2330.82	2766.15
	Movement in bank fixed deposits with original maturity of more than three months and margin money deposits (Net)	(7.73)	101.85
	Adjustment for receivables on investment account	(980.70)	13.52
	Net cash (used in) investment activities	(8583.49)	(44228.04)
с	Cash flow from financing activities		
	Proceeds/(Repayment) from/of Long Term Loan (Net)	(7579.66)	(9766.98)
	Proceeds/(Repayment) from/of Short Term Loan (Net)	(7701.11)	7295.80
	Proceeds/(Repayment) from/of Cash Credit/Overdraft (Net)	(2322.54)	1415.21
	Finance costs	(5656.59)	(6720.63)
	Dividend paid (Including Tax on Dividend)	(2570.38)	(3830.12)
	Net cash (used in) financing activities	(25830.28)	(11606.72)
Net	t increasel(decrease) in cash and cash equivalent	(1072.21)	(19127.75)
Cas	h and cash equivalents as at the beginning of the year	1627.55	20755.30
Cas	h and cash equivalents as at the end of the year	555.34	1627.55

As per our report of even date attached

For PATANKAR & ASSOCIATES Chartered Accountants	<b>V. K. JAIN</b> Managing Director	<b>S. SWARUP</b> Director	<b>S. P. JAIN</b> Director	<b>D. K. JAIN</b> Director
<b>M. Y. Kulkarni</b> Partner	<b>DEEPAK ASHER</b> Director & Group Head (Corporate Finance)	<b>O. P. LOHIA</b> Director	<b>S. RAMA IYER</b> Director	<b>B. V. DESAI</b> Company Secretary
Place : Pune Dated : 29 <sup>th</sup> May, 2014	Place : Noida Dated : 29 <sup>th</sup> May, 2014			

### **1. CORPORATE INFORMATION**

Gujarat Fluorochemicals Limited (the "Company") is a public limited company engaged in the business of manufacturing and trading of Refrigeration Gases, Anhydrous Hydrochloric Acid, Caustic Soda, Chlorine, Chloromethanes, Poly Tetrafluoroethylene (PTFE), Post Treated Poly Tetrafluorethylene (PTPTFE) and revenue from carbon credits. The Company caters to both domestic and international markets. The shares of the Company are listed on Bombay Stock Exchange and National Stock Exchange of India. The Company is a subsidiary of Inox Leasing and Finance Limited.

### 2. BASIS OF PREPARATION

These financial statements have been prepared in accordance with the generally accepted accounting principles in India, under the historical cost convention and on accrual basis. These financial statements comply in all material respects with the applicable Accounting Standards notified under the Companies Act, 1956 ('the Act') read with the General Circular 15/2013 dated 13<sup>th</sup> September, 2013 of the Ministry of Corporate Affairs in respect of section 133 of the Companies Act, 2013.

Figures of the previous year have been regrouped or rearranged, wherever necessary, to make them comparable with those of the current year.

### 3. SIGNIFICANT ACCOUNTING POLICIES

### A) FIXED ASSETS

Freehold land is carried at cost. Leasehold Land is carried at cost, comprising of lease premium and expenses on acquisition thereof, as reduced by accumulated amortisation. Other Fixed Assets are carried at cost less accumulated depreciation. Cost comprises of purchase price / cost of construction, including any expenses attributable to bring the asset to its working condition for its intended use, and is net of CENVAT & VAT Credit. Borrowing costs directly attributable to acquisition or construction of qualifying fixed assets are capitalised. In respect of accounting periods commencing on or after 1<sup>st</sup> April, 2011, consequent to the amendment of para 46A of AS 11, 'The Effects of Changes in Foreign Exchange Rates', notified under the Companies (Accounting Standards) Rules, 2006, the cost of depreciable capital assets includes foreign exchange differences arising on translation of long term foreign currency monetary items.

### B) DEPRECIATION & AMORTIZATION

- i) On tangible fixed assets: Cost of Leasehold Land is amortised over the period of the lease. Depreciation on other Fixed Assets, excluding Freehold Land, is provided on straight line method at the rates and in the manner specified in Schedule XIV to the Companies Act, 1956. Fixed Assets costing Rs 5,000 or less are fully depreciated in the year of acquisition. Based on technical opinion Windmill is considered as a continuous process plant and depreciation is provided at the rate applicable thereto.
- ii) On intangible fixed assets: Cost of Technical Know-how is amortized equally over a period of ten years and cost of Software is amortized @ 16.21% p.a. on straight line method.

### C) IMPAIRMENT OF ASSETS

Consideration is given at each Balance Sheet date to determine whether there is any indication of impairment of the carrying amount of the Company's assets and impairment loss is recognised wherever the carrying amount of an asset exceeds its recoverable amount.

### D) INVESTMENTS

Long Term Investments are carried at cost. Provision for diminution is made to recognise the decline, other than temporary, in the values of these investments. Current Investments are carried at lower of cost and fair value.

### E) INVENTORIES

Inventories are valued at lower of cost and net realisable value. Cost is determined using Weighted Average Method and is inclusive of appropriate overheads. Closing stock of finished goods and imported materials include excise duty and customs duty payable thereon, wherever applicable. Obsolete, defective and unserviceable stocks are duly provided for.

### F) REVENUE RECOGNITION

The Company recognises sales when the significant risks and rewards of ownership of the goods have passed to the customers, which is generally at the point of dispatch of goods. Gross sales includes excise duty but are exclusive of sales tax. Revenue from Carbon Credits is recognised on delivery thereof or sale of rights therein, as the case may be, in terms of the contract with the respective buyer and is net of payment towards cancellation of contracts. Income on sale of electricity generated is recognised on the basis of actual units generated and transmitted to the purchaser. Income from sale of Renewable Energy Certificate is recognised on delivery thereof or sale of rights therein, as the case may be, in terms of the contract with the respective buyer. Interest income is recognised on a time proportion basis, except in cases where interest is doubtful of recovery. Dividend income is recognised when the unconditional right to receive the dividend is established.

### G) EMPLOYEE BENEFITS

Short-term employee benefits are recognized as an expense at the undiscounted amount in the Statement of profit and loss in the year in which the related service is rendered. Company's contributions towards provident and pension funds viz. Defined Contribution Plan paid/payable during the year are charged to the Statement of profit and loss. Retirement benefits

in the form of Gratuity and Leave Encashment are recognized as an expense in the Statement of profit and loss at the present value of the amounts payable determined on the basis of actuarial valuation techniques, using the projected unit credit method. Actuarial gains and losses are recognized in the Statement of profit and loss.

### H) BORROWING COSTS

Borrowing costs that are directly attributable to the acquisition, construction or production of a qualifying asset are capitalised as part of cost of such asset. Other borrowing costs are charged to Statement of profit and loss.

### I) TAXES ON INCOME

Income tax expense comprises of current tax & deferred tax charge. Deferred tax is recognised on timing differences, subject to consideration of prudence, being the differences between taxable income and accounting income that originates in one period and are capable of reversal in one or more subsequent periods. The deferred tax in respect of timing differences which reverse during the tax holiday period is not recognised to the extent the Company's gross total income is subject to the deduction during the tax holiday period. Minimum Alternate Tax (MAT) paid on the book profits, which gives rise to future economic benefits in the form of tax credit against future income-tax liability, is recognized as an asset in the Balance Sheet if there is convincing evidence that the Company will pay normal tax within the period prescribed for utilization of such credit.

# J) FOREIGN CURRENCY TRANSACTIONS AND FORWARD CONTRACTS

- (i) Transactions in foreign currency are recorded in rupees by applying the exchange rate at the date of the transaction. At the Balance Sheet date, monetary assets and liabilities in foreign currency are restated by applying the closing rate. Gains or losses on settlement of the transactions and restatement of monetary assets and liabilities are recognised in the Statement of Profit and Loss, except as mentioned in para (ii) below. In respect of forward exchange contracts entered, the difference between the forward rate and the exchange rate at the date of the transaction is recognised as income or expense over the life of such contract. Currency and interest rate swaps are accounted in accordance with the respective contracts. All other derivatives, which are not covered by AS 11, are measured using the mark-to-market principles and the net loss after considering the offsetting effect on the underlying hedge items is charged to the Statement of Profit and Loss. Net gains on the mark-to-market basis are not recognised.
- (ii) The Central Government has vide its Notification no. G.S.R. 914(E) dated 29<sup>th</sup> December, 2011, amended AS 11 'The Effects of Changes in Foreign Exchange Rates', notified under the Companies (Accounting Standards) Rules, 2006, to the extent it relates to the recognition of losses or gains arising on restatement of long-term foreign currency monetary items in respect of accounting periods commencing on or after 1<sup>st</sup> April, 2011.

As stipulated in the Notification, the Company has exercised the option to adopt the following policy irrevocably for accounting periods commencing from 1<sup>st</sup> April, 2011:

Long term foreign currency monetary items are translated at the exchange rate prevailing on the balance sheet date and the net exchange gain / loss on such conversion and on settlement of the liability, is adjusted to the cost of the asset, where the long-term foreign currency monetary items relate to the acquisition of a depreciable capital asset (whether purchased within or outside India), and depreciated over the balance life of the assets.

### K) LEASE

(i) Assets taken on operating lease

Lease rentals in respect of assets acquired on operating lease are charged to the Statement of Profit and Loss as per the terms of the respective lease agreements.

(ii) Assets given on operating lease

Assets given under operating lease are capitalised and included in the fixed assets. Lease income arising there from is recognised as income in the Statement of Profit and Loss as per the terms of the respective lease agreements.

### L) PROVISIONS AND CONTINGENT LIABILITIES

A provision is recognized when the Company has a present obligation as a result of past event and it is probable that an outflow of resources will be required to settle the obligation and in respect of which a reliable estimate can be made. A disclosure for a contingent liability is made when there is a possible obligation or a present obligation that may, but probably will not, require an outflow of resources. When there is possible obligation or a present obligation in respect of which the likelihood of outflow of resource is remote, no provision or disclosure is made.

### M) USE OF ESTIMATES

The preparation of financial statements in conformity with Indian GAAP requires the management to make judgements, estimates and assumptions that affect the reported balances of assets and liabilities and disclosure of contingent liabilities, at the end of the accounting year and reported amounts of revenue and expenses during the year. Although these estimates are based on the managements best knowledge of current events and actions, uncertainty about these assumptions and estimates could result in outcomes requiring a material adjustment to the carrying amounts of assets or liabilities in future periods.

			Amount Rs. in Lacs
		As at 31st March, 2014	As at 31st March, 2013
4	Share Capital		
4.1	Equity		
	Authorized		
	20,00,00,000 Equity Shares of Re 1 each	2000.00	2000.00
	Issued and Subscribed and Fully Paid Up		
	10,98,50,000 Equity Shares of Re 1 each	1098.50	1098.50
	Total	1098.50	1098.50

# 4.2 Terms/rights attached to equity shares

The Company has only one class of equity shares having a par value of Re 1 per share. Each holder of equity shares is entitled to one vote per share. The dividend proposed by the Board of Directors is subject to the approval of the shareholders in the Annual General Meeting. In the event of liquidation of the Company, the holders of equity shares will be entitled to receive remaining assets of the Company, in proportion of their shareholding, after distribution of all preferential amounts, if any. During the year the Company has paid interim dividend of Rs. Nil per equity share (previous year Re. 1.50 per equity share). Further, final dividend of Rs. 3.50 per equity share (previous year Rs. 2.00 per equity share) is proposed to be distributed to the equity shareholders. The total distribution of dividend to the equity shareholders for the year is Rs. 3.50 per share (previous year Rs. 3.50 per share).

# 4.3 Shares held by holding company

	Nos.	Rs in Lacs	
Inox Leasing & Finance Limited	57,715,310	577.15	
	(57,715,310)	(577.15)	

### 4.4 Details of shareholders holding more than 5% shares in the

company	Nos.	holding %
Inox Leasing & Finance Limited	57,715,310	52.54%
	(57,715,310)	(52.54%)
Devansh Trading & Finance Private Limited	6,662,360	6.06%
	(6,662,360)	(6.06%)
Siddhapavan Trading & Finance Private Limited	5,576,440	5.08%
	(5,576,440)	(5.08%)

# 4.5 Details of shares bought back in the immediately preceding five years

59,30,000 Equity shares were bought back in the Financial Year 2008-09

5	Reserves and surplus	Amount Rs. in Lacs	
		As at 31st March, 2014	As at 31st March, 2013
	Capital Reserves		
	As per last Balance Sheet	12644.93	12644.93
	Capital Redemption Reserve		
	As per last Balance Sheet	59.30	59.30
	General Reserve		
	As per last Balance Sheet	235000.00	200000.00
	Add: Transfer from Surplus in the Statement of Profit & Loss	3000.00	35000.00
		238000.00	235000.00
	Surplus in the Statement of Profit & Loss		
	As per last Balance Sheet	722.92	374.03
	Add: Profit for the year	7441.80	39834.33
	Less : Appropriations		
	Interim Dividend	0.00	1647.75
	Proposed Dividend	3844.75	2197.00
	Tax on Dividend	653.42	640.69
	General Reserve	3000.00	35000.00
		666.55	722.92
	Total	251370.78	248427.15

# 6 Long-term borrowings

# 6.1 Term Loans

Secured Loans		
From Banks		
<ul> <li>Foreign Currency Loans</li> <li>Less: Current maturities of Long-term borrowings</li> <li>(Disclosed under Note no. 11: Other current liabilities)</li> </ul>	35292.25 5981.92	41022.24 7579.66
Total	29310.33	33442.58

**6.2** For nature of securities and terms of repayment (see note number 33).

7	Other Long-term liabilities Security Deposits Total	235.98 235.98	205.20 205.20
8	Long-term provisions Provision for employee benefits - For Gratuity	569.79	510.61
	- For Leave benefits <b>Total</b>	<u>172.14</u> 741.93	208.57 719.18
	Total	741.93	719

			Amount Rs. in Lacs
9	Short-term borrowings	As at 31st March, 2014	As at 31st March, 2013
9.1	Secured Loans		
	From Banks	2407.20	4430.03
	Cash Credit/Overdraft Packing credit /Buyers credit/Others	2107.28	4429.82
	- Rupee Loan	2500.00	0.00
	- Foreign Currency Loans	4627.41	1590.57
		9234.69	6020.39
9.2	Unsecured Loans	5254.05	0020.35
	From Banks		
	Cash Credit/Overdraft	0.00	12060.15
	Packing credit /Buyers credit/Others		
	- Rupee Loan	17500.00	12500.00
	- Foreign Currency Loans	8467.49	15039.53
		25967.49	39599.68
	Total	35202.18	45620.07

# **9.3** For nature of securities and terms of repayment (see note number 33).

# 10 Trade Payables

Trade Payables - dues to Micro and Small Enterprises (see note no. - others	45) <b>1.09</b> <b>12017.77</b>	2.28 10227.09
Total	12018.86	10229.37
11 Other Current Liabilities Current maturities of long-term debt (for nature of securities refer note no. 33) Interest accrued but not due on borrowings Creditors for capital expenditure Security deposits Advances from customers Unpaid dividends (see note below)	5981.92 202.93 1977.38 301.94 434.59 211.75	7579.66 331.06 3310.83 315.86 291.37 223.63
Statutory dues and taxes payable	984.58	2022.65
Total	10095.09	14075.06

In respect of unclaimed dividends, the actual amount to be transferred to the Investor Education and Protection Fund shall be determined on the due date.

12	Short-term provisions Provision for employee benefits		
	- For Gratuity	137.55	135.35
	- For Leave benefits	379.77	337.15
		517.32	472.50
	Provision for Proposed Dividend	3844.75	2197.00
	Tax on Proposed Dividend	653.42	373.38
		4498.17	2570.38
	Total	5015.49	3042.88

# **13 - TANGIBLE ASSETS**

(Rs. in Lacs)

							Deprec	Depredation/Amortization		ž	Net Block
	As at 1-Apr-13	Additions	Deductions	Exchange differences	As at 31-Mar-14	As at 1-Apr-13	For the year	Deduction	As at 31-Mar-14	As at 31-Mar-14	As at 31-Mar-13
Tangible Assets											
Land											
- Freehold Land	21.86				21.86					21.86	21.86
- Leasehold Land	4741.41				4741.41	210.71	48.33		259.04	4482.37	4530.70
Buildings	22340.63	634.15			22974.78	2626.98	678.34		3305.32	19669.46	19713.65
Plant and Equipments	166063.84	5488.53		2123.40	173675.77	31593.82	8776.74		40370.56	133305.21	134470.02
Furniture and Fixtures	1111.47	147.05			1258.52	314.92	74.15		389.07	869.45	796.55
Vehicles	559.21	9.47	31.06		537.62	235.88	47.34	25.17	258.05	279.57	323.33
Office Equipment	1222.17	248.99	8.98		1462.18	552.00	84.57	5.17	631.40	830.78	670.17
Total Tangible Assets	196060.59	6528.19	40.04	2123.40	204672.14	35534.31	9709.47	30.34	45213.44	159458.70	160526.28
Previous year	186764.22	7851.00	424.04	1869.41	196060.59	26312.09	9303.29	81.07	35534.31		

<b>As at</b> As at <b>31/03/2014</b> 31/03/2013	<b>914.52</b> 914.52	<b>14.91</b> 14.91	<b>120.82</b> 105.91	793.71 808.61	
	Gross Block	Depreciation charge for the year	Accumulated Depreciation	Net Block Value	

# **14 - INTANGIBLE ASSETS**

<b>14 - INTANGIBLE ASSETS</b>	<b>VSSETS</b>										(Rs. in Lacs)
Particulars			Gross Block				Deprec	Depreciation/Amortization	ition	Ne	Net Block
	As at 1-Apr-13	Additions	Deductions	Exchange differences	As at 31-Mar-14	As at 1-Apr-13	For the year	Deduction	As at 31-Mar-14	As at 31-Mar-14	As at 31-Mar-13
Intangible Assets											
Technical Know How	2675.64	1704.88		153.69	4534.21	790.37	450.52		1240.89	3293.32	1885.27
Software	290.75	1.29			292.04	221.81	10.15		231.96	60.08	68.94
Total Intangible Assets	2966.39	1706.17	•	153.69	4826.25	1012.18	460.67	•	1472.85	3353.40	1954.21
Previous year	2908.68	57.71	I	•	2966.39	677.20	334.98	•	1012.18		

# Gujarat Fluorochemicals Limited

			Face Value Rs.	Nos. As at 31st March, 2014	Nos. As at 31st March, 2013	31st M 20	14	As a 31st M 201 Amount (P	arch, 3
						Amount (F	Rs. in Lacs)	Amount (R	s. In Lacs)
		RENT INVESTMENTS							
-		on-trade, at cost, unless otherwise stated)							
	NO NO								
<u>i)</u>		estment in Equity instrument							
	a)	In subsidiary companies	40	F 00 00 000	F 00 00 000	5000.00		5000.00	
		Inox Infrastructure Limited	10 10			5000.00 304.94		5000.00 304.94	
		Inox Renewables Limited (see note no. 1 below) Inox Wind Limited (see note no. 1 below)		30,49,400	30,49,400	304.94		2999.94	
		GFL Singapore Pte Limited	USD 1	27,36,000	2,99,99,400	1435.37		2999.94 1419.97	
		Gujarat Fluorochemicals GmbH (Trade)	030 1	27,30,000	27,11,000	21.82		0.00	
		Gujarat Fluorochemicals Americas LLC (Trade)				1012.28		929.29	
		Sujarat huorochemicals Americas EEC (made)				1012.20			
							10774.40		10654.14
	b)	In Other companies							
		Xuanchang HengYuan Chemical Technology Co. Ltd ( a Joint Venture) (Trade)				1263.89		1263.89	
		Swarnim Gujarat Fluorspar Pvt Ltd				1203.09		1205.09	
		( a Joint Venture) (Trade)	10	12,500	12,500	1.25		1.25	
		Kaleidoscope Entertainment Private Limited	.0	5,62,500	5,62,500	60.75		60.75	
			-		-,,				1222.00
		Leve Description for direct of the					1325.89		1325.89
		Less: Provision for diminution in value of Investment					60.75		60.75
		value of investment							
							1265.14		1265.14
ii)	-	estment in Mutual Funds							
		oda Pioneer 367 Day FMP - Series 4 - Growth	10	0	1,00,00,000	0.00		1000.00	
		Sun Life Fixed Term Plan - Series FH - Growth	10	0	1,00,00,000	0.00		1000.00	
		i Sun Life Mutual Fund Fixed Term Plan ries Fl- Growth	10	0	1,00,00,000	0.00		1000.00	
		Paribas Fixed Term Fund - Series 23D - Growth	10	0	50,00,000	0.00		500.00	
		BlackRock FMP - Series 47 - 12M - Growth	10	0	1,00,00,000	0.00		1000.00	
		BlackRock FMP - Series 48 - 12M - Growth	10	0	99,99,990	0.00		1000.00	
		C FMP 370D April 2012 (2) - Growth - Series XXI	10	0	1,00,00,000	0.00		1000.00	
		C FMP 370D May 2012 (2) - Growth	10	0	1,00,00,000	0.00		1000.00	
		Prudential FMP Series 64 - 367 Days			1,00,00,000	0.00		1000.00	
		n A - Cumulative	10	0	1,00,00,000	0.00		1000.00	
	ICIC	I Prudential FMP Series 64 - 367 Days							
	- Pla	n C - Cumulative	10	0	1,00,00,000	0.00		1000.00	
		BI FMP - 366 Days - Series - II (April 2012)							
		Growth	10	0	99,99,990	0.00		1000.00	
		Fixed Maturity Plan - 366 Days	10	0	00.00.000	0.00		1000.00	
		·ies 71 - Growth : Fixed Maturity Plan 366 Days Series 73 - Growth	10 10	-	99,99,990 1,00,00,000	0.00 0.00		1000.00 1000.00	
		ak FMP Series 87-Growth	10	-	1,00,00,000	0.00		1000.00	
		gare FMP Series XIV Plan E370 Days - Growth	10	0	1,00,00,000	0.00		1000.00	
		5DFS - 366 Days - 2 Growth	10	0	99,99,990	0.00		1000.00	
		daram Fixed Term Plan - CS 367 Days - Growth	10	0	99,99,990	0.00		1000.00	
		us Fixed Maturity Plan 374 Days Series - S - Growth	10	0	1,00,00,000	0.00		1000.00	
		Fixed Term Income Fund series XI-IX (368 days)			. ,,				
		wth Plan	10	0	1,00,00,000	0.00		1000.00	
	Kota	ak Bond (Short Term) - Growth	10	0	49,25,575	0.00		1000.00	
		gare Short Term Plan - A, Growth	10	0	68,08,650	0.00		1000.00	
		Fixed Term Income Plan Sr. XV-II(367 Days)							
		wth Plan	10		0	2000.00		0.00	
		Sun life FTP-Sr.GV(368 Days)-Growth	10		0	1000.00		0.00	
		C FMP 370D May 2013(1) Sr.26-Growth	10		0	1000.00		0.00	
		Nomura FMP Sr.63-386 Days-Growth	10		0	1000.00		0.00	
		C FMP 366D May2013(1)Sr.26 Re	10		0	500.00		0.00	
		C FMP 366D May2013(2)Sr.26 Re	10		0	1000.00		0.00	
	Relig	gare Invesco FMP Sr.XIX PL-A3	10	1,00,00,000	0	1000.00		0.00	

		Face Value Rs.	Nos. As at 31st March, 2014	Nos. As at 31st March, 2013	31st M 20	14	As a 31st M 201	arch, 3
15	NON CURRENT INVESTMENTS (Contd)				Amount (r	Rs. in Lacs)	Amount (R	s. In Lacs)
15	Birla Sun Life Fixed Term Plan-Sr.GY(366 Days)-Growth	10	1,00,00,000	0	1000.00		0.00	
	UTI Fixed term Income Plan Sr. XV-III(366 Day)-Growth	10	1,00,00,000	0	1000.00		0.00	
	SBI Debt Fund Sr.366 Days-29 Regular	10	2,00,00,000	0	2000.00		0.00	
	JP Morgan India FMP Sr.21-Regular	10	1,50,00,000	0	1500.00		0.00	
	Kotak FMP Series 104-Growth	10	1,00,00,000	0	1000.00		0.00	
	IDFC Fixed Term Plan Sr.20 Regular	10	1,50,00,000	0	1500.00		0.00	
	LIC Nomura MF FMP Sr.66-371 Days-Growth Plan	10	1,50,00,000	0	1500.00 2000.00		0.00	
	Tata FMP Series 42-Scheme I-Plan	10 10	2,00,00,000	0	1000.00		0.00 0.00	
	DSP BlackRock FMP S104-12Month-Regular-Growth-Dt.28.	10	1,00,00,000	0	1000.00		0.00	
	Less : Current portion of Long Term Investments				<b>20000.00</b> 20000.00		20500.00 20500.00	
	(Disclosed under note no. 18 : Current Investments)					0.00		0.00
iii)	Investment in Venture Capital Fund					0.00		0.00
,	Indiareit Fund Scheme III	100000	642.85	759.57	642.85		759.57	
	Kshitij Venture Capital Fund	385	042.05	2,50,000	962.50		1675.00	
				_,_ ,, _ , _ , _ ,				
		(670)			1605.35		2434.57	
	Less : Current portion of Long Term Investments				962.50		0.00	
	(Disclosed under note no. 18 : Current Investments) Total Unquoted Investments				642.85 12682.40		2434.57 14353.85	
<u>B]</u>	QUOTED							
	Investment in Equity instrument							
	a) In subsidiary companies	10	4 63 86 467	4 00 15 000	0012 47		4620.44	
	Inox Leisure Limited	10	4,63,86,467		9012.47		4620.44	
	Fame India Limited (see note no. 2 below)	10	0	20,34,201	0.00	0040 47	1460.34	6000 70
	b) In Other companies					9012.47		6080.78
	Advanta India Limited	10	2,15,979	48,590	539.17		598.39	
	Clarus Finance & Securities Limited	10	_,,0	9,07,000	0.00		560.13	
	EIH Limited	2	1,83,527	4,39,950	401.94		963.28	
	Garware Wall Ropes Limited	10	28,669	4,41,308	69.69		729.88	
	Housing Development & Infrastructure Limited	10	0	1,56,556	0.00		1176.02	
	HEG Limited	10	64,386	1,16,000	276.64		500.91	
	K S Oil Limited	1	1,92,093	6,21,081	215.74		552.01	
	Mount Everest Mineral Water Limited	10	21,74,592	21,74,592	2489.35		2489.35	
	Praj Industries Limited	2	4,97,630	9,93,630	1235.22		2461.04	
	Prime Focus Limited	1	0	7,72,560	0.00		989.21	
	Reliance Communication Limited	5	0	56,981	0.00		362.76	
	Taneja Aerospace & Aviation Limited	5	3,60,159	3,65,559	728.72		738.06	
	Tantia Construction Limited	10	2,09,895	2,24,774	313.01		332.94	
						6269.48		12453.98
	Less: Provision for diminution in value of Investment					2545.97		5981.03
						3723.51		6472.95
	Total Equity shares					12735.98		12553.73
	Total Investments					25418.38		26907.58
	Aggregate amount of quoted investments					15281.96		18534.76
	Market value of quoted investments					56339.55		31821.29
	Aggregate amount of unquoted investments					33705.65		34914.60
	Aggregate provision for diminution in							
	value of investments					2606.72		6041.78

1. The Company has provided undertakings to various lenders of its subsidiaries, i.e. Inox Wind Limited and Inox Renewables Limited, not to dilute its stake in these companies to below 51%.

2. Erstwhile Fame India Limited was amalgamated with Inox Leisure Limited w.e.f. 01/04/2012 and consequently the Company received 12,71,375 Equity Shares of Inox Leisure Limited, in lieu of 20,34,201 Equity Shares of Fame India Limited on 10/07/2012.

			Amount Rs. in Lacs
16	Long-term loans and advances	As at 31st March, 2014	As at 31st March, 2013
	(Unsecured, considered good, unless otherwise stated)		
	Capital Advances	2847.97	2164.80
	Security Deposits	633.67	626.47
	Loans and advances to related parties (Refer Note No. 50)		
	Inter-corporate Deposits		
	- to subsidiary companies	26849.00	29770.00
	Other loans and advances		
	-Inter corporate Deposits to others	100.00	336.95
	-Prepaid expenses	16.59	25.15
	-Advances recoverable in cash or in kind	9.10	66.67
	-MAT Credit Entitlement	110.00	0.00
	-Income tax paid (Net of provisions)	10711.47	6315.06
		10947.16	6743.83
	Total	41277.80	39305.10
17	Other non-current assets		
	Non Current Bank balances (bank balances with original maturity of more than 12 months) - from note no. 21	1.00	0.50
	Interest accrued on above	0.00	0.03
	Total	1.00	0.53

		Face Value Rs.	Nos. As at 31st March, 2014	Nos. As at 31st March, 2013	As at 31st March, 2014 Amount (Rs. in Lac	As at 31st March, 2013 Amount (Rs. in Lacs
18	CURRENT INVESTMENTS					
	(Non-trade, at cost, unless otherwise stated)					
A]	CURRENT PORTION OF LONG TERM INVESTMENTS					
i)	Investment in Mutual Funds					
	Baroda Pioneer 367 Day FMP - Series 4 - Growth	10	0	1,00,00,000	0.00	1000.00
	Birla Sun Life Fixed Term Plan - Series FH - Growth	10	0	1,00,00,000	0.00	1000.00
	Birla Sun Life Mutual Fund Fixed Term Plan - Series FI- Growth	10	0	1,00,00,000	0.00	1000.00
	BNP Paribas Fixed Term Fund - Series 23D - Growth	10	0	50,00,000	0.00	500.00
	DSP BlackRock FMP - Series 47 - 12M - Growth	10	0	1,00,00,000	0.00	1000.00
	DSP BlackRock FMP - Series 48 - 12M - Growth	10	0	99,99,990	0.00	1000.00
	HDFC FMP 370D April 2012 (2) - Growth - Series XXI	10	0	1,00,00,000	0.00	1000.00
	HDFC FMP 370D May 2012 (2) - Growth	10	0	1,00,00,000	0.00	1000.00
	ICICI Prudential FMP Series 64 - 367 Days - Plan A - Cumulative	10	0	1,00,00,000	0.00	1000.00
	ICICI Prudential FMP Series 64 - 367 Days - Plan C - Cumulative	10	0	1,00,00,000	0.00	1000.00
	IDBI FMP - 366 Days - Series - II (April 2012) - H - Growth	10	0	99,99,990	0.00	1000.00
	IDFC Fixed Maturity Plan - 366 Days - Series 71 - Growth	10	0	99,99,990	0.00	1000.00
	IDFC Fixed Maturity Plan 366 Days Series 73 - Growth	10	0	1,00,00,000	0.00	1000.00
	Kotak FMP Series 87-Growth	10	0	1,00,00,000	0.00	1000.00
	Religare FMP Series XIV Plan E370 Days - Growth	10	0	1,00,00,000	0.00	1000.00
	SBI SDFS - 366 Days - 2 Growth	10	0	99,99,990	0.00	1000.00
	Sundaram Fixed Term Plan - CS 367 Days - Growth	10	0	99,99,990	0.00	1000.00
	Taurus Fixed Maturity Plan 374 Days Series - S - Growth	10	0	1,00,00,000	0.00	1000.00
	UTI Fixed Term Income Fund series XI-IX (368 days) - Growth Plan	10	0	1,00,00,000	0.00	1000.00
	Kotak Bond (Short Term) - Growth	10	0	49,25,575	0.00	1000.00
	Religare Short Term Plan - A, Growth	10	0	68,08,650	0.00	1000.00
	UTI Fixed Term Income Plan Sr. XV-II(367 Days)-Growth Plan	10	2,00,00,000	0	2000.00	0.00
	Birla Sun life FTP-Sr.GV(368 Days)-Growth	10	1,00,00,000	0	1000.00	0.00

		Face Value Rs.	Nos. As at 31st March, 2014	Nos. As at 31st March, 2013	As 31st N 20 Amount (F	Narch, 14	As 31st M 201 Amount (R	arch, I3
	HDFC FMP 370D May 2013(1) Sr.26-Growth	10	1,00,00,000	0	1000.00		0.00	
	LIC Nomura FMP Sr.63-386 Days-Growth	10	1,00,00,000	0	1000.00		0.00	
	HDFC FMP 366D May2013(1)Sr.26 Re	10	50,00,000	0	500.00		0.00	
	HDFC FMP 366D May2013(2)Sr.26 Re	10	1,00,00,000	0	1000.00		0.00	
	Religare Invesco FMP Sr.XIX PL-A3	10	1,00,00,000	0	1000.00		0.00	
	Birla Sun Life Fixed Term Plan-Sr.GY(366 Days)-Growth	10	1,00,00,000	0	1000.00		0.00	
	UTI Fixed term Income Plan Sr. XV-III(366 Day)-Growth	10	1,00,00,000	0	1000.00		0.00	
	SBI Debt Fund Sr.366 Days-29 Regular	10	2,00,00,000	0	2000.00		0.00	
	JP Morgan India FMP Sr.21-Regular	10	1,50,00,000	0	1500.00		0.00	
	Kotak FMP Series 104-Growth	10	1,00,00,000	0	1000.00		0.00	
	IDFC Fixed Term Plan Sr.20 Regular	10	1,50,00,000	0	1500.00		0.00	
	LIC Nomura MF FMP Sr.66-371 Days-Growth Plan	10	1,50,00,000	0	1500.00		0.00	
	Tata FMP Series 42-Scheme I-Plan	10	2,00,00,000	0	2000.00		0.00	
	DSP BlackRock FMP S104-12Month-Regular-Growth-Dt.28.	10	1,00,00,000	0	1000.00		0.00	
ii)	Investment in Venture Capital Bonds					20000.00		20500.00
-	Kshitij Venture Capital Fund	385	2,50,000	0	962.50		0.00	
						962.50		0.00
	Total Investments					20962.50		20500.00
	Aggregate amount of unquoted investments					20962.50		20500.00

		Amount Rs. in Lacs
	As at 31st March, 2014	As at 31st March, 2013
19 Inventories		
(for basis of valuation, please refer note no. 3(e))		
Raw materials	8792.76	13567.61
Work-in-progress	2945.35	2561.72
Finished goods	14456.15	19578.68
Stock in trade	148.83	170.85
Stores and spares	4405.50	5034.57
Others - Fuel	309.73	446.16
	269.71	337.24
<ul> <li>Packing Materials</li> <li>By products</li> </ul>	367.37	356.58
- Carbon Credits	0.00	57.79
	946.81	1197.77
Total	31695.40	42111.20
20 Trade receivables		
(Unsecured, considered good, unless otherwise stated)		
Considered good		
Outstanding for a period exceeding 6 months	1702.33	1585.63
Others	29969.59	31503.17
	31671.92	33088.80
Considered Doubtful		
Outstanding for a period exceeding 6 months	14.70	15.53
	14.70	15.53
	31686.62	33104.33
Less: Provision for trade receivables	(14.70)	(15.53)
Total	31671.92	33088.80

			Amount Rs. in Lacs
		As at 31st March, 2014	As at 31st March, 2013
21	Cash and bank balances		
21.1	Cash & cash equivalents		
	Balances with banks in current accounts	552.12	1606.93
	Cash on hand	3.22	20.62
		555.34	1627.55
21.2	Other Bank Balances		
	- Unpaid Dividend	211.75	223.63
	<ul> <li>Margin Money against bank guarantees</li> </ul>	80.94	74.68
	- Bank deposits with original maturity of		
	more than 12 months	1.00	0.50
		293.69	298.81
	Less: Amount disclosed under note no. 17		
	- Other non-current assets	1.00	0.50
		292.69	298.31
	Total	848.03	1925.86
22	Short-term loans and advances		
	(Unsecured, considered good, unless otherwise stated)		
	Loans and advances to related parties (refer note number 50)		
	To subsidiary companies - Inter corporate deposits	0.00	500.00
	- Other dues	382.14	339.92
	Chara Application Manay	382.14 32.00	839.92 0.00
	Share Application Money		
		414.14	839.92
	Prepaid expenses	210.39	281.33
	Advances to suppliers Advances recoverable in cash or in kind	1316.52 228.24	2219.44 69.55
	Other receivables	1021.89	112.56
	Inter-corporate Deposits -Other companies	1186.95	0.00
	Balances in Excise, Service Tax and VAT Accounts	1203.69	2260.19
	Total	5581.82	5782.99
23	Other current assets		
	Asset held for sale	0.00	185.00
	Insurance claim lodged	0.00	84.11
	Un amortised premium on forward contract	0.00	405.10
	Interest accrued on		
	- Bank deposits	1.92	1.68
	- Inter corporate deposits	2182.34	806.53
	- Others	11.72	7.40
		2195.98	815.61
	Total	2195.98	1489.82

		Amount Rs. in Lacs
24 Revenue from operations (Continuing operations)	2013-2014	2012-2013
Sale of products Other operating revenues	121417.38 606.60	158521.47 9192.21
Other operating revenues	122023.98	167713.68
Less: Excise duty	7930.40	8105.59
Total	114093.58	159608.09
Details of sale of products		
Refrigerant Gases	12598.73	11707.40
Caustic Soda (Caustic Soda Lye & Flakes) Chloromethanes (Methylene Chloride, Chloroform	27980.37	29170.71
and Carbon Tetrachloride)	21821.94	19009.02
Poly Tetrafluoroethylene (PTFE)	43918.88	39258.56
Carbon Credit Revenue Other products	58.10 7108.96	44169.26 7100.93
Total	113486.98	150415.88
Other operating revenues	606.60	9192.21
Total	114093.58	159608.09
25 Other income		
Interest Income		
- on bank deposits	7.32	39.09
<ul> <li>on Inter corporate deposits</li> <li>(i) from subsidiary companies</li> </ul>	2818.33	3151.11
(ii) from other companies	112.90	37.74
on income tax refund	396.35	52.35
- others	326.18	7.40
Dividend Income	3661.08	3287.69
- on long term investments	46.20	41.28
- on current investments	5.21	2.15
<ul> <li>from joint venture company</li> </ul>	0.00	216.76
Profit on sale of investments (Net)	51.41	260.19
<ul> <li>on long term investments (Net of reversal of provision for diminution of Rs. 3828.78 lacs (previous year Nil)</li> </ul>	1137.29	134.86
- on current investments	82.18	330.42
	1219.47	465.28
Provision for doubtful debts written back	4.56	5.60
Liabilities written back Net gain on foreign currency translation and transactions	325.01 463.52	629.21 0.00
Rental income from operating leases	661.77	609.12
Miscellaneous income	119.13	433.29
Total	6505.95	5690.38
26 Cost of materials consumed		
Raw Materials consumed Packing Materials consumed	28092.50 3991.66	25444.93 4902.35
Total	32084.16	30347.28
Details of raw material consumed		
Fluorspar	7637.93	8718.32
Chloromethanes	651.68	564.40
Methanol	11025.33	8706.00
Others	8777.56	7456.21
Total	28092.50	25444.93



2013-2014         2013-2014           227         Purchases of Stock-in-Trade         92.52         209.56           Total         92.52         209.56           Details of purchases of stock-in-trade         92.52         209.56           Refrigerant Gases         60.75         38.00           Speciality Chemicals         92.52         209.56           Total         92.52         209.56           Speciality Chemicals         91.77         0.00           Physic Chemicals         92.52         209.56           Total         92.55         200.70           Carbon Credits         92.55         200.70           Carbon Credits         97.79         786.35           Carbon Credits         97.79         786.35           Carbon Credits         90.00         77.79           Details of opening and closing stock         179.70.00         2272.56.3           Finished Goods, By-Products & Carbon Credits         103.97.62         (Closing Stock / (Opening Stock / (Opening Stock / (Opening				Amount Rs. in Lacs
Purchases of Stock-in-Trade92.52209.56Total92.52209.56Details of purchases of stock-in-trade92.52209.56Refrigerant Gases60.7538.00Speciality Chemicals92.52209.56Total92.52209.56Z8Changes in inventories92.52209.56Opening Stock19749.5411563.31Finished Goods19749.5411563.31Work-inprogress22561.722249.91By-products57.797863.35Carbon Credits97.797863.35Vortin progress2945.352261.72By-products367.37395.58Carbon Credits90.0057.79Excise Duty on Stock of Finished Goods (Net)17917.7022725.63Finished Goods, By-Products & Carbon Credits0.0057.79Details of opening and closing stockClosing Stock / (Opening Stock)Closing Stock / (Opening Stock)Finished Goods, By-Products & Carbon Credits0.0057.79Details of opening and closing stock(Closing Stock / (Opening Stock)(Closing Stock / (Opening Stock)Carbon Credits0.0057.79Carbon Credits0.0057.79Poly Tetrafluoroethylene Chloride, Chloroform and Carbon Tetrachloride)628.15Carbon Credits0.0057.79Carbon Credits0.0057.79Carbon Credits0.0057.79Carbon Credits0.0057.79Carbon Credits0.00<			2013-2014	2012-2013
Total         92.52         200.56           Details of purchases of stock-in-trade Refrigerant Gases         60.75         38.00           Speciality Chemicals         31.77         0.00           PTFE Powder         0.00         171.56           Total         92.52         200.56           28         Changes in inventories Opening Stock         92.52         200.56           Powder         2561.72         2449.91         11563.31           Work-in-progress         2355.58         240.70           By-products         3355.58         240.70           Carbon Credits         22725.63         15140.27           Less : Closing Stock         19749.54         19749.54           Finished Goods         19749.54         22725.63           Less : Closing Stock         17917.70         222725.63           Finished Goods (Net)         (703.09)         77.71.83           Carbon Credits         0.00         57.79           Excise Duty on Stock of Finished Goods (Net)         (703.09)         77.71.83           Inrished Goods, By-Products & Carbon Credits         1960.87         5387.62)           Details of opening and closing stock         Closing Stock / (Opening Stock)         (Cosing Stock / (Opening Stock) <tr< th=""><th>27</th><th></th><th>0.2 5.2</th><th>200 56</th></tr<>	27		0.2 5.2	200 56
Details of purchases of stock-in-trade Refrigerant Gases         60.75         38.00           Speciality Chemicals         31.77         0.00           PTEF Powder         0.00         171.56           Total         92.52         209.56           Opening Stock         19749.54         11563.31           Finished Goods         19749.54         11563.31           Work-in-progress         2257.79         786.35           Prished Goods         19749.54         11563.31           Work-in-progress         22725.63         15140.27           Less : Closing Stock         19749.54         11563.31           Finished Goods         19749.54         240.70           Work-in-progress         22725.63         15140.27           By-products         2367.37         355.58           Carbon Credits         367.37         355.58           Carbon Credits         17917.70         22725.63           Details of opening and closing stock         Closing Stock/         (Closing Stock/           Finished Goods, By-Products & Carbon Credits         19917.70         22725.63           Details of opening and closing stock         Closing Stock/         (Closing Stock/         (Closing Stock/         (Closing Stock/         (Closing Stock/				
Refrigerant Gases         60.75         38.00           Speciality Chemicals         0.00         171.56           Total         92.52         209.56           28         Changes in inventories				
Speciality Chemicals         31.77         0.00           PTFE Powder         0.00         171.56           Total         92.52         205.56           28         Changes in inventories         0           Opening Stock         19749.54         11563.31           Work-in-progress         2561.72         2549.91           By-products         356.58         240.70           Carbon Credits         57.79         786.35           Less : Closing Stock         11510.27           Finished Goods         14604.98         19749.54           Vork-in-progress         2945.35         2561.72           By-products         367.37         356.58           Carbon Credits         0         57.79           Excise Duty on Stock of Finished Goods (Net)         (703.99)         77.10           ( Increase) / Decrease in Stock         4104.48         (7508.26)           Details of opening and closing stock         Closing Stock / (Opening Stock)         (Cosing Stock / (Opening Stock / Cosing Stock / Copening Stock /			60.75	38.00
Total         92.52         20056           28         Changes in inventories Opening Stock         19749.54         11563.31           Finished Goods         2561.72         2549.91           By-products         356.58         240.70           Carbon Credits         57.79         786.35           Less : Closing Stock         14604.98         19749.54           Finished Goods         14604.98         19749.54           Vork-in-progress         2945.35         2521.72           By-products         367.37         356.58           Carbon Credits         0.00         57.79           Details of opening and Closing stock         Closing Stock/         Closing Stock/           Finished Goods, By-Products & Carbon Credits         1960.87         5387.62           Chloromethanes (Methylene Chloride, Chloroform and Carbon Tetrachloride)         628.15         309.42           And Carbon Tetrachloride         0.00         57.79           Poly Tetrafluoroethylene (PTFE)         (13756.34)				
28         Changes in inventories Opening Stock         19749.54         11563.31           Finished Goods         19749.54         11563.31           Work-in-progress         2561.72         2549.91           By-products         356.58         240.70           Carbon Credits         77.79         785.35           Less : Closing Stock         22725.63         15140.27           Finished Goods         14604.98         19749.54           Work-in-progress         2245.35         2561.72           By-products         367.37         356.58           Carbon Credits         0.00         57.79           Excise Duty on Stock of Finished Goods (Net)         (703.09)         77.10           ( Increase) / Decrease in Stock         Closing Stock / (Opening Stock)         Closing Stock / (Opening Stock)         Closing Stock / (Opening Stock)           Potalis of opening and closing stock         Closing Stock / (Opening Stock)         Closing Stock / (Opening Stock)         Closing Stock / (Opening Stock)           Poly Tetrafluoroethylene Chloride, Chloroform         628.15         309.42           and Carbon Tetrachloride)         (13756.34)         (827.23)           Poly Tetrafluoroethylene (PIFE)         (13756.34)         (20163.91)           Carbon Credits         0 <th></th> <th></th> <th>0.00</th> <th>171.56</th>			0.00	171.56
Opening Stock         19749.54         11563.31           Finished Goods         19749.54         11563.31           Work-in-progress         2561.72         2549.91           By-products         356.58         240.70           Carbon Credits         77.9         763.55           Less : Closing Stock         19749.54         15140.27           Finished Goods         14604.98         19749.54           Work-in-progress         22725.63         15140.27           By-products         367.37         355.58           Carbon Credits         0.00         57.79           Excise Duty on Stock of Finished Goods (Net)         (703.09)         77.10           ( Increase) / Decrease in Stock         1104.84         (7508.26)           Details of opening and closing stock         Closing Stock / (Opening Stock)         Closing Stock / (Opening Stock)           Finished Goods, By-Products & Carbon Credits         1984.20         (6437.62)         (6387.62)           Refrigerant Gases         1960.87         5387.62         (6387.62)         (6387.62)           Carbon Tetrachloride)         Non Tetrachloride         11712.05         1375.63         (627.43)         (627.24)         (416.75)           Poly Tetrafluoroethylene (PIFE)         (13		Total	92.52	209.56
Opening Stock         19749.54           Finished Goods         19749.54         11563.31           Work-in-progress         2561.72         2549.91           By-products         356.58         240.70           Carbon Credits         77.9         76335           Less : Closing Stock         22725.63         115140.27           Finished Goods         14604.98         19749.54           Work-in-progress         2243.35         2561.72           By-products         367.37         355.58           Carbon Credits         0.00         57.79           Excise Duty on Stock of Finished Goods (Net)         (703.09)         77.10           ( Increase) / Decrease in Stock         Closing Stock / (Opening Stock)         Closing Stock / (Opening Stock)           Finished Goods, By-Products & Carbon Credits         1960.87         5387.62           Refrigerant Gases         1960.87         5387.62           Carbon Tetrachloride         Chloromethanes (Methylene Chloride, Chloroform         628.15         399.42           and Carbon Tetrachloride)         (1977.30         (1775.34)         (627.28)           Carbon Credits         0.00         57.79         (763.39)           Others         (652.74)         (416.75)         39	28	Changes in inventories		
Work-in-progress         2561.72         2549.91           By-products         356.56         240.70           Carbon Credits         22725.63         15140.27           Less : Closing Stock         22725.63         15140.27           Finished Goods         14604.98         19749.54           Work-in-progress         2363.77         355.58           Carbon Credits         367.37         355.58           Carbon Credits         0.00         57.79           Verk-in-progress         200.00         57.79           Excise Duty on Stock of Finished Goods (Net)         (703.09)         77.10           ( Increase) / Decrease in Stock         4104.84         (7508.26)           Details of opening and closing stock         Closing Stock / (Opening Stock)         (Opening Stock)           Finished Goods, By-Products & Carbon Credits         1960.87         5387.62           Chloromethanes (Methylene Chloride, Chloroform         638.76         309.42           and Carbon Tetrachloride)         (13775.34)         (8270.28)           Others         651.28         652.74)           Carbon Credits         (13756.34)         (627.08)           Others         651.28         639.78)           Others         651.28				
By-products         356.58         240.70           Carbon Credits         57.79         786.35           Less : Closing Stock         115140.27           Finished Goods         14604.98         19749.54           Work-in-progress         22725.63         15140.27           By-products         367.37         356.58           Carbon Credits         0         57.79           By-products         367.37         356.58           Carbon Credits         0         57.79           Details of opening and closing stock         (703.09)         77.10           Inshed Goods, By-Products & Carbon Credits         (S387.62)         (2632.68)           Potalis of opening and closing stock         Closing Stock/ (Opening Stock)         (Cosing Stock (Opening Stock)           Chloromethanes (Methylene Chloride, Chloroform         628.15         309.42           and Carbon Tetrachloride)         (13756.34)         (8270.28)           Poly Tetrafluoroethylene (PTFE)         (13756.34)         (8270.28)           Carbon Credits         0.00         57.79           Others         652.74)         (484.30)           Mork-in-progress         (39.78)         (20163.91)           Refrigerant Gases         (20163.91)         (12590		Finished Goods	19749.54	11563.31
Carbon Credits         57.79         786.35           Less : Closing Stock         15140.27           Finished Goods         14604.98         19749.54           Work-in-progress         2945.35         2561.72           By-products         367.37         356.58           Carbon Credits         0.00         57.79           Excise Duty on Stock of Finished Goods (Net)         (703.09)         77.10           ( Increase) / Decrease in Stock         4104.84         (7508.26)           Details of opening and closing stock         Closing Stock / (Opening Stock)         Closing Stock / (Opening Stock)           Finished Goods, By-Products & Carbon Credits         1960.87         5387.62           Refrigerant Gases         1960.87         5387.62           Chloromethanes (Methylene Chloride, Chloroform         628.15         309.42           and Carbon Tetrachloride)         (13756.34)         (8270.28)           Carbon Credits         0.00         57.79           Others         652.74)         (484.30)           Mork-in-progress         (20163.91)         (12590.36)           Refrigerant Gases         (237.88)         (657.7)           Others         643.60         58.98           Acrbon Credits         0.00			2561.72	2549.91
Less : Closing Stock         15140.27           Finished Goods         14604.98         19749.54           Work-in-progress         2945.35         2561.72           By-products         367.37         355.58           Carbon Credits         0.00         57.79           Excise Duty on Stock of Finished Goods (Net)         (703.09)         77.10           ( Increase) / Decrease in Stock         4104.84         (7508.26)           Details of opening and closing stock         Closing Stock / (Opening Stock)         (Closing Stock / (Opening Stock)           Finished Goods, By-Products & Carbon Credits         1960.87         5387.62           Refrigerant Gases         1960.87         5387.62           Chloromethanes (Methylene Chloride, Chloroform         628.15         309.42           and Carbon Tetrachloride)         (13756.34)         (8270.28)           Poly Tetrafluoroethylene (PTFE)         11712.05         13756.34           Others         657.79)         (786.35)           Others         (33.76)         (33.76)           Work-in-progress         (33.76)         (33.76)           Refrigerant Gases         (33.76)         (20163.91)           Others         (652.74)         (4484.30)           Others				
Less : Closing Stock         14604.98         19749.54           Finished Goods         2945.35         22561.72           By-products         367.37         356.58           Carbon Credits         0.00         57.79           Excise Duty on Stock of Finished Goods (Net)         (703.09)         77.10           ( Increase) / Decrease in Stock         4104.84         (7508.26)           Details of opening and closing stock         Closing Stock / (Opening Stock)         Closing Stock / (Opening Stock)           Finished Goods, By-Products & Carbon Credits         1960.87         5387.62)           Chloromethanes (Methylene Chloride, Chloroform and Carbon Tetrachloride)         (309.42)         (416.75)           Poly Tetrafluoroethylene (PTFE)         11712.05         13256.34           Carbon Credits         671.28         652.74)           Others         671.28         652.74)           Mork-in-progress         (20163.91)         (12563.91)           Refrigerant Gases         (39.78)         (39.71)           Chloromethanes (Methylene Chloride, Chloroform and Caston Tetrachloride)         671.28         652.74)           Others         671.28         652.74)         (484.30)           Carbon Credits         0.00         57.79         (2163.91)		Carbon Credits	57.79	786.35
Finished Goods         194604.98         19749.54           Work-in-progress         2945.35         2561.72           By-products         367.37         355.58           Carbon Credits         0.00         57.79           Excise Duty on Stock of Finished Goods (Net)         (703.09)         771.0           ( Increase) / Decrease in Stock         4104.84         (7508.26)           Details of opening and closing stock         Closing Stock / (Opening Stock)         Closing Stock / (Opening Stock)           Finished Goods, By-Products & Carbon Credits         1960.87         5387.62           Refrigerant Gases         (5387.62)         (2632.68)           Chloromethanes (Methylene Chloride, Chloroform and Carbon Tetrachloride)         (309.42)         (416.75)           Poly Tetrafluoroethylene (PTFE)         11712.05         13756.34           Carbon Credits         0.00         57.79           Others         671.28         652.74)           Mork-in-progress         (20163.91)         (12590.36)           Refrigerant Gases         (39.78)         39.78           Others         (4.84         4.16           (20163.91)         (12590.36)         (2159.36)           Others         (4.84         4.16           (2458.			22725.63	15140.27
Work-in-progress         2945.35         2561.72           By-products         367.37         336.58           Carbon Credits         0.00         57.79           Excise Duty on Stock of Finished Goods (Net)         (703.09)         77.10           ( Increase) / Decrease in Stock         4104.84         (7508.26)           Details of opening and closing stock         Closing Stock / (Opening Stock)         Closing Stock / (Opening Stock)           Finished Goods, By-Products & Carbon Credits         1960.87         5387.62           Refrigerant Gases         1960.87         5387.62           Chloromethanes (Methylene Chloride, Chloroform         628.15         309.42           and Carbon Tetrachloride)         (13756.34)         (8270.28)           Poly Tetrafluoroethylene (PTFE)         11712.05         13756.34           Carbon Credits         0.00         57.79           Others         6517.28         652.74           Mork-in-progress         42.85         39.78           Refrigerant Gases         23.78         651.72           Others         613.78         652.74           Carbon Credits         0.00         57.79           Others         63.78         632.74           (20163.91)         (20163.91)<				
By-products         367.37         356.58           Carbon Credits         0.00         57.79           Excise Duty on Stock of Finished Goods (Net)         (703.09)         77.10           ( Increase) / Decrease in Stock         4104.84         (7508.26)           Details of opening and closing stock         Closing Stock/ (Opening Stock)         Closing Stock/ (Opening Stock)         Closing Stock/ (Opening Stock)           Finished Goods, By-Products & Carbon Credits Refrigerant Gases         1960.87         5387.62           Chloromethanes (Methylene Chloride, Chloroform and Carbon Tetrachloride)         628.15         309.42           Poly Tetrafluoroethylene (PTFE)         11772.05         13756.34           Carbon Credits         0.00         57.79           Others         671.28         652.74           Mork-in-progress Refrigerant Gases         (20163.91)         (12590.36)           Work-in-progress Refrigerant Gases         39.78         39.78           Refrigerant Gases         (39.78)         (39.71)           Chloromethanes (Methylene Chloride, Chloroform and Carbon Tetrachloride)         14972.35         20163.91           Others         42.85         39.78         39.78           Chloromethanes (Methylene Chloride, Chloroform and Carbon Tetrachloride)         (2458.80)         (2440.62) <th></th> <td></td> <td></td> <td></td>				
Carbon Credits         0.00         57.79           Excise Duty on Stock of Finished Goods (Net)         (703.09)         77.10           ( Increase) / Decrease in Stock         4104.84         (7508.26)           Details of opening and closing stock         Closing Stock / (Opening Stock)         Closing Stock / (Opening Stock)         Closing Stock / (Opening Stock)           Finished Goods, By-Products & Carbon Credits Refrigerant Gases         1960.87         5387.62)           Chloromethanes (Methylene Chloride, Chloroform and Carbon Tetrachloride)         628.15         309.42           Poly Tetrafluoroethylene (PTFE)         117712.05         51756.34           Carbon Credits         0.00         57.79           Others         671.28         652.74           Mork-in-progress Refrigerant Gases         42.85         39.78           Vork-in-progress Refrigerant Gases         42.85         39.78           Others         671.28         652.74           Chloromethanes (Methylene Chloride, Chloroform and Carbon Tetrachloride)         14972.35         20163.91           Vork-in-progress Refrigerant Gases         39.78         39.78           Others         42.85         39.79           Others         643.89         (65.72)           Poly Tetrafluoroethylene (PTFE)         2752.42 </th <th></th> <td></td> <td></td> <td></td>				
Excise Duty on Stock of Finished Goods (Net)         17917.70 (703.09)         22725.63 77.10           (Increase) / Decrease in Stock         4104.84         (7508.26)           Details of opening and closing stock         Closing Stock / (Opening Stock)         Closing Stock / (Opening Stock)         Closing Stock / (Opening Stock)           Finished Goods, By-Products & Carbon Credits Refrigerant Gases         1960.87 (5387.62)         5387.62 (2632.68)           Chloromethanes (Methylene Chloride, Chloroform and Carbon Tetrafluoroethylene (PTFE)         11712.05 (13756.34)         13756.34 (8270.28)           Carbon Credits         0.00 (57.79)         57.79 (786.35)           Others         671.28 (652.74)         652.74 (484.30)           Total         14972.35 (20163.91)         20163.91 (12590.36)           Work-in-progress and Carbon Tetrachloride)         (39.78) (65.72)         39.78 (65.72)           Poly Tetrafluoroethylene Chloride, Chloroform and Carbon Tetrachloride)         (39.78) (2458.80)         657.72           Poly Tetrafluoroethylene (PTFE)         2752.42         2458.80 (2440.62)         657.72           Poly Tetrafluoroethylene (PTFE)         2752.42         2458.80 (2440.62)         657.72           Poly Tetrafluoroethylene (PTFE)         2752.42         2458.80 (2440.62)         657.72           Poly Tetrafluoroethylene (PTFE)         2752.42				
Excise Duty on Stock of Finished Goods (Net)       (703.09)       77.10         ( Increase) / Decrease in Stock       4104.84       (7508.26)         Details of opening and closing stock       Closing Stock / (Opening Stock)       Closing Stock / (Opening Stock)       Closing Stock / (Opening Stock)         Finished Goods, By-Products & Carbon Credits       1960.87       5387.62)       (2632.68)         Chloromethanes (Methylene Chloride, Chloroform       628.15       309.42         and Carbon Tetrachloride)       (309.42)       (416.75)         Poly Tetrafluoroethylene (PTFE)       11712.05       113756.34)         Carbon Credits       0.00       57.79)         Others       611.28       652.74)         Refrigerant Gases       41.4972.35       20163.91)         Others       61.28.5       39.78         Mork-in-progress       (39.78)       (39.78)         Refrigerant Gases       42.85       39.78         Othoromethanes (Methylene Chloride, Chloroform       1455.60       58.98         and Carbon Tetrachloride)       (39.78)       (39.78)         Poly Tetrafluoroethylene (PTFE)       2752.42       2458.80         Others       4.48       4.16         Others       4.48       4.16         Othe		Carbon Credits		
( Increase) / Decrease in Stock4104.84(7508.26)Details of opening and closing stockClosing Stock / (Opening Stock)Closing Stock / (Opening Stock)Closing Stock / (Opening Stock)Finished Goods, By-Products & Carbon Credits Refrigerant Gases1960.875387.62Chloromethanes (Methylene Chloride, Chloroform and Carbon Tetrachloride)628.15309.42Poly Tetrafluoroethylene (PTFE)11712.0513756.34Carbon Credits0.0057.79Carbon Credits0.0057.79Others671.28652.74Ital14972.3520163.91Vork-in-progress Refrigerant Gases220163.91(12590.36)Nork-in-progress Refrigerant Gases42.8539.78Others(39.78)(39.71)58.98Chloromethanes (Methylene Chloride, Chloroform and Carbon Tetrachloride)145.6058.98Poly Tetrafluoroethylene (PTFE)2752.422458.80Chloromethanes (Methylene Chloride, Chloroform and Carbon Tetrachloride)145.6058.98Poly Tetrafluoroethylene (PTFE)2752.422458.80Chloromethanes (Methylene Chloride, Chloroform and Carbon Tetrachloride)(2458.80)(2440.62)Poly Tetrafluoroethylene (PTFE)2752.422458.80Chloromethanes (Methylene Chloride, Chloroform and Carbon Tetrachloride)(38.98)(65.72)Poly Tetrafluoroethylene (PTFE)2752.422458.80Chloromethanes (Methylene Chloride, Chloroform and Carbon Tetrachloride)(2458.80)(2440.62)Chlorom				
Details of opening and closing stockClosing Stock / (Opening Stock)Closing Stock / (Opening Stock)Finished Goods, By-Products & Carbon Credits Refrigerant Gases1960.875387.62(5387.62)(2632.68)309.42Chloromethanes (Methylene Chloride, Chloroform and Carbon Tetrachloride)628.15309.42Poly Tetrafluoroethylene (PTFE)11712.0513756.34Carbon Credits0.0057.79Others671.28652.74(652.74)(484.30)Ital14972.3520163.91Vork-in-progress Refrigerant Gases42.8539.78Nork-in-progress and Carbon Tetrachloride)(55.27)652.74Chloromethanes (Methylene Chloride, Chloroform and Carbon Tetrachloride)145.6058.98Vork-in-progress Refrigerant Gases42.8539.78Others44.8539.78Others(416)(58.98)Chloromethanes (Methylene Chloride, Chloroform and Carbon Tetrachloride)(58.98)(65.72)Poly Tetrafluoroethylene (PTFE)2752.422458.80Others4.484.16(416)(386)Chloromethanes (Methylene Chloride, Chloroform and Carbon Tetrachloride)(58.98)(65.72)Poly Tetrafluoroethylene (PTFE)2752.422458.80Others4.484.16(416)(3.86)(2440.62)Chloromethanes (Methylene Chloride, Chloroform and Carbon Tetrachloride)(36.91)Chloromethanes (Methylene (PTFE)2752.422458.80(2		-		
(Opening Stock)         (Opening Stock)           Finished Goods, By-Products & Carbon Credits Refrigerant Gases         1960.87         5387.62           Chloromethanes (Methylene Chloride, Chloroform         628.15         309.42           and Carbon Tetrachloride)         (309.42)         (416.75)           Poly Tetrafluoroethylene (PTFE)         11712.05         13756.34           Carbon Credits         0.00         57.79           Carbon Credits         0.00         57.79           Others         (552.74)         (484.30)           Total         14972.35         20163.91           Work-in-progress and Carbon Tetrachloride, Chloroform         (39.78)         39.78           Refrigerant Gases         42.85         39.78           Othoromethanes (Methylene Chloride, Chloroform         (58.98)         (65.72)           Poly Tetrafluoroethylene (PTFE)         2752.42         2458.80           Others         (2405.80)         (24406.62)           Poly Tetrafluoroethylene (PTFE)         2752.42         2458.80           Others         (2458.80)         (24406.22)           Others         4.48         4.16           (4.16)         (3.86)         (2458.80)		( Increase) / Decrease in Stock	4104.84	(7508.26)
(Opening Stock)         (Opening Stock)           Finished Goods, By-Products & Carbon Credits Refrigerant Gases         1960.87         5387.62           Chloromethanes (Methylene Chloride, Chloroform         628.15         309.42           and Carbon Tetrachloride)         (309.42)         (416.75)           Poly Tetrafluoroethylene (PTFE)         11712.05         13756.34           Carbon Credits         0.00         57.79           Carbon Credits         0.00         57.79           Others         (552.74)         (484.30)           Total         14972.35         20163.91           Work-in-progress and Carbon Tetrachloride, Chloroform         (39.78)         39.78           Refrigerant Gases         42.85         39.78           Othoromethanes (Methylene Chloride, Chloroform         (58.98)         (65.72)           Poly Tetrafluoroethylene (PTFE)         2752.42         2458.80           Others         (2405.80)         (24406.62)           Poly Tetrafluoroethylene (PTFE)         2752.42         2458.80           Others         (2458.80)         (24406.22)           Others         4.48         4.16           (4.16)         (3.86)         (2458.80)		Details of opening and closing stock	Closing Stock /	Closing Stock /
Refrigerant Gases         1960.87 (5387.62)         5387.62 (2632.68)           Chloromethanes (Methylene Chloride, Chloroform and Carbon Tetrachloride)         628.15 (309.42)         309.42 (416.75)           Poly Tetrafluoroethylene (PTFE)         11712.05 (13756.34)         13756.34 (8270.28)           Carbon Credits         0.00 (57.79)         57.79 (786.35)           Others         652.74)         (484.30)           Total         14972.35 (20163.91)         20163.91 (12590.36)           Work-in-progress Refrigerant Gases         42.85 (39.78)         39.78 (39.71)           Chloromethanes (Methylene Chloride, Chloroform and Carbon Tetrachloride)         1455.60 (55.72)         58.98)           Poly Tetrafluoroethylene (PTFE)         2752.42         2458.80 (2440.62)           Others         4.48 (4.16)         (3.86)           Total         1455.60         58.98				
(5387.62)         (2632.68)           Chloromethanes (Methylene Chloride, Chloroform         628.15         309.42           and Carbon Tetrachloride)         (309.42)         (416.75)           Poly Tetrafluoroethylene (PTFE)         11712.05         13756.34           Carbon Credits         0.00         57.79           Carbon Credits         0.00         57.79           Others         671.28         652.74           Mork-in-progress         (652.74)         (484.30)           Refrigerant Gases         11972.35         20163.91           Mork-in-progress         (39.78)         (39.71)           Chloromethanes (Methylene Chloride, Chloroform         145.60         58.98           and Carbon Tetrachloride)         (58.98)         (65.72)           Poly Tetrafluoroethylene (PTFE)         2752.42         2458.80           Others         4.48         4.16           Others         4.48         4.16           Others         4.48         4.16				
Chloromethanes (Methylene Chloride, Chloroform and Carbon Tetrachloride)         628.15         309.42           and Carbon Tetrachloride)         (309.42)         (416.75)           Poly Tetrafluoroethylene (PTFE)         11712.05         13756.34           Carbon Credits         0.00         57.79           Carbon Credits         0.00         57.79           Others         671.28         652.74           (652.74)         (484.30)         (12590.36)           Work-in-progress         (20163.91)         (12590.36)           Refrigerant Gases         39.78         39.78           and Carbon Tetrachloride)         (58.98)         (65.72)           Poly Tetrafluoroethylene Chloride, Chloroform         145.60         58.98           and Carbon Tetrachloride)         (58.98)         (65.72)           Poly Tetrafluoroethylene (PTFE)         2752.42         2458.80           Others         4.48         4.16           (4.16)         (3.86)         (2440.62)		Refrigerant Gases		
and Carbon Tetrachloride)       (309.42)       (416.75)         Poly Tetrafluoroethylene (PTFE)       11712.05       13756.34         Carbon Credits       (13756.34)       (8270.28)         Carbon Credits       0.00       57.79         Others       671.28       652.74         Total       14972.35       20163.91         Work-in-progress       (20163.91)       (12590.36)         Refrigerant Gases       42.85       39.78         Garbon Tetrachloride)       (55.72)       20163.91         Poly Tetrafluoroethylene Chloride, Chloroform       145.60       58.98         and Carbon Tetrachloride)       (58.98)       (65.72)         Poly Tetrafluoroethylene (PTFE)       2752.42       2458.80)         Others       4.48       4.16         (41.6)       (3.86)       (2440.62)         Others       2455.35       2561.72		Chloromethanes (Methylene Chloride, Chloroform		
Poly Tetrafluoroethylene (PTFE)       11712.05       13756.34         Carbon Credits       0.00       57.79         Carbon Credits       0.00       57.79         Others       671.28       652.74         (652.74)       (484.30)       20163.91         Total       14972.35       20163.91         Work-in-progress       (20163.91)       (12590.36)         Refrigerant Gases       42.85       39.78         Chloromethanes (Methylene Chloride, Chloroform and Carbon Tetrachloride)       (58.98)       (65.72)         Poly Tetrafluoroethylene (PTFE)       2752.42       2458.80)         Others       4.48       4.16         (4.16)       (3.86)       (2440.62)         Others       2945.35       2561.72				
Carbon Credits       (13756.34)       (8270.28)         Carbon Credits       0.00       57.79         Others       671.28       652.74         Others       (652.74)       (484.30)         Total       14972.35       20163.91         Work-in-progress       (20163.91)       (12590.36)         Refrigerant Gases       39.78       39.78         Othoromethanes (Methylene Chloride, Chloroform and Carbon Tetrachloride)       (58.98)       (39.71)         Poly Tetrafluoroethylene (PTFE)       2752.42       2458.80         Others       4.48       4.16         (4.16)       (3.86)         Total       2945.35       2561.72				
Others         (57.79)         (786.35)           Others         671.28         652.74           (652.74)         (484.30)           14972.35         20163.91           (20163.91)         (12590.36)           Work-in-progress         (39.78)           Refrigerant Gases         (39.78)           Chloromethanes (Methylene Chloride, Chloroform and Carbon Tetrachloride)         (58.98)           Poly Tetrafluoroethylene (PTFE)         2752.42           Others         4.48           (4.16)         (3.86)           Total         (4.16)			(13756.34)	(8270.28)
Others         671.28 (652.74)         652.74 (484.30)           Total         14972.35 (20163.91)         20163.91 (12590.36)           Work-in-progress Refrigerant Gases         42.85 (39.78)         39.78 (39.78)           Chloromethanes (Methylene Chloride, Chloroform and Carbon Tetrachloride)         145.60 (58.98)         58.98 (65.72)           Poly Tetrafluoroethylene (PTFE)         2752.42 (2458.80)         2458.80 (2440.62)           Others         4.48 (4.16)         4.16 (3.86)           Total         2945.35         2561.72		Carbon Credits	0.00	57.79
Total         (652.74)         (484.30)           14972.35         20163.91         (12590.36)           Work-in-progress         (20163.91)         (12590.36)           Refrigerant Gases         42.85         39.78           (39.78)         (39.78)         (39.71)           Chloromethanes (Methylene Chloride, Chloroform and Carbon Tetrachloride)         145.60         58.98           Poly Tetrafluoroethylene (PTFE)         2752.42         2458.80           Others         4.48         4.16           (4.16)         (3.86)         (3.86)           Total         2945.35         2561.72				
Total         14972.35 (20163.91)         20163.91 (12590.36)           Work-in-progress Refrigerant Gases         42.85         39.78           Chloromethanes (Methylene Chloride, Chloroform and Carbon Tetrachloride)         145.60         58.98           Poly Tetrafluoroethylene (PTFE)         2752.42         2458.80           Others         4.48         4.16           (4.16)         (3.86)           Total         2945.35         2561.72		Others		
Work-in-progress Refrigerant Gases         (20163.91)         (12590.36)           Chloromethanes (Methylene Chloride, Chloroform and Carbon Tetrachloride)         42.85         39.78           Poly Tetrafluoroethylene (PTFE)         (39.78)         (39.71)           Others         4.48         4.16           (4.16)         (3.86)           Total         2945.35         2561.72				
Work-in-progress Refrigerant Gases         42.85         39.78           Chloromethanes (Methylene Chloride, Chloroform and Carbon Tetrachloride)         (39.78)         (39.71)           Poly Tetrafluoroethylene (PTFE)         (58.98)         (65.72)           Others         4.48         4.16           (3.86)         (3.86)           Total         2945.35         2261.72		Total		
Refrigerant Gases       42.85       39.78         (39.78)       (39.71)         Chloromethanes (Methylene Chloride, Chloroform and Carbon Tetrachloride)       145.60       58.98         Poly Tetrafluoroethylene (PTFE)       2752.42       2458.80         Others       4.48       4.16         (4.16)       (3.86)         Total       2945.35       2561.72			(20163.91)	(12590.36)
(39.78)       (39.71)         Chloromethanes (Methylene Chloride, Chloroform       145.60       58.98         and Carbon Tetrachloride)       (58.98)       (65.72)         Poly Tetrafluoroethylene (PTFE)       2752.42       2458.80         Others       4.48       4.16         (4.16)       (3.86)         Total       2945.35       2561.72				
Chloromethanes (Methylene Chloride, Chloroform       145.60       58.98         and Carbon Tetrachloride)       (58.98)       (65.72)         Poly Tetrafluoroethylene (PTFE)       2752.42       2458.80         Others       4.48       4.16         (4.16)       (3.86)       (3.86)         Total       2945.35       2561.72		Refrigerant Gases		
and Carbon Tetrachloride)       (58.98)       (65.72)         Poly Tetrafluoroethylene (PTFE) <b>2752.42</b> 2458.80         Others       (2458.80)       (2440.62)         Others <b>4.48</b> 4.16         (4.16)       (3.86)       (3.86)         Total <b>2945.35</b> 2561.72		Chloromethanes (Methylene Chloride, Chloroform		
(2458.80)         (2440.62)           Others         4.48         4.16           (4.16)         (3.86)           Total         2945.35         2561.72				
Others         4.48         4.16           (4.16)         (3.86)           Total         2945.35         2561.72		Poly Tetrafluoroethylene (PTFE)		
(4.16)         (3.86)           Z945.35         2561.72			· · · ·	
Total 2945.35 2561.72		Others		
		ΙΟΤΑΙ		1
			(2501.72)	

			Amount Rs. in Lacs
		2013-2014	2012-2013
29	Employee benefits expense		
	Salaries and wages	7324.46	6783.90
	Contribution to provident and other funds	328.10	303.87
	Gratuity	115.72	132.71
	Staff welfare expenses		232.85
	Total	8069.45	7453.33
30	Finance costs		
	Interest expense	4348.94	5808.98
	Other borrowing costs	63.85	140.97
	Net loss on foreign currency translation and transactions	1115.67	944.65
	Total	5528.46	6894.60
31	Depreciation and amortization expense		
	Depreciation on Tangible assets	9709.45	9303.29
	Amortization of Intangible assets	460.67	334.98
	Total	10170.12	9638.27
32	Other expenses		
	Stores and Spare Consumed	4404.78	3728.42
	Power and Fuel	29920.73	29069.80
	Freight and Octroi	3382.80	3118.69
	Insurance	419.20	488.69
	Excise Duty, Custom Duty and Sales Tax	1085.53	548.36
	Production Labour Charges	1156.77	1036.94
	Processing Charges	80.63	72.24
	Factory Expenses	737.92	995.67
	Repairs to		
	- Buildings	258.53	227.21
	- Machinery	2222.99	1516.24
	- Others	287.85	253.77
		2769.37	1997.22
	Directors' Sitting Fees	6.20	5.80
	Commission to Director	96.92	609.54
	Rent	174.66	204.07
	Rates and Taxes	241.95	230.48
	Travelling and Conveyance Communication expenses	1220.70 164.68	1096.55
	Legal and Professional Fees and Expenses	164.68	162.20 2008.15
	Lease Rentals and Hire Charges	513.77	833.43
	Loss on retirement /disposal of fixed assets (Net)	5.00	104.64
	Net loss on foreign currency translation and transactions	0.00	8196.83
	Provision for doubtful debts	3.72	10.76
	Provision for diminution in value of investments (Net)- Long term	393.72	486.28
	Investment written off (net of provision of Rs. Nil		
	(previous year Rs.568.50 lacs))	0.00	6.50
	Bad debts and remission (net of provision for doubtful debts		
	of Rs. Nil (previous year Rs.4.70 lacs)	16.85	18.06
	Expenditure on Sustainable Development Plan	41.74	73.71
	Commission	426.07	407.02
	Royalty Missellanceus Expenses	72.41	3.19
	Miscellaneous Expenses	1757.91	3366.46
	Total	50765.54	58879.70

### 33. Securities and terms of loans taken:

# a) Secured loans :

Foreign Currency Term Loan of Rs.21897.93 lacs (previous year Rs.23489.85 lacs) from Axis Bank Limited is secured by way of first charge on all movable and immovable assets of Mahidad (36 MW), Gujarat, and exclusive charge on movable fixed asset of DPTFE plant located at Plot No.12-A, GIDC Estate, Village – Dahej, Taluka Vagra, District Bharuch, Gujarat. Further, the lender also has a charge/lien over the Receivables and escrow account relating to Mahidad (36 MW). The term loan is repayable in 40 equal quarterly instalments starting from 15th June 2012 and carries interest @ 3 months LIBOR plus 4.25% p.a. Out of total sanctioned ECB of USD 49 million, ECB of USD 25 million is at the rate of 11.26% p.a. w.e.f. 11<sup>th</sup> October, 2012, being hedged.

Foreign Currency Term Loan of Rs. 8877.81 lacs (previous year Rs. 8940.24 lacs) from ICICI Bank Limited is secured by way of an exclusive first ranking security interest/ mortgage/hypothecation on movable and immovable fixed assets including cash flow and receivables of project assets, Mahidad (14 MW). Further, the lender also has a charge/lien over the escrow account. The lender has charge/lien on companies investment in mutual fund (2 crore unit of Tata Fixed Maturity plan series 42 Scheme I plan A Growth mutual fund, Folio No 2661548/08) of Rs. 20 crore only. The term loan is repayable in 20 equal half yearly instalments starting from 20<sup>th</sup> September, 2013 and carries interest @ 6 months LIBOR plus 4.14% p.a.

Foreign Currency Term Loan of Rs. 4516.50 lacs (previous year Rs.6774.75 lacs) from DBS Bank Limited is secured by first pari passu charge over moveable fixed assets of the Company at Plot No.12-A, GIDC Estate, Village – Dahej, Taluka Vagra, District Bharuch except assets pertaining to 18 MW coal based captive power plant, DPTFE & PTPTFE plant. The term loan is repayable in 16 equal quarterly instalments starting from 14<sup>th</sup> April, 2012 and carries interest @ 8.65% p.a.

Foreign Currency Term Loan of Rs. Nil (previous year Rs. 1400.13 lacs) from BNP Paribas Limited was secured by hypothecation of all movable property of the Company's 18 MW coal based captive power plant situated at Plot No.12-A, GIDC Estate, Village – Dahej, Taluka Vagra, District Bharuch, Gujarat. The term loan was repayable in 16 equal quarterly instalments starting from 9<sup>th</sup> April, 2010 and carried interest @ 7.07% p.a.

Foreign Currency unsecured Term Loan of Rs. Nil (previous year Rs.417.28 lacs) from Citibank NA was secured by first pari passu charge over Company's fixed assets situated at Survey No.16/3, 26 and 27, Village Ranjitnagar, Taluka Goghamba, District Panchmahals, Gujarat (Security was never created). The term loan was repayable in 16 equal quarterly instalments starting from 3<sup>rd</sup> July, 2009 and was carrying interest @ 6 months LIBOR plus 4.00% p.a.

Working Capital Demand Loans (WCDL) of Rs.2500 lacs (previous year Rs Nil) and over draft facility of Rs.2107.28 lacs (previous year Rs. 1559.82 lacs) from HDFC Bank Limited is secured by first pari passu charge over stock and book debts of the Company's Dahej Plant situated at Plot No.12-A, GIDC Estate, Village – Dahej, Taluka Vagra, District Bharuch, Gujarat. The WCDL loan is for a period of 180 days and carries interest @ 10.00% p.a. Over draft facility carries interest @ 11.40% p.a.

Working Capital Loans in the form of buyers credit of Rs. 767.28 lacs (previous year Rs. 1590.57 lacs), over draft facility of Rs. Nil, (previous year Rs. 2870.00 Lacs) and FCNR loan facility of Rs. 3860.13 lacs (previous year Rs. Nil) from The Royal Bank of Scotland is secured by way of first pari passu charge in favour of the bank by way of hypothecation over the borrower's stock and receivables, both present and future of the Company's unit at Plot No.12-A, GIDC Estate, Village – Dahej, Taluka Vagra, District Bharuch, Gujarat. Buyer's credit is repayable in 118 days to 327 days carrying interest ranging @ 4 month LIBOR plus 1.00% to 11 month LIBOR plus 0.90%, and overdraft facility was repayable on demand and was carrying interest @ 9.90% p.a., FCNR loan facility is granted for 214 days tenure at cost of 3 month LIBOR plus 1.65%.

### b) Unsecured loans:

Foreign Currency working capital unsecured loans in the form of Buyers credit of Rs. Nil (previous year Rs. 108.42 lacs), PCFC loan of Rs.2424.52 lacs (previous year Rs. 11705.15 lacs) and FCNR facility of Rs.5344.58 lacs (previous year Rs. 3225.96 lacs) from various banks are repayable in the period ranging from 177 days to 360 days carrying interest ranging @ 9 month LIBOR plus 0.60% to 12 month LIBOR plus 2.25%, and 3 month EURIBOR plus 1.75% & 6 month EURIBOR plus 1.00%.

Unsecured overdraft facility from The Royal Bank of Scotland amounting to Rs. Nil (previous year Rs. 12060.15 lacs) was repayable on demand & was carrying interest @ 9.90% p.a.

Unsecured Working Capital Loans in the form of buyers credit of Rs. 490.53 lacs (previous year Rs Nil) from ICICI Bank Limited is repayable in 297 days to 300 days carrying interest ranging @ 12 month LIBOR plus 0.70% to 12 month LIBOR plus 0.87% Unsecured Working Capital Loans in the form of buyers credit of Rs. 207.86 lacs (previous year Rs Nil) from ING Vysya Bank

Limited is repayable in 269 days to 330 days carrying interest ranging @ 9 month LIBOR plus 0.60% to 12 month LIBOR plus 0.75%.

Working Capital unsecured rupee loans from various banks amounting to Rs.17500.00 lacs (previous year Rs. 12500.00 lacs) are repayable in the period ranging from 7 days to 358 days carrying interest ranging @ 9.75% to 10.05% p.a.

Unsecured overdraft facility from The Royal Bank of Scotland amounting to Rs. Nil (previous year Rs. 12060.15 lacs) was repayable on demand & carried interest @ 9.90% p.a.

34. Other operating revenues includes Rs. Nil (previous year Rs. 8673.75 lacs) being settlement amount received on cancellation of contract.

### 35. Contingent Liabilities and Commitments

	_				
Contingent Liabilities Amount Rs.				ount Rs. in Lacs	
Particulars 2013-2014			2012-2013		
	(a)	Claims against Company not acknowledged as debt	7.22	7.22	
	(b)	Other			
		Income Tax	8216.06	8711.37	
		Service Tax	1155.46	924.34	
		Excise Duty	<b>1411.73</b> 849.66		
		Custom Duty	<b>987.51</b> 1222.97		
		Electricity Duty	<b>1204.86</b> 1204.8		
		Claims in respect of labour matters	Amount is not ascertainable		

### Notes:

(A)

- (a) Amount of Rs. 8093.33 lacs (previous year Rs. 5488.43 lacs) has been paid in respect of above Income Tax demands and not charged to the Statement of profit and loss.
- (b) The Company has received CIT(A) order for the Assessment Year 2008-09 and for the Assement Year 2009-10, where in the CIT(A) has confirmed the action of the Assessing Officer in respect of
  - i. treatment of Investment activity of the Company in respect of investment in shares as a business activity and
  - ii. the re-computation of the amount of deduction u/s 80IA by applying the regulatory prices in respect of power generated at its captive power units.

The Company has not accepted the orders of the CIT(A) and has preferred appeal before ITAT, Ahmedabad. The said issues were decided in favour of the Company by CIT(A) in earlier years. Consequently, the amount of demands in respect of the above are included in the amount of contingent liabilities in para (A) including for subsequent years where assessment orders are received.

(c) During the year, the Income Tax authorities have carried out survey proceedings u/s 133A of the Income Tax Act, 1961 at the Company's corporate office. The Company has made detailed submissions on various issues raised during the course of survey proceedings and does not expect any material demand in this connection.

# (B) Commitments:

36.

(B)	) Commitments:			Amount Rs. In Lacs		
	Partie	culars	2013-2014	2012-2013		
		Estimated amount of contracts remaining to be executed on capital account and not provided for (net of advance)	13436.25	13390.76		
Prio	r <mark>perio</mark>	d items:	Amo	ount Rs. in Lacs		
Part	iculars	i	2013-2014	2012-2013		
A)	Debit	is a second s				
	Legal	and Professional Expenses	2.57	11.32		
	Freigh	nt	28.53	9.86		
	Repai	rs to Machinery	2.83	3.48		
	Repai	rs-Others	0.00	2.10		
	Travel	ling expenses	3.45	2.07		
	Produ	ction & Maintenance Labour charges	0.00	0.09		
	Recru	itment Expenses	34.50	0.00		
	Sellin	g Commission	1.83	3.28		
	Other	S	8.59	37.78		
	Total	(A)	82.30	69.98		
B)	Credi	ts				
	Other	S	0.00	9.05		
	Total	(B)	0.00	9.05		
	Net Pr	ior Period Items	82.30	60.93		

Amount Rs in Lacs

37.	Payments to Auditor's:			Amo	ount Rs. in Lacs
	Particulars			2013-2014	2012-2013
	Statutory Audit (including consolidated accounts)			16.00	15.00
	Limited review and corporate governance certificate	5.50	4.50		
	Audit of subsidiary companies			5.50	0.00
	Tax Audit and other audits under Income Tax Act			11.00	9.00
	For taxation matters			10.75	5.50
	Certification			2.00	1.70
	For reimbursement of expenses			0.11	0.12
	Total			50.86	35.82
38.	CIF value of imports:				ount Rs. in Lacs
	Particulars			2013-2014	2012-2013
	Raw materials			13985.93	12156.26
	Fuel Traded goods			5288.27 29.14	5337.71 157.68
	Components and Spare Parts			559.19	1468.36
	Capital goods (including capital work in progress)			612.04	3912.17
	Total			20474.57	23032.18
39.	Imported and indigenous raw materials consumed :				ount Rs. in Lacs
55.	imported and margenous raw materials consumed .	Percer	ntage		alue
	Particulars	2013-2014	2012-2013	2013-2014	2012-2013
	Imported	77.34	77.01	21727.09	19595.33
	Indigenous	22.66	22.99	6365.40	5849.61
	Total	100.00	100.00	28092.49	25444.94
40.	Imported and indigenous spare parts consumed :			Amo	ount Rs. in Lacs
		Percer	ntage	Value	
	Particulars	2013-2014	2012-2013	2013-2014	2012-2013
	Imported	14.12	24.25	621.92	904.08
	Indigenous	85.88	75.75	3782.85	2824.34
	Total	100.00	100.00	4404.77	3728.42
41.	Expenditure in foreign currency:(Including amount capita	lized)		Amo	ount Rs. in Lacs
	Particulars			2013-2014	2012-2013
	Royalty			72.41	3.19
	Professional and Consultation fees			781.69	1050.92
	Know How			1770.53	0.00
	Interest			2016.04	2306.58
	Others-Lease Rent, Sales Commission, Travelling , etc.			1442.34	3016.74
	Total			6083.01	6377.43
42.	Earning in foreign exchange:			Amo	ount Rs. in Lacs
	Particulars			2013-2014	2012-2013
	Exports of goods calculated on FOB basis			41358.47	79674.93
	Dividend			0.00	216.76
	Other recoveries on Exports			1168.01	706.21
	Other Operating Income			168.07	8673.75
	· -				

43.	Maj	jor Co	omponents of the net Deferred tax liability:	Amo	ount Rs. in Lacs
	Part	icula	rs	2013-2014	2012-2013
	(A)	Def	erred Tax Liabilities		
		(i)	On account of difference between tax depreciation and depreciation / amortisation		
			charged in the books	20632.19	16246.40
			Total	20632.19	16246.40
	(B)	Def	erred Tax Assets		
		(i)	Retirement benefits	428.02	405.05
		(ii)	Others	5.00	9.82
			Total	433.02	414.87
		Net	Deferred Tax Liability	20199.17	15831.53

# 44. Calculation of Earnings per share (EPS):

Α.	Continuing Operations					
	Part	iculars	2013-2014	2012-2013		
	a)	Amount used as the numerator - Profit after taxation (Rs. in Lacs)	7441.80	39790.25		
	b)	Equity shares outstanding at the beginning $\&$ end of the year – (Nos.)	109850000	109850000		
	c) Nominal value of each share – (Re)		1	1		
	d)	Basic and Diluted Earnings per share (Rs.)	6.77	36.22		
В.	Tota	I Operations				
	Part	iculars	2013-2014	2012-2013		
	a) Amount used as the numerator - Profit after taxation (Rs. in Lacs)		7441.80	39834.33		
	b)	Equity shares outstanding at the beginning $\&$ end of the year – (Nos.)	109850000	109850000		
	c)	Nominal value of each share – (Re)	1	1		
	d)	Basic and Diluted Earnings per share (Rs.)	6.77	36.26		

# 45. The Particulars of dues to Micro, Small and Medium Enterprises under Micro, Small and Medium Enterprises Development Act, 2006; Amount Rs. in Lacs

Particulars	2013-2014	2012-2013
Principal amount due to suppliers under MSMED Act, 2006 at the year end.	1.09	2.27
Interest accrued and due to suppliers under MSMED Act, 2006 on the above amount, unpaid at		
the year end.	0.00	0.01
Payment made to suppliers (other than interest) beyond the appointed date during the year.	0.94	0.39
Interest paid to suppliers under MSMED Act, 2006 (Sec 16) during the year.	0.01	0.02
Interest due and payable to suppliers under MSMED Act for payments already made.	0.00	0.01
Interest accrued and not paid to suppliers under MSMED Act, 2006 up to the year end.	0.00	0.01

The above information has been determined to the extent such parties have been identified on the basis of the information available with the Company.

### 46. Segment Information

(A) Information about Primary (Business) Segment:

The Company operates in single business segment of "Chemicals" - Comprising of Refrigerant gases, Anhydrous Hydrochloric acid, Caustic-Chlorine, Chloromethane, PTFE, PT-PTFE and revenue from Carbon Credits. Electricity generated by Captive power plants is consumed in Chemical Business and not sold outside. Accordingly, the same is a part of the Chemical Business.

(B) Information about Secondary (Geographical) Segment:

The Company derives revenue from both domestic and overseas markets, which are considered different geographical segments. Segment-wise revenues are as under:

. . . .

44.08

	Amount Rs. in Lacs		
Particulars	2013-2014	2012-2013	
Domestic	71567.10	70618.44	
Overseas	42526.48	89054.90	
Total	114093.58	159673.34	

As the Company has integrated manufacturing facilities, it is not possible to directly attribute or allocate on a reasonable basis, the expenses, assets and liabilities to these geographical segments.

### 47. Discontinued operations

### a) Slump Sale of Wind Energy Business :

In the Financial year 2011-12, the Company had transferred the entire Wind Energy Business, which was a major part of power segment as per AS 17, Segment Reporting, to a subsidiary Inox Renewables Limited, by way of Slump Sale w.e.f. close of business on 30<sup>th</sup> March, 2012. This has been reported as discontinued operations by the Company.

# b) Revenue, expenses, pre-tax profit/ (Loss) and Income tax expenses attributable to Discontinued Operations:

		Amount Rs. in Lacs
Particulars	For the year ended 31 March, 2014	For the year ended 31 March, 2013
Revenue from operations	-	65.25
Other income		
Total revenue (A)	<u> </u>	65.25
Total expenses (B)	<u>-</u>	
Profit before tax from ordinary activities of discontinued operations (A-B)		65.25
Total Profit/(Loss) from discontinuing operations before tax	-	65.25
Tax on ordinary activities attributable to the discontinuing operations		
Less : Current Tax	<u> </u>	21.17
Profit after tax of discontinuing operations	-	44.08
Cash flow attributable to Discontinued Operations :		
Particulars	For the year ended 31 March, 2014	For the year ended 31 March, 2013
Net cash flow attributable to the discontinued business		

Cash flows from operating activities

c)

**48.** The Company has a Joint Venture interest of 33.77% in Xuancheng HengYuan Chemical Technology Company Ltd., a company incorporated in the People's Republic of China. As on 31.03.2014 the Company has invested a sum of Rs.1263.89 Lacs in the share capital of this Joint Venture.

The JVC is engaged in the business of manufacture of anhydrous hydrogen fluoride and allied activities.

a) The financial year of the JVC is January to December. The Company's share of each of the assets, liabilities, income and expenses etc. (each, without elimination of the effect of the transactions between the Company and the JVC) related to its interest in this JVC, based on the audited accounts for the year ended 31<sup>st</sup> December, 2013 are as under :

Amount Rs. in Lacs

Amount Rs. in Lacs

S. No.	Particulars	2013	2012
i)	Assets	6,281.19	5,381.19
ii)	Liabilities	4,755.33	3,605.94
iii)	Income	5,485.73	6,570.68
iv)	Expenses	6,013.59	6,922.79

b) The Company's share of capital commitments in the JVC as at 31<sup>st</sup> December, 2013 is Rs. Nil (previous year Rs. Nil).

c) The Company's share of contingent liability of the JVC as at 31st December, 2013 is Rs. Nil (previous year Rs. Nil).

d) The Company's transactions with JVC, being a related party, are disclosed in note no 50.

49. The Company has a Joint Venture interest of 25% in Swarnim Gujarat Flourspar Private Limited, a company incorporated under the Companies Act, 1956 on 19<sup>th</sup> June, 2012. As on 31<sup>st</sup> March, 2014 the Company has invested a sum of Rs.1.25 Lacs in the share capital of this Joint Venture. During the year company has made payment of Rs.32 lacs towards share application money.

The JVC is proposed to be engaged in the business of manufacture of Acid Grade Fluorspar and allied activities.

a) The Company's share of each of the assets, liabilities, income and expenses etc. (each, without elimination of the effect of the transactions between the Company and the JVC) related to its interest in this JVC, based on the audited accounts for the year ended 31<sup>st</sup> March, 2014 are as under:

		7	
S. No.	Particulars	2013-2014	2012-2013
i)	Assets	40.88	13.29
ii)	Liabilities	47.78	17.98
iii)	Income	0.17	-
iv)	Expenses	2.38	5.94

b) The Company's share of capital commitments in the JVC as at 31st March, 2014 is Rs. Nil (previous year Rs. 0.88 Lacs)

c) The Company's share of contingent liability of the JVC as at 31st March, 2014 is Rs. Nil.

d) The Company's transactions with JVC, being a related party, are disclosed in note no 50.

### 50. Related Party Disclosures :

- (i) Names of Related Parties
  - (A) Where control exists:

Holding Company –	Inox Leasing & Finance Limited
Subsidiary Companies –	Inox Leisure Limited
	Inox Infrastructure Limited
	Inox Wind Limited (IWL)
	Inox Wind Infrastructure Services Limited (IWISL) - Subsidiary of IWL (Incorporated on 11 <sup>th</sup> May 2012)
	Marut Shakti Energy Limited- Subsidiary of IWISL (w.e.f. 13 <sup>th</sup> September, 2013)
	Inox Renewables Limited (IRL)
	Inox Renewables Jaisalmer Limited- Subsidiary of IRL (Incorporated on $24^{th}$ July, 2012)
	Gujarat Fluorochemicals Americas LLC, U.S.A. (GFL Americas LLC)
	GFL Singapore Pte Limited
	GFL GM Fluorspar SA -Subsidiary of GFL Singapore Pte. Limited
	Gujarat Fluorochemicals GmbH, Germany (Incorporated on 6 <sup>th</sup> September, 2013)

# (B) Other related parties with whom there are transactions during the year:

Joint Venture	-	Xuancheng HengYuan Chemical Technology Co. Ltd (XHCT Co. Ltd)
		Swarnim Gujarat Fluorspar Private Limited (Incorporated on 19th June, 2012)
Key Management Personnel	-	Mr. V K Jain (Managing Director)
		Mr. D K Sachdeva (Whole Time Director)
		Mr. J S Bedi (Whole Time Director)
		Mr. G Arumugam (Whole Time Director) upto 22 <sup>nd</sup> June, 2012
		Mr. Paresh Trivedi (Whole Time Director) w.e.f. 22 <sup>nd</sup> October, 2013
Relatives of Key Management Personne	I –	Mr. D K Jain (Father of Shri V K Jain)
		Mr. P K Jain (Brother of Shri V K Jain)
		Mr. Devansh Jain (Son of Shri V K Jain)
Enterprises over which Key Managemen	t Pers	sonnel, or his relative, has significant influence –
Devansh Gases Private Limited		Refron Valves Limited
Devansh Trading and Finance Private Lin	nited	d Rajni Farms Private Limited
Inox India Limited		Sidhapavan Trading and Finance Pvt. Ltd.
Inox Air Products Limited		Siddho Mal Investments Private Limited
Inox Chemicals Private Limited		

# **Related Party disclosures**

Particulars	Hold Comj		Subsic Comp		Join Ventu		Ke Manago Perso (KM	ement nnel	Relat of I Manag Perso	cey ement	Enterpris which KN relative h ficant in	/IP or his las signi-		al
	2013-14	2012-13	2013-14	2012-13	2013-14	2012-13	2013-14	2012-13	2013-14	2012-13	2013-14	2012-13	2013-14	2012-13
A) Transactions during the year Sales of Goods Inox Air Products Limited GFL Americas LLC GFL GmbH, Germany Inox Wind Limited Others			4881.02 3062.69 7.95 0.79	1154.48 0.00 0.00 1.56							1.36	7.44	1.36 4881.02 3062.69 7.95 0.84	7.44 1154.48 0.00 0.00 1.61
Total			7952.45	1156.04							1.41	7.49	7953.86	1163.53
Sales return			7552.45	1150.04								7.45		
GFL Americas LLC			0.00	102.94									0.00	102.94
Total			0.00	102.94									0.00	102.94
Purchase of Power Inox Wind Limited			59.62	0.00									59.62	0.00
Total			59.62	0.00									59.62	0.00
Purchase of Goods Inox Air Products Limited Inox India Limited XHCT Co. Ltd Inox Wind Limited			0.00	76.86	207.08	567.81					310.16 549.43	243.16 1704.44	310.16 549.43 207.08 0.00	243.16 1704.44 567.81 76.86
Total			0.00	76.86	207.08	567.81					859.59	1947.60	1066.67	2592.27
Purchase of Asset Inox India Limited											525.00	0.00	525.00	0.00
Total											525.00	0.00	525.00	0.00
Purchase of Tickets Inox Leisure Limited			4.75	0.00									4.75	0.00
Total			4.75	0.00									4.75	0.00
Inter-corporate Deposits given Inox Wind Limited Inox Leisure Limited Inox Renewables Limited			0.00 0.00 0.00	7975.00 970.00 10600.00									0.00 0.00 0.00	7975.00 970.00 10600.00
Total			0.00	19545.00									0.00	19545.00
Inter-corporate Deposits received back Inox Wind Limited Inox Leisure Limited			0.00 3421.00	7975.00 0.00									0.00 3421.00	7975.00 0.00
Total			3421.00	7975.00									3421.00	7975.00
Share Application Money Paid Swarnim Gujarat Fluorspar Pvt.Ltd					32.00	0.00							32.00	0.00
Total					32.00	0.00							32.00	0.00
Equity shares Subscribed GFL Americas LLC GFL Singapore Pte Limited Inox Motion Pictures Limited Swarnim Gujarat Fluorspar Pvt.Ltd GFL GmbH, Germany			82.98 15.39 0.00 21.82	130.06 830.41 275.00 0.00	0.00	1.25							82.98 15.39 0.00 0.00 21.82	130.00 830.41 275.00 1.25 0.00
Total			120.19	1235.47	0.00	1.25							120.19	1236.72
Interest received Inox Wind Limited Inox Leisure Limited Inox Renewables Limited			0.00 1758.33 1060.00	346.11 1917.16 887.84									0.00 1758.33 1060.00	346.11 1917.16 887.84
Total			2818.33	3151.11									2818.33	3151.11

Amount Rs. in Lacs

Deuticular		line	e		• - •		.,				Enter		<i>.</i>	.1
Particulars	Hold Comj		Subsic Compa		Joir Ventu		Ke Manage Perso (KM	ement nnel	Relat of k Manag Perso	cey ement	Enterpris which KM relative h ficant in	/IP or his nas signi-	Tota	1
	2013-14	2012-13	2013-14	2012-13	2013-14	2012-13	2013-14	2012-13	2013-14	2012-13	2013-14	2012-13	2013-14	2012-13
Dividend Received														
XHCT Co. Ltd					0.00	216.76							0.00	216.76
Total					0.00	216.76							0.00	216.76
Purchase of Investments														
Mr. V K Jain							0.01	0.00					0.01	0.00
Vir. D K Jain									0.01	0.00			0.01	0.00
Mr. P K Jain									0.01	0.00			0.01	0.00
Mr. Devansh Jain									0.01	0.00			0.01	0.00
<b>Total</b>							0.01	0.00	0.03	0.00			0.04	0.00
nvestment Written off														
Inox Motion Pictures Limited			0.00	575.00									0.00	575.00
Total			0.00	575.00									0.00	575.00
Provision for doubtful														
advances w.back & converted														
in to Equity shares														
Inox Motion Pictures Limited			0.00	268.50									0.00	268.50
Total			0.00	268.50									0.00	268.50
Expenses (Repairs)														
Refron Valves Limited											1.79	0.90	1.79	0.90
Inox Wind Limited			0.00	3.21									0.00	3.21
Inox Air Products Limited											0.40	0.00	0.40	0.00
Total			0.00	3.21							2.19	0.90	2.19	4.11
Reimbursement of														
expenses (paid)														
Inox Air Products Limited											4.05	6.46	4.05	6.46
nox Leasing & Finance Limited	4.11	0.95											4.11	0.95
Inox Wind Limited GFL Americas LLC			0.00 169.01	7.52 291.11									0.00 169.01	7.52 291.11
Inox Renewables Limited			0.00	5.18									0.00	5.18
Inox Wind Infrastructure			0.00	5.10									0.00	5.10
Services Ltd			0.00	34.74									0.00	34.74
Devansh Gases Private Limited											7.32	0.00	7.32	0.00
Total	4.11	0.95	169.01	338.55							11.37	6.46	184.49	345.96
Reimbursement of														
expenses (received)														
nox India Limited											5.08	5.50	5.08	5.50
Inox Wind Limited			6.57	0.32									6.57	0.32
nox Leasing & Finance Limited	0.58	0.55											0.58	0.55
GFL Americas LLC			2.25	2.25									2.25	2.25
Inox Renewables Limited Inox Wind Infrastructure Services Ltd			18.67 7.25	207.60 18.91									18.67 7.25	207.60 18.91
Inox Renewables Jaisalmer Limited			0.00	1.25									0.00	18.91
Swarnim Gujarat Fluorspar Pvt.Ltd			0.00		0.61	51.01							0.61	51.01
GFL Singapore Pte Limited			2.25	0.00									2.25	0.00
GFL GmbH, Germany			139.29	0.00									139.29	0.00
Others			0.00	0.07									0.00	0.07
Total	0.58	0.55	176.28	230.40	0.61	51.01					5.08	5.50	182.55	287.46
Rent Received														
Inox Air Products Limited											144.90	144.90	144.90	144.90
Inox Wind Limited			27.00	0.00									27.00	0.00
Others											0.72	0.72	0.72	0.72

Particulars		Holding Company		Subsidiary Companies		nt ures	Ke Manago Perso (KN	ement nnel	Relat of I Manag Perso	key ement	Enterprises over which KMP or his relative has signi- ficant influence		Tota	al
	2013-14	2012-13	2013-14	2012-13	2013-14	2012-13	2013-14	2012-13	2013-14	2012-13	2013-14	2012-13	2013-14	2012-13
Rent paid Inox Air Products Limited Devansh Gases Private Limited Inox Leasing & Finance Limited GFL Americas LLC Others	60.00	60.00	23.80	38.07			1.20	1.20			1.65 24.00	0.60 19.50	1.65 24.00 60.00 23.80 1.20	0.60 19.50 60.00 38.01 1.20
Total	60.00	60.00	23.80	38.07			1.20	1.20			25.65	20.10	110.65	119.37
<b>O&amp;M Charges &amp; Lease Rents paid</b> Inox Air Products Limited Inox Renewables Limited Inox Wind Infrastructure Services Ltd			0.00 365.39	42.34 307.66							208.76	202.56	208.76 0.00 365.39	202.56 42.34 307.66
Total			365.39	350.00							208.76	202.56	574.15	552.56
<b>Remuneration paid</b> Mr. V K Jain Others							478.46 205.71	574.19 121.35	0.00	3.14			478.46 205.71	574.19 124.49
Total							684.17	695.54	0.00	3.14			684.17	698.68
Commission to Director Mr. D K Jain									96.92	609.54			96.92	609.54
Total									96.92	609.54			96.92	609.54
<b>Sitting Fees paid</b> Mr. D K Jain									1.60	1.20			1.60	1.20
Total									1.60	1.20			1.60	1.20
B) Amounts outstanding Amount payable Mr. V K Jain Mr. D K Jain Inox Wind Limited GFL Americas LLC Inox India Limited		0.00	76.53 13.31	101.60 124.02	50.47	74.00	272.93	, 348.69	66.97	421.19	149.75	82.10	272.93 66.97 76.53 13.31 149.75	348.69 421.19 101.60 124.02 82.10
Others	0.00	0.33	20.09	34.74	59.17	74.00	17.49	15.63	66.07	471.10	75.17	46.17	171.92	170.87
Total	0.00	0.33	109.93	260.36	59.17	74.00	290.42	364.32	66.97	421.19	224.92	128.27	751.41	1248.47
Amount Receivables a) Inter Corporate Deposit Inox Leisure Limited Inox Renewables Limited			16249.00 10600.00	19670.00 10600.00									16249.00 10600.00	19670.00 10600.00
Total			26849.00	30270.00									26849.00	30270.00
<b>b) Trade Receivables</b> GFL Americas LLC GFL GmbH, Germany Others			2282.42 2659.11	1031.22 0.00							0.02	0.00	2282.42 2659.11 0.02	1031.22 0.00 0.00
Total			4941.53	1031.22							0.02	0.00	4941.55	1031.22
c) Loans & Advances Inox Wind Infrastructure Services Ltd Inox Renewables Limited Swarnim Gujarat Fluorspar Pvt. Ltd GFL GmbH, Germany Others	0.09	0.00	0.00 178.37 92.25 59.91	18.91 255.31 0.00 14.05	51.62	51.01							0.00 178.37 51.62 92.25 60.00	18.91 255.31 51.01 0.00 14.05
Total	0.09	0.00	330.53	288.27	51.62	51.01							382.24	339.28
d) Interest receivable on ICD			1752.05	799.05									1752.05	700.05

Total Share Application Money Paid Swarnim Gujarat Fluorspar Pvt. Ltd Total

1753.05

360.59

2113.64

799.05

799.05

0.00

32.00

32.00

0.00

0.00

Inox Renewables Limited

Inox Leisure Limited

1753.05

360.59

32.00

32.00

2113.64

799.05

799.05

0.00

0.00

0.00

**51.** Additional disclosure as required by Listing Agreement in respect of loans given:

Amount Rs. in Lacs

Name of the Loanee	Inox Leisure Ltd	Inox Wind Ltd	Inox Renewables Limited
Amount of loan at the year end	16249.00 (19670.00)	Nil (Nil)	10600.00 (10600.00)
Maximum balance during the year	19670.00 (19670.00)	Nil (7275.00)	10600.00 (10600.00)
Investment by the loanee in the shares of the Company	Nil	Nil	Nil
	(Nil)	(Nil)	(Nil)

(Previous year figures are in brackets)

**52.** Outstanding derivative and not hedged foreign currency exposure as at Balance Sheet date:

Derivative outstanding as at Balance Sheet date:

(Figures in Lacs)

S.	Nature of	Foreign	Buy/	2013-2014	2012-2013	Purpose
No	Contract	Currency	Sell			
a)	Forward Contracts	EURO	Sell	0.00	100.00	Hedging of Receivable
b)	Forward Contracts	USD	Buy	0.00	210.58	Hedging of Loan and Interest Rate of Loan
c)	Currency and Interest Rate Swap	USD	Buy	0.00	55.79	Hedging of Loan and Interest Rate of Loan
d)	Currency and Interest Rate Swap	USD	Buy	310.53	415.59	Hedging of Loan and Interest Rate of Loan

Foreign currency exposure as at Balance Sheet date:

Particulars				2013-2	2014 (iı	n lacs)						20	12-201	3 (in lacs)		
	USD	EURO	JPY	GBP	CHF	YUAN	AUD	SGD	USD	EURO	JPY	GBP	CHF	YUAN	AUD	SGD
Receivables	134.52	119.65	-	0.28	-	-	-	-	91.96	206.49	-	2.01	-	-	-	-
Payables	29.16	1.84	-	0.04	-	-	-	-	64.54	0.29	336.98	0.04	1.45	-	0.66	-
Advances Received	17.04	20.56	-	0.09	-	-	-	-	0.41	-	-	-	-	-	-	-
Advances Paid	18.48	5.52	-	-	0.20	-	-	0.33	61.40	1.67	15.06	0.03	2.37	-	-	-
ECB/FCNRB	394.16	64.81	-	-	-	-	-	-	376.55	-	-	-	-	-	-	-
PCFC	-	29.40	-	-	-	-	-	-		-	-	-	-	-	-	-
Buyers Credit	24.47	-	-	-	-	-	-	-	31.30	-	-	-	-	-	-	-
Interest Payable	0.86	0.09	-	-	-	-	-	-	0.97	-	-	-	-	-	-	-
Investments	48.37	0.25	-	-	-	225.91	-	-	46.65	-	-	-	-	225.91	-	-

### 53. Employee Benefits:

- a) Defined Contribution Plans: Contribution to Provident Fund of Rs.323.80 lacs (Previous Year Rs. 302.81 lacs) is recognized as an expense and included in 'Contribution to Provident & Other Funds' in the Statement of Profit and Loss.
- b) Defined Benefit Plans: The amounts recognized in respect of Gratuity and Leave Encashment as per Actuarial valuation as on 31<sup>st</sup> March, 2014.

Particulars	Gratuity	Gratuity	Leave	Leave
		,	Encashment	Encashmen
	2013-14	2012-13	2013-14	2012-13
I. Change in Benefit Obligation				
Liability at the beginning of the year	645.97	548.23	268.07	233.70
Interest Cost	49.87	46.22	19.18	18.7
Current Service Cost	145.73	137.41	116.55	113.6
Benefits paid	(54.33)	(17.91)	(60.31)	(30.42
Actuarial (Gain)/Loss	(79.89)	(67.99)	(47.20)	(67.61
Short term leave liability			216.09	177.4
Liability at the end of the year	707.35	645.97	512.38	445.5

			Am	ount Rs. in Lac
Particulars	Gratuity	Gratuity	Leave Encashment	Leave Encashment
	2013-14	2012-13	2013-14	2012-13
2. Expenses recognized in the Statement of Profit and Loss				
Current Service Cost	145.73	137.41	116.55	113.68
Interest Cost	49.87	46.22	19.18	18.72
Actuarial (Gain)/Loss	(79.89)	(67.99)	(47.20)	(67.61)
On account of short term leave liability			38.66	19.96
Expenses recognized in the Statement of Profit and Loss	115.71	115.64	127.19	84.75
3. Actuarial Assumptions				
Discount Rate	9.19%	8.06%	9.19%	8.06%
Salary Escalation Rate	8.00%	8.00%	8.00%	8.00%
Retirement Age	60 years			
Withdrawal Rates	5%			
Mortality-Current Year	IALM (2006-08) Ultimate Mortality Table			
Mortality-Previous Year	LIC (1994-96) Published table of rates			

4. Other disclosures : Experience Adjustment	2013-14	2012-13	2011-12	2010-11	2009-10
(i) Gratuity					
Present value of Defined benefit obligations	707.35	645.96	548.23	428.52	339.35
Experience (Gain)/Loss on obligation	(23.30)	(90.19)	(8.44)	(33.99)	12.27
(ii) Leave Encashment					
Present value of Defined benefit obligations	512.38	445.50	391.17	181.95	129.86
Experience (Gain)/Loss on obligation	(21.48)	(77.75)	(19.53)	29.34	(75.23)

The above defined benefit plans are unfunded. The estimate of future salary increase, considered in actuarial valuation, take account of inflation, seniority, promotion and other relevant factors such as supply and demand in the employment market.

### 54. Disclosure as required by Accounting Standard - AS 19 on "Leases" -

### A) In respect of assets given on Operating Lease :-

		Amount Rs. in Lac	
Part	iculars	2013-14	2012-2013
(i)	Gross carrying amount of asset given on operating lease included in Buildings block of fixed assets	914.52	914.52
(ii)	Accumulated Depreciation as at the end of the year	120.82	105.91
(iii)	Depreciation for the year	14.91	14.91
(iv)	Future minimum lease payments -		
	(a) Not later than one year	677.94	637.43
	(b) Later than one year and not later than five years	1237.62	1915.70
	(c) Later than five years	0.00	0.00

(v) Assets given on operating lease are Office Premises. The non-cancellable initial lease tenure is for five to nine years, which can be further extended at the mutual option of both the parties.

Amazint Da in Lasa

### B) In respect of assets taken on operating lease:

The plants taken on operating lease are for an initial non-cancellable period of ten years, which can be further extended at the mutual agreement. The future minimum lease payments under these lease arrangement are as under:-

### Amount Rs. in Lacs

Sr. No.	Payable in future	2013-14	2012-2013
a)	Not later than one year	80.28	80.28
b)	Later than one year and not later than five years	241.74	277.02
c)	Later than five years	116.25	161.25

- C) The Company's other significant leasing arrangements are in respect of operating leases for premises (offices and residential accommodations) taken on lease. These lease arrangements are cancellable, range between 11 months to 60 months and are usually renewable by mutual consent on mutually agreeable terms. The aggregate lease rentals are charged as expenses in the Statement of Profit and Loss.
- 55. Excise Duty collected on Sale of products and other operating revenue is reduced from gross Sale of products and other operating revenue. Excise Duty of Rs. 49.34 Lacs (previous year Rs 37.89 Lacs) comprising of payments on other accounts is charged to Statement of Profit and Loss separately and included in Excise Duty, Custom Duty and Sales Tax in note 32.

As per our report of even date attached

For PATANKAR & ASSOCIATES Chartered Accountants	<b>V. K. JAIN</b> Managing Director	<b>S. SWARUP</b> Director	<b>S. P. JAIN</b> Director	<b>D. K. JAIN</b> Director
<b>M. Y. Kulkarni</b> Partner	<b>DEEPAK ASHER</b> Director & Group Head (Corporate Finance)	<b>O. P. LOHIA</b> Director	<b>S. RAMA IYER</b> Director	<b>B. V. DESAI</b> Company Secretary
Place : Pune Dated : 29 <sup>th</sup> May, 2014	Place : Noida Dated : 29 <sup>th</sup> May, 2014			



# GUJARAT FLUOROCHEMICALS LIMITED

# CONSOLIDATED

# **ANNUAL ACCOUNTS**

2013 - 2014

annual report 2013-14 69

## **Independent Auditor's Report Consolidated Financial Statement**

## To the Members of Gujarat Fluorochemicals Limited

#### **Report on the consolidated financial statements**

We have audited the accompanying consolidated financial statements of **Gujarat Fluorochemicals Limited** ('the Company') its subsidiaries, joint ventures and associates (collectively referred to as "the Group"), which comprise the consolidated Balance Sheet as at 31<sup>st</sup> March, 2014, the consolidated Statement of Profit and Loss and the consolidated Cash Flow Statement for the year then ended, and a summary of significant accounting policies and other explanatory information.

## Management's responsibility for the consolidated financial statements

Management is responsible for the preparation of these financial statements that give a true and fair view of the financial position, financial performance and cash flows of the Company in accordance with the Accounting Standards notified under the Companies Act, 1956 ('the Act') read with the General Circular 15/2013 dated 13<sup>th</sup> September, 2013 of the Ministry of Corporate Affairs in respect of section 133 of the Companies Act, 2013. This responsibility includes the design, implementation and maintenance of internal controls relevant to the preparation and presentation of the financial statements that give a true and fair view and are free from material misstatement, whether due to fraud or error.

#### Auditor's responsibility

Our responsibility is to express an opinion on these financial statements based on our audit. We conducted our audit in accordance with the Standards on Auditing issued by the Institute of Chartered Accountants of India. Those Standards require that we comply with ethical requirements and plan and perform the audit to obtain reasonable assurance about whether the financial statements are free from material misstatement.

An audit involves performing procedures to obtain audit evidence about the amounts and disclosures in the financial statements. The procedures selected depend on the auditor's judgment, including the assessment of the risks of material misstatement of the financial statements, whether due to fraud or error. In making those risk assessments, the auditor considers internal control relevant to the Group's preparation and fair presentation of the financial statements in order to design audit procedures that are appropriate in the circumstances but not for the purpose of expressing an opinion on the effectiveness of the Company's internal control. An audit also includes evaluating the appropriateness of accounting policies used and the reasonableness of the accounting estimates made by management, as well as evaluating the overall presentation of the financial statements.

We believe that the audit evidence we have obtained is sufficient and appropriate to provide a basis for our audit opinion.

#### Opinion

In our opinion and to the best of our information and according to the explanations given to us and based on consideration of the reports of the other auditors on the financial statements of the subsidiaries, joint ventures and associate as noted below, the consolidated financial statements give a true and fair view in conformity with the accounting principles generally accepted in India:

- i. in the case of the consolidated Balance Sheet, of the state of affairs of the Group as at 31<sup>st</sup> March, 2014;
- ii. in the case of the consolidated Statement of Profit and Loss, of the profit for the year ended on that date; and
- iii. in the case of the consolidated Cash Flow Statement, of the cash flows for the year ended on that date.

#### **Other Matters**

We did not audit the financial statements of two subsidiaries and two joint ventures which reflect the Group's share of total assets (after eliminating intra-group transactions) of Rs. 63099.86 lacs as at 31<sup>st</sup> March, 2014, total revenue (after eliminating intra-group transactions) of Rs. 23154.82 lacs and net cash flows amounting to Rs. 1200.09 lacs for the year then ended as considered in the consolidated financial statement. We also did not audit the financial statements of an associate of the Company's subsidiary whose financial statement reflect the Group's share of profit for the year of Rs. Nil and Group's share of profit upto 31<sup>st</sup> March, 2014 of Rs. 1.47 lacs. These financial statements have been audited by other auditors whose reports have been furnished to us and our opinion is based solely on the reports of the other auditors. Our opinion is not qualified in respect of this matter.

## For Patankar & Associates

Chartered Accountants Firm Registration No. 107628W

Place: Pune, Dated: 29<sup>th</sup> May, 2014 **(M.Y.Kulkarni)** Partner

Membership No. 035524

## Consolidated Balance Sheet of Gujarat Fluorochemicals Limited and its Subsidiary Companies as at 31 st March, 2014

				ount (Rs. in Lacs)
		Note No.	As at 31st March, 2014	As at 31st March, 2013
	Y AND LIABILITIES			
(1)	Shareholders' funds		1098.50	1000 50
	<ul><li>(a) Share capital</li><li>(b) Reserves and surplus</li></ul>	4	328598.97	1098.50 314818.09
	(b) Reserves and surplus	5		
	••• •• • • •		329697.47	315916.59
(2)	Minority interest		26161.86	20923.09
(3)	Non-current liabilities			
	(a) Long-term borrowings	6	124724.96	120853.94
	(b) Deferred tax liabilities (Net)	42	25237.38	20118.58
	(c) Other Long term liabilities	7	5325.53	5716.47
	(d) Long-term provisions	8	1303.69	1204.11
			156591.56	147893.10
(4)	Current liabilities	-		
	(a) Short-term borrowings	9	81221.29	70205.47
	(b) Trade payables	10	62944.33	39216.58
	(c) Other current liabilities	11	45669.70	40794.67
	(d) Short-term provisions	12	7507.84	5910.02
			197343.16	156126.74
	TOTAL		709794.05	640859.52
II. ASSET: (1)	S Non-current assets			
(1)	(a) Goodwill on consolidation		5738.76	5581.99
	(b) Fixed assets		5750.70	5561.55
	(i) Tangible assets	13	360308.34	349777.85
	(ii) Intangible assets	14	6810.77	5349.70
	(iii) Capital work-in-progress		76260.95	52298.50
	(c) Deferred tax assets (Net)	42	1626.56	1648.53
	(d) Non-current investments	15	7927.49	12444.23
	(e) Long-term loans and advances	16	39350.01	30614.76
	(f) Other non-current assets	17	1247.53	752.19
			499270.41	458467.75
(2)	Current assets			
	(a) Current investments	18	29019.36	22354.12
	(b) Inventories	19	62947.55	51412.74
	(c) Trade receivables	20	94967.77	88868.51
	(d) Cash and bank balances	21	5273.78	5912.94
	(e) Short-term loans and advances	22	14584.57	11959.14
	(f) Other current assets	23	3730.61	1884.32
			210523.64	182391.77
	TOTAL		709794.05	640859.52

As per our report of even date attached

For PATANKAR & ASSOCIATES Chartered Accountants	<b>V. K. JAIN</b> Managing Director	<b>S. SWARUP</b> Director	<b>S. P. JAIN</b> Director	<b>D. K. JAIN</b> Director
<b>M. Y. Kulkarni</b> Partner	<b>DEEPAK ASHER</b> Director & Group Head (Corporate Finance)	<b>O. P. LOHIA</b> Director	<b>S. RAMA IYER</b> Director	<b>B. V. DESAI</b> Company Secretary
Place : Pune Dated : 29 <sup>th</sup> May, 2014	Place : Noida Dated : 29 <sup>th</sup> May, 2014			

## Consolidated Statement of Profit and Loss of Gujarat Fluorochemicals Limited and its Subsidiary Companies for the year ended 31 st March, 2014

		Amo	unt (Rs. in Lacs)
	Note No.	2013-2014	2012-2013
I. Revenue from operations	24	353084.30	324747.42
Less: Excise Duty		7930.40	8105.59
		345153.90	316641.83
II. Other income	25	4541.05	3128.49
III. Total Revenue (I + II)		349694.95	319770.32
IV. Expenses:			
Cost of materials consumed	26	146699.18	107292.28
Purchases of Stock-in-Trade	27	65.32	2013.96
Changes in inventories of finished goods,			
work-in-progress and Stock-in-Trade	28	(9444.50)	(7668.05)
Employee benefits expense	29	16973.12	14870.03
Finance costs	30	17891.96	13201.75
Depreciation and amortization expense	31	20044.34	17066.09
Other expenses	32	150692.30	137728.42
Total expenses		342921.72	284504.48
V. Less: Expenditure capitalized		(19647.08)	(39317.96)
VI Net Expenditure		323274.64	245186.52
VII Profit before tax (III-VI)		26420.31	74583.80
VIII Tax expense:			
(1) Current tax		5738.16	21146.77
(2) MAT credit entitlement		(3724.48)	(3446.89)
(3) Deferred tax		1766.21	1829.51
(4) Taxation pertaining to earlier years		(15.80)	(162.57)
		3764.09	19366.82
IX Profit for the year (VII-VIII)		22656.22	55216.98
X Less : Share of minority interest in profit / (loss)		4457.02	881.23
XI Add: Share in profit of associates		411.03	0.00
XII Net Profit (IX-X+XI)		18610.23	54335.75
XIII Earnings per equity share: Basic and diluted Earnings Per Share of Re 1 each	51	16.94	49.46
The accompanying notes are an integral part of the financ	ial statements		
As per our report of even date attached For PATANKAR & ASSOCIATES V. K. JAIN	S. SWARUP S. P.	JAIN D. I	K. JAIN

, a per eur repert er eren date atta				
For PATANKAR & ASSOCIATES Chartered Accountants	<b>V. K. JAIN</b> Managing Director	<b>S. SWARUP</b> Director	<b>S. P. JAIN</b> Director	<b>D. K. JAIN</b> Director
<b>M. Y. Kulkarni</b> Partner	<b>DEEPAK ASHER</b> Director & Group Head (Corporate Finance)	<b>O. P. LOHIA</b> Director	<b>S. RAMA IYER</b> Director	<b>B. V. DESAI</b> Company Secretary
Place : Pune Dated : 29 <sup>th</sup> May, 2014	Place : Noida Dated : 29 <sup>th</sup> May, 2014			

## Consolidated Cash Flow Statement of Gujarat Fluorochemicals Limited and its Subsidiary Companies for the year ended 31 st March, 2014

	Amo	unt (Rs. in Lac
	2013-2014	2012-2013
Cash flow from operating activities		
Profit before tax	26420.31	74583.80
<u>Adjustments for :</u>		
Depreciation and Amortisation	20044.34	17066.09
Loss on retirement /disposal of fixed assets (Net)	109.98	573.13
Provision for diminution in value of asset held for sale	41.60	0.00
Provision for diminution in value of investments (Net)	393.72	486.28
Provision for doubtful trade receivables (Net)	21.70	12.14
Provision for doubtful advances	20.05	2.63
Bad debts and remissions	75.13	18.08
Liabilities and provisions written back	(847.85)	(794.14
Amounts written-off	27.91	4.86
Amortization of value of Stock Options	14.33	1.00
MTM loss on derivative	346.49	0.00
Unreailsed Foreign exchange Loss (Net)	386.25	323.3
Profit for the period during cessation as		
subsidiary and treated as 'associate' - see note no. 1(I)	1317.34	0.0
Income in respect of investing activities (Net)	(2598.38)	(1233.37
Finance Costs	17882.10	13175.7
	37234.71	29635.82
Operative profit before working capital changes	63655.02	104219.62
<u>Adjustments for :</u>		
Other Long term liabilities	(1516.40)	1284.7
Long-term provisions	100.25	250.3
Trade payables	27675.13	12224.3
Other current liabilities	4820.06	(11875.27
Short-term provisions	(399.39)	526.9
Long-term loans and advances	(1491.35)	(45.20
Inventories	(10841.55)	1555.7
Trade receivables	(20972.50)	(57024.61
Other non current assets	(695.32)	(1178.61
Other current assets	(1644.88)	(737.90
Short-term loans and advances	139.98	(2992.23
	(4825.77)	(58011.68
Cash generated from operations	58929.05	46207.9
Income-tax paid (Net)	(6790.17)	(17786.47
Net cash generated from operating activities	52038.88	28421.47

2013-20142012-2013BCash flow from investing activities(42387.98)(75285.30)Purchase of fixed assets(212.71)(501.62)Purchase of shares of subsidiary company(3122.71)(501.62)Purchase of other investments(96820.59)(78405.05)Redemption/Sale of Investments(96820.59)(78405.05)Proceeds from sale of shares through trust2921.220.00Inter-corporate and other loans given (Net)6761.081045.00Interest and Dividend received (Net of expenses)(121.55)823.41Movement in bank fixed deposits with original maturity of more than three months and margin money deposits (Net)(181.20)234.72Adjustment for receivables on investment account(0.02)13.52Net cash (used in) investment activities(37094.87)(69221.97)CCash flow from financing activities(37094.87)(69221.97)Proceeds from Loans (Net)(543.53)35229.80Proceeds from Loans (Net)(543.53)35229.80Proceeds from Short Term Loans (Net)(543.53)35229.80Proceeds from Short Term Loans (Net)(13675.71)(13675.71)Dividend paid (Including Tax on Dividend)(2570.38)(4052.13)Net cash (used in) / generated from financing activities0.0030.00Finance costs(13675.71)(13675.71)Dividend paid (Including Tax on Dividend)(2570.38)(2452.13)Net cash (used in) / generated from financing activities0.0030.00PC				iount (Ks. III Lacs)
Purchase of fixed assets (including change in capital work in progress and capital advances)(42387.98)(75285.30)Sale of fixed assets201.68618.45Purchase of shares of subsidiary company(3122.71)(501.62)Purchase of other investments(96820.59)(78405.05)Redemption/Sale of Investments95655.2062234.90Proceeds from sale of shares through trust2921.220.00Inter-corporate and other loans given (Net)6761.081045.00Interest and Dividend received (Net of expenses)(121.55)823.41Movement in bank fixed deposits with original maturity of more than three months and margin money deposits (Net)(181.20)234.72Adjustment for receivables on investment account(0.02)13.52Net cash (used in) investment activities(37094.87)(89221.97)CCash flow from financing activities(37094.87)(89221.97)Proceeds from Loans (Net)236.310.00Proceeds from Loans (Net)8796.5917794.32Proceeds from Cash Credit/Overdraft (Net)(13675.71)13675.71)Dividend paid (including Tax on Dividend)(2570.38)(13675.71)Dividend paid (including Tax on Dividend)(278.21)(212.94DAdjustment on accounts of Foreign Currency Translation Reserve458.42212.94ECapital receipts (Please refer to note no. 5 of Notes to Accounts)(278.21)(23316.07)CCash and cash equivalent(278.21)(23316.07)CCapital receipts (Please refe			2013-2014	2012-2013
Sale of fixed assets201.68618.45Purchase of shares of subsidiary company(3122.71)(501.62)Purchase of other investments(96820.59)(77405.05)Redemption/Sale of Investments95655.2062234.90Proceeds from sale of shares through trust2921.220.00Inter-corporate and other loans given (Net)6761.081045.00Interest and Dividend received (Net of expenses)(121.55)823.41Movement in bank fixed deposits with original maturity of more than three months and margin money deposits (Net)(181.20)234.72Adjustment for receivables on investment account(0.02)13.52Net cash (used in) investment activities(37094.87)(89221.97)CCash flow from financing activities(37094.87)(89221.97)Proceeds from loans (Net)(543.53)35229.80Proceeds from Sout of share capital236.310.00Proceeds from Cash Credit/Overdraft (Net)(2322.54)1415.21Inter-corporate loans received (Net)(13675.71)(13675.71)Dividend paid (Including Tax on Dividend)(2570.38)(13657.71)Dividend in a generated from financing activities(15680.64)37241.49DAdjustment on accounts of Foreign Currency Translation Reserve458.42212.94ECapital receipts (Please refer to note no. 5 of Notes to Accounts)0.0030.00Net increase/(decrease) in cash and cash equivalent (Cash and cash equivalents as at the beginning of the year5050.9328367.03Add: Cash re	В	Cash flow from investing activities		
Purchase of subsidiary company(3122.71)(501.62)Purchase of other investments(96820.59)(78405.05)Redemption/Sale of Investments95655.2062234.90Proceeds from sale of shares through trust2921.220.00Inter-corporate and other loans given (Net)6761.081045.00Inter-corporate and other loans given (Net)6761.081045.00Inter-corporate and other loans given (Net)(121.55)823.41Movement in bank fixed deposits with original maturity of more than three months and margin money deposits (Net)(181.20)234.72Adjustment for receivables on investment account(0.02)13.52Net cash (used in) investment activities(37094.87)(89221.97)CCash flow from financing activities(37094.87)(89221.97)Proceeds from Isue of share capital236.310.00Proceeds from Loans (Net)(543.53)35229.80Proceeds from Cash Credit/Overdraft (Net)(232.54)1415.21Inter-corporate loans received (Net)607.98530.00Finance costs(19885.07)(13675.71)Dividend paid (Including Tax on Dividend)(2570.38)(4052.13)Net cash (used in) / generated from financing activities(1588.64)37241.49DAdjustment on accounts of Foreign Currency Translation Reserve458.42212.94ECapital receipts0.0030.000.00(Please refer to note no. 5 of Notes to Accounts)0.0030.00Net increase/(decrease) in cash and cash equivale		Purchase of fixed assets (including change in capital work in progress and capital advances)	(42387.98)	(75285.30)
Purchase of other investments(96820.59)(78405.05)Redemption/Sale of Investments95655.2062234.90Proceeds from sale of shares through trust2921.220.00Inter-corporate and other loans given (Net)6761.081045.00Interest and Dividend received (Net of expenses)(121.55)823.41Movement in bank fixed deposits with original maturity of more than three months and margin money deposits (Net)(181.20)234.72Adjustment for receivables on investment account(0.02)13.52Net cash (used in) investment activities(37094.87)(89221.97)CCash flow from financing activities(37094.87)(89221.97)Proceeds from Issue of share capital236.310.00Proceeds from Cosh Credit/Overdraft (Net)(3232.54)1415.21Inter-corporate loans received (Net)607.98530.00Finance costs(13675.71)(13675.71)Dividend paid (Including Tax on Dividend)(2570.38)(4052.13)Net cash (used in) / generated from financing activities(15680.64)37241.49DAdjustment on accounts of Foreign Currency Translation Reserve458.42212.94ECapital receipts (Please refer to note no. 5 of Notes to Accounts)0.0030.00Net increase/(decrease) in cash and cash equivalent(278.21)(23316.07)Cash and cash equivalents as at the beginning of the year5050.9328367.00Add: Cash received on account of subsidiary acquired during the year1.490.00		Sale of fixed assets	201.68	618.45
Redemption/Sale of Investments95655.20662234.90Proceeds from sale of shares through trust2921.220.00Inter-corporate and other loans given (Net)6761.081045.00Interest and Dividend received (Net of expenses)(121.55)823.41Movement in bank fixed deposits with original maturity of more than three months and margin money deposits (Net)(181.20)234.72Adjustment for receivables on investment account(0.02)13.52Net cash (used in) investment activities(37094.87)(89221.97)CCash flow from financing activities(543.53)35229.80Proceeds from Long Tern Loans (Net)(543.53)35229.80Proceeds from Short Term Loans (Net)(3222.54)1415.21Inter-corporate loans received (Net)(607.98530.00Finance costs(19885.07)(13675.71)Dividend paid (Including Tax on Dividend)(2570.38)(4052.13)Net cash (used in) I generated from financing activities0.0030.00P Adjustment on accounts of Foreign Currency Translation Reserve458.42212.94ECapital receipts (Carsh and cash equivalent(278.21)(23316.07)Cash and cash equivalents as at the beginning of the year5050.9328367.00Add: Cash received on account of subsidiary acquired during the year1.490.00		Purchase of shares of subsidiary company	(3122.71)	(501.62)
Proceeds from sale of shares through trust2921.220.00Inter-corporate and other loans given (Net)6761.081045.00Interest and Dividend received (Net of expenses)(121.55)823.41Movement in bank fixed deposits with original maturity of more than three months and margin money deposits (Net)(181.20)234.72Adjustment for receivables on investment account(0.02)13.52Net cash (used in) investment activities(37094.87)(89221.97)CCash flow from financing activities(543.53)35229.80Proceeds from Loans (Net)(543.53)35229.80Proceeds from Cash Credit/Overdraft (Net)(2322.54)1415.21Inter-corporate loans received (Net)607.98530.00Finance costs(19885.07)(13675.71)Dividend paid (Including Tax on Dividend)(2570.38)(4052.13)Net cash (used in) / generated from financing activities0.0030.00(Please refer to note no. 5 of Notes to Accounts)0.0030.00Net increase/(decrease) in cash and cash equivalent(278.21)(23316.07)Cash and cash equivalents as at the beginning of the year5050.9328367.00Add: Cash received on account of subsidiary acquired during the year1.490.00		Purchase of other investments	(96820.59)	(78405.05)
Inter-corporate and other loans given (Net)6761.081045.00Interest and Dividend received (Net of expenses)(121.55)823.41Movement in bank fixed deposits with original maturity of more than three months and margin money deposits (Net)(181.20)234.72Adjustment for receivables on investment account(0.02)13.52Net cash (used in) investment activities(37094.87)(89221.97)CCash flow from financing activities(37094.87)(89221.97)Proceeds from long Term Loans (Net)236.310.00Proceeds from Long Term Loans (Net)(543.53)3522.980Proceeds from Cash Credit/Overdraft (Net)(2322.54)1415.21Inter-corporate loans received (Net)607.98530.00Finance costs(19885.07)(13675.71)Dividend paid (Including Tax on Dividend)(2570.38)(4052.13)Net cash (used in) / generated from financing activities0.0030.00P Adjustment on accounts of Foreign Currency Translation Reserve458.42212.94ECapital receipts0.0030.00(Please refer to note no. 5 of Notes to Accounts)(278.21)(23316.07)Cash and cash equivalents as at the beginning of the year5050.9328367.00Add: Cash received on account of subsidiary acquired during the year1.490.00		Redemption/Sale of Investments	95655.20	62234.90
Interest and Dividend received (Net of expenses)(121.55)823.41Movement in bank fixed deposits with original maturity of more than three months and margin money deposits (Net)(181.20)234.72Adjustment for receivables on investment account(0.02)13.52Net cash (used in) investment activities(37094.87)(89221.97)CCash flow from financing activities(37094.87)(89221.97)Proceeds from issue of share capital236.310.00Proceeds from Long Tern Loans (Net)(543.53)35229.80Proceeds from Short Tern Loans (Net)8796.5917794.32Proceeds from Cash Credit/Overdraft (Net)(2322.54)1415.21Inter-corporate loans received (Net)607.98530.00Finance costs(1885.07)(13675.71)Dividend paid (Including Tax on Dividend)(2570.38)(4052.13)Net cash (used in) / generated from financing activities0.0030.00(Please refer to note no. 5 of Notes to Accounts)0.0030.00Net increase/(decrease) in cash and cash equivalent(278.21)(23316.07)Cash and cash equivalents as at the beginning of the year5050.9328367.00Add: Cash received on account of subsidiary acquired during the year1.490.00		Proceeds from sale of shares through trust	2921.22	0.00
Movement in bank fixed deposits with original maturity of more than three months and margin money deposits (Net)(181.20)234.72Adjustment for receivables on investment account(0.02)13.52Net cash (used in) investment activities(37094.87)(89221.97)CCash flow from financing activities(37094.87)(89221.97)Proceeds from issue of share capital236.310.00Proceeds from Long Term Loans (Net)(543.53)35229.80Proceeds from Short Term Loans (Net)8796.5917794.32Proceeds from Cash Credit/Overdraft (Net)(2322.54)1415.21Inter-corporate loans received (Net)607.98530.00Finance costs(1985.07)(13675.71)Dividend paid (Including Tax on Dividend)(2570.38)(4052.13)Net cash (used in) I generated from financing activities0.0030.00P Adjustment on accounts of Foreign Currency Translation Reserve458.42212.94ECapital receipts0.0030.00(Please refer to note no. 5 of Notes to Accounts)(278.21)(2316.07)Cash and cash equivalents as at the beginning of the year5050.9328367.00Add: Cash received on account of subsidiary acquired during the year1.490.00		Inter-corporate and other loans given (Net)	6761.08	1045.00
than three months and margin money deposits (Net)(181.20)234.72Adjustment for receivables on investment account(0.02)13.52Net cash (used in) investment activities(37094.87)(89221.97)CCash flow from financing activities236.310.00Proceeds from issue of share capital236.310.00Proceeds from Long Term Loans (Net)(543.53)35229.80Proceeds from Short Term Loans (Net)8796.5917794.32Proceeds from Cash Credit/Overdraft (Net)(2322.54)1415.21Inter-corporate loans received (Net)607.98530.00Finance costs(19885.07)(13675.71)Dividend paid (Including Tax on Dividend)(2570.38)(4052.13)Net cash (used in) / generated from financing activities(15680.64)37241.49DAdjustment on accounts of Foreign Currency Translation Reserve458.42212.94ECapital receipts0.0030.00(Please refer to note no. 5 of Notes to Accounts)(278.21)(23316.07)Net increasel(decrease) in cash and cash equivalent(278.21)(23316.07)Cash and cash equivalents as at the beginning of the year5050.9328367.00Add: Cash received on account of subsidiary acquired during the year1.490.00		Interest and Dividend received (Net of expenses)	(121.55)	823.41
Adjustment for receivables on investment account(0.02)13.52Net cash (used in) investment activities(37094.87)(89221.97)CCash flow from financing activities236.310.00Proceeds from issue of share capital236.310.00Proceeds from Long Term Loans (Net)(543.53)35229.80Proceeds from Short Term Loans (Net)8796.5917794.32Proceeds from Cash Credit/Overdraft (Net)(2322.54)1415.21Inter-corporate loans received (Net)607.98530.00Finance costs(19885.07)(13675.71)Dividend paid (Including Tax on Dividend)(2570.38)(4052.13)Net cash (used in) / generated from financing activities(15680.64)37241.49DAdjustment on accounts of Foreign Currency Translation Reserve458.42212.94ECapital receipts (Release refer to note no. 5 of Notes to Accounts)0.0030.00Net increase/(decrease) in cash and cash equivalent (Cash and cash equivalents as at the beginning of the year5050.9328367.00Add: Cash received on account of subsidiary acquired during the year1.490.00				
Net cash (used in) investment activities(37094.87)(89221.97)CCash flow from financing activities236.310.00Proceeds from issue of share capital236.310.00Proceeds from Long Term Loans (Net)(543.53)35229.80Proceeds from Short Term Loans (Net)8796.5917794.32Proceeds from Cash Credit/Overdraft (Net)(2322.54)1415.21Inter-corporate loans received (Net)607.98530.00Finance costs(1985.07)(13675.71)Dividend paid (Including Tax on Dividend)(2570.38)(4052.13)Net cash (used in) I generated from financing activities(15680.64)37241.49DAdjustment on accounts of Foreign Currency Translation Reserve458.42212.94ECapital receipts0.0030.00(Please refer to note no. 5 of Notes to Accounts)(278.21)(23316.07)Net increase/(decrease) in cash and cash equivalent(278.21)(23316.07)Cash and cash equivalents as at the beginning of the year5050.9328367.00Add: Cash received on account of subsidiary acquired during the year1.490.00				_
CCash flow from financing activities236.310.00Proceeds from issue of share capital236.310.00Proceeds from Long Term Loans (Net)(543.53)35229.80Proceeds from Short Term Loans (Net)8796.5917794.32Proceeds from Cash Credit/Overdraft (Net)(2322.54)1415.21Inter-corporate loans received (Net)607.98530.00Finance costs(19885.07)(13675.71)Dividend paid (Including Tax on Dividend)(2570.38)(4052.13)Net cash (used in) / generated from financing activities(15680.64)37241.49DAdjustment on accounts of Foreign Currency Translation Reserve458.42212.94ECapital receipts (Please refer to note no. 5 of Notes to Accounts)0.0030.00Net increase/(decrease) in cash and cash equivalent Cash and cash equivalents as at the beginning of the year5050.9328367.00Add: Cash received on account of subsidiary acquired during the year1.490.00		Adjustment for receivables on investment account	(0.02)	13.52
Proceeds from issue of share capital236.310.00Proceeds from Long Term Loans (Net)(543.53)35229.80Proceeds from Short Term Loans (Net)8796.59117794.32Proceeds from Cash Credit/Overdraft (Net)(2322.54)1415.21Inter-corporate loans received (Net)607.98530.00Finance costs(19885.07)(13675.71)Dividend paid (Including Tax on Dividend)(2570.38)(4052.13)Net cash (used in) / generated from financing activities(15680.64)37241.49D Adjustment on accounts of Foreign Currency Translation Reserve458.42212.94E Capital receipts (Please refer to note no. 5 of Notes to Accounts)0.0030.00Net increase/(decrease) in cash and cash equivalent Add: Cash received on account of subsidiary acquired during the year1.490.00Add: Cash received on account of subsidiary acquired during the year1.490.00		Net cash (used in) investment activities	(37094.87)	(89221.97)
Proceeds from Long Term Loans (Net)(543.53)35229.80Proceeds from Short Term Loans (Net)8796.5917794.32Proceeds from Cash Credit/Overdraft (Net)(2322.54)1415.21Inter-corporate loans received (Net)607.98530.00Finance costs(19885.07)(13675.71)Dividend paid (Including Tax on Dividend)(2570.38)(4052.13)Net cash (used in) / generated from financing activities(15680.64)37241.49D Adjustment on accounts of Foreign Currency Translation Reserve458.42212.94E Capital receipts (Please refer to note no. 5 of Notes to Accounts)0.0030.00Net increase/(decrease) in cash and cash equivalent Cash and cash equivalents as at the beginning of the year Add: Cash received on account of subsidiary acquired during the year1.490.00	С	Cash flow from financing activities		
Proceeds from Short Term Loans (Net)8796.5917794.32Proceeds from Cash Credit/Overdraft (Net)(2322.54)1415.21Inter-corporate loans received (Net)607.98530.00Finance costs(19885.07)(13675.71)Dividend paid (Including Tax on Dividend)(2570.38)(4052.13)Net cash (used in) / generated from financing activities(15680.64)37241.49D Adjustment on accounts of Foreign Currency Translation Reserve458.42212.94E Capital receipts0.0030.00(Please refer to note no. 5 of Notes to Accounts)(278.21)(23316.07)Cash and cash equivalents as at the beginning of the year5050.9328367.00Add: Cash received on account of subsidiary acquired during the year1.490.00		Proceeds from issue of share capital	236.31	0.00
Proceeds from Cash Credit/Overdraft (Net)(2322.54)1415.21Inter-corporate loans received (Net)607.98530.00Finance costs(19885.07)(13675.71)Dividend paid (Including Tax on Dividend)(2570.38)(4052.13)Net cash (used in) / generated from financing activities(15680.64)37241.49D Adjustment on accounts of Foreign Currency Translation Reserve458.42212.94E Capital receipts0.0030.00(Please refer to note no. 5 of Notes to Accounts)(278.21)(23316.07)Cash and cash equivalents as at the beginning of the year5050.9328367.00Add: Cash received on account of subsidiary acquired during the year1.490.00		Proceeds from Long Term Loans (Net)	(543.53)	35229.80
Inter-corporate loans received (Net)607.98530.00Finance costs(19885.07)(13675.71)Dividend paid (Including Tax on Dividend)(2570.38)(4052.13)Net cash (used in) / generated from financing activities(15680.64)37241.49D Adjustment on accounts of Foreign Currency Translation Reserve458.42212.94E Capital receipts0.0030.00(Please refer to note no. 5 of Notes to Accounts)(278.21)(23316.07)Net increase/(decrease) in cash and cash equivalent(278.21)5050.9328367.00Add: Cash received on account of subsidiary acquired during the year1.490.000.00		Proceeds from Short Term Loans (Net)	8796.59	17794.32
Finance costs(19885.07)(13675.71)Dividend paid (Including Tax on Dividend)(2570.38)(4052.13)Net cash (used in) / generated from financing activities(15680.64)37241.49D Adjustment on accounts of Foreign Currency Translation Reserve458.42212.94E Capital receipts (Please refer to note no. 5 of Notes to Accounts)0.0030.00Net increase/(decrease) in cash and cash equivalent Cash and cash equivalents as at the beginning of the year(278.21)(23316.07)Add: Cash received on account of subsidiary acquired during the year1.490.00		Proceeds from Cash Credit/Overdraft (Net)	(2322.54)	1415.21
Dividend paid (Including Tax on Dividend)(2570.38)(4052.13)Net cash (used in) / generated from financing activities(15680.64)37241.49D Adjustment on accounts of Foreign Currency Translation Reserve458.42212.94E Capital receipts (Please refer to note no. 5 of Notes to Accounts)0.0030.00Net increase/(decrease) in cash and cash equivalent Cash and cash equivalents as at the beginning of the year(278.21)(23316.07)Add: Cash received on account of subsidiary acquired during the year1.490.00		Inter-corporate loans received (Net)	607.98	530.00
Net cash (used in) / generated from financing activities(15680.64)37241.49D Adjustment on accounts of Foreign Currency Translation Reserve458.42212.94E Capital receipts (Please refer to note no. 5 of Notes to Accounts)0.0030.00Net increase/(decrease) in cash and cash equivalent Cash and cash equivalents as at the beginning of the year(278.21)(23316.07)Cash received on account of subsidiary acquired during the year1.490.000.00		Finance costs	(19885.07)	(13675.71)
D Adjustment on accounts of Foreign Currency Translation Reserve458.42212.94E Capital receipts (Please refer to note no. 5 of Notes to Accounts)0.0030.00Net increase/(decrease) in cash and cash equivalent Cash and cash equivalents as at the beginning of the year(278.21)(23316.07)Cash and cash equivalents as at the beginning of the year5050.9328367.00Add: Cash received on account of subsidiary acquired during the year1.490.00		Dividend paid (Including Tax on Dividend)	(2570.38)	(4052.13)
E Capital receipts (Please refer to note no. 5 of Notes to Accounts)0.0030.00Net increase/(decrease) in cash and cash equivalent Cash and cash equivalents as at the beginning of the year(278.21)(23316.07)Cash and cash equivalents as at the beginning of the year5050.9328367.00Add: Cash received on account of subsidiary acquired during the year1.490.00		Net cash (used in) / generated from financing activities	(15680.64)	37241.49
(Please refer to note no. 5 of Notes to Accounts)(278.21)Net increase/(decrease) in cash and cash equivalent(278.21)Cash and cash equivalents as at the beginning of the year5050.93Add: Cash received on account of subsidiary acquired during the year1.49	D	Adjustment on accounts of Foreign Currency Translation Reserve	458.42	212.94
Net increase/(decrease) in cash and cash equivalent(278.21)(23316.07)Cash and cash equivalents as at the beginning of the year5050.9328367.00Add: Cash received on account of subsidiary acquired during the year1.490.00	Е	Capital receipts	0.00	30.00
Cash and cash equivalents as at the beginning of the year5050.9328367.00Add: Cash received on account of subsidiary acquired during the year1.490.00		(Please refer to note no. 5 of Notes to Accounts)		
Add: Cash received on account of subsidiary acquired during the year1.490.00	Ne	t increase/(decrease) in cash and cash equivalent	(278.21)	(23316.07)
	Cas	h and cash equivalents as at the beginning of the year	5050.93	28367.00
Cash and cash equivalents as at the end of the year 5050.93	Ad	d: Cash received on account of subsidiary acquired during the year	1.49	0.00
	Cas	h and cash equivalents as at the end of the year	4774.21	5050.93

## As per our report of even date attached

For PATANKAR & ASSOCIATES	
Chartered Accountants	

**M. Y. Kulkarni** Partner

Place : Pune Dated : 29<sup>th</sup> May, 2014 TES V. K. JAIN

Managing Director

**DEEPAK ASHER** Director & Group Head (Corporate Finance)

Place : Noida Dated : 29<sup>th</sup> May, 2014 **S. SWARUP** Director

O. P. LOHIA

Director

Director

S. P. JAIN

or

**S. RAMA IYER** Director **B. V. DESAI** Company Secretary

D. K. JAIN

Director

Amount (Rs. in Lacs)

## 1. CORPORATE INFORMATION:-

Gujarat Fluorochemicals Limited ("GFL" or the "Company" or "Parent Company") is a public company engaged in the business of manufacturing and trading of Refrigeration Gases, Anhydrous Hydrochloric Acid, Caustic Soda, Chlorine, Chloromethane, Polytetrafluoroethylene (PTFE), Post-treated Polytetrafluoroethylene (PTPTFE) and earns revenue from carbon credits. The Company caters to both domestic and international markets. The shares of the Company are listed on Bombay Stock Exchange and National Stock Exchange of India. The Company is a subsidiary of Inox Leasing and Finance Limited.

The Consolidated Financial Statements ("CFS") relate to GFL, its subsidiaries, joint ventures of the Company, joint venture of a subsidiary and an 'associate' of a subsidiary company (collectively referred to as the "Group").

The Subsidiary companies considered in the financial statements are:

#### (A) Subsidiaries of the Company:-

Name of the Company	Country of Incorporation	Proportion of ownership interest		
		As at 31 <sup>st</sup> March, 2014	As at 31 <sup>st</sup> March, 2013	
Inox Leisure Limited (ILL)	India	48.09% (*)	65.62% (*)	
Inox Infrastructure Limited (IIL)	India	100%	100%	
Inox Wind Limited (IWL)	India	75.00%	74.9985%	
Gujarat Fluorochemicals Americas, LLC (GFL Americas)	USA	100%	100%	
Inox Renewables Limited (IRL)	India	99.98%	99.98%	
GFL Singapore Pte Limited	Singapore	100%	100%	
Gujarat Fluorochemicals GmbH, Germany (Incorporated on 6th September, 2013)(GFL GmbH)	Germany	100%	N.A	

(\*) Proportion of ownership interest in Inox Leisure Limited is computed on the total paid-up capital of ILL viz. including Treasury shares held by ILL through Inox Benefit Trust - see note no. 1(I).

ILL is engaged in the business of operating and managing multiplexes and cinema theatres. IIL is engaged in the business of real estate and property development. IWL is engaged in the business of manufacture and sale of wind turbine generators (WTGs) and providing erection, procurement and commission services for WTGs. GFL Americas is engaged in the business of manufacture, trading and sale of PT-PTFE compounds. IRL is engaged in the business of generation and sale of wind energy and providing services for erection & commissioning of wind farms. GFL Singapore is engaged in investment activities. Gujarat Fluorochemicals GmbH is engaged in the business of trading, processing, distribution and marketing of polymer compounds especially Polytetrafluoroethylene (PTFE).

#### (B) Subsidiary of GFL Singapore Pte Limited:-

Name of the Company	Country of Incorporation	Proportion of ownership interest	
		As at 31 <sup>st</sup> March, 2014	As at 31 <sup>st</sup> March, 2013
GFL GM Fluorspar SA	Morrocco	74%	74%

GFL GM Fluorspar SA is engaged in the business of exploration of fluorspar mines.

#### (C) Subsidiary of Inox Wind Limited:-

Name of the Company	Country of Incorporation	Proportion of ownership interest	
		As at 31 <sup>st</sup> March, 2014	As at 31 <sup>st</sup> March, 2013
Inox Wind Infrastructure Services Limited (Incorporated on 11 <sup>th</sup> May, 2012)	India	100%	100%

Inox Wind Infrastructure Services Limited is engaged in the business of providing erection, procurement & commissioning, operation & maintenance services and common infrastructure facilities for Wind Turbine Generators.

## (D) Subsidiary of Inox Wind Infrastructure Services Limited (IWISL):-

Name of the Company	Country of Incorporation	Proportion of ownership interest	
		As at 31 <sup>st</sup> March, 2014	As at 31 <sup>st</sup> March, 2013
Marut Shakti Energy India Limited (MSEIL) acquired by IWISL on 13 <sup>th</sup> September, 2013)	India	100%	N.A.

MSEIL is engaged in the business of development of Wind Farm sites.

#### (E) Subsidiary of Inox Renewables Limited:-

Name of the Company	Country of Incorporation	Proportion of ownership interest	
		As at 31 <sup>st</sup> March, 2014	As at 31 <sup>st</sup> March, 2013
Inox Renewables (Jaisalmer) Limited (Incorporated on 24 <sup>th</sup> July, 2012)	India	100%	100%

Inox Renewables (Jaisalmer) Limited is engaged in the business of generation and sale of Wind energy.

#### (F) Joint Venture of the Company:-

The Company has a Joint Venture interest of 33.77% in Xuancheng HengYuan Chemical Technology Company Ltd., a company incorporated in the People's Republic of China. As on 31<sup>st</sup> March, 2014 the Company has invested a sum of Rs.1263.89 lacs in the share capital of this Joint Venture. The JVC is engaged in the business of manufacture of anhydrous hydrogen fluoride and allied activities.

The financial statements of this joint venture are drawn up to 31st December, 2013.

The Company has a Joint Venture interest of 25% in Swarnim Gujarat Fluorspar Private Limited, a company incorporated in India on 19<sup>th</sup> June, 2012. As on 31<sup>st</sup> March, 2014 the Company has invested a sum of Rs.1.25 lacs in the share capital of this Joint Venture Company. During the year Company has made payment of Rs. 32 lacs towards share application money. The Joint Venture Company is proposed to be engaged in the business of manufacture of Acid Grade Fluorspar and allied activities.

#### (G) Joint Venture of Inox Leisure Limited ('ILL'):-

ILL has a Joint Venture interest of 50% in Swanston Multiplex Cinemas Private Limited ('SMCPL'), a company incorporated in India. As on 31<sup>st</sup> March, 2014 the Company has invested a sum of Rs.279.52 lacs in the share capital of SMCPL. During the year ILL has made payment of Rs.15 lacs towards share application money. SMPCL was engaged in the business of operating a multiplex.

#### (H) Associate of Inox Infrastructure Private Limited:-

Inox Infrastructure Private Limited (IIPL), a wholly owned subsidiary of the Company, holds 50% of the total equity capital of Megnasolace City Private Limited (Megnasolace). Megnasolace is an 'Associate Company' and the investment is accounted under the equity method in accordance with AS 23 – 'Accounting for Investments in Associates'. The Group's share of the post acquisition profits is included in the carrying cost of the investment as under:-

		A	Amount Rs. lacs
S.No.	Particulars	2013-2014	2012-2013
1	Book value of Investment on acquisition	3200.00	3200.00
2	Share of Profit – Up to Previous Year	1.47	1.47
3	Share of (Loss)/Profit – Current Year	0.00	0.00
4	Carrying amount	3201.47	3201.47

Capital commitment towards partly paid shares of Megnasolace is Rs. 16800 lacs (Previous year Rs. 16800 lacs).

#### (I) Changes during the year

In respect of Company's subsidiary Inox Leisure Limited ('ILL')

On 10<sup>th</sup> July 2013, Inox Leisure Limited (ILL), allotted 3,45,62,206 equity shares to the shareholders of erstwhile Fame India Limited, pursuant to a Scheme of Amalgamation (the "Scheme"). The Scheme, which was operative from 1<sup>st</sup> April, 2012, was given effect to in the accounts for the year ended 31<sup>st</sup> March, 2013, pursuant to the approval by the Honourable High Courts of Judicature at Gujarat and Bombay vide their orders dated 12<sup>th</sup> March, 2013 (read with order dated 20<sup>th</sup> March, 2013) and 10<sup>th</sup> May, 2013, respectively. Consequent to allotment of the above shares, GFL ceased to be the holding company of ILL with effect from 10<sup>th</sup> July, 2013.

Subsequently, the shareholders of ILL have passed a resolution at their Annual General Meeting held on 23<sup>rd</sup> August, 2013 amending the Articles of Association of ILL, entitling GFL to appoint majority of directors on the Board of the Company if GFL holds not less than 40% of the paid-up equity capital of ILL. Accordingly, GFL has once again become a holding company of ILL with effect from 23<sup>rd</sup> August, 2013. The results of ILL for the period from 10<sup>th</sup> July, 2013 to 23<sup>rd</sup> August, 2013 are excluded from the consolidated results for the year ended 31<sup>st</sup> March, 2014, and accordingly are not directly comparable with the results of earlier year. During this period of 10<sup>th</sup> July, 2013 to 23<sup>rd</sup> August, 2013, ILL is treated as an "associate" of GFL in the consolidated results.

Further, pursuant to the Scheme, 2,44,31,570 equity shares of ILL are allotted to Inox Benefit Trust (the "Trust"), towards shares held by ILL in Fame India Limited. Such shares are held by the Trust exclusively for the benefit of ILL.

During the current year, in terms of Accounting Standard (AS 31) 'Financial Instruments' (which is not yet mandatory), internationally generally accepted accounting practices and for more appropriate presentation of the financial statements, ILL's interest in Inox Benefit Trust (at cost) being akin to Treasury Shares, is reclassified by ILL as deduction from Shareholders' Fund, instead of presentation under the head 'Investments' in last year, in accordance with their substance and economic reality. Further, any profit or loss arising from sale of such shares by the Trust is being reflected separately as 'Reserve on sale of Treasury Shares' under Reserves and Surplus by ILL, being transactions relating to its capital. Accordingly, in the consolidated financial statements, such shares are now not disclosed as investments, and consequently the amounts of minority interest and goodwill/capital reserve on consolidation are restated.

## 2. Basis of Preparation and Principles of Consolidation :-

The CFS are prepared in accordance with Accounting Standard (AS) 21 "Consolidated Financial Statements", Accounting Standard (AS) 23 "Accounting for Investment in the Associates in Consolidated Financial Statements" and Accounting Standard (AS) 27 "Financial Reporting of Interest in Joint Ventures".

Figures for the previous year have been re-grouped / reclassified wherever necessary to confirm with the classification of the current year.

The CFS have been prepared on the following basis.

- a) The financial statements of the Company and its subsidiaries have been combined on a line-by-line basis by adding together the book values of like items of assets, liabilities, income and expenses. Inter-company balances, inter-company transactions and unrealised profits are fully eliminated. Unrealised losses resulting from Inter-company transactions are eliminated unless cost cannot be recovered.
- b) Interest in joint ventures is reported using proportionate consolidation method.
- c) The share of profit/loss of associate company is accounted under the 'equity method' as per which the share of profit/loss of the associate company is adjusted to the cost of investment.
- d) Financial statements of foreign subsidiaries have been translated into Indian Rupees in accordance with the methodology prescribed for conversion of financial statements of a non-integral operation in the Accounting Standard-11 "Effects of Changes in Foreign Exchange Rates".
- e) Goodwill on consolidation represents excess of the cost to the parent of its investment in a subsidiary over the parent's portion of equity of the subsidiary, at the date on which investment in the subsidiary is made, and is recognized as an asset in the consolidated financial statements. The Goodwill on consolidation is evaluated for impairment whenever there is any indication that its carrying amount may have been impaired. When the cost to the parent of its investment in a subsidiary is less than that the parent's portion of equity of the subsidiary, the difference is treated as capital reserve in the consolidated financial statements.
- f) The CFS are prepared using uniform accounting policies for the like transactions and other events in similar circumstances, except where it is not practicable to do so. The CFS are presented, to the extent possible, in the same manner as the Parent Company's separate financial statements.
- g) The Minority interest in the net assets of consolidated subsidiaries consist of the amount of equity attributable to minority at the date on which investment in subsidiary is made and the minority's share of movement in equity since the date the parent subsidiary relationship comes into existence.

## 3. Significant Accounting Policies

## a) Revenue Recognition

Revenue from sale of goods is recognised when the significant risks and rewards of ownership of the goods have passed on to the customers in terms of the respective contracts, which is generally at the point of dispatch of goods. Gross revenue from operations includes excise duty but is exclusive of sales tax. Revenue from Carbon Credits is recognised on delivery thereof or sale of rights therein, as the case may be, in terms of the contract with the respective buyer. Income from sale of Renewable Energy Certificate is recognised on delivery thereof or sale of rights therein, as the case may be, in terms of the contract with the respective buyer. Income from sale of the contract with the respective buyer.

Revenue from generation and sale of electricity is recognised on the basis of actual units generated and transmitted to the purchaser (net of reactive energy consumed) in accordance with the terms of the power purchase agreements entered with the respective customers.

Revenue from EPC, Common Infrastructure Facilities and Site Development Services is recognized on completion of the services, in terms of the respective contracts, and is net of taxes. Revenue from Operations & Maintenance contracts is recognized pro-rata over the period of the contract, as per the terms of the contract, and is net of taxes. Revenue from other services is recognized as per the bills raised according to the nature, terms and conditions of the respective assignments.

Income from Box Office is recognized as and when the movie is exhibited. Income from Sale of Food & Beverages is accounted at the point of sale. Income is net of refunds and complimentary. Conducting fees are in respect of charges received from parties to conduct business from the multiplexes and the revenue is recognized as per the contractual arrangements. Advertisement income is recognized on exhibition of the advertisement or over the period of contract, as applicable.

Interest income is recognised on a time proportion basis, except in cases where interest is doubtful of recovery. Dividend income is recognised when the unconditional right to receive the dividend is established.

#### b) Fixed Assets and Intangible Assets

Fixed assets and intangible assets, other than revalued assets, are stated at historical cost, less accumulated depreciation/ amortisation and impairment, except freehold land which is carried at cost.

During the year ended 31<sup>st</sup> March, 2012, one of the subsidiaries has revalued its fixed assets of the wind energy business as per the report of Government approved valuer and these assets are stated at such revalued amounts less accumulated depreciation. Consequently amount of Rs. 6232.48 lacs was credited to the revaluation reserve with corresponding addition to net block of the respective fixed assets.

The cost of leasehold land comprises of lease premium and expenses on acquisition thereof. The cost of other fixed assets comprises of purchase price or cost of construction and includes expenses attributable to bringing the asset to its working condition for its intended use, and is net of credit for duties and taxes. Project pre-operative expenses and expenditure incurred during construction period of multiplexes are capitalized to various eligible assets in respective multiplexes. Borrowing costs directly attributable to acquisition or construction of qualifying fixed assets are capitalised. In respect of accounting period commencing on or after 1st April, 2011, consequent to the amendment of para 46 of AS 11, 'The Effects of Changes in Foreign Exchange Rates', the cost of depreciable capital assets includes foreign exchange differences arising on translation of long term foreign currency monetary items.

#### c) Depreciation and Amortization

i) On tangible fixed assets:

In respect of assets revalued, except freehold land, depreciation is provided on straight line method over the remaining useful life of the respective assets as specified by the government approved valuer or the rates specified in Schedule XIV to the Companies Act, 1956, whichever is higher. Depreciation on the revalued portion is drawn back from the Revaluation Reserve.

In respect of other assets:

Cost of leasehold land is amortised over the period of the lease. Depreciation on other Fixed Assets, excluding freehold land, is provided on straight line method as under:

- On leasehold improvements, electrical installations and air-conditioners in leased premises, over the period of
  useful life on the basis of the respective agreements or the useful life as per Schedule XIV of the Companies Act,
  1956, whichever is shorter.
- On Roads, over the estimated useful life of nineteen years.
- On other fixed assets, at the rates and in the manner specified in Schedule XIV to the Companies Act, 1956.

Fixed Assets costing Rs 5,000 or less are fully depreciated in the year of acquisition. Based on technical opinion Windmill is considered as a continuous process plant and depreciation is provided at the rate applicable thereto.

ii) On intangible fixed assets:

Cost of technical know-how is amortized equally over a period of ten years and cost of Software is amortized @ 16.21% p.a. on straight line method. Cost of film distribution rights and negative rights is amortized in proportion to the management's estimate of gross revenue expected to be realized over a period. Cost of movie script acquired is amortized over a period of five year from the date of agreement. The value of mining exploitation permit/licence is amortised over the period of the permit/licence on a straight line basis.

iii) In respect of Foreign subsidiaries :

Depreciation on all fixed assets (except land) is provided under Straight Line Method. The rates of depreciation prescribed in Schedule XIV to the Companies Act, 1956 are considered as the minimum rates. If the management's estimate of the useful life of a fixed asset at the time of acquisition of the asset or of the remaining useful life on a subsequent review is shorter than that envisaged in the aforesaid schedule, depreciation is provided at a higher rate based on the management's estimate of the useful life/remaining useful life.

## d) Impairment of Assets

Consideration is given at each Balance Sheet date to determine whether there is any indication of impairment of the carrying amount of the Company's assets and impairment loss is recognised wherever the carrying amount of an asset exceeds its recoverable amount.

## e) Investments

i) In Securities

Long Term Investments are carried at cost. Provision for diminution is made to recognise the decline, other than temporary, in the values of these investments. Current Investments are carried at lower of cost and fair value.

ii) In Investment Property

Leasehold Land is carried at cost, comprising of lease premium and expenses on acquisition thereof, as reduced by accumulated amortisation. Building is carried at cost of acquisition, less accumulated depreciation.

#### f) Inventories

Inventories are valued at lower of cost and net realisable value. Cost is determined using Weighted Average Method, except for multiplex inventories where cost is determined using FIFO method, and is inclusive of appropriate overheads. Closing stock of finished goods and imported materials include excise duty and customs duty payable thereon, wherever applicable. Obsolete, defective and unserviceable stocks are duly provided for.

#### g) Employee Benefits

Short-term employee benefits are recognized as an expense at the undiscounted amount in the Statement of Profit and Loss in the year in which the related service is rendered. Company's contributions towards provident and pension funds viz. Defined Contribution Plan paid/payable during the year are charged to the Statement of Profit and Loss. Retirement benefits in the form of Gratuity and Leave Encashment are recognized as an expense in the Statement of Profit and Loss at the present value of the amounts payable determined on the basis of actuarial valuation techniques, using the projected unit credit method. Actuarial gains and losses are recognized in the Statement of Profit and Loss

#### h) Borrowing Costs

Borrowing costs that are directly attributable to the acquisition, construction or production of a qualifying asset are capitalised as part of cost of such asset. Other borrowing costs are charged to the Statement of Profit and Loss.

## i) Taxes on Income

Income tax expense comprises of current tax & deferred tax charge. Deferred tax is recognised on timing differences, subject to consideration of prudence, being the differences between taxable income and accounting income that originates in one period and are capable of reversal in one or more subsequent periods. The deferred tax in respect of timing differences which reverse during the tax holiday period is not recognised to the extent the gross total income is subject to the deduction during the tax holiday period. Deferred tax in respect of losses is recognized as an asset if there is virtual certainty that sufficient future taxable income will be available against which such deferred tax asset can be realized. Minimum Alternate Tax (MAT) paid on the book profits, which gives rise to future economic benefits in the form of tax credit against future income-tax liability, is recognized as an asset in the Balance Sheet if there is convincing evidence that normal tax will be payable within the period prescribed for utilization of such credit.

## j) Foreign Currency Transactions and Forward Contracts

Transactions in foreign currency are recorded in rupees by applying the exchange rate at the date of the transaction. At the Balance Sheet date, monetary assets and liabilities in foreign currency are restated by applying the closing rate. Gains or losses on settlement of the transactions and restatement of monetary assets and liabilities are recognised in the Statement of Profit and Loss, except as mentioned in para (ii) below. In respect of forward exchange contracts entered, the difference between the forward rate and the exchange rate at the date of the transaction is recognised as income or expense over the life of such contract. Currency and interest rate swaps are accounted in accordance with the respective contracts. All other derivatives, which are not covered by AS 11 - 'The Effects of Changes in Foreign Exchange Rates', are measured using the mark-to-market principles and the net loss after considering the offsetting effect on the underlying hedge items is charged to the Statement of Profit and Loss. Net gains on the mark-to-market basis are not recognised.

The Central Government has, vide its Notification no. G.S.R. 914(E) dated 29<sup>th</sup> December, 2011, amended AS 11, to the extent it relates to the recognition of losses or gains arising on restatement of long-term foreign currency monetary items in respect of accounting periods commencing on or after 1<sup>st</sup> April, 2011.

As stipulated in the Notification, the Group has exercised the option to adopt the following policy irrevocably for accounting periods commencing from 1st April, 2011.

Long term foreign currency monetary items are translated at the exchange rate prevailing on the balance sheet date and the net exchange gain / loss on such conversion and on settlement of the liability, is adjusted to the cost of the asset, where the long-term foreign currency monetary items relate to the acquisition of a depreciable capital asset (whether purchased within or outside India), and depreciated over the balance life of the assets.

#### k) Accounting For Hedges and Derivatives

The Group uses various forms of derivative instruments such as options and interest rate swaps to hedge its exposure on account of movements in foreign exchange and interest rates. The use of derivatives is governed by Group's risk management strategy and Group's risk management policies for use of such financial derivatives. The Group does not use derivative financial instruments for speculative purposes. The derivatives are entered only where the counterparty is a bank.

In terms of the notification by the Institute of Chartered Accountants of India on status of Accounting Standard 30, "Financial Instruments: Recognitions and Measurement", the Group during the current year has adopted the rules for hedge accounting contained in Accounting Standard 30. Accordingly, derivatives such as option contracts and interest rate

swaps to hedge highly probable forecasted transactions which are outside the scope of Accounting Standard 11 "The Effects of Changes in Foreign Exchange Rates" may be designated as a hedging instrument in a permitted hedging relationship if the conditions for hedge accounting are met including high hedge effectiveness at the inception and throughout the period of the hedge.

Derivatives covered by Accounting Standard 11, or those that do not qualify for hedge accounting, or those not designated as an effective hedge in a permitted hedging relationship continue to be accounted for using the principle of prudence under Accounting Standard 1, "Disclosure of Accounting Policies", and the mark to market losses if any are recognized fully in the profit and loss account at each reporting date.

The effective portion of changes in the fair value of derivatives that are designated and qualify as cash flow hedges is recognized in 'Hedging Reserve Account'. The gain or loss relating to the ineffective portion is recognized immediately in Statement of Profit and Loss. Amounts previously recognized in 'Hedging Reserve Account' and are reclassified to Statement of Profit and Loss in the same periods when the hedged item affects profit and loss. When a forecast transaction is no longer expected to occur, the cumulative gain or loss that had been deferred in equity will be recognised immediately in the Statement of Profit and Loss.

Changes in the fair value of derivatives that are designated and qualify as fair value hedges are recorded in the Statement of Profit and Loss. The hedged item is recorded at fair value and any gain or loss is recorded in the Statement of Profit and Loss and is offset by the gain or loss from the change in the fair value of the derivative.

Hedge accounting is discontinued on a prospective basis when the hedge no longer meets the hedge accounting criteria, when the hedging instrument expires or is sold, terminated, or exercised, or it no longer qualifies for hedge accounting, or when the Group revokes the hedging relationship.

#### l) Lease

#### Assets taken on operating lease:

Lease rentals in respect of assets acquired on operating lease are charged to the Statement of Profit and Loss as per the terms of the respective lease agreements.

#### Assets given on operating lease:

Assets given under operating lease are capitalised and included in the fixed assets. Lease income arising there from is recognised as income in the Statement of Profit and Loss as per the terms of the respective lease agreements.

#### m) Government Grants:

Government Grants are accounted for when it is reasonably certain that the ultimate collection will be made. The grants in the nature of promoters' contribution are credited to Capital Reserve.

## n) Pre-Operative Expenses on Survey and Investigation:

Expenditure on survey and investigation of the mines are charged to expenses in the year in which they are incurred.

#### o) Treasury Shares

Pursuant to the Scheme of Amalgamation of Fame India Ltd ('Fame') and its subsidiaries with Inox Leisure Limited ('ILL'), refer note 1(I), equity shares of ILL have been issued to Inox Benefit Trust (the Trust) against the equity shares of Fame held by ILL. These shares are recognised as Interest in Inox Benefit Trust at the amount of consideration paid by ILL to acquire the shares of erstwhile Fame. These shares of ILL held by Inox Benefit Trust are considered as 'Treasury Shares' by ILL. Difference between the cost and the amount received at the time sale of shares by the Trust, is recorded separately as 'Reserve on Sale of Treasury Shares' under Reserve and Surplus.

## p) Provisions and Contingent Liabilities

A provision is recognized when the Company has a present obligation as a result of past event and it is probable that an outflow of resources will be required to settle the obligation and in respect of which a reliable estimate can be made. A disclosure for a contingent liability is made when there is a possible obligation or a present obligation that may, but probably will not, require an outflow of resources. When there is possible obligation or a present obligation in respect of which the likelihood of outflow of resource is remote, no provision or disclosure is made.

## q) Use of Estimates

The preparation of financial statements in conformity with Indian GAAP requires the management to make judgements, estimates and assumptions that affect the reported balances of assets and liabilities and disclosure of contingent liabilities, at the end of the accounting year and reported amounts of revenue and expenses during the year. Although these estimates are based on the management's best knowledge of current events and actions, uncertainty about these assumptions and estimates could result in outcomes requiring a material adjustment to the carrying amounts of assets or liabilities in future periods.

			Amount Rs. in Lacs
		As at 31st March, 2014	As at 31st March, 2013
4	Share Capital		
4.1	Equity		
	Authorized 20,00,00,000 Equity Shares of Re 1 each	2000.00	2000.00
	Issued and Subscribed and Fully Paid Up 10,98,50,000 Equity Shares of Re 1 each	1098.50	1098.50
	Total	1098.50	1098.50

## 4.2 Terms/rights attached to equity shares

The Company has only one class of equity shares having a par value of Re 1 per share. Each holder of equity shares is entitled to one vote per share. The dividend proposed by the Board of Directors is subject to the approval of the shareholders in the Annual General Meeting. In the event of liquidation of the Company, the holders of equity shares will be entitled to receive remaining assets of the Company, in proportion of their shareholding, after distribution of all preferential amounts, if any.

During the year the Company has paid interim dividend of Rs. Nil per equity share (previous year Rs. 1.50 per equity share). Further, final dividend of Rs. 3.50 per equity share (previous year Rs. 2.00 per equity share) is proposed to be distributed to the equity shareholders. The total distribution of dividend to the equity shareholders for the year is Rs. 3.50 per share (previous year Rs. 3.50 per share).

## 4.3 Shares held by holding company

	Nos.	Rs. in Lacs
Inox Leasing & Finance Limited	<b>5,77,15,310</b> (5,77,15,310)	<b>577.15</b> (577.15)
4.4 Details of shareholders holding more than 5% shares in the company	Nos.	holding %
Equity shares of Re.1 each fully paid		
Inox Leasing & Finance Limited	<b>5,77,15,310</b> (5,77,15,310)	<b>52.54%</b> (52.54%)
Devansh Trading & Finance Private Limited	<b>66,62,360</b> (66,62,360)	<b>6.06%</b> (6.06%)
Siddhapavan Trading & Finance Private Limited	<b>55,76,440</b> (55,76,440)	<b>5.08%</b> (5.08%)

## 4.5 Details of shares bought back in the immediately preceding five years

59,30,000 Equity shares were bought back in the Financial Year 2008-09

#### 5 Reserves and surplus

	As at 31st March, 2014	As at 31st March, 2013
Capital Reserves		
As per last Balance Sheet	12667.43	12644.93
Additions during the year (see note below)	0.00	22.50
	12667.43	12667.43
Capital Redemption Reserve		
As per last Balance Sheet	59.30	59.30
Securities Premium Account		
As per last Balance Sheet	7359.11	8304.40

5 Reserves and surplus (Contd...)

Amount Rs. in Lacs

		Amount Rs. in Lacs
	As at 31st March, 2014	As at 31st March, 2013
Less: Increase in Minority Interest during the year	0.00	(944.97)
Add/(Less): Adjustment on account grant of stock options		
to employees in subsidiaries etc.	9.38	(0.32)
	7368.49	7359.11
Revaluation Reserve		
As per last Balance Sheet	5896.64	6232.48
Less: Transfer to statement of profit & loss on account of depreciation	(328.04)	(335.84)
Amalgamation Reserve	5568.60	5896.64
Analganation Reserve	224.11	252.03
Less: Increase in Minority Interest during the year	0.00	(27.92)
, , ,	224.11	224.11
General Reserve	227.11	227.11
As per last Balance Sheet	239211.20	204600.00
Less: Increase in Minority Interest during the year	0.00	(388.80)
Add: Transfer from Profit and Loss Account	3000.00	35000.00
	242211.20	239211.20
Reserve on sale of treasury shares		
As per last Balance Sheet	0.00	0.00
Addition during the year	(279.04)	0.00
	(279.04)	0.00
Hedging Reserve	0.00	0.00
As per last Balance Sheet Addition during the year	0.00 (275.56)	0.00
Addition during the year		
Foreign currency translation reserve	(275.56)	0.00
As per last Balance Sheet	921.60	722.22
Add: Movements duirng the year	493.48	199.38
	1415.08	921.60
Surplus in the Statement of Profit & Loss		
As per last Balance Sheet	48448.49	37993.99
Add: Profit for the year	18610.23	54335.75
Less: Increase in Minority Interest during the year	0.00	(4179.05)
Add : Recoupment of loss of earlier year from Minority Interest	98.05	0.00
Less : Appropriations Interim Dividend	0.00	1864.52
Proposed Dividend	3844.75	2197.00
Tax on Dividend	653.42	640.68
General Reserve	3000.00	35000.00
	59658.60	48448.49
	328618.21	314787.88
Group Share in Joint Ventures	(19.24)	30.21
Total	328598.97	314818.09

During the previous year, Inox Wind Limited had received subsidy of Rs. 30 Lacs under the Central Capital Investment Subsidy Scheme, 2003. The same being in the nature of promoters' contribution is credited to Capital Reserve.

			Amount Rs. in Lacs
6	Long-term borrowings	As at 31st March, 2014	As at 31st March, 2013
•	Term Loans		
	Secured Loans		
	From Banks		
	- Rupee Loans	27230.67	15600.03
	- Foreign Currency Loans	85350.73	92338.80
	5 ,	112581.40	107938.83
	From Other Parties	112561.40	107938.85
	- Rupee Loans	10500.00	6999.99
	- Foreign Currency Loans	24828.12	27194.65
	Toreigh Currency Loans		
		35328.12	34194.64
	Unsecured Loans		
	Loans and advances from related parties (see note no 46)		
	Inter Corporate Deposit-from Holding Company	1100.00	1100.00
	Total	149009.52	143233.47
	Less: Current maturities of Long-term borrowings	24284.56	22379.53
	(Disclosed under Note no. 11: Other current liabilities)		
	(	124724.96	120853.94
6.1	For nature of securities and terms of repayment please refer to note no. 33		
7	Other Long-term liabilities		
	Security Deposits	495.06	464.40
	Retention Money	43.73	28.38
	Income received in advance	2446.26	1320.79
	Sundry creditors for capital expenditure	2338.11	3900.91
	Statutory dues and taxes payable	2.37	1.99
	Total	5325.53	5716.47
8	Long-term provisions		
	Provision for employee benefits		
	- For Gratuity	951.68	826.40
	- For Leave benefits	352.01	377.71
	7-4-1	4202.00	1204.11
	Total	1303.69	1204.11
9	Short-term borrowings		
9.1	(i) Secured Loans		
	From Banks		
	- Cash Credit/Overdraft	7729.71	5359.16
	- Rupee Loans	9200.00	4156.41
	- Foreign Currency Loans	35732.78	18782.78
		52662.49	28298.35
9.2	(ii) Unsecured Loans		
	From Banks		
	- Cash Credit/Overdraft	0.00	12060.15
	- Rupee Loan	17500.00	12500.00
	- Foreign Currency Loans	8467.49	15039.53
	foreign canoney Louis		
		25967.49	39599.68
		78629.98	67898.03
	Group Share in Joint Ventures	2591.31	2307.44
	Total	81221.29	70205.47
	10(4)		70203.47

9.3 For nature of securities and terms of repayment please refer to note no. 33

			Amount Rs. in Lacs
		As at 31st March, 2014	As at 31st March, 2013
10	Trade Payables		
	Trade Payables		
	- dues to Micro and Small Enterprises (see note no. 50)	6.80	7.04
	- others	61120.68	38161.58
		61127.48	38168.62
	Group Share in Joint Ventures	1816.85	1047.96
		62944.33	39216.58
11	Other Current Liabilities		
	Others Liabilities		
	Current maturities of long-term debt	24284.56	22379.53
	Interest accrued but not due on borrowings	2307.80	483.23
	Interest accrued and due on borrowings	129.75	528.73
	Creditors for capital expenditure	8317.96	8596.95
	Security deposits	592.81	578.55
	Income received in advance	1292.71	844.71
	Advances from customers	2525.59	1001.86
	Unclaimed dividends (see note below)	215.49	227.37
	Retention money	326.80	283.15
	Statutory dues and taxes payable	3730.82	4676.02
	Derivative financial liabilities	622.05	0.00
	Other Payables	928.51	846.52
		45274.85	40446.62
	Group Share in Joint Ventures	394.85	348.05
	Total	45669.70	40794.67

In respect of unclaimed dividends, the actual amount to be transferred to the Investor Education and Protection Fund shall be determined on the due date.

12 Short-term provisions Provision for employee benefits		
- For Gratuity	189.42	174.52
- For Leave benefits	507.40	428.21
	696.82	602.73
Provision for Municipal tax - (see note no. 44)	200.20	207.40
Provision for Service tax - (see note no. 44)	1042.44	1033.14
Provision for MVAT - (see note no. 44)	39.61	39.61
Provision for amalgamation expenses	0.00	500.00
Provision for Proposed Dividend	3844.75	2197.00
Tax on Proposed Dividend	653.42	373.38
Provision for taxation (net of taxes paid)	1030.60	956.76
Total	7507.84	5910.02

2014
March,
D 31st
RENDE
HE YEA
S FOR T
TMENT
<b>IAL STP</b>
FINANC
DATED
<b>ONSOLI</b>
O THE CC
<b>NOTES TC</b>

# **TANGIBLE ASSETS m**

Amount Rs. in Lacs

Particulars				Gross Block	¥					Depreciatio	Depreciation/Amortization	u		Net Block	ock
	As at 1 April 2013	As at Translation A 1 April Difference ( 2013	As at Translation Acquisition Additions April Difference (see note 2013 5)	Additions	Deduc- tions	Exchange Differ- ences	Exchange Borrowing Differ- Costs ences	As at 31 March 2014	As at 1 April 2013	As at Translation 1 April Difference 2013	For the Year	Deduc- tions	As at 31 March 2014	As at 31 March 2014	As at 31 March 2013
(a) Tangible Assets															
Land															
- Freehold Land	3480.15	8.51	30.71	176.21				3695.58						3695.58	3480.15
- Leasehold Land	5683.54							5683.54	293.37		68.51		361.88	5321.66	5390.17
Buildings	42947.25	41.92		1032.51				44021.68	4594.82	2.02	1152.02		5748.86	38272.82	38352.43
Lease hold improvements	21637.92	6.10		2666.39	108.26		72.48	24274.63	7553.01	0.62	1691.45	45.63	9199.45	15075.18	14084.91
Plant and Equipments	328066.68	46.23		16576.01	425.00	7163.54	247.91	351675.37	50161.98	14.74	15311.13	58.28	65429.57	286245.80	277904.70
Furniture and Fixtures	7886.99	2.17		1444.64	44.05		26.01	9315.76	3053.87	0.76	749.57	20.47	3783.73	5532.03	4833.12
Vehicles	748.86	2.97		25.34	41.45			735.72	285.56	0.36	69.41	35.56	319.77	415.95	463.30
Office Equipment	5455.78	1.07		877.21	13.67	122.24		6442.63	2077.47	0.48	646.06	6.48	2717.53	3725.10	3378.31
Total (a)	415907.17	108.97	30.71	22798.31	632.43	7285.78	346.40	346.40 445844.91	68020.09	18.98	19688.15	166.42	87560.79	358284.12 347887.09	347887.09
( b) Share in Joint Venture *	2969.12	481.27		121.61	1.10			3570.90	1078.36	174.80	294.57	1.05	1546.68	2024.22	1890.76
Grand Total (a + b)	418876.29	590.24	30.71	22919.93	633.53	7285.78	346.40	346.40 449415.81	69098.45	193.78	19982.72	167.47	89107.47	360308.34 349777.85	349777.85
Previous year	311625.09	210.89	1	102302.67	2724.69	6281.59	1180.74	418876.29	53580.78	51.90	16640.44	1174.68	69098.44		
			-	-											

## **Note:** 1. Bu

JTe:		
Buildings includes offices given on operating lease	As at	As at
	31-03-2014	31-03-2013
Gross Block	914.52	914.52
Depreciation charge for the year	14.91	14.91
Accumulated Depreciation	120.82	105.91
Net book value	793.70	808.61
Free hold land includes share of undivided plot of land in respect of one of its multiplexes.	ie of its multiplexes.	

~i

Building includes Rs. 4681.02 lacs in respect of building at Nariman Point, Deed of Apartment of which is to be executed.

During the year Rs. 328.04 lacs has been withdrawn from Ravaluation reserve on account of depreciation on revalued portion. wi 4; rù

Addition on account of Acquisition is in respect of subsidiary acquired during the year by Inox Wind Infrastructure Services Limited as on 13<sup>th</sup> September, 2013 viz. the date on which parent-subsidiary relationship came in existance - refer note no. 1(D)

Particulars			Ū	Gross Block					Depreci	Depreciation/Amortization	ization		Net Block	lock
	As at 1 April 2013	Translation Difference	Additions	Deduc- tions	Exchange Differ- ences	Borrowing Costs	As at 31 March 2014	As at 1 April 2013	Translation Difference	For the Year	Deduc- tions	As at 31 March 2014	As at 31 March 2014	As at 31 March 2013
(a) Intangible Assets														
Technical Know How	4872.44		1852.48		153.69		6878.61	1389.08		684.97		2074.05	4804.56	3483.36
Software	965.35		210.07				1175.42	678.12		102.65		780.77	394.65	287.23
Film Distribution Rights & Prints Cost	24.71			24.71				24.71			24.71			
Mining Rights Negative rights	1144.61	195.83					1340.44	71.53	12.24	83.77		167.54	1172.90	1073.08
<b>Movie Production</b>	155.50						155.50	37.56		31.10		68.66	86.84	117.94
Total ( a )	7162.61	195.83	2062.55	24.71	153.69	•	9549.97	2201.00	12.24	902.49	24.71	3091.02	6458.95	4961.61
(b) Share in Joint Venture	484.36	78.51					562.87	96.27	15.60	99.18		211.05	351.82	388.09
Grand Total ( a + b )	7646.97	274.34	2062.55	24.71	153.69	•	10112.84	2297.26	27.84	1001.67	24.71	3302.07	6810.77	5349.70
Previous year	6625.97	21.50	1429.62	430.12	'	'	7646.97	1976.36	3.96	746.69	429.75	2297.26		

	Face Value Rs.	Nos. As at 31st March, 2014	Nos. As at 31st March, 2013	As 31st N 20 Amount (F	larch, 14	As a 31st M 201 Amount (R	arch, 3
15 NON CURRENT INVESTMENTS					,		
(Long term, non-trade, at cost, unless otherwise stated) [1] INVESTMENTS IN SECURITIES							
A] UNQUOTED							
i) Investment in Equity instrument							
In Associate companies							
Megnasolace City Private Limited - Equity shares of Rs.10/- each		50,00,000	50,00,000	3201.47		3201.47	
- paid up Rs. 1.60 per share							
(previous year Rs. 1.60 per share)							
In Other companies Kaleidoscope Entertainment Private Limited	1	5,62,500	5,62,500	60.75		60.75	
		5,02,500	5,02,500		3262.22		3262.22
Less: Provision for diminution in value of Investment					60.75		60.75
					3201.47		3201.47
ii) Investment in Govt. or Trust Securities							
National Saving Certificate				92.95		66.65	
(Held in the name of Directors &					02.05		~~ ~-
Pledged with Government Authorities)					92.95		66.65
<ul> <li>iii) Investment in Mutual Funds</li> <li>Baroda Pioneer 367 Day FMP - Series 4 - Growth</li> </ul>	10	n	1,00,00,000	0.00		1000.00	
Birla Sun Life Fixed Term Plan - Series FH - Growtl	-		1,00,00,000	0.00		1000.00	
Birla Sun Life Mutual Fund Fixed Term Plan - Series FI- Growth	10		1,00,00,000	0.00		1000.00	
BNP Paribas Fixed Term Fund - Series 23D - Growth	-	0	50,00,000	0.00		500.00	
DSP Blackrock FMP - Series 47 - 12M - Growth DSP Blackrock Mutual Fund FMP - Series 48 - 12M - Growth	10 10	0	1,00,00,000 99,99,990	0.00 0.00		1000.00 1000.00	
HDFC Mutual Fund FMP 370D April 2012 (2) - Series XXI - Growth	-	0	1,00,00,000	0.00		1000.00	
HDFC FMP 370D May 2012 (2) - Growth	10	0	1,00,00,000	0.00		1000.00	
ICICI Prudential FMP Series 64 - 367 Days - Plan A - Cumulative		0	1,00,00,000	0.00		1000.00	
ICICI Prudential FMP Series 64 - 367 Days - Plan C - Cumulative	10	0	1,00,00,000	0.00		1000.00	
IDBI Mutual Fund FMP - Series II 366 Days - (April 2012) - H - Growth	10	o	99,99,990	0.00		1000.00	
IDFC Mutual Fund Fixed Maturity Plan	_	_					
- 366 Days - Series 71 - Growth	10	0	99,99,990	0.00		1000.00	
IDFC Mutual Fund Fixed Maturity Plan 366 Days Series 73 - Growth	10	0	1,00,00,000	0.00		1000.00	
Kotak FMP Series 87-Growth	10	0	1,00,00,000	0.00		1000.00	
Religare Mutual Fund FMP Series XIV Plan	10		1 00 00 000	0.00		1000.00	
E370 Days - Growth SBI Mutual Fund Debt Fund Series - 366 Days - 2 Growth	10 10	0	1,00,00,000 99,99,990	0.00 0.00		1000.00 1000.00	
Sundaram Mutual Fund Fixed Term Plan			55,55,550	0.00			
- CS 367 Days - Growth	10	0	99,99,990	0.00		1000.00	
Taurus Fixed Maturity Plan 374 Days Series - S - Growth UTI Fixed Term Income Fund series XI-IX	10	0	1,00,00,000	0.00		1000.00	
(368 days) - Growth Plan	10	0	1,00,00,000	0.00		1000.00	
Kotak Bond (Short Term) - Growth	10	0	49,25,575	0.00		1000.00	
Religare Short Term Plan - A Growth	10	0	68,08,650	0.00		1000.00	
UTI Fixed Term Income Plan Sr. XV-II(367 Days)-Growth Plan Birla Sun life FTP-Sr.GV(368 Days)-Growth	10	2,00,00,000 1,00,00,000	0	2000.00 1000.00		0.00 0.00	
HDFC FMP 370D May 2013(1) Sr.26-Growth		1,00,00,000		1000.00		0.00	
LIC Nomura FMP Sr.63-386 Days-Growth	10	1,00,00,000	0	1000.00		0.00	
HDFC FMP 366D May2013(1)Sr.26 Re	10	50,00,000		500.00		0.00	
HDFC FMP 366D May2013(2)Sr.26 Re Religare Invesco FMP Sr.XIX PL-A3		1,00,00,000 1,00,00,000		1000.00 1000.00		0.00 0.00	
Birla Sun Life Fixed Term Plan-Sr.GY(366 Days)-Growt		1,00,00,000		1000.00		0.00	
UTI Fixed term Income Plan Sr. XV-III(366 Days)-Growt		1,00,00,000		1000.00		0.00	
SBI Debt Fund Sr.366 Days-29 Regular	10			2000.00		0.00	
JP Morgan India FMP Sr.21-Regular	-	1,50,00,000	-	1500.00		0.00	
Kotak FMP Series 104-Growth IDFC Fixed Term Plan Sr.20 Regular		1,00,00,000 1,50,00,000		1000.00 1500.00		0.00 0.00	
LIC Nomura MF FMP Sr.66-371 Days-Growth Plan	10		0	1500.00		0.00	
Tata FMP Series 42-Scheme I-Plan	10	2,00,00,000		2000.00		0.00	
DSP BlackRock FMP \$104-12Month-Regular-Growth-Dt.28.	10	1,00,00,000	0	1000.00		0.00	

		Face Value	Nos. As at	Nos. As at	As	at	As a	at
		Rs.	31st March, 2014	31st March, 2013	31st N 20		31st M 201	
			2014	2013	20 Amount (R		Amount (R	-
15	NON CURRENT INVESTMENTS (Contd)							
	HDFC FMP 370D May 2013 (1) Series 26 - Regular Growth	10	1,00,00,000	0	1000.00		0.00	
	Religare Invesco FMP - Series XIX - Plan A (367 Days) - Growth	10	50,00,000	0	500.00		0.00	
	Birla Sun Life Interval Income Fund - Annual Plan VIII - Gr - REGULAR	10	1,00,00,000	0	1000.00		0.00	
	ICICI Prudential Interval Fund Series VI Annual Interval Plan F - Regular Plan	10	1,00,00,000	0	1000.00		0.00	
	ICICI Prudential FMP Series 68 - 368 Days Plan G Regular Plan Cumulative	10	50,00,000	0	500.00		0.00	
	HDFC FMP 371D July 2013 (1) Series 26 - Regular - Growth	10	1,00,00,000	0	1000.00		0.00	
	UTI Fixed Term Income Fund Series XV - IX (366 DAYS) - Growth Plan	10	1,00,00,000	0	1000.00		0.00	
	Less : Current portion of Long Term Investments				26000.00 26000.00		20500.00 20500.00	
	(Disclosed under note no. 18 : Current Investments)					0.00		0.00
	. ,							
	iv) Investment in Venture Capital Fund Indiareit Fund Scheme III	100000	643	760	642.85		759.57	
	Kshitij Venture Capital Fund	385	0	2,50,000	962.50		1675.00	
		(670)			1605.35		2434.57	
	Less : Current portion of Long Term Investments				962.50		0.00	
	(Disclosed under note no. 18 : Current Investments)					642.85		2434.57
	Total Unquoted Investments					3937.27		5702.69
<u>B]</u>	QUOTED							
	Investment in Equity instrument Advanta India Limited	2	2,15,979	48,590	539.17		598.39	
	Clarus Finance & Securities Limited	10	0	9,07,000	0.00		560.13	
	EIH Limited	2	1,83,527	4,39,950	401.94		963.28	
	Garware Wall Ropes Limited Housing Development & Infrastructure Limited	10 10	28,669 0	4,41,308 1,56,556	69.69 0.00		729.88 1176.02	
	HEG Limited	10	64,386	1,16,000	276.64		500.91	
	K S Oil Limited	1	1,92,093	6,21,081	215.74		552.01	
	Mount Everest Mineral Water Limited	10 2	21,74,592	21,74,592	2489.35 1235.22		2489.35 2461.04	
	Praj Industries Limited Prime Focus Limited	10	4,97,630 0	9,93,630 7,72,560	0.00		2461.04 989.21	
	Reliance Communication Limited	5	0	56,981	0.00		362.76	
	Taneja Aerospace & Aviation Limited	5	3,60,159	3,65,559	728.72		738.06	
	Tantia Construction Limited	10	2,09,895	2,24,774	313.00		332.94	
	Less: Provision for diminution in value of Investment					<b>6269.48</b> 2545.94		12453.98 5981.03
	Net Quoted Investments					3723.54		6472.95
	Total Investments					7660.81		12175.66
	Aggregate amount of quoted investments					6269.48		12453.98
	Market value of quoted investments Aggregate amount of unguoted investments					3319.82 3998.02		4841.49 5763.44
	Aggregate provision for diminution in value of investments					2606.69		5763.44 6041.78

## [2] Investment Property (Long term and Non-trade)

Particulars	Gi	ross Block (at c	ost)	Depr	eciation/Amort	ization	Net	Block
	As at 1-Apr-13	Additions	As at 31-Mar-14	As at 1-Apr-13	For the year	As at 31-Mar-14	As at 31-Mar-14	As at 31-Mar-13
Leasehold Land	169.37	-	169.37	0.59	0.17	0.76	168.61	168.78
Building	105.64	-	105.64	5.84	1.72	7.56	98.08	99.80
Total	275.01	-	275.01	6.43	1.89	8.32	266.69	268.58
Previous Year	271.90	3.11	275.01	4.54	1.89	6.43		

## Total Non Current Investments [1+2]

**7927.50** 12444.24

## GL Gujarat Fluorochemicals Limited

			Amount Rs. in Lacs
16	Long-term loans and advances	As at 31st March, 2014	As at 31st March, 2013
	(Unsecured, considered good, unless otherwise stated)		
	Capital Advances	3196.47	3260.96
	Security Deposits		
	- Considered Good	9496.20	8506.92
	- Considered Doubtful	0.00	62.32
		9496.20	8569.24
	Less: Provision for doubtful deposits	0.00	62.32
		9496.20	8506.92
	Advances recoverable in cash or in kind	5450.20	8500.92
	- Considered Good	354.59	401.04
	- Considered Doubtful	0.00	5.00
	Leave Description for the definition description	354.59	406.04
	Less: Provision for doubtful advances	0.00	5.00
		354.59	401.04
	Inter corporate Deposits	100.00	336.95
	Prepaid expenses	148.44	163.64
	Electricity Charges refund claimed	389.83	389.83
	Balances in Excise, Service Tax and VAT Accounts	668.40	394.99
	Entertainment Tax Refund Claimed	1453.83	1238.44
	Income tax paid (Net of provisions)	11528.55	7661.18
	MAT Credit Entitlement	11945.29	8192.46
		39281.60	30546.41
	Group Share in Joint Ventures	68.41	68.35
	Total	39350.01	30614.76
17	Other non-current assets		
	Initial public offer (IPO) expenses	695.32	0.00
	Non-current bank balances (bank balances with original		
	maturity of more than 12 months) - from note no. 21	378.77	590.72
	Interest accrued		
	- on Investment	19.33	18.99
	- on bank fixed deposit	15.19	2.73
	- others	138.92	139.75
	Total	1247.53	752.19

	1	Face	Nos. As at	Nos. As at	As	at	As	at
		Value Rs.	31st March, 2014		31st N 20	larch,	31st M 201	arch,
		1.5.	2014	2015	Amount (R		Amount (R	-
	URRENT INVESTMENTS							
(Non A]	trade, at cost, unless otherwise stated) CURRENT PORTION OF LONG TERM INVESTMENTS							
i)	Investment in Mutual Funds							
	Baroda Pioneer 367 Day FMP - Series 4 - Growth Birla Sun Life Fixed Term Plan - Series FH - Growth	10 10	0	,,	0.00 0.00		1000.00 1000.00	
	Birla Sun Life Mutual Fund Fixed Term Plan - Series FI- Growth	10	0		0.00		1000.00	
	BNP Paribas Fixed Term Fund - Series 23D - Growth	10	0	50,00,000	0.00		500.00	
	DSP Blackrock FMP - Series 47 - 12M - Growth DSP Blackrock Mutual Fund FMP - Series 48 - 12M - Growth	10 10	0	1,00,00,000 99,99,990	0.00 0.00		1000.00 1000.00	
	HDFC Mutual Fund FMP 370D April 2012 (2) - Series XXI - Growth	10	0	1,00,00,000	0.00		1000.00	
	HDFC FMP 370D May 2012 (2) - Growth ICICI Prudential FMP Series 64 - 367 Days - Plan A - Cumulative	10 10	0	,,	0.00 0.00		1000.00 1000.00	
	ICICI Prudential FMP Series 64 - 367 Days - Plan C - Cumulative	10	0	1,00,00,000	0.00		1000.00	
	IDBI Mutual Fund FMP - Series II 366 Days - (April 2012) - H - Growth IDFC Mutual Fund Fixed Maturity Plan - 366 Days - Series 71 - Growth	10 10	0	99,99,990 99,99,990	0.00 0.00		1000.00 1000.00	
	IDFC Mutual Fund Fixed Maturity Plan 366 Days Series 73 - Growth	10	0		0.00		1000.00	
	Kotak FMP Series 87-Growth	10	0	1,00,00,000	0.00		1000.00	
	Religare Mutual Fund FMP Series XIV Plan E370 Days - Growth SBI Mutual Fund Debt Fund Series - 366 Days - 2 Growth	10 10	0	1,00,00,000 99,99,990	0.00 0.00		1000.00 1000.00	
	Sundaram Mutual Fund Fixed Term Plan - CS 367 Days - Growth	10	0	99,99,990	0.00		1000.00	
	Taurus Fixed Maturity Plan 374 Days Series - S - Growth UTI Fixed Term Income Fund series XI-IX (368 days) - Growth Plan	10 10	0	1,00,00,000	0.00 0.00		1000.00 1000.00	
	Kotak Bond (Short Term) - Growth	10	0	49,25,575	0.00		1000.00	
	Religare Short Term Plan - A Growth UTI Fixed Term Income Plan Sr. XV-II(367 Days)-Growth Plan	10 10	0 2,00,00,000	68,08,650 0	0.00 2000.00		1000.00 0.00	
	Birla Sun life FTP-Sr.GV(368 Days)-Growth	10	1,00,00,000	0	1000.00		0.00	
	HDFC FMP 370D May 2013(1) Sr.26-Growth	10	1,00,00,000	0	1000.00		0.00	
	LIC Nomura FMP Sr.63-386 Days-Growth HDFC FMP 366D May2013(1)Sr.26 Re	10 10	1,00,00,000 50,00,000	0	1000.00 500.00		0.00 0.00	
	HDFC FMP 366D May2013(2)Sr.26 Re	10	1,00,00,000	0	1000.00		0.00	
	Religare Invesco FMP Sr.XIX PL-A3 Birla Sun Life Fixed Term Plan-Sr.GY(366 Days)-Growth	10 10		0	1000.00 1000.00		0.00 0.00	
	UTI Fixed term Income Plan Sr. XV-III(366 Days)-Growth	10		0	1000.00		0.00	
	SBI Debt Fund Sr.366 Days-29 Regular JP Morgan India FMP Sr.21-Regular	10 10		0	2000.00 1500.00		0.00 0.00	
	Kotak FMP Series 104-Growth	10		0	1000.00		0.00	
	IDFC Fixed Term Plan Sr.20 Regular	10		0	1500.00		0.00	
	LIC Nomura MF FMP Sr.66-371 Days-Growth Plan Tata FMP Series 42-Scheme I-Plan	10 10		0	1500.00 2000.00		0.00 0.00	
	DSP BlackRock FMP S104-12Month-Regular-Growth-Dt.28.	10	1,00,00,000	0	1000.00		0.00	
	HDFC FMP 370D May 2013 (1) Series 26 - Regular Growth Religare Invesco FMP - Series XIX - Plan A (367 Days) - Growth	10 10	1,00,00,000 50,00,000	0	1000.00 500.00		0.00 0.00	
	Birla Sun Life Interval Income Fund - Annual Plan VIII - Gr - REGULAR ICICI Prudential Interval Fund Series VI Annual Interval	10	1,00,00,000	0	1000.00		0.00	
	Plan F - Regular Plan ICICI Prudential FMP Series 68 - 368 Days	10	1,00,00,000	0	1000.00		0.00	
	Plan G Regular Plan Cumulative	10	50,00,000	0	500.00		0.00	
	HDFC FMP 371D July 2013 (1) Series 26 - Regular - Growth UTI Fixed Term Income Fund Series XV - IX (366 DAYS) - Growth Plan	10 10	1,00,00,000	0	1000.00 1000.00		0.00 0.00	
						26000.00		20500.00
ii)	Investment in Venture Capital Fund							
	Kshitij Venture Capital Fund	385	2,50,000	0		962.50		0.00
iii)	Investment in Govt. or Trust Securities							
	National Saving Certificate (Held in the name of Directors & Pledged with Government Authorities)					18.04		10.54
<u>B]</u>	CURRENT INVESTMENT							
i)	Investment in Mutual Funds	4.0	_	21 22 045	0.00			
	JM High Liquidity Fund Instl. Plan Daily Dividend JP Morgan India Liquid Fund-Super Instl. Daily Dividend Plan	10 10	0 34,36,570	21,33,015 20,79,225	0.00 343.95		222.48 208.09	
	ICICI Prudential Flexible Income Plan Premium - Daily Dividend	100	0	93,063	0.00		98.40	
	DSP Black Rock Liquidity Fund HDFC Liquid Fund Premium Plan	1000 10	0	24,824 87,43,863	0.00 0.00		248.31 1066.30	
	Religare Invesco Liquid Fund - Growth Plan	1000	14,796	0	254.87		0.00	
	Franklin Templeton Mutual Fund	1000	75,404	0	1440.00		0.00	
						2038.82		1843.58
	Total Investments					29019.36		22354.12
	Aggregate amount of unquoted investments					29019.36		22354.12
			1	1		0	- I	

## Gujarat Fluorochemicals Limited

			Amount Rs. in Lacs
		As at 31st March, 2014	As at 31st March, 2013
19	Inventories		
	(For basis of valuation please refer note no. 3(e))		
	Raw materials	17587.39	17997.46
	Work-in-progress	17953.80	5852.28
	Finished goods	15165.17	19838.35
	Traded goods	2190.05	170.85
	Stores and spares	4849.68	5299.39
	Others		
	- Fuel	309.73	446.16
	- Packing Material	269.71	337.24
	- By products	367.37	356.58
	- Food and Beverages	486.71	355.22
	- Construction Materials	3015.65	233.70
	- Carbon Credits	0.00	57.79
		4449.17	1786.69
		62195.26	50945.02
	Group Share in Joint Ventures	752.29	467.72
	Total	62947.55	51412.74
20	Trade receivables (Unsecured, considered good, unless otherwise stated) Considered good Outstanding for a period exceeding 6 months	7446.14	3715.07
	Others	84992.36	83512.06
	Considered Doubtful	92438.50	87227.13
	Outstanding for a period exceeding 6 months	200.12	142.55
	Less: Provision for Doubtful Debts	92638.62 (200.12)	87369.68 (142.55)
		92438.50	87227.13
	Group Share in Joint Ventures	2529.27	1641.38
	Total	94967.77	88868.51
21	Cash and bank balances		
21.1	Cash & cash equivalents		
	Balances with banks in current accounts	2062.94	3888.66
	Bank deposits with original maturity upto 3 months Cash on hand	339.59 437.68	119.71 589.51
		2840.21	4597.88
		2040.21	400.1554

			Amount Rs. in Lacs
		As at 31st March, 2014	As at 31st March, 2013
21.2	2 Other Bank Balances		
	- Unpaid Dividend with banks	215.49	227.37
	- Margin Money with banks	547.24	74.68
	- Deposit with original maturity for more than 3 months		250.20
	but less than 12 months Bank denosity with original maturity of more than 12 months	1757.24 107.37	358.29 22.93
	- Bank deposits with original maturity of more than 12 months		
		2627.34	683.27
	Less: Amount disclosed under note no. 17 - Other non-current assets	378.77	0.00
		2248.57	683.27
		5088.78	5281.15
	Group Share in Joint Ventures	185.00	631.79
	Total	5273.78	5912.94
22	Short-term loans and advances		
	(Unsecured, considered good, unless otherwise stated)		
	Loans and advances to related parties (see note no 46)	0.00	38.92
	Advance to suppliers		
	- Considered Good	5747.31	4934.04
	- Considered Doubtful	84.33	64.28
		5831.64	4998.32
	Less: Provision for doubtful advances	84.33	64.28
		5747.31	4934.04
	Others		
	- Prepaid expenses	496.89	611.73
	- Advances recoverable in cash or in kind	632.45	334.65
	- Other receivables	1023.47	112.56
	- Security deposits	2644.71	1685.08
	- Inter-corporate Deposits	1186.95	175.00
	<ul> <li>Income Tax paid (Net of provisions)</li> </ul>	594.84	0.00
	- Balances in Excise, Service Tax and VAT Accounts	1859.24	3739.71
		14185.86	11631.69
	Group Share in Joint Ventures	398.71	327.45
	Total	14584.57	11959.14
23	Other current assets		
ر ہے	Asset held for sale	148.17	374.77
	Insurance claim lodged	3235.66	985.08
	Un amortised premium on forward contract Interest accrued	135.04 211.71	405.10 104.16
	ווונדו כזג מנכו עכע		104.16
	Group Share in Joint Ventures	3730.57 0.04	1869.11 15.21
	Total	3730.61	1884.32

			Amount Rs. in Lacs
		2013-2014	2012-2013
24	Revenue from operations		
	Sale of products	261473.12	237313.59
	Sale of services	80103.18	67635.07
	Other operating revenues	6287.97	13098.33
		347864.27	318046.99
	Less: Excise duty	7930.40	8105.59
		339933.87	309941.40
	Group Share in Joint Ventures	5220.03	6700.43
	Total	345153.90	316641.83
25	Other income		
	Interest Income		
	- on bank deposits	162.13	115.74
	<ul> <li>on Inter corporate deposits</li> </ul>	122.16	43.70
	- on Income tax refund	399.17	76.75
	- on others	389.18	71.16
	<ul> <li>on long term investments</li> </ul>	8.21	7.16
		1080.85	314.51
	Dividend Income		
	- on long term investments	46.20	41.28
	- on current investments	38.25	133.46
	<ul> <li>from joint venture company</li> </ul>	0.00	216.76
		84.45	391.50
	Profit on sale of investments (Net)		
	- on long term investments (Net of reversal of provision	1127 20	124.96
	<ul> <li>for diminution of Rs. 3828.78 lacs (previous year Nil)</li> <li>on current investments</li> </ul>	1137.29 292.84	134.86 415.36
	- On current investments		
		1430.13	550.22
	Provision for doubtful debts written back	4.56	5.60
	Liabilities written back Provision for amalgamation expenses written back	842.75 227.44	774.33 0.00
	Gain on settlement of derivative	37.59	0.00
	Rental income from operating leases	635.88	609.96
	Miscellaneous income	131.52	437.59
		4475.16	3083.71
	Group Share in Joint Ventures	4475.18	44.78
	1		
	Total	4541.05	3128.49
26	Cost of materials consumed Raw Materials consumed	422525 40	02120.22
		133535.18	92120.32 4902.35
	Packing Materials consumed Cost of food and Beverages	3991.66 4028.50	4902.33
	cost of food and beverages		
	Crown Share in Joint V/antimes	141555.34	101281.77
	Group Share in Joint Ventures	5143.84	6010.51
	Total	146699.18	107292.28
27	Purchases of Stock-in-Trade		
	Purchases of Stock-in-Trade	65.32	2013.96
	Total	65.32	2013.96

			Amount Rs. in Lacs
		2013-2014	2012-2013
28	Changes in inventories		
	Opening Stock		
	Finished Goods	20009.21	13488.99
	Material-in-process	5275.59 576.69	4014.67
	Erection and commissioning work-in-progress By-products	356.58	0.00 240.70
	Carbon Credits	57.79	786.35
	Add. On account of subsidiant continued during the trace	26275.86 692.61	18530.71
	Add: On account of subsidiary acquired during the year		0.00
		26968.47	18530.71
	Less : Closing Stock	47200 74	20000-21
	Finished Goods Material-in-process	17388.71 6202.73	20009.21 5275.59
	Erection and commissioning work-in-progress	11751.07	576.69
	By-products	367.37	356.58
	Carbon Credits	0.00	57.79
		35709.88	26275.86
	Excise Duty on Stock of Finished Goods (Net)	(703.09)	77.10
	-		
	( Increase) / Decrease In Stock	(9444.50)	(7668.05)
29	Employee benefits expense		
	Salaries and wages	15196.44	13250.74
	Contribution to provident and other funds	764.22	744.16
	Expense on ESOP (Net) Gratuity	9.94 223.73	1.06 265.23
	Staff welfare expenses	710.83	517.57
	Stan wehate expenses		
	Crown Shara in Joint Vanturas	16905.16	14778.76 91.27
	Group Share in Joint Ventures	67.96	
	Total	16973.12	14870.03
30	Finance costs		
30	Interest expense	14476.98	10681.23
	Interest on deferred credit	247.75	182.05
	Other borrowing costs	687.31	953.92
	Loss on foreign currency transactions and translation	2268.44	1153.53
		17680.48	12970.73
	Group Share in Joint Ventures	211.48	231.02
	Total	17891.96	13201.75
31	Depreciation and amortization expense		
	Depreciation and amortization on Tangible assets	19074.26	16404.28
	Amortization of Intangible assets	902.47	722.62
	Depreciation on Investment property	1.72	1.73
	Amortization of Investment property	0.17	0.17
		19978.62	17128.80
	Less: Amount transfer from Revaluation reserve	328.04	335.84
		19,650.58	16792.96
	Group Share in Joint Ventures	393.76	273.13
	Total	20044.34	17066.09
	19 tu.		

## Gujarat Fluorochemicals Limited

	Amount Rs. in Lacs		
	2013-2014	2012-2013	
Other expenses		1220.00	
Stores and Spare Consumed	4557.55	4228.09	
Power and Fuel Entertainment tax	35468.62 9127.07	33991.25 10204.08	
	5127.07	10204.08	
EPC, O & M, Common Infrastructure Facility and Site Development Expenses	28035.01	12499.25	
Distributors' share	18807.18	20227.51	
Other exhibition cost	506.53	706.84	
Share of joint venture partner	60.40	59.92	
Amalgamation Expenses	0.00	568.07	
Freight and Octroi	6929.28	4272.94	
Insurance	799.61	741.54	
Excise Duty, Custom Duty and Sales Tax	1085.53	548.36	
Production Labour Charges	1161.68	1036.94	
Processing Charges	2095.18	1706.77	
Outsourced Personnel Cost	1784.30	1678.53	
Property Rent and Conducting Fees	9481.96	9266.62	
Common Facility Charges	2601.22	2523.59	
Factory Expenses	737.92	1215.46	
Repairs to	737.92	1213.40	
- Buildings	435.70	474.57	
- Plant & Equipments	2952.37	2165.07	
- Others	655.43	504.42	
- Others	4043.50	3144.06	
Directors' Sitting Fees	17.29	9.00	
Commission to Chairman	96.92	609.54	
Rent	299.05	239.53	
Rates and Taxes	1118.16	1045.84	
Service Tax	2024.21	1947.02	
Travelling and Conveyance	2652.20	1980.45	
Communication expenses	409.00	422.47	
Legal and Professional Fees and Expenses	2984.03	3130.88	
Lease Rentals and Hire Charges	513.77	1005.13	
Loss on retirement /disposal of fixed assets (Net)	97.50	559.59	
Net loss on foreign currency translation and transactions	1472.66	8351.63	
MTM loss on derivative contracts	346.49	0.00	
Provision for trade receivables	23.94	23.78	
Provision for doubtful advances	20.05	0.00	
Provision for diminution in value of investments - Long term (N	et) 393.72	486.28	
Provision for diminution in value of assets held for disposal	41.60	0.00	
Bad debts and remission net of provision for doubtful debts			
of Rs. 103.00 Lacs (previous year Rs. Nil)	75.13	18.08	
Expenditure on Sustainable Development Plan	41.74	73.71	
Commission	476.94	407.02	
Royalty	2889.50	1392.26	
Miscellaneous Expenses	7173.13	6815.78	
	150449.57	137137.81	
Group Share in Joint Ventures	242.73	590.61	
Total	150692.30	137728.42	

#### 33. Securities and terms of loans taken:

#### In respect of loans taken by GFL:

Foreign Currency Term Loan of Rs.21897.93 lacs (previous year Rs.23489.85 lacs) from Axis Bank Limited is secured by way of first charge on all movable and immovable assets of Mahidad (36 MW), Gujarat, and exclusive charge on movable fixed asset of DPTFE plant located at Plot No.12-A, GIDC Estate, Village – Dahej, Taluka Vagra, District Bharuch, Gujarat. Further, the lender also has a charge/lien over the Receivables and escrow account relating to Mahidad (36 MW). The term loan is repayable in 40 equal quarterly instalments starting from 15<sup>th</sup> June, 2012 and carries interest @ 3 months LIBOR plus 4.25% p.a. Out of total sanctioned ECB of USD 49 million, ECB of USD 25 million is at the rate of 11.26% p.a. w.e.f. 11<sup>th</sup> October, 2012, being hedged.

Foreign Currency Term Loan of Rs. 8877.81 lacs (previous year Rs. 8940.24 lacs) from ICICI Bank Limited is secured by way of an exclusive first ranking security interest/ mortgage/hypothecation on movable and immovable fixed assets including cash flow and receivables of project assets, Mahidad (14 MW). Further, the lender also has a charge/lien over the escrow account. The lender has charge/lien on companies investment in mutual fund (2 crore unit of Tata Fixed Maturity plan series 42 Scheme I plan A Growth mutual fund, Folio No. 2661548/08) of Rs. 20 crore only. The term loan is repayable in 20 equal half yearly instalments starting from 20<sup>th</sup> September, 2013 and carries interest @ 6 months LIBOR plus 4.14% p.a.

Foreign Currency Term Loan of Rs. 4516.50 lacs (previous year Rs.6774.75 lacs) from DBS Bank Limited is secured by first pari-passu charge over moveable fixed assets of the Company at Plot No.12-A, GIDC Estate, Village – Dahej, Taluka Vagra, District Bharuch except assets pertaining to 18 MW coal based captive power plant, DPTFE & PTPTFE plant. The term loan is repayable in 16 equal quarterly instalments starting from 14<sup>th</sup> April, 2012 and carries interest @ 8.65% p.a.

Foreign Currency Term Loan of Rs. Nil (previous year Rs. 1400.13 lacs) from BNP Paribas Limited was secured by hypothecation of all movable property of the Company's 18 MW coal based captive power plant situated at Plot No.12-A, GIDC Estate, Village – Dahej, Taluka Vagra, District Bharuch, Gujarat. The term loan was repayable in 16 equal quarterly instalments starting from 9<sup>th</sup> April, 2010 and carried interest @ 7.07% p.a.

Foreign Currency unsecured Term Loan of Rs. Nil (previous year Rs.417.28 lacs) from Citibank NA was secured by first pari-passu charge over Company's fixed assets situated at Survey No.16/3, 26 and 27, Village Ranjitnagar, Taluka Goghamba, District Panchmahals, Gujarat (Security was never created). The term loan was repayable in 16 equal quarterly instalments starting from 3<sup>rd</sup> July, 2009 and was carrying interest @ 6 months LIBOR plus 4.00% p.a.

Working Capital Demand Loans (WCDL) of Rs.2500 lacs (previous year Rs Nil) and over draft facility of Rs.2107.28 lacs (previous year Rs.1559.82 lacs) from HDFC Bank Limited is secured by first pari-passu charge over stock and book debts of the Company's Dahej Plant situated at Plot No.12-A, GIDC Estate, Village – Dahej, Taluka Vagra, District Bharuch, Gujarat. The WCDL loan is for a period of 180 days and carries interest @ 10.00% p.a. Over draft facility carries interest @ 11.40% p.a.

Working Capital Loans in the form of buyers credit of Rs. 767.28 lacs (previous year Rs. 1590.57 lacs), over draft facility of Rs. Nil, (previous year Rs 2870.00 lacs) and FCNR loan facility of Rs.3860.13 lacs (previous year Rs. Nil) from The Royal Bank of Scotland is secured by way of first pari-passu charge in favour of the bank by way of hypothecation over the borrower's stock and receivables, both present and future of the Company's unit at Plot No.12-A, GIDC Estate, Village – Dahej, Taluka Vagra, District Bharuch, Gujarat. Buyer's credit is repayable in 118 days to 327 days carrying interest ranging @ 4 month LIBOR plus 1.00% to 11 month LIBOR plus 0.90%, and overdraft facility was repayable on demand and was carrying interest @ 9.90% p.a., FCNR loan facility is granted for 214 days tenure at cost of 3 month LIBOR plus 1.65%.

Foreign Currency working capital unsecured loans in the form of Buyers credit of Rs. Nil (previous year Rs.108.42 lacs), PCFC loan of Rs.2424.52 lacs (previous year Rs.11705.15 lacs) and FCNR facility of Rs.5344.58 lacs (previous year Rs.3225.96 lacs) from various banks are repayable in the period ranging from 177 days to 360 days carrying interest ranging @ 9 month LIBOR plus 0.60% to 12 month LIBOR plus 2.25%, and 3 month EURIBOR plus 1.75% & 6 month EURIBOR plus 1.00%.

Unsecured overdraft facility from The Royal Bank of Scotland amounting to Rs. Nil (previous year Rs. 12060.15 lacs) was repayable on demand & was carrying interest @ 9.90% p.a.

Unsecured Working Capital Loans in the form of buyers credit of Rs. 490.53 lacs (previous year Rs. Nil) from ICICI Bank Limited is repayable in 297 days to 300 days carrying interest ranging @ 12 month LIBOR plus 0.70% to 12 month LIBOR plus 0.87%.

Unsecured Working Capital Loans in the form of buyers credit of Rs. 207.86 lacs (previous year Rs. Nil) from ING Vysya Bank Limited is repayable in 269 days to 330 days carrying interest ranging @ 9 month LIBOR plus 0.60% to 12 month LIBOR plus 0.75%.

Working Capital unsecured rupee loans from various banks amounting to Rs.17500.00 lacs (previous year Rs. 12500.00 lacs) are repayable in the period ranging from 7 days to 358 days carrying interest ranging @ 9.75% to 10.05% p.a.

Unsecured overdraft facility from The Royal Bank of Scotland amounting to Rs. Nil (previous year Rs. 12060.15 lacs) was repayable on demand & carried interest @ 9.90% p.a.

In respect of loans taken by Inox Renewables Limited (IRL):

1. Foreign currency term loan from ICICI Bank Limited (DIFC-Dubai) in 2 tranches:

a. Rs. 3,245,389,200 (previous year Rs. 3,263,358,000) from ICICI Bank Limited carrying an interest rate of 6 months LIBOR+4.14% per annum, repayable in 20 equal half yearly instalments starting from 3<sup>rd</sup> August 2013 and last instalment falling due on 3<sup>rd</sup> February, 2023 for 50 MW Dangri.

b. Rs. 1,272,701,672 (previous year Rs. 1,279,748,235) from ICICI Bank Limited carrying an interest rate of 6 months LIBOR+4.14% per annum, repayable in 20 half yearly instalments starting from 20<sup>th</sup> September, 2013 and last instalment falling due on 20<sup>th</sup> March, 2023 for 20 MW Dangri.

Both the tranches are secured by way of:

- a) Exclusive charge over all the borrower's immovable assets, all present and future movable fixed assets identified under the project assets and Ossiya-1 i.e. 19.5 MW.
- b) Exclusive charge over the escrow account to be opened with ICICI Bank Limited, India (Escrow Bank) for project Dangri and Ossiya-1.
- c) Exclusive charge on all project documents, rights, titles, permits, approvals in respect of all the assets of the project including power purchase agreement and wheeling agreements and all project documents including all insurance policies relating to project, project book debts, operating cash flows, revenue of whatsoever nature including "Certified Emission Reduction (CER) receivables.
- d) First pari-passu with ICICI Bank Limited, Hong Kong over immovable assets and all present and future movable fixed assets identified at project of Gude Panchgani 23.1 MW.
- e) First pari-passu charge over the escrow account w.r.t. Gude Panchgani.
- 2. Foreign currency term loan from ICICI bank Limited (Bahrain):

Foreign currency term loan of Rs. 487,757,296 (previous year Rs. 588,549,477) from ICICI Bank Limited carrying an interest rate of 5.86% p.a. repayable in 38 equal quarterly instalments starting from 20<sup>th</sup> December, 2007 and last instalment falling due in March, 2017.

This loan is secured by way of:

- a. First mortgage/charge/security interest on all of the Company's present and future assets pertaining to the Gude Panchgani project including all movable properties.
- b. ICICI Bank Limited have a charge/lien over the escrow account (to be opened with ICICI), where the cash flows out of the project (sale proceeds from the power sold to Maharashtra State Electricity Board) are to be deposited by the Company. The security cover is yet to be created.
- 3. Rupee Term Loan from Yes Bank Limited (Mumbai):

Rupee term loan of Rs. 137,50,00,000 (Sanction amount Rs. 275,00,00,000) from Yes Bank Limited carrying an interest rate of 12.10% p.a., repayable in 55 equal quarterly instalments starting from 31 December, 2014 and last instalment falling due in 30<sup>th</sup> June, 2028.

This loan is secured by way of:

- a. First Charge on all the present and future tangible/intangible moveable assets, current assets including receivables, others reserves and bank accounts pertaining to project.
- b. First Charge on all the present and future immovable assets both freehold and leasehold pertaining to the project.
- c. First Charge on all the rights, title, interest, benefits, claims and demands whatsoever of the Borrower in project agreements, clearances etc. pertaining to the project.

In respect of loans taken by Inox Renewables (Jaisalmer) Limited (IRLJ):

Foreign currency Term Loan of Rs.23518.62 lacs (previous year Rs.25780.53 lacs) from International Finance Corporation is secured by hypothecation of all movable and immovable fixed assets including cash flow and receivables of project assets of its Dangri (64 MW) wind farm. Further, the loan is secured by corporate guarantee of Inox Renewables Limited.

The term loan is repayable in 28 instalments starting from 14<sup>th</sup> October, 2013 and the rate of interest on the loan is six months LIBOR and relevant spread of 4.25 % i.e. 11.44% per annum for the current year.

In respect of loans taken by Inox Wind Limited ('IWL'):

Term Ioan from bank of Rs. 7500 lacs (previous year Rs.10000 lacs) is secured by first exclusive charge on existing & future movable & immovable fixed assets of Una and Rohika Plant of IWL & carries interest @ 11.85% p.a. The Ioan is repayable in 20 quarterly instalments starting from 01st February, 2013.

Term loan from other parties of Rs. 5625 lacs (previous year Rs.7000 lacs) is secured against first pari passu charge on entire current assets of IWL, both present and future, and carries interest at the rate of 12.25% p.a. and repayable in 4 quarterly instalments starting from 02<sup>nd</sup> March, 2014.

Working Capital Demand Loan of Rs. 4000 lacs (previous year Rs. Nil) is secured by hypothecation of investment of Rs. 4500 lacs in Fixed Maturity Plans (FMP) & carries interest @ 12% p.a.

Working Capital Demand Loan of Rs. 2700 lacs (previous year Rs. Nil) is secured by first pari- passu charge on the current assets of IWL and carries interest rate in the range of 11.75% to 12% p.a.

Cash credit facilities from banks amounting to Rs. 4734.74 lacs (previous year Rs. 3356.41 lacs) are secured by current assets of IWL and carry interest in the range of 12% to 14% p.a.

Foreign currency short term loans (buyer's credit) from banks amounting to Rs 31105.37 lacs (previous year Rs. 17912.22 lacs) are secured by current assets of IWL and carry interest rate of applicable LIBOR plus bank's spread which is generally in the range of 0.5% to 2% p.a.

In respect of loans taken by Inox Leisure Limited ('ILL'):

a. Term loans from Axis Bank Limited amounting to Rs. 5980.67 lacs (previous year Rs. 4322.25 lacs) carries interest @ bank base rate + 1.25 % p.a. which presently is 11.50%. The loans are secured by mortgage of immovable property situated at Vadodara and Anand and first exclusive charge on all movable fixed assets and current assets of the new multiplexes/property financed by the said term loans and escrow of entire cash flows relating to such multiplexes. The repayment schedules are as under:

Particulars	Outstanding Amount (in Rs. lacs)	Repayment terms
Term Loan 1	4,495.67	Repayable in 16 equal quarterly instalments beginning from 30 <sup>th</sup> June, 2013
Term Loan 2	300.00	Repayable in 10 equal quarterly instalments beginning from 1 <sup>st</sup> April, 2013
Term Loan 3	1,185.00	Repayable in 16 equal quarterly instalments beginning from 1 <sup>st</sup> October, 2014

- b. Term loan from Citi Bank amounting to Rs. Nil (previous year Rs. 499.99 lacs) carried interest @ 8.75% p.a. and was secured by mortgage of immovable property situated at Pune and charge on all movable assets situated at Pune, Thane, Rajapark (Jaipur) and Madurai multiplexes and four future properties.
- c. Term loan from ING Vysya Bank amounting to Rs. Nil (previous year Rs. 777.79 lacs) carried interest @ 9.5% p.a and was secured by charge on immovable property situated at Nariman Point and exclusive charge on all the current and fixed assets situated at Vizag Beach Road, Vizag CMR Mall, Kanpur, Belgaum, J.P.Nagar (Bangalore), Kharghar multiplexes and one future multiplex.
- d. Short Term Ioan from Axis Bank Limited amounting to Rs. Nil (previous year Rs.800 lacs) carried interest @ bank base rate + 1.25 % p.a. which was 11.50%. The Ioan was secured by mortgage of immovable property situated at Vadodara and charge on all stocks, debts and movable properties situated at Amanora-Pune, Hyderabad-2, Udaipur, Bhubaneshwar, Bhopal, Vijayanagaram, Element Mall-Jaipur, RPG Mall-Kolkata, Surat, and Vizag-3 properties.
- e. Bank overdraft is secured against first charge on the entire current assets of the Company, both present and future; and extension of first charge by way of mortgage of property at Vadodara and Anand, Gujarat
- f. Repayment and other terms for unsecured borrowings: The inter-corporate deposits are repayable in 5 years from the date of the respective deposits and carry interest @ 11% p.a.
- 34. During the year, a fire broke out in the Inox Wind Limited's ('IWL') factory at Rohika, Gujarat. IWL has lodged a claim with the insurance company towards the loss on account of fire. The claim lodged with the insurance company includes, inter-alia, claim towards loss of materials and fixed assets, expenditure on carrying out repairs and loss of profit. The cost of materials and w.d.v. of fixed assets destroyed in fire is estimated at Rs. 20,23,01,310 by the management. Pending the settlement of claim, amount of Rs. 83,68,094 being estimated amount of reduction in the claim, is charged to the Statement of Profit and Loss and included in Miscellaneous Expenses and the balance amount of Rs. 19,39,33,216 is carried as 'Insurance claims lodged' in Note no. 23: Other current assets. Final accounting effect for the same will be given on settlement of the insurance claim.
- **35.** The amount of expenditure capitalized in the Consolidated Financial Results represents cost of WTGs manufactured and services for erection and commissioning of wind farms provided by Wind Energy Business segment and capitalized as fixed assets in other segments.

## 36. Employees Stock Option Scheme by Inox Leisure Limited ('ILL')

During the year ended 31<sup>st</sup> March, 2006, ILL had issued 5,00,000 equity shares of Rs. 10 each at a premium of Rs. 5 per share to Inox Leisure Limited – Employees' Welfare Trust ("Trust") to be transferred to the employees of ILL under the scheme of ESOP framed by ILL in this regard. ILL had provided finance of Rs. 75 lacs to the Trust for subscription of these shares at the beginning of the plan.

Following equity settled stock options have been granted to the employees:

On 29 <sup>th</sup> January, 2007 (First Grant)	2,44,120 shares
On 27 <sup>th</sup> October, 2009 (Second Grant)	33,332 shares
On 12 <sup>th</sup> August, 2013 (Third Grant)	33, 156 shares

The vesting period for options granted under 1<sup>st</sup> & 2<sup>nd</sup> lot was between one to four years from the date of the grant. The options were exercisable within one year from the date of vesting. Option granted under 3<sup>rd</sup> lot is as per the terms of the Scheme of Amalgamation, referred to in Note no. 1(I). As per the Scheme, the stock options granted by erstwhile Fame India Limited ("Fame") to its employees automatically stood cancelled. ILL has issued stock options to the eligible employees of Fame under the

existing ESOP Scheme of ILL. These stock options were granted in the ratio of 5 options (each option being equal to one share) of ILL for every 8 options (each option being equal to one share) held under ESOP of Fame. These options are now exercisable within one year from the date of vesting. The compensation costs of stock options granted to employees are accounted by ILL using the intrinsic value method.

#### The summary of stock options is as under:

5,000	
33,156	
Nil	
21,577	
16,579	
Nil	
Rs. 15	
	33,156 Nil 21,577 16,579 Nil

All stock options are exercised during the year at the exercise price of Rs. 15 per option and the weighted average remaining contractual life is as under:

C	Options granted on 12 <sup>th</sup> August, 2013	1.17 years	
---	--	------------	--

In respect of the options granted under the Employees' Stock Option Plan, in accordance with the Guidance Note on Accounting for Employee Share-based Payments issued by the Institute of Chartered Accountants of India, the accounting value of options is amortized over the vesting period. Consequently, 'Employee benefits expense' in note no. 29 includes Rs. 14.33 lacs (previous year Rs. 1.06 lacs) being the amortization of employee compensation.

#### 37. In respect of income-tax matters of ILL:-

- a) In the proceedings before the appellate authorities and High Court of Judicature at Gujarat, ILL's contention that the amount of entertainment tax exemption availed for some of its multiplexes is a capital receipt has been accepted. The matter is presently pending before the Hon'ble Supreme Court. ILL has made provision for current tax on this basis to the extent the entertainment tax exemption is held as capital receipt for such multiplexes.
- b) In the case of ILL, the provision for current taxation is for Minimum Alternate Tax (MAT) payable on book profit. MAT paid by ILL is entitled to be carried forward and utilized in subsequent years. In the opinion of management of ILL, on the basis of projections, estimates of future taxable income and the period available for utilization of MAT credit, ILL would have normal tax liability within the specified period to avail such MAT credit. Consequently, ILL has recognized Rs 113.00 lacs (previous year Rs. 310.00 lacs), including Rs. 38 lacs for earlier years, towards MAT credit entitlement and the cumulative amount as on 31<sup>st</sup> March, 2014 is Rs. 2689.81 lacs (previous year Rs. 2576.81 lacs).

. . . . .

## 38. Contingent liabilities :-

		Amo	unt (Rs. in Lacs)
Par	ticulars	2013-14	2012-13
(a)	Claims against the Group not acknowledged as debt	7071.17	7106.55
(b)	Other money for which company is contingently liable		
	Income Tax( including TDS matters)	8227.38	8722.69
	Service Tax	1252.77	1021.65
	Excise duty	1411.73	849.66
	Custom duty	991.87	1227.33
	VAT	135.66	0.00
	Electricity Duty	1204.86	1204.86
	Municipal Tax	757.34	621.28
	Entertainment Tax – including demand of Rs. 1583.83 lacs (previous year Rs. 1040.83 lacs) in respect of two multiplexes pertaining to exemption period and for which the Inox Leisure is contesting the matter by way of appeal before appropriate authorities.	1586.05	1043.05
	Stamp Duty	263.81	263.81
	Liability in respect of losses suffered by Rajasthan Rajya Vidyut Prasaran Nigam Limited due to under injections of energy	870.00	870.00
	Claims in respect of labour matters	Amount is not	ascertainable

- (c) In the earlier years the Company had received CIT(A) order for the Assessment Year 2008-09 and for the A.Y. 2009-10, wherein the CIT(A) has confirmed the action of the Assessing Officer in respect of
  - i. treatment of Investment activity of the Company in respect of investment in shares as a business activity and
  - ii. the re-computation of the amount of deduction u/s 80IA by applying the regulatory prices in respect of power generated at its captive power units.

The Company has not accepted the orders of the CIT(A) and has preferred appeal before ITAT, Ahmedabad. The said issues were decided in favour of the Company by CIT(A) in earlier years. Consequently, the amount of demands in respect of the above are included in the amount of contingent liabilities in para (A) including for subsequent years where assessment orders are received.

- (d) During the year, the Income Tax authorities have carried out survey proceedings u/s 133A of the Income Tax Act, 1961 at the corporate office of the Parent Company and the corporate office and factory premises of one of the subsidiaries. Both companies have made detailed submissions on various issues raised during the course of survey proceedings and do not expect any material demand in this connection.
- (e) In respect of Inox Leisure Limited ('ILL'):
  - i. ILL has issued termination notice for one of its proposed multiplexes seeking refund of security deposit of Rs. 60.07 lacs and reimbursement of the cost of fit-outs of Rs. 823.27 lacs incurred by ILL and carried forward as capital work-inprogress. The party has made a counter claim of Rs. 6943.44 lacs towards rent for lock in period and other costs which is included in (a) above. At present the matter is pending before the Arbitrator.
  - ii. In the arbitration proceedings in respect of termination notice of MOU for another proposed multiplex, the arbitrator has awarded the matter against ILL and directed ILL to pay Rs. 116.36 lacs towards rent for the lock in period. Further, the arbitrator has also directed ILL to pay the amount of difference between the rent payable by ILL as per the MOU and the amount of actual rent received by the other party from their new tenant. The differential amount is presently not determinable. ILL has challenged the arbitration award before the Hon'ble High Court of Delhi and the same is pending.
  - iii. ILL has received a show cause cum demand notice dated 5<sup>th</sup> December 2005 for custom duty payable by them on import of cinematographic films under Rule 2(2), Rule 7(A) and Rule 9(2) of the Customs Valuation Rule 1988. Nothing has been deposited with the authorities as the amount is not quantified by the authorities. However, on 28<sup>th</sup> September 2006, ILL has filed an appeal against the Commissioner's Order to the Appellate Tribunal under Section 129-A of The Customs Act, 1962 and the same is pending hearing.
  - iv. ILL may be required to charge additional cost of Rs. 389.83 lacs (previous year Rs. 389.83 lacs) towards electricity from 1<sup>st</sup> June, 2007 to 31<sup>st</sup> March, 2010 pursuant to the increase in the tariff in case the appeal made with Maharashtra Electricity Regulatory Commission 'MERC' by ILL through the Multiplex Association of India is rejected and the case filed in the Supreme Court by one of the electricity supplier against the order of the Appellate Tribunal for Electricity, dated 19<sup>th</sup> January, 2009, for change in category, in favour of the appeal made by the Multiplex Association of India is passed in favour of the electricity supplier. ILL has paid the whole amount to the respective authorities under protest (which is included in 'long term loans and advances').

## **39. Commitments:**

- (a) Estimated amount of contract remaining to be executed on capital account and not provided for, net of advances, is Rs. 32323.77 lacs (previous year Rs. 21069.42 lacs).
- (b) The exemption from payment of Entertainment Tax in respect of multiplexes of Inox Leisure Limited, which are eligible for such exemption, is subject to fulfilment of the terms and conditions of the respective State Government policies issued in this regard. The amount of Entertainment Tax exemption availed so far, which is liable to be paid if the relevant multiplex ceases operations prior to completing the minimum period of operations in terms of the respective policies of the States – Rs. 17197.99 lacs (previous year Rs. 15730.92 lacs).
- (c) The Company has provided undertakings to various lenders of its subsidiaries, i.e., Inox Wind Limited and Inox Renewables Limited, not to dilute its stake in these companies to below 51%.

## 40. In respect of Entertainment Tax liability of Inox Leisure Limited ('ILL') and its treatment in these accounts: -

- a. The Entertainment Tax exemption in respect of some of the Multiplexes of ILL has been accounted on the basis of eligibility criteria as laid down in the respective Schemes but is subject to final Orders yet to be received from respective authorities. Accordingly the amount of Rs. 520.25 lacs (previous year Rs. 382.07 lacs) being Entertainment Tax in respect of such Multiplexes has not been charged to the Statement of Profit and Loss. Cumulative amount as on 31<sup>st</sup> March, 2014 is Rs. 3909.42 lacs (previous year Rs. 3389.17 lacs).
- b. In respect of the Multiplex Cinema Theatre at Vadodara, the issues in respect of the eligibility for exemption from payment of entertainment tax and the method of computing the exemption availed, have been decided in favour of the Company by the Honourable High Court of judicature at Gujarat vide its order dated 26<sup>th</sup> June, 2009. The matter regarding method of computation of eligibility amount is challenged by the Government Department before the Honourable Supreme Court. Pending receipt of final eligibility certificate the figures indicated in the (a) above include the figures pertaining to the said Multiplex.
- c. In respect of Multiplex Cinema Theatre at Raipur, the application for refund entertainment tax of Rs. 92.06 lacs for exemption period 2010-11 for has been rejected. Applications for such refunds for subsequent periods amounting to Rs. 299.41 lacs are also pending before appropriate authority. The matter has been challenged in the High Court of judicature at Chhatisgarh. Pending the decision of the High Court, total amount of Entertainment Tax of Rs. 391.47 lacs (previous year Rs. 285.25 lacs) paid is carried forward as Entertainment Tax Refund Receivable under Schedule 16 Long Term Loans and Advances and the figures indicated in the (a) above include the figures pertaining to the said Multiplex.
- 41. IRL has an outstanding balance recoverable for electricity delivered from the 12MW wind farm at Village Sadiya, Jaisalmer for the period from April, 2008 to December, 2008 for Rs.48,230,844. On 27<sup>th</sup> August, 2008, vide its Order, Central Electricity Regulatory Commission (CERC) directed the electricity distribution company to release the said amounts to the Company.

#### 42. The major components of the net deferred tax assets and liability are as under :

a) Deferred Tax Assets (Net):

S.No.	Particula	irs
5	i ai cicaio	

(A)Deferred Tax Assets2013-142012-13(i)Expenditure allowable on payment basis20.0613.22(ii)Unabsorbed losses1606.486302.87(iii)Others0.020.15Total1626.566316.24(B)Deferred Tax Liabilities44
(i)Expenditure allowable on payment basis20.0613.22(ii)Unabsorbed losses1606.486302.87(iii)Others0.020.15Total1626.566316.24
(ii)       Unabsorbed losses       1606.48       6302.87         (iii)       Others       0.02       0.15         Total       1626.56       6316.24
(iii) Others 0.02 0.15 Total 1626.56 6316.24
Total 1626.56 6316.24
(B) Deferred Tax Liabilities
(i) Depreciation <b>0.00</b> 4667.71
<b>Total 0.00</b> 4667.71
Net Deferred Tax Assets (A-B)         1626.56         1648.53

Amount (Rs. In Lacs)

Inox Renewables Limited and Inox Renewables (Jaisalmer) Limited have entered into power purchase agreements with the distribution companies for 19 years for sale of power generation and will have certain revenues and sufficient taxable profit after the tax holiday period against which the deferred tax assets shall be adjusted. Provision of deferred tax asset in compliance of the notified Accounting Standard 22 on 'Accounting for Taxes on Income' has been made as these companies have unabsorbed depreciation which can be carried forward infinitely.

Inox Wind Infrastructure Services Limited ('IWISL') has recognized deferred tax asset of Rs.593.64 lacs in respect of business loss and unabsorbed depreciation for the year ended 31<sup>st</sup> March, 2014. In view of the confirmed orders in hand and the revenue from the work to be completed in the next year, in the opinion of the management there is virtual certainty that IWISL will have sufficient future taxable income available against which such deferred tax asset can be realized and hence IWISL has recognized such deferred tax asset as at 31<sup>st</sup> March, 2014.

b) Deferred Tax Liabilities (Net):

S. No	<b>b</b> .	Particulars	Am	ount (Rs. In Lacs)
			2013-14	2012-13
(A)	Def	erred Tax Liabilities		
	(i)	On account of difference between tax depreciation and depreciation/amortisation charged in books	26425.14	21370.58
		Total	26425.14	21370.58
(B)	Def	erred Tax Assets		
	(i)	Expenditure allowable on payment basis	1095.15	1033.99
	(ii)	Others	92.61	218.01
		Total	1187.76	1252.00
Net	Defe	erred Tax Liability (A-B)	25237.38	20118.58

## 43. Disclosure as required by Accounting Standard – AS 19 on "Leases" –

a) In respect of Assets given on Operating Lease :

Assets given on operating lease are Office Premises. The non-cancellable initial lease tenure is for five to nine years, which can be further extended at the mutual option of both the parties.

The details of carrying amount of assets given on lease and the future minimum lease payments are as under:

		Amo	ount ( Rs. in Lacs )
Part	iculars	2013-2014	2012-2013
(i)	Gross carrying amount of asset given on operating lease included in Buildings block of fixed assets.	914.52	914.52
(ii)	Accumulated Depreciation as at the end of the year	120.82	105.91
(iii)	Depreciation for the year	14.91	14.91
(iv)	Future minimum lease payments -		
	(a) Not later than one year	677.94	637.43
	(b) Later than one year and not later than five years	1237.62	1915.70
	(c) Later than five years	0.00	0.00

- (v) Assets given on operating lease are Office Premises. The non-cancellable initial lease tenure is for five to nine years, which can be further extended at the mutual option of both the parties.
- b) In respect of Assets taken on Operating Lease :

The plants taken on operating lease are for an initial non-cancellable period of ten years, which can be further extended at the mutual agreement. The future minimum lease payments under these lease arrangements are as under:-

		Amo	ount ( Rs. in Lacs )	
S. No.	Payable in future	2013-14	2012-13	
a)	Not later than one year	80.28	80.28	
b)	Later than one year and not later than five years	241.74	277.02	
c)	Later than five years	116.25	161.25	

## Gujarat Fluorochemicals Limited

## NOTES TO THE CONSOLIDATED FINANCIAL STATMENTS FOR THE YEAR ENDED 31st March, 2014

c) Operating leases for some of the multiplexes of Inox Leisure Limited Group ("ILL Group")

ILL is operating some of the multiplexes under Operating Lease / Business Conducting Arrangement. These arrangements are for a period of 9-25 years with a minimum lock-in period of 3-10 years and the agreement provides for escalation in rentals after pre-determined periods. Property Rent and Conducting Fees of Rs.10761.54 lacs (previous year Rs. 9263.36 lacs) are included in 'Property Rent and Conducting Fees' charged in the Statement of Profit and Loss.

The future minimum lease / conducting fees payments under these arrangements are as under:

		Am	ount Rs. in Lacs	
S. No.	Payable in future	2013-14	2012-13	
a)	Not later than one year	10494.89	9555.49	
b)	Later than one year and not later than five years	42023.43	38906.33	
c)	Later than five years	106575.07	99840.68	

- d) In respect of other operating leases for premises (offices and residential accommodations for employees) generally, these lease arrangements range between 11 months to 60 months and are usually renewable by mutual consent on mutually agreeable terms. Lease rentals are included in "Rent" charged in the Statement of Profit and Loss.
- 44. Provisions Inox Leisure Limited has recognised following provision towards expenses:-

		(Rs. in Lacs)
Particulars	2013-14	2012-13
a) In respect of municipal taxes payable for one of its multiplexes		
Opening Balance	207.40	154.60
Provided during the year	52.80	52.80
Paid during the year	60.00	Nil
Closing balance	200.20	207.40
b) In respect of amalgamation expenses		
Opening Balance	500.00	Nil
Provided during the year	Nil	500.00
Paid during the year	272.56	Nil
Reversed during the year	227.44	Nil
Closing balance	Nil	500.00
c) Towards MVAT		
Opening Balance	39.61	Nil
Addition on Amalgamation	Nil	39.61
Paid during the year	Nil	Nil
Closing balance	39.61	39.61
d) For service tax on renting of immovable properties		
Opening Balance	1033.14	608.74
Add: Addition on Amalgamation	Nil	719.97
Provided during the year	25.37	33.51
Amount paid / adjusted during the year	16.07	329.08
Closing balance	1042.44	1033.14

**45.** In respect of ILL, the arbitration award in the matter of disputed recoveries pertaining to one of the multiplex of Inox Leisure Limited ('ILL') has been received in favour of ILL and the arbitrator has further granted interest claimed on the unpaid amount at the rate of 15% p.a. The Company has accordingly accounted interest of Rs. 18.24 lacs (previous year Rs. 18.24 lacs). Total amount of interest receivable upto 31<sup>st</sup> March, 2014 is Rs. 148.06 lacs (previous year Rs. 129.82 lacs). The said award has been challenged before the District Court and the matter is pending.

## **46.** Related Party Disclosures :

(i) Names of Related Parties

## (A) Where control exists:

Holding Company- Inox Leasing & Finance Limited

(B) Other related parties with whom there are transactions during the year: Joint Venture

Xuancheng HengYuan Chemical Technology Co. Ltd. (XHCT Co. Ltd)

Swanston Multiplex Cinema Private Limited (SMCPL) – joint venture of a subsidiary

Swarnim Gujarat Fluorspar Private Limited (Incorporated on 19th June, 2012)

## Associate of a subsidiary

Megnasolace City Private Limited

## Key Management Personnel (KMP)

Mr. V K Jain (Managing Director)

Mr. P K Jain (Director in Inox Leisure Limited)

Mr. D K Sachdeva (Whole Time Director)

Mr. J S Bedi (Whole Time Director)

Mr. G Arumugam (Whole Time Director) upto 22<sup>nd</sup> June, 2012

Mr. Alok Tandon – Manager of Inox Leisure Limited

Mr. Rajiv Patni – Manager of Erstwhile Fame India Ltd upto 25th May, 2013

Mr. David Kaufmann – Manager of GFL Americas LLC, U.S.A.

Mr. Devansh Jain-(Whole Time Director) in Inox Wind Limited (w.e.f. 1<sup>st</sup> November, 2012 – earlier classified under relative of KMP)

Mr. Rajeev Gupta (Whole Time Director) in Inox Wind Limited w.e.f. 1st April, 2012

Mr. Paresh Trivedi (Whole Time Director) w.e.f. from 22<sup>nd</sup> October, 2013

Mr. Vineet Davis (Whole Time Director) in Inox Wind Infrastructure Services Limited w.e.f. 08th October, 2013

Mr. Manoj Dixit (Whole Time Director) in Inox Wind Infrastructure Services Limited w.e.f. 08th October, 2013

## **Relatives of Key Management Personnel**

Mr. D K Jain (Father of Mr. V K Jain)

Mr. Devansh Jain (Son of Mr. Jain) – classified as KMP w.e.f. 1st November, 2012 on becoming a whole-time director in IWL.

Mr. Cody Kaufmann (Son of Mr. David Kaufmann)

#### Enterprises over which Key Management Personnel, or his relative, has significant influence

Devansh Gases Private Limited	Refron Valves Limited
Devansh Trading and Finance Private Limited	Rajni Farms Private Limited
Inox India Limited	Sidhapavan Trading and Finance Pvt. Ltd.
Inox Air Products Limited	Siddho Mal Investments Private Limited
Inox Chemicals Private Limited	

## (ii) Particulars of transactions

## Amount Rs. in Lacs

Particulars	Holdi Comp			int tures	Ke Manag Perso (KN	ement onnel	of Manag	itives key gement onnel	over wh or his r	prises iich KMP relative nificant ence	Tot	al
	2013-14	2012-13	2013-14	2012-13	2013-14	2012-13	2013-14	2012-13	2013-14	2012-13	2013-14	2012-13
A) Transactions during the year Sales of Goods												
Inox Air Products Limited									1.36	7.44	1.36	7.44
Inox India Limited									2.12	0.00	2.12	0.00
Others									0.05	0.05	0.05	0.05
Total									3.53	7.49	3.53	7.49
Purchase of Goods												
Inox Air Products Limited									310.16	243.16	310.16	243.16
Inox India Limited									549.43	1704.44	549.43	1704.44
XHCT Co. Ltd			207.08	567.81							207.08	567.81
Total			207.08	567.81					859.59	1947.60	1066.67	2515.41
Purchase of Assets												
Inox India Limited									525.00	0.00	525.00	0.00
Total									525.00	0.00	525.00	0.00
Inter corporate deposit repaid												
Inox Leasing & Finance Limited	0.00	600.00									0.00	600.00
Devansh Trading & Finance Private Limited									0.00	600.00	0.00	600.00
Siddhapavan Trading & Finance Private Limited									0.00	500.00	0.00	500.00
Total	0.00	600.00							0.00	1100.00	0.00	1700.00
Inter corporate deposit received												
Inox Leasing & Finance Limited	0.00	1100.00									0.00	1100.00
Devansh Trading & Finance Private Limited									0.00	600.00	0.00	600.00
Siddhapavan Trading & Finance Private Limited									0.00	500.00	0.00	500.00
Total	0.00	1100.00							0.00	1100.00	0.00	2200.00
Equity shares Subscribed												
Swarnim Gujarat Fluorspar Pvt.Ltd			0.00	1.25							0.00	1.25
Total			0.00	1.25							0.00	1.25
Interest Paid/Interest paid on Debentures												
Inox Leasing & Finance Limited	121.00	17.17									121.00	17.17
Devansh Trading & Finance Private Limited									0.00	59.48	0.00	59.48
Inox Chemicals Private Limited Siddhapavan Trading & Finance Private Limited									0.00 0.00	16.88 52.38	0.00 0.00	16.88 52.38
Siddho Mal Investments Private Limited									0.00	16.88	0.00	16.88
Total	121.00	17.17							0.00	145.62	121.00	162.79
Dividend Received XHCT Co. Ltd			0.00	216.76							0.00	216.76
Total			0.00	216.76							0.00	216.76
Equity shares of Inox Wind Ltd issued												
Devansh Trading & Finance Private Limited Inox Chemicals Private Limited									0.00 0.00	250.00 250.00	0.00 0.00	250.00 250.00
Siddhapavan Trading & Finance Private Limited									0.00	250.00	0.00	250.00
Siddho Mal Investments Private Limited									0.00	250.00	0.00	250.00
Total									0.00	1000.00	0.00	1000.00
Purchase of Investments												
Mr. V K Jain					0.01	0.00					0.01	0.00
Mr. D K Jain							0.01	0.00			0.01	0.00
Mr. P K Jain					0.01	0.00					0.01	0.00
Mr. Devansh Jain							0.01	0.00			0.01	0.00
Total					0.02	0.00	0.02	0.00			0.04	0.00
Expenses (Repairs)												
Refron Valves Limited									1.79	0.90	1.79	0.90
Inox Air Products Limited									0.40	0.00	0.40	0.00
Total									2.19	0.90	2.19	0.90
Reimbursement of expenses (paid)												
Inox Air Products Limited									4.05	6.46	4.05	6.46
Inox Leasing & Finance Limited SMCPL	4.11	0.95		7 10							4.11	0.95
SMCPL Devansh Gases Private Limited			0.00	2.18					7.32	0.00	0.00 7.32	2.18 0.00
Total	4.11	0.95	0.00	2.18					11.37	6.46	15.48	9.59

Particulars	Holding Company		Joint Ventures		Key Management Personnel (KMP)		Relatives of key Management Personnel		Enterprises over which KMP or his relative has significant influence		unt Rs. in Lacs <sup>Total</sup>	
	Reimbursement of expenses (received) Inox India Limited Inox Leasing & Finance Limited SMCPL Swarnim Gujarat Fluorspar Pvt.Ltd	0.58	0.55	0.04 0.61	3.50 51.01					5.08	5.50	5.08 0.58 0.04 0.61
Total	0.58	0.55	0.65	54.51					5.08	5.50	6.31	60.56
Project hiring charges received SMCPL Total			0.00	5.06							0.00	5.06
Rent Received Inox Air Products Limited Others									144.90 0.72	144.90 0.72	144.90	144.90
Total									145.62	145.62	145.62	145.62
Rent paid Inox Air Products Limited Devansh Gases Private Limited Inox Leasing & Finance Limited Others	60.00	60.00			1.20	1.20			1.65 24.00	0.60 19.50	1.65 24.00 60.00 1.20	0.60 19.50 60.00 1.20
Total	60.00	60.00			1.20	1.20			25.65	20.10	86.85	81.30
O&M Charges & Lease Rents paid Inox Air Products Limited									208.76	202.56	208.76	202.56
Total									208.76	202.56	208.76	202.56
Remuneration paid Mr. V K Jain Mr. Devansh Jain Others					478.46 120.64 302.09	574.19 47.88 283.39	0.00	3.14			478.46 120.64 302.09	574.19 47.88 286.53
Total					901.19	905.46	0.00	3.14			901.19	908.60
Commission to Director/Manager Mr. D K Jain-Director Mr.David Kaufmann-Manager					5.66	6.83	96.92	609.54			96.92 5.66	609.54 6.83
Total					5.66	6.83	96.92	609.54			102.58	616.37
<b>Sitting Fees paid</b> Mr. D K Jain Mr. P K Jain					1.25	0.35	1.60	1.20			1.60 1.25	1.20 0.35
Total					1.25	0.35	1.60	1.20			2.85	1.55
<b>Professional fees</b> Mr.David Kaufmann-Manager Mr.Cody Kaufmann					57.89	54.91	0.00	37.42			57.89 0.00	54.91 37.42
Total					57.89	54.91	0.00	37.42			57.89	92.33
B) Amounts outstanding Amount payable Mr. V K Jain Mr. D K Jain Inox India Limited Mr. Devansh Jain Others	0.00	0.33	59.17	74.00	272.93 71.72 27.43	, 348.69 37.50 16.45	66.97	421.19	149.75 75.17	82.10 46.17	272.93 66.97 149.75 71.72 161.77	348.69 421.19 82.10 37.50 136.95
Total	0.00	0.33	59.17	74.00	372.08	402.64	66.97	421.19	224.92	128.27	723.14	1026.43
Inter-corporate deposits received Inox Leasing & Finance Limited	1100.00	1100.00									1100.00	1100.00
Total	1100.00	1100.00									1100.00	1100.00
Trade Receivables Others									0.02	0.00	0.02	0.00
Total									0.02	0.00	0.02	0.00
Loans & Advances Swarnim Gujarat Fluorspar Pvt.Ltd Others	0.09	0.00	51.62	51.01							51.62 0.09	51.01 0.00
Total	0.09	0.00	51.62	51.01							51.71	51.01
											·	

## Gujarat Fluorochemicals Limited

### NOTES TO THE CONSOLIDATED FINANCIAL STATMENTS FOR THE YEAR ENDED 31st March, 2014

**47.** Outstanding derivatives and other un-hedged foreign currency exposure as at Balance Sheet date:

a) Derivative outstanding as at Balance Sheet date:

(Figures in Lacs)

Amount Rs. in Lacs

S. No	Nature of Contract	Foreign Currency	Buy/ Sell	2013-2014	2012-2013	Purpose
a)	Forward Contracts	EURO	Sell	-	100.00	Hedging of Receivable
b)	Forward Contracts	USD	Buy	-	210.58	Hedging of Loan and Interest Rate of Loan
c)	Currency and Interest Rate Swap	USD	Buy	-	55.79	Hedging of Loan and Interest Rate of Loan
d)	Currency and Interest Rate Swap	USD	Buy	937.21	415.59	Hedging of Loan and Interest Rate of Loan
e)	Forward Contracts	USD	Buy	145.05	-	Hedging of Loan
f)	Forward Contracts	EURO	Buy	43.09	-	Hedging of Loan
g)	Forward Contracts	USD	Buy	3.63	-	Hedging of trade payables
h)	Forward Contracts	EURO	Buy	26.69	-	Hedging of trade payables

### b) Foreign currency exposure not hedged as at Balance Sheet date:

Sr.	Particulars	201	13-2014(	Amoun	it in lacs	in respe	ctive curr	ency)			2012-20	I3 (Amoun	it in lacs	in resp	ective cu	rrency)	
No.		USD	EURO	JPY	GBP	CHF	YUAN	AUD	SGD	USD	EURO	JPY	GBP	CHF	YUAN	AUD	SGD
a)	Receivables	134.52	119.65	-	0.28	-	-	-	-	91.96	206.49	-	2.01	-	-	-	
b)	Payables	252.61	65.73	-	0.63	-	-	-	-	268.86	51.98	336.98	2.06	1.45	-	0.66	
c)	Advances Received	17.04	20.56	-	0.09	-	-	-	-	0.41	-	-	-	-	-	-	
d)	Advances Paid	18.48	5.52	-	-	0.20	-	-	0.33	61.40	1.67	15.06	0.03	2.37	-	-	
e)	ECB/FCNRB	605.92	64.81	-	-	-	-	-	-	1320.05	-	-	-	-	-	-	
f)	PCFC	-	29.40	-	-	-	-	-	-	-	-	-	-	-	-	-	
g)	Buyers Credit	359.58	125.45	-	-	-	-	-	-	191.66	122.44	-	-	-	-	-	
h)	Interest Payable	1.18	0.09	-	-	-	-	-	-	5.79	-	-	-	-	-	-	
i)	Investments	48.37	0.25	-	-	-	225.91	-	-	46.65	-	-	-	-	225.91		

### 48. Segment Information

### A) Information about Primary (Business) Segments.

Par	ticula	ars	Year Ended	Year Ended
			31.03.2014	31.03.2013
[1]	Seg	iment Revenue		
	i.	Chemicals	118518.36	168250.35
	ii.	Wind Energy Business	156818.93	106032.76
	iii.	Power	17324.15	8143.13
	iv.	Theatrical Exhibition	76257.66	76848.47
	v.	Others, Un-allocable and Corporate	3483.66	2362.05
	Tota	al Segment Revenue	372402.76	361636.76
	Less	: Inter Segment Revenue		
	-	Wind Energy Business	22707.81	41866.45
	Tota	al External Revenue	349694.95	319770.31

D	ticula		Veer Freded	Voor Ended
Part	licula	rs	Year Ended 31.03.2014	Year Ended 31.03.2013
[11]	Seg	ment Result		
	i.	Chemicals	11483.75	63634.54
	ii.	Wind Energy Business	13127.74	13596.54
	iii.	Power	11652.46	4749.12
	iv.	Theatrical Exhibition	6468.99	5540.41
	Tota	Il Segment Result	42732.94	87520.61
	Add	/(Less): Un-allocable Income /(Expenses)(Net)	1579.34	264.94
	Less	: Finance Costs	17891.96	13201.75
	Tota	l Profit Before Tax	26420.32	74583.80
	Less	: Taxation (Net )	3764.10	19366.82
	Net	Profit After Tax	22656.22	55216.98
[111]		er Information		
	a]	Segment Assets		
		i. Chemicals	280594.82	293446.52
		ii. Wind Energy Business	116697.66	79782.14
		iii. Power	155947.71	128948.23
		iv. Theatrical Exhibition	81747.45	77329.12
		v. Others, Un-allocable and Corporate	74806.40	61353.49
	61	Total	709794.04	640859.50
	b]	Segment Liabilities i. Chemicals	22016 11	19640 21
		i. Wind Energy Business	22016.11 49852.34	18640.31 26761.10
		iii. Power	1905.65	2485.78
		iv. Theatrical Exhibition	18516.76	17785.19
		v. Others, Un-allocable and Corporate	261643.85	238347.45
		Total	353934.71	304019.83
	c]	Capital Expenditure (Including Capital Advances)		
	-	i. Chemicals	15228.42	21545.47
		ii. Wind Energy Business	4401.51	3512.58
		iii. Power	12778.45	41148.04
		iv. Theatrical Exhibition	9979.60	9066.44
		v. Others, Un-allocable and Corporate	0.00	12.77
		Total	42387.98	75285.30
	d]	Depreciation & Amortization		
		i. Chemicals	10328.71	10048.65
		ii. Wind Energy Business	1436.91	1069.92
		iii. Power	3806.19	1617.32
		iv. Theatrical Exhibition	4454.99	4312.63
		v. Others, Un-allocable and Corporate	17.54	17.57
	_	Total	20044.34	17066.09
	e]	Non-cash expenses (other than depreciation) i. Chemicals	21.85	18.06
		i. Wind Energy Business	0.00	0.00
		ii. Power	0.00	0.00
		iv. Theatrical Exhibition	0.00	14.07
		iii. Others, Un-allocable and Corporate	393.72	486.28
		· ·		
		Total	415.57	518.41

B) Information about Secondary (Geographical) Segments.

	Amo	ount Rs. in Lacs
Particulars	2013-2014	2012-2013
Domestic	290372.55	218334.35
Overseas	54781.35	98307.48
Total	345153.90	316641.83

### C) Notes

- 1) The Group operates in following business segments:
  - a. Chemicals Comprising of Refrigerant gases, Anhydrous Hydrochloric acid, Caustic-Chlorine, Chloromethane, PTFE, PT-PTFE and revenue from Carbon Credits.
  - b. Power Comprising of Power Generation.
  - c. Theatrical Exhibition Operating & managing multiplexes and cinema theatres.
  - d. Wind Energy Business Manufacture of Wind Turbine Generators (WTG), Erection Procurement & Commissioning services, Operations & Maintenance services, Common Infrastructure Facility Services and Site Development for WTG.
- 2) Inter-segment revenue comprises of:
  - a. Wind Turbine Generators manufactured by Wind Energy business segment (including Erection and Commissioning services) and capitalized as fixed assets in other segments and is priced at estimated market value.
  - b. Operations & Maintenance services provided by Wind Energy business segment to other segments and is priced at estimated market value.
- 3) Chemicals business is operated in two geographical markets, in domestic and overseas market. The main manufacturing facilities of chemicals business in India are common for India and overseas market and hence it is not possible to directly attribute or allocate on a reasonable basis the expenses, assets and liabilities to these geographical segments. In respect of power segment, the entire production is indigenously sold. All multiplexes/theatres are located in India. The entire revenue of WTG segment in from domestic market. The disclosures regarding geographical segments are made accordingly.
- 4) The above segment information includes the respective amounts identifiable to each of the segments and amounts allocated on a reasonable basis.

### 49. Employee Benefits:

- a) Defined Contribution Plans: Contribution to Provident Fund of Rs. 754.15 lacs (previous year Rs. 680.25 lacs) is recognized as an expense and included in 'Contribution to Provident & Other Funds' in the Statement of Profit and Loss and Rs.16.06 lacs (previous year Rs. 16.52 lacs) is included in pre-operative expenses.
- b) Defined Benefit Plans: In respect of Gratuity and Leave Encashment as per Actuarial valuation.

			Amou	int Rs. in Lac
Particulars	Gratuity	Gratuity	Leave Encashment	Leave Encashment
	2013-2014	2012-2013	2013-2014	2012-2013
1. Change in Benefit Obligation				
Liability at the beginning of the year	1000.92	724.46	469.81	326.05
Addition on Amalgamation	0.00	73.84	0.00	37.92
Interest Cost	77.26	68.48	33.73	29.64
Current Service Cost	287.06	255.03	275.29	235.44
Recognised Past Service Cost	0.00	0.09	0.00	0.00
Benefit paid	(83.66)	(45.54)	(93.19)	(61.40)
Actuarial (Gain)/Loss	(140.49)	(75.45)	(170.29)	(97.83)
Add : Short term leave liability			262.54	201.15
Total Liability	1,141.09	1,000.91	777.89	670.97

				Amou	int Rs. in Lacs
I	Particulars	Gratuity	Gratuity	Leave	Leave
				Encashment	Encashment
		2013-2014	2012-2013	2013-2014	2012-2013
2.	Expenses recognized in the				
	Profit and Loss Account				
	Current Service Cost	287.06	255.03	273.33	233.12
	Interest Cost	77.26	68.26	33.73	29.64
	Recognised Past Service Cost	0.00	0.09	0.00	0.00
	Actuarial (Gain)/Loss	(140.49)	(79.87)	(170.29)	(97.83)
	Expenses recognized in the				
	Profit and Loss Account	223.83	243.51	136.77	164.93
	On account of short term leave liability			61.40	24.10
	Total for Leave Liability			198.17	189.03
з.	Actuarial Assumptions				
	Discount Rate	9.04 to 9.19 %	7 to 8.63 %	9.04 to 9.19 %	7 to 8.63 %
	Salary Escalation Rate	7% to 8 %	7% to 10%	7% to 8 %	7% to 10%
	Retirement Age		58 years 1	to 60 Years	
	Withdrawal Rates	5% to 10%	5% to 10%	5% to 10%	5% to 10%
	Mortality-Current Year	14	ALM (2006-08)	Ultimate mor	tality table
	Mortality-Previous Year	L	C (1994-96) P	ublished table	of rates

4. Other disclosures : Experience Adjustment	2013-14	2012-13	2011-12	2010-11	2009-10
(i) Gratuity					
Present value of Defined benefit obligations	1134.85	916.31	701.18	559.30	434.96
Experience (Gain)/Loss on obligation	(36.63)	(86.59)	(33.06)	(42.58)	(37.22)
(ii) Leave Encashment					
Present value of Defined benefit obligations	715.84	419.75	306.36	243.98	179.78
Experience (Gain)/Loss on obligation	(124.95)	(102.98)	(51.72)	8.02	(116.76)

The above defined benefit plans are unfunded. The estimate of future salary increase, considered in actuarial valuation, take account of inflation, seniority, promotion and other relevant factors such as supply and demand in the employment market.

### 50. The Particulars of dues to Micro, Small and Medium Enterprises under Micro, Small and Medium Enterprises **Development Act, 2006;**

	Amo	unt Rs. in Lacs
Particulars	2013-2014	2012-2013
Principal amount due to suppliers under MSMED Act, 2006 at the year end.	6.80	3.69
Interest accrued and due to suppliers under MSMED Act, 2006 on the above amount, unpaid		
at the year end.	0.02	0.06
Payment made to suppliers (other than interest) beyond the appointed date during the year	28.88	14.46
Interest paid to suppliers under MSMED Act, 2006 (Sec 16) during the year	0.01	0.02
Interest due and payable to suppliers under MSMED Act for payments already made.	0.71	0.17
Interest accrued and not paid to suppliers under MSMED Act, 2006 up to the year end.	4.07	3.35

The above information has been determined to the extent such parties have been identified on the basis of the information available with the Group.

### 51. Calculation of Earnings Per Share (EPS):-

Part	culars	2013-14	2012-2013	
a)	Amount used as the numerator - Profit after taxation (Rs. in lacs)	18610.21	54335.75	
b)	Equity shares outstanding at the beginning & end of the year – (Nos.)	109850000	109850000	
c)	Nominal value of each share – (Re)	1	1	
d)	Basic and Diluted Earnings per share (Rs.)	16.94	49.46	

### As per our report of even date attached

For PATANKAR & ASSOCIATES Chartered Accountants	<b>V. K. JAIN</b> Managing Director	<b>S. SWARUP</b> Director	<b>S. P. JAIN</b> Director	<b>D. K. JAIN</b> Director
<b>M. Y. Kulkarni</b> Partner	<b>DEEPAK ASHER</b> Director & Group Head (Corporate Finance)	<b>O. P. LOHIA</b> Director	<b>S. RAMA IYER</b> Director	<b>B. V. DESAI</b> Company Secretary
Place : Pune Dated : 29 <sup>th</sup> May, 2014	Place : Noida Dated : 29 <sup>th</sup> May, 2014			

Statement pursuant to exemption under Section 212 (8) of the Companies Act, 1956

# relating to subsidiary companies of Gujarat Fluorochemicals Limited

## for the Financial Year 2013-2014

Amount Rs. in Lacs

ľ				-		· ·	•	•		•		
s. No.	Particulars	lnox Infrast-	Gujarat Fluoroche-	Gujarat Fluoroche-	GFL GM Fluorspar	Gujarat Fluoroche-	lnox Wind	lnox Renewables	lnox Leisure	Inox Wind Infrast-	Inox Renewables	Marut Shakti -
		Limited	micals Americas LLC,	micals Singapore Pte.	*A2	micals GmbH #	Limited	LIMITEd	Limited	ructure Services Limited	(Jaisaimer) Limited	Energy India Limited
			U.S.A.*	Limited*								
a)	Capital	5,000.00	1,012.28	1,435.37	1,349.96	21.82	20,000.00	305.00	9,614.62	5.00	10,605.00	61.11
(q	Reserves	323.33	295.34	216.45	(662.13)	60.45	23,770.59	40,718.35	29,475.50	(990.34)	1,233.73	(35.63)
ΰ	Total Assets	5,331.49	3,657.56	1,657.08	1,384.27	2,949.18	137,341.67	149,806.32	85,808.89	35,843.88	38,586.78	891.48
(p	Total Liabilities	8.16	2,349.94	5.27	696.43	2,866.91	93,571.08	108,782.97	46,718.77	36,829.22	26,748.05	866.00
(e)	Investments (other than investment in subsidiary)	5,310.65	1	1	T	•	4,500.00	1	371.18	0.20	1,440.00	
f)	Turnover	I	4,764.47	18.38	I	2,063.30	139,685.39	11,575.13	86,882.91	17,714.33	5,893.90	I
g)	Profit/(Loss) before taxation	5.46	(131.60)	10.32	(253.05)	93.44	14,649.56	1,457.07	5,219.33	(1,869.20)	707.60	(57.91)
<u>ج</u>	Provision for taxation	7.29	(42.18)	3.63		29.56	157.49	289.13	1,525.73	(605.58)	338.42	3.12
(i	Profit/(Loss) after taxation	(1.84)	(89.42)	6.69	(253.05)	63.88	14,492.07	1,167.94	3,693.60	(1,263.62)	369.18	(61.02)
(į	Proposed dividend	Nil	Nil	Nil	Nil	Nil	Nil	Nil	Nil	Nil	Nil	Nil

# Exchange rate as on  $31^{st}$  March, 2014 : 1 EUR = Rs. 82.46



THIS PAGE AND BEENNE



### **GUJARAT FLUOROCHEMICALS LIMITED**

**Regd. Office** : S/No. 16/3, 26 & 27, Village Ranjitnagar 389 380 Taluka Ghoghamba, Dist. Panchmahal, Gujarat.

### ATTENDANCE SLIP FOR ANNUAL GENERAL MEETING

PLEASE FILL IN ATTENDANCE SLIP AND HAND IT OVER AT THE ENTRANCE OF THE MEETING HALL

NAME AND ADDRESS OF THE SHAREHOLDERS

FOLIO NO./Client ID No.....

No. of Shares held.....

I hereby record my presence at the TWENTY-SIXTH ANNUAL GENERAL MEETING of the Company to be held on **Wednesday**, the 10<sup>th</sup> September, 2014 at 3.30 p.m. at S/No. 16/3, 26 & 27, Village Ranjitnagar 389 380, Taluka Ghoghamba, Dist. Panchmahal, Gujarat.

SIGNATURE OF THE SHAREHOLDERS OR PROXY

— — — — (TEAR HERE) — — — — — — — — — — — —



### **GUJARAT FLUOROCHEMICALS LIMITED**

Regd. Office : S/No. 16/3, 26 & 27, Village Ranjitnagar 389 380 Taluka Ghoghamba, Dist. Panchmahal, Gujarat.

FOLIO NO./Client ID No	
I/We	
ofbei	ng a member/members of
GUJARAT FLUOROCHEMICALS LIMITED hereby appoint	
of	
or failing him	
of	
as my/our proxy to vote for me/us and on my/our behalf at the TWENTY-SEVENTH ANNUAL GENERAL MEETING of the Company to be held on Wednesday, the 10 <sup>th</sup> September, 2014 and at any adjournment thereof. Signed this	

**NOTE:** The Proxy Form must be returned so as to reach the Registered Office of the Company not less than 48 hours before the time for holding of the aforesaid meeting. The Proxy need not be a member of the Company.



HAS BEIMUK HAS HAS BEIMUK



THIS PAGE MULTIC BERNING



THIS PAGE AND BEENNE



