



Integrating People, Process & Technology

annual report 2013





Infrastructure Management

Transforming lifes



Vision & Mission

To be a choice of providers in the SMB market segment for cloud enablement services, by 2015
"Provide Innovative Managed IT Services at a Committed Quality and Optimal Cost leveraging Technology, Thought Leadership and Global Delivery Model"

Core values

- v Entrepreneurship
- v Integrity
- v Pursuit of Excellence



GSS Infotech - A Snapshot

- v One of the fastest growing Managed IT Services company
- v A Global organization with operations in US, India & ME
- v Strong Business Acumen with Technology Leadership
- v World-class delivery engine delivering solutions to Fortune 500 companies and Global 1000 companies
- v SEI- CMMi Level-5 company, ITIL compliant processes, ISO 9001 and 27001 certifications
- v Ranked in Forbes Asia's best 200 under \$ 1 billion companies in 2010 for the third consecutive year after 2008 and 2009
- v Global Operations Command Center (GOCC) and remote delivery center in Hyderabad, India
- v Empowering SMEs globally, through 9 Business / Development Centers
- v Best-in-class top tier technology alliances and domain intensive Centers of Excellence
- v 7 Acquisitions in the last five years



Contents

Corporate Information	04
Notice of the Annual General Meeting	05
Directors' Report	14
Report on Conservation of Energy, R&D, Technology Absorption,	
Foreign Exchange Earnings and Outgo	18
Report on Corporate Governance	19
Auditors' Certificate on Corporate Governance	33
Management Discussion and Analysis Report	34
Auditor's Report on Consolidated Financial Statements	50
Consolidated Financial Statements	51
Auditor's Report on Standalone Financial Statements	68
Standalone Financial Statements	73
Balance Sheet Abstract as per SCHEDULE VI of the Companies Act, 1956	91
Proxy Form and Attendance Slip	92



Corporate Information

Board of Directors

Patri Venkata Rama Krishna Prasad

Chairman, Non-Executive& Independent Director

Bhargav Marepally

CEO & Managing Director

Ramesh Yerramsetti

Non-Executive Director

Keerthy Jaya Tilak

Non-Executive & Independent Director

Mark Silgardo

Non-Executive Non-Independent Director

Madhukar Sheth

Non-Executive Non-Independent Director

Javed Faizullah Tapia

Non-Executive Non-Independent Director

Farokh Kekhushroo Banatwalla

Non-Executive & Independent Director

Company Secretary & Compliance Officer

R.S.Kalyan Bhaskar

Bankers

Bank of India Axis Bank Limited **ICICI** Bank Limited

Committees of Board of Directors

Audit Committee

P.V.R.K. Prasad **Bhargav Marepally** Keerthy Jaya Tilak

Remuneration Committee

P.V.R.K. Prasad Ramesh Yerramsetti Keerthy Jaya Tilak

Share Transfer and Shareholders'/ **Investors' Grievance Committee**

Bhargav Marepally Ramesh Yerramsetti Keerthy Jaya Tilak

Auditors

M/s. Sarath & Associates Chartered Accountants, 4th floor, Mass heights, H.NO.8-2-577/B, Road No.8, Banjara Hills, Hyderabad-500034

Registered Office

Cyber Pearl, Block '2', 5th Floor - 01, Madhapur, Hyderabad - 81, India.

Ph: +91 40 44556600 Fax: +91 40 40028703 www.gssinfotech.com

Registrar and Share Transfer Agents

Bigshare Services Private Limited E/2, Ansa Industrial Estate, Saki Vihar Road, Saki Naka, Andheri (E), Mumbai – 400 072, India

Tel: +91 22 2847 3747 Fax: +91 22 2847 5207



Notice of Annual General Meeting (AGM)

Notice is hereby given that the Tenth Annual General Meeting (AGM) of the members of GSS Infotech Limited will be held on Friday, July 19th 2013 at 10.00 A.M at Ellaa Suites, Jasmine Banquet Hall, Hill Ridge Springs, 25 Kancha, Gachibowli, ISB Road, Hyderabad 500 032 to transact the following business:

Ordinary Business:

- 1. To consider and adopt the audited Balance Sheet as at 31st March 2013, the Statement of Profit and Loss Account for the year ended on that date together with the reports of the Board of Directors and Auditors thereon.
- 2. To appoint a Director in the place of Mr. Keerthy Jaya Tilak, who retires by rotation, and being eligible, offers himself for Re-appointment.
- **3.** To appoint a Director in the place of Mr. Mark Silgardo, who retires by rotation, and being eligible, offers himself for Re-appointment
- **4.** To appoint Auditors and to fix their remuneration and in this regard to consider and if thought fit, to pass, with or without modification(s), the following resolution as an Ordinary Resolution:

"RESOLVED THAT M/s.Sarath & Associates, Chartered Accountants (Registration No. 005120S), be and are hereby appointed as Auditors of the Company, to hold office from the conclusion of this Annual General Meeting until the conclusion of the next Annual General Meeting of the Company on such remuneration as shall be fixed by the Board of Directors."

Special Business

5. APPOINTMENT OF MR.JAVED FAIZULLAH TAPIA AS A DIRECTOR LIABLE TO RETIRE BY ROTATION.

To consider and if thought fit, to pass, with or without any modification(s), if any, the following Resolution as an Ordinary Resolution:

"RESOLVED THAT Mr.Javed Faizullah Tapia be and is hereby appointed as a Director of the company, liable to retire by rotation

6. APPOINTMENT OF MR. FAROKH KEKHUSHROO BANATWALLA AS A DIRECTOR LIABLE TO RETIRE BY ROTATION.

To consider and if thought fit, to pass, with or without any modification(s), if any, the following Resolution as an Ordinary Resolution:

"RESOLVED THAT Mr. Farokh Kekhushroo Banatwalla be and is hereby appointed as a Director of the company, liable to retire by rotation.

7. APPROVAL FOR ISSUANCE OF RESTRICTED EMPLOYEE STOCK OPTION PLAN – 2013

To consider and if thought fit, to pass, with or without any modification(s), if any, the following Resolution as a Special Resolution:

"RESOLVED THAT pursuant to Section 81(1A) and all other applicable provisions, if any, of the Companies Act, 1956(including any modification or re-enactment thereof for the time being in force, and in accordance with the provisions of the Memorandum of Articles of Association of the Company, the listing agreements with the Stock Exchanges and the Securities and Exchange Board of India (Employee Stock Option Scheme and Employee Stock Purchase Scheme) Guidelines, 1999, and other rules and regulations, prescribed by the Securities and Exchange Board of India ("SEBI") or



any other relevant authority, from time to time, to the extent applicable and subject to any approvals, consents, permissions and sanctions of any authorities as may be required, and subject to any such conditions or modifications as may be prescribed or imposed by such authorities while granting such approvals, consents, permissions and sanctions, and which may be agreed to and accepted by the Board of Directors of the Company (hereinafter referred to as "the Board", which term shall be deemed to include any Committee constituted/to be constituted by the Board to exercise its powers including the powers conferred by this Resolution), consent of the Company be and is hereby accorded to the Board to introduce and implement the Employee Stock Options Scheme (ESOS) as detailed in explanatory statement to this notice and to create, grant, offer issue and allot, to directly or through allotment to the trust created/to be created for this purpose, or to utilize the shares held by the Trust created for this purpose, for the benefit of such person(s) who are in the permanent employment of the Company and the "Directors (including whole-time Directors) of the Company (hereinafter collectively referred to as the "Employees") equity shares of the company and/or options giving right to purchase such number of equity shares of the company, at such price, in such manner, during such period in one or more tranches and on such terms and conditions as the Board may decide upto a limit not exceeding 20,00,000 equity shares of Rs.10/- each.

RESOLVED FURTHER THAT the maximum number of Securities issued/granted in terms of this resolution, to any single Employee (including any Director) during any one year shall be less than one percent of the issued and paid-up equity shares of the company.

RESOLVED FURTHER THAT the Board be and is hereby authorised to formulate, evolve, decide upon and bring into effect the ESOS on such terms and conditions as contained in the Explanatory Statement to this Item in the Notice and to make any modification(s), changes, variation(s), alteration(s) or revision(s) in the terms and conditions of the ESOS from time to time including but not limited to, amendment(s) or revision(s) in the terms and conditions of the ESOS from time to time including but not limited to amendment(s) with respect to vesting period and schedule, number of options, exercise price, exercise period, eligibility criteria or to suspend, withdraw, terminate or revise the ESOS.

RESOLVED FURTHER THAT the shares may be allotted in accordance with the ESOS either directly and/or through an existing trust or a trust which may be set up and/or in any other permissible manner and that the ESOS may also envisage for providing any financial assistance to the trust to enable the trust to acquire, purchase or subscribe the Securities of the Company as per the ESOS.

RESOLVED FURTHER THAT subject to the terms stated herein, the equity shares allotted pursuant to the aforesaid Resolution shall in all respects rank pari passu inter se with the then existing equity shares of the company.

RESOLVED FURTHER THAT for the purpose of giving effect to this resolution, the Board be and is hereby authorised on behalf of the Company to do all such acts, deeds, matters and things as it may, in its absolute discretion, deem necessary, expedient, proper or desirable and to settle all questions, difficulties or doubts that may arise in this regard at any stage including at the time of listing of Securities, without requiring the Board to secure any further consent or approval of the Members of the Company to the end and intent that they shall be deemed to have given their approval there to expressly by the authority of this resolution.

RESOLVED FURTHER THAT the Board be and is hereby authorised to delegate all or any powers conferred herein, to any committee of Directors with a power to further delegate to any executives/officers of the company to do all such acts, deed, matters and things as also to execute such documents, writings, etc. as may be necessary in this regard.

RESOLVED FURTHER THAT all the lapsed options will be added back to ESOS pool and the Board be and is hereby authorised to allot these lapsed options to the eligible employees as per the ESOS Scheme.

8. EXTENSION OF THE RESTRICED ESOS SCHEME 2013 TO THE SUBSIDIARY COMPANY EMPLOYEES

To consider and, if thought fit, to pass with or without modification(s), the following resolution as a Special Resolution:



"RESOLVED THAT in accordance with the provisions contained in the Articles of Association and Sections 81(1A) and all other applicable provisions of the Companies Act, 1956 ("the Act") and the provisions contained in the Securities and Exchange Board of India (Employee Stock Option Scheme and Employee Stock Purchase Scheme) Guidelines, 1999 ("the Guidelines") (including any statutory modification(s) or re-enactment of the Act or the Guidelines, for the time being in force) and subject to such other approvals, permissions and sanctions as may be necessary and subject to such conditions and modifications as may be prescribed or imposed while granting such approvals, permissions and sanctions which may be agreed to by the Board of Directors of the Company (hereinafter referred to as "the Board" which term shall be deemed to include any Committees thereof), consent of the members be and is hereby accorded to the Board to extend the benefits of Employees Stock Option Plan proposed in the Resolution under Item no.7 in this Notice to the eligible employees/ directors of the subsidiary companies, and/or to such other persons, as may from time to time be allowed under prevailing laws, rules and regulations, and/ or amendments thereto from time to time, on such terms and conditions as may be decided by the Board.

RESOLVED FURTHER THAT for the purpose of giving effect to any creation, offer, issue, allotment or listing of Securities, the Board be and is hereby authorized on behalf of the Company to evolve, decide upon and bring in to effect the Scheme and make any modifications, changes, variations, alterations or revisions in the said Scheme from time to time or to suspend, withdraw or revive the Scheme from time to time as may be specified by any statutory authority and to do all such acts, deeds, matters and things as it may in its absolute discretion deem fit or necessary or desirable for such purpose and with power on behalf of the Company to settle any questions, difficulties, or doubts that may arise in this regard without requiring the Board to secure any further consent or approval of the members of the Company".

RESOLVED FURTHER THAT the Board be and is hereby authorised to delegate all or any powers conferred herein, to any committee of Directors with a power to further delegate to any executives/officers of the company to do all such acts, deed, matters and things as also to execute such documents, writings, etc. as may be necessary in this regard

RESOLVED FURTHER THAT all the lapsed options will be added back to ESOS pool and the Board be and is hereby authorised to allot these lapsed options to the eligible employees as per the ESOS Scheme."

Sd/-

By Order of the Board of GSS Infotech Limited

Place: Hyderabad

R.S.Kalyan Bhaskar Date: 30th May, 2013 Company Secretary & Compliance Officer

Notes:-

- A MEMBER ENTITLED TO ATTEND AND VOTE AT THE MEETING, IS ENTITLED TO APPOINT A PROXY TO ATTEND AND VOTE 1. INSTEAD OF HIMSELF/HERSELF AND THE PROXY NEED NOT BE A MEMBER. PROXY IN ORDER TO BE EFFECTIVE MUST BE RECEIVE BY THE COMPANY NOT LESS THAN 48 HOURS BEFORE THE MEETING.
- 2. Corporate members intending to send their authorized representatives to attend the Meeting are requested to send a certified copy of the Board Resolution authorizing their representative to attend and vote on their behalf at the Meeting.
- 3. In terms of the Article 106 of the Articles of Association of the Company, and in accordance with Section 255 & 256 of the Companies Act, 1956, Mr. Keerthy Jaya Tilak and Mr.Mark Silgardo will retire by rotation at the Annual General Meeting of the company and being eligible, offer themselves for re-election. Additional information pursuant to Clause 49 of the Listing Agreement with Stock Exchanges of those directors retiring by rotation and seeking reappointment at Annual General Meeting is given in the notes to this notice.
- The Explanatory Statement pursuant to Section 173 (2) of the Companies Act, 1956 in respect of the special business is 4. annexed hereto.



- Members/proxies are requested to bring their copy of the Annual Report and duly filled in attendance slips to the meeting. The form of attendance slip is given at the end of this Annual Report.
- 6. Members who hold shares in dematerialized form are requested to write their DP ID and Client ID and those who hold shares in physical form are requested to write their folio number in the attendance slip for attending the Meeting.
- 7. In case of joint holders attending the Meeting, only such joint holder who is higher in the order of names will be entitled to vote.
- 8. All documents referred to in the Notice and accompanying explanatory statement are open for inspection at the Registered Office of the Company on all working days of the Company between 11:00 am to 1:00 pm up to the date of the Annual General Meeting and at the venue of the Meeting for the duration of the Meeting.
- 9. The members may inspect the register of directors' shareholding maintained under section 307 of the Companies Act, 1956 at the venue of the Tenth Annual General Meeting and at the registered office of the Company.
- 10. In respect of holding of shares in electronic form, members are requested to notify any change of address or bank account details to their respective Depository Participants. Members holding shares in electronic form may please note that their bank details as furnished to the respective Depositories will be printed on their Dividend Warrant as per the applicable regulations.
- 11. Members having share certificates in physical form are requested to update immediately bank details and change of address, if any, to the Company's Registrar and Share Transfer Agent enabling the Company to dispatch the dividend warrants at their correct address.
- 12. Members who still hold shares certificates in physical form are advised to dematerialize their shareholding to avail the benefits of dematerialization, which include easy liquidity, since trading is permitted in dematerialized form only, electronic transfer, saving in stamp duty and elimination of any possibility of documents and bad deliveries.
- 13. Members desirous of obtaining any clarification on queries concerning accounts and operations of the Company are requested to address their questions in writing to the Company Secretary, at least seven days before the date of the Tenth Annual General Meeting.
- 14. The register of members and the share transfer books will remain closed from Monday, 15th July, 2013 to Friday, 19th July 2013 (both days inclusive) for the purpose of Annual General Meeting

Explanatory Statement Pursuant to the provisions of Section 173(2) of the Companies Act, 1956

Item No 5 :

Mr.Javed Faizullah Tapia was co-opted as an Additional Director of the company with effect from 14th February, 2013, pursuant to section 260 of the Companies Act 1956, read with article 102 of the articles of association of the company. Mr.Javed holds office of a Director up to the date of commencement of forthcoming Annual General Meeting. The company has received a notice in writing from a member proposing the candidature of Mr.Javed for the office of a Director under the provisions of section 257 of the Companies Act 1956. None of the Directors of the company other than Mr.Javed is interested or concerned in the resolution.

Item No 6:

Mr. Farokh Kekhushroo Banatwalla was co-opted as an Additional Director of the company with effect from 30th May, 2013, pursuant to section 260 of the Companies Act 1956, read with article 102 of the articles of association of the company. Mr. Farokh holds office of a Director up to the date of commencement of forthcoming Annual General Meeting.



The company has received a notice in writing from a member proposing the candidature of Mr. Farokh for the office of a Director under the provisions of section 257 of the Companies Act 1956. None of the Directors of the company other than Mr. Farokh is interested or concerned in the resolution.

Item No.7 & 8:

To attract talented employees / Directors, it is necessary to provide incentive to the employees to remain with the company and to reward them with the opportunities to have a share in the success of the company. To achieve this objective, it is proposed to grant an option to the employees to subscribe to the shares of the company.

The SEBI Guidelines have provided a conductive environment for the implementation of an Employee Stock Option Scheme. The Company proposes to introduce the following Stock Option Scheme for the benefit of employees of the Company, its Directors, and such other persons / entities as may be prescribed by SEBI from time to time, and in accordance with the provisions of prevailing regulations.

Employee Stock Option Scheme

Under this scheme, employees will be granted an option to acquire a certain number of equity shares at a Price as mentioned hereinafter. The broad terms and conditions of the Scheme are as under:

The Company's Compensation Committee, which is a committee of the Board of Directors, and consisting of a majority of independent Directors, will be responsible for administration and superintendence of the ESOS. The Compensation Committee will formulate the detailed terms and conditions of the ESOS; Compensation Committee will specify, inter alia, the following.

- 1. Quantum of options to be granted under the Scheme per employee.
- 2. Conditions under which options vested in employees may lapse in case of termination of employment for misconduct.
- 3. Time period within which an employee may exercise vested options in the event of termination or resignation.
- 4. The exercise period within which the employee should exercise the options and that option would lapse on failure to exercise the options within the exercise period.
- 5. Rights of employees to exercise all the vested options at one time or at various points of time.
- 6. Procedure for making a fair and reasonable adjustment to the number of options and to the exercise period, in case of rights issues, bonus issues, other corporate actions, or otherwise.
- 7. Lock-in period for the shares issued pursuant to exercise of the options, if any.
- 8. Any other related or incidental matters.

The following is the explanatory statement, which sets out the various disclosures as required by clause 6 of the SEBI Guidelines.



The salient features of the Scheme are as under:

1. The total number of options to be granted:

The total number of options to be granted under this scheme cannot exceed 20,00,000 i.e.14 % of the issued equity share capital of the Company as on date or such additional quantity as may be required on account of Corporate Action. The options which lapse/expire or are forfeited will be available for grant to the eligible employees.

One option would be entitle the holders of the options a right to apply for one equity share of face value of Rs. 10/- each and / or equity linked instrument including any depository receipt entitling for one equity share of Rs. 10/- each of the company, as may be decided by the Board. The option shall not be pledged, hypothecated, mortgaged or otherwise alienated in any other manner. The Committee has power to choose the quantum of options for each of the plans.

2. Identification of classes of employees entitled to participate in the ESOS

Employees entitled to participate in the ESOS are:

- a. Persons as are in the permanent employment of the company in such grade and with such experience / association with the company, as may be decided by the board / committee.
- b. Directors (Including whole time Directors) of the company at any time.
- c. Such other persons, as may from time to time, be allowed under prevailing laws and regulations and as may be approved by the board for this purpose.

Above persons are referred herein collectively as the "Eligible Employees"

An employee who is a promoter or belongs to promoter group or a director who either by himself or through his relative or through any body corporate, directly or indirectly holds more than 10 percent of the outstanding equity shares of the company at the time of granting of option shall not be eligible to participate in ESOS.

3. Requirements of vesting, period of vesting and maximum period of vesting

There shall be a minimum period of one year between the grant of options and vesting of options. The Vesting of options may be spread over a period of seven years from the date of grant. The committee is empowered to implement and decide the vesting schedule to suit the needs of the organization.

The options may vest in tranches subject to the terms and conditions as may be stipulated by the Committee, which may include satisfactory performance of the Employee/Directors and their continued employment with the company, as the case may be, unless such employment is discontinued on account of death, permanent/total disability or on retirement.

If the employee/Director voluntarily terminates employment with the Company, the options to the extent not vested shall lapse/expire and be forfeited forthwith. However, this shall not be applicable to the employee/Director (including whole time Director) of the company who has resigned or who may resign from time to time to join in the subsidiary companies or as approved by the Committee.

4. Exercise price or pricing formula

The exercise price shall be Market Price less 10% discount, subject to a minimum price of par value.



5. Exercise period and the process of Exercise

The exercise period shall commence from the date of vesting, and will expire not later than seven years from the date of first vesting. The options will be exercisable by the Eligible Employees by a written application to the Committee to exercise the options, in such manner, and on execution of such documents, in such manner, as may be prescribed by the Compensation Committee from time to time. The options will lapse if not exercised within the specified exercise period.

6. Process for determining the eligibility of employees to ESOS

The process for determining the eligibility criteria for the eligible employees will be specified by the Compensation committee, and will be based on, such criteria such as length of service, grade, performance, technical knowledge, leadership qualities, merit, contribution and conduct, future potential., etc., and such other factors as may be appropriate as may be decided by the Compensation Committee, in its discretion, from time to time.

7. Maximum number of options to be issued per employee and in aggregate

The maximum number of options granted per an eligible employee will not exceed 1% of the Shares of the Company in any financial year and shall not be more than 5% in aggregate to a single employee.

8. Disclosure and Accounting Policy

The company shall comply with the disclosure and accounting policies prescribed by Securities and Exchange Board of India (SEBI) and any other appropriate authority, from time to time.

9. Method of Valuating the Options

The company will adopt the intrinsic value method to value the options granted under the Scheme.

10. Disclosure in Director's Report

The Company calculates the Employee Compensation cost using the intrinsic value of the Stock Options, the difference between the employee compensation cost so computed and the employee compensation cost that would have been recognized if it had used the fair value of the options and its impact on the profits and earnings per shares would be disclosed in the Directors' Report. The fair value method would be determined using the Black Scholes Model.

As the Scheme will entail further shares to be offered to persons other than existing shareholders of the company, consent of the members is sought pursuant to the provisions of Section 81(1A) and all other applicable provisions, if any, of the Act, and as per the requirement of SEBI Guidelines.

The Options to be granted under the Plan shall not be treated as an offer or an invitation made to public for subscription in the securities of the company.

The Directors other than i) Promoter Director and (ii) those directors if any, holding directly or indirectly more than 10% of the outstanding equity shares of the company, namely, Mr.Bhargav Marepally, Mr.Ramesh Yerramsetti, and Mr.Madhukar Sheth shall be deemed to be interested or concerned in passing of this resolution to the extent of benefit they may derive under the Scheme.

The Board accordingly recommends the resolution for approval of the members as a special resolution.

By Order of the Board of GSS Infotech Limited

Sd/-

R.S.Kalyan Bhaskar

Company Secretary & Compliance Officer



Details of the Directors seeking re-election / appointment at the ensuing AGM as per Clause "49 IV G" of the listing agreement Item no.2, 3, 5 & 6

Name of the Director	Mr.Keerthy Jaya Tilak	Mr.Mark Silgardo	Mr.Javed Faizullah Tapia	Mr.Farokh Kekhushroo Banatwalla
Brief resume and details of expertise in their functional areas	Mr.Keerthy Jaya Tilak isan IIM Graduate. He has 35 years of experience in marketing, developing marketing strategies, establishing systems and procedures & business promotion. He has worked with Escorts Ltd, LML Ltd, Essar Group and Nagarjuna group. He has been a part of many projects for SMEs for Project Funding, Product Launches & Mergers rehabilitation, New Product	Mr. Mark is a Senior Managing Partner at IIML and has over 28 years of experience across the financial Services Industry. Mark has held senior positions with Banque Nationale de Paris, ANZ Grindlays. He subsequently headed Kotak Mahindra Capital Company and as Director, Corporate Finance of ABN Amro and Price WaterhouseCoopers, he led M&A transactions with dealsizes ranging from\$25 million to \$500 Million. Mark holdsan MBA in International Finance from University of Rochester, New York. and a post graduate marketing degree in Marketing from IIM Ahmadabad	Mr.Javed, an entrepreneur, is a MBA from the Fuqua School of Business-Duke University, USA. He has over 18 years of experience in founding and steering a number of different ventures under the Clover Group of Companies, which has interests ranging from Information Technology to Real Estate Development,Infrastructure and Renewable Energy. Javed is also the founder of Duke University's Fuqua Alumni Club in India and serves on the interview panel for prospective applicants to Fuqua School of Business.	Banatwalla Mr.Farokh is holding L.L.B and CAIIB(I) from a premier institute and having 38 years of experience with Indian and foreign banks. He is an advisor for various business group engaged in Finance, Manufacturing and Real estate.



Name of the other companies in which the person also holds the directorship and the membership of committees of the Board	a) Jaytee Management Consultants Pvt. Ltd	a) The mobile store services private Itd b) Quickjet Cargo Airlines Pvt Itd c) IIML Asset advisors Pvt Itd d) Karuturi Global Limited e) SFO Technologies Private Limited f) Jyothi Fabricare services limited g) Network Systems and Technologies Pvt Ltd Nest Hi-Tech Park Pvt Ltd	a) Bevery Hills Realty Private Limited b) Bayside properties Pvt Itd c) Clover estates Pvt Itd d) Clover Holdings and trading pvt Itd e) Clover housing development pvt Itd f) Clover infotech pvt Itd g) Clover livestock pvt Itd h) Clover realty and infrastructure pvt Itd i) Clover solar pvt Itd j) Clover technologies pvt Itd k) Clover transaction systems pvt Itd l) Cordial agro farms pvt Itd m) Corniche farms pvt Itd n) Corniche realty pvt Itd o) Delta magnets Itd p) Deluxe developers pvt Itd q) Hexagon renewabale energy resources pvt Itd r) Intertrade mercantile co.pvt Itd s) Logical properties pvt Itd t) MMG india pvt Itd u) Sanguine fresh farms pvt Itd v) Sienna renewable	a) Josts Engineering Company Ltd b) Oil filed instrumentation (I) Pvt ltd c) Simmonds Marshall Ltd d) Clover Infotech Pvt Ltd e) Gramos Chemicals India Pvt Ltd f)Sameera Developers Pvt Ltd g) Clover Realty & Infrastructure Pvt Ltd h) Bullows India Pvt Ltd i) Bullows Paint equipments pvt ltd j) worth while properties pvt ltd k) Uni-Abex Alloy Products Ltd
			pvt ltd	
Shareholding in the company	NIL	NIL	450916	NIL



DIRECTOR'S REPORT

Dear Members,

We are delighted to present the report on our business and operations for the financial year ended March 31, 2013

I. FINANCIAL RESULTS

The Company's financial results (consolidated & standalone) for the year ended 31st March 2013 is provided in the Annual Report.

Consolidated Revenues of the Company for the year ended 31.03.2013 is R294.30 Crores and standalone revenues of the company is R39.88 Crores.

The Consolidated Profit After Tax of the company for the year ended 31.03.2013 is R(5.94) Crores and Standalone Profit After Tax is R(4.94)Crores.

		ech Limited lalone)	GSS Infotech Limited and its subsidiaries (consolidated)	
Particulars	Year ended (Rs.in Crores)		Year ended (Rs.in Crores)	
	31.03.2013	31.03.2012*	31.03.2013	31.03.2012*
Total Income	41.91	46.45	296.46	296.86
Gross Profit	13.18	6.84	31.77	31.19
Profit (+)/Loss (-) from OrdinaryActivities before tax	2.99	(6.42)	1.60	(9.30)
Net Profit (+)/ Loss (-) from OrdinaryActivities after tax	(4.94)	(15.49)	(5.94)	(50.98)
Paid-up equity share capital(Face Value. R10/- each)	14.13	14.13	14.13	14.13
Reserves and Surplus	270.04	274.99	293.66	285.25
Earnings Per Share	(3.49)	(10.96)	(4.20)	(36.06)

^{*}for the nine months ended 31st March 2012

II. DIVIDEND

The Directors did not recommend any dividend for the year ended 31st March 2013.



III. FIXED DEPOSITS

During the year under review, the Company has not accepted any deposit under Sections 58A and 58AA of the Companies Act, 1956 read with the Companies (acceptance of Deposits) Rules, 1975.

IV. DIRECTORS

Mr. Keerthy Jaya Tilak and Mr.Mark Silgardo, Directors of the Company, retire by rotation at the ensuing Annual General Meeting and being eligible, offer themselves for re-appointment.

During the financial year Mr.Javed Faizullah Tapia appointed as an Additional Director on the Board with effect from 14 February 2013 and holds office up to the commencement of forthcoming Annual General Meeting and in respect of whom the company has received a notice in writing from a member under section 257 of the Companies Act 1956 proposing his candidature to the office of the Director of the company be and is hereby appointed as a Director of the company who shall be liable as retire by rotation.

V. AUDITORS

M/s. Sarath & Associates, Chartered Accountants, Statutory Auditors of the Company have offered themselves for reappointment at the ensuing Annual General Meeting and to hold the office from the conclusion of ensuing Annual General Meeting till the conclusion of the next Annual General Meeting.

M/s Sarath & Associates have also expressed their willingness to act as Auditors of the company, if appointed, and have further confirmed that the said appointment would be in conformity with the provisions of section 224(1B) of the companies act, 1956.

VI. CONSERVATION OF ENERGY, RESEARCH AND DEVELOPMENT, TECHNOLOGY ABSORPTION, FOREIGN EXCHANGE EARNINGS AND OUTGO:

The particulars as prescribed under Section 217 (1) (e) of the Companies Act, 1956, read with the Companies (Disclosure of Particulars in the Report of the Board of Directors) Rules, 1988, are set out in the Annexure A to this Report.

VII. AUDIT COMMITTEE

The Company has an Audit Committee comprising of three Directors namely, Mr.P.V.R.K. Prasad, Non-Executive and Independent Director, Mr. Keerthy Jaya Tilak, Non-Executive and Independent Director and Mr. Bhargav Marepally, promoter, CEO & Managing Director

VIII. PARTICULARS OF EMPLOYEES:

As required under the provisions of section 217(2A) of the Companies Act, 1956, read with the Companies (Particulars of Employees) Rules, 1975, as amended, the names and other particulars of employees are set out hereunder. The Ministry of Corporate Affairs, has amended the Companies (Particulars of Employees) Rules, 1975 to the effect that particulars of employees of companies engaged in Information Technology sector posted and working outside India not being directors or their relatives, drawing more than Rs. 6 million per financial year or Rs. 500,000 per month, as the case may be, need not be included in the statement but, such particulars shall be furnished to the Registrar of Companies. Accordingly, the statement included in this report does not contain the particulars of employees who are posted and working outside India.



Sl.no	Name	Designation	Qualification	Age (years)	Previous employer	Designation at previous employment	Date of joining	Remuneration (INR)
1	Mr.Rajeev	Chief Sales	BE Computer	43	Gatner Inc	Offshore	11 th	14,25,328
	Banduni	Officer	Science		services	Business	February	
					Development		2013	

IX. CORPORATE GOVERNANCE:

The Company is committed to maintain the highest standards of Corporate Governance and adhere to the Corporate Governance requirements set out by SEBI. The Report on Corporate Governance as stipulated under Clause 49 of the Listing Agreement forms part of the Annual Report. The requisite Certificate from the Auditors of the Company confirming compliance with the conditions of Corporate Governance as stipulated under the aforesaid Clause 49, is set out as **Annexure B** and **Annexure C** to this Report

X. EMPLOYEES STOCK OPTION SCHEME (ESOS)

The Board proposed to introduce the new ESOS scheme 2013 in place of ESOS 2010 being non vesting of options by the eligible employees due to the share price fallen drastically during the financial year and all eligible employees surrendered their options.

Thus, the board decided to scrap the existing ESOS 2010 scheme.

XI. MANAGEMENT DISCUSSION AND ANALYSIS REPORT

A report on Management Discussion and Analysis is set out as Annexure D to this Report.

XII. CEO'S DECLARATION

Certificate from the 'Chief Executive Officer and Managing Director of the Company regarding the financial statements as per the Corporate Governance Norms is given as **Annexure E** to the report. Further, the declaration by the Managing Director of the Company declaring that all the members of the Board and Senior Management Personnel of the Company have affirmed compliance with the Code of Conduct of the Company is set out as **Annexure F** to the Report.

XIII. DIRECTORS' RESPONSIBILITY STATEMENT:

As required under Section 217 (2AA) of the Companies Act, 1956, the Directors, based on the representations received from the Operating Management, and after due enquiry, confirm:

- a. That in preparation of the annual accounts, the applicable accounting standards have been followed and there has been no material departure;
- b. That the selected accounting policies were applied consistently and the Directors made judgments and estimates that are reasonable and prudent so as to give a true and fair view of the state of affairs of the Company as at 31st March 2013 and of the profit of the Company for the year ended on that date;
- c. That proper and sufficient care has been taken for the maintenance of adequate accounting records in accordance with the provisions of the Companies Act, 1956 for safeguarding the assets of the Company and for preventing and detecting fraud and other irregularities; and
- d. That the annual accounts have been prepared on a going concern basis.



XIV. STATEMENT PURSUANT TO EXEMPTION UNDER SECTION 212(8) OF THE COMPANIES ACT 1956

As per the provisions of the companies act 1956 we are required to attach the Director's report, Balance Sheet and Profit and Loss account of our subsidiaries. The Ministry of Corporate Affairs, Government of India Vide its circular no. 2/2011 dated February 8, 2011 has provided an exemption to companies from complying with section 212, provided such companies publish the audited consolidated financial statements in the annual report. Accordingly the annual report 2012-13 does not contain the financial statements of our subsidiaries.

The audited annual accounts and related information of our subsidiaries, where applicable will be made available upon request. These documents will also be available for inspection during business hours at registered office of the company.

The same will also be published in our website. www.gssinfotech.com

XV. GREEN INITIATIVE

Place: Hyderabad

Date: 30th May 2013

During the financial year we started a sustainability initiative with the aim of being green and minimizing our impact on the environment.

XVI. ACKNOWLEDGEMENTS:

We thank our customers, vendors, investors and bankers for their continued support during the year. Our consistent growth was made possible by their hard work, solidarity, cooperation and support. We thank the governments of various countries where we have our operations. We also thank the Government of India, the Central and State Governments and their various agencies, particularly, the Ministry of Communication & Information Technology, FAPCCI, Software Technology Parks of India, Departments of Customs and Central Excise, MCA, SEBI, Stock Exchanges, Reserve Bank of India, and other Governmental Agencies for extending their support during the year and look forward to their continued support.

By Order of the Board of GSS Infotech Limited

Sd/- Sd/-

Mr. Bhargav Marepally Mr. Ramesh Yerramsetti

CEO & Managing Director Director



ANNEXURE A

Particulars as prescribed under section 217 (1) (e) of the Companies Act, 1956, read with the Companies (Disclosure of Particulars in the Report of the Board of Directors) Rules, 1988.

I. Details of Conservation of Energy:

Your Company's operations consume very low levels of energy. It is pleasure to announce that your Company's technology center has latest technology energy management system based on human occupancy. As the cost of energy consumed by the Company forms a very small portion of the total costs, the impact of changes in energy cost on total cost is insignificant.

II. Technology, absorption, adaptation and innovation

Your Company is a technology driven organization and understands the importance of acquisition of technical expertise from time to time. It has successfully built such expertise over a period of years and shall continue to with emerging technologies to be on a leading edge to offer its customers the state of art solutions.

Your Company 's quality systems are ISO 9001:2008 and ISO 27001: 2005 certified, which reflects a high degree of technology absorption, adoption and innovation across various operating layers within the company. During the year technology absorption activities have mainly centered on:

- Network Operations Center
- Disaster Recovery Center
- IT Infrastructure Management
- Offshore Development Center using BOT delivery model
- Software Testing Service using SaaS model

III. Foreign Exchange Earnings and Outgo:

a. Activities relating to Exports:

Place: Hyderabad

Date: 30th May 2013

The Company is in the business of software exports. All efforts of the Company are geared to increase the business of software exports in different products and markets.

b. Total Foreign Exchange Earnings used and earned:

Particulars	Current Year (2012-13) (R in Lakhs)	Previous Year (2011-12) (R in Lakhs)
Foreign Exchange expenditure	49.12	75.13
Foreign Exchange earned	3057.17	3221.87

By Order of the Board of GSS Infotech Limited

Sd/- Sd/-

Mr. Bhargav Marepally Mr. Ramesh Yerramsetti

CEO & Managing Director Director



ANNEXURE B

Report on Corporate Governance

1 (a) Company's Philosophy on Code of Governance

Good governance practices stem from the culture and mindset of the organization. Corporate Governance is a set of systems and practices to ensure that the affairs of the company are being managed in a way which ensures accountability, transparency, fairness in all its transactions and meets its stakeholders' aspirations.

The demands of corporate governance require professionals to raise their competency and capability levels to meet the expectations in managing the enterprise and its resources effectively with the highest standards of ethics. It has thus become crucial to foster and sustain a culture that integrates all components of good governance by carefully balancing the complex inter-relationship among the board of directors, audit committee, accounting and corporate secretarial team, auditors and senior management – the CEO and CFO.

The Company is committed to achieve and maintain the highest standards of Corporate Governance. The Company believes that all its actions must serve the underlying goal of enhancing shareholder value over a sustained period of time.

Over the years, governance processes and systems have been strengthened within the Company and corporate governance has been an integral part of the way business has been done

GSS Infotech Limited, looks upon good corporate governance practices as a key driver of sustainable corporate growth and long-term shareholder value creation. Good corporate governance is about enhancing value for all our stakeholders.

Following are the salient features of our Corporate Governance philosophy:

- 1. Provide complete transparency on our operations
- 2. Act in the spirit of law and not just the letter of law;
- 3. Do what is right and not what is convenient; and
- 4. Follow openness in our communication to all our stakeholders

2. Board of Directors:

2.1 Composition of Board:

The board of Directors of the Company "the Board" comprises of Eight Directors- one (1), Managing Director, seven (7) non executive Directors.



The current composition of Board of Directors of the Company is as follows:

Name of the Director	Nature of Directorship	Relationship with Other Directors	No. of Directorships in other Companies*	No.of committees of Public Companies in which he is Chairman/ Member
Mr.Bhargav Marepally	CEO & Managing Director, Promoter	None	3	Nil
Mr.Ramesh Yerramsetti	Non Executive Director, Promoter	None	3	Nil
Mr.P.V.R.K. Prasad	Chairman & Non Executive & Independent Director	None	1	1
Mr. Keerthy Jaya Tilak	Non Executive & Independent Director	None	1	Nil
Mr. Mark Silgardo	Non Executive & Non Independent Director	None	8	Nil
Mr. Madhukar Sheth	Non Executive & Non Independent Director	None	3	Nil
Mr.Javed Faizullah Tapia**	Additional, Non Executive Non Independent Director	&None	24	Nil
Mr. Farokh Kekhushroo Banatwalla ***	Additional, Non Executive & Independent Director	None	13	Nil

^{*} Includes listed, unlisted Public and Private Indian Companies

The requirement that a Director shall not be a member of more than ten committees and Chairman of more than five committees has been complied with while constituting the Committee of Directors

2.2 Board Meetings

Scheduling and selection of Agenda items for Board Meetings minimum of four Board Meetings are held in each year. The time gap between two consecutive meetings is not more than 4 months. Apart from the above, additional Board meetings are convened by giving appropriate notice to address the specific needs of the Company. In case of business exigencies or urgency of matters, resolutions are passed by circulation under section 289 of the Companies Act, 1956.

2.3. Role of Independent Directors:

The Independent Directors play an important role in deliberation at the Board and Committee meetings and bring to the Company their expertise in the fields of management, finance, law and public policy.

2.4. Information Supplied to the Board:

- a) Annual operating plans and budgets and any updates
- b) Quarterly, half yearly and annual results of the company

^{**} Joined on the board on 14th February 2013 as an Additional, Non Independent and Non executive Director

^{***} Joined on the board on 30th May 2013 as an Additional, Independent and Non executive Director



- c) Minutes of meetings of audit committee and other committees of the board
- d) Information on recruitment of senior officers just below the Board level
- e) Quarterly details of foreign exchange exposures and the steps taken by management to limit the risks of adverse exchange rate movement, if material
- f) Details of any joint venture or collaboration agreement.
- g) Transactions that involve substantial payment towards goodwill, brand equity or intellectual property.
- h) Non-compliance of any regulatory, statutory or listing requirements and shareholders service such as non-payment of dividend, delay in share transfer etc.
- i) Internal audit findings and external audit management reports (through the audit committee)
- j) Dividend declaration

2.5 Disclosure of shareholdings of Non Executive Directors as required under clause 49(IV) (E) (IV)

Name of the director	Shares held as on 31st March, 2013
Mr. P. V. R. K. Prasad	Nil
Mr. Keerthy Jaya Tilak	Nil
Mr. Mark Silgardo	Nil
Mr.Ramesh Yerramsetti	1105279
Mr.Madhukar Sheth	1550535
Mr.Javed Faizullah Tapia	450916

2.6 Appointment / Re-appointment of Directors:

The Directors whose appointment/re-appointment is proposed at the forthcoming Annual General Meeting are:

- I. **Mr. Keerthy Jaya Tilak:** Mr. Tilak, appointed as a Director on the Board on 21 July, 2006. Mr. Tilak will retire by rotation at the ensuing Annual General Meeting and being eligible offer himself for re-appointment. If re-appointed will be an Independent and Non Executive Director.
- II. **Mr. Mark Silgardo:** Mr. Mark, appointed as a Director on the Board on 13th May 2011 as a nominee of IL&FS Trust Company Limited. Mr. Mark will retire by rotation at the ensuing Annual General Meeting and being eligible offer himself for re-appointment. If re-appointed will be a non Independent and Non executive Director.
- III. **Mr.Javed Faizullah Tapia:** Mr.Javed was co-opted as an Additional Director of the company with effect from 14th February, 2013, Pursuant to section 260 of the Companies Act 1956. Mr.Javed holds office of a Director upto the date of commencement of forthcoming Annual General Meeting. The company has received a notice in writing from a member proposing the candidature of Mr.Javed for the office of a Director under the provisions of section 257 of the Companies Act 1956, if appointed will be a non executive and non independent Director.
- IV. **Mr. Farokh Kekhushroo Banatwalla:** Mr.Farokh was co-opted as an Additional Director of the company with effect from 30th May, 2013, Pursuant to section 260 of the Companies Act 1956. Mr.Farokh holds office of a Director upto the date of commencement of forthcoming Annual General Meeting. The company has received a notice in writing from a member proposing the candidature of Mr.Farokh for the office of a Director under the provisions of section 257 of the Companies Act 1956, if appointed will be an Independent and non executive Director.



2.7 Board meetings and the previous Annual General Meeting

During the financial year 5 board meetings were held on various occasions, 15th May 2012, 14th August 2012, 03rd September 2012, 14th November 2012, and 14th February 2013. The last AGM of the Company was held on 28th September, 2012. The details of attendance of Directors in Board Meetings and the last Annual General Meeting are as follows:

Name of the Director	No. of Board meetings attended	Attendance at the last AGM
Mr. Bhargav Marepally	5	present
Mr. Ramesh Yerramsetti	5	Present
Mr. P. V. R. K. Prasad	5	Present
Mr. Keerthy Jaya Tilak	5	Absent
Mr. Mark Silgardo	4	Absent
Mr.Madhukar Sheth	5	Absent
Mr.Javed Faizullah Tapia*	1	N.A

^{*}appointed on 14th February 2013

2.8 Code of Conduct

The code of conduct as adopted by the Board of Directors is applicable to all directors, senior management and employees in above officers' level. The prime purpose of the code is to create an environment wherein all the Board Members and Senior Management of the Company maintain ethical standards and to ensure compliance to the laid down ethical standards. The code is available on the Company's website: www.gssinfotech.com. A confirmation to that effect from the Chairman and Managing Director is given in Annexure G to the Directors' report.

2.9 Risk Management

The Board regularly discusses the significant business risks identified by the management and the mitigation process being taken up.

3 Audit Committee

3.1 Constitution of Audit Committee:

Audit Committee was constituted on July 22, 2006. Presently, the Audit Committee comprises of the three members, majority of them independent Directors. The Chairman of the Audit Committee, Mr.P.V.R.K. Prasad, a Retired I.A.S. officer, has many years of experience in general administration. The composition of the Audit Committee meets the requirements of Section 292A of the Companies Act, 1956 and revised clause 49 of the Listing agreement.

3.2 Composition of Audit Committee and attendance of members:

During the financial year 2012-13, the Audit Committee met five times on various occasions i.e. 15th May 2012, 14th August 2012, 03rd September 2012, 14th November 2012, and 14th February 2013. The composition of the Audit Committee and the number of meetings attended during the financial year 2012-13 were as follows:

Name of the member	Designation	Nature of Directorship	No. of meetingsattended
P. V. R. K. Prasad	Chairman	Non- Executive, Independent	5
Mr. Keerthy Jaya Tilak	Member	Non- Executive, Independent	5
Mr. Bhargav Marepally	Member	Executive, Promoter group	5



3.3 Attendance of the Chairman of the Audit Committee at the AGM:

Mr.PVRK Prasad, Chairman of audit committee attended the Annual General Meeting held on 28th September 2012 and redressed the Shareholder's queries.

3.4 Attendees:

The Audit Committee invites such of the executives, as it considers appropriate to be present at its meetings. The Statutory Auditors attends such meetings. The Statutory Auditors are also invited to these meetings. The Company Secretary acts as the Secretary of the Committee.

3.5 The Terms of Reference of the Audit Committee:

The terms of reference of the Audit Committee as defined by the Board are as under:

- A. Overview of the company's financial reporting process and the disclosure of its financial information to ensure
- B. Recommending the appointment and removal of the statutory auditors, fixation of audit fees and also approval or payment for any other services.
- C. Discussion with external auditors before the audit commences, of the nature and scope of audit as well as post audit discussion to ascertain any area of concern.
- D. Reviewing, with the management, the annual financial statements before submission to the board, focusing primarily on :
 - i) Matters required to be included in the Director's Responsibility statement to be incorporated in terms of Section 217 (2AA) of the Companies Act, 1956
 - ii) Any changes in accounting policies and practices
 - iii) Major accounting entries based on the exercise of judgment by management
 - iv) Significant adjustments arising out of audit;
 - v) Compliance with listing and other legal requirements relating to financial statements
 - vi) Disclosure of any related party transactions
 - vii) Qualifications in the draft audit report.
 - viii) Compliance with accounting standards;
 - ix) Management discussion and analysis of financial condition and result of operations
- E. Reviewing the Quarterly Financial Results before submitting the same to the Board's approval
- F. Reviewing, with the management, the performance of external and internal auditors and adequacy of the internal control systems.
- G. Reviewing the adequacy of internal audit function and frequency of internal audit.
- H. Reviewing the findings of any internal investigations by the internal auditors into matters where there is suspected fraud or irregularity or a failure of internal control systems of a material nature and reporting the matter to the board.
- I. Carrying out any other function as is mentioned in the terms of reference of the Audit Committee

3.6 Powers of the Audit Committee:

The following are the powers of the Audit Committee:

 Investigating any activity within its terms of reference as above, or in relation to the items specified in Section 292A of the Companies Act, 1956, or as may be referred to it by the Board, from time to time and for this purpose, it shall have full access to information contained in the records of the Company and external professional advice, if necessary



- ii. Seek information from any employee.
- iii. Obtain outside legal or other professional advice, if necessary.
- iv. Secure attendance of outsiders with relevant expertise, if it considers necessary.

4 Remuneration Committee

The broad terms of reference of the Remuneration Committee are as follows:-

- a) Recommend to the Board with respect to incentive and compensation plans.
- b) Recommend to the Board, remuneration including salary and perquisites to be paid to the Company's Senior Management team.
- c) Stock option details, if any

4.1 Constitution of Remuneration Committee:

The Remuneration Committee was constituted on July 22, 2006. The Remuneration Committee comprises of three members. All members are non executive Directors and Chairman of the Committee is an Independent Director.

4.2 Composition of Remuneration Committee and attendance of members:

One Remuneration Committee meeting held during the year under review Committee on 03rd September 2012. The Composition of the Remuneration Committee is given below:

Name of the member	Designation	Nature of Directorship
Mr. P. V. R. K. Prasad Mr. Ramesh Yerramsetti	Chairman Member	Non-Executive, Independent Non-Executive Director
Mr. Keerthy Jaya Tilak	Member	Non-Executive, Independent

4.3 The Terms of Reference of the Remuneration Committee:

The purposes for which the committee was constituted and the general business transacted by the committee was to decide and approve the terms and conditions for appointment of Executive Directors of the Company and other matters related thereto.

4.4 Remuneration Policy:

4.4.1 Management staff:

The Company's remuneration policy is driven by the success and performance of the individual employees. The Company follows a compensation policy of fixed pay, allowances & perquisites. Performance of the individuals is measured through the quarterly, half yearly and annual appraisal process.

4.4.2 Non-Executive Directors:

Except sitting fees paid within the limits of the Companies Act, 1956, in the normal course of attending the Board meetings, no other remuneration is paid to the Non- Executive Directors of the Company.

4.4.3 Executive Directors

The Company has one Executive Director namely Bhargav Marepally, Chief Executive Officer & Managing Director. During the financial year under review, there was no remuneration paid to Mr.Bhargav Marepally from the company based on his waiver letter to the company that he is willing to forgone his salary as per waiver letter and hence company did not pay any salary for the financial year 2012-13



Share Transfer and Shareholders' / Investors Grievance Committee

4.5 Constitution of the Committee:

The Share Transfer and Shareholders' / Investors Grievance Committee was constituted on July 22, 2006 and comprises of three members. The committee specifically looks into redressal of shareholders' grievances arising out of issues regarding share transfers, dividends, dematerialization and related matters.

4.6 Composition of the Committee and attendance of members:

Five meetings of the Share transfer and Shareholders/ Investors Grievance Committee were held on 15th May 2012, 14th August 2012, 03rd September 2012, 14th November 2012, and 14th February 2013. The composition of the Remuneration Committee and the attendance of members are given below

Name of the member	Designation	Nature of Directorship	No.of meetings attended
Mr. Keerthy Jaya Tilak	Chairman	Non-Executive, Independent	5
Mr. Ramesh Yerramsetti	Member	Non-Executive Director, Promoter	5
Mr. Bhargav Marepally	Member	Executive, Promoter	5

4.7 The Terms of Reference of the Committee:

- i. To reject the share applications as may be fit and proper
- ii. To allot the shares as may be fit and proper.
- iii. To affix common seal of the Company on the Share Certificates in presence of and under the signature of such directors as may be decided by the Committee from time to time in compliance with Companies (Issue of Share Certificate) Rules, 1960.
- iv. The share certificates should be duly stamped as per respective state stamp Act.
- v. To do all works relating to registration of transfer, transmission, consolidation, split and issue of duplicate shares of the Company and also authorized to do all necessary works relating to equity shares of the company subject to the provisions of the various enactments.
- vi. To do all necessary things as may be required from time to time under the Companies Act, 1956 and other related enactments.

4.8 Name of the Compliance Officer

During the year 2012-13, due to certain pre-occupations Mr.Someswara Rao, Company Secretary & Compliance Officer resigned from the company on 28th September 2012 and in his place the Board appointed Mr.R.S.Kalyan Bhaskar as Company Secretary & Compliance Officer to address the grievances/ complaints of the investors.

4.9 Status of Shareholders' complaints

Status of the investor complaints during the FY 2012-2013:

Investor Complaints pending	Received during	Resolved during	Pending/ unresolvedat
at the beginning of the year	the year	the year	at the end of the year
Nil	Nil	Nil	Nil



4.10 Share Transfers in Physical Mode

In order to expedite the process of share transfers, the Directors delegated the power to the Company's Registrar & Share Transfer Agent (The R&TA), Bigshare Services Private Limited. The R&TA transfers the shares received in the physical mode on a fortnightly basis.

5 General Body Meetings:

5.1 Annual General Meeting:

Location, time and date of holding of the last three Annual General Meetings (AGM) are given below:

Financial Year	Date	Time	Meeting location
2011-2012	28 th September 2012	10.30 A.M.	Ellaa Suites, Jasmine Banquet Hall, Hillridge springs, No.25, Kancha, Gachbowli, ISB Road, Hyderabad-500032
2010-2011	30th December 2011	10.30A.M.	Ellaa Suites, Jasmine Banquet Hall, Hillridge springs, No.25, Kancha, Gachbowli, ISB Road, Hyderabad-500032
2009-2010	27 th December 2010	10.30A.M.	Ellaa Suites, Jasmine Banquet Hall, Hill ridgesprings, No.25, Kancha, Gachbowli, ISB Road, Hyderabad-500032

5.2 The details of the shareholders meeting held during the last 1 year are as follows:

Date of the General Meeting	Type of Meeting	Purpose
Friday, 28 th September 2012	Annual General Meeting	a) To consider and adopt the audited balance sheet as at 31st March 2012, the statement of profit and loss account for the nine months and year ended on that date together with the reports of the Board of Directors and Auditors thereon.
		b) To appoint a director in the place of Mr.PVRK Prasad who retires by rotation, and being eligible offers himself for re-appointment
		c) To appoint auditors and to fix their remuneration
		d) Appointment of Mr.Madhukar Sheth as a director liable to retire by rotation.
		e) Modification of termsof grants under ESOS Scheme 2010-B
		f) Extension of ESOS scheme 2010 to the subsidiary company employees
		g) Raising of funds through Foreign Currency Convertible Bonds (FCCB)/American Depository receipts/ Global Depository Receipts/ Qualified Institutional Placements routes.
19 th December 2012	Extra-ordinary General Meeting passed through postal ballot	For issue of 28,00,000 convertible warrants to Non-Promoter group entities on preferential basis under section 81, 81(1A) of the Companies Act 1956.



- 5.3 The resolutions moved at the Shareholders meeting were passed on a show of hands by the shareholders present at the meeting and no resolution was put to vote by postal ballot.
- 5.4 No special resolution is proposed to be conducted through Postal Ballot in this AGM.
- 5.5 A procedure for postal ballot has been laid down internally by the Company6 Disclosures
- 6 **Disclosures**

6.1 Disclosure on materially significant related party transactions:

Please see Note on Accounts. These transactions do not have any potential conflict with the interest of the Company at large.

6.2 Details of non-compliance by the Company, penalties, strictures imposed on the Company by the Stock Exchange or SEBI or any Statutory Authorities on any matter related to capital markets during last three years.

None in last three years

6.3 Code of Conduct for Prevention of Insider Trading and Code of Corporate Disclosure Practice

Pursuant to the Securities and Exchange Board of India (Prohibition of Insider Trading) Regulations, 1992, as amended from time to time, the Company has formulated, adopted and implemented the Code of Prevention of Insider Trading and Code of Corporate Disclosure Practices.

6.4 Confirmation of compliance with the Mandatory/ Non-mandatory requirements

The Company has complied with all the mandatory requirements of the clause 49 of the listing agreement. The details of these compliances have been given in the relevant section of this report. The Company is moving towards the regime of adoption of all the non-mandatory requirements and has already complied with the some of the major points in those requirements.

6.5 Whistle blower policy:

The Company has adopted a whistle blower policy and has established the necessary mechanism in line with clause 49 of the listing agreement with the stock exchanges, for employees to report concerns about unethical behavior. No person has been denied access to the audit committee.

7 Means of Communication

- a) The main channel of communication to the shareholders is through the Annual Report which includes inter alia, the Directors' Report, The report on Corporate Governance and annual audited financial results.
- b) The website of the Company www.gssinfotech.com acts as the primary source of information regarding the operations of the company.
- c) The quarterly, half yearly and annual results of the Company are published in leading national and regional news papers which include Economic Times, Business Standard, Andhra Prabha and Surya (the regional newspaper as required under clause 41 of the listing agreement). The results are also displayed on the Company's website and also on the websites of stock exchanges.
- d) Management Discussion and Analysis forms part of this Annual Report.

We also send financial updates to all investors whose e-mail id's are made available to us



8. General Shareholder Information

8.1 Annual General Meeting

The AGM of the Company for the financial year 2012-13 is scheduled to be held on Friday, 19th July 2013 at 10:00 A.M Ellaa Suites, Jasmine Banquet Hall, Hill Ridge Springs, 25 Kancha, Gachibowli, ISB Road, Hyderabad 500 032. The notice convening the AGM is provided elsewhere in the Annual Report.

8.2 Financial Year

It is to be informed that, the financial year of the company is from 01st April 2012 to 31st March 2013 (both consolidated and standalone).

8.3 **Book Closure**

Register of Members and the Share Transfer Book of the Company will remain closed from Monday, July 15th 2013 to Friday, 19th July 2013 (Both days are inclusive)

8.4 Listing on Stock Exchanges & Stock Code

The Company is listed on the following Stock Exchanges

- * BSE Limited (BSE): Scrip ID: GSS; Scrip Code: 532951
- * National Stock Exchange of India Limited (NSE): Symbol: GSS

Listing fees has been paid to both the Exchanges for the FY 2012-13. The ISIN number of the equity shares of the Company is INE870H01011.

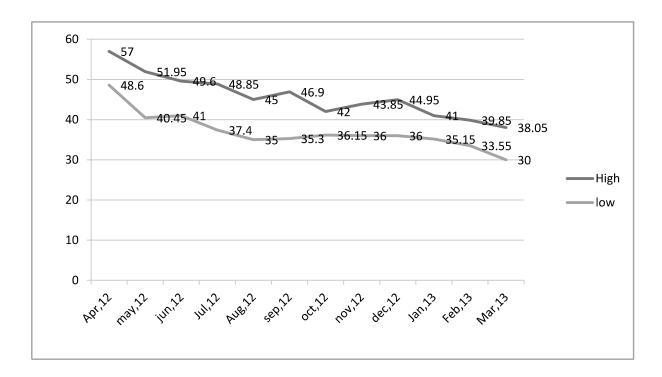
8.5 Market Price Data: High, Low during each month in last financial year

Share price Date (in Rs. Per share)

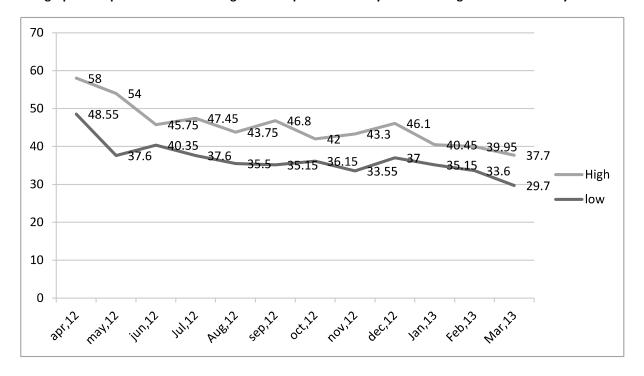
		NSE		BSE	
Month	Month		Low	High	Low
April	2012	57.00	48.60	58.00	48.55
May	2012	51.95	40.45	54.00	37.60
June	2012	49.60	41.00	45.75	40.35
July	2012	48.85	37.40	47.45	37.60
August	2012	45.00	35.00	43.75	35.50
September	2012	46.90	35.30	46.80	35.15
October	2012	42.00	36.15	42.00	36.15
November	2012	43.85	36.00	43.30	33.55
December	2012	44.95	36.00	46.10	37.00
January	2013	41.00	35.15	40.45	35.15
February	2013	39.85	33.55	39.95	33.60
March	2013	38.05	30.00	37.70	29.70



The graphical representation of the high and low price in National Stock Exchange for the financial year 2012 - 13

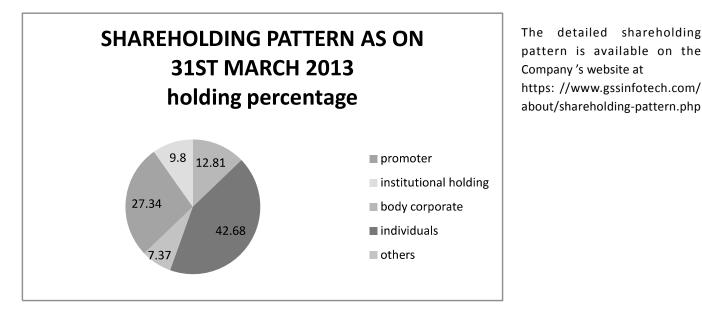


The graphical representation of the high and low price in Bombay Stock Exchange for the financial year 2012 - 13





8.6 Shareholding pattern as on March 31st, 2013



The detailed shareholding pattern is available on the Company 's website at https://www.gssinfotech.com/

Shareholding pattern as on March 31st, 2013

Category of shareholder	Number of shareholders	Total number Shares	Total shareholding as a % of total number of Shares		Shares pledged or other- wise encumbered	
			As a % of (A+B)	As a % of (A+B+C)	Number of shares	As a %
Shareholding of promoter a	nd promoter grou	ıp				
Indian	6	1810960	12.81	12.81	1411000	77.91
Foreign	0	0	0	0	0	0
Total Share holding of	6	1810960	12.81	12.81	1411000	77.91
Promoterand Promoter Group						
Public shareholding						
Institutions	7	6034091	42.68	42.68	0	0
Non-institutions						
Bodies Corporate	304	1041375	7.37	7.37	0	0
Individuals	10200	3864707	27.34	27.34	0	0
Any Other (specify)	88	1385710	9.80	9.80	0	0
Total Public Shareholding	10599	12325883	87.19	87.19	0	0
TOTAL	10605	14136843	100	100	0	0
Shares held by	0	0	0	0	0	0
Custodiansand against						
whichDepository Receipts						
havebeen issued						
GRAND TOTAL	10605	14136843	100	100	1411000	9.98



8.7 Distribution of shareholding as on 31st March, 2013

Range in Rs.	Total Holders	% of Total Holders	Total holding in Rs	% of Total Capital
Un to 5000	10170	05.0	6011300	4.25
Up to 5000	10179	95.9	6011280	4.25
5001 to 10000	204	1.92	1558600	1.10
10001 to 20000	93	0.88	1372390	0.97
20001 to 30000	33	0.31	830250	0.59
30001 to 40000	12	0.11	446290	0.32
40001 to 50000	14	0.13	624010	0.44
50001 to 100000	31	0.29	2252340	1.59
100001 and above	48	0.45	128273270	90.74
Total	10614		141368430	100

8.8 Registrar and Share Transfer Agents

Big Share Services Private Limited

E/2, Ansa Industrial Estate, Saki Vihar Road, Saki Naka, Andheri (E), Mumbai - 400 072, India Tel: +91 22 2847 3747;

Fax: +91 22 2847 5207

Website: https://www.bigshareonline.com; E-mail: bighshare@bom7.vsnl.net.in

8.9 Bankers to the Company

v Bank of India, Midcorp banking branch, Hyderabad

v Axis Bank Ltd, RP Road Branch, Rashtrapati Road, Secunderabad - 500 003

V ICICI Bank, Jublie hills Branch, Hyderabad

8.10 Share Transfer System

Shares lodged for physical transfer would be registered with in a period of 15 days as per service standard, if the documents are clear in all respects. In the case of shares held in dematerialized form the transfers are processed and approved in the electronic form by NSDL/ CDSL through their depository participants.

8.11 Dematerialization of shares and liquidity

The Company has entered into agreements with NSDL (National Securities Depository Limited) and CDSL (Central Depository Services Limited) to establish electronic connectivity. The details of dematerialization as on 31st March 2013 are as follows:

Mode	Records	% to holders	Shares	% to capital
NSDL	5997	56.50	12463559	88.16
CDSL	4613	43.50	1322803	9.36
Physical	4	0.00	350481	2.48
Total	10614	100	14136843	100.00

8.12 Outstanding GDRs/ ADRs/Warrants or any Convertible instruments, conversion date and likely impact on equity

During the year, the company issued 28,00,000 convertible warrants to non promoter group on a preferential basis at an exercise price of Rs.41.00/- per share (Rupees fourty one only) (including premium of Rs.31.00) aggregating to Rs. 11,48,00,000/- vide its board resolution dated 14^{th} November 2012 and shareholders approval through postal ballot declared on 19^{th} December 2012 and the said warrants to be converted within 18 (eighteen) months from its allotment date i.e. 24^{th} January 2013 .



8.13 Office Locations

The Company has development centers and branches, the details of which are as follows:

North America

Chicago, IL, USA North America HQ	Albany, NY, USA	Hartford, CT, USA
1699 Wall Street, Suite 201,	1762 Central Ave,	2842 Main Street,
Mt. Prospect, IL 60056, USA.	Albany, NY 12205, USA.	Glastonbury, CT, 06033, USA
Tel: +1 847-640-3700	Tel: +1 518-452-3700	Tel: +1 860-633-7174
Fax: +1 847-640-3701	Fax: +1 518-452-3939	Fax: +1 860-633-7162
e-mail: chicago@gssinfotech.com	e-mail: albany@gssinfotech.com	e-mail: glbury@gssinfotech.com
Minneapolis, MN, USA655 County	Dublin, CA, USA	North Brunswick, NJ, USA
Road E WestShoreview, MN	11875 Dublin Blvd, Suite #C-155	2550 US Highway No 1
55126Tel: +1 651-604-5770Fax: +1	Dublin, CA - 94568.	NJ-08902.
651-604-5775e-mail:	Tel: +1 925-803-1117/1118/1119	Tel: +1 888-248-5627
minneapolis@gssinfotech.com	Fax: +1 209-879-0162	Fax: +1 866-726-0520
	e-mail:california@gssinfotech.com	e-mail: northbrunswick@gssinfotech.com

India Hyderabad - Global HQ Cyber Pearl, Block - 2, Level – 5, Wing 05-01, HITEC City, Madhapur, Hyderabad - 500 081. AP. India. Tel: +91 40 44556600 Fax:+91 40 40028703 e-mail: india@gssinfotech.com	Singapore 3 Shenton Way, #03-09, Shenton House, Singapore 068805. Tel: +65 6227 8157 Fax: +65 6491 5300 e-mail: singapore@gssinfotech.com
United Arab Emirates P.O. Box 73030, Dubai Internet City, Dubai, UAE. Tel: +97 143 755 710 Fax:+97 143 672 786 e-mail: dubai@gssinfotech.com	Kingdom of Saudi ArabiaA1, Hafsia Building No.3, office no.14 extended dabbab street, Sulaimania, Riyadh, KSA. Ph: +9661 4164577 fax: +9661 4164576 email: saudi@gssinfotech.com

8.14 Address for correspondence

Place: Hyderabad

Date: 30th May 2013

Any queries relating to the financial statements and Investors' correspondence may be addressed to:

Mr.R.S.Kalyan Bhaskar, Company Secretary & Compliance Officer

9 The corporate identification number (CIN) allotted by the Registrar of Companies, Andhra Pradesh to the Company is L72200AP2003PLC041860.

By Order of the Board of GSS Infotech Limited

Sd/- Sd/-

Mr. Bhargav Marepally Mr.Ramesh Yerramsetti

CEO & Managing Director Director



ANNEXURE C Certificate on Corporate Governance

To The Members of GSS Infotech Limited

Level-5, Wing-5-01, Block -2, Cyber Pearl Hitech City Hyderabad- 500081

We have examined the compliance of conditions of Corporate Governance by GSS Infotech Limited, for the period ended on 31st March, 2013 as stipulated in Clause 49 of the Listing Agreement of the said Company with the Stock Exchanges.

The Compliance of conditions of Corporate Governance is the responsibility of the management. Our examination was limited to a review of procedures and implementation thereof, adopted by the Company for ensuring compliance of the conditions of Corporate Governance as stipulated in the said Clause. It is neither an audit nor an expression of opinion on the financial statements of the Company.

In our opinion and to the best of our information and according to the explanations given to us by the Directors and Management, the Company has complied with the conditions of Corporate Governance as stipulated in Clause 49 of the above mentioned Listing Agreement.

We further state that such compliance is neither an assurance as to the future viability of the Company nor the efficiency or effectiveness with which the Management has conducted the affairs of the Company.

Sd/-

A.SOMESWARA RAO M.NO.18979; C.P.NO.11366

PARTNER

A.SOMESWARA RAO & ASSOCIATES., COMPANY SECRETARIES

Place: Hyderabad Date: 30th May 2013



ANNEXURE-D

MANAGEMENT DISCUSSION AND ANALYSIS REPORT

outlook for IT Industry in 2013: New business models, emerging technologies drives growth

A recently conducted survey by CompTIA's did a comprehensive review on how the IT industry companies performed in 2012 and their growth plans in 2013. The report revealed some great insights on how the economy and other unknowns are impacting IT spending habits and which trends and technologies are key to understanding in order to stay competitive. Let's dive into some of the highlights.

Looking back

- An estimated 5 million workers were employed in the U.S. IT industry in 2012, with an additional 4.16 million IT workers in core positions across all US industries and government. Of those employees, 1.5 million work in IT services (computer system design and implementation, custom computer programming, computer training, etc.), 1.5 million in telecom services, 650,000+ in IT hardware manufacturing and the rest in software publishing and retail and wholesale distribution.
- F Key growth categories (on a percent change basis) for 2012 include tablets, smartphones, storage, software, managed IT services, and wireless data services.
- F According to the research consultancy IDC, the global information technology (IT) market reached \$3.6 trillion in 2012. The U.S. market accounts for approximately 26% of the total, representing more than \$950 billion in IT hardware, software, services and telecommunications.

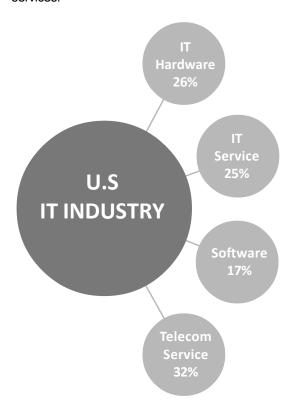
2013 industry trends

- For 2013, CompTIA projects a worldwide IT industry growth rate of 3.0%, with upside potential of 5.2%. The U.S. forecast trails slightly at 2.9% and 4.9%, respectively. IT industry executives are most bullish in the IT services and software segments.
- F Cloud, mobility, social and big data will continue to impact and shift the focus of the industry, and 2013 may be the year when embracing mobile devices, automation and cloud-based computing will finally pay off for businesses.
- F Information technology is more critical than ever to achieving business objectives, but many companies haven't realized this yet. As the report states, "IT must learn how to provide broad oversight for a company and proactively bring technology to bear on corporate objectives."
- F Cloud skills will continue to be in high demand (and short supply) as more companies look to build out private and public solutions.
- F The "big data" isn't going anywhere as companies adopt new tools to sort and store vast amounts of data.



Key Industry Segment: U.S. IT Market

The IT industry can be segmented into a number of primary categories. One natural dividing line breaks the industry into a grouping of hardware, software and IT services and then a grouping of telecommunication services. Along these lines, the global IT industry consists of a 56% allocation towards hardware, software and IT services and 44% towards telecom services.



IT Hardware

- Servers
- Personal computers
- Smartphones / Tablets

IT Services

- Planning and Implementation
- Support Services

Software

- Applications
- System Infrastructure Software



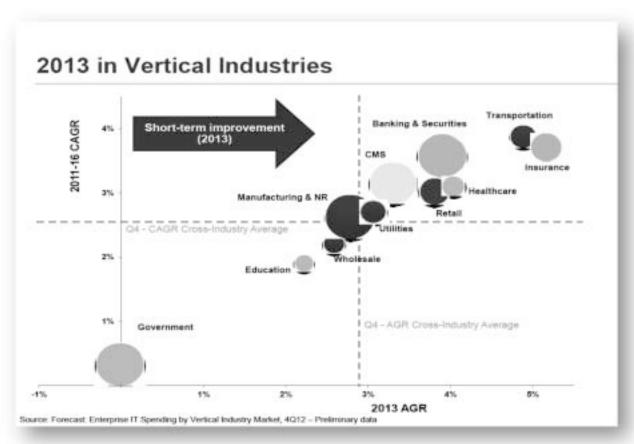
IT Spending

Gartner Says Worldwide IT spending is projected to total \$3.8 trillion in 2013, a 4.1 percent increase from 2012 spending of \$3.6 trillion, according to the latest forecast by Gartner, Inc. Currency effects are less pronounced this quarter with growth in constant dollars forecast at 4 percent for 2013.

Table 1. Worldwide IT Spending Forecast (Billions of U.S. Dollars)

	2012	2012	2013	2013	2014	2014
	Spendin g	Growth (%)	Spending	Growth (%)	Spending	Growth (%)
Devices	665	9.0	718	7.9	758	5.7
Data Center Systems	141	1.9	146	3.7	152	4.0
Enterprise Software	279	3.5	297	6.4	316	6.7
IT Services	878	1.5	918	4.5	963	4.9
Telecom Services	1,655	-0.4	1,688	2.0	1,728	2.4
Overall IT	3,618	2.1	3,766	4.1	3,917	4.0

2013 in Vertical Industries





Managed Services

Managed services will remain the "secret ingredient" to success as integration complexity proliferates. With more regulation, security considerations, and an increased diversification and federation of data, companies will begin to recognize that technology alone cannot solve the challenge of integrating disparate systems. Analyst firms such as Liaison predicts that we will see a renewed focus on blended solutions that combine technology, people, and processes particularly as it relates to the marriage of integration and data management. Companies will look to managed services experts to obtain the human touch they've been missing. The users' desire for lower cost, simplicity, and more assured security will drive this trend in the new year and solution providers should prepare to offer integration expertise to accommodate the demand.

Cloud Adoption

As companies continue to move to the cloud, they will seek complete data integration solutions instead of distinguishing between various silos of integration "features" that exist today such as; Application to Application (A2A), Business to Business (B2B), Managed File Transfer (MFT) and Business Process Management (BPM). This convergence in the integration market will have profound implications across IT organizations including internal Centers of Excellences, vendors, and overall sourcing/ deployment strategies for IT. This shift across the industry will ultimately lead to more comprehensive and "data aware" integration architectures within the next few years.

Gartner announced the **Amazon Web Services (AWS)** as the market share leader, and a thought leader in Cloud Infrastructure as a Service; it is extraordinarily innovative, exceptionally agile and very responsive to the market. It has the richest laaS product portfolio, and is constantly expanding its service offerings and reducing its prices."

Other companies mentioned include Bluelock, CSC, Fujitsu, GoGrid, Joyent, Rackspace, Savvis, SoftLayer, Terremark, & Tier 3.

IT Infrastructure & Operations (I&O)

The pressure on IT to take cost out of the business has never been more intense. The IT Infrastructure & Operations (I&O) budget is a significant part of the overall IT budget and hence under the spotlight to optimize costs to free up money for innovation. There will also be more reliance on IT to deliver business efficiency and effectiveness. Thus, I&O Leaders will have to cope with more demands of improved availability, consumerization of IT, deliver rapid change and lower costs, all at the same time in an increasingly complex world.

Remote Infrastructure Management (RIM) services

Like cloud computing, remote management of IT infrastructure is a growing trend with Indian companies. A cost effective and popular outsourcing option, remote infrastructure management (RIM) allows organizations to focus on core business functions.

RIM's attractiveness is evident from the huge market potential this Industry has come to have. As per a recent Report by NASSCOm-McKinsey, globally, the RIM industry is expected to achieve a penetration of 25 to 27 per cent by 2013, a US\$20 billion to US\$21 billion increase over the revenues of about US\$6 billion to US\$7 billion today. The Report goes on to state that with Global CIOs' continued comfort with India as "primary" offshore destination, the country will capture greater than 50 per cent of the world market i.e., US\$13 billion to US\$15 billion in revenue by 2013, which would create 325,000 to 375,000 jobs.



RIMS - Workload Automation

In today's age of cloud and IT-as-a-Service, the importance of Workload Automation (WLA) as the evolution of job scheduling, and its sister discipline IT Process Automation (ITPA), has grown tremendously. As a new chapter opens in enterprise IT, where business-unaware technology silos no longer count as a valid excuse for SLA violations, the WLA and ITPA is the glue that keeps business processes tightly integrated. Operating systems, middleware, databases, applications, and business services are simply technical necessities that must be orchestrated to support and streamline these business processes in the most efficient manner.

Gartner a leading research analyst firm identified the following vendors as leaders in workload automation: BMC, Cisco Systems, ORSYP and UC4.

Applications and Portals Development

In this ever-changing world of software development it's extremely important to keep up with current technologies, methodologies and trends. Agile increased its dominance as the software development methodology of choice with over one-half selecting its use as their preferred method, notably up from 42% in 2009. Iterative was the second most selected methodology with 13% giving it their top choice.

Portals

Portals are the access technology that harness the wealth of structured and raw information distributed across the Internet or buried in business applications, databases, data warehouses, e-mail, and other documents. Portal Development is a multi-dimensional operation that requires the finest blend of knowledge and expertise at many levels, to ensure an unparalleled result.

SharePoint

Microsoft SharePoint is a Web application platform developed by Microsoft. SharePoint can be used to provide intranet portals, document & file management, collaboration, social networks, extranets, websites, enterprise search, and business intelligence. It also has system integration, process integration, and workflow automation capabilities. The Gartner Group put SharePoint in the "leaders" quadrant in three of its Magic Quadrants (for search, portals, and enterprise content management). SharePoint is used by 78% of Fortune 500 companies.

Mobility

Today, the speed at which people access internet on mobile is high. And, is increasing exponentially. Gartner, an industry-leading research firm, predicts that this year (2013) more people will access the mobile web than the desktop web. This enormous mobile usage is placing demands on enterprises to exist on platforms their consumer's prefer.

Businesses often use these mobility services: Mobile consulting, Application Development: (Mobile websites, third-party web services (SMS/MMS) integration), Maintenance and Support (Porting, testing, bug-fixes, enhancements) and seamlessly upgrade versions of existing apps;

Healthcare - RCM Tools

Choosing the right revenue cycle management (RCM) system can make or break a hospital or physician practice. The moment a patient makes a doctor's appointment or enters the hospital, the RCM system kicks in. What happens after that depends a lot on whether there is an effective and transparent marriage between claims data, clinical data and IT.



The market for revenue cycle management (RCM) consulting and outsourcing is growing, a new KLAS Research report says. Increasing pressures on hospitals to cut costs, as well as the diversion of hospital resources to Meaningful Use and ICD-10, are among the factors driving the trend, noted the Orem, Utah-based research firm.

"What we're seeing in some instances are folks choosing to use outside resources so they can have some more focus on Meaningful Use," said Mike Smith, VP of financial and services research for KLAS, in an interview with InformationWeek Healthcare. In addition, he noted, many healthcare systems are replacing their electronic health record systems to meet Meaningful Use objectives. As they do that, some organizations are purchasing financial systems from the same source so they can deal with a single vendor for everything. While they undergo the transition to the new system, he said, they might bring in an outside RCM vendor to deal with "legacy stuff," such as collecting old receivables.

Organizations have three options if they need help with RCM operations, he pointed out:

- They can continue to do RCM themselves and bring in a consulting firm such as Deloitte Consulting, Huron Consulting or PWC to help them redesign their processes to increase efficiency and collections. KLAS calls this revenue cycle transformation (RCT).
- They can outsource certain operations, such as "low-dollar self-pay collection work," to outside firms. These are known as extended business outsourcing services (EBOS).
- They can outsource their entire revenue cycle department to revenue cycling outsourcing (RCO) companies. Relatively few organizations are doing this, Smith says, but some are quite large.

GSS OVERVIEW

GSS Infotech is one of the fastest growing managed IT Services companies, headquartered in Hyderabad, India. Founded in 1999, GSS Infotech operates worldwide through its offices in India, the Middle East and the United State of America.

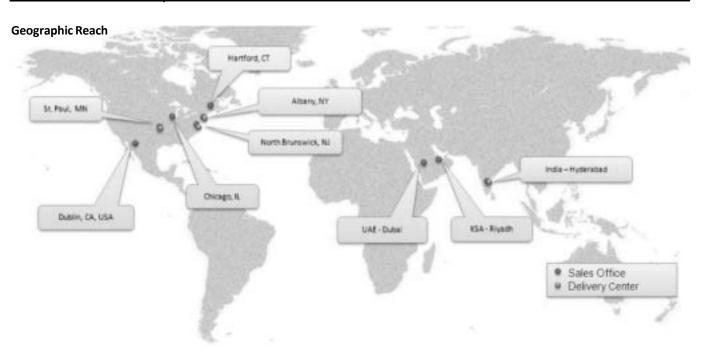
A pioneer in managed IT Services, GSS Infotech offers Infrastructure and Application management services and solutions to customers across the globe. Over the years, GSS Infotech has established itself as a premium provider of IT service and solutions. With over 50 "Fortune 100" customers and works with over 100 "Fortune 1000" organizations covering Telecom, Banking and Financial Services, Insurance, HealthCare and Retail industry segments.

As part of an expansion program which took place from 2004 through 2010 GSS Infotech grew rapidly, acquiring a number of companies in North America that offered complimentary technology competencies to further increase the range of services and therefore value GSS provide to our customers in the continental United States.

GSS Key Differentiators	
Low Cost Of Ownership	Custom solutions delivered with higher scalability through a flexible framework.
	Leads to 15-30 % reduction in TCO
Global Delivery Center	Ability to serve any geographical location
	Leveraging various time zones to deploy remotely and achieve higher run rates during migrations.
Robust Framework and Processes	Proven processes and frameworks to optimize the migration lifecycle
Strategic Partnership	Strategic Partnerships with Tier 1 vendors provides agnostic solutionsPiloted onshore then executed offshore, ensuring minimal end user risk



Credentials	Significant experience in Designing &Architecting, Developing, Deploying and Supporting technology platforms and environments.
	Practice teams in Microsoft, Oracle, Java/J2EE, Open Source technology streams.
	Strong experience in database platforms like MS SQL, MySQL, Oracle & Sybase
	Rich expertise in creating extended quality and testing environments for the clients.
	Considerable experience in making the CoE for the client environments.
	Significant experience in application development and operational support of large clients across the globe in addition to experience in various technology areas
Resources	Large pool of resources skilled and certified in niche technologies at all levels
Process	Proven methodologies which are refined on a continuous basis, working on some challenging engagements for clients across the world
	SEI CMMI level 5 certified organization with mature frameworks to ensure security, quality, and continuous service delivery improvement
Tools and Techniques	Developed and adopted technology frameworks that exceed industry standards and tools that support the rapid application development and support environments
	Proven methodologies matured through prior engagementsBest practices and learning from prior engagements
Pricing	Flexible Pricing Models Higher Offshore Leverage





Infrastructure Management

GSS Infotech Infrastructure Management Services provide clients with a flexible, yet affordable suite of services that provide more efficient infrastructure management at much lower TCO than traditional models of IT delivery.

Strength and Depth

Our services range from complete environment management, to monitoring and maintenance of specific elements of the infrastructure including: distributed servers, network and security devices, desktop, and helpdesk.

Innovation

We leverage our expertise in new-generation cloud based transformation models to optimize your IT roadmap and provide you with innovative methods of IT services delivery. GSS Infotech's transformation labs enable technologies such as Virtualization and the Cloud to optimize IT Infrastructure, and in parallel lower investment, improve performance, and increase reliability.

Blended Delivery

With blended onsite/offsite service delivery models, advanced toolset, ISO frameworks, and ITIL consulting group, GSS Infotech enables organizations to improve the quality and stability of IT operations. By outsourcing the management, ongoing support and maintenance of business critical infrastructure we help our clients focus their resources on driving mission critical projects.

Monitoring and Management

- E Using our in-house developed integrated dashboards and toolsets we monitor defined parameters within a client environment.
- E High automation ensures real time alerts guaranteeing immediate attention.
- E Fully integrated with the GSS Infotech ticketing system, our monitoring systems issue automatic notifications based on predetermined hierarchies.

Network and Security Services

- E GSS Infotech Network and Security Services converge to provide a total defense against security threats. Companies need their entire network infrastructure to work together to ensure access to information assets, systems and resources, but also to protect them against security vulnerabilities, risks and threats.
- E GSS Infotech ensures protection against data disruption, intrusions, confidentiality exposures, and other vulnerabilities through restricted identity and access management, firewall and security alert systems, and penetration testing and compliance services.
- E GSS Infotech adopts "best practice" standards with cutting edge security innovation, access management, vulnerability assessments and intrusion detection to provide integrated network management and security services for WAN, LAN and datacenter. We take care of the security so you know your network is safe.

Networking Services

- E Managed LAN and WAN
- E Network Design and Architecture
- E Network Monitoring and Security

Security Services

- E Firewall & Security Alert Services
- E Identity and Access Management (IAM)
- E Intrusion Detection/Prevention
- E Vulnerability/Penetration Testing
- E Audit and Compliance Services
- E VPN Services IPSec and SSL



Service Desk

Service Desk provides your users with a single point of contact for all IT related questions, incidents and requests. We develop a holistic and innovative plan to realign how your users contact the Service Desk and take full advantage of self-service features. This not only assures business continuity and higher workforce mobility, but also reduces cost.

Service Desk acts as the nodal point between service providers and end users. The users are proactively informed of all relevant service actions that will affect them. Our proactive and integrated workbench delivers high quality service desk support 24x7 with rapid performance management and incident reporting.

Infrastructure Solutions

Our complete range of infrastructure services can help you build and manage highly available, reliable IT infrastructures capable of meeting the dynamic needs of your business.

Virtualization Service

Virtualization helps you improve the efficiency, agility and availability of IT resources and applications. We help you optimize your IT resources through a virtualized IT infrastructure that drives down hardware, power, and cooling and management costs.

Whether you are just starting down the path of virtualization, or aspire to increase your virtualization ratio, GSS Infotech can help.

Building on a wide range of expert-level services including strategy and planning, migration, consolidation, implementation and ongoing support, GSS Infotech creates solutions that fit your business from the desktop to the datacenter.

- E Server Virtualization
- E Desktop Virtualization
- E Application Virtualization
- E Network Virtualization
- E Storage Virtualization
- E File Virtualization
- E Data Virtualization

Application Development and Maintenance Services

GSS Infotech utilizes its strong proficiency in technology, infrastructure management, and cloud enablement practices to deliver high-performance applications while lowering the costs of development and management. We offer 360 degree full service platform for development, maintenance, cloud enablement and testing. Our core competencies are Microsoft technologies, J2EE, Java, mainframes, databases, mobile and enterprise applications.

- E **Custom Application Development:** Proven track record in development of Web, desktop, kiosk and mobility applications, web services, and portals.
- E **Cloud Solutions**: Get the right strategy for cloud adoption through our visioning & assessment services, SaaS readiness assessment, platform deployment etc.
- Application Maintenance and Support: Rapid and reliable support services including service desk, incident management, bug fixes, performance monitoring and tuning, database support & maintenance, etc.
- E **Application Transformation**: Seamlessly upgrade versions of your existing apps and make them compatible with other platforms.
- E Testing Services: Functional / Regression Testing, Performance Testing, Security Testing, Test Automation etc.



Testing

GSS Infotech is a CMMi Level 5 company. Our Quality Management System (QMS) covers both the business and delivery process is certified to ISO 9001 QMS, ISO 27001 ISMS, and ISO 20000 ITSM standards.

The intrinsic behavior of any IT application is greatly influenced by the maturity of the testing and development protocol. The GSS Infotech Quality Management System (QMS) is available online 24x7 to all employees to support process compliance and predictable delivery to all customers. We leverage Six Sigma methodology for driving continuous improvements in processes and customer satisfaction.

Testing Business Solutions

E System Testing

E Regression Testing

E Database Testing

E SOA / Web Services / API Testing

E GUI and Usability Testing

E Compatibility Testing

Functional Testing

E Load, Stress, Volume, Scalability

E Security Testing

E Defect Analysis & Reporting

Test Automation

E Core Test Automation

E Automation Consultancy

Quality Assurance Services

E Process Performance Modeling

E Process Definition & Assessment

E Testing Center of Excellence

E Six Sigma

E Metrics Management

GSS Alliances:

GSS' well-integrated network of leading global technology partners contributes significantly to its IT Service and Solution offerings. The collaborative endeavors not only addresses key business and operational challenges, but also deliver high performance and assure global reach and end to end solution offerings for customers.














- Integrates best-in-class quality metrics, process improvement frameworks and systems
- Aligned with CMMI Level 5, ISO and Six Sigma
- Ground-up, enterprise-wide adoption
- Measurable business impact for customers







The Global Development Center (GDC) of GSS at Hyderabad, India, has matured processes, development methodologies and templates in place fostering Standardization across projects delivery. GSS developed a unique Quality Management System, called as QPLEDGE™ (Quality, Process and Learning EDGE framework), which is aligned with SEI CMMI-DEV v1.2, ISO 9001:2008, Information Security Management Systems (ISO 27001:2005) and IT Service Management (ISO 20000:2005). This QPLEDGE is the key enabler in delivering high quality outcomes at an agreed upon service levels. The word, QPLedge™ symbolizes our pledge to provide Quality Solutions and Services to the internal and external customers. GSS employees undergo mandatory training on this framework, which consists of the required processes and best practices for different SDLC methodologies such as Waterfall and Agile.

To foster continuous improvements culture across processes and projects, GSS has initiated Six Sigma program to enhance analytical skills of the resources and deliver sustainable business results to our customers. Six Sigma GB training and certification is enabling data-based approach with use of various analytical tools for effective decision making leading to process and service improvements. Competencies gained through process standardization and knowledge enhancements have resulted in 100% compliance to the defined processes which are helping us deliver predictable levels of Quality to our esteem customers.

Risks and Concerns

2012-13 risks

- a) A downturn in the economy of the United States as a part of the global economic recession;
- b) General economic conditions in India and the larger global markets;
- c) Changes in the demand for IT products and services, particularly in the banking and financial services sectors;
- d) Fluctuations in the rate of exchange of major foreign currencies;
- e) Increase in our debt component due to acquisitions and new business initiatives;
- f) Competition in India, the United States and other international markets from other IT product and service companies, which among other things affects the Company's ability to penetrate its target market segment;
- g) Increase in salaries and wages due to increases in operations after acquisitions;
- h) Increase in depreciation due to investment in new business;
- i) Changes in net working capital;
- j) Identification and integration of acquisition targets; and



- k) Management of differing regulations and taxation for our global operations.
- I) The aforesaid factors and a number of other future developments may affect the Company's results of operations, financial condition and cash flow in future periods. Further, the Company believes that other developments that may affect the Company's future results of operations, financial condition and cash flow may among other things include:
- Acceptance of the Company's service offerings in the domestic and international markets; m)
- Pricing pressures for the Company's IT services due to continued competition from other IT products, services n) and transaction services companies;
- Capital expenditure and related financings; o)
- The Company's ability to expand international operations; p)
- Gain or loss of significant customers; q)
- New strategic partnerships or mergers/acquisitions; and r)
- Obtaining funding for additional acquisition opportunities and their working capital requirements. s)
- t) Internal controls and adequacy
- Your company has a comprehensive information security policy covering multiple components, viz., logical u) security, physical security, organizational information assets and process security, thereby maximizing the benefits of Information Systems for data protection and customer privacy, while minimizing the risks of offshore software outsourcing.
- Your company confirms to Information Security Management System standards as per the ISO 27001:2005 v) with monthly Internal Quality Audits and Yearly External Certification /Surveillance Audits by TUV.
- Your company has network firewalls, anti-virus protection at various levels, encryption methodologies, w) authentication and access controls & Intrusion Detection Systems. Also we enforce strict compliance and disabled CD/DVD ROM, USB drives and all other removable storage devices on PCs as per the ISMS policies.
- x) Your company conducts employee background screening, information security education and regular training on IP protection to all its employees working on various projects.
- y) Your company has documented businesscontinuity and disaster recovery plans
- Your company has appointed an independent audit firm, M/s.Polamraju & Associates, Chartered z) Accountants, have conducted a quarterly internal audit and verify internal controls and its adequacy in the areas of operations, HR, Secretarial and Finance and Accounts. Their report is placed and discussed in the audit committee, and there are no adverse observations made by the firm post their review

Discussion on financial performance with respect to operational performance.

DISCUSSION ON RESULTS OF OPERATIONS (STANDALONE)

Operational Income

The operational income for the twelve months and year ended 31st March 2013 stood at R398.77 million as compared to R412.07 million in the year 2011-12. The decrease in revenues is not comparable as audited financials are for 12 months in comparison to 9 months in the previous year.

Total staff costs and other direct costs

The direct costs including staff costs in the year 2012-13 stood at R287.26 million as compared to R396.16 million in the year 2011-12.

Total expenditure

The operating, general and selling expenses in the year 2012-13 stood at R62.05 million as compared to R74.39 million in the year 2011-12.

Depreciation / Amortization

The depreciation / amortization in FY 2012-13 stood at Rs.13.36 million as compared to R49.98 million in the year 2011-12.



Financial Expenses

The financial expenses in 2012-13 of R26.47 million as compared to R8.28 millian on 2011-12. In the previous year the company utilised the credit facilities only for a period of four months.

Extraordinary items

The Company, despite its best efforts and initiating legal action , could not realize R7,79,50,000/- hence these amounts accordingly became unrealizable.

Profit before Tax

The Company's net Loss before tax for the period 2012-13 stood at R48.01 million as compared to net Loss before tax of R224.9 million in the year 2011-12.

Profit after Tax

The Company's net Loss after tax for the period 2012-13 stood at R49.37 million as compared to net loss after tax of R154.9 million in the year 2011-12.

Consolidated financial Performance

A summary of our past financial results based on our consolidated accounts is given below (R In Lakhs)

Particulars	For the year ended 31st	For the year ended (9
	March 2013	months) 31st March 2012
Income	R	R
Sales:		
a) Software Services	29429.75	29146.93
b) Other Income	215.97	538.60
Total	29645.72	29,685.53
Expenditure:		
a) Direct cost	12965.23	14741.56
b) Employee benefit expense	13503.61	11824.83
c) Other expenses	2344.51	2313.28
d) Financial costs	470.52	224.16
e) Depreciation and amortization expense	201.80	1511.47
f) Exceptional items	Nil	4823.89
Net Profit before tax and extraordinary items	160.05	(5753.66)
Tax expense	(25.34)	(655.79)
	779.50	Nil
Extraordinary item		
Net loss after Tax	594.11	5097.87

Material developments in Human Resources / Industrial Relations front, including number of people employed.

Employees As of 31/03/13 is 629 FTE's. as a result of additional focus and programs to improve the working environment employee satisfaction has increased from 3.6 to 4.1 on a scale of 1-5 compared to the same time period in 2013. Scores of note include: Work Relationships, Work Culture and Career Growth which received a score of 4+ in all cases.



Annexure E

CEO certification

I, Bhargav Marepally, CEO & Managing Director of GSS Infotech Limited, to the best of my knowledge and belief, certify that:

- a. I have reviewed financial statements and the cash flow statement for the year 2012-13 and that to the best of my knowledge and belief:
 - 1. These statements do not contain any materially untrue statement or omit any material fact or contain statements that might be misleading;
 - 2. These statements together present a true and fair view of the company's affairs and are in compliance with existing accounting standards, applicable laws and regulations.
- b. There are, to the best of my knowledge and belief, no transactions entered into by the company during the year which are fraudulent, illegal or violative of the company's code of conduct.
- c. I accept responsibility for establishing and maintaining internal controls for financial reporting and I have:
 - 1. Evaluated the effectiveness of internal control systems of the company pertaining to financial reporting
 - 2. Disclosed to the auditors and the Audit Committee, deficiencies in the design or operation of such internal controls, if any, of which they are aware and the steps they have taken or propose to take to rectify these deficiencies.
- d. I have indicated to the auditors and the Audit committee significant changes in internal control over financial reporting during the year;
- e. There are no significant changes in accounting policies during the year to be disclosed to the auditors and the audit committee
- f. There are no instances of significant fraud of which I have become aware and the involvement therein, if any, of the management or an employee having a significant role in the company's internal control system over financial reporting

For GSS Infotech Limited

Sd/-Bhargav Marepally CEO & Managing Director

Date: 30th May, 2013 Place: Hyderabad



Annexure F

CEO's Declaration

I, Bhargav Marepally, CEO & Managing Director of GSS Infotech Limited do hereby declare that pursuant to the provisions of the Corporate Governance as laid down by the Stock Exchanges in India, all the members of the Board and Senior Management of the Company have furnished their affirmation of compliance with the code of conduct of the Company for Board members and senior management for the financial year 2012-2013.

On behalf of the Board of Directors

Sd/-

Mr. Bhargav Marepally
Chief Executive Officer & Managing Director

Place:Hyderabad Date: 30th May, 2013



CONSOLIDATED REPORT



AUDIT REPORT

To
The Board of Directors,
GSS INFOTECH LIMITED
HYDERABAD

- 1. We have audited the attached Balance Sheet of M/s. GSS Infotech Limited ('the Company') and its subsidiaries which comprise the Balance Sheet as at March 31, 2013, and the Consolidated Statement of Profit and Loss and Consolidated Cash Flow Statements for the year ended on that date and a summary of Significant accounting policies and other explanatory information.
- 2. The Management is responsible for the preparation of these consolidated financial statements that give a true and fair view of the consolidated financial position, consolidated financial performance and consolidated cash flows of the Company in accordance with the Accounting Standards referred to in sub-section (3C) of section 211 of the Companies Act, 1956 ('the Act'). This responsibility includes the design, implementation and maintenance of internal control relevant to the preparation and presentation of the consolidated financial statements that give a true and fair view and are free from material misstatement, whether due to fraud or error.
- Our responsibility is to express an opinion on these consolidated financial statements based on our audit. We conducted our audit in accordance with the Standards on Auditing issued by the Institute of Chartered Accountants of India. Those standards require that we comply with ethical requirements and plan and perform the audit to obtain reasonable assurance about whether the consolidated financial statements are free from material misstatement. An audit involves performing procedures to obtain audit evidence about the amounts and disclosures in the consolidated financial statements. The procedures selected depend on the auditor's judgment, including the assessment of the risks of material misstatement of the consolidated financial statements, whether due to fraud or error. In making those risk assessments, the auditor considers internal control relevant to the Company's preparation and fair presentation of the consolidated financial statements in order to design audit procedures that are appropriate in the circumstances. An audit also includes evaluating the appropriateness of accounting policies used and the reasonableness of the accounting estimates made by the Management, as well as evaluating the overall presentation of the consolidated financial statements. We believe that the audit evidence we have obtained is sufficient and appropriate to provide a basis for our audit opinion
- our opinion and to the best of our information and according to the explanations given to us, the financial statements give the information required by the Companies Act,1956 in the manner so required and give a true and fair view in conformity with the accounting principles generally accepted in India:
- i. In the case of the Consolidated Balance Sheet, of the state of affairs of the Company as at 31st March, 2013; and
- ii. In the case of the Consolidated Statement of Profit and Loss of the year ended on that date;
- iii. In the case Consolidated Cash Flow Statement, of the cash flows for the year end on that date.

For SARATH & ASSOCIATES Chartered Accountants Firm Regn. No. 005120S

Sd/-S Srinivas Partner

Membership No. 202471.

Place: Hyderabad Date: 30.05.2013



GSS INFOTECH LIMITED AND ITS SUBSIDIARIES CONSOLIDATED BALANCE SHEET AS AT 31ST MARCH, 2013

Particulars	Note. No.	As at 31st March, 2013	As at 31st March, 2012
		₹	₹
I. EQUITY AND LIABILITIES			
(1) Shareholder's Funds			
(a) Share Capital	1	141,368,430	141,368,430
(b) Reserves and Surplus	2	2,936,605,229	2,852,515,683
(c) Money received against share warrants	3	57,400,000	-
(2) Share Application money pending allotment			
(3) Non-Current Liabilities			
(a) Long-Term Borrowings	5	1,318,425	2,052,946
(b) Deferred Tax Liabilities (Net)	4		
(c) Other Long Term Liabilities	7	-	-
(d) Long Term Provisions	8	-	-
(4) Current Liabilities			
(a) Short-Term Borrowings	5	245,162,716	284,265,509
(b) Trade Payables	6	135,461,157	563,436,745
(c) Other Current Liabilities	7	113,798,652	175,098,746
(d) Short-Term Provisions	8	93,019,237	39,402,049
Total Equity & Liabilities		3,724,133,846	4,058,140,108
II.ASSETS			
(1) Non-Current Assets			
(a) Fixed Assets	9		
(i) Gross Block		2,980,171,382	2,759,634,320
(ii)Depreciation		90,101,455	70,958,705
(iii) Net Block		2,890,069,927	2,688,675,615
(b) Non-current investments	10	-	-
(c) Deferred tax assets (net)	4	71,202,830	69,213,016
(d) Long term loans and advances	11	145,530,749	8,693,864
(e) Other non-current assets	12	81,260,706	80,860,934
(2) Current Assets			
(a) Current investments			
(b) Inventories			
(c) Trade receivables	13	369,419,391	793,706,450
(d) Cash and Bank balances	14	102,177,044	133,967,322
(e) Short-term loans and advances	11	54,141,638	283,022,907
(f) Other current assets	12	10,331,561	-, -,
Total Assets		3,724,133,846	4,058,140,108

Schedules referred to above and notes attached there to form an integral part of Balance Sheet This is the Balance Sheet referred to in our Report of even date.

Per Our Report of Even Date
For SARATH & ASSOCIATES

Sd/-

For and on behalf of the board Sd/-

Chartered Accountants

Mr.Bhargav Marepally

Mr.Ramesh Yerramsetti

Firm Regn No:005120S

CEO & Managing Director

Director

Sd/-

Sd/-

S. Srinivas Partner

R S Kalyan Bhaskar

Membership No: 202471

PartnerCompany Secretary

Hyderabad 30.05.2013



GSS INFOTECH LIMITED AND ITS SUBSIDIARIES STATEMENT OF PROFIT AND LOSS

CONSOLIDATED STATEMENT OF PROFIT AND LOSS FOR THE YEAR ENDED 31ST MARCH, 2013

	Particulars	Note	Year ended 31st March 2013	Year(9 Months) ended 31st March 2012
			₹	₹
I.	Revenue from operations	15	2,942,975,243	2,914,693,252
II.	Other Income	16	21,596,675	53,859,534
Ш	Total Revenue - (I+II)		2,964,571,918	2,968,552,786
IV	Expenses:			
	Direct cost	17	1,296,523,287	1,474,156,855
	Purchase of Stock-in-Trade			
	Changes in inventories of finished goods, work-in-progress and Stock-in-Trade			
	Employee benefit expense	18	1,350,361,051	1,182,483,779
	Other expenses	20	234,450,569	231,327,883
	Total Expenses		2,881,334,907	2,887,968,517
v	Earnings before Interest, Tax, Depreciation, Exceptional and			
	extraordinary items (EBITDA)	(III - IV)	83,237,011	80,584,269
	Financial costs	19	47,051,999	22,416,106
	Depreciation and amortization expense	9	20,180,283	151,147,139
VI	Profit before exceptional and extraordinary items and tax		16,004,729	(92,978,976)
VII	Exceptional Items		-	482,389,703
VIII	Profit before extraordinary items and tax	(VI - VII)	16,004,729	(575,368,679)
IX	Extraordinary Items		77,950,000	-
х	Profit before tax	(VIII-IX)	(61,945,271)	(575,368,679)
ΧI	Tax expense:	21		
	(1) Current tax		3,726,923	9,314,844
	(2) Deferred tax		(6,260,633)	(74,894,245)
	Total Tax Expense		(2,533,711)	(65,579,401)
ХII	Profit(Loss) from the perid from continuing operations	(X-XI)	(59,411,560)	(509,789,278)
XIII	Profit/(Loss) from discontinuing operations		-	-
XIV	Tax expense of discounting operations		-	-
xv	Profit/(Loss) from Discontinuing operations	(XIII + XIV)	-	-
χVI	Profit/(Loss) for the period	(XII + XV)	(59,411,560)	(509,789,278)
XVII	Earning per equity share:			
	(1) Basic		(4.20)	(36.06)
	(2) Diluted		(3.51)	(36.06)

Schedules referred to above and notes attached there to form an integral part of Profit & Loss Statement This is the Profit & Loss Statement referred to in our Report of even date.

For and on behalf of the board

Mr.Bhargav Marepally Mr.Ramesh Yerramsetti CEO & Managing Director Director

Per Our Report of Even Date For SARATH & ASSOCIATES **Chartered Accountants** Firm Regn No:005120S

Sd/-**S.Srinivas** Partner

Membership No: 202471

Hyderabad 30.05.2013 Sd/-R.S.Kalyan Bhaskar Company Secretary



GSS INFOTECH LTD CONSOLIDATED CASH FLOW STATEMENT FOR THE YEAR ENDED 31ST MARCH 2013 (Amounts in ₹)

Danticulare	24 84 42	(Amounts in ₹)
Particulars Cosh flow from apprehing activities	31-Mar-13	31-Mar-12
Cash flow from operating activities	(64.045.071)	(575.262.572)
Profit before tax from continuing operations	(61,945,271)	(575,368,679)
Profit before tax	(61,945,271)	(575,368,679)
Non-cash adjustment to reconcile profit before tax to net cash flows	20.100.000	454.4.7.400
Depreciation/amortization on continuing operation	20,180,283	151,147,139
Impairment/other write off on tangible/intangible assets pertaining to continuing operation		482,389,703
Provision for Bad Debts made / (written back)	18,254,281	27.451.605
Bad debts written off		27,151,695
Unrealized foreign exchange loss		
Interest expense	47,051,999	22,416,106
Interest income	(2,354,589)	(1,660,214)
Operating profit before working capital changes	21,186,703	106,075,750
Movements in working capital:	(407.075.500)	
Increase/(decrease) in trade payables	(427 <i>,</i> 975,588)	141,698,523
Increase / (decrease) in long-term provisions		
Increase / (decrease) in short-term provisions	72,862,116	21,395,617
increase/(decrease) in other current liabilities	(61,300,093)	(90,473,028)
Increase/ (decrease) in other long-term liabilities	406 000	(454.040.555)
Decrease/(increase) in trade receivables	406,032,778	(154,012,411)
Decrease / (increase) in long-term loans and advances	(136,836,885)	96,159,530
Decrease / (increase) in short-term loans and advances	228,881,269	(107,818,154)
Decrease/(increase) in other current assets	(10,331,561)	4 26 - 262
Decrease / (increase) in other non-current assets		1,215,263
Cash generated from operations	92,518,739	14,241,090
Direct taxes paid/ adjusted (net of refunds)	(19,100,803)	(354,065,992)
Net cash flow from/ (used in) operating activities (A)	73,417,935	(339,824,902)
Cash flows from investing activities	(222 222 5==)	(2.054.5.5)
Purchase of fixed assets, including intangible assets, CWIP and capital advances	(223,208,075)	(3,951,045)
Proceeds from sale of fixed assets	1,633,482	-
Proceeds of non-current investments		
Investments in Subidiaries of non-current investments		
Investments in bank deposits (having original maturity of more than		
Redemption/maturity of bank deposits (having original maturity of more than three months)		(252 470 74 4)
Purchase consideration Paid for Acquisition - Net	3 35 4 500	(252,178,714)
Interest received	2,354,589	1,660,214
Net cash flow from/(used in) investing activities (B)	(219,220,004)	(254,469,545)
Cash flows from financing activities		
Proceeds from issuance of share capital	57,400,000	
Proceeds from share application money	57,400,000	
Proceeds from issuance of preference share capital	83,213	(35,003,705)
Payment of share issue expenses Increase in Exchange translation RESERVE	83,213 144,405,415	(35,003,705)
	144,405,415	310,440,120
Proceeds from long-term borrowings	(734,521)	- 2,052,946
Repayment of long-term borrowings Proceeds from short-term borrowings	(/34,521)	2,052,946 228,365,509
=	(39,102,794)	(2,000,000)
Repayment of short-term borrowings		
Interest paid	(47,051,999)	(22,416,106)
Dividends paid on equity shares		(2,423)
Dividends paid on preference shares	(007 F34)	
Tax on equity dividend paid	(987,524)	
Tax on preference dividend paid	114,011,791	481,436,342
Net cash flow from/(used in) in financing activities (C)		
Net increase/(decrease) in cash and cash equivalents (A + B + C)	(31,790,278)	(112,858,105)
Effect of exchange differences on cash & cash equivalents held in foreign currency	133,967,322	246,825,427
Cash and cash equivalents at the beginning of the year		
Cash and cash equivalents at the end of the year	102,177,044	133,967,322
Components of cash and cash equivalents	0.406	64.404
Cash on hand	8,406	61,191
Cheques/ drafts on hand	84 304 450	102 105 227
With banks- on current account	84,204,159	102,196,227
on deposit account	17,526,889	***
unpaid dividend accounts*	437,590	436,990
unpaid matured deposits*		31,272,914
unpaid matured debentures*	400 477 555	422.05= 555
Total cash and cash equivalents (note 18)	102,177,044	133,967,322

Note:
1. Figures in bracket indicate cash out flow

2.The above cash flow statement has been prepared under indrect method as set out in Accounting Standard-3 notified under the Companies Act, 1956 as per Revised Schedule-VI format.

3. Previous year figures have been regrouped/ re-classified wherever necessary to confirm to current year classification

For and on behalf of the board

Per Our Report of Even Date For SARATH & ASSOCIATES Chartered Accountants Firm Regn No:005120S

Sd/-Mr.Bhargav Marepally CEO & Managing Director

Sd/-Mr.Ramesh Yerramsetti

Sd/-**S.Srinivas** Partner Membership No: 202471

Sd/-R.S.Kalyan Bhaskar Company Secretary

Hyderabad 30.05.2013



GSS INFOTECH LIMITED AND ITS SUBSIDIARIES

NOTES FORMING PART OF CONSOLIDATED BALANCE SHEET AS AT 31ST MARCH, 2013

PARTICULARS		31st March, 2013		31st March, 2012
Note No - 1: Share Capital		₹		₹
Authorised Share Capital:				
50,000,000 Equity shares of ₹10/- each.	-	500,000,000	_	500,000,000
Institute of Contract Contract Contract				
Issued, Subscribed and Paid up Share Capital: 1,41,36,843 (Previous Year 1,41,36,843) Equity Shares		141,368,430		141,368,430
of ₹10/- each fully paid up		141,308,430		141,300,430
/O. t. 6th h 70.00.000 f lb				
(Out of the above 79,90,000 fully paid up equity shares of ₹10/- each were issued as bonus shares by capitalisation of Retained Earnings and General Reserves)				
	-	141,368,430	_	141,368,430
Note No-2: Reserves and Surplus				
Securities Premium Account Balance as per the last financial statements		1,965,580,129		2,000,583,834
Add: Additions during the year		_,		-
Less: Amount utilised during the year	_		_	35,003,705
Closing balance	-	1,965,580,129	-	1,965,580,129
General Reserve				
Balance as per the last financial statements		23,918,390		23,918,390
Add: Transferred by appropriation from profits		83,213		_
Closing balance	-	24,001,603	<u>-</u>	23,918,390
Foreign exchange Translation Reserve		450,910,123		306,504,706
		430,510,123		300,304,700
Surplus/ (Deficit) in the Statement of Profit and Loss Account				
Balance as per last financial statements		556,512,458		2,735,361,391
Profit for the year		(59,411,560)		(509,789,278)
Less: Appropriations - Proposed Dividend				_
- Tax on Proposed Dividend		(987,524)		-
Transfer to General Reserve		(,,		-
Goodwill adjustment as a result of internal restructuring (Refer Note No- 2.9)	-		_	(1,669,059,655)
Closing Balance	-	496,113,374	_	556,512,458
Total	-	2,936,605,229	_	2,852,515,683
	· · · · · · · · · · · · · · · · · · ·		-	
No. 10. 2 Marries de la Contraction de la Contra		31-Mar-13		31-Mar-12
Note No- 3: Money received against share warrants Money received against share warrants		57,400,000		_
	·	57,400,000	<u>-</u>	-
			_	_
Note No- 4: Deferred Tax Liability/ (Asset) Net		(50.040.046)		5 604 330
Balance as per the last financial statements Add: Adjustments for the year		(69,213,016) (1,989,814)		5,681,229 (74,894,245)
Add. Adjustificities for the year	-	(71,202,830)	_	(69,213,016)
			_	
Note No- 5: Borrowings	Long 31-Mar-13	-term <u>31-Mar-12</u>	31-Mar-13	t-term <u>31-Mar-12</u>
Secured Loans	4 040 405	2.052.045	0.15.150.715	20125 500
Cash Credit from banks/ Institutions (Secured)	1,318,425	2,052,946	245,162,716	284,265,509
<u>-</u>	1,318,425	2,052,946	245,162,716	284,265,509
		31-Mar-13		31-Mar-12
Note No - 6: Trade Payables				
 Dues of Micro and Small Enterprises Others 		- 135,461,157		- 563,436,745
- Others	-	135,461,157	_	563,436,745
		24.8442	-	24.1442
Note No - 7: Other Current Liabilities		31-Mar-13		31-Mar-12
Other Current Liabilities		40,640,003		69,763,656
Salary Payable		11,982,715		501,252
Due to Directors		3,098,042		3,500,000
Unclaimed Dividend Acquisition Paymets due		437,590 57,640,303		436,990 100,896,848
Acquisition rayinets due	-	113,798,652	_	175,098,746
		· · · -	-	



GSS INFOTECH LIMITED

Note No- 9:FIXED ASSETS

(Amount in ₹)

		Gross Block Value	k Value			Accumulated Depreciation	Depreciation		Net Block Value	Value
S.No. Particulars	As at 01-04-12	Additions	Deductions	As at 31-03-13	As at 01-04-12	Additions	Deductions	As at 31-03-13	As at 31-03-13	As at 31-03-12
A. TANGIBLE ASSETS:										
1 Computer Equipment	53,777,415	3,221,208		56,998,624	36,960,960	7,615,509	•	44,576,469	12,422,155	16,816,456
2 Furniture And Fixtures	15,547,363	15,660	2,671,015	12,892,008	7,887,196	1,391,212	1,037,533	8,240,875	4,651,134	7,660,167
3 Vehicles	12,187,567	•	•	12,187,567	7,567,245	1,196,201	•	8,763,446	3,424,121	4,620,322
4 Plant and Machinery	11,267,799	102,248	•	11,370,047	4,693,825	967,579	•	5,661,404	5,708,643	6,573,974
Total (A)	92,780,145	3,339,116	2,671,015	93,448,246	57,109,226	11,170,501	1,037,533	67,242,194	26,206,052	35,670,919
B INTANGIBLE ASSETS:										
5 Goodwill	2,615,853,810	219,868,959	•	2,835,722,769	•	•	•		2,835,722,769	2,615,853,810
6 Software	9,145,030	•	•	9,145,030	7,548,244	638,714	•	8,186,958	958,072	1,596,786
7 Copyrights	41,855,336	•	•	41,855,336	6,301,235	8,371,067	•	14,672,302	27,183,034	35,554,101
Total (B)	2,666,854,176	219,868,959		2,886,723,135	13,849,479	9,009,782	•	22,859,260	2,863,863,874	2,653,004,697
GRAND TOTAL	2,759,634,321	223,208,075	2,671,015	2,980,171,381	70,958,705	20,180,283	1,037,533	90,101,455	2,890,069,926	2,688,675,616
Previous Year Total	5,341,338,867	3,951,045	2,585,655,592	2,759,634,320	588,359,664	151,147,139	668,548,098	70,958,705	2,688,675,615	4,752,979,203

* Deductions during the previous year includes the impairment of software



GSS INFOTECH LIMITED AND ITS SUBSIDIARIES

NOTES FORMING PART OF CONSOLIDATED BALANCE SHEET AS AT 31ST MARCH, 2013

PARTICULARS	31st Ma	ırch, 2013	31st N	March, 2012
Note No-8.Provisions:		₹		₹
	Long 31-Mar-13	term		ort-term
Provision for Employee Benefits	31-War-13	<u>31-Mar-12</u>	<u>31-Mar-13</u>	<u>31-Mar-12</u>
Provision for Retirement Benefits			2,328,269	2,803,526
Other Provisions				
Provision for Income Tax			(5,384,610)	13,860,317
Proposed Dividend Provision for Divdend Distribution Tax			-	-
Provision for Expenses			96,075,579	22,738,206
	-	-	93,019,237	39,402,049
Note No-9.Fixed Assets:				
Tangible		31-Mar-13		31-Mar-12
Taligible				
(i) Gross Block		144,448,612		92,780,144
(ii)Depreciation		90,101,455		57,109,227
(iii) Net Block		54,347,156		35,670,917
In Tangible				
(i) Gross Block		2,835,722,771		2,666,854,176
(ii)Depreciation		-		13,849,478
(iii) Net Block		2,835,722,771	_	2,653,004,698
	_			
Total	_	2,890,069,927		2,688,675,615
Note No-10. Non- Current Investments:				
Note NO-10. Non- Current investments.	_	_	_	_
	-	-	-	-
Note No - 11: Loans and advances:				
(Unsecured, Considererd good unless otherwise stated)		current		<u>irrent</u>
	31-Mar-13	31-Mar-12	31-Mar-13	31-Mar-12
Rental and Other deposits	15,800,324	5,193,864	_	13,666,525
Prepaid Expenses & Other Current Assets		0,200,00	33,927,431	48,393,239
Advances Recoverable in Cash or in Kind or for value to be received	129,730,425	3,500,000	301,887	220,963,143
Balances with Statutory/government authorities	-	-	19,912,320	
,,,			, ,	
Total	145,530,749	8,693,864	54,141,638	283,022,907
Note No - 12: Other Current assets :				
Note No - 12: Other Current assets :	Non	-current		<u>Current</u>
	31-Mar-13	31-Mar-12	31-Mar-13	31-Mar-12
MAT Credit Entitlements	81,260,706	80,860,934	-	0
Accrued Income	-	-	10,331,561	-
	81,260,706	80,860,934	10,331,561	-
		,,		
Note No-13.Trade Receivables:				
(Unsecured, Considered Good)		31-Mar-13		31-Mar-12
Outstanding for a period exceeding Six Months Others		- 369,419,391		258,911,394 534,795,056
Others		369,419,391		793,706,450
		000,120,002		,,,
Note No - 14: Cash and Bank balances				
		n-current_		Current
Cash and cash Equivalents	<u>31-Mar-13</u>	<u>31-Mar-12</u>	<u>31-Mar-13</u>	<u>31-Mar-12</u>
Balance with banks: On current accounts			84 204 150	102,196,227
Deposits with original maturity of less than 3 months			84,204,159	102,190,227
On unpaid dividend accounts			437,590	436,990
Cash on hand			8,406	61,191
Deposits with original maturity for more than 12 months		5,088,069		
Deposits with original maturity for more than 3 months but less than 12 months			.	
Margin money deposits		838,508	17,526,889	25,346,337
		5,926,577	102,177,044	128,040,745



GSS INFOTECH LIMITED AND ITS SUBSIDIARIES Notes Forming Part of the Consolidated Statement of Profit & Loss for the year ended 31st March, 2013

PARTICULARS	Year ended 31st March 2013	Year(9 Months) ended 31st March 2012
	₹	₹
Note - 15: Revenue from Operations		
Sale of services		
a) Export Sales	2,942,975,243	2,914,693,252
Other operating revenues		
	2,942,975,243	2,914,693,252
Note - 16: Other Income		
Interest Income (Gross)		
a) Interest on Fixed Deposits	2,354,589	1,660,214
b)Other interest	-	-
Miscellaneous Income	628,137	454,108
Gain on Exchange Rate Fluctuations	18,613,949	51,745,212
	21,596,675	53,859,534
Note - 17: Direct Cost		
Software Expenses	8,306,204	23,123,102
Subcontractor Expenses	428,603,043	590,658,663
Hardware Expenses	821,800,685	832,436,526
Rent - Equipments	37,813,356	27,938,564
	1,296,523,287	1,474,156,855
Note - 18: Employee benefit expense		
Salaries And Allowances	1,314,387,259	1,140,245,777
Contribution to PF and Others	5,542,860	4,319,553
Managerial Remuneration	-	6,268,323
Recruitment & Training	27,864,993	30,341,993
Employee Welfare Expenses	2,565,939	1,308,132
	1,350,361,051	1,182,483,779



GSS INFOTECH LIMITED AND ITS SUBSIDIARIES Notes Forming Part of the Consolidated Statement of Profit & Loss for the year ended 31st March , 2013

PARTICULARS	Year ended 31st March 2013	Year(9 Months) ended 31st March 2012
Note - 19: Financial Costs	₹	₹
Interest Expenses	40,616,284	16,300,555
Other borrowing costs	6,435,715	6,115,551
	47,051,999	22,416,106
Note - 20: Other Expenses	<u> </u>	
Recruitment And Training		
Directors' Sitting Fees	520,000	380,000
Bank Service Charges	, -	_
Printing & Stationery	624,864	2,172,180
Telephone Expenses	10,504,951	7,755,762
Internet and Web Expenses	4,909,202	4,426,009
Rent	45,445,567	35,066,590
Insurance	38,730,360	37,976,556
Rates And Taxes	1,451,075	1,694,124
License, Immigration And Permits	15,005,683	11,045,590
Local Conveyance and Vehicle Maintainence	4,248,260	2,812,300
Repairs And Maintainence:	1,2 10,200	2,012,300
- Buildings	970,457	1,542,592
- Machinery	467,887	233,409
- Others	2,601,298	3,923,526
Travel Expenses	32,013,743	34,319,933
Utilities	8,042,140	5,037,530
Professional Fees	28,858,932	38,894,736
Auditor's Remuneration		
Advertisement And Business Promotion	1,542,477	1,124,400
	8,816,954	9,267,921
Bad Debts Written Off Provision of Bad Debts	10 254 201	27,151,695
	18,254,281	197.059
Meeting Expenses	147,061	187,958
General Office Expenses	11,295,378	6,315,071
Exchange Rate Fluctuation - Loss	-	-
Miscellaneous Expenses	-	-
Loss on sale of fixed assets		
	234,450,569	231,327,883
Note - 21: Tax Expenses:		
Current Tax (MAT)	1,342,614	4,373,100
Current Tax Relating to Previous Years A/c	3,726,923	4,941,745
Less: MAT Credit Entitlements	(1,342,614)	
Net Current Tax	3,726,923	9,314,844
Deferred Tax	(6,260,633)	(74,894,245)
	(2,533,711)	(65,579,401)



GSS INFOTECH LIMITED

NOTES FORMING PART OF THE CONSOLIDATED FINANCIALS STATEMENTS

(A) COMPANY OVERVIEW:

GSS Infotech (GSS) is one of the fast growing managed IT Services companies, headquartered at Hyderabad, India. Founded in 1999, GSS operates worldwide through its offices in India, Middle East and the USA. A Pioneer in managed IT Services, GSS offers Cloud Enablement Services Remote Infrastructure and Application management services to customers across the globe. Over the years, GSS has established itself as a choice of providers with over 40 Fortune global customers covering Financial Services, Insurance, HealthCare, Education and Government industry segments.

A CMMi Level 5 company, GSS helps its customers reduce their CAPEX on infrastructure and helps convert it to manageable operational expense, leveraging its premier partnerships with leading technology providers such as Microsoft, CISCO, HP, Symantec, VMWARE, BMC and NetApp. GSS Infotech offers consulting services to help customers choose the right cloud deployment models, migrates application portfolio to the cloud environment, ensures functional and performance equivalence of applications through its independent validation and verification services and also offers remote application & infrastructure monitoring and management services through its Global Operations Command Center in Hyderabad, India.

GSS Infotech, with an ambitious inorganic growth strategy, has been very successful through a spate of acquisitions in the USA. The company has been successful in integrating all of its overseas acquisitions and creating a globally integrated Infrastructure Management Services practice. GSS is now well positioned to capitalize on the emerging technology trends in the cloud computing arena leveraging its unparalleled expertize in Infrastructure Virtualization, Remote Infrastructure Management, Cloud Consulting and Migration services. The company offers world class services propelled by over 700 consultants consisting of MCSE's, BS-25999 certified professionals, VMware VCP's, Remedy CA, CCNA, CCNP, CCSE, CCVP, CCIE, CISSP, BMC Control-M professionals with Consulting, Deployment and Management expertise.

GSS Infotech provides pragmatic and unique solutions to customers looking for excellence and high-quality. Our Thought Leadership, Responsiveness, Passion and Professionalism to work as a 'Virtual Extension' to customer's business has always been acknowledged to be a great strength, by our customers.



GSS INFOTECH LIMITED

B) List of Subsidiaries and Step down Subsidiaries considered for consolidation:

S. No.	S. No. Name of the Entity C		Extent of Holding held by Parent Company	
			31.03.2013	31.03.2012
A.	Subsidiaries:			
1	GSS Infotech Inc, (A Delaware Company)	USA	100%	100%
2	GSS IT Solutions Private Ltd	India	100%	100%
В.	Step Down Subsidiaries:			
1	System Dynamix Corporation	USA	100%	100%
2	ATEC Group	USA	100%	100%
3	GCI Systems	USA	100%	100%
4	Veloce Group	USA	100%	100%
5	Infovista Technologies	USA	100%	100%
6	Technovant Inc	USA	100%	100%
7	Infovision Technologies Inc	USA	100%	100%

(C) Significant Accounting Policies:

1. Basis of Preparation of Financial Statements

The financial statements are prepared in accordance with Indian Generally Accepted Accounting Principles (GAAP) under the historical cost convention on the accrual basis. Indian GAAP comprises mandatory accounting standards notified under Companies Act, 1956, accounting standards issued by Institute of Chartered Accountants of India (ICAI), and also the guidelines issued by the Securities and Exchange Board of India (SEBI).

Management evaluates all recently issued or revised accounting standards on an ongoing basis.

2. Principles of Consolidation

The financial statements of the subsidiary companies used in the consolidation are drawn up to the same reporting date as of the Company.

The consolidated financial statements have been prepared in accordance with the principles and procedures required for the preparation and presentation of consolidated financial statements as laid down under the Accounting Standard (AS) 21, 'Consolidated Financial Statements'.on the following basis:

- (i) The financial statements of the Company and its subsidiary companies have been combined on a line by line basis by adding together like items of assets, liabilities, income and expenses. Inter-Company balances and transactions & unrealized profit or losses have been fully eliminated.
- (ii) The excess of cost to the Company of its investments in the subsidiary company over its share of the net assets of the subsidiary company at the dates, on which the investments in the subsidiary company is made, is recognized as 'Goodwill' being an asset in the consolidated financial statements. Alternatively, where the share of net assets in the subsidiary company as on the date of investment, is in excess of cost of investment of the Company, it is recognized as 'Capital Reserve' and shown under the head 'Reserves and Surplus', in the consolidated financial statements.
- (iii) Minority interest in the net assets of the subsidiary consists of the amount of equity attributable to the minority shareholders at the dates on which investments are made by the Company in the subsidiary company and further movements in their share in the equity, subsequent to the dates of investments.



GSS INFOTECH LIMITED

3. Use of Estimates

The preparation of financial statements in conformity with GAAP requires management to make estimates and assumptions that affect the reported balances of assets and liabilities and disclosures relating to contingent assets and liabilities as at the date of the financial statements and reported amounts of income and expenses during the period. Examples of such estimates include provision for doubtful debts, future obligations under employee retirement benefit plans, income taxes, and the useful lives of fixed assets and intangible assets.

4. Revenue recognition

Revenue from Software Development on fixed-price, fixed time frame contracts, where there is no uncertainty as to the measurement or collectability of consideration is recognized as per the percentage of completion method. On time and material contracts, revenue is recognized as the related services are rendered. Provision for estimated losses, if any, on uncompleted contracts are recorded in the period in which such losses become probable based on the current estimates. Annual technical services revenue and revenue from fixed price maintenance contracts are recognized proportionately over the period in which services are rendered. Revenue from the sale of user licenses for software applications is recognized on transfer of the title in the user license, except multiple element contracts, where revenue is recognized as per the percentage of completion method.

Profit on sale of investments is recorded on transfer of title from the company and is determined as the difference between the sales price and the then carrying value of the investment. Dividend income is recognised where the company's right to receive dividend is established. Interest and Other Income is recognised on accrual basis.

5. **Expenditure and provisions**

All items of expenditure are accounted on accrual basis. Provisions are made for all known losses and liabilities, which involves substantial degree of estimation in measurement and when there is present obligation as a result of past events and it is probable that there will be an outflow of resources.

6. Fixed Assets, Intangible Assets and Capital work in progress

Fixed assets are stated at cost less accumulated depreciation. All costs, directly attributable to bringing the asset to the present condition for its intended use of assets, are capitalised.

Intangible assets are stated at the cost of acquisition /development of such assets and are carried at cost less accumulated amortization and impairment.

Capital work in progress comprises outstanding advances paid to acquire fixed assets, and the cost of fixed assets that are not yet ready for their intended use at the balance sheet date.

7. **Depreciation and Amortisation**

Depreciation on Fixed assets has been provided on Written down method and depreciation on assets acquired during the year is provided on pro-rata basis at the rates specified in schedule XIV of the companies act, 1956.

Depreciation for assets purchased/ sold during the period is proportionately charged. Individual low cost assets (acquired for less than R5000/-) are depreciated in the same year of acquisition.

Intangible assets are amortized over their respective individual estimated useful lives on a straight line basis commencing from the date the asset is available to the company for its use.

8. **Impairment of Assets**

The carrying amount of assets are being tested on annual basis for impairment so as to determine the provision required for impairment loss if any or for reversal of the provision, if any required on account of impairment loss recognised in previous periods.



9. **Investments**

Investments are classified into current investments and long term Investments. Current investments are carried at the lower of cost or market value. Any reduction in carrying amount and any reversals of such reduction are charged or credited to the profit and loss account. Long-term investments are carried at cost less provision made to recognise any decline, other than temporary, in the value of such investments.

10. Foreign Currency Transactions

Revenue from overseas clients and collections deposited are recorded at the exchange rate as at the date of the respective transactions. Expenditure in foreign currency during the year is accounted at the exchange rate prevalent when such expenditure is incurred. The exchange differences arising on the foreign currency transactions during the year are recognized as income or expenses in the period in which they arise.

Non-Monetary assets and liabilities are translated at the rate on the date of the transaction.

Current assets and Current Liabilities denominated in foreign currency are translated at the exchange rate prevalent at that date of the Balance Sheet. The resulting differences are also recorded in the profit and loss account.

Integral operations:

In respect of integral operations, monetary assets and liabilities are translated at the exchange rate prevailing at the date of the balance sheet. Non-monetary items are translated at the historical rate. The items in the profit and loss account are translated at the average exchange rate during the period. The differences arising out of the translation is recognized in the profit and loss account.

Non-integral operations:

In respect of non-integral operations, assets and liabilities are translated at the exchange rate prevailing at the date of the balance sheet. The items in the profit and loss account are translated at the average exchange rate during the period. The differences arising out of the translation are transferred to foreign exchange translation reserve and is shown under "Reserves And Surplus".

11. Taxes on Income

Tax expense for the year comprises of current tax and deferred tax.

Current taxes are measured at the amounts expected to be paid using the applicable tax rates and tax laws. Income tax is accrued in the same period that the related revenue and expenses arise. A provision is made for income tax annually, based on the tax liability computed, after considering tax allowances and exemptions. Provisions are recorded when it is estimated that a liability due to disallowances or other matters is probable. Minimum Alternate Tax (MAT) paid in accordance with the tax laws, which gives rise to future economic benefits in the form of tax credit against future income tax liability, is recognized as an asset in the consolidated Balance Sheet.

Deferred tax assets and liabilities are measured using tax rates and tax laws that have been enacted or substantively enacted by the balance sheet date. The effect on deferred tax assets and liabilities of a change in tax rates is recognized in the profit and loss account in the year of change. Deferred tax assets and deferred tax liabilities are recognised for the future tax consequences attributable to differences between the financial statements carrying amounts of existing assets and liabilities and their respective tax bases of the respective countries.

12. Employee Benefits

Short Term Benefits:

Short Term Employee Benefits, at the undiscounted amount in the year in which the services have been rendered, are charged off to the Profit and Loss Account.



Long Term Benefits:

Eligible employees receive benefit from matching contribution from the employer to Provident Fund Scheme, State Insurance and Other Schemes which are defined benefit plans. Both the employee and company make monthly contributions to these plans equal to specified percentage of the employee's salary.

Retirement Benefits:

Retirement benefits such as gratuity and earned leave encashment which are defined benefit plans, wherever applicable is made on the basis of an actuarial valuation at the balance sheet under Project Unit Credit Method. The Present value of liability of gratuity is being met through contributions to a fund setapart for this purpose.

Terminal Benefits

Terminal Benefits are recognised as an expense as and when incurred.

13. **Borrowing Costs:**

Borrowing costs that are attributable to the acquisition of a qualifying asset are capitalised as part of cost of such asset till such time as the asset is ready for its intended use. Other borrowing costs are recognised as expense for the period.

14. Leases:

Lease of assets under which all the risks and rewards of ownership are effectively retained by the Lessor are classified as operating leases. Lease Payments under operating leases are recognised as an expense on a straight line basis over the period of lease.

15. **Proposed Dividend:**

Dividends, if any as recommended by the Board of Directors are accounted in the books of account, pending approval of the members at the Annual General Meeting.

16. **Earnings Per Share:**

The basic earnings per share is calculated considering the weighted average number of equity shares outstanding during the year.

The diluted earnings per share is calculated considering the effects of potential equity shares on net profits after tax for the year and weighted average number of equity shares outstanding during the year.

17. Contingent Liabilities and Contingent Assets:

Contingent Liabilities, which are possible or present obligations that may but probably will not require outflow of resources, are not recognised but are disclosed in the Notes to Accounts to the financial statement. Contingent Assets are neither recognised not disclosed in the financial statements.

2. NOTES TO ACCOUNTS:

- 2.1 For the current period the company closed its financial year as of March 31, 2013 for a period of 12 months. The company closed the previous year financial statements for 9 months ended March 31, 2012. Therefore the figures as of March 31, 2013 are not comparable to the previous year's figures.
- 2.2 The figures are rounded off to the nearest rupee and figures of the previous year are regrouped and reclassified wherever necessary to confirm to the current year figures.

2.3 Contingent Liabilities:

Bank Guarantees issued by Banks towards financial and performance guarantees outstanding as at 31st March, 2013 amountsR3,66,23,266 (Previous Year: R6,59,02,266)



2.4 Claims Not Acknowledged as Debts:

On account of disputed Income Tax Liability - Nil (Previous Year -Nil)

2.5 **Details of Fees to Auditors:**

Particulars	2012-13	2011-12
	R	R
As Auditors	12,00,000	9,00,000
For Certifications	1,00,000	2,00,000
Out of Pocket Expenses	14,387	24,400
Total	13,14,387	11,24,400

2.6 Tax Expense:

- i) Current Income tax represents tax on income payable as per relevant statutes of the respective countries recognised and provided.
- ii) Tax Credits, where there is certainty in availing the tax credit against the taxes on income paid, are recognised and shown as "Tax Credit Entitlements" under Loans and Advances in the financial statements.

2.7 Managerial Remuneration:

The Managerial Remuneration to Whole Time Directors for the year is R54,45,000/- (Previous year R62,68,323/-)

2.8 In the view of Management, no event has taken place to trigger the need for testing its assets for impairment. Accordingly, as per the management's assessment, the carrying values of its assets as at the Balance sheet date are not higher than their corresponding recoverable amounts.

2.9 Leases:

The Company has operating lease for office premises, which is renewable on a periodical basis and cancellable at its option. Rental Expenses for operating lease recognized in Profit and Loss account is R4,54,45,567/- (Previous Year R 3,50,66,590/-)

The future minimum lease payments are as given below:

	2012-13	2011-12
	R	R
Not later than one year	5,65,36,987	8,89,18,534
Later than one year and not later than five years	5,73,39,073	7,96,94,469
Later than five years	NIL	NIL

2.10 Segment Reporting

Business Segments:

The Company operates in a single business segment i.e., Software Services.



Geographical Segments:

Total	294,29,75,243	291,46,93,252
Business from India	9,30,50,118	8,98,89,338
Business from APAC Region	4,45,31,868	4,57,69,403
Business from Middle East	2,12,79,689	2,33,18,600
Business from United States of America	278,41,13,568	275,57,15,905
	R	F
	2012 – 13	2011- 12

Note: The Company does not track its assets and liabilities by geographical areas.

2.11 Transactions with Related Parties:

The List of Related parties with whom transactions have taken place and nature of relationship is:

A) List of Related Parties:

i) Key Management Personnel:

a) Mr. Bhargav Marepally

C.E.O. & Managing Director

b) Mr. Ramesh Yerramsetti

Director

B) Transactions with Related Parties:

	2012	2-13	20	011-12
	Amount	Outstanding	Amount	Outstanding
Particulars		As at		As a
		31.03.2013		31.03.2012
	R	R	R	F
Managerial remuneration	54,45,000	-	62,68,323	
to Key Management Personnel				
Loan Received			1,32,62,000	2,90,52,000
Repayment of Loan Received	1,39,99,458	-	50,30,000	

C) Disclosures in respect of transactions which are more than 10% of the total transactions of the same type with related party during the year.

Nature of Transaction	Name of the Party	2012 -13	2011 -12
		R	R
Loan Received	Ramesh Yerramsetti	-	5,00,000
Repayment of Loan Received	Ramesh Yerramsetti	3,79,558	5,00,000
Loan Received	Bhargav Marepally	-	2,63,59,500
Repayment of Loan Received	Bhargav Marepally	1,36,19,900	45,30,000



2.12 Earnings Per Share (EPS):

The Numerator and Denominator used to calculate Earnings Per Share:

	Particulars	2012-13	2011-12
Α.	EARNINGS:	R	R
	Profit attributable to Equity Shareholders	(5,94,11,560)	(50,97,89,278)
B.	NO.OF SHARES:		
	Weighted average number of Equity Shares outstanding during the year (No s) – Basic	1,41,36,843	1,41,36,843
	Weighted Average number of Equity shares arising out of outstanding stock options that have diluting effect on Earnings Per Share	28,00,000	_
	Weighted average number of Equity Shares outstanding during the year – Diluted	1,69,36,843	1,41,36,843
C.	EARNINGS PER SHARE:		
	Earnings per Share of Par Value Rs.10/- each — Basic Earnings per Share of Par Value Rs.10/- each — Diluted	(4.20) (3.51)	(36.06) (36.06)

- 2.13 The previous year's figures have been regrouped where necessary to correspond with current year's figures. The figures are rounded off to the nearest rupee. The financial statements are prepared as per the Revised Schedule VI effective from 1st April 2011 for preparation of financial statements, which has significant impact on the disclosures and presentations made in the financial statements. There are, however, no material issues requiring presentation of specific reconciliation statements
- 2.14 The Notes referred in the financial statements form an integral part of Accounts.

For Sarath & Associates
Chartered Accountants
Firm Regn No: 005120S

for GSS Infotech Limited

Sd/-	Sd/-	Sd/-

S.Srinivas Mr. Bhargav Marepally Mr. Ramesh Yerramsetti
Partner CEO & Managing Director Director

Membership No: 202 471

Sd/-

Place: Hyderabad R.S.Kalyan Bhaskar Date: 30.05.2013 Company Secretary



STANDALONE REPORT



AUDIT REPORT

To
The Members,
GSS INFOTECH LIMITED
HYDERABAD

- We have audited the attached Balance Sheet of M/s. GSS Infotech Limited ('the Company') which comprise the Balance Sheet as at March 31, 2013, and the Statement of Profit and Loss and Cash Flow Statements for the year ended on that date and a summary of Significant accounting policies and other explanatory information.
- The Management is responsible for the preparation of these financial statements that give a true and fair view of the financial position, financial performance and cash flows of the Company in accordance with the Accounting Standards referred to in sub-section (3C) of section 211 of the Companies Act, 1956 ('the Act'). This responsibility includes the design, implementation and maintenance of internal control relevant to the preparation and presentation of the financial statements that give a true and fair view and are free from material misstatement, whether due to fraud or error.
- Our responsibility is to express an opinion on these financial statements based on our audit. We conducted our audit in accordance with the Standards on Auditing issued by the Institute of Chartered Accountants of India. Those standards require that we comply with ethical requirements and plan and perform the audit to obtain reasonable assurance about whether the financial statements are free from material misstatement.
 - An audit involves performing procedures to obtain audit evidence about the amounts and disclosures in the financial statements. The procedures selected depend on the auditor's judgment, including the assessment of the risks of material misstatement of the financial statements, whether due to fraud or error. In making those risk assessments, the auditor considers internal control relevant to the Company's preparation and fair presentation of the financial statements in order to design audit procedures that are appropriate in the circumstances. An audit also includes evaluating the appropriateness of accounting policies used and the reasonableness of the accounting estimates made by the Management, as well as evaluating the overall presentation of the financial statements. We believe that the audit evidence we have obtained is sufficient and appropriate to provide a basis for our audit opinion
- our opinion and to the best of our information and according to the explanations given to us, the financial statements give the information required by the Companies Act,1956 in the manner so required and give a true and fair view in conformity with the accounting principles generally accepted in India:
 - (i) in the case of the Balance Sheet, of the state of affairs of the Company as at 31 March, 2013;
 - (ii) in the case of the Statement of Profit and Loss, of the Loss for the year ended on that date; and
 - (iii) in the case of the Cash Flow Statement, of the cash flows for the year ended on that date.

Report on other Legal and Regulatory Requirements

- 1. As required by the Companies (Auditor's Report) Order, 2003 issued by the Central Government of India in terms of Subsection (4A) of Section 227 of the Companies Act, 1956("Act") of India (the Act) and on the basis of such checks as we considered appropriate and according to the information and explanations given to us, we enclose in the Annexure a statement on the matters specified in paragraphs 4 and 5 of the said Order.
- 2. As required by section 227 (3) of the Act, we report that:
 - (i) We have obtained all the information and explanations, which to the best of our knowledge and belief were necessary for the purposes of our audit.



- (ii) In our opinion, proper books of account as required by law have been kept by the Company, so far as appears from our examination of those books.
- (iii) The Balance Sheet and the statement of profit & loss and cash flow statements dealt with by this report are in agreement with the books of account.
- (iv) In our opinion, the Balance Sheet and the statement of profit & loss and cash flow statements comply with the Accounting Standards referred to in Sub Section 3(c) of Section 211 of the Companies Act, 1956; and
- (v) On the basis of written representations received from the directors as on 31st March, 2013, and taken on record by the Board of Directors, none of the directors is disqualified as on 31st March, 2013, from being appointed as a director in terms of clause (g) of sub-section (1) of section 274 of the Companies Act, 1956.
- (vi) Since the Central Government has not issued any notification as the rate at which the Cess is to be paid under section 441A of the Companies Act, 1956 nor has it issued any Rules under the said section, prescribing the manner in which such cess is to be paid, no cess is due and payable by the Company.

For SARATH & ASSOCIATES Firm Regn. No. 005120S Chartered Accountants

Sd/-S Srinivas Partner Membership No. 202471.

Place: Hyderabad Date: 30.05.2013



The Annexure referred to in our report to the members of GSS Infotech Limited ('the Company') for the year ended 31 March, 2013. We report that:

- 1. (a) The Company has maintained proper records showing full particulars including quantitative details and situation of its fixed assets.
 - (b) We were informed that the Company has a regular programme of physical verification of fixed assets by which fixed assets are verified in a phased manner over a period of three years. In accordance with this programme, certain fixed assets were verified during the year and no material discrepancies were noticed on such verification. In our opinion, this periodicity of physical verification is reasonable having regard to the size of the company and the nature of its assets.
 - (c) In our opinion and according to the information and explanations given to us, the company has not disposed off any assets during the year.
- 2. The Company is a service company, primarily rendering Information Technology Services. Accordingly, as it does not hold any physical Inventories, the provisions of Clause 4 (ii) of the Order are not applicable to the Company for the current year.
- 3. (a) As per the information and explanations given to us, the Company had granted advances to two parties covered in the Register maintained under Section 301 of the Act, aggregating to R1468.87 Lakhs and the maximum balance outstanding is R1542.43 Lakhs.
 - (b) As per the information and explanations given to us, in our opinion, the above loan are purely temporary in nature and does not specify any specific repayment schedule and hence is repayable on demand. Accordingly the terms and conditions on which interest free loans have been granted to Companies and parties listed in the register maintained under Section 301 of the Companies Act, 1956 are, prima facie, are not prejudicial to the interests of the Company
 - (c) As per the information and explanations given to us, these loans do not carry any specific repayment schedule and accordingly do not warrant any comments under Clauses 4 (iii) (c) and (d) of the Order for the current year.
 - (d) The Company has not taken any loans from parties covered in the register maintained under 301 of the Act. Accordingly, paragraphs 4(iii)(e) to 4(iii)(g) of the Order are not applicable.
- 4. In our opinion and according to the information and explanations given to us, there are adequate internal control systems commensurate with the size of the company and the nature of its business for purchase of fixed assets and for sale of services and during the course of our audit, we have not come across any instances of continuing failure to correct major weaknesses in internal control system.
- 5. (a) According to information and explanations furnished to us and as confirmed by the management of the company, we are of the opinion that the particulars of contracts or arrangements that need to be entered in the register maintained under section 301 of the companies Act, 1956 have been so entered.
 - (b) n our opinion and according to the information and explanations given to us, company has entered transactions in pursuance of contracts or arrangements that need to be entered into the register referred to in clause 5 (a) above, and exceeding the value of R5.00 Lakhs have been made during the year at prices which are reasonable having regard to the prevailing market prices at the relevant time.



- 6. As the Company has not accepted any deposits from the public within the meaning of sections 58A and 58AA of the Act and rules framed there under, the provisions of Clause 4(vi) of the Order are not applicable to the Company for the current year.
- 7. In our opinion, the company has an internal audit system commensurate with its size and nature of its business.
- 8. As the Central Government of India has not prescribed the maintenance of cost records under clause (d) of sub section (1) of section 209 of the Act for any of the activities of the company, the provisions of Clause 4(viii) of the Order are not applicable to the Company for the current year.
- 9. (a) According to records of company and as per the information and explanation given to us, the company is generally regular in depositing with the appropriate authorities, the undisputed statutory dues including provident fund, Investor Education protection Fund, Income Tax, Sales Tax, Customs duty, Excise duty, Cess and other material statutory dues applicable to it and in respect of these statutory dues, there are no outstanding statutory dues as on 31.03.2013, which are outstanding for a period of more than six months from the date they become payable.
 - (b) According to records of Company and as per information and explanations given to us, there are no dues of Income tax, Wealth tax, Service tax, Customs duty, Excise duty, which have not been deposited on account of any dispute, except as stated hereinuder:-

Asst Year	Amount involved	Particulars
2008-09	2,30,912	Appeal pending before CIT Appeals (3)

- 10. The Company does not have any accumulated losses at the end of the current financial year. The Company had incurred cash losses in the current financial period as against cash profit in the immediately preceding financial year.
- As per the information and explanations given to us, the Company did not have any outstanding dues to any financial institution or bank or debenture holders as at the balance sheet date, and hence the provisions of Clause 4(xi) of the Order are not applicable to the Company for the current year.
- 12. As per the information and explanations given to us, the company has not granted any loans and advances on the basis of security by way of pledge of shares, debentures and other securities, and accordingly the provisions of Clause 4(xii) of the Order are not applicable to the Company for the current year.
- 13. In our opinion, as the Company is not a chit fund or a nidhi or mutual benefit fund or society, the provisions of Clause 4 (xiii) of the Order are not applicable to the Company for the current year.
- 14. As the company is not dealing or trading in shares, securities, debentures and other Investments, the Provisions of clause 4(xiv) of the order are not applicable to the Company for the current year.
- 15. As per the information and explanations given to us, as the Company has not given any guarantees for loans taken by others from banks or financial institutions, and hence the provisions of Clause 4(xv) of the Order are not applicable to the Company for the current year.
- 16. In our opinion, and according to the Information and explanations furnished to us, as the company has not availed any term loans, the provisions of Clause 4(xvi) of the Order are not applicable to the Company for the current year.



- 17. On the basis of an overall examination of the balance sheet of the company, in our opinion and according to the information and explanations given to us, no funds raised on a short-term basis have been used for long-term Investment by the Company.
- 18. As per the information and explanations given to us, as the Company has not made any preferential allotment of shares to parties and companies covered in the Register maintained under section 301 of the Act during the year, the provisions of Clause 4(xviii) of the Order are not applicable to the Company for the current year.
- 19. As the Company has not issued any secured debentures, the provisions of Clause 4(xix) of the Order are not applicable to the Company for the current year.
- 20. As the Company has not raised any money by public issues during the year, the provisions of Clause 4(xx) of the Order are not applicable to the Company for the current year.
- 21. During the course of our examination of the books and records of the Company carried out in accordance with the generally accepted auditing practices in India, and as per the representation given by the Company and relied on by us, we have neither come across any instance of material fraud on or by the Company, noticed or reported during the year, nor have we been informed of such cases by the management.

For SARATH & ASSOCIATES Chartered Accountants Firm Regn. No. 005120S

Sd/-S Srinivas Partner

Membership No. 202471

Place: Hyderabad Date: 30.05.2013



GSS INFOTECH LIMITED BALANCE SHEET AS AT 31st MARCH, 2013

Particulars	Note. No.	As at	As at
ratticulais	Note. No.	31st March, 2013	31st March, 2012
		₹	₹
I. EQUITY AND LIABILITIES			
(1) Shareholder's Funds			
(a) Share Capital	1	141,368,430	141,368,430
(b) Reserves and Surplus	2	2,700,379,858	2,749,983,222
(c) Money received against share warrants	3	57,400,000	-
(2) Share Application money pending allotment			
(3) Non-Current Liabilities			
(a) Long-Term Borrowings			
(b) Deferred Tax Liabilities (net)	4	-	-
(c) Other Long Term Liabilities			
(d) Long Term Provisions	8	-	-
(4) Current Liabilities			
(a) Short-Term Borrowings	5	143,085,709	142,567,350
(b) Trade Payables	6	15,256,920	128,121,854
(c) Other Current Liabilities	7	34,629,849	26,793,106
(d) Short-Term Provisions	8	36,611,201	38,842,940
Total Equity & Liabilities		3,128,731,967	3,227,676,903
II.ASSETS		İ	
(1) Non-Current Assets			
(a) Fixed Assets	9		
(i) Gross Block		96,723,354	95,455,285
(ii)Depreciation		58,286,161	44,922,227
(iii) Net Block		38,437,193	50,533,058
(b) Non-current investments	10	2,222,879,720	2,215,517,720
(c) Deferred tax assets (net)	4	71,527,364	69,159,530
(d) Long term loans and advances	11	133,282,050	8,693,864
(e) Other non-current assets	12	79,918,092	80,860,934
(2) Current Assets			
(a) Current investments			
(b) Inventories			
(c) Trade receivables	13	324,736,281	501,674,393
(d) Cash and Bank balances	14	76,522,495	41,142,472
(e) Short-term loans and advances	11	171,097,211	257,855,250
(f) Other current assets	12	10,331,561	2,239,682
Total Asset	٠. ا	3,128,731,967	3,227,676,903

This is the Balance Sheet referred to in our Report of even date.

Per Our Report of Even Date For SARATH & ASSOCIATES

Sd/-Mr.Bhargav Marepally Sd/-Mr.Ramesh Yerramsetti **Chartered Accountants**

CEO & Managing Director Firm Regn No:005120S Director

Sd/-

S.Srinivas R.S.Kalyan Bhaskar Partner

Company Secretary Membership No: 202 471

Hyderabad 30.05.2013 For and on behalf of the board



GSS INFOTECH LIMITED Statement of Profit & Loss for the year ended 31st March 2013

	Statement of Profit & Loss for the	year enaca c	130 11101 2013	
	Particulars	Note No	Year ended 31st March, 2013	Year (9 months) ended 31st March 2012
			₹	₹
1	Revenue from operations	15	398,766,843	412,076,316
H	Other Income	16	20,328,035	52,483,263
	III. Total Revenue (I +II)		419,094,879	464,559,579
IV	Expenses:			
	Direct cost	17	99,782,080	245,264,707
	Purchase of Stock-in-Trade		-	-
	Changes in inventories of finished goods, work-in-progress and			
	Stock-in-Trade		-	-
	Employee benefit expense	18	187,482,033	150,891,762
	Other expenses	20	62,053,762	74,388,822
	Total Expenses		349,317,874	470,545,291
V	Earnings before Interest, Tax, Depreciation, Exceptional and			/
	extraordinary items (EBITDA)	(III - IV)	69,777,004	(5,985,712)
	Financial costs	19	26,469,468	8,283,012
	Depreciation and amortization expense	9	13,363,934	49,987,046
VI	Profit before exceptional and extraordinary items and tax		29,943,602	(64,255,770)
VII	Exceptional Items (Refer Note No. 2.12)			160,692,235
VIII	Profit before extraordinary items and tax	(VI - VII)	29,943,602	(224,948,005)
ıx	Extraordinary Items		77,950,000	-
х	Profit before tax	(VIII-IX)	(48,006,398)	(224,948,005)
ΧI	Tax expense:	22		
	(1) Current tax		3,726,923	4,941,745
	(2) Deferred tax		(2,367,834)	(74,936,068)
	Total Tax Expense		1,359,089	(69,994,323)
XII	Profit(Loss) from the perid from continuing operations	(X-XI)	(49,365,487)	(154,953,682)
XIII	Profit/(Loss) from discontinuing operations	,,	-	-
ΧIV	Tax expense of discounting operations		_	-
χV	Profit/(Loss) from Discontinuing operations	(XIII + XIV)	-	-
xvı	Profit/(Loss) for the period	(XII + XV)	(49,365,487)	(154,953,682)
xvII	Earning per equity share: (1) Basic (2) Diluted		(3.49)	(10.96) (10.96)
	(2) Diluted		(2.91)	(10.96)

Schedules referred to above and notes attached there to form an integral part of Profit & Loss Statement This is the Profit & Loss Statement referred to in our Report of even date.

Per Our Report of Even Date

For SARATH & ASSOCIATES **Chartered Accountants**

Firm Regn No:005120S

Sd/-

S. Srinivas Partner

Membership No: 202 471

Hyderabad 30.05.2013

For and on behalf of the board

Sd/-

Mr.Bhargav Marepally CEO & Managing Director Sd/-

Mr.Ramesh Yerramsetti

Director

Sd/-R.S.Kalyan Bhaskar **Company Secretary**



(Amount in ₹)

GSS INFOTECH LTD

Cash flow statement for the year ended 31st March 2013

Particulars	31-Mar-13	31-Mar-12
Cash flow from operating activities		
Profit before tax from continuing operations	(48,006,398)	(224,948,005)
Profit before tax	(48,006,398)	(224,948,005)
Non-cash adjustment to reconcile profit before tax to net cash flows		
Depreciation/amortization on continuing operation	13,363,934	49,987,046
Impairment/other write off on tangible/intangible assets pertaining to continuing operation	-	160,692,235
Unrealized foreign exchange loss	-	-
Interest expense	6,633,218	-
Interest income	(2,584,476)	(1,649,922)
Operating profit before working capital changes	(30,593,721)	(15,918,646)
Movements in working capital:	(112.064.024)	02.002.050
Increase/(decrease) in trade payables Increase / (decrease) in long-term provisions	(112,864,934)	83,993,058
Increase / (decrease) in short-term provisions	- 11,378,180	4,156,133
Increase/(decrease) in other current liabilities	7,836,743	16,737,767
Increase/ (decrease) in other long-term liabilities	7,830,743	10,737,707
Decrease/(increase) in trade receivables	176,938,112	(99,424,058)
Decrease / (increase) in long-term loans and advances	(124,588,186)	96,159,530
Decrease / (increase) in short-term loans and advances	86,758,039	889,466,361
Decrease/(increase) in other current assets	(8,091,879)	(2,239,682)
Decrease / (increase) in other non-current assets	942,842	1,215,263
Cash generated from operations	7,715,196	974,145,727
Direct taxes paid (net of refunds)	(17,336,843)	(6,899,638)
Net cash flow from/ (used in) operating activities (A)	(9,621,647)	967,246,089
Cash flows from investing activities		
Purchase of fixed assets, including intangible assets, CWIP and capital advances	(1,268,069)	(2,837,899)
Proceeds from sale of fixed assets		-
Proceeds of non-current investments	(7.252.666)	- (4, 405, 400, 040)
Investments in Subidiaries of non-current investments	(7,362,000)	(1,406,132,910)
Investments in bank deposits (having original maturity of more than Redemption/maturity of bank deposits (having original maturity of more than three months)		-
Purchase consideration for amalgamation (note 35)		
Interest received	2,584,476	1,649,922
Net cash flow from/(used in) investing activities (B)	(6,045,593)	(1.407.320.887)
Cash flows from financing activities	(0,043,333)	(1,407,320,007)
Proceeds from issuance of share capital	_	_
Proceeds from share application money	57,400,000	-
Proceeds from issuance of preference share capital		-
Payment of share issue expenses (refund of Buyback expenses)	83,213	(35,003,705)
Increase in Exchange translation RESERVE	666,433	197,812,778
Proceeds from long-term borrowings		-
Repayment of long-term borrowings		-
Proceeds from short-term borrowings	518,358	142,567,350
Repayment of short-term borrowings		-
Interest paid	(6,633,218)	-
Dividends paid on equity shares		-
Dividends paid on preference shares	(007.504)	-
Tax on equity dividend paid	(987,524)	-
Tax on preference dividend paid Net cash flow from/(used in) in financing activities (C)	51,047,263	305,376,423
Net increase/(decrease) in cash and cash equivalents (A + B + C)	35,380,023	(134,698,375)
Effect of exchange differences on cash & cash equivalents held in foreign currency	33,300,023	(134,030,373)
Cash and cash equivalents at the beginning of the year	41,142,472	175,840,848
Cash and cash equivalents at the end of the year	76,522,495	41,142,472
Components of cash and cash equivalents	,,	,,
Cash on hand	6,699	58,395
Cheques/ drafts on hand	-,3	==,555
With banks- on current account	58,551,317	9,374,173
on deposit account	17,526,889	31,272,914
unpaid dividend accounts*	437,590	436,990
unpaid matured deposits*		-
unpaid matured debentures*		_
Total cash and cash equivalents (note 18)	76,522,495	41,142,472
Notes		

Note

1.Figures in bracket indicate cash out flow

2.The above cash flow statement has been prepared under indrect method as set out in Accounting Standard-3 notified under the Companies Act,1956 as per Revised Schedule-VI format.

3. Previous year figures have been regrouped/re-classified wherever necessary to confirm to current year classification

Per Our Report of Even Date For SARATH & ASSOCIATES Chartered Accountants Firm Regn No:005120S

Sd/-Mr.Bhargav Marepally CEO & Managing Director Sd/-Mr.Ramesh Yerramsetti Director

Sd/-**S Srinivas** Partner Sd/-R.S.Kalyan Bhaskar Company Secretary

For and on behalf of the board

Partner Membership No: 202 471

Hyderabad 30.05.2013



GSS INFOTECH LIMITED NOTES FORMING PART OF BALANCE SHEET AS AT 31ST MARCH, 2013

PARTICULARS		AS AT 31ST MARCH, 2013	AS AT	31ST MARCH, 2012
	₹	₹	₹	₹
Note No - 1: Share Capital				
Authorised Share Capital:				
50,000,000 Equity shares of ₹10/- each.		500,000,000		500,000,000
Issued, Subscribed and Paid up Share Capital: 1,41,36,843 (Previous Year 1,41,36,843) Equity Shares of ₹10/- each fully paid up		141,368,430		141,368,430
(Out of the above 79,90,000 fully paid up equity shares of ₹10/- each were issued as bonus shares by capitalisation of Retained Earnings and General Reserves)				
		141,368,430		141,368,430

a. Reconciliation of shares outstanding at the beginning and at the end of reporting period

Equity shares

	31 March	<u>2013</u>	31 March	2012
	No. of shares	Amount In ₹	No. of shares	Amount In ₹
At the beginning of the period	14,136,843	141,368,430	14,136,843	141,368,430
Issued during the period	-	-	-	-
Outstanding at the end of the period	14,136,843	141,368,430	14,136,843	141,368,430

b. Terms/rights attached to equity shares

The Company has only one class of equity shares having a par value of Rs.10/- each. Each share holder of equity shares is entitled to one vote per share

C.Details of shareholders having more than 5% of share holding

	31 March		31 March	
	No. of shares	% of holding	No. of shares	% of holding
Bhargav Marepally	629,459	4.45%	1,082,460	7.66%
Venkata Ramesh Babu Yerramsetti	1,105,279	7.82%	1,059,279	7.49%
IL & FS Trust Company Ltd	1,952,505	13.81%	1,952,505	13.81%
Madhukar Sheth	1,550,535	10.97%	1,449,561	10.25%
Beaumaris Investments Ltd	1,410,000	9.97%	1,410,000	9.97%
Ellara Capital PLC A/c. Clear water capital partner Singapore fund III Pvt Ltd	1,384,950	9.80%	1,384,950	9.80%
Kubera Cross Border Fund (Mauritius) Ltd	1,000,000	7.07%	1,000,000	7.07%
	9,032,728	63.89%	9,338,755	66.06%
		31-Mar-13		31-Mar-12
Note No-2: Reserves and Surplus				
Securities Premium Account		4 055 500 400		2 000 502 024
Balance as per the last financial statements		1,965,580,129		2,000,583,834
Add: Additions during the year				25 002 705
Less: Amounts utilised during the year		4 005 500 400	_	35,003,705
Closing balance		1,965,580,129	_	1,965,580,129
General Reserve				
Balance as per the last financial statements		23,918,390		23,918,390
Add: Transferred by appropriation from profits		83,213		-
Add: Additions for account reconciliation of Buyback			_	
Closing balance		24,001,603		23,918,390
Foreign exchange Translation Reserve		198,479,211		197,812,778
Surplus/ (Deficit) in the Statement of Profit and Loss Account				
Balance as per last financial statements		562,671,925		717,625,606
Profit for the year		(49,365,487)		(154,953,681)
Less: Appropriations				
- Proposed Dividend				-
- Tax on Proposed Dividend		(987,524)		-
Transfer to General Reserve				-
Goodwill Impairment	_		_	-
Closing Balance		512,318,914		562,671,925
Total	_	2,700,379,858		2,749,983,222
	_	_,, 00,5, 5,050	_	_,, ,,,,,,,,,,,,,,,,,,,,,,,,,,,,,,,,,,,



GSS INFOTECH LIMITED NOTES FORMING PART OF BALANCE SHEET AS AT 31ST MARCH, 2013

PARTICULARS	AS AT 31ST N	MARCH, 2013	AS AT 31ST MAR	CH, 2012
Note No- 3: Money received against share warrants		₹		₹
Money received against share warrants		57,400,000		-
		57,400,000	_	<u>-</u>
		31-Mar-13		31-Mar-12
Note No- 4: Deferred Tax Liability/ (Asset) Net Balance as per the last financial statements		(69,159,530)		5,776,538
Add: Adjustments for the year		(2,367,834)		(74,936,068)
,		(71,527,364)	_	(69,159,530
Note No- 5:Short term borrowings		31-Mar-13		31-Mar-12
iecured Loans Cash Credit from banks (Secured)		143,085,709		142,567,350
Jnsecured Loans		143,085,709		142,567,350
Cash credit from banks is secured against the margin money deposits, Tangible asset	s and secured char	ge of trade receivables. Ca	== ash credit will be repa	ayable on demand
		31-Mar-13		31-Mar-12
Note No - 6: Trade Payables		31 Mai 13		31 W.G. 12
- Dues of Micro and Small Enterprises				-
- Others		15,256,920		128,121,854
		15,256,920	_	128,121,854
Note No - 7: Other Current Liabilities				
Other Current Liabilities		19,724,247		22,367,015
alary Payable		11,369,970		489,101
Due to Directors Unclaimed Dividend		3,098,042 437,590		3,500,000 436,990
		34,629,849	<u> </u>	26,793,106
Note No-8.Provisions:				
10 011 10 1310113.	Lon	g-term	Short-te	erm
	31-Mar-13	31-Mar-12	31-Mar-13	31-Mar-12
Provision for Employee Benefits Provision for Leave benefits			2,328,269	2,803,526
Other Provisions	-	-	2,328,209	2,803,320
Provision for Income Tax (Net of Tax Paid)	-	-	(35,514)	13,574,406
Proposed Dividend	-	-		-
Provision for Divdend Distribution Tax	-	-		-
Provision for Expenses	-	-	34,318,445 36,611,200	22,465,008 38,842,940
Note No-9.Fixed Assets:				
		31-Mar-13		31-Mar-12
F angible (i) Gross Block		45,722,988		44,454,919
(ii)Depreciation		35,426,900		31,072,748
(iii) Net Block		10,296,088	_	13,382,171
n Tangible				
(i) Gross Block		51,000,366		51,000,366
(ii) Depreciation (iii) Net Block		22,859,260 28,141,106	<u> </u>	13,849,479 37,150,887
- Fotal		38,437,193		50,533,058
lote No-10. Non- Current Investments:				
IonTrade -Unquoted - At Cost				
nvestments in Equity Instruments in wholly owned Subsidiaries:		<u>31-Mar-13</u>		31-Mar-12
SSS Infotech Inc (Delaware)				
,500 (31-March-2012: 1,500) Equity Shares of \$1 each fully paid up in GSS				
nfotech Inc (Delaware)		2,222,779,820		2,215,417,820
3SS IT Solutions Private Ltd 9,990 (31-March-2012: 9,990) Equity Shars of Rs/. 10/- each fully paid up in GSS T Solutions Ltd		99 900		ممو مم
		99,900 2,222,879,720		99,90 2,215,517,72



GSS INFOTECH LIMITED NOTES FORMING PART OF BALANCE SHEET AS AT 31ST MARCH, 2013

PARTICULARS		ЛARCH, 2013	AS AT 31ST MARCH, 2012		
	₹	₹	₹	₹	
Note No - 11: Loans and advances:					
(Unsecured, Considererd good unless otherwise stated)	Non-cu	rent	Curre	ent_	
	31-Mar-13	<u>31-Mar-12</u>	31-Mar-13	31-Mar-12	
Security deposits (Secured, considered good)	13,551,625	5,193,864	-	11,255,587	
Loans and advances to Related Parties*			146,887,196	26,317,902	
Advances Recoverable in Cash or in Kind or for value to be received	119,730,425	3,500,000	237,428	197,284,146	
Prepaid Expenses		-	3,995,808	11,558,300	
Loan to Employees		-	64,459	105,642	
Balances with Statutory/government authorities		-	19,912,320	11,333,673	
Total	133,282,050	8,693,864	171,097,211	257,855,250	
Note No - 12: Other Current assets :					
	Non-cu	rrent	Curre	ent	
	31-Mar-13	31-Mar-12	31-Mar-13	31-Mar-12	
MAT Credit Entitlements	79,918,092	80,860,934			
Advance Tax					
Accrued Income			10,331,561	2,239,682	
	79,918,092	80,860,934	10,331,561	2,239,682	
Note No-13.Trade Receivables:		31-Mar-13		31-Mar-12	
(Unsecured, Considered Good)					
Outstanding for a period exceeding Six Months		209,411,095		258,911,393	
Others	_	115,325,185	_	242,763,000	
	=	324,736,281	=	501,674,393	
Note No - 14: Cash and Bank balances					
	Non Cui	rent	Curre	ent	
Cash and cash Equivalents Balance with banks:	31-Mar-13	<u>31-Mar-12</u>	31-Mar-13	31-Mar-12	
On current accounts			58,551,317	9,374,173	
Deposits with original maturity of less than 3 months				-	
On unpaid dividend accounts			437,590	436,990	
Cash on hand			6,699	58,395	
Deposits with original maturity for more than 12 months	17,526,889	5,088,069			
Deposits with original maturity for more than 3 months but less than 12 months		-		-	
Margin money deposits	17 536 000	838,508 E 936 E77	EO OUE COC	25,346,337	
	17,526,889	5,926,577	58,995,606	35,215,895	



GSS INFOTECH LIMITED

	(Amc
S	
Note No- 9:FIXED ASSETS	
ED A	
9:FJ	
ş	
Note	

										(Amount in ₹)
		Gross Block Value	ck Value			Accumulated Depreciation	epreciation		Net Block Value	/alue
S.No. Particulars	As At 01-04-12	Additions	Deductions	As At 31-03-13	As At 01-04-12	Additions	Deductions	As At 31-03-13	As At 31-03-13	As At 31-03-12
A. TANGIBLE ASSETS:										
1 Computer Equipment	27,355,497	1,190,600	•	28,546,097	20,197,485	3,183,711	•	23,381,196	5,164,902	7,158,012
2 Furniture And Fixtures	6,111,762	15,660		6,127,422	4,273,049	338,008	•	4,611,057	1,516,365	1,838,713
3 Vehicles	6,396,341	•	٠	6,396,341	4,691,084	441,491	•	5,132,575	1,263,766	1,705,257
4 Plant and Machinery	4,591,319	61,809	-	4,653,128	1,911,129	390,942	•	2,302,072	2,351,056	2,680,189
Total (A)	44,454,919	1,268,069	•	45,722,988	31,072,748	4,354,152	•	35,426,900	10,296,088	13,382,171
B INTANGIBLE ASSETS:										
5 Goodwill	•			•	•			•		
6 Software	9,145,030			9,145,030	7,548,244	638,714	•	8,186,958	958,072	1,596,786
7 Copyrights	41,855,336		٠	41,855,336	6,301,235	8,371,067		14,672,302	27,183,034	35,554,101
Total (B)	51,000,366		•	51,000,366	13,849,479	9,009,782		22,859,260	28,141,106	37,150,887
GRAND TOTAL	95,455,285	1,268,069	•	96,723,354	44,922,226	13,363,934		58,286,160	38,437,193	50,533,058
Previous Year Total	352,617,384	2,837,901	260,000,000	95,455,285	94,242,944	49,987,046	99,307,765	44,922,226	50,533,059	258,374,439

* Deductions during the previous year includes the impairment of software



GSS INFOTECH LIMITED

Notes Forming Part of the Statement of Profit & Loss for the year ended 31st March 2013

PARTICULARS	Year ended 31st March, 2013	Year (9 months) ended 31st March, 2012
Note No. 15: Payanya from Operations	₹	₹
Note No-15: Revenue from Operations Sale of services		
a) Export Sales	398,766,843	412,076,316
b) Domestic sales	330,700,843	412,070,310
Other operating revenues		
other operating revenues	398,766,843	412,076,316
Note No -16: Other Income_		,,
nterest on Fixed Deposits	2,584,476	1,649,922
Miscellaneous Income	275,918	454,108
Gain on Exchange Rate Fluctuations	17,467,642	50,379,234
<u> </u>	20,328,035	52,483,263
lote No-17: Direct Cost		
oftware Expenses	64,545	368,961
subcontractor Expenses	61,904,179	216,957,182
Rent - Equipments	37,813,356	27,938,564
	99,782,080	245,264,707
Nets No 40: Formiero hamafita com anno		
Note No-18: Employee benefit expense		
Salaries And Allowances	175,418,025	139,306,526
Contribution to PF and Others	5,275,500	4,305,601
Managerial Remuneration	-	2,593,548
Recruitment & Training Expenses	4,068,835	3,309,462
mployee Welfare Expenses	2,225,018	1,280,094
delocation Expenses	494,655	96,531
	187,482,033	150,891,762
lote No-19: Financial Costs		
nterest Expenses	22,522,870	4,985,317
Other borrowing costs	3,946,598	3,297,694
	26,469,468	8,283,012
ote No-20: Other Expenses		
irectors' Sitting Fees	520,000	380,000
ank Service Charges	-	-
rinting And Stationery	621,978	2,162,325
elephone Expenses	980,516	1,021,990
nternet and Web Expenses	3,700,644	2,866,604
lent	14,251,154	13,284,850
nsurance	2,583,003	2,103,947
Rates And Taxes	1,404,074	1,691,044
icense, Immigration And Permits	4,984,392	5,353,088
ocal Conveyance and Vehicle Maintainence	2,174,265	1,261,156
epairs And Maintainence:		
- Buildings	728,743	1,542,392
- Machinery	222,028	224,300
- Others	1,028,549	1,118,101
ravel Expenses	9,677,391	12,125,115
Jtilities	3,602,893	2,694,983
rofessional Fees	9,835,128	16,287,601
uditor's Remuneration	1,514,387	1,124,400
dvertisement And Business Promotion	1,009,903	5,437,299
ad Debts Written Off	-	1,731,064
leeting Expenses	147,061	187,958
ieneral Office Expenses	3,067,654	1,790,605
oss on Exchange Rate Fluctuation	62,053,762	74,388,822
ote No-21: Tax Expenses:	02,033,762	74,300,822
urrent Tax (MAT)	-	-
urrent Tax Relating to Previous Years A/c	3,726,923	4,941,745
urrent rax helating to Frevious rears A/C		, , -
	-	=
let Current Tax	- 3,726,923	4,941,745
ess: MAT Credit Entitlements	- 3,726,923 (2,367,834)	- 4,941,745 (74,936,068)



GSS INFOTECH LIMITED NOTES FORMING PART OF THE STANDALONE FINANCIAL STATEMENTS

1. Corporate information:

GSS Infotech (GSS) is one of the fast growing managed IT Services companies, headquartered at Hyderabad, India. GSS operates worldwide through its offices in India, Middle East and the USA. A Pioneer in managed IT Services, GSS offers Cloud Enablement Services Remote Infrastructure and Application management services to customers across the globe. Over the years, GSS has established itself as a choice of providers with over 40 Fortune global customers covering Financial Services, Insurance, HealthCare, Education and Government industry segments.

A CMMI Level 5 company, GSS helps its customers reduce their CAPEX on infrastructure and helps convert it to manageable operational expense, leveraging its premier partnerships with leading technology providers such as Microsoft, CISCO, HP, Symantec, VMWARE, BMC and NetApp. GSS Infotech offers consulting services to help customers choose the right cloud deployment models, migrates application portfolio to the cloud environment, ensures functional and performance equivalence of applications through its independent validation and verification services and also offers remote application & infrastructure monitoring and management services through its Global Operations Command Center in Hyderabad, India.

GSS Infotech, with an ambitious inorganic growth strategy, has been very successful through a spate of acquisitions in the USA. The company has been successful in integrating all of its overseas acquisitions and creating a globally integrated Infrastructure Management Services practice. GSS is now well positioned to capitalize on the emerging technology trends in the cloud computing arena leveraging its unparalleled expertize in Infrastructure Virtualization, Remote Infrastructure Management, Cloud Consulting and Migration services. The company offers world class services propelled by over 700 consultants consisting of MCSE's, BS-25999 certified professionals, VMware VCP's, Remedy CA, CCNA, CCNP, CCSE, CCVP, CCIE, CISSP, BMC Control-M professionals with Consulting, Deployment and Management expertise.

GSS Infotech provides pragmatic and unique solutions to customers looking for excellence and high-quality. Our Thought Leadership, Responsiveness, Passion and Professionalism to work as a 'Virtual Extension' to customer's business has always been acknowledged to be a great strength, by our customers.

2. Basis of Preparation:

The financial statements are prepared in accordance with Indian Generally Accepted Principles (GAAP) under the historical cost convention on the accrual basis. The Company has prepared the financial statements to comply in all material respects with the accounting standards notified under the Companies (Accounting Standards) Rules, 2006 (as amended) and relevant provisions of the Companies Act, 1956.

2.1 Summary of significant accounting policies:

Presentation and disclosure of financial statements

The preparation of financial statements in conformity with GAAP requires management to make estimates and assumptions that affect the reported balances of assets and liabilities and disclosures relating to contingent assets and liabilities as at the date of the financial statements and reported amounts of income and expenses during the period. Examples of such estimates include provision for doubtful debts, future obligations under employee retirement benefit plans, income taxes, and the useful lives of fixed assets and intangible assets

a) Use of Estimates:

The preparation of financial statements in conformity with Indian GAAP requires management to make judgments, estimates and assumptions that affect the reported amounts of revenues, expenses, assets and liabilities and the disclosure of contingent liabilities at the end of the reporting period. Although these estimates are based on the management's best knowledge of current events and actions, uncertainty about these assumptions



and estimates could result in the outcomes requiring a material judgment to the carrying amounts of assets or liabilities in future periods. Examples of such estimates include provision for doubtful debts, future obligations under employee retirement benefit plans, income taxes, and the useful lives of fixed assets and intangible assets.

b) Fixed Assets, Intangible Assets and Capital work in progress:

Fixed assets are stated at cost, net of accumulated depreciation and accumulated impairment losses, if any. All costs, directly attributable to bringing the asset to the present condition for its intended use of assets, are capitalized.

Intangible assets are stated at the cost of acquisition /development of such assets and are carried at cost less accumulated amortization and impairment.

Capital work in progress comprises outstanding advances paid to acquire fixed assets, and the cost of fixed assets that are not yet ready for their intended use at the balance sheet date.

c) Depreciation and amortization:

Depreciation on fixed assets has been provided on written down method and depreciation on assets acquired during the year is provided on pro-rata basis at the rates specified in schedule XIV of the Companies Act, 1956 or at the rates based on their estimated useful lives of the assets.

Intangible assets are amortized over their respective individual estimated useful lives on a straight line basis commencing from the date the asset is available to the Company for its use.

d) Impairment of tangible and intangible assets:

The Company assess at each reporting date whether there is an indication that the assets are impaired. If any indication exists or when an annual impairment testing for an asset is required, the Company estimates the asset's recoverable amount. Assets recoverable amount is higher of asset's or Cash generating unit's (CGU) net selling price and its value in use.

The carrying amount of assets are being tested on annual basis for impairment so as to determine the provision required for impairment loss, if any, or for reversal of the provision, if any required on account of impairment loss recognized in previous periods.

e) Revenue recognition:

Revenue from Software Development on fixed-price, fixed time frame contracts, where there is no uncertainty as to the measurement or collectability of consideration is recognized as per the percentage of completion method. On time and material contracts, revenue is recognized as the related services are rendered. Provision for estimated losses, if any, on uncompleted contracts are recorded in the period in which such losses become probable based on the current estimates. Annual technical services revenue and revenue from fixed price maintenance contracts are recognized proportionately over the period in which services are rendered. Revenue from the sale of user licenses for software applications is recognized on transfer of the title in the user license, except multiple element contracts, where revenue is recognized as per the percentage of completion method.

Profit on sale of investments is recorded on transfer of title from the company and is determined as the difference between the sales price and the then carrying value of the investment. Dividend income is recognised where the company's right to receive dividend is established. Interest and Other Income is recognised on accrual basis.

f) Expenditure and provisions:

All items of expenditure are accounted on accrual basis. Provisions are made for all known losses and liabilities, which involves substantial degree of estimation in measurement and when there is present obligation as a result of past events and it is probable that there will be an outflow of resources.

g) Investments

Investments are classified into current investments and long term Investments. Current investments are carried at the lower of cost or market value. Any reduction in carrying amount and any reversals of such reduction are charged or credited to the profit and loss account. Long-term investments are carried at cost less provision made to recognize any decline, other than temporary, in the value of such investments.



h) Foreign Currency Transactions:

Revenue from overseas clients and collections deposited are recorded at the exchange rate as at the date of the respective transactions. Expenditure in foreign currency during the year is accounted at the exchange rate prevalent when such expenditure is incurred. The exchange differences arising on the foreign currency transactions during the year are recognized as income or expenses in the period in which they arise.

Non-Monetary assets and liabilities are translated at the rate on the date of the transaction.

Current assets and Current Liabilities denominated in foreign currency are translated at the exchange rate prevalent at that date of the Balance Sheet. The resulting differences are also recorded in the Profit and Loss Account.

The operations of foreign branches of the company are of integral in nature and the financial statements of these branches are translated using the same principles and procedures of the head office. The resulting net exchange difference on translation is also recorded in the Profit and Loss Account.

i) Taxes on Income:

Tax expense for the year comprises of current tax and deferred tax. Current taxes are measured at the amounts expected to be paid using the applicable tax rates and tax laws. Deferred tax assets and liabilities are measured using tax rates and tax laws that have been enacted or substantively enacted by the balance sheet date. The effect on deferred tax assets and liabilities of a change in tax rates is recognized in the profit and loss account in the year of change. Deferred tax assets and deferred tax liabilities are recognized for the future tax consequences attributable to differences between the financial statements carrying amounts of existing assets and liabilities and their respective tax bases.

j) Employee Benefits

Short Term Benefits:

Short Term Employee Benefits, at the undiscounted amount in the year in which the services have been rendered, are charged off to the Profit and Loss Account.

Long Term Benefits:

Provident Fund:

Eligible employees receive benefit from matching contribution from the employer to Government Provident Fund Scheme, which is a defined benefit plan. Both the employee and company make monthly contributions to the Provident Fund plan equal to specified percentage of the employee's salary.

Gratuity:

In accordance with Payment of Gratuity Act 1972, the company provides for Gratuity, a defined benefit plan covering eligible employees. The Gratuity plan provides a lump sum payment to eligible employees on retirement, death, incapacitation or termination of employment, of an amount based on the respective employee salary and the tenure of the employment with company. In this regard the Company is contributing its liability to the Gratuity Fund maintained under a master policy with Life Insurance Corporation of India, as advised from time to time. The provision is made for difference if any, between the liabilities determined under actuarial valuation carried out under Projected Unit Credit Method and the value of funds at the balance sheet date.



Leave Encashment:

The company provides for unutilized encashable earned leave based on the undiscounted value of such leave balance eligible for carry forward as per the policy of the company.

Terminal Benefits:

Terminal Benefits to employees are recognized as an expense as and when incurred.

k) Borrowing Costs:

Borrowing costs that are attributable to the acquisition of a qualifying asset are capitalized as part of cost of such asset till such time as the asset is ready for its intended use. Other borrowing costs are recognized as expense for the period.

I) Leases:

Lease of assets under which all the risks and rewards of ownership are effectively retained by the Lessor are classified as operating leases. Lease Payments under operating leases are recognized as an expense on a straight line basis over the period of lease.

m) Proposed Dividend:

Dividends, if any as recommended by the Board of Directors are accounted in the books of account, pending approval of the members at the Annual General Meeting.

n) Earnings Per Share:

The basic earnings per share are calculated considering the weighted average number of equity shares outstanding during the year.

The diluted earnings per share is calculated considering the effects of potential equity shares on net profits after tax for the year and weighted average number of equity shares outstanding during the year.

o) Contingent Liabilities and Contingent Assets:

Contingent Liabilities, which are possible or present obligations that may but probably will not require outflow of resources, are not recognized but are disclosed in the Notes to Accounts to the financial statement. Contingent Assets are neither recognized not disclosed in the financial statements.

p) Measurement of EBITDA

As permitted by the Guidance note on Revised Schedule VI to the Companies Act, 1956 the company has elected to present earnings before interest, tax, depreciation and amortization (EBITDA) as a separate line item on the face of statement of profit and loss. The Company measures EBITDA on the basis of profit/ (loss) from continuing operations. In its measurement the company does not include depreciation and amortization expense, finance cost and tax expenses.

2.2 NOTES TO ACCOUNTS:

1. Closure of Accounting Year

For the current period the company closed its financial year as of 31st March, 2013 for a period of 12 months. The company closed the previous year financial statements for 9months ended 31, March, 2012. Therefore the figures as of 31st March, 2013 are not comparable to the previous years figures.

2. The figures are rounded off to the nearest rupee and figures of the previous year are regrouped and reclassified wherever necessary to confirm to the current year figures.



3. In the current year, the gains on account of exchange fluctuations on advances have been credited to the exchange fluctuation reserve account, as the management feels that the gains are of temporary nature and have occurred in a magnitude disproportionate to the normal course of business. This was as a result of adopting a conservative approach to enable consistency in the reported earnings for the period.

4. Contingent Liabilities:

i.) Against Bank Guarantees issued by Banks towards financial and performance guarantees outstanding as at 31st March, 2013 amounts R3,66,23,266/-/- (Previous Year: R6,59,02,266-)

5. Claims Not Acknowledged as Debts:

On account of disputed Income Tax demand, not acknowledged as debt by the company RNIL (Previous Year 'NIL).

6. Advances to Subsidiaries:

- a) The Company has given advances to its wholly owned subsidiary viz., GSS Infotech Inc and GSS IT Solutions Private Limited with no specific repayment schedule.
- b) Information pursuant to clause 32 of Listing Agreement with Stock exchanges w.r.t. Loan and Advances in the nature of loans to wholly owned subsidiaries is as given below:

	Bala as o		Maximum Bala during th	nce Outstanding e year
Particulars	31.03.2013	31.03.2012	31.03.2013	31.03.2012
	R	R	R	F
GSS Infotech Inc.	12,24,95,132	32,43,390	12,55,41,433	1,40,61,32,910
GSS IT Solutions Private Limited	2,43,92,064	2,30,74,512	2,87,01,873	2,48,18,543

7. Employee Stock Options:

The Board proposed to introduce the new ESOS scheme 2013 in place of ESOS 2010 being non vesting of options by the eligible employees due to the share price fallen drastically during the financial year and all eligible employees surrendered their options. Thus, the board decided to scrap the existing ESOS 2010 scheme.

8. Details of Remuneration to Auditors:

Particulars	2012-13	2011-12
	R	R
As Auditor	12,00,000	9,00,000
For taxation matters	-	-
For Certifications	1,00,000	2,00,000
For reimbursement of expenses	14,387	24,400
Total	13,14,387	11,24,400

9. Employee Benefits:

Defined Contribution Schemes:

The Contributions to Employees Provident Funds and Miscellaneous Provisions Act, 1952 made and charged off during the year is R52,75,500/- (Previous Year: R43,05,601/-)



Defined Benefit Plans:

Leave Encashment:

The Present value of obligation in respect of Earned Leave Encashment payable to employees on termination is determined, recognized and charged off during the year are as under:

Particulars	2012-13	2011-12
	R	R
Expenses recognized during the year	9,37,515	2,78,167
Present value of obligation at the year end	23,28,269	28,03,526

Gratuity:

The Present value of obligation in respect of Gratuity to employees on termination is determined based on actuarial valuation using Projected Unit Credit Method.

The Company has created GSS Infotech Ltd Employee Group Gratuity Assurance Scheme Trust (GSSGGAST) to implement gratuity scheme and contributions are being made to the designated scheme operated by LIC of India.

The details of obligation and funded assets are as under:

Particulars	2012-13	2011-12
	R	R
Expenses recognized during the year	6,72,160	2,94,905
Present value of obligation at the year end	19,75,707	23,07,715
Value Present value of Planned Assets at the year end	20,21,799	26,04,999
Liability at the year end	_	_

Tax Expense:

- i) Current Income tax represents tax on income payable as per relevant statutes of the respective countries recognised and provided.
- ii) Minimum Alternate Tax Credit, where there is certainty in availing the tax credit against the taxes on income paid, are recognised and shown as "MAT Credit Entitlement" under Loans and Advances in the financial statements.

iii) Deferred Tax:

Particulars	Deferred Tax
	Liability/(Asset)
	in R
Timing Difference on Account of WDV of assets	14,720,198
Timing Difference on Account of Provision of Leave Encashment	(2,328,269)
Timing Difference on Account of Loss Carry forward	(243,872,070)
Timing difference (a)	(231,480,141)
Deferred Tax Asset as on 31.03.2013 @ 30.9% on (a)	(71,527,364)
Less: Deffered Tax Asset as on 31.03.2012	(69,159,530)
Asset Provided During the year	(2,367,834)



10. Note on Exceptional Item:

"The Company had given an advance amounting to R9,27,50,000 to certain parties towards fulfilment of certain obligations. However, the said obligation was not fulfilled and the Company, despite its best efforts and initiating legal action, could not realize R7,79,50,000/- hence these amounts accordingly became unrealizable.

Considering all the facts, the Board had passed resolution confirming the write offs during the current year in the Books of Account.

- 11. There are no dues to Micro and Small Enterprises as on 31st March, 2013.
- **12.** The Balances of Trade receivables, Loans and Advances and Trade payables are subject to confirmation and consequential adjustment if any required.

13. Current Assets and Loans and Advances:

In the opinion of the Board of Directors the Current assets, Loans and advances have a value realization in the ordinary course of business at least equal to the amount at which they are stated and provision for all known liabilities has been made.

14. The Ministry of Corporate Affairs, Government of India, vide General circular No.2 and 3 dated 8th February 2011 and 21st February 2011 respectively has granted a general exemption from compliance with section 211 of the Companies Act, 1956. Subject to fulfillment of conditions stipulated in the circular, the Company has satisfied the conditions stipulated in the circular and hence entitled to exemption. Necessary information relating to subsidiaries has been included in Consolidation of Financial statements.

15. Leases:

The Company has operating lease for office premises, which is renewable on a periodical basis and cancellable at its option. Rental expenses for operating lease recognized in Profit and Loss account is R15,070,872/- (Previous Year R13,284,850/-)

The future minimum lease payments are as given below:

Particulars	2012-13	2011-12
	R	R
Not later than one year	5,02,83,007	8,38,00,027
Later than one year and not later than five years	5,50,84,281	7,52,36,847
Later than five years	_	_

16. Details of Balances with Non-Scheduled Banks:

				um Balance during the year
Name of the Bank's	As at 31.03.2013	As at 31.03.2012	2012-13	2011-12
	R	R	R	R
Harris Bank	1,317,972	3,95,804	1,26,55,925	3,33,71,322
HSBC, Dubai	4,45,013	9,46,515	61,37,979	56,99,600
IndianBank, Singapore	1,73,536	1,65,196	1,62,959	3,69,938
SBI Bank, Bangladesh	35,16,453	33,60,613	46,23,311	33,12,766



17. Segment Reporting:

Business Segments:

The Company operates in a single business segment i.e., Software Services.

Geographical Segments:

Particulars	2012-2013	2011-12
	R	R
Business from United States of America	23,99,05,168	25,30,98,969
Business from Middle East	2,12,79,689	1,79,17,143
Business from Singapore	33,67,434	16,11,137
Business from Bangladesh	4,11,64,434	4,41,58,266
Domestic	9,30,50,118	9,52,90,801
Total	39,87,66,843	41,20,76,316

Note: The Company does not track its assets and liabilities by geographical areas.

18. Transactions with Related Parties:

The List of Related parties with whom transactions have taken place and nature of relationship is:

A) List of Related Parties:

- i) Subsidiaries:
 - a) GSS Infotech Inc (A Delaware Company)
 - b) GSS IT Solutions Private Limited
- ii) Step down Subsidiaries:
- Infovision Technologies, inc
- Infospectrum Consulting Inc
- GSS Infotech CT Inc (formerly System Dynamix Corporation)
- GSS Infotech NY Inc (formerly ATEC Group)
- ı Infovista TechnologiesInc
- I Technovant Inc
- i GCI Systems Inc
- ı Veloce Group LLC
- iii) Key Management Personnel:

a)	Mr. Bhargav Marepally	Chief Executive Officer
		And Managing Director

b) Mr. Ramesh Yerramsetti Director



B) Transactions with Related Parties:

	2012-13			2011-12
	Amount	Outstanding	Amount	Outstanding
Particulars	During the year	as at 31.03.2013	During the year	as at 31.03.2012
	R	R	R	R
Managerial				
remuneration to Key				
Management Personnel	_	_	25,93,548	_
Investment in capital of				
Subsidiaries	73,62,000	2,22,28,79,720	1,40,61,32,910	2, 21,55,17,720
Advances to Subsidiaries	12,05,69,294	14,68,87,196	_	2,63,17,902
Sales to Subsidiaries	10,28,78,914	23,22,98,602	33,85,57,678	26,61,00,657
Loan Received	_	30,98,042	3,10,30,000	35,00,000
Repayment of Loan Received	4,01,958	_	6,50,30,000	_

C) Disclosures in respect of transactions which are more than 10% of the total transactions of the same type with related party during the year.

Nature of Transaction	Name of the Party	2012 -13	2011 -12
		R	R
Managerial Remuneration	Bhargav Marepally	_	6,00,000
	Ramesh Yerramsetti	_	19,93,548
Advances to subsidiaries	GSS Infotech Inc.	12,24,95,132	32,43,390
	GSS IT Solutions Pvt ltd	2,43,92,064	2,30,74,512
Sales to subsidiaries	GSS Infotech Inc	10,28,78,914	33,85,57,678
Investment In Subsidiaries	GSS Infotech Inc(Delaware)	73,62,000	NIL
Loan Received	Ramesh Yerramsetti	_	5,00,000
Repayment of Loan Received	Ramesh Yerramsetti	3,79,558	5,00,000
Loan Received	Bhargav Marepally	_	25,30,000
Repayment of Loan Received	Bhargav Marepally	22,400	45,30,000

21. EARNINGS PER SHARE (EPS):

The Numerator and denominator used to calculate Earnings Per Share:

	Particulars	2012-13	2011-12
Α.	EARNINGS:	R	R
	Profit attributable to Equity Shareholders	(4,93,65,487)	(15,49,53,681)
В.	NO.OF SHARES:		
	Weighted average number of Equity Shares outstanding during the year (No s) – Basic	1,41,36,843	1,41,36,843
	Weighted Average number of Equity shares arising out of outstanding stock options that have diluting effect on Earnings Per Share	28,00,000	_
	Weighted average number of Equity Shares outstanding during the year – Diluted	1,69,36,843	1,41,36,843



C. **EARNINGS PER SHARE:**

Earnings per Share of Par Value R10/- each – Basic	(3.49)	(10.96)
Earnings per Share of Par Value R10/- each – Diluted	(2.91)	(10.96)

22. Additional information as required under Part-II of Schedule VI of the Companies Act, 1956:

		2012-13	2011-12
1.	Expenditure in Foreign Currency Towards: (On Accrual basis)	R	R
	Travelling Expenses	49,12,137	75,13,503
	Foreign Branch Expenses incurred abroad	15,83,23,979	21,97,78,020
3.	Earnings in Foreign Exchange: (On Accrual Basis)		
	FOB Value of Exports	30,57,16,725	32,21,86,978
4.	CIF Value of Imports		
	Capital goods	Nil	Nil
5.	Remittance of Dividend in Foreign Currency:		
	No. of Shareholders	Nil	Nil
	No. of Shares Held (Nos.)	Nil	Nil
	Amount of Dividend paid (Net of Tax)	Nil	Nil

6. The other particulars as required are not given as the same are not applicable to the Company for the Current Year.

23. **Rounding off & Regrouping:**

The previous year's figures have been regrouped where necessary to correspond with current year's figures. The figures are rounded off to the nearest rupee. The financial statements are prepared as per the Revised Schedule VI effective from 1st April 2011 for preparation of financial statements, which has significant impact on the disclosures and presentations made in the financial statements. There are, however, no material issues requiring presentation of specific reconciliation statements.

24. The Notes referred to in the financial statements form an integral part of Accounts.

For Sarath & Associates for GSS Infotech Limited **Chartered Accountants** Sd/-Firm Regn No: 005120S

Mr. Bhargav Marepally Mr. Ramesh Yerramsetti CEO & Managing Director Sd/-Director

S Srinivas Partner

Membership No: 202471

Sd/-

Sd/-

Place: Hyderabad R.S.Kalyan Bhaskar Date: 30.05.2013 **Company Secretary**



Statement pursuant to exemption received under Section 212(8) (iv) of the Companies Act, 1956 relating to Subsidiary Companies

S.No.	Particulars	GSS Infotech Inc	GSS IT
		(A Delaware Company)*	Solutions Pvt Ltd
1	Reported Currency	R	R
2	Capital	11,704,337	100,000
3	Reserves	2,447,291,043	9,810
4	Total Assets	3,202,605,293	28,312,689
5	Total Liabilities	996,040,824	28,202,879
6	Investments	-	-
7	Turnover	2,655,013,972	2,69,03,715
8	Profit/(Loss) Before Taxation	(16,999,958)	8,296,498
9	Provision for taxation	-	1,342,614
10	Profit/(Loss) After Taxation	(16,999,958)	6,953,884
11	Proposed dividend	-	-
12	Country	USA	INDIA

^{*} Includes subsidiaries and step subsidiaries



GSS INFOTECH LIMITED

Level-5, Block-2, Cyber Pearl, Madhapur, Hyderabad- 500081

Proxy Form

Regd. Folio No.			Depository Participant	:ID*		
No. of Shares held			Client ID*			
I/ wehereby appoint			be	ing a member	r of GSS Infotech Limited	
	d vote for me/ us ibowli, ISB Road,	s on my / our beha Hyderabad 500 032	of Ilf at the AGM at Ellaa Suit I to be held on		•	
As witness my /our hand (s) this Day of 2013						
Signed by the said					stamp	
* Applicable for investors 		GSS INFOT	ECH LIMITED Madhapur, Hyderabad- 500	0081		
	Annual (e Slip for the n 19 th July, 2013 at 10.00 A.N	м.		
Regd. Folio No.			Depository Participant	ID*		
No. of Shares held		Client ID*				
Name of the Shareho	lder					
Name of Proxy						
Signature of the Mem	ber/ Proxy					

I hereby record my presence at the AGM of the Company held on Friday, 19th July, 2013 at 10.00 A.M. and at any adjournment thereof at Ellaa Suites, Jasmine Banquet Hall, Hill Ridge Springs, 25 Kancha, Gachibowli, ISB Road, Hyderabad - 500 032

Signature of the member or proxy attending the meeting:

If member, please sign here:

If proxy, please sign here:

Note: This form should be signed and handed over at the meeting venue. No duplicate attendance slip will be issued at the meeting hall. You are requested to bring copy of the annual report to the meeting.

BOOK-POST

If undelivered please return this copy to the following address

GSS Infotech Ltd.

Cyber Pearl, Block '2', 5th Floor - 01, HITEC City, Madhapur, Hyderabad - 500 081, India.

Ph: +91 40 44556600 Fax: +91 40 40028703 www.gssinfotech.com