



# **Registered Office:**

**MEDIAONE** Global Entertainment Limited No.59, Vijayaraghava Road, T.Nagar, Chennai - 600 017. India.

# Branch Office:

MEDIAONE Global Entertainment Limited, F-113, CENTRAL Chambers - 5B, 2nd Main Gandhi Nagar, Bangalore - 560 009.



**Overseas Subsidiary: MEDIAONE Global Limited** 8th Floor Crown House North Circular Road, London, NW 10-7 PN

# **Distribution Office:**

**MEDIAONE Global Entertainment Limited** # 19. Cheran Palace, Door No.9, Gopalapuram, Coimbatore - 641 018.

www.mediaonegtobal.in



# **Board Directors**



Mr.Suryaraj Kumar Chairman & Managing Director



Mr. T.Venkateswara Rao Independent Director



Mr.Bomi Kavina Independent Director



Mr. Thomas Kuruvilla Independent Director



# Management



Mr. Suryaraj Kumar Chairman & Managing Director



Mr. J. Kumara Swamy COO



Mr. G. Benedict Victor CFO & Company Secretary

# Management Staff





# **Chairman Statement**



Dear Shareholders,

Greetings!

It gives me immense pleasure to present my views on the Media & Entertainment Industry and the achievements of your Company for the financial year 2007-08.

#### **Overall Industry Scenario**

The Indian media and entertainment industry is one of the fastest growing sectors of the Indian economy. It has benefitted from the economic growth and rising income levels in the country, and is in a crucial phase of transformation.

The financial year 2007-08 was a good year for the industry and it was characterized by consolidation, realignment and growth in most segments of the industry. Further, the media and entertainment industry is expected to grow faster than India's GDP growth and consequently more expenditure are also expected upgrading this sector.

India is seen as a source of intellectual capital. In the last few years, Government has been very keen in promoting public private partnerships in exploring new opportunities for intensifying the rapid growth in the various sectors of the Indian Economy. Competing with the world economy, India has been one of the world's fastest growing economies, with an average GDP growth rate of close to 7%. We are excited that India is poised to maintain this growth rate and this innovative approach would enable media and entertainment sector to open doors for global investment.



A joint report on this industry by the Federation of Indian Chambers of Commerce and Industry (FICCI) and Pricewaterhouse (PWC) stated: "In 2007-08, the Indian media and entertainment industry grew 17 percent over the previous year touching the \$11.92 billion mark". According to an expert in the industry that is the largest in the world in terms of the number of films produced, worth \$2.12 billion in 2006. It is estimated to grow at a CAGR of 16 percent to \$4.42 billion by 2011. Other entertainment content areas like music and television also have huge potential in the international market. According to an estimate, the total value of Indian content sold overseas is over \$20 crores in a year. This is expected to grow over 20% every year."

# Media & Entertainment Industry - in the near Future

The media and entertainment industry has been witnessing a transformation empowered by technological advancements, new delivery platforms and increasing diversity in content. Digital technology is advancing at an everincreasing pace. Innovative technologies have boosted the media industry to bring a turnaround whereby remarkable achievements have been made by many leading DTH (Direct to Home) operators in competing among themselves for providing the best package for the consumer, which could lead to a driving challenge for the industry.

Consumer expectations are also changing fast. Although consumers are likely to spend more on media and entertainment in the future, they are increasingly going to be attracted to products that give them more control, choice and pricing flexibility. Consumers are becoming more aware on the pricing methodology and the quality content which would indeed enable only novel media and entertainment companies to sustain in this global competitiveness.

# **Review of Performance**

I am happy to report that we have posted a 63% growth in revenues this year. Our consolidated revenues for the year have increased from Rs.59 crores to Rs.96 crores for the year ended 30th June 2008. Our consolidated operating profit has increased by 54% to Rs. 5.45 crores from Rs.3.55 crores as compared to the previous year. Profit after tax increased by a phenomenal 96% year on year to touch Rs.4.90 crores versus last year's figure of Rs.2.50 crores. Acknowledging this significant growth, the Board has recommended a dividend of 6% for the financial year ended June 30th 2008. The outflow on account of dividend and allied distribution tax would be Rs.0.13 Crores.

# **Our Business Divisions**

In order to map our specialised offerings better with the market opportunities, we have streamlined our business divisions into Production, Distribution, Exhibition and Events.

# Production

Under Production, we have been actively producing Feature Films and Television Content for leading TV Channels. During the year the company has produced "DHAAM DHOOM", a Tamil feature film starring Jayam Ravi, Kangana Ranaut, Laxmi Rai, Directed by Late. Jeeva and Music which was composed by Harris Jayaraj has been a great success. Another feature film has been "TELLING LIES" (English Film), starring Melony Brown (Spice Girl), Jason Fleming and Directed by Antra Bharadwaj, has also been a successful production. These films has been in addition to our past productions like PROVOKED – (English) 2007 RAMJI LONDONWALE – (Hindi) 2005 SAJNI – (Kannada) 2007.Apart from film productions, we have also been successful in producing content for leading channels and to name a few would be "Alaipayuthe" for Jaya TV, "Keladi Kanmani" and "Vegam Vivegam" for Vasanth TV, "Avalukun Oru Manam" for ZEE (tamil), "Theem Tarikita" for Kalaignar TV, were some of the programmes done during the year. Our past Television programmes, have been "Visswarupam " for Raj TV, Geetanjali for ZEE (Kanada), "Kichchu" for E TV Kanada,



"Swabhimana " for ZEE (Kanada), "Krishnapaksham" for Surya TV – SUN Network. Many more such programmes are on the anvil and our company is in the process of signing contacts with a few more channels early next year.

### Distribution

Your company's core competency has been distribution and this has certainly helped the company in taking up distribution of English and Hindi films during the year. To name a few English Films like "Hancock", "Forbidden Kingdom", "Mummy III" have done successfully well, apart from some Hindi Films distributed. The company now plans to focus more in distributing more English Films and has tied up with a leading company, for distributing new releases of English films. The company is confident of bringing a turnaround in its Distribution Business

#### Exhibition

Mediaone's ultimatum lies in becoming an "Asset Based Media & Entertainment Company" and has ventured into acquiring theatres in and around B1 and B2 centres, with a prime focus of converting these theatres into modern digital theatres with state of the art viewing experience, coupled with exquisite ambiance and amble parking facilities. This innovative approach would enable Mediaone to screen new movies simultaneously in "B1 and B2 centers" at par with "A centers" by extending an opportunity to viewers across various categories of centers in Tamil Nadu to view the movie on the same day of release. The idea behind such new venture would be in beating piracy, encashing on the initial publicity and connectivity through digital network. Mediaone's first owned "Balaji theatre" is nearing completion and will start generating revenue early next year. Apart from this, a few more theatres have also been shortlisted and will be finalised in the due course.

#### Events

During the year Mediaone had actively partnered with Spellbound-an event management company in sponsoring "Snow Ball", a unique event of its own which took place during the peak summer season at Island Ground in Chennai and at Jail Ground Gandhipuram, Coimbatore. Mediaone has active plans line-up for current year in sponsoring many more events like film-fare awards, Bravo awards, etc. Mediaone is also in active talks with leading Event Management Companies for conducting of many more events during the year.

#### **Corporate Governance**

The Company adheres with Corporate Governance Code as laid down by SEBI and Stock Exchanges. To further strength our Corporate Governance, a set of guidelines has been laid down and the same followed by the Board of Directors and the Management of the Company to create value for the stakeholders. Your Company respects and strives hard to meet the objectives of good corporate governance. Our Commitments and social responsibility in all dealings with customers, Government authorities, suppliers, employees and other stakeholders enable us to achieve our objectives of good Corporate Governance.

# Outlook for the future

With the Indian Media and Entertainment (M&E) industry poised to enter a golden era, I am confident that India would become one of the largest markets in the world, seeing a potential growth of over 18%-19% per cent against 6% -7% globally.



The Indian film industry, with over 3 billion admissions per annum, is the largest in the world, in terms of number of films produced per year. This industry, which was worth US\$ 2.12 billion in 2006, is estimated to grow at a CAGR of 16 per cent to US\$ 4.42 billion by 2011.

Advancements in technology along with a rise in consumer income and change in consumption patterns has led a massive shift in all spheres of the film industry - production, exhibition, distribution and marketing. One perceptible change has been the rapid growth of multiplexes, which meets consumer demand for quality entertainment and has also helped boost production of niche films targeted at niche audiences.

Simultaneously, Television Channels have been competing among themselves to give the best for the viewers', wherein most of the Indians have a 'Home - Office - Home 'life and that wouldn't change much. Hence Television is something that would not stop growing and there is sort of mimicking localization effect which seems to work very well. One successful show in Hindi or English - converts into a regional show and attracts the local audience glued to the TV. Even with poor service from cable operators or DTH, people can live without food but not without TV. Moreover, the Indian Television form part of the top ten advertising categories and the penetration rate of cable TV in Indian householder has been one of the key drivers for the boom in the Indian Television Industry.

Mediaone plans to encash on this opportunity and will ensure in bringing out good films and focus more in creating content for the most popular channels. Apart from its existing business of Production, Distribution and Content generation for TV Channels, Mediaone also focuses in acquiring chain of theatres in the market as a "Value for Money" proposition, differentiating itself from the other theatres by providing the state of art technology and ambience to the deserving audience and branding theses theatres the umbrella of "Mediaone", which will be a standout from other theatres in terms of best Interiors, upgraded canteen facility, unique digital movie experience at an economical cost.

#### **Our Commitment**

The key for our success has been our people, comprising of a team of young creative, dynamic & innovative professionals determined to excel. We as a team are always committed to our shareholders, bankers, customers and to everyone associated with our company. We do hope that with your continued support, we would be able to rise up and deliver to your expectation always.

With best wishes,

Suryaraj Kumar Chairman & Managing Director



# **Mission**

- Positioning Mediaone in the Global Map by setting a benchmark for quality and innovative content to discerning audience worldwide.
- To be a stand out in the Exhibition Theatre business.
- State of the Art technology in renovating and refurbishing of existing theatres in Upcoming center.
- Distribution of worldwide releases of films through improvised distribution Network.

# Vision

"Unique media content with end to end solution in Entertainment' industry to compete globally"



# Contents

	Pg.No.
Corporate Information	1
Notice of Annual General Meeting	2
Financial Highlights	4
Directors' Report	5
Corporate Governance	10
Shareholder's information	13
Management Discussion & Analysis	17
Auditors' Report	19
Balance Sheet	22
Profit and loss account	23
Schedules	24
Significant Accounting Policies & Notes on Accounts	32
Balance sheet abstract and Company's general business profile	35
Statement of cash flows	36
Statement pursuant to section 212 of the Companies Act, 1956 relating to subsidiary Company	37
Financial statements of subsidiary	42
Consolidated Auditors' Report	47
Consolidated Financials	48
Proxy form / Attendance slip	59

-----

00000 (MAR)



# **Corporate Information**

**Registered Office:** Mediaone Global Entertainment Limited, No.59, Vijayaraghava Road, T.Nagar, Chennai 600017. Tel: 044-42148005 Fax : 044-42146321 www.mediaoneglobal.in

# **Branch Office**

5-B Central Chambers 5th Floor, F-113 2nd Main Road, Gandhi Nagar Bangalore 560 009.

# **Statutory Auditors**

R.P.Madhu & Co **Chartered Accountants** W-41, (Old # 124) III Avenue, Annanagar Chennai 600040.

#### Bankers

THE LAKSHMI VILAS BANK Cathedral Road Branch

70 Cathedral Road Chennai 600086

# **VIJAYA BANK**

Egmore Branch 123 Dugar Towers Rukmani Lakshmipathy Road, Egmore, Chennai 600008

# **VIJAYA BANK**

P.B. No.9934, 34, 1st Floor Hariram Complex K.G.Road, Bangalore 560009.

# Subsidiary Mediaone Global Limited, 9th Floor, Crown House # 60 North Circular Road,

London NW 10-7 PN.

Internal Auditors MRC & Associates **Chartered Accountants** No.51, (New No.8) 1st Floor, Gajapathy Nagar, Shenoy Nagar Chennai 600030.

**Registrars & Share Transfer Agents Cameo Corporate Services Ltd** Subramanian Building, #1, Club House Road, Chennai - 600002.

Legal Advisor P.D.Audikesavalu, Advocate Catholic Centre Building, 64, Armenian Street, Chennai 600002.

and the second second



# Notice

Notice is hereby given that the 27th Annual General meeting of the Shareholders of MEDIAONE GLOBAL ENTERTAINMENT LIMITED will be held at 11.30 A.M. on Wednesday, the 24th December, 2008 at Hotel Guru, 69, Rukumani Lakshmipathy Salai (Marshall Road), Egmore, Chennai 600008 to transact the following business :

# **Ordinary Business:**

- 1. To consider and adopt the Balance Sheet as at 30th June 2008 and the Profit and Loss Account for the period ended 30th June 2008 along with the Schedules, the report of the Directors and Auditors thereon.
- 2. To declare dividend
- 3. To appoint a Director in the place of Mr. Bomi Kavina, who retires by rotation and being eligible, offers himself for reappointment.
- 4. To consider and if thought fit, to pass with or without modification(s), the following resolution as an Ordinary Resolution;

"RESOLVED THAT M/s. R. P. Madhu & Co.,, Chartered Accountants, the retiring auditors of the Company, be and are hereby re-appointed as Auditors of the Company to hold office from the conclusion of this meeting until the conclusion of the next Annual General Meeting of the company on such remuneration as may be decided by the Board of Directors plus reimbursement of actual travel and other out-of-pocket expenses."

# **Special Business:**

To consider and, if thought fit, to pass, with or without modification, the following resolution which will be proposed as an Ordinary Resolution:

5. "RESOLVED THAT subject to the provisions of Section 198, 269 309,310 Schedule XIII and other applicable provisions, if any, of the Companies Act, 1956 the approval of the Members be and is hereby given for revision and re-fixing within the overall limit specified under Schedule XIII of the Companies Act, 1956 the remuneration payable to Mr. Suryaraj Kumar, Managing Director, with effect from 1st May 2008, as set out hereunder: Salary – Rs.1,50,000/- per month

"RESOLVED FURTHER the Board of Directors of the Company be and is hereby authorized to vary, alter or modify the different components of the aforesaid remuneration within the overall limit specified under section 198 read with section I of Part II of Schedule XIII of the Companies Act, 1956 as may be agreed to by the Board and Mr. Suryaraj Kumar, Managing Director.

Chennai 31st October, 2008 For Mediaone Global Entertainment Limited Suryaraj Kumar Managing Director



# Annexure to Notice:

- a) A member entitled to attend and vote at the meeting is entitled to appoint one or more proxies to attend and vote instead of themselves and a proxy need not be a member. (Proxy form is enclosed)
- b) The Register of Members and the Share Transfer Books of the company will remain closed from 23.12.2008 to 24.12.2008 (both days inclusive) in connection with the Annual General Meeting.
- c) Dividend recommended by the Directors for the year 30.06.2008, if approved by the members at the Annual General Meeting, will be payable to those members whose names appear on the Register of Members as on 24.12.2008.
- d) Members are given an option to hold their securities in a depository or in the physical form. Members opting for depository form are requested to notify the Company's REGISTRAR AND SHARE TRANSFER AGENTS immediately at their address given below:

# Cameo Corporate Services Ltd.

Subramanian Building,1,Club House Road, Chennai – 600002. Tel:044-28460390 Fax: 044-28460129

- e) Members are requested to inform the Company any change in their addresses immediately so as to enable the company to despatch the dividend warrants and any future communication at their correct address.
- f) Shareholders who have not encashed their dividend warrants are requested to submit their claims for dividend to the Registered Office of the Company.
- g) Nomination facility is now available for the Shareholders. Members who want to file Nomination may write to the Company.

# **Explanatory Statements**

(As required under Section 173(2) of the Companies Act, 1956)

# Item No.5.

Mr. Suryaraj Kumar, Managing Director, was co-opted by the Board as an Additional Director on 25th August 2005 and affirmed appointment by the shareholders in their meeting held on 30th September 2005 as a Director and later appointed as Managing Director with effect from 24th January 2006 for a period a five years on a remuneration of Rs.75,000/- p.m. The Board after reviewing the performance of Suryaraj Kumar found it desirable to revise his present remuneration to Rs.1,50,000/- per month with effect from 1st May 2008. A copy of the contract entered into by the Company with Mr. Suryaraj Kumar is available for inspection at the Registered Office of the Company between 11.a.m. and 1.p.m. on all working days of the Company.

The Directors recommend the resolution for the approval of the Shareholders. None of the Directors of the Company, except Mr.Suryaraj Kumar is interested in this resolution.

Chennai 31st October, 2008 For Mediaone Global Entertainment Limited Suryaraj Kumar Managing Director

unas 1965



.

# **Financial Highlights**

		(Rupees in lakhs)				
S.No.	Particulars	Standalone Financials		Consolidated F	Financials	
		30.06.2008	30.06.2007	30.06.2008	30.06.2007	
1	Income from Operations	2329.79	1181.19	8514.80	5532.50	
2	Work in Progress	1114.29	281.65	1114.29	281.65	
3	Other Income	10.54	96.08	10.54	96.08	
4	Total Income	3454.62	1558.92	9639.63	5910.23	
	Expenditure					
	(a) Direct Expenses	2963.93	1271.58	8720.14	5378.48	
	(b) Opening Work in Progress	281.66	-	281.66	-	
	(c) Staff Cost	30.47	71.92	30.53	21.48	
	(d) Administrative Expenses	51.89	2.29	62.00	157.10	
	(e) Pre-operative expenses w/o	6.17	-	6.63	-	
	(f) Financial charges	-	-	0.47	-	
5	Depreciation	6.24	2.35	6.24	2.35	
6	Profit before tax	114.26	210.78	531.96	350.82	
7	Provision for Taxation	0.00	58.39	41.81	100.84	
8	Deferred Tax Liability/ (Asset)	(1.48)	-	(1.48)	-	
9	Provision for FBT	0.61	-	0.61	-	
10	Net Profit	115.13	152.39	491.02	249.98	
11	Paid-up Equity Capital	1472.00	47.00	1472.00	47.00	
12	Reserves -excluding revaluation reserves	714.50	260.18	1092.15	400.03	
13	Earnings per share(Rs.)					
	(Annualised)	0.78	32.34	3.34	53.19	
14	Aggregate of Public Shareholdings					
	a. Number of shares	4857682	144047	4857682	144047	
	b. Percentage of shareholdings	33%	30.65%	33%	30.65%	



# **Directors' Report**

#### To the Members

Your directors are pleased to present their report on the business and operations of your Company for the year ended 30th June 2008.

# **Results of operations**

Your Company's performance during the year has been quite impressive. The total consolidated revenues grew to Rs.9639.63 lakhs from last year's Rs 5910.23 lakhs, a growth rate of 63%. The consolidated operating profits grew to Rs.544.83 lakhs from last year's Rs 355.46 lakhs, a growth rate of 54%. The overall operating profit margins have increased due to enhanced revenue productivity, lower growth in administrative expenses and broadening of the business mix. Profit after tax has increased to Rs 490.94 lakhs from last year's Rs 249.99 lakhs, a growth rate of 96%.

#### Dividend

Your directors recommend a dividend of 6% on 1,47,20,000 equity Shares of Rs 10 each for the financial year ended June 30, 2008. The dividend, if approved by the Shareholders in the forthcoming Annual General Meeting, will be paid to holders of the above Shares whose names appear on the Register of Members of the Company as on 24th December 2008.

#### Increase in Share capital

During the year, as approved in the Extra-ordinary General Meeting, the authorized capital of the Company was increased from Rs 2.82 crores to Rs 14.72 crores. In pursuance of the approval given 1,19,00,000 Equity Shares of Rs.10/- each at a premium of Rs.5/- per share amounting to Rs.17.85 crores have been allotted on preferential basis to the promoters and their group on 25th June 2008.

# Business

During the year, the business divisions of the company, namely, Production and Distribution continued to be buoyant. Your Company's had produced "Dhaam Dhoom" a Tamil feature film which turned out to be a great success. Simultaneously, another English feature film, "Telling Lies" was also produced. Apart from this, the company has also produced television content for various channels like Jaya TV, Kalaingar TV, Vasanth TV, ZEE TV, E TV, Raj TV and Surya TV during the year. Your company has also undertaken distribution of some of the leading films in English and Hindi during the year. Your Company has partnered with a leading distribution company for undertaking distribution of English Films exclusively in Tamilnadu and Karnataka. Apart from this, your company has also partnered with Spellbound (an event management company) in sponsoring events like "Snowball' which took place in Chennai and Coimbatore. You company also has on its anvil a couple of events like Bravo Awards and Film Fare Awards lined-up to be organized and sponsored before this year end.

Your company's new business strategy lies in acquiring a chain of theatres in and around B1 & B2 centres of Tamilnadu. The company would undertake to refurbish these theaters and bring them under the umbrella of "Mediaone" to be a standout by providing the best state of art technology, infrastructure, digital connectively with DTS sound effects in order to be at par with some of the leading theatres in and around "A" centres. The company's future plans of acquiring more and more theatres enable it to be "An Asset Based Media & Entertainment Company", creating value for shareholders.



# Mediaone Global Limited UK

Your Company's Wholly Owned Subsidiary in the "Mediaone Global Limited UK.", continued its rapid growth during this year as well. The sales turnover of the subsidiary grew by about 42% to £7,646,628 from previous year's £5,371,975.

As required under section 212 of the Companies Act, 1956, the audited statements of accounts and Auditors' reports thereon alongwith the report of the Directors of the subsidiary for the year ended June 30, 2008, are annexed to this report.

# Dematerialization

Your Company's Shares have been listed on the Bombay Stock Exchange. Your Company's Shares have been admitted for dematerialization by National Securities Depository Ltd. (NSDL) and Central Depository Services (India) Ltd (CDSL) bearing ISIN INE 828101019.

# **Fixed Deposits**

During the year under review, the Company has not accepted or renewed any deposits within the meaning of Section 58A of the Companies Act, 1956 and rules made thereunder.

# Directors

As per Article 121 of the Articles of Association, Mr Bomi Kavina retires by rotation in the forthcoming Annual General Meeting and he being eligible, offers himself for re-appointment.

# Auditors

M/s. R. P. Madhu & Co., Chartered Accountants, Statutory Auditors of the Company retire at the ensuing Annual General Meeting and have confirmed their eligibility for re-appointment. The Company has received a Certificate from the Auditors to the effect that their appointment, if made, would be within the prescribed limits under Section 224(1B) of the Companies Act, 1956. The members are requested to appoint the Auditors and authorize the Board to fix their remuneration.

# Auditor's Report

Observations made by the Auditors of the Company in their report read with relevant Notes to the Accounts are self-explanatory and do not call for any further comments under Section 217(3) of the Companies Act, 1956.

# **Corporate Governance**

A Report on Corporate Governance along with a certificate from M/s. R.P.Madhu & Co., Chartered Accountants, regarding compliance of the requirements of Corporate Governance is annexed herewith.

# **Management Discussion & Analysis Report**

The report on Management Discussion and Analysts is annexed herewith.

# PARTICULARS AS PER SECTION 217(2A) OF COMPANIES ACT, 1956:

During the year under review, none of the employees of the Company were in receipt of remuneration aggregating to Rs.24,00,000/- per annum or more for the whole of the year, if employed throughout the year, or Rs.2,00,000/- or more per month, in case employed for part of the year. Hence, there are no particulars to be annexed to this report as required under Section 217(2A) of the Companies Act, 1956 and the rules made thereunder.



# CONSERVATION OF ENERGY, TECHNOLOGY ABSORPTION, FOREIGN EXCHANGE EARNINGS AND OUTGO:

Information pursuant to Section 217(1)(e) of the Companies Act, 1956 read with the Companies (Disclosure of particulars in the Report of the Board of Directors) Rules, 1988 is not applicable in view of the nature of operations of your Company.

# ACKNOWLEDGEMENTS:

The Board would like to express their gratitude for the continued support which the Company has received from its Shareholders, Customers, Suppliers, Bankers, Statutory Authorities and all other business associates.

The Board wishes to place on record their sincere appreciation to all the Company's employees for their collective contribution to the Company's improved performance.

Chennai 31st October, 2008

For & On behalf of the Board Suryaraj Kumar Managing Director



# Annexure to Directors' Report

Particulars pursuant to Companies (Disclosure of Particulars in the Report of Board of Directors) Rules 1988

# 1. Details of Conservation of Energy

The operations of your Company do not consume high levels of energy. Adequate measures have been taken to conserve energy wherein your Company uses latest technology and energy efficient equipment. As energy cost forms a very small part of total costs, the impact on costs is not material.

# 2. Technology Absorption

# a. Research & Development

Since your Company is in the business of Media & Entertainment there is no investment made by the company in research and development.

# **b. Benefits Derived**

By implementing digital connectively across Mediaone's chain of theaters, would enable the company in encashing on the initial publicity and help the film industry in beating piracy. This will also internally improve the Company's reputation of becoming an "Asset based media & Entertainment Company" and be a standout in the Exhibition industry.

# c. Future Plan of action

Your company plans to invest in innovative technology in monitoring theatre collections and payments.

# d. Expenditure incurred

The expenditure is mainly in the form direct expenses which involves cost of Production of films and TV contents and distribution cost which form the major portion of expenses, apart from salaries and benefits to the employees

# 3. Technology absorption, adaptation and innovation

Your Company uses the latest technology available in its operations. Your Company continues to keep its thrust in modern technology applications.

# 4. Foreign exchange earnings and outgo for the year ended June 30th

		Rs in	lakhs
	2008	2007	
Foreign exchange earnings	1067.84	492.51	
Foreign exchange outgo	Nil	42.08	

For & On behalf of the Board Suryaraj Kumar Managing Director

Chennai 31st October, 2008



# Annexure to Directors' Report

# **Directors' Responsibility Statement**

In terms of section 217 (2AA) read with Section 292A of the Companies Act 1956, we, the Directors of Mediaone Global Entertainment Limited, state that in respect of Financial year 2007 – 08 that:

- i. in the preparation of annual accounts, the applicable Accounting Standards have been followed along with proper explanation relating to material departures;
- ii. the Directors have selected such accounting policies and applied them consistently and made judgments and estimates that are reasonable and prudent so as to give a true and fair view of the state of affairs of the Company at the end of the financial year and of the profit of the Company for that period;
- iii. the Directors have taken proper and sufficient care for the maintenance of adequate accounting records in accordance with the provisions of this Act for safeguarding the assets of the Company and for preventing and detecting fraud and other irregularities;
- iv. the Directors have prepared the annual accounts on a going concern basis
- v. the Board opines that the Company has internal control systems commensurate with the size of the Company and the nature of its business.

Chennai 31st October, 2008

For & On behalf of the Board Suryaraj Kumar Managing Director



# **Corporate Governance**

Pursuant to clause 49 of the Listing Agreement with Stock Exchanges, the Company submits the report on the matters mentioned in the said clause and the practices followed by the Company.

Company's philosophy on Code of Governance

The Company's philosophy on Corporate Governance envisages maintaining a high level of disclosure and transparency in all its operations. It aims at enhancing the shareholder value through adoption of sound business practices, prudent financial management and a high standard of ethics throughout the organization.

#### **Board of Directors**

The Board comprises of 4 directors with knowledge and experience in different fields like entertainment and business management.

The Board has an appropriate mix of executive and independent directors to ensure proper governance and management.

Composition and category of Directors is as follows:

Category Promoter	Names of the Directors
Chairman & Managing Director	Mr. Suryaraj Kumar
Non-Promoter	Mr. T.Venkateswara Rao
Non-Executive & Independent Directors	Mr. Bomi Kavina
	Mr. Thomas Kuruvilla
SHAREHOLDING OF NON-EXECUTIVE DIRECTORS	
Name of the Non-Executive Director	No. of Shares held
Mr. T.Venkateswara Rao	1800
Mr. Bomi Kavina	900
Mr. Thomas Kuruvilla	3000

**Board Meetings** 

Number of Board Meetings held and the dates on which they were held

During the year 2007-08, the Board met 9 times and the dates on which the meetings were held on were 14-08-2007, 24-10-2007, 28-12-2007, 28-01-2008, 02-02-2008, 10-04-2008, 28-04-2008, 14-06-2008, 25-06-2008. The attendance of each Director at the Board Meetings, last Annual General Meeting and the Number of other Directorship and Chairmanship/Membership of Committee of each Director in various companies as under:



Name of The Director	Attendance	particulars	No. of other directorships in Companies Foreign Companies	
			Committee member/	chairmanship
	Board	Last	Other Committee	Directorship
	Meetings	AGM	Chairmanship	Membership
Mr. Suryaraj Kumar	9	1	Nil	
Mr. T.Venkateswara Rao	9	1	Nil	
Mr. Bomi Kavina	9	1	Nil	
Mr. Thomas Kuruvilla	9	1	Nil	

# **Board Procedure**

The Board meets at least once in a quarter and the interval between two meetings is normally not more than four months. Apart from the statutory requirements the role of the board includes setting annual business plan, periodic review of operations and considering proposals for diversification, investments, and business re-organization. The information periodically placed before the board includes proceedings/minutes of all committees including the audit committee.

#### Audit Committee

The Company has a qualified independent Audit Committee consisting of three members all being non-executive directors. All the members of the Committee have excellent financial and accounting knowledge. The terms of reference stipulated by Board to the audit committee cover the matters specified for Audit Committee under clause 49 of the Listing Agreements with the Stock Exchanges.

The Board of Directors of the Company has constituted an Audit Committee, in compliance with the provisions of Clause 49 of the Listing Agreement.

# Mr. T. Venkateswara Rao is the Chairman of the Audit Committee.

Number of Audit Committee Meetings held and the dates on which they were held during the year 2007-08 :

During the year 2007-08, the Audit Committee met 4 times and the dates on which the meetings were held are as follows:

- i. 24th Oct 2007
- ii. 2nd Feb 2008
- iii. 28th Apl 2008
- iv. 25th Jun 2008

The attendance of the each member of the Audit Committee at its meetings is under:

Name of the Committee Member	No. of meetings Attended
Mr. T.Venkateswara Rao	4
Mr. Bomi Kavina	4
Mr. Thomas Kuruvilla	4



# **Remuneration Committee**

The Remuneration Committee has been constituted to recommend and approve the remuneration package of the Managing Director, based on the performance of the Company.

During the year, the Committee met on 24th Oct 2007, 2nd Feb 2008, 28th Apl 2008 & 25th Jun 2008. The attendance of the each member of the Remuneration Committee at its meetings is as under:

Name of the Committee Member	No.of meetings Attended
Mr. T. Venkateswara Rao	4
Mr. Bomi Kavina	4
Mr. Thomas Kuruvilla	4

The details of remuneration paid to all the Directors for the year: i) Executive Director

		(Rupees in lakhs)		
Name of the Managing Director	Salary	PF	Total	
Mr. Suryaraj Kumar	9.75	-	9.75	

# ii) Non-Executive Directors

The Company does not pay any sitting fees to the Non-Executive Directors for the Board Meetings and Statutory Committee meeting attended by them.

# Shareholders/Grievance Committee

The Board has constituted a Shareholders/Grievance Committee comprising of:

- i. Mr. T.Venkateswara Rao
- ii. Mr. Bomi Kavina
- iii. Mr. Thomas Kuruvilla

The Committee looks into redressing of shareholders' complaints, if any, like transfer of shares, non-receipt of balance sheets, non-receipt of dividend warrants etc.

Mr. Bomi Kavina is the Chairman of the Shareholders/Grievance Committee.

There was no request for dematerialisation pending for approval as on 30.06.2008.

# **General Body Meetings**

a) Location and time for last 3 Annual General Meetings were:

Year	Location	Date	Time
2004-05	305, Bluechip Arcade, 3-6-111, Himayatnagar, Hyderbad 500029	30.09.2005	3.00 p.m.
2005-06	305, Bluechip Arcade, 3-6-111, Himayatnagar, Hyderbad 500029	27.07.2006	11.00 a.m.
2006-07	Hotel Guru, 69 Marshall Road, Egmore, Chennai 600008	28.09.2007	12.45 p.m.



b) In the last three years, five Special Resolutions were passed:

i) Issue of 7,20,000 Rights Shares in 2005-06; ii) Increase of authorized share capital, and consequential alteration of Memorandum and Articles of Association; iii) Issue of Bonus shares iv) Issue of Rights Shares v) Issue of shares on Preferential basis.

c) The special resolutions passed in the Annual General Meetings do not require postal ballot.

# Disclosures

Related party transactions during the year have been disclosed as a part of accounts as required under Accounting Standard 18 issued by the Institute of Chartered Accountants of India.

There has been no instance of non-compliance by the Company, penalty or strictures imposed on the Company by the Stock Exchange or SEBI or any statutory authority on any matter related to capital markets.

# Means of Communication

The quarterly/half-yearly unaudited financial results and the annual audited financial results are published in English Edition of 'Business Standard, Trinity Mirror & Local Edition Makkal Kural.

The Management Discussion and Analysis (MD & A) report forms part of the annual report.

# **General Shareholder Information**

# **Annual General Meeting**

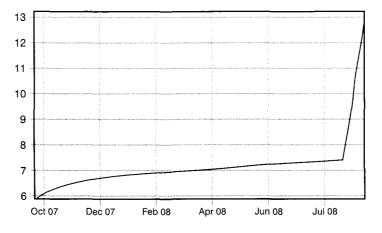
Date and Time Venue	<ul> <li>24th December 2008 @ 11.30 a.m.</li> <li>Hotel Guru, 69 Rukumani Lakshmipathy Salai, Chennai 600 008</li> </ul>
Financial calendar Results for the quarter ending 30.09.0 Results for the quarter ending 31.12.0 Results for the quarter ending 31.03.0 Results for the quarter ending 30.06.0	98 – End Jan.2009 99 – End April 2009
Book Closure dates	: from 23.12. 2008 to 24.12.2008 (both days is inclusive)
Dividend payment	: January 2009
Listing of Equity shares	: The BSE Ltd., Mumbai.
The Annual Listing Fees as prescribe (a) Stock Code : Mumbai (b) Demat ISIN Number in NSDL & CI	d has been paid to the above stock exchange. : 503685 DSL for - ISIN INE828I01019



# Stock market data (The Stock Exchange, Mumbai) Stock Prices

	Share Price		Sensex	
	High	Low	High	Low
	Rs.	Rs.		
July 2007	-	-	15868.85	14638.88
August 2007	-	-	15542.40	13779.88
September 2007	35.25	33.60	17361.47	15323.05
October 2007	38.85	37.00	20238.16	17144.58
November 2007	-	-	20204.21	18182.83
December 2007	40.75	40.75	20498.11	18886.40
January 2008	-	-	21206.77	15332.42
February 2008	-	-	18895.34	16457.74
March 2008	-	-	17227.56	14677.24
April 2008	7.08	7.08	17480.74	15297.96
May 2008	-	-	17735.70	16196.02
June 2008	-	-	16632.72	13405.54

# Share price performance in comparison to broad based index - BSE Sensex.



Transfer Agents :

Cameo Corporate Services Ltd.,

'Subramaniam Building', No.1, Club House Road, Chennai 600 002.

# Share Transfer System:

The Company's shares are traded in the Stock Exchanges compulsorily in demat mode. Pursuant to the directive issued by the Securities and Exchange Board of India, the share transfers both physical and demats, is now handled by our Transfer Agent, Cameo Corporate Services Ltd. Chennai. Shares in physical mode, which are lodged for transfer either with the Company or with the Share Transfer Agent, are processed and the share certificates are returned to the transferees within 30 days of lodgment, as per the Listing Agreement.

(ACCESSION)

Ϊ.



# Distribution of shareholding as on 30th June 2008:

No.of shares	Shareholders		No. of shares	
	Number	%	Number	%
Upto 500	99	52.38	12,572	0.0854
501 - 1,000	36	19.05	30,200	0.2052
1,001 - 2,001	16	8.47	27,550	0.1872
2,001 - 3,000	9	4.76	26,700	0.1814
3,001 - 4,000	1	0.53	3,600	0.0244
4,001 - 5,000	2	1.06	9,500	0.0645
5,001-10,000	5	2.64	37,700	0.2561
10,001 and above	21	11.11	1,45,72,178	98.9958
Total	189	100.00	1,47,20,000	100.0000

(b) Pattern of Shareholding as on 30.06.08

Category	No. of shares	Percentage
Promoters	98,62,318	66.999
Banks/Financial Institutions		
NRI		
Bodies Corporate	8,49,600	5.772
Public	40,08,082	27.229
Total	1,47,20,000	100.000

Dematerialisation of Shares: The shares of the company are held both in dematerialised form and in physical form. The Company's shares are listed on the Bombay Stock Exchange, Mumbai. The Company has not issued any GDR/Warrants and Convertible Bonds.

# **Registered Office:**

Address for Correspondence:	No.59, Vijayaraghava Road, T.Nagar, Chennai 600 017.
	Tel: 044-42148005; Telefax: 42146321
	E-Mail : contact@mediaoneglobal.in

Non-mandatory disclosure : The non-mandatory requirements have been adopted as stated below:

The Board : No specific tenure has been fixed for the independent directors.

Remuneration Committee : The Board has set up a Remuneration Committee.

Shareholder Rights : The half-yearly results of the Company are published in newspapers. They are not sent to the shareholders individually.

Audit Qualifications : The statutory statements of the Company are unqualified.

Training of Board Members mechanism for evaluating non-executive directors.

All the non-executive directors are having rich experience and expertise in functional areas and in the opinion of the Board they do not require any special training.



# DECLARATION BY THE MANAGING DIRECTOR UNDER CLAUSE 49 OF THE LISTING AGREEMENT REGARDING ADHERENCE TO THE CODE OF CONDUCT

In accordance with Clause 49 of the Listing Agreement with the Stock Exchanges, I hereby confirm that, all the Directors and Senior Management Personnel of the Company have affirmed compliance with the Code of Conduct, as applicable to them for the Financial Year ended 30th June 2008.

For Mediaone Global Entertainment Limited, Suryaraj Kumar Managing Director

31st October, 2008

AUDITORS CERTIFICATE ON COMPLIANCE WITH THE CONDITIONS OF CORPORATE GOVERNANCE UNDER CLAUSE 49 OF THE LISTING AGREEMENT

To the Members of

Mediaone Global Entertainment Ltd.,

We have examined the compliance of corporate governance by Mediaone Global Entertainment Ltd., for the year ended 30th June 2008, as stipulated in Clause 49 of the Listing Agreement of the said Company with stock exchanges.

The compliance of conditions of corporate governance is the responsibility of the management. Our examination was limited to procedures and implementation thereof, adopted by the Company for ensuring the compliance of the conditions of Corporate Governance. It is neither an audit nor an expression of opinion on the financial statements of the Company.

In our opinion and to the best of our information and according to the explanations given to us we certify that the company has complied with the conditions of Corporate Governance as stipulated in the above-mentioned Listing Agreement.

We furtherNo investor grievances are pending for a period exceeding one month against the company as per the records maintained by the Company.

We state that such compliance is neither an assurance as to the future viability of the Company nor the efficiency or effectiveness with which the management has conducted the affairs of the Company.

Place: Chennai Date: 31st October 2008 R.P.Madhu & Co., Chartered Accountants

Second States



# Management's discussion and analysis of financial condition and results of operations

# Overview

The Indian media and entertainment industry is estimated to grow at a CAGR of 19 per cent. Maximum growth is expected in television and film segments, with more than 300 national and regional TV channels telecast in the country. Close to 1000 films are being produced every year and the Government has allowed liberal FDI policies across all the segments of the industry and now focussing on regulations to give further impetus to the industry.

The Media & Entertainment (M&E) market can be characterized by two words: diversity and competition. Film Production and content development for television Channels is extremely competitive, responding on-time to market demands and consumer tastes.

Production of Films involves a process, from the development of a story idea to commissioning the writing of a cuttingedge script, and further to filming, editing and delivering a finished product. For achieving this, a movie production company in India must adopt and master a myriad of technologies and techniques. Moreover, it must have its creative fundamentals firmly in place to ensure that the product features differentiated content and is suitable for the designated audience.

The film industry faces exciting opportunities, including new distribution channels for digital content and growing markets for cross-merchandise. With increasing industry consolidation and pressures to control spiralling costs, film studios are looking for ways to streamline operations and control costs to meet investor expectations. In addition, a multibillion-dollar piracy problem forces film companies to find the optimal balance between asset protection and readily available content.

Indian television is a major revenue-spinner that drives a number of retail and entertainment markets. One of the main challenges to stay ahead in the Television segment lies in controlling cost and continually offering high quality content to attract more viewers and new advertisers.

#### Performance

Our consolidated revenues for the year have increased from Rs.59 crores to Rs.96 crores for the year ended 30th June 2008 recording a 63% growth in revenues this year. Our operating profit has increased by 54% to Rs. 5.45 crores from Rs.3.55 crores as compared to the previous year. Profit after tax increased by a phenomenal 96% year on year to touch Rs.4.91 crores versus last year's figure of Rs.2.50 crores.

## **Risk Factors**

Investment in the film industry is highly speculative and inherently risky. There can be no assurance of the economic success of any motion picture since the revenues derived from the production and distribution of a motion picture depend primarily upon its acceptance by the public, which cannot be predicted. The commercial success of a motion picture also depends upon the quality and acceptance of other competing films released into the marketplace at or near the same time, general economic factors and other tangible and intangible factors, all of which can change and cannot be predicted with certainty.

The entertainment industry in general and the motion picture industry in particular, are continuing to undergo significant



changes, primarily due to technological developments. In addition, the theatrical success of a motion picture remains a crucial factor in generating revenues in other media such as video rights and television. Due to the rapid growth of technology, shifting consumer tastes, and the popularity and availability of other forms of entertainment, it is impossible to predict the overall effect these factors will have on the potential revenue from and profitability of feature-length motion pictures.

#### **Risk Mitigation**

The company plans to overcome these risks by creating an "asset" by acquiring theatre across southern Tamilnadu. Mediaone's plan of having a chain of theatres with sophisticated infrastructure and digital connectivity would enable it to attract audience and avoid video piracy. Mediaone has backend tied-up arrangements with leading Production and Distribution houses who confirm their offer price even before production of movies.

Mediaone's plans of becoming an "Asset based Media & Entertainment Company with back-end tied would enable it to de-risk the business.

#### Internal Audit & Control

The company has an internal audit system, which takes care in establishing frequent check and controls on cost. Any deviations from the established systems and procedures are reported to the management to take corrective actions in time. The company has a regular management system which provides a constant feedback to the Management to ensure effective control over the financial and operational activities. Adequate controls are taken for data back-ups and storages for disaster recovery.

### **Human Resources**

The company maintains cordial relationship with employees at all levels. The company emphasis on employee retention and provides a cordial work atmosphere.

# **Auditors' Report**

# TO THE MEMBERS OF M/S.MEDIAONE GLOBAL ENTERTAINMENT LTD

- 1) We have audited the attached Balance Sheet of M/s. MEDIAONE GLOBAL ENTERTAINMENT LTD (Formerly known as RAJAMATA INVESTMENTS AND FINANCE LIMITED)., as at 30th June 2008, the Profit and Loss Account and the Cash Flow Statement of the Company for the period ended on that date, both annexed thereto. These financial statements are the responsibility of the Company's management. Our responsibility is to express an opinion on these financial statements based on our audit.
- 2) We have conducted our audit in accordance with auditing standards generally accepted in India. Those standards require that we plan and perform the audit to obtain reasonable assurance about whether the financial statements are free of material misstatement. An audit includes examining, on a test basis, evidence supporting the amounts and disclosures in the financial statements. An audit also includes assessing the accounting principles used and significant estimates made by management, as well as evaluating the overall financial statement presentation. We believe that our audit provides a reasonable basis for our opinion.
- 3) As required by the Companies (Auditor's Report) Order 2003 (as amended) issued by the Central Government of India in terms of sub-section (4A) of sec.227 of the Companies Act, 1956, we enclose in the Annexure a statement on the matters specified in paragraphs 4 and 5 of the said order.
- 4) Further to our comments in the annexure referred to above, we report that:
  - i. We have obtained all the information and explanations, which to the best of our knowledge and belief were necessary for the purposes of our audit.
  - ii. In our opinion, proper books of account as required by law have been kept by the company so far as appears from our examination of those books. The company does not have any branches. Hence branch audit and branch audit report is not applicable.
  - iii. The Balance Sheet, Profit and Loss Account and Cash Flow Statement dealt with by this report are in agreement with the books of accounts.
  - iv. In our opinion, the Balance Sheet, Profit and Loss Account and Cash Flow Statement dealt with by this report comply with the accounting standards referred to in sub-section (3C) of sec.211 of the Companies Act, 1956.
  - v. On the basis of written representations received from the directors, as on 30th June, 2008 and taken on record by the Board of Directors, we report that none of the directors is disqualified as on 30th June 2008 from being appointed as a director in terms of clause (g) of sub-sec.(1) of sec.274 of the Companies Act, 1956.
  - vi. In our opinion and to the best of our information and according to the explanations given to us, the said accounts give the information required by the companies act, 1956 in the manner so required and give a true and fair view in conformity with the accounting principles generally accepted in India:
    - a) In the case of the Balance Sheet, of the state of affairs of the company as at 30th June'08 and
    - b) In the case of the Profit and Loss Account, of the Profit of the Company for the Period ended on that date; and

c) In the case of the Cash Flow Statement, of the cash flows of the Company for the Period ended on that date.

For R.P.MADHU & CO., CHARTERED ACCOUNTANTS R.P.Madhu Partner Membership No: 202264

Chennai 31.10.2008



# ANNEXURE TO AUDIT REPORT

i) (a) The Company is maintaining proper records showing full particulars, including quantitative details and situation of fixed Assets.

(b) The fixed assets have been physically verified by the management during the year and there is a program of verification which in our opinion is reasonable having regard to the size of the company and the nature of its business. No material discrepancies were noticed on such verification.

(c) During the year, the company has not disposed off any major part of the Fixed Assets.

- ii) The Company does not have any inventory; therefore the question of reporting does not arise.
- iii) The Company has taken loan unsecured from:
  - (a) Surya Raj Kumar Rs.3,95,000
  - (b) The loan taken are not prima facie Prejudicial to the interests of the company
  - (c) The Payment of Principal & Interest is regular & No Issues have been reported.
- iv) In our opinion and according to the information and explanations given to us, there are adequate internal control procedures commensurate with the size and the nature of the business for the purchase of plant and machinery equipment and other assets. During the course of our audit, we have not observed any continuing failure to correct major weaknesses in internal controls.
- v) (a) According to the information and explanations given to us, we are of the opinion that the transactions that need to be entered into the register maintained under section 301 of the Companies Act, 1956 have been so entered.
  - (b) In our opinion and according to the information and explanations given to us, there no transactions made in pursuance of contracts or arrangements entered in the register maintained under section 301 of the Companies Act, 1956 and exceeding the value of rupees five lakhs in respect of any party during the year.
- vi) The Company has not accepted any deposits as defined under sections 58A and 58AA of the Companies Act, 1956 and the Companies (Acceptance of Deposits) Rules, 1975.
- vii) In our opinion, the Company is having an internal audit system commensurate with its size and nature of its business.
- viii) The Central Government has not prescribed the maintenance of cost records u/s. 209(1) (d) of the Companies Act, 1956.
- ix) (a) There are no statutory dues payable including Provident Fund, Investor Education Protection Fund, Employee's State Insurance, Income Tax, Sales Tax, Customs Duty, Excise Duty and Cess and other material statutory dues applicable to it.
  - (b) According to the information and explanations given to us, no undisputed amount payable in respect of Income Tax, Wealth Tax, Sales Tax, Customs Duty, Excise Duty and Cess were in arrears, at June30, 2008 for a period of more than six months from the date they became payable.
  - (c) According to the information and explanation given to us, there are no dues of Sales Tax, Income Tax, Customs Duty, Wealth Tax, Excise Duty and Cess which have not been deposited on account of any dispute.



- x) The company has no accumulated cash losses at the end of the financial year.
- xi) In our opinion and according to the information and explanations given to us the Company has not defaulted in repayment of dues to any financial institution, bank or debenture holders.
- xii) The Company has not granted loans and advances on the basis of security by way of pledge of shares, debentures and other securities.
- xiii) The special statutes applicable to chit fund is not applicable to the company since the company is not a chit fund company
- xiv) The Company does not deal or trade in shares, securities, debentures and other investments.
- xv) The Company has not given any guarantee for loans taken by others from bank or financial institutions.
- xvi) The Term Loans so obtained were applied for the purpose of which the loans were obtained
- xvii) According to the information and explanations given to us no funds rose on short term basis and have been used for long term investments and vice-versa.
- xviii)During the Period the Company has made preferential allotment of shares to parties & Companies covered in the Register maintained u/s 301 of the act and the price at which shares have been issued are not prejudicial to the interests of the company.
- xix) The company has not issued any debentures to create the securities.
- xx) The Management of the Company had disclosed on the end use of the money raised by public issues & the same have been verified by us.
- xxi) No fraud on or by the company has been noticed or reported during the year.

For R.P.MADHU & CO., CHARTERED ACCOUNTANTS R.P.MADHU Partner Membership No: 202264

Chennai 31.10.2008



.

BALANCE SHEET AS AT 30.06.2008	Schedules	As at	
		30.06.2008	30.06.2007
SOURCES OF FUNDS			
Shareholder's Funds			
Share Capital	1	185000000.00	4700000.00
Reserves & Surplus	2	72228680.23	26018790.95
Loan Funds	3	49863944.37	36042735.00
		307092624.60	66761525.95
APPLICATION OF FUNDS			
Fixed Assets	4	4303539.57	707913.97
Capital Working in Progress			
Balaji Theatre		9524879.00	0.00
Investments			
Media One Global Ltd., U.K (Wholly Owned Subsidiary Com	pany)	79000.00	79000.00
(1000 Shares of 1 Pound Each)			
Current Assets, Loans & Advances	_		
Sundry debtors	5	29901208.47	16753261.93
Loans, Advances & Deposits	6	64287112.99	33047866.19
Cash & Bank Balances	7	129662666.34	5978000.37
Work In Progress	8	111429163.49	28165537.67
		335280151.29	83944666.16
Less:- Current Liabilities & Provisions			
Sundry Creditors	9	34949993.00	12169207.00
Provisions & Outstanding Expenses	10	9747409.80	6703463.69
		44697402.80	18872670.69
Net Current Assets		290582748.49	65071995.47
Deffered Tax Asset Net		134116.42	(13685.89)
Miscellaneous Expenditure			
(to the extent not written off or adjusted)	11	2468341.12	916302.40
		307092624.60	66761525.95
Notes forming part of the financial statements	16		
As per our report on even date			

# For R.P.MADHU & CO., CHARTERED ACCOUNTANTS

for MEDIAONE GLOBAL ENTERTAINMENT LIMITED

Chennai	(R.P.MADHU)
31.10.08	PARTNER

(SURYARAJ KUMAR)	(T.VENKATESWARA RAC	
Managing Director	Director	



As at

PROFIT & LOSS ACCOUNT FOR THE PERIOD ENDED 30.06.2008	PROFIT & LOSS A	ACCOUNT FOR	THE PERIOD EN	DED 30.06.2008
---	-----------------	-------------	---------------	----------------

ę

÷,

Chennai 31.10.08

	Schedules	30.06.2008	30.06.2007
INCOME			
Direct Income	12	232978837.11	118118603.00
Work in Progress		111429163.49	28165537.67
Other Income	13	1054236.44	9608169.14
		345462237.04	155892309.81
EXPENDITURE			
Opening Work in Process		28165537.67	0.00
Direct Expenses	14	296392938.43	127158199.52
Administrative Expenses	15	8236238.93	7191602.46
Pre-operative Expenses Written Off		617085.28	229075.60
Depreciation		624201.89	235383.05
		334036002.20	134814260.63
PROFIT BEFORE TAX		11426234.84	21078049.18
PROFIT BEFORE TAX		11426234.84	21078049.18
		<b>11426234.84</b> 0.00	21078049.18 5804682.00
LESS:- PROVISIONS			
LESS:- PROVISIONS Provision for Taxation		0.00	5804682.00
LESS:- PROVISIONS Provision for Taxation Deferred Tax Liability/(Asset)		0.00 (147802.31)	5804682.00 0.00
LESS:- PROVISIONS Provision for Taxation Deferred Tax Liability/(Asset) Provision for Fringe Benefit Tax		0.00 (147802.31) 60791.98	5804682.00 0.00 34641.00
LESS:- PROVISIONS Provision for Taxation Deferred Tax Liability/(Asset) Provision for Fringe Benefit Tax <b>PROFIT AFTER TAX</b>		0.00 (147802.31) 60791.98 <b>11513245.17</b>	5804682.00 0.00 34641.00 <b>15238726.18</b>
LESS:- PROVISIONS Provision for Taxation Deferred Tax Liability/(Asset) Provision for Fringe Benefit Tax <b>PROFIT AFTER TAX</b> Dividend@6%		0.00 (147802.31) 60791.98 <b>11513245.17</b> 1114027.00	5804682.00 0.00 34641.00 <b>15238726.18</b> 147025.00
LESS:- PROVISIONS Provision for Taxation Deferred Tax Liability/(Asset) Provision for Fringe Benefit Tax <b>PROFIT AFTER TAX</b> Dividend@6% Provision for Dividend Tax @16.995%		0.00 (147802.31) 60791.98 <b>11513245.17</b> 1114027.00 189328.89	5804682.00 0.00 34641.00 <b>15238726.18</b> 147025.00 24987.00


For R.P.MADHU & CO.,	for MEDIAONE GLOBAL	ENTERTAINMENT LIMITED
CHARTERED ACCOUNTANTS		
(R.P.MADHU)	(SURYARAJ KUMAR)	(T.VENKATESWARA RAO)
PARTNER	Managing Director	Director




÷

SCHEDULES ANNEXED TO AND FORMING PART OF ACCOUNTS		As at	
		30.06.2008	30.06.2007
Schedule 1			
Authorised Share Capital			
32000000 Equity Shares of 10/- Each		320000000.00	1000000.00
		320000000.00	1000000.00
Issued Capital			
14720000 Equity Shares of 10/- Each		147200000.00	4700000.00
		147200000.00	4700000.00
Subscribed & Paid up Capital			
14720000 Equity Shares of 10/- Each		147200000.00	4700000.00
	Total(A)	147200000.00	. 4700000.00
Share Application Money	Total(B)	37800000.00	0.00
	Total (A) + (B)	185000000.00	4700000.00
Schedule 2			
Reserves & Surplus			
Profit & Loss Account - Opening Balance		15668790.95	602076.77
Add: Transferred from Profit & Loss Account		10209889.28	15066714.18
Less: Transferred for Bonus Issue		13150000.00	0.00
	Total(A)	12728680.23	15668790.95
Share Premium		10350000.00	10350000.00
Add: Share Premium received during the year		59500000.00	0.00
		69850000.00	10350000.00
Less: Utilised for Bonus Issue		10350000.00	0.00
	Total(B)	59500000.00	10350000.00
	Total (A) + (B)	72228680.23	26018790.95
Schedule 3			
Details of Loan Funds			
Secured Loans			
Long Term Loans			
HDFC Bank -Logan DLS		554816.01	0.00
HDFC Bank -Omni LPG		205316.70	0.00
HDFC Bank -Wagon R		310341.66	0.00
Short Term Loans			
Short Term Loan From LV Bank		2000000.00	0.00
	Total (A)	3070474.37	0.00
Unsecured Loans			
Mediaone Global (Subsidiary)		0.00	1643500.00
Pace Shares & Stock Ltd		1000000.00	0.00
Centaniel		36398470.00	34399235.00
Surya Rajkumar		395000.00	0.00
	Total (B)	46793470.00	36042735.00
Total Loan Funds	(A) + (B)	49863944.37	36042735.00


•






















love... everyone talks about it, but no one truly knows

G.K.Manikandan Hari-Leslie R.B.Gurudev Vairamuthu VT Vijayan S.Ramakrishnan Shobi





## Schedule - 4 DETAILS OF FIXED ASSETS & DEPRECIATION

.

			Gross	Block		Depr	eciation	Ne	t Block
Particulars	Rate	As on		As on	Ason	For the	As on	As on	As on
		1.07.07	Additions	30.6.2008	01.07.07	year	30.06.08	30.06.08	01.07.07
Air conditioner	13.91%	73830.00	0.00	73830.00	14208.59	8293.34	22501.93	51328.07	59621.41
Office Equipment	18.10%	63424.50	108500.00	171924.50	11525.67	13063.19	24588.86	147335.64	51898.83
Furnitures & Fittings	18.10%	593650.91	2542499.50	3136149.41	138887.47	455111.22	593998.69	2542150.72	454763.44
Electrical Fittings	18.10%	35458.00	48122.00	83580.00	8671.21	7585.18	16256.39	67323.61	26786.79
Motor Vehicles	25.89%	0.00	1405056.00	1405056.00	0.00	71966.32	71966.32	1333089.68	0.00
Printer	40.00%	8000.00	11961.00	19961.00	4170.96	6263.73	10434.69	9526.31	3829.04
Scanner	40.00%	6900.00	0.00	6900.00	3597.45	1321.02	4918.47	1981.53	3302.55
Computers	40.00%	183480.00	103690.00	287170.00	75768.09	60597.91	136366.00	150804.00	107711.91
Total		964743.41	4219827.50	5184570.91	256829.44	624201.91	881031.35	4303539.56	707913.97
Previous Year Figures		406912.90	557831.90	964743.41	21446.39	235383.05	256829.43	707913.97	385466.51

AND AL ANTERTAINMENT LIMITED



Schedule 5	А	s at
Sundry Debtors	30.06.2008	30.06.2007
Outstanding for Less than Six Months and considered good		
Bhagyalakshmi Films	16778996.88	6238380.10
Bigg Power Media Team	526855.43	0.00
Euro Andhra Entertainment Limited	0.00	2100000.00
Karthick Videos	5618.00	0.00
Lotus Marketing	0.00	47190.00
LR Swamy	1911.00	0.00
Mavis Satcom	3582260.00	00.0
Mediacorp	328880.08	73368.00
Metro Films U.K	2957090.83	2957090.83
Premier Advertising	57303.60	0.00
Proclaim Advertising & Marketing	192009.90	0.00
Sceptre Concepts	18604.00	0.00
Sky Commercial	45843.44	0.00
Vinisha vision	12749.31	0.00
Outstanding for More than Six Months and considered good		
New Age Entertainment	55853.00	0.00
Provoked Limited - London	596019.00	596019.00
Raj TV - Visswarupam	186686.00	186686.00
Servex Agencies Ltd	1318064.00	1318064.00
Speed Page Group Ltd	2700000.00	2700000.00
Time Code Films ETV	471257.00	471257.00
Zee TV Kannada Swabhimana	65207.00	65207.00
	29901208.47	16753261.93
Schedule 6		<u> </u>
Loans & Advances & Deposits		
Loans & Advances		
Advance - Panchayat	0.00	280000.00
Advance - Digital - Camera	950000.00	0.00
Advance Alaipayuthe	32940.00	0.00
Advance Dhaam Dhoom	4201437.50	15308579.70
Advance- Forbidden Kingdom	900000.00	0.00
Advance- Kelladi Kanmani	1602376.00	0.00
Advance- Nirakuttu	200000.00	0.00
Advance Income Tax	800000.00	400000.00
Advance Tax - Fringe Benefit Tax	7112.00	24511.00
Advance -vegam vivegam	968324.00	0.00
Balaji Theatres	0.00	100000.00
Kareem Advance	0.00	40000.00



	A	s at
	30.06.2008	30.06.2007
Mayur Puri - Provoked	0.00	825000.00
Metro Films Pvt.Ltd	2324702.00	(1320000.00)
Metro Net	224112.00	0.00
Rent Advance - Office	190000.00	190000.00
Rent AdvanceNew Premises	1300000.00	0.00
Space Design	106409.49	(23590.51)
Travelling Advance - SRK	0.00	17000.00
Deposits		
Deposit - Sun TV	0.00	134688.00
Distribution Film - Partner	0.00	1500000.00
Electricity Deposit	2540.00	2540.00
FDR - Vijaya Bank Bangalore	5000000.00	15000000.00
Tax Deducted at Source	475160.00	567138.00
Telephone Deposit	2000.00	2000.00
	64287112.99	33047866.19
Schedule 7		
Cash and Bank Balances		
Cash in hand	119130.36	141419.11
Balances with Scheduled Banks		
Lakshmi Vilas Bank	356967.40	66154.35
Lakshmi Vilas Bank-Preference Issue	128506000.00	0.00
UTI Bank	5602.73	65526.21
Vijaya Bank	573828.85	5704900.70
HSBC	101137.00	0.00
	129662666.34	5978000.37
Schedule 8		
Work in Process		
WIP – Alaipayuthae	3000000.00	0.00
WIP - Kannamoochi	1923675.50	1411648.50
WIP - Kara Saarama	1114216.72	0.00
WIP - Dhaam Dhoom	84283758.27	23349417.17
WIP – Provoked	0.00	949323.50
WIP - Telling Lies	21107513.00	2455148.50
	111429163.49	28165537.67
Schedule 9		
Sundry Creditors		
Advt. Thambi Payable	0.00	299633.00
Sunanda Murali Manohar	11849992.00	8269573.00
Gagan Ashok Khemka	0.00	3500000.00



	As at	
	30.06.2008	30.06.2007
Advances From Customers :		
Ayngaran international	22800000.00	0.00
Pyramid Saimeera	100001.00	100001.00
Vasanth & Co Media network (p) Itd	200000.00	0.00
	34949993.00	12169207.00
Schedule 10		
Provisions & Outstanding Expenses		
Provision For Taxation	5302845.00	5804682.00
Outstanding Expenses		
TDS	239460.18	335418.00
FBT	68527.98	34641.00
Audit Fees	0.00	101561.00
Bonus Payable	288065.00	0.00
Internal Audit fees	29600.00	32158.00
Service Tax	610225.25	59779.19
Dividend	1114027.00	147025.00
Dividend Tax	214315.89	24987.00
Gratuity	32307.00	32307.00
Staff Salary	385706.00	87125.00
Rent	128911.00	0.00
Other Outstanding Expenses	1333419.50	43780.50
	9747409.80	6703463.69
Schedule 11		
Deferred Revenue Expenditure		
Share Issue Expenses	916302.40	1145378.00
Add: Issue Expenses	2169124.00	0.00
	3085426.40	0.00
Less:1/5th Written off during the year	617085.28	229075.60
	2468341.12	916302.40
Schedule 12		
Direct Income		
Advertisement Income Theem Tharikita	1175646.25	0.00
Advertisement Income -Srinivasa Kalyanam	1334995.00	0.00
Distribution Income - Cheeni Kum	0.00	16055896.00
Distribution Income - Eklavya	11214.00	16332345.00
Distribution Income - Namaesthe London	38584.00	20813313.00
Distribution Income Nayadaur	544161.00	0.00
Distribution Income No Smoking	1712002.00	0.00
Distribution Income Om Shanthi Om	64983408.00	0.00



As at

	A	5 at
	30.06.2008	30.06.2007
Distribution Income Partner	26695123.86	0.00
Distribution Income 1 2 3	8922974.00	0.00
Distribution Income Black & White	3051694.00	0.00
Distribution Income Bombay to Bangkok	1336745.00	0.00
Distribution Income Borr bay To Goa	1131754.00	0.00
Distribution Income Buddha Mar Gaya	1201083.00	0.00
Distribution Income Gandhi My Father	2761328.00	0.00
Distribution Income Heyy Baby	28021430.00	0.00
Distribution Income Mr White Mr Black	961032.00	0.00
Distribution Income Salam Ishq	7014.00	19207769.00
Distribution Income Sunday	12528825.00	0.00
Distribution Income U Me Hur hum	16238169.00	0.00
Distribution Income Welcome	33471655.00	0.00
Income from Audio Film Rights	8100000.00	0.00
Income From Snow Ball	4450000.00	0.00
Lotus Corp	0.00	42000.00
Media Corp Add	0.00	113050.00
Royalities - Visswarupam	0.00	7735000.00
Royalties - Alaipayuthe	13300000.00	0.00
Royalties - Geethanjali	0.00	7396080.00
Royalties - Kichchu	0.00	7290000.00
Royalties - Swabhimana	0.00	6600000.00
Sale of Film Rights	0.00	16500000.00
Sale of Television Rights - Theem Tharikita	100000.00	0.00
Sceptre Concepts Add	0.00	33150.00
	232978837.11	118118603.00
Schedule 13		
Other Income		
Dividend from Subsidiary Company	0.00	9000000.00
Income from Advertisement - Thambi Film	0.00	450326.00
Interest on Fixed Deposit	653941.65	157843.14
Sundry Balances Written Off	400294.79	0.00
	1054236.44	9608169.14
Schedule 14		
Direct Expenses		
Distribution Expenses - for Film Cheeni Kum	0.00	11457719.00
Distribution Expenses - For Film Eklavya	7209.00	10291316.00
Distribution Expenses - For Film Namesthe London	24804.00	14753296.00
Distribution Expenses - For Film Salam Ishq	4509.00	12337507.00
Distribution Expenses Nayadaur	1586701.00	0.00
· ·		

ł

à.



		A	ls at
		30.06.2008	30.06.2007
[	Distribution Expenses No Smoking	3769338.00	0.00
Γ	Distribution Expenses Om Shanthi Om	60273384.75	0.00
[	Distribution Expenses Partner	23349960.41	0.00
[	Distribution Expenses 1 2 3	9245294.00	0.00
[	Distribution Expenses Black & White	4922732.00	0.00
[	Distribution Expenses Bombay To Goa	1393657.00	0.00
[	Distribution Expenses Buddha Mar Gaya	2189550.53	0.00
Ε	Distribution expenses Gandhi My Father	3329304.00	0.00
ſ	Distribution Expenses Heyy Baby	26628436.00	0.00
[	Distribution Expenses Mr White Mr Black	1166838.00	· 0.00
l	Distribution Expenses Sunday	14891384.00	0.00
[	Distribution Expenses U Me Hur hum	8978348.19	0.00
[	Distribution Expenses Welcome	31537554.20	0.00
I	Distribution Income Bombay to Bangkok	1550756.00	0.00
F	Project -Haal -E-dil	3314.00	0.00
ł	Project - Cheeni Kum	0.00	2850000.00
I	Project - Dhaam Dhoom	60934341.10	23349417.17
I	Project - Geethanjai	0.00	6306259.00
I	Project - Joker	0.00	6264052.35
I	Project - Kannamoochi	512027.00	1411648.50
I	Project - Khara Saarama	1114216.72	0.00
I	Project - Kichchu	0.00	6750000.00
I	Project - Provoked	1549485.00	949323.50
I	Project - Swabhiman	0.00	6180000.00
I	Project - Telling Lies	16153556.00	2455148.50
I	Project - Visswarupam	0.00	7031818.50
I	Project- Alaipayuthe	13567596.00	0.00
1	Project Manasaveena	38463.00	0.00
I	Project- Srinivasa Kalyanam	1263578.00	0.00
I	Project Theem Tharikita	2469180.78	0.00
I	Project-Vegam vivegam	0.00	0.00
l	Purchase of Rights of Films	0.00	14770694.00
;	Share of Advertisement Income - Big Power Media Team	377420.75	0.00
:	Snow Ball Event Expenses	3560000.00	0.00
		296392938.43	127158199.52
	dule 15		
	inistrative Expenses		
-	Audit Fees	120000.00	101124.00
,	Advertisement Expenses	344622.00	158149.00

41011.95

0.00

30

ĥ

Bad Debts Written off



As at

	30.06.2008	30.06.2007
Bank Charges	137786.53	116196.76
Bonus	306798.00	8622.00
Books & Periodicals	4862.00	11115.50
Business Promotion	5258.00	35636.00
Commission	0.00	880000.00
Conveyance & Travelling Expenses	741627.50	319063.00
Donation	0.00	501.00
Electricity Charges	79816.00	72462.00
Exgratia	0.00	17961.00
Share Issue & ROC Expenses	694699.00	46407.00
Food & Beverages	0.00	12408.00
Income Tax 06 - 07	0.00	384684.00
Insurance on Vechiles	0.00	15251.00
Interest on Secured Loan	47097.37	1361096.00
Interest on Service Tax	42861.00	66292.00
Internal Audit Fees	33000.00	78000.00
Leave Travel Allowance	34281.00	0.00
Legal Fees	5000.00	3000.00
Listing Fee	0.00	20000.00
Logo Designing Charges	0.00	10000.00
Miscellaneous Expenses	5691.23	0.00
Membership & Subscription	5618.00	8052.00
Office Maintenance	63273.00	39306.50
Petrol expenses	8000.00	0.00
Pooja Expenses	6075.00	1020.00
Postage	34581.50	17264.00
Printing & Stationery	229839.50	174095.00
Professional & Consultancy Charges	562654.00	232700.00
Rates & Taxes	4323.00	3696.00
Registeration fee	20000.00	0.00
Rent Payments	1286150.00	294692.00
Repairs & Maintanence - Equipments	33579.00	118800.00
Repairs & Maintanence - Building	0.00	10057.00
Salary	2573992.00	2121288.00
Security charges	198069.00	0.00
Staff Welfare	132199.25	47270.90
Subscription Fee	10500.00	1000.00
Telephone Expenses	176096.60	148485.80
Vechile Maintanence	229277.50	223907.00
Web Designing Charges	17600.00	32000.00
	8236238.93	7191602.46

NEW CONTRACT

1

ه. :



### SIGNIFICANT ACCOUNTING POLICIES AND NOTES ON ACCOUNTS

#### I) Significant Accounting Policies

#### 1) Basis of Preparation of Financial Statements

The Financial Statements are prepared under the historical cost convention on an accrual basis and are in accordance with the requirements of the Companies Act, 1956 and the applicable Accounting Standards issued by the Institute of Chartered Accountants of India.

#### Accounting Period

The Financial Period of the Company is From 01.07.2007 - 30.06.2008

#### 2) Revenue Recognition

Revenue is recognised to the extent that it is probable that the economic benefits will flow to the company and the revenue can be reliably measured. The Operating Revenue includes Entertainment Tax, Sales Tax, and Service Tax collected. Where the screens were on show hire, revenue is recognised at Gross Amount inclusive of taxes.

a) Sale of Tickets of Films

Revenue from sale of tickets of films is recognised as and when the film is exhibited.

- b) Income from Distribution of films
   Theatrical Revenue from the distribution of films is accounted for on the basis of box office collections received from various exhibitors at gross amount inclusive of taxes.
  - c) Advertisement Revenue Advertisement revenue is recognised as and when advertisement is displayed.

d) Income From Royalties

Income From Royalties is being Recognised on Accrual Basis according to the terms and Conditions of the Agreement.

- e) Sharing of Revenue
   Income from Revenue sharing is recognised in accordance with the terms of agreement with the party to operate and manage.
- f) Income From Sale of Audio Rights
   Income from Audio rights is being Recognised on the basis of Contracts made No Proportionate Expenditure has been Recognised with respect to this Income.

#### 3) Fixed Assets

Fixed assets are stated at Historical Cost Net of Accumulated Depreciation, cost includes Inward Freight, Duties, Taxes and other attributable costs.



### 4) Depreciation

Depreciation has been provided on the Fixed Assets on Written Down Value method as per the rates prescribed under Schedule XIV of the Companies Act, 1956 on pro-rata basis

#### 5) Investments

Total Investment in the Wholly owned Subsidiary Company has been valued as per Accounting Standard - 13 i.e., at Cost of Acquisition

#### 6) Working In Progress

Proportionate expenses in relation to the Tele serials ; All the Expenses of Feature Film are transferred to their respective Work In Process accounts since all the Feature Films are at production stage and no income is accrued during the year on those films those serials

#### 7) Provision for Tax

Provision for Taxation has been made for the current year since an Excess Provision of Rs.5302845 present in books.

### 8) Accounting Standards

The Accounting Standards prescribed by the Institute of Chartered Accountants of India have been complied with wherever applicable.

#### 9) Other Accounting Policies

Accounting Policies are consistently followed throughout the period under audit and Inconsonance with the generally accepted accounting principles followed by the companies.

### SCHEDULE -16

#### II) NOTES ANNEXED TO AND FORMING PART OF ACCOUNTS

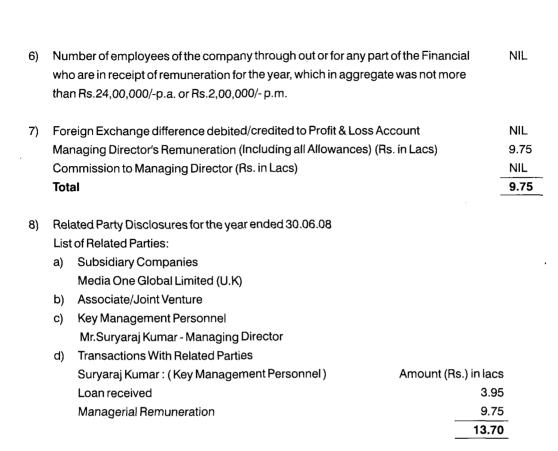
1) Income & Expenditure are accounted on accrual basis.

		As	at
2)	Payment to Statutory Auditors	30.06.2008	30.06.2007
	Statutory Audit fees	120000.00	90000.00
	Certification Charges	26967.00	0.00
	E-Filing Charges	25000.00	0.00
		171967.00	90000.00
	Service Tax	14832.00	11124.00
		186799.00	101124.00

3) There are no SSI Units to whom amount in excess of Rs.1.00 Lac is due for a period exceeding 30 days

4) The Balances of Sundry Debtors and Sundry Creditors are subject to Confirmation from the respective parties.

5) The provisions for Provident Fund & Gratuity Act are not applicable to the Company for this year



9) Additional information pursuant to the provision paragraph 3,4C and 4D of Part II of Schedule VI of the Companies Act 1956 (to the extent applicable)

a)	Expenditure in Foreign Currency	Amount (Rs. in Lacs)
	Project :	
	Dhaam Dhoom	901.27
	Alaipayuthe	7.76
	Telling Lies	158.81
		1067.84
10) Ea	rnings in Foreign Exchange	Nil

11) Dividend:

Dividend has been declared @ 6% on Paid up Capital on Pro-rata Basis - as at 30.06.2008

12) Deferred Revenue Expenditure

The Company has incurred Share issue Expenses of Rs. 21,69,124/- during the year under review and a sum of Rs.6,17,085  $(1/5^{th})$  has been written off during the year.

13) Deferred Tax Asset

Deferred Tax Asset has been Computed as Per AS-22 and Disclosed Net of Deferred Tax Liability as required by the Standard

Deferred Tax Asset :	147802.31
Deferred Tax liability:	13685.89
Net Deferred Tax Asset :	134116.42



Balance sheet abstract and Company's general business profile as per part IV to Schedule VI to the Companies Act, 1956

ł

I.	<b>REGISTRATION DETAILS</b>			
	Registration No.			39833
	State Code			18
	Balance sheet Date			30.06.2008
11.	CAPITAL RAISED DURING THE	YEAR (Amount in Rs	. Thousands)	
	Public issue	112800	Bonus Issue	23500.00
	Rightsissue	Nil	Private Placement	` Nil
ш.	POSITION OF MOBILISATION 8	& DEPLOYMENT OF F	FUNDS (Amount in Rs. Thousands)	
	Total Liabilities	307092.62	Total Assets	307092.62
	SOURCES OF FUNDS			
	Paid-up Capital	147200.00	Secured Loans	3070.47
	Reserves & Surplus	72228.68	Unsecured Loans	46793.47
	APPLICATION OF FUNDS			
	Net Fixed Assets	13828.42	Pre-operative Expenses	2468.34
	Investments	79.00	Deferred Tax Asset	134.12
	Net Current Assets	290582.75		
IV.	PERFORMANCE OF COMPANY	(Amount in Rs. Thou	usands)	
	Turnover	345462.24	Profit/Loss before Tax	11426.23
	Total Expenditure	334036.00	Profit/Loss After Tax	11513.25
	Earnings per Share (in Rs.)	0.78	Dividend Rate (%)	6.00
V.	GENERIC NAMES OF THREE P	RINCIPAL PRODUCT	S/SERVICES OF THE COMPANY	
			(as per monetary terms)	
	Production Description		Itom Codo	

Production Description	Item Code
Television Software / serials / Feature Films	NA



ÿ

à. î

CASH FLOW STATEMENT FOR THE YEAR ENDED 30-06-2008
---

ALC: NO.

Indirect Method				
A) Cash Flow from Operating A	ctivities			
Net Profit before Taxation, and	Extraordinary item		1,14,26,235	
Adjustments for ;				
Depreciation		6,24,202		
Bad Debts W/off.		-2,69,959		
Preliminary Exp W/off		6,17,085		
Interest Expense		47,097		
Interest Income		-6,53,942		
			3,64,484	
Operating Profit before Working	Capital Changes :		1,17,90,719	
Decrease/(Increase) in Receiv	vables		-1,31,47,947	
Increase/(Decrease) in Payab	les		2,27,80,786	
Decrease/(Increase) in Invent	ories		-8,32,63,626	
Increase in Current Liabilities			18,79,262	
Cash generated from Operations	\$		-5,99,60,805	
Income Taxes Paid			-9,941	
Net Cash Flow from Operation	ons			-5,99,70,746
B) Cash Flows from Investing Ac	ctivities			
Purcahse of Fixed Assets		-1,36,44,707		
Increase in Advances & Depo	sits	-3,12,58,812		
			-4,49,03,518	
Interest Income			6,53,942	
Net Cash Flow from Investin	g Activities			-4,42,49,577
C ) Cash Flows from Financing A	ctivities			
Proceeds from Issuance of Ca	apital		11,90,00,000	
Share Application Money			3,78,00,000	
Share Premium			5,95,00,000	
Proceeds from Long Term Bo	rrowings		11,58,000	
Net Increase in Unsecured Lo	ans		1,27,50,735	
		(a)	23,02,08,735	
Interest Expenses			-47,097	
Deffered Revenue Exp			-21,69,124	
Repayment of Long Term Bor	rowings		-87,526	
		(b)	-23,03,747	
Net Cash Flow from Investing	Activities	(a-b)		22,79,04,988
Net Increase in Cash & Cash I	Equivalents			12,36,84,665
Cash and Cash equivalents a	s at 01.07.07			59,78,000



## Statement pursuant to Section 212 of the Companies Act, 1956, relating to Subsidiary Company

1.	Name of the subsidiary	:	Mediaone Global Limited
2.	Financial year ended	:	June 30th, 2008
3.	Holding company's intervst	:	100%
	Issued share capital of 1000 Ordinary Shares of £1 UK pound each fully paid-up	:	(Equivalent Rupee value) 79,000/-
3.	Net aggregate amount of Subsidiary's Profits/losses not dealt with in Holding Company's accounts:	:	(Rupees in lakhs)
	a. for the Subsidiary's Financial Year ended 30th June 2008	:	376.34
	b. for the previous Financial Year ended 30th June 2007	:	98.12
4.	Net aggregate amount of Subsidiary's Profits/losses dealt with in Holding Company's accounts:	:	(Rupees in lakhs)
	a. for the Subsidiary's Financial Year ended 30th June 2008	:	Nil
b.1	or the previous Financial Year ended 30th June 2007	:	Nil
5.	Changes in the interest of the Holding Company Between the end of Subsidiary's Financial Year ended and June 30th 2008	:	Not Applicable
6.	Material changes between the end of the Subsidiary's Financial Year ended 30th June 2008.	:	Not Applicable
	(For and on behalf of the Boa	ard of	Directors)

(For and on behalf of the Board of Directors) For Mediaone Global Entertainment Limited

> Suryaraj Kumar Managing Director

Chennai 31st October, 2008 Vide my report of even date R.P. Madhu & Co. Chartered Accountant



# MEDIAONE GLOBAL LIMITED, UK

(a subsidiary of Mediaone Global Entertainment Limited)

Financial statements for the year ended June 30th, 2008

Registered office: 9th Floor, Crown House #60, North Circular Road London NW 10-7 PN

**Board of Directors** 

D.J.M. Manohar .....Director

Sunanda Manohar.....Director

Auditors

R & C Associates Chartered Accountants, 29, West Hatch, Manor, Ruislip Middlesex, HA48QU



## DIRECTOR'S REPORT MEDIAONE GLOBAL LIMITED, UK

Dear Shareholders,

For the financial year ending June 30th 2008, Mediaone Global Limited, UK has registered a turnover of over £7,646,628 with a net profit of £516,974. We have been able to continue our good performance this year also.

The Principal activity of the company in the period under review was that of motion picture and video production. The company is also venturing into other activities of producing commercials for Television and is also in the anvil of partnering with leading entertainment houses for organising of events globally.

### STATEMENT OF DIRECTOR'S RESPONSIBILITIES :-

The director is responsible for preparing the financial statement in accordance with applicable law under the United Kingdom Generally Accepted Accounting Practice.

Company Law requires the Director to prepare the financial statements for each financial year, which give a true and fair view of the state of affairs of the company and of the profit or loss of the company for that period. In preparing those financial statements, the Director is required to:

- select suitable accounting policies and then apply them consistently;
- make judgments and estimates that are reasonable and prudent;
- prepare the financial statement on the going concerns basis unless it is inappropriate to presume that the company will continue in business.

The Director is responsible for keeping proper accounting records, which disclose with reasonable accuracy at any time the financial position of the company and the group and to enable to ensure that the financial statements comply with the Companies Act 1985. The Director is also responsible for safeguarding the assets of the company and the group and hence for taking responsible steps for the prevention and direction of fraud and other irregularities.

### STATEMENT AS TO DISCLOSURE OF INFORMATION TO AUDITORS :-

So far as the Director is aware, there is no relevant audit information (as defined by Section 234 ZA of the Companies Act 1985) of which the group's Auditor are unaware, and he has taken all the steps that he ought to have taken as the Director in order to make himself aware of any relevant audit information and to establish that the company's auditor are aware of that information.

### AUDITORS

The Auditors, R & C Associates, will be proposed for re-appointment in accordance with section 385 of the Companies Act 1985. This report has been prepared in accordance with the special provisions of Part VII of the Companies Act 1985 relating to small companies.

ON BEHALF OF THE BOARD Dr.J.M.Manohar Director

Date: 31.10.2008



### REPORT OF THE INDEPENDENT AUDITORS TO THE MEMBERS OF MEDIAONE GLOBAL LIMITED. UK.

We have audited the financial statements of Mediaone Global Limited for the period ended 30th June 2008. These financial statements have been prepared in accordance with the accounting policies set out therein and the requirements of the Financial Reporting Standard for Smaller Entities (effective January 2005).

This report is made solely to the company's members, as a body, in accordance with Section 235 of the Companies Act 1985. Our audit work has been undertaken so that we might state to the Company's members, those matters are required to state to them in an auditor's report and for no other purpose. To the fullest extent permitted by law, we do not accept or assume responsibility to anyone other than the company and the company's members as a body, for our audit work, for this report, or for the opinions we have formed.

### Respective responsibilities of directors and auditors:

As described in the earlier page two the company's Director is responsible for the preparation of financial statements in accordance with applicable law and United Kingdom Accounting Standards (United Kingdom Accepted Accounting Practice).

Our responsibility is to audit the financial statements in accordance with relevant legal and regulatory requirements and International Standards on Auditing (UK and Ireland).

We report to you our opinion as to whether the financial statements give a true and fair view and are properly prepared in accordance with the Company's Act 1985. We also report to you if, in our opinion, the report of the Director is not consistent with the financial statements, if the company has not kept proper accounting records, if we have not received all the information and explanations we require for our audit, or if information specified by law regarding Director's remuneration and other transactions is not disclosed.

We read the report of the director and consider the implications for our report if we become aware of any apparent misstatements within it.

#### **Basis of Audit opinion:**

We conducted our audit in accordance with International Standards on Auditing (UK and Ireland) issued by the Auditing Practices Board. An audit includes examination, on a test basis, of evidence relevant to the amounts and disclosures in the financial statements. It also includes an assessment of the significant estimates and judgments made by the Director in the preparation of the financial statements, and of whether the accounting policies are appropriate to the company's circumstances, consistently applied and adequately disclosed.

We planned & performed our audit so as to obtain all the information and explanations which we considered necessary in order to provide us with sufficient evidence to give reasonable assurance that the financial statements are free from material misstatement, whether caused by fraud or other irregularity or error. In forming our opinion we also evaluated the overall adequacy of the presentation of information in the financial statements.

A THE REAL PROPERTY.



### Opinion:

ų

3

In our opinion the financial statements:

- give a true and fair view in accordance with United Kingdom Generally Accepted Accounting Practice applicable to Smaller Entities, of the state of affairs of the company and the group as at 30th June 2008 and of the profit of the group for the period then ended; and
- have been properly prepared in accordance with the Companies Act 1985.

R & C Associates Chartered Accountants, 29, West Hatch, Manor, Ruislip Middlesex, HA48QU UK

31.10.2008



ġ,

## MEDIA ONE GLOBAL ENTERTAINMENT, U.K

(Wholly Owned Subsidiary of Media One Global Entertainment Limited, India)

	SCHEDUL	E	2008		2007
	NO	IN INR	IN £	IN £	IN INR
BALANCE SHEET AS AT 30.06.2008					
SOURCES OF FUNDS					
A) Share Holder's Funds					
Share Capital	1	79,000	1,000	1,000	81,000
Reserves & Surplus	2	5,18,55,127	6,40,733	1,75,456	1,42,21,008
B) Borrowed Funds					
Bank loans and overdrafts	-	5,302	63	-	-
Foreign Currency Translation Reserve		29,35,730			
		5,48,75,159	6,41,796	1,76,456	1,43,02,008
APPLICATION OF FUNDS					
Fixed Assets	-	-	-	-	-
Investments	-	-	-	-	-
Current Assets					
Work in Progress	3	2,33,28,109	2,72,835	2,71,658	2,20,04,370
Debtors	4	16,59,92,249	19,41,371	7,13,135	5,77,63,854
Cash at Bank and in Hand	-	8,21,338	9,606	1,32,524	1,07,34,444
Total	(A)	19,01,41,696	22,23,812	11,17,316	9,05,02,668
Less : Current Liabilities					
Creditors	5	12,53,40,418	14,65,925	7,65,356	6,19,93,746
Provisions & Out standings	6	99,26,119	1,16,091	1,75,504	1,42,06,914
Total	(B)	13,52,66,537	15,82,016	9,40,860	7,62,00,660
Net Current Assets	(A)-(B)	5,48,75,159	6,41,796	1,76,456	1,43,02,008



### MEDIA ONE GLOBAL ENTERTAINMENT, U.K

1

ية 1

(Wholly Owned Subsidiary of Media One Global Entertainment Limited, India)

		2008		2007
	IN INR	IN £	IN £	IN INR
PROFIT & LOSS ACCOUNT FOR THE YEAR ENDED 30.06.20	008			
INCOME :				
Sales	61,85,00,675	76,46,628	53,71,975	43,51,29,975
	61,85,00,675	76,46,628	53,71,975	43,51,29,975
EXPENDITURE :				
Cost of production	57,56,20,858	71,16,498	50,70,240	41,06,89,440
Direct Expenses	-	-	-	-
Administrative expenses	10,64,129	13,156	17,090	13,84,209
	57,66,84,987	71,29,654	50,87,330	41,20,73,649
PROFIT BEFORE TAX	4,18,15,688	5,16,974	2,84,645	2,30,56,326
Provision for Tax	41,81,569	51,697	52,394	42,34,914
PROFIT AFTER TAX :	3,76,34,119	4,65,277	2,32,251	1,88,21,412
Proposed Dividend	-	-	1,11,110	90,00,000
TRANSFER TO RESERVES & SURPLUS	3,76,34,119	4,65,277	1,21,141	98,21,412
EPS Information :				
Net Profit attributable to Share Holders	3,76,34,119	-	-	1,88,21,412
No.of.Equity Shares O/s	1,000	-	-	1,000
Earnings Per Share	37,634	-	-	18,821
Nominal Value of Equity Share	79	-	-	79



ă,

## MEDIA ONE GLOBAL ENTERTAINMENT, U.K

(Wholly Owned Subsidiary of Media One Global Entertainment Limited, India)

IN INR         IN E         IN E         IN E         IN E         IN E         IN E         IN INR           Authorized Share Capital         1000 Equity Shares of 1 pound each         79,000         1,000         1,000         81,000           Called & Paid Up Share Capital         79,000         1,000         1,000         81,000           100% ordinary shares of Media One Global Limited is held by Mediaone Global Entertainment Limited incorporated in India.         79,000         1,000         1,000         81,000           Schedule-2         Reserves & Surplus         76,34,119         4,75,456         54,315         43,99,596           Add: Transferred from Profit & Loss Account         1,42,21,008         1,75,456         1,42,21,008         1,75,456         1,42,21,008           Schedule-3         Work In Progress         2,33,28,109         2,72,835         2,71,658         2,20,04,370           New Projects         2,33,28,109         2,72,835         2,71,658         2,20,04,370           Schedule-4         Debtors         15,80,53,077         18,48,518         50,006         40,50,486           Amount owed by group undertakings         -         4,70,766         3,61,31,965         Film Dham Dhoon         -         -         -         -         -         -         <	(Whong Owned Subsidiary of Mecha One Global Entertainment Entitled, Inclay		2008		2007
Schedule-1         Authorized Share Capital         1000 Equity Shares of 1 pound each       79,000       1,000       1,000       81,000         Called & Paid Up Share Capital       79,000       1,000       1,000       81,000         1000 Equity Shares of 1 pound each       79,000       1,000       1,000       81,000         100% ordinary shares of Media One Global Limited is       79,000       1,000       1,000       81,000         100% ordinary shares of Media One Global Limited is       1,42,21,008       1,75,456       54,315       43,99,596         Add: Transferred from Profit & Loss Account       3,76,34,119       4,65,277       1,21,141       98,21,412         5,18,55,127       6,40,733       1,75,456       1,42,21,008       1,75,456       1,42,21,008         Schedule-3       Work in Progress       2,33,28,109       2,72,835       2,71,658       2,20,04,370         Schedule-4       Debtors: Amounts Falling Due Within One Year       1,848,518       50,006       40,50,486         Amount owed by group undertakings       -       -       4,70,766       3,81,31,965         Film - Dham Dhoom       -       7,71,833       2,0,934       16,95,654         Other Debtors       79,39,172       92,853       2,034       <		IN INR		IN £	
Authorized Share Capital         79,000         1,000         1,000         81,000           Called & Paid Up Share Capital         79,000         1,000         1,000         81,000           1000 Equity Shares of 1 pound each         79,000         1,000         1,000         81,000           100% ordinary shares of Media One Global Limited is held by Mediaone Global Entertainment Limited incorporated in India.         5         5         5         5         5         5         43,99,596         4d: Transferred from Profit & Loss Account         3,76,34,119         4,65,277         1,21,141         98,21,412         5,18,55,127         6,40,733         1,75,456         1,42,21,008         1,75,456         1,42,21,008         1,75,456         1,42,21,008         1,75,456         1,42,21,008         1,75,456         1,42,21,008         1,75,456         1,42,21,008         1,75,456         1,42,21,008         1,75,456         1,42,21,008         1,75,456         1,42,21,008         1,75,456         1,42,21,108         5,11,55,127         6,40,733         1,75,456         1,42,21,008         1,50,51,277         1,21,61         9,60,436           Work In Progress         2,33,28,109         2,72,835         2,71,658         2,20,04,370         2,30,04,370         1,348,518         50,006         4,05,0466         Amount swed by group undertaki	Schedule-1				
1000 Equity Shares of 1 pound each         79,000         1,000         1,000         81,000           Called & Paid Up Shares of 1 pound each         79,000         1,000         81,000           100% ordinary shares of Media One Global Limited is held by Mediaone Global Entertainment Limited incorporated in India.         1,000         81,000           Schedule-2         Reserves & Surplus         1,42,21,008         1,75,456         54,315         43,99,596           Add: Transferred from Profit & Loss Account         3,76,34,119         4,65,277         1,21,141         98,21,412           5,18,55,127         6,40,733         1,75,456         1,42,21,008         1,75,456         1,42,21,008           Schedule-3         2,33,28,109         2,72,835         2,71,658         2,20,04,370           Schedule-3         2,33,28,109         2,72,835         2,71,658         2,20,04,370           Schedule-4         2,33,28,109         2,72,835         2,71,658         2,20,04,370           Schedule-4         2,33,28,109         2,72,835         2,71,658         2,20,04,370           Schedule-4         1,69,053,077         18,48,518         50,006         40,50,486           Arnount wed by group undertakings         1,69,93,172         22,853         20,934         1,69,5654					
1000 Equity Shares of 1 pound each         79,000         1,000         1,000         81,000           100% ordinary shares of Media One Global Limited is held by Mediaone Global Entertainment Limited incorporated in India.         5         5         5         5         5         43,09         6         6         5         5         43,99,996         6         5         43,99,996         6         5         43,99,996         6         4         5         43,99,996         6         4         79,60,71         1,21,141         98,21,412         5         54,315         43,99,996         6         4         5         43,99,596         6         1,42,21,008         1,75,456         54,315         43,99,996         6         4,92,1412         5         51,815,5127         6,40,733         1,75,456         1,42,21,008         5         1,42,21,008         5         5         1,75,456         1,42,21,008         5         5         5         7         5,20,04,370         2,32,81,09         2,72,835         2,71,658         2,20,04,370         5         5         6,40,50,486         6         6         6         6         6         6         6         6         6         6         6         6,50,53,077         18,48,518         50,006         4,5	· ·	79,000	1,000	1,000	81,000
79,000         1,000         1,000         81,000           100% ordinary shares of Media One Global Limited is held by Mediaone Global Entertainment Limited incorporated in India.           81,000           Schedule-2         Reserves & Surplus           4,221,008         1,75,456         54,315         43,99,596           Add: Transferred from Profit & Loss Account         3,76,34,119         4,65,277         1,21,141         98,21,412           5,18,55,127         6,40,733         1,75,456         1,42,21,008         1,75,456         1,42,21,008           Schedule-3         Work In Progress         2,33,28,109         2,72,835         2,71,658         2,20,04,370           Schedule-4         Debtors: Amounts Falling Due Within One Year         15,80,53,077         18,48,518         50,006         40,50,486           Amount owed by group undertakings         -         -         4,70,766         3,81,31,965           Film - Dham Dhoom         -         -         1,71,429         1,38,85,749           Other Debtors         11,82,40,710         13,82,890         7,65,356         6,19,93,746           Amounts wed to group undertakings         12,53,40,418         14,65,925         7,65,356         6,19,93,746           Creditors: Amounts Falling Due Withi	Called & Paid Up Share Capital				
100% ordinary shares of Media One Global Limited is held by Mediaone Global Entertainment Limited incorporated in India.           Schedule-2 Reserves & Surplus Opening Balance         1,42,21,008         1,75,456         54,315         43,99,596           Add: Transferred from Profit & Loss Account         3,76,34,119         4,65,277         1,21,141         98,21,412           5,18,55,127         6,40,733         1,75,456         1,42,21,008           Schedule-3         Work In Progress         1,23,28,109         2,72,835         2,71,658         2,20,04,370           Schedule-4         2,33,28,109         2,72,835         2,71,658         2,20,04,370           Schedule-4         2,33,28,109         2,72,835         2,71,658         2,20,04,370           Schedule-4         2         2,33,28,109         2,72,835         2,71,658         2,20,04,370           Schedule-4         2         2,33,28,109         2,72,835         2,71,658         2,20,04,370           Schedule-5         15,80,53,077         18,48,518         50,006         40,50,486           Amount owed by group undertakings         -         4,70,766         3,81,31,965           Film - Dham Dhoom         -         1,71,429         1,38,85,749           Other Debtors         79,39,172         92,853	1000 Equity Shares of 1 pound each	79,000	1,000	1,000	81,000
held by Mediaone Global Entertainment Limited incorporated in India.         Schedule-2         Reserves & Surplus         Opening Balance       1,42,21,008       1,75,456       54,315       43,99,596         Add: Transferred from Profit & Loss Account       3,76,34,119       4,65,277       1,21,141       96,21,412         5.18,55,127       6,40,733       1,75,456       1,42,21,008         Schedule-3       2,33,28,109       2,72,835       2,71,658       2,20,04,370         Vork In Progress       2,33,28,109       2,72,835       2,71,658       2,20,04,370         Schedule-4       Debtors: Amounts Falling Due Within One Year       1       50,006       40,50,486         Amount owed by group undertakings       -       4,70,766       3,81,31,965         Film - Dham Dhoom       -       1,71,429       1,38,85,749         Other Debtors       79,39,172       92,853       20,934       16,95,654         16,59,92,249       19,41,371       7,13,135       5,77,63,854         Schedule-5       11,82,40,710       13,82,890       7,65,356       6,19,93,746         Amounts owed to group undertakings       42,75,130       50,000       -       -         Creditors       28,24,578       33,035       -		79,000	1,000	1,000	81,000
Schedule-2         Reserves & Surplus         Opening Balance       1,42,21,008       1,75,456       54,315       43,99,596         Add: Transferred from Profit & Loss Account       3,76,34,119       4,65,277       1,21,141       98,21,412         5,18,55,127       6,40,733       1,75,456       1,42,21,008         Schedule-3       2,33,28,109       2,72,835       2,71,658       2,20,04,370         Work In Progress       2,33,28,109       2,72,835       2,71,658       2,20,04,370         Schedule-4       2,33,28,109       2,72,835       2,71,658       2,20,04,370         Debtors: Amounts Falling Due Within One Year       15,80,53,077       18,48,518       50,006       40,50,486         Amount owed by group undertakings       -       4,70,766       3,81,31,965         Film - Dham Dhoom       -       1,71,429       1,38,85,749         Other Debtors       79,39,172       92,853       20,934       16,95,654         16,59,92,249       19,41,371       7,13,135       5,77,63,854         Schedule-5       11,82,40,710       13,82,890       7,65,356       6,19,93,746         Amounts owed to group undertakings       42,75,130       50,000       -       -         Other Creditors	100% ordinary shares of Media One Global Limited is			6	
Reserves & Surplus         1,42,21,008         1,75,456         54,315         43,99,596           Add: Transferred from Profit & Loss Account         3,76,34,119         4,65,277         1,21,141         98,21,412           5,18,55,127         6,40,733         1,75,456         1,42,21,008         Schedule-3           Work In Progress         2,33,28,109         2,72,835         2,71,658         2,20,04,370           Schedule-4         2,33,28,109         2,72,835         2,71,658         2,20,04,370           Schedule-4         2,33,28,109         2,72,835         2,71,658         2,20,04,370           Schedule-4         2,33,28,109         2,72,835         2,71,658         2,20,04,370           Debtors: Amounts Falling Due Within One Year         15,80,53,077         18,48,518         50,006         40,50,486           Amount owed by group undertakings         -         -         4,70,766         3,81,31,965           Film - Dham Dhoom         -         -         1,71,429         1,38,85,749           Other Debtors         79,39,172         92,853         2,0,944         16,95,654           Creditors: Amounts Falling Due Within One Year         -         -         -         -           Trade Creditors         11,82,40,710         13,82,890	held by Mediaone Global Entertainment Limited incorporate	d in India.			
Opening Balance         1,42,21,008         1,75,456         54,315         43,99,596           Add: Transferred from Profit & Loss Account         3,76,34,119         4,65,277         1,21,141         98,21,412           5,18,55,127         6,40,733         1,75,456         1,42,21,008           Schedule-3         2,33,28,109         2,72,835         2,71,658         2,20,04,370           Work In Progress         2,33,28,109         2,72,835         2,71,658         2,20,04,370           Schedule-4         2,33,28,109         2,72,835         2,71,658         2,20,04,370           Debtors: Amounts Falling Due Within One Year         Trade Debtors         15,80,53,077         18,48,518         50,006         40,50,486           Amount owed by group undertakings         -         -         4,70,766         3,81,31,965           Film - Dham Dhoom         -         1,71,429         1,38,85,749         0           Other Debtors         79,39,172         92,853         20,934         16,95,654           Trade Creditors         11,82,40,710         13,82,890         7,65,356         6,19,93,746           Amounts owed to group undertakings         42,75,130         50,000         -         -           Other Creditors         28,24,578         33,03	Schedule-2				
Add: Transferred from Profit & Loss Account       3,76,34,119       4,65,277       1,21,141       98,21,412         5,18,55,127       6,40,733       1,75,456       1,42,21,008         Schedule-3       2,33,28,109       2,72,835       2,71,658       2,20,04,370         Work In Progress       2,33,28,109       2,72,835       2,71,658       2,20,04,370         Schedule-4       2,33,28,109       2,72,835       2,71,658       2,20,04,370         Debtors: Amounts Falling Due Within One Year       15,80,53,077       18,48,518       50,006       40,50,486         Amount owed by group undertakings       -       4,70,766       3,81,31,965         Film - Dham Dhoom       -       1,71,429       1,38,85,749         Other Debtors       20,931,712       92,853       20,934       16,95,654         16,59,92,249       19,41,371       7,13,135       5,77,63,854         Schedule-5       11,82,40,710       13,82,890       7,65,356       6,19,93,746         Amounts owed to group undertakings       42,75,130       50,000       -       -         Other Creditors       11,82,40,710       13,82,890       7,65,356       6,19,93,746         Amounts owed to group undertakings       42,75,130       50,000       -       -	Reserves & Surplus				
5,18,55,127         6,40,733         1,75,456         1,42,21,008           Schedule-3         Work In Progress         2,33,28,109         2,72,835         2,71,658         2,20,04,370           New Projects         2,33,28,109         2,72,835         2,71,658         2,20,04,370           Schedule-4         2,33,28,109         2,72,835         2,71,658         2,20,04,370           Debtors: Amounts Falling Due Within One Year         15,80,53,077         18,48,518         50,006         40,50,486           Amount owed by group undertakings         -         4,70,766         3,81,31,965         -           Film - Dham Dhoom         -         1,71,429         1,38,85,749         -         16,95,9654           Other Debtors         79,39,172         92,853         20,934         16,95,654           16,59,92,249         19,41,371         7,13,135         5,77,63,854           Schedule-5         -         -         -         -         -         -           Creditors: Amounts Falling Due Within One Year         -         -         -         -         -         -         -           Trade Creditors         11,82,40,710         13,82,890         7,65,356         6,19,93,746         -         -         - <t< td=""><td>Opening Balance</td><td>1,42,21,008</td><td>1,75,456</td><td>54,315</td><td>43,99,596</td></t<>	Opening Balance	1,42,21,008	1,75,456	54,315	43,99,596
Schedule-3           Work In Progress           New Projects         2,33,28,109         2,72,835         2,71,658         2,20,04,370           2,33,28,109         2,72,835         2,71,658         2,20,04,370           Schedule-4         2,33,28,109         2,72,835         2,71,658         2,20,04,370           Schedule-4         2,33,28,109         2,72,835         2,71,658         2,20,04,370           Schedule-4         2,33,28,109         2,72,835         2,71,658         2,20,04,370           Debtors: Amounts Falling Due Within One Year         -         4,70,766         3,81,31,965           Film - Dham Dhoom         -         -         1,71,429         1,38,85,749           Other Debtors         79,39,172         92,853         20,934         16,95,654           16,59,92,249         19,41,371         7,13,135         5,77,63,854           Schedule-5         -         -         -         -         -           Creditors: Amounts Falling Due Within One Year         -         -         -         -         -         -         -           Creditors         11,82,40,710         13,82,890         7,65,356         6,19,93,746         -         -         -         -         -	Add: Transferred from Profit & Loss Account	3,76,34,119	4,65,277	1,21,141	98,21,412
Work In Progress         2,33,28,109         2,72,835         2,71,658         2,20,04,370           Schedule-4         2,33,28,109         2,72,835         2,71,658         2,20,04,370           Debtors: Amounts Falling Due Within One Year         1         7rade Debtors         15,80,53,077         18,48,518         50,006         40,50,486           Amount owed by group undertakings         -         4,70,766         3,81,31,965         79,39,172         92,853         20,934         16,95,654           Other Debtors         79,39,172         92,853         20,934         16,95,654           16,59,92,249         19,41,371         7,13,135         5,77,63,854           Schedule-5         7rede Creditors         11,82,40,710         13,82,890         7,65,356         6,19,93,746           Amounts owed to group undertakings         42,75,130         50,000         -         -         -           Other Creditors         28,24,578         33,035         -         -         -           Other Creditors         28,24,578         33,035         -         -         -           Schedule-6         7         7,65,356         6,19,93,746         -         -           Provision for Taxation         89,00,088         1,04,091		5,18,55,127	6,40,733	1,75,456	1,42,21,008
New Projects         2,33,28,109         2,72,835         2,71,658         2,20,04,370           Schedule-4         2,33,28,109         2,72,835         2,71,658         2,20,04,370           Debtors: Amounts Falling Due Within One Year         15,80,53,077         18,48,518         50,006         40,50,486           Amount owed by group undertakings         -         4,70,766         3,81,31,965         11,71,429         1,38,85,749           Other Debtors         15,90,2,249         19,41,371         7,13,135         5,77,63,854           Schedule-5         Creditors: Amounts Falling Due Within One Year         11,82,40,710         13,82,890         7,65,356         6,19,93,746           Amounts owed to group undertakings         42,75,130         50,000         -         -         -           Other Creditors         28,24,578         33,035         -	Schedule-3				
2,33,28,109         2,72,835         2,71,658         2,20,04,370           Schedule-4         Debtors: Amounts Falling Due Within One Year         15,80,53,077         18,48,518         50,006         40,50,486           Amount owed by group undertakings         -         4,70,766         3,81,31,965         -           Film - Dham Dhoom         -         1,71,429         1,38,85,749         -         16,55,654           Other Debtors         79,39,172         92,853         20,934         16,95,654           16,59,92,249         19,41,371         7,13,135         5,77,63,854           Schedule-5         -         -         -         -           Creditors: Amounts Falling Due Within One Year         -         11,82,40,710         13,82,890         7,65,356         6,19,93,746           Amounts owed to group undertakings         42,75,130         50,000         -         -           Other Creditors         28,24,578         33,035         -         -           12,53,40,418         14,65,925         7,65,356         6,19,93,746           Schedule-6         -         -         -         -         -           Provision for Taxation         89,00,088         1,04,091         52,394         42,34,914	Work In Progress				
Schedule-4         Jebtors: Amounts Falling Due Within One Year           Trade Debtors         15,80,53,077         18,48,518         50,006         40,50,486           Amount owed by group undertakings         -         -         4,70,766         3,81,31,965           Film - Dham Dhoom         -         -         1,71,429         1,38,85,749           Other Debtors         79,39,172         92,853         20,934         16,95,654           16,59,92,249         19,41,371         7,13,135         5,77,63,854           Schedule-5         -	New Projects	2,33,28,109	2,72,835	2,71,658	2,20,04,370
Debtors: Amounts Falling Due Within One Year         15,80,53,077         18,48,518         50,006         40,50,486           Amount owed by group undertakings         -         4,70,766         3,81,31,965           Film - Dham Dhoom         -         1,71,429         1,38,85,749           Other Debtors         79,39,172         92,853         20,934         16,95,654           16,59,92,249         19,41,371         7,13,135         5,77,63,854           Schedule-5         -         <		2,33,28,109	2,72,835	2,71,658	2,20,04,370
Trade Debtors       15,80,53,077       18,48,518       50,006       40,50,486         Amount owed by group undertakings       -       4,70,766       3,81,31,965         Film - Dham Dhoom       -       1,71,429       1,38,85,749         Other Debtors       79,39,172       92,853       20,934       16,95,654         16,59,92,249       19,41,371       7,13,135       5,77,63,854         Schedule-5       -	Schedule-4				
Amount owed by group undertakings       -       -       4,70,766       3,81,31,965         Film - Dham Dhoom       -       -       1,71,429       1,38,85,749         Other Debtors       79,39,172       92,853       20,934       16,95,654         16,59,92,249       19,41,371       7,13,135       5,77,63,854         Schedule-5       -       -       -       -         Creditors: Amounts Falling Due Within One Year       -       -       -       -         Trade Creditors       11,82,40,710       13,82,890       7,65,356       6,19,93,746         Amounts owed to group undertakings       42,75,130       50,000       -       -         Other Creditors       28,24,578       33,035       -       -         Other Creditors       28,24,578       33,035       -       -         Other Creditors       28,24,578       33,035       -       -         12,53,40,418       14,65,925       7,65,356       6,19,93,746         Schedule-6       -       -       -       -       -         Provision for Taxation       89,00,088       1,04,091       52,394       42,34,914         Proposed Dividend Payable       -       -       1,11,110	Debtors: Amounts Falling Due Within One Year				
Film - Dham Dhoom       -       -       1,71,429       1,38,85,749         Other Debtors       79,39,172       92,853       20,934       16,95,654         16,59,92,249       19,41,371       7,13,135       5,77,63,854         Schedule-5       Creditors: Amounts Falling Due Within One Year       11,82,40,710       13,82,890       7,65,356       6,19,93,746         Amounts owed to group undertakings       42,75,130       50,000       -       -       -         Other Creditors       28,24,578       33,035       -       -       -         Schedule-6       28,24,578       33,035       -       -       -         Provision for Taxation       89,00,088       1,04,091       52,394       42,34,914         Provision for Liabilities       10,26,031       12,000       12,000       9,72,000         Proposed Dividend Payable       -       -       1,11,110       90,00,000	Trade Debtors	15,80,53,077	18,48,518	50,006	40,50,486
Other Debtors         79,39,172         92,853         20,934         16,95,654           16,59,92,249         19,41,371         7,13,135         5,77,63,854           Schedule-5           Creditors: Amounts Falling Due Within One Year           Trade Creditors         11,82,40,710         13,82,890         7,65,356         6,19,93,746           Amounts owed to group undertakings         42,75,130         50,000         -         -           Other Creditors         28,24,578         33,035         -         -           12,53,40,418         14,65,925         7,65,356         6,19,93,746           Schedule-6         Provision for Taxation         89,00,088         1,04,091         52,394         42,34,914           Provision for Liabilities         10,26,031         12,000         12,000         9,72,000           Proposed Dividend Payable         -         -         1,11,110         90,00,000	Amount owed by group undertakings	-	-	4,70,766	3,81,31,965
16,59,92,249         19,41,371         7,13,135         5,77,63,854           Schedule-5         Creditors: Amounts Falling Due Within One Year         11,82,40,710         13,82,890         7,65,356         6,19,93,746           Amounts owed to group undertakings         42,75,130         50,000         -         -           Other Creditors         28,24,578         33,035         -         -           12,53,40,418         14,65,925         7,65,356         6,19,93,746           Schedule-6         Provision for Taxation         89,00,088         1,04,091         52,394         42,34,914           Provision for Liabilities         10,26,031         12,000         12,000         9,72,000           Proposed Dividend Payable         -         -         1,11,110         90,00,000	Film - Dham Dhoom	-	-	1,71,429	1,38,85,749
Schedule-5         Creditors: Amounts Falling Due Within One Year         Trade Creditors       11,82,40,710       13,82,890       7,65,356       6,19,93,746         Amounts owed to group undertakings       42,75,130       50,000       -       -         Other Creditors       28,24,578       33,035       -       -         12,53,40,418       14,65,925       7,65,356       6,19,93,746         Schedule-6       Provision for Taxation       89,00,088       1,04,091       52,394       42,34,914         Provision for Liabilities       10,26,031       12,000       12,000       9,72,000         Proposed Dividend Payable       -       -       1,11,110       90,00,000	Other Debtors	79,39,172	92,853	20,934	16,95,654
Creditors: Amounts Falling Due Within One Year       11,82,40,710       13,82,890       7,65,356       6,19,93,746         Amounts owed to group undertakings       42,75,130       50,000       -       -         Other Creditors       28,24,578       33,035       -       -         12,53,40,418       14,65,925       7,65,356       6,19,93,746         Schedule-6       Provision for Taxation       89,00,088       1,04,091       52,394       42,34,914         Provision for Liabilities       10,26,031       12,000       12,000       9,72,000         Proposed Dividend Payable       -       -       1,11,110       90,00,000		16,59,92,249	19,41,371	7,13,135	5,77,63,854
Trade Creditors       11,82,40,710       13,82,890       7,65,356       6,19,93,746         Amounts owed to group undertakings       42,75,130       50,000       -       -         Other Creditors       28,24,578       33,035       -       -         12,53,40,418       14,65,925       7,65,356       6,19,93,746         Schedule-6       Provisions & Outstandings       -       -         Provision for Taxation       89,00,088       1,04,091       52,394       42,34,914         Provision for Liabilities       10,26,031       12,000       12,000       9,72,000         Proposed Dividend Payable       -       -       1,11,110       90,00,000	Schedule-5				
Amounts owed to group undertakings       42,75,130       50,000       -       -         Other Creditors       28,24,578       33,035       -       -         12,53,40,418       14,65,925       7,65,356       6,19,93,746         Schedule-6       -       -       -         Provision & Outstandings       -       -       -         Provision for Taxation       89,00,088       1,04,091       52,394       42,34,914         Provision for Liabilities       10,26,031       12,000       12,000       9,72,000         Proposed Dividend Payable       -       -       1,11,110       90,00,000	Creditors: Amounts Falling Due Within One Year				
Other Creditors         28,24,578         33,035         -         -         -           12,53,40,418         14,65,925         7,65,356         6,19,93,746         - </td <td>Trade Creditors</td> <td>11,82,40,710</td> <td>13,82,890</td> <td>7,65,356</td> <td>6,19,93,746</td>	Trade Creditors	11,82,40,710	13,82,890	7,65,356	6,19,93,746
12,53,40,418         14,65,925         7,65,356         6,19,93,746           Schedule-6         Provisions & Outstandings         9,00,088         1,04,091         52,394         42,34,914           Provision for Taxation         89,00,088         1,04,091         52,394         42,34,914           Provision for Liabilities         10,26,031         12,000         9,72,000           Proposed Dividend Payable         -         -         1,11,110         90,00,000	Amounts owed to group undertakings	42,75,130	50,000	-	-
Schedule-6           Provisions & Outstandings           Provision for Taxation         89,00,088         1,04,091         52,394         42,34,914           Provision for Liabilities         10,26,031         12,000         9,72,000           Proposed Dividend Payable         -         -         1,11,110         90,00,000	Other Creditors	28,24,578		-	
Provisions & Outstandings         89,00,088         1,04,091         52,394         42,34,914           Provision for Liabilities         10,26,031         12,000         12,000         9,72,000           Proposed Dividend Payable         -         -         1,11,110         90,00,000		12,53,40,418	14,65,925	7,65,356	6,19,93,746
Provision for Taxation         89,00,088         1,04,091         52,394         42,34,914           Provision for Liabilities         10,26,031         12,000         9,72,000           Proposed Dividend Payable         -         -         1,11,110         90,00,000	Schedule-6				
Provision for Liabilities         10,26,031         12,000         12,000         9,72,000           Proposed Dividend Payable         -         -         1,11,110         90,00,000	Provisions & Outstandings				
Proposed Dividend Payable 1,11,110 90,00,000	Provision for Taxation	89,00,088	1,04,091	52,394	42,34,914
		10,26,031	12,000	12,000	9,72,000
99,26,119 1,16,091 1,75,504 1,42,06,914	Proposed Dividend Payable		-	1,11,110	·····
		99,26,119	1,16,091	1,75,504	1,42,06,914



### NOTES TO THE ACCOUNTS FOR THE PERIOD ENDED 30TH JUNE 2008

### 1. ACCOUNTING POLICIES

### Accounting Convention

The financial statements have been prepared under the historical cost convention and in accordance with applicable United Kingdom Accounting Standards.

#### Turnover

Turnover represents the value, net of value added tax and discounts, of goods provided to customers and work carried out in respect of services provided to customers.

#### Stocks

Stock is valued at the lower of cost and net realisable value.

#### **Deferred Tax**

Full provision is made for deferred taxation resulting from timing difference between the recognition of gains and losses in the accounts and their recognition for tax purposes.

Deferred tax is calculated at the tax rates which are expected to apply in the period when the timing differences will reverse and discounted to reflect the time value of money using rates based on the post-tax yields to maturity that could be obtained at the balance sheet date on government bonds with maturity dates.

#### 2. TURNOVER

Turnover represents the value, net of value added tax and discounts, of goods provided to customers and work carried out in respect of services provided to customers.

### 3. TAXATION

4.

Analysis of the Tax charge	2008	2007
	£	£
Current tax:		
UK corporation tax	51,697	52,394
Tax on profit on ordinary activities	51,697	52,394
INVESTMENTS		
	2008	2007
	£	£
Cost	Nil	Nil



		2008	2007
		£	£
5.	DEBTORS		
	Trade Debtors	1,848,518	50,006
	Amount owed by group undertakings and undertakings		6,42,195
	In which the company has a participating interest		
	Other Debtors	92,853	20,934
		1,94,371	7,13,135
6.	CREDITORS		
	Trade Creditors	13,82,890	7,65,356
	Amount owe to Group Undertakings	50,000 .	
	Other Creditors	33,035	
		14,65,925	7,65,356
_			
7.	SHARE CAPITAL		
	Authorised, allotted, issued and fully paid:		
	Ordinary shares of £ 1 each	1,000	1,000
8.	PROFIT OF PARENT COMPANY		
	Opening Balance	175,456	54,315
	Profit for the Financial Year	465,277	1,21,141



#### AUDITOR'S REPORT ON CONSOLIDATED FINANCIAL STATEMENTS

#### то

### THE BOARD OF DIRECTORS OF M/S. MEDIAONE GLOBAL ENTERTAINMENT LTD

- 1. We have audited the attached consolidated Balance Sheet of M/s. Media one Global Entertainment Ltd ("the company") and its subsidiary as at 30th June '08 and the consolidated Profit and Loss account for the period then ended and the cash flcw statement for the period ended on that date. These financial statements are the responsibility of the companies' management and have been prepared by the management on the basis of separate financial statements and other financial information regarding components. Our responsibility is to express an opinion on these financial statements based on our audit.
- 2. We conducted our audit in accordance with generally accepted auditing standards in India. Those standards require that we plan and perform the audit to obtain reasonable assurance, whether the financial statements are free of material misstatements. An audit includes examining on a test basis, evidence supporting the amounts and disclosures in the financial statements. An audit also includes assessing the accounting principles used and significant estimates made by management, as well as evaluating the overall financial statements. We believe that our audit provides a reasonable basis for our opinion.
- 3. We did not audit the financial statements of the company's subsidiary, whose financial statements reflect total asset of Rs.549 (in lacs) as at 30th June 2008 and total revenue of Rs.6, 185 (in lacs) for the year ended on that date. These financial statements and other financial information have been audited by other auditors whose report have been furnished to us, and our opinion, is based solely on the report of other auditors.
- 4. We did not audit the financial Statements of the subsidiary, which have been audited by other auditors whose reports have been furnished to us, and our opinion is based solely on the report of the other auditors. The attached consolidated financial statements include share of Rs.519 (in Lacs) representing the Company's share of profits of the subsidiary for the year ended 30.06.2008
- 5. We report that the consolidated financial statement have been prepared by the company in accordance with the requirements of Accounting standards (AS)21- Consolidated Financial Statements issued by the institute of Chartered Accountants of India and on the basis of the separate audited financial statements of the company and its subsidiary included in the consolidated financial statements.
- 6. Based on our audit and on consideration of reports of other auditors on separate Financial Statements and on the other Financial Information of the components ,and to the best of the information and explanations given to us, we are of the opinion that the attached Consolidated Financials give a True and Fair view in Conformity with the accounting principles generally accepted in India :
  - a) In the case of the consolidated balance sheet ,of the state of affairs of the company and its subsidiary as at 30th June 2008 ;
  - b) In the case of the consolidated Profit and Loss account of the Profit for the Year ended on that date ; and
  - c) In the case of the consolidated cash flow statement, of the cash flows of the company and its subsidiary for the year ended on that date.

For R.P.MADHU & CO., CHARTERED ACCOUNTANTS R.P.MADHU Partner Membership No: 202264

Chennai 31.10.2008

### M/s. MEDIAONE GLOBAL ENTERTAINMENT LTD. STATUS : PUBLIC LIMITED CO., (All Amounts are in Thousands of Indian Rupees , Unless otherwise Stated)

CONSOLIDATED BALANCE SHEET AS AT 30.06.08	Schedule No		S AT In '000
SOURCES OF FUNDS : Shareholder's Funds		30.06.2008	30.06.2007
Share Capital	1	185000.00	4700.00
Reserves & Surplus	2	124030.88	40003.44
Borrowed Funds	3	13470.78	1320.00
Foreign Currency Translation Reserve Deferred Tax Liability (Net)		2935.73	- 13.69
Deterred fax Elability (Net)		325437.39	46037.13
APPLICATION OF FUNDS :			
Fixed Assets			
Gross Block		5184.57	964.74
Less : Accumulated Depreciation		881.02	256.83
Net Block		4303.55	707.91
Capital Working in Progress			
Balaji Theatre		9524.88	0.00
Current Assets, Loans & Advances			
Sundry debtors	4	195893.46	63644.35
Loans, Advances & Deposits	5	64287.11	34391.46
Closing Work In Process	6	134757.27	50169.84
Cash & Bank Balances		130484.00	16712.44
		525421.85	164918.09
Less:- Current Liabilities & Provisions			
Sundry Creditors	7	196688.88	108585.79
Provisions & Outstanding Expenses	8	19680.64	11919.38
		216369.52	120505.17
Net Current Assets		309052.33	44412.92
Deferred Tax Asset Net		134.11	0.00
Miscellaneous Expenditure (to the extent not written off)			
Deferred Revenue Expenditure	9	2422.52	916.30
	10	325437.39	46037.13
Notes forming part of the consolidated Financial statements	16		

As per our report on even date For R.P.MADHU & CO., CHARTERED ACCOUNTANTS

#### for MEDIAONE GLOBAL ENTERTAINMENT LIMITED

Chennai 31.10.2008

48

(R.P.MADHU) Partner Membership No: 202264

(SURYARAJ KUMAR) Managing Director (T.VENKATESWARA RAO) Director



### CONSOLIDATED PROFIT & LOSS ACCOUNT FOR THE PERIOD ENDED 30.06.08

	Schedule	AS	AT
INCOME	No	Rs. Ir	1 '000
		30.06.2008	30.06.2007
Direct Income	10	851479.51	553248.58
Other Income	11	1054.24	9608.17
Work In Process		111429.16	28165.54
		963962.91	591022.28
EXPENDITURE :			
Opening Work in Process		28165.53	0.00
Direct Expenses	12	872013.80	537847.64
Employee's Remuneration & Benefits	13	3053.35	2208.57
General & Administration Expenses	14	6199.93	14058.48
Financial Charges	15	47.10	1361.10
PROFIT BEFORE DEPRECIATION & AMORTISATION		54483.20	35546.50
Depreciation		624.19	235.38
Preliminary Exp Written Off		662.90	229.08
PROFIT BEFORE TAX		53196.11	35082.04
LESS:- PROVISIONS FOR TAXES			
Provision for Taxation		4181.57	10048.60
Deferred Tax Liability/ (Asset)		(147.80)	0.00
Provision for Fringe Benefit Tax		67.90	34.64
PROFIT AFTER TAX		49094.44	24998.81
Dividend @ 6%		1114.03	147.03
Provision for Dividend tax @16.995%		189.33	24.99
Amount transferred to Reserves & Surplus		47791.08	24826.79

As per our report on even date For R.P.MADHU & CO., for MEDIAONE GLOBAL ENTERTAINMENT LIMITED CHARTERED ACCOUNTANTS

Chennai 31.10.2008

1

(R.P.MADHU) Partner Membership No: 202264 (SURYARAJ KUMAR) Managing Director

(T.VENKATESWARA RAO) Director



		AS	AT
		Rs. li	n '000
Schedule 1		30.06.2008	30.06.2007
Authorized Share Capital			
32000000 Equity Shares of 10/- Each		3,20,000.00	10,000.00
(Jun 30th ,2007- 10,00,000 shares of Rs.10/- Each)			
		3,20,000.00	10,000.00
Issued Capital			
14720000 Equity Shares of 10/- Each		1,47,200.00	4,700.00
(Jun 30th ,2007-4,70,000 shares of Rs.10/- Each)			
		1,47,200.00	4,700.00
Subscribed & Paid up Capital			•
14720000 Equity Shares of 10/- Each		1,47,200.00	4,700.00
(Jun 30th ,2007-4,70,000 shares of Rs.10/- Each Of the	Above		
23,50,000 shares of Rs.10/- (Jun30th,2007-Nil) were Issu	ied as fully paid up		
Bonus shares by Capitalization of Securities premium &	Accumulated profits)	ł	
	(A)	1,47,200.00	4,700.00
Share Application Money	(B)	37,800.00	0.00
	(A)+(B)	1,85,000.00	4,700.00
Schedule 2			
Reserves & Surplus			
Profit & Loss Account - Opening Balance		29,653.44	4,826.65
Add : Last year's Unaccounted Profit		236.36	0.00
Add: Transferred from Profit & Loss Account		47,791.08	24,826.79
Less: Transferred for Bonus Issue		13,150.00	0.00
	(A)	64,530.88	29,653.44
Share Premium			
Opening Balance		10,350.00	0.00
Add: Share Premium received during the year		59,500.00	10,350.00
		69,850.00	10,350.00
Less: Utilized for Bonus Issue		10,350.00	0.00
	(B)	59,500.00	10,350.00
	(A)+(B)	1,24,030.88	40,003.44
Schedule 3			
Details of Borrowed Funds			
Secured Loans			
Long Term Loans			
HDFC Bank -Logan DLS		554.82	0.00
HDFC Bank -Omni LPG		205.32	0.00
HDFC Bank -Wagon R		310.34	0.00
Short Term Loans			
Bank Overdraft		5.30	0.00
Short Term Loan From LV Bank		2,000.00	0.00
	(A)	3,075.78	0.00



		ASAT		
		Rs. Ir	n '000	
		30.06.2008	30.06.2007	
Unsecured Loans				
Media one Global, UK		0.00	0.00	
Metro Films Pvt.Ltd		0.00	1,320.00	
Pace Shares & Stock Ltd		10,000.00	0.00	
Surya Rajkumar		395.00	0.00	
	(B)	10,395.00	1,320.00	
Total Borrowed Funds	(A) + (B)	13,470.78	1,320.00	
Schedule 4			1	
Sundry Debtors (Unsecured)				
Trade Debtors :				
Less Than 6 Months		24508.12	11416.03	
More Than 6 Months		5393.09	5337.23	
Other Debtors		165992.25	46891.09	
		195893.46	63644.35	
Schedule 5				
Loans & Advances & Deposits				
Deposits		50479.70	15137.23	
Advances Recoverable in Cash in hand		13807.41	19254.23	
		64287.11	34391.46	
Schedule 6				
Cash and Bank Balances				
Cash in hand		119.12	141.42	
Balances with Schedule Banks :				
Lakshmi Vilas Bank		356.97	66.15	
Lakshmi Vilas Bank-Preferential Issue		1,28,506.00	0.00	
UTI Bank		5.60	65.53	
Vijaya Bank		573.83	5,704.90	
HSBC		101.14	0.00	
U.K. Bank		821.34	10,734.44	
		1,30,484.00	16,712.44	
Schedule 7				
Current Liabilities :				
A)Sundry Creditors				
Advt. Thambi Payable		0.00	299.63	
Sunanda Murali Manohar		11,849.99	8,269.57	
Gagan Ashok Khemka		0.00	3,500.00	
-				
Space Design		0.00	23.59	
Other Creditors		0.00 1,25,340.42	23.59 61,993.77	

STATE.



		AS AT	
		Rs. Ir	1 '000
		30.06.2008	30.06.2007
B) Advances From Customers :			
Centaniel		36,398.47	34,399.24
Ayngaran international		22,800.00	0.00
Pyramid Saimeera		100.00	100.00
Vasanth & Co Media network (p) Itd		200.00	0.00
	(B)	59,498.47	34,499.24
	(A) + (B)	1,96,688.88	1,08,585.79
Schedule 8			,
Provisions & Outstanding Expenses			
A) Provisions :			
Provision For Taxation		14,202.93	10,048.60
FBT		75.64	34.64
Dividend		1,114.03	147.03
Dividend Tax		214.32	24.99
Gratuity		32.31	32.31
	(A)	15,639.22	10,287.56
B) Outstanding Expenses :			
TDS		239.46	335.42
Audit Fees		0.00	101.56
Bonus Payable		288.07	0.00
Internal Audit fees		29.60	32.16
Service Tax		610.23	59.78
Staff Salary		385.71	87.13
Rent		128.91	0.00
Other Outstanding Expenses		2,359.45	1,015.78
	(B)	4,041.42	1,631.82
	(A) + (B)	19,680.64	11,919.38
Schedule 9			
Differed Revenue Expenditure		04.0.00	4 4 4 5 0 0
Share Issue Expenses		916.30	1,145.38
Add: Issue Expenses		2,169.12	0.00
		3,085.43	1,145.38
Less:1/5th Written off during the year		662.90	229.08
Schedule 10		2,422.53	916.30
Direct Income			
Advertisement Income		2510.64	0.00
Distribution Income		203618.20	536748.58
Income From Events		4450.00	0.00
Income from Film Production		0.00	16500.00
		0.00	10000.00



	AS AT	
	Rs. I	n '000
	30.06.2008	30.06.2007
Royalty Income	13300.00	0.00
Sales Accounts	627600.67	0.00
	851479.51	553248.58
Schedule 11		
Other Income		
Dividend from Subsidiary Company	0.00	9,000.00
Income from Advertisement - Thambi Film	0.00	450.33
Interest on Fixed Deposit	653.94	157.84
Other Income	400.29	• 0.00
	1054.24	9608.17
Schedule 12		
Direct Expenses		
Film Production Cost	0.00	474237.11
Project Expenditure	673226.62	63610.53
Distribution Expenditure	194849.76	0.00
Share of Advertisement Income	377.42	0.00
Event Expense	3560.00	0.00
	872013.80	537847.64
Schedule 13		
Employees' Remuneration & Benefits		
Salaries and Allowances	1598.99	1006.29
Staff Welfare	479.35	87.28
Director's Remuneration	975.00	1115.00
	3053.35	2208.57
Schedule 14		
General & Administration Expenses		
Advertisement Expenses	344.62	158.15
Audit Fees	120.00	101.12
Bad Debts Written off	41.01	0.00
Bank Charges	137.79	116.20
Books & Periodicals	4.86	11.12
Business Promotion	5.26	35.64
Commission	0.00	880.00
Conveyance & Travelling Expenses	741.63	319.06
Dividend -Subsidiary	0.00	9000.00
Donation	0.00	0.50
Electricity Charges	79.82	72.46
Income Tax 06 - 07	0.00	384.68



MEDIAINE

mi

	AS AT	
	Rs. In '000	
	30.06.2008	30.06.2007
Interest on Service Tax	42.86	66.29
Internal Audit Fees	33.00	78.00
Legal Fees	5.00	3.00
Listing Fee	0.00	20.00
Logo Designing Charges	0.00	10.00
Membership & Subscription	5.62	8.05
Miscellaneous Expenses	5.69	0.00
Office Maintenance	63.27	39.31
Other Costs	1,064.13	1,436.54
Petrol expenses	8.00	0.00
Postage	34.59	17.26
Printing & Stationery	229.84	174.10
Professional & Consultancy Charges	562.65	232.70
Rates & Taxes	4.32	3.70
Registration fee	20.00	0.00
Rent Payments	1,286.15	294.69
Repairs & Maintenance - Building	0.00	10.06
Repairs & Maintenance - Equipments	33.58	118.80
Security charges	198.07	0.00
Share Issue & ROC Expenses	694.70	46.41
Subscription Fee	10.50	1.00
Telephone Expenses	176.10	148.49
Vehicle Maintenance	229.28	223.91
Web Designing Charges	17.60	32.00
	6199.93	14058.48
Schedule 15		
Financial Charges		
Interest On Loan	47.10	1361.10
	47.10	1361.10

. . . . .

.



### Schedule 16

### NOTES FORMING PART OF THE CONSOLIDATED ACCOUNTS

(All amounts are in thousands of rupees unless otherwise stated)

 These accounts comprise a consolidation of the Balance Sheet, Profit and Loss Account and Cash Flow Statement of Media one Global Entertainment Limited (Formerly known as Rajamata Investments), a company incorporated in India and its wholly owned Subsidiary Media one Global Limited, which is incorporated in the U.K. for a period of 12 months from 01.07.2007to 30.06.2008

#### 2) Statement of Significant Account Policies

a) Basis of Preparation

The consolidated Financial Statements ('CFS') have been prepared to comply in all material respects with the Notified Accounting Standard by companies Accounting Standards Rules ,2006 and the relevant provisions of the companies Act ,1956 ('the Act') to reflect the financial position of Media One together with it's fully owned Subsidiary Media One Global Limited. Further , the consolidated financial statements are presented in the general format specified in Schedule VI to the companies Act,1956.However these consolidated Financial Statements are not statutory Financial statements , Full Compliance with the above Act are not Required and so they do not reflect all the disclosure requirements of the Act.

The Accounting policies applied by the Company are consistent with those used in the previous year

All assets and liabilities (other than borrowings and deferred taxes) that are expected to be settled in the Ordinary Course of Business within 12 months from the Balance Sheet date are separately stated as current assets (or) current liabilities respectively.

#### b) Principles of Consolidation

The Consolidated Financial Statements of the group have been prepared based on a Line -by-Line Consolidation of the Balance Sheet, at June 30th ,2008 and the profit and Loss and Cash Flows of Media one and Media One U.K for the year ended June 30th ,2008.

The financial Statements of the subsidiaries used for Consolidation are drawn for the same reporting period as that of the company i.e. year ended June30th,2008.

All Material inter-Company transactions and balances between the entities included in the Consolidated Financial statements have been eliminated.

The CFS have been prepared using uniform accounting Policies, except stated otherwise, for like transactions and are presented to the extent possible, in the same manner as the company's separate Financial Statements

#### c) Fixed Assets and Depreciation

**Fixed Assets** 

Fixed assets are stated at cost less accumulated depreciation and impairment losses, if any. Cost Comprises the purchase price and any attributable cost of bringing the asset to its working Condition for its intended use. Depreciation



Depreciation on fixed assets is provided on Written down value method, pro-rata to the period of use of the assets, at the annual depreciation rates stipulated in Schedule XIV to the Companies Act, 1956

#### e) Working In Progress

Proportionate expenses in relation to the Tele serials ;All the Expenses of Feature Film are transferred to their respective Work In Process accounts since all the Feature Films are at production stage and no income is accrued during the year on those films, those serials

#### f) Taxation

Tax Expense Comprises Current, Deferred and Fringe Benefit Tax.

Provision for Current Income Tax is made on assessable income at the tax rate applicable to the relevant assessment year

Deferred Income Taxes are recognized for the future tax consequences attributable to timing differences between financial statement determination of income and their recognition for tax purpose

Fringe benefit Tax is measured at the amount expected to be paid to the tax authorities in accordance with the Income Tax Act 1961

#### Earnings Per Share g)

The earnings considered in ascertaining EPS comprise the net profit after tax.

The Number of Shares used in Computing the basic earnings per share is the weighted average number of equity shares outstanding during the year, and are further adjusted for bonus issue of shares.

#### h) Revenue Recognition

Revenue is recognized to the extent that it is probable that the economic benefits will flow to the company and the revenue can be reliably measured. The Operating Revenue includes Entertainment Tax, Sales Tax, and Service Tax collected. Where the screens were on show hire , revenue is recognized at Gross Amount inclusive of taxes.

#### Sale of Tickets of Films i) Revenue from sale of tickets of films is recognized as and when the film is exhibited.

#### Income from Distribution of films ii)

Theatrical Revenue from the distribution of films is accounted for on the basis of box office collections received from various exhibitors at gross amount inclusive of taxes.

#### iii) Advertisement Revenue

Advertisement revenue is recognized as and when advertisement is displayed .

- iv) Income From Royalties Income From Royalties is being Recognized on Accrual Basis according to the terms and Conditions of the Agreement.
- v) Sharing of Revenue



Income from Revenue sharing is recognized in accordance with the terms of agreement with the party to operate and manage.

- vi) Income From Sale of Audio Rights
   Income from Audio rights is being Recognized on the basis of Contracts made No Proportionate
   Expenditure has been Recognized for such Income.
- Foreign Currency Transactions
   At the year-end, Monetary items are converted into Rupee Equivalent at the year -end exchange rates.

All the exchange differences arising on settlement / conversion of foreign currency transactions are included in the profit & Loss A/c

- j) Related Party Disclosures for the year ended 30.06.08 List of Related Parties:
  - i) Subsidiary Companies Media One Global Limited (U.K)
  - b) Associate/Joint Venture Metro Films (P) Ltd
  - c) Key Management Personnel Mr.Suryaraj Kumar - Managing Director
  - d) Transactions With Related Parties
    - 1 Subsidiary Companies : Media One Global Limited (U.K)
    - 2 Associate/Joint Venture :3 Key Management Personnel :

	1370.00
Managerial remuneration	975.00
Loan	395.00
Mr.Suryaraj Kumar :-	

k) Prior Year Comparatives

Prior Year Figures have been regrouped wherever necessary to conform to the current year's classification.

As per our report on even date For R.P.MADHU & CO., for MEDIAONE GLOBAL ENTERTAINMENT LIMITED CHARTERED ACCOUNTANTS

Chennai 31.10.2008 (R.P.MADHU) Partner (SURYARAJ KUMAR) Managing Director (T.VENKATESWARA RAO) Director

NIL

NIL



## CONSOLIDATED CASH FLOW STATEMENT FOR THE YEAR ENDED 30.06.2008

		As at	
		(Rs. In '000)	
		Jun 30th 2008	Jun 30th 2007
Cash Flow from Operating Activities :			
Net Profit before Taxation, and Extraordinary item		53,196.11	35,082.04
Adjustments for ;			
Depreciation		624.19	235.38
Bad Debts W/off.		-269.96	-
Preliminary Exp W/off		662.90	229.08
Income Tax		0.00	384.68
Interest Expense		47.10	1,361.10
Interest Income		-653.94	-157.84
Dividend Income		-	-9,000.00
Operating Profit before Working Capital Changes :		53,606.40	28,134.44
Decrease (Increase) in receivables		-132249.11	47947.00
Increase/(Decrease) in Payables		88,103.09	-2,295.49
Decrease/(Increase) in Inventories		-84,587.44	-47,907.83
Decrease / (Increase) in Advances & Deposits		-29,895.66	-30,032.55
Increase/(Decrease) in Current Liabilities		7,209.22	88.89
Cash generated from Operations		-97,813.49	-4,065.18
Income Taxes Paid		9.94	182.72
Net Cash Flow from Operations	(A)	-97,823.43	-4,247.90
Cash Flows from Investing Activities:			
Purchase of Fixed Assets		-13,644.71	-557.83
Interest Income		653.94	157.84
Dividend Income		0.00	9,000.00
Net Cash Flow from Investing Activities	(B)	-12,990.76	8,600.01
Cash Flows from Financing Activities:			
Proceeds from Issuance of Equity Shares		1,19,000.00	2,300.00
Share Application Money		37,800.00	-
Share Premium		59,500.00	10,350.00
Proceeds from Long Term Borrowings		1,158.00	-
Net Increase in Unsecured Loans		9,431.50	1,320.00
Interest Expenses		-47.10	-1,361.10
Share Issue Expenses		-2,169.12	-1,145.38
Repayment of Long Term Borrowings		-87.53	-
Net Cash Flow from Investing Activities	(C)	2,24,585.75	11,463.53
Net Increase in Cash & Cash Equivalents	(A)+(B)+(C)	1,13,771.56	15,815.64
Cash and Cash equivalents at the Beginning of the Year		16,712.44	896.81
Cash and Cash equivalents at the End of the Year		1,30,484.00	16,712.44



### MEDIAONE GLOBAL ENTERTAINMENT LIMITED

Regd.Office : No.59, Vijayaraghava Road, T.Nagar, Chennai 600017. Tel: 044-42148005 Fax : 044-42146321

www.mediaoneglobal.in

### FORM OF PROXY

REGD. FOLIO NO //We		in the dist	rict of	being member(s) of the
				in the district of
or fa	ailing him/her	of	in the district of	as
	me/ us on my/our behalf a 008 and at every adjournm		General Meeting of the C	ompany to be held on the
Signed this d	ay of 200	08.		
For Office use only				
				Affix Re.1.00
No. of Shares held :				Revenue
				Stamp
Proxy No. :				
NOTE:		the Decistered Of	-	
		-	lice of the Company at No	o.59, Vijayaraghava Road,
-	', not less than 48 hours be	-		
	MEDIAONE GLC			
	Regd.Office : No.59, Vijay			<b>7</b> .
		2148005 Fax : 044	-	-
	ww	w.mediaonegloba	ıl.in	

### ATTENDANCE SLIP

Please complete this attendance slip and hand it over at the entrance of the venue at Hotel Guru, 69, Rukumani Lakshmipathy Salai Egmore, Chennai 600008

NAME OF THE MEMBER :

**REGD. FOLIO NO. :** 

I hereby record my presence at the 27th Annual General Meeting of Mediaone Global Entertainment Limited held at "Hotel Guru", 69, Rukumani Lakshmipathy Salai, Egmore, Chennai 600008 at 11.30 A.M. on the 24th December, 2008.

SIGNATURE OF THE MEMBER OR PROXY


- - - - -


























Tamé Mada n Satellite Arakonnar Arcoi apuram Thiruvelangadu Thindivanam Trupattur ►Villupuram Panrutti Satyavedu Kurinjipadi Chidambaram 🇯 Paakam MediaOne Global **Entertainment** Limited

No.59, Vijayaraghava Road, T.Nagar, Chennai - 600 017. Ph : 91-44-4214 8005, 4554 4028. Fax : 91-44-4214 6321 E-mail : contact@mediaoneglobal.in Website : www.mediaoneglobal.in