

Chemfab Alkalis Limited

Annual Report **2008 - 2009**



Chemfab Alkalis Limited

BOARD OF DIRECTORS

Dr C H Krishnamurthi Rao - Chairman

Mr Suresh Rao - Vice Chairman

Mr C S Ramesh

Mr T Ramabadhran

Mr Umaid Singh Baid

Mr J Venkataraman

VICE PRESIDENT-FINANCE

Mr Nitin S Cowlagi

AUDITORS

M/s Deloitte Haskins & Sells

ASV N Ramana Tower, 52, Venkatnarayana Road, T.Nagar, Chennai 600 017

BANKERS TO THE COMPANY

State Bank of India

The Lakshmi Vilas Bank Limited

AXIS Bank Limited

Bank of Baroda

REGISTERED OFFICE AND FACTORY

Chlor-Alkali Division:

'Gnanananda Place', Kalapet, Puducherry 605 014

Phone: 0091-413-2655111, Fax: 0091-413-2655125

E-mail: chemfabalkalis@drraoholdings.com, website: www.chemfabalkalis.com

Chlorates Division:

Abishekapakkam, Poornakuppam Post, Puducherry 605 007

Salt Division:

Kanthadu Village, Tindivanam Taluk, Villupuram District

Corporate Office:

'Team House', GST Road, Vandalur, Chennai-600 048.

Phone: 0091-44-22750323 / 24, Fax: 0091-44-22750860

Email: team@drraoholdings.com

Chennai Marketing Office

1st Floor, Majestic Towers, Old No.1-A, HD Raja Street, New No.101 Eldams Road, Chennai 600 018

Phone: 0091-44-52031444, Fax: 0091-44 24347959

Email: chemfabmktg@drraoholdings.com

Membrane Hitec Division

'Team House', GST Road, Vandalur, Chennai-600 048.

Phone: 0091-44 22750323, Fax: 0091-44-22750860

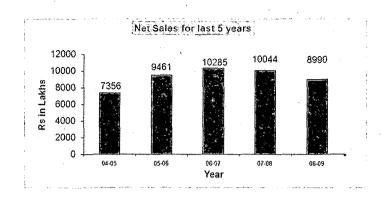
Email: membrane@drraholdings.com

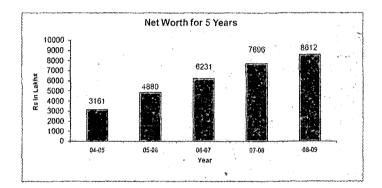
Dr Rao Holdings Pte Ltd

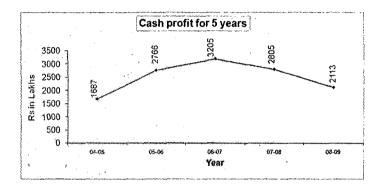
371 Beach Road, #22-07 Key Point, Singapore 199 597

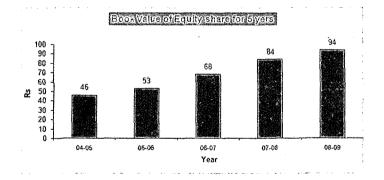
Phone: 0065-67745994, Fax: 0065-67745997

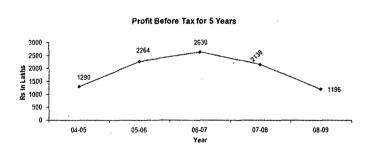
Email: drhkrao@pacific.net.sg

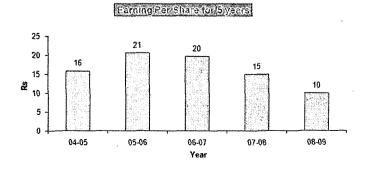


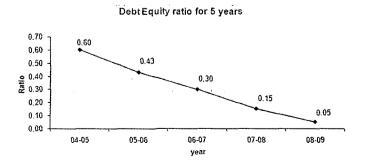














CHEMFAB ALKALIS LIMITED

KEY FINANCIALS AT A GLANCE

PARTICULARS	UNIT	31.03.09	31.08.03	31.09.07
PRODUCTION OF CSL	QTY/M.T	30,694	37,668	41,027
SALES OF CSL	QTY/M.T	29,003	36,792	39,315
NET SALES	Rs/LACS	8,990	10,044	10,285
INTEREST PAID	Rs/LACS	88	135	164
NET PROFIT BEFORE TAX	Rs/LACS	1,196	2,139	2,630
DIVIDEND	%	. 0	0	100
RESERVES AND SURPLUS	Rs/LACS	8,153	7,237	5,773
NET WORTH	Rs/LACS	8,612	7,696	6,231
KEY RATIOS:				
GROSS PROFIT RATIO	%	24	29	33
NET PROFIT RATIO	%	13	21	26
RECEIVABLE TURNOVER RATIO	DAYS	. 31	28	. 31
DEBT EQUITY RATIO	TIMES	0.05	0.15	0.30
D.S.C.R	TIMES	2.44	2.51	3.46
E.P.S	Rs	9.97	15.96	19.69
BOOK VALUE PER SHARE	Rs	93.89	83.90	68

GENERAL NOTE:

RESERVES INCLUDES DEFFERED TAX LIABILITY

DIRECTORS' REPORT

Your Directors have pleasure in presenting the Twenty Sixth Annual Report, together with the Audited Statements of Accounts for the year ended 31st March, 2009.

FINANCIAL RESULTS

	Current Year 31-03-2009 Rs. in lakhs	Previous Yea 31-03-2008 Rs. in lakhs
Profit before Interest		
and Depreciation	2,201	2,940
Less: Interest	88	135
Profit Before Depreciation	on 2,113	2,805
Less: Provision for Depreciation	917	667
Net Profits before Tax	1,196	2,138
Add: Profits from earlier years	3,843	2,438
Total funds available for appropriation	5,039	4,576
Taxation	280	674
Deferred Tax Liability	132	59
Net Profits after Tax	784	1,405
Balance carried forward	4,627	3,843

OPERATIONS

The operations of the Company were adversely affected by the general shortfall in the supply of power. Consequently, since May, 2008, the Electricity Department has been imposing restrictions on the usage of power and therefore, the Company has been forced to operate the Plant at a lower load, leading to a lower production, resulting in lower profitability. Added problem is the unannounced power cuts without notice.

The Chlorates Division's performance was also adversely affected by the shortage of power as well as the labour problems.

The Salt Division had a production of 43818 MT of Industrial Grade Salt during the last season and loss of production due to flood was 11771 MT.

The performance of the Membrane Hitec Division is satisfactory.

The performance of the Health Products Division is yet to stabilize at the desired level and efforts are continuing towards improving the performance of the Division.

DIVIDEND

Keeping in mind the high cost of the Bank funds, credit crunch, global recession, lower profitability due to power shortage and the consequent need to conserve the liquid funds of the Company, the Directors have decided not to recommend any Dividend for the year ended 31st March, 2009.

FOREIGN EXCHANGE EARNINGS AND OUTGO

Earnings: Rs. 85,47,531/-

Outgo: Rs. 78,82,306/-



POWER AND FUEL CONSUMPTION

	PARTICULARS	CURRENT YEAR 31ST MARCH, 2009	PREVIOUS YEAR 31ST MARCH, 2008
	I. ELECTRICITY		
	PURCHASED:		
	-UNITS	8,63,78,050	10,29,45,150
	- TOTAL AMOUNT / Rs. in Lakhs	2,656	3,119
	RATE PER UNIT [GROSS] Rs.	3/-	3/-
	CONSUMPTION PER TONNE OF ELECTROCHEMICAL PRODUCTION - KWH/AC	2,814	2,733
ALKALI	II. FURNACE OIL		
PRODUCTS	[a] PURCHASED:		
	- Quantity [KL]	508	412
	- Total Amount / Rs.in Lakhs	117	83
	- Average Rate per KL / Rs.	23,084	20,022
	[b] CONSUMPTION:		
	- Furnace Oil [KL]	498	423
	- Amount / Rs.in Lakhs	116	84
	- Amount per KL / Rs.	23,316	19,783
	I. ELECTRICITY		
	PURCHASED:		
	- Units	87,54,286	1,00,34,018
	- Total Amount / Rs.in Lakhs	260	297
	Rate / Unit [Gross] Rs.	2.97	2.96
	Consumption per Tonne of Sodium Chlorate Production KWH/AC	5,998	5,988
CHLORATES	II. HUSK		
	[a] PURCHASED:		
	- Quantity [MT]	1,411	1,336
	- Total Amount / Rs.in Lakhs	29	27
	Average rate per MT/ Rs.	2,085	2,035
	[b] CONSUMPTION:		
	- Husk [MT]	1,401	1,346
	- Amount / Rs.in Lakhs	29	27
	- Amount per MT / Rs.	2,084	2,018

FIXED DEPOSITS

The Company has not accepted any deposits from the public.

DIRECTORS

The following Directors retire by rotation at the ensuing Annual General Meeting.

- 1. Dr.C.H.Krishnamurthi Rao
- 2. Mr.T.Ramabadhran

Your Directors co-opted Mr.J.Venkataraman as an Additional Director on the 1st October, 2008. Under the provisions of Section 260 of the Companies Act, 1956, Mr.J.Venkataraman would vacate his Office at the ensuing Annual General Meeting. However, a Notice under Section 257 of the Companies Act, 1956 has been received from a Member signifying his intention to propose the appointment of Mr. J.Venkataraman as a Director of the Company at the Annual General Meeting.

AUDITORS

The present Auditors of the Company, M/s Deloitte Haskins & Sells, retire at the ensuing Annual General Meeting and are eligible for re-appointment.

COST AUDITOR

The Company has re-appointed Mr.V.Kalyanaraman, Cost Accountant, as the Cost Auditor of the Company for the year 2009-2010, subject to the approval of the Central Government.

PARTICULARS OF EMPLOYEES

The Company has no employees, attracting the provisions of Section 217(2A) of the Companies Act, 1956 read with the Companies (Particulars of Employees) Rules, 1975.

DIRECTORS' RESPONSIBILITY STATEMENT

As required under Section 217 [2AA] of the Companies Act, 1956, the Board of Directors hereby confirm -

- (i) that the Annual Accounts had been prepared in line with the accounting standards and proper explanations have been given wherever there has been material departures.
- (ii) that the Directors had selected such accounting policies and applied them consistently and made judgments and estimates that are reasonable and prudent so as to give a true and fair view of the state of the affairs of the Company at the end of the Financial Year and of the Profit of the Company for the year.
- (iii) that the Directors had taken proper and sufficient care for the maintenance of adequate accounting records in accordance with the provisions of the Act for safeguarding the assets of the Company and for preventing and detecting fraud and other irregularities.
- (iv) that the Directors had prepared the Annual Accounts on a going concern basis.

RESEARCH AND DEVELOPMENT, TECHNOLOGY ABSORPTION AND CONSERVATION OF ENERGY

The Company has an in-house Research and Development Department, where the main areas of focus are, Energy Conservation, Process Upgradation and Environmental Preservation. The recognition of the Company's in-house R & D facilities by the Ministry of Science and Technology, Department of Scientific and Industrial Research, Government of India, is valid up to 31.03.2010.

The Membrane Hitec Division is carrying out the research activities to provide innovative and eco-friendly solutions to industrial and domestic customers' requirements of water and effluent treatment. The Ministry of Science and Technology, Department of Scientific and Industrial Research, Government of India, has already recognized the in-house R & D of this Division. The application to recognize the R & D beyond 31.03.2009, has already been made to the Ministry.

CORPORATE GOVERNANCE

The Company has been scrupulously following the Corporate Governance norms prescribed by the Securities and Exchange Board of India [SEBI]. The Report on the status of the Compliance of Corporate Governance Guidelines of SEBI, is enclosed as an Annexure to this Report.

SECRETARIAL COMPLIANCE CERTIFICATE

Consequent upon the issue of a recent Notification by the Ministry of Corporate Affairs, all companies with a paid-up capital Rs.2 Crores and above, but less than Rs.5 Crores, which do not have a Company Secretary, are required to have a Secretarial Audit conducted by a Practising Company Secretary and obtain a Compliance Certificate and file it with the Registrar of Companies. Accordingly, a Secretarial Audit has been conducted by a Practising Company Secretary, whose Compliance Certificate is attached to this Report.

INDUSTRIAL RELATIONS

During the year under review, the Charter of Demands of the workmen at the Chlor Alkali Division, was amicably settled.

The settlement of the demands of the workers at the Chlorates Division is expected to be completed in due course.

For and on behalf of the Board of Directors

SURESH RAO DIRECTOR C S RAMESH DIRECTOR

Place: Chennai Date: April 2, 2009 K.Rajagopalan

Company Secretary FCS No.1622 CP No.3812 Plot No.2,

Shah Avenue Extension I

Rajakilpakkam, Chennai - 600 073

Registration Number

of the Company : 59-224 (CIN L24297PY1983PLC000224)

Nominal Capital : Rs.21,14,00,000 Paid up Capital : Rs. 4,58,58,485

COMPLIANCE CERTIFICATE

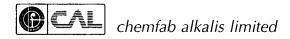
To The Members of Chemfab Alkalis Limited Puducherry - 605 014

I have examined the Registers, Records, Books and Papers of Chemfab Alkalis Limited (the Company) as required to be maintained under the Companies Act, 1956, (the Act) and the Rules made thereunder and also the provisions contained in the Memorandum and Articles of Association of the Company for the Financial Year ended on 31st March, 2009.

In my opinion and to the best of my information and according to the examinations carried out by me and explanations furnished to me by the Company, its Officers and Agents, I certify that in respect of and during the aforesaid Financial Year:

- The Company has kept and maintained all Registers as stated in Annexure 'A' to this Certificate, as per the provisions of the Act and the Rules made thereunder and all entries therein have been duly recorded.
- The Company has duly filed the Forms and Returns as stated in Annexure `B' to this Certificate, with the Registrar of Companies, as prescribed under the Act and the Rules made thereunder.
- 3. The Company, being a Public Company, has the minimum prescribed Paid-up Capital.
- 4. The Board of Directors duly met 4 (Four) times on 03.04.2008, 07.07.2008, 01.10.2008 and 05.01.2009 in respect of which Meetings, proper notices were given and the proceedings were properly recorded and signed, including the three Circular Resolutions passed on 10.12.2008 (2) and 14.03.2009 (1), in the Minutes Book maintained for the purpose.
- The Company closed its Register of Members from 26.04.2008 to 30.04.2008, both days inclusive and necessary compliance of Section 154 of the Act has been made.
- 6. The Annual General Meeting for the Financial Year ended on 31.03.2008 was held on 30.04.2008, after giving due notice to the Members of the Company and the Resolutions passed thereat were duly recorded in the Minutes Book maintained for the purpose.

- 7. No Extraordinary General Meeting was held.
- 8. The Company has not advanced any loan(s) to its Directors and/or persons or firms or companies referred to in the Section 295 of the Act.
- 9. The Company has not entered into any contract pursuant to the provisions of Section 297 of the Act.
- The Company has made the necessary entries in the Register maintained under Section 301 of the Act, in respect of the transactions attracting the provisions of Section 299 of the Act.
- 11. The Company did not make any appointments that would attract the provisions of Section 314 of the Act.
- 12. The duly constituted Committee of the Board of Directors has approved the issue of duplicate Share Certificates.
- 13. The Company has:
 - delivered all the Certificates on lodgement thereof for transfer/transmission in accordance with the provisions of the Act. There was no allotment of Shares.
 - ii. not declared any Dividend
 - iii. no unpaid/unclaimed dividend, application money due for refund, matured deposits and matured debentures in its Books of Accounts, that are required to be transferred to the Investor Education and Protection Fund;
 - duly complied with the requirements of Section 217 of the Act.
- 14. The Board of Directors of the Company is duly constituted and the appointment of Directors, including an Additional Director, has been duly made.
- 15. The Company is a Board Managed Company and has no Managing Director or Wholetime Director or Manager.
- 16. The Company has not appointed any Sole-selling Agent.
- 17. The Company has obtained the necessary approvals under the various provisions of the Act, as detailed below:-
 - a. Approval from the Central Government under Section 211(4) of the Act, in respect of the non-disclosure of quantitative details in the Accounts.
 - Approval from the Central Government under Section 233B of the Act, in respect of the appointment of the Cost Auditor.
- 18. The Directors have disclosed their interest in other firms/ companies to the Board of Directors pursuant to the provisions of the Act and the Rules made thereunder.
- The Company has not issued any shares/debentures/other securities.



- 20. The Company has not bought back any shares.
- The Company has not issued any Preference Shares or Debentures and hence the question of redeeming them does not arise.
- There was no need for the Company to keep in abeyance the rights to Dividend, Rights Shares and Bonus Shares pending registration of transfer of shares.
- 23. The Company has not invited/accepted any Fixed Deposits under the provisions of Sections 58A read with the Companies (Acceptance of Deposits) Rules, 1975.
- 24. The amounts borrowed by the Company from Banks and others during the Financial Year ended 31st March, 2009, are within the borrowing limits of the Company and that necessary Resolution as per section 293(1)(d) of the Act has been passed in a duly convened General Meeting.
- 25. The Company has not made any fresh Investment/Loan or given any Guarantee.
- 26. The Company has not altered the provisions of the Memorandum with respect to the situation of its Registered Office from one state to another.
- The Company has not altered the provisions of the Memorandum with respect to its Objects.
- The Company has not altered the provisions of the Memorandum with respect to its Name.
- The Company has not altered the provisions of the Memorandum with respect to its Share Capital.
- 30. The Company has not altered its Articles of Association.
- 31. No prosecution has been initiated against the Company. The Company and its Directors received three Show Cause Notices dated 30.06.2008 (2) and 21.10.2008 (1), seeking clarifications on certain alleged procedural violations, following a routine inspection conducted by the Office of Registrar of Companies, Puducherry. The Company duly replied to all the Show Cause Notices and the explanations/ clarifications/request of the Company were accepted and all further proceedings have been dropped by the Department of Corporate Affairs.
- 32. The Company has not received any security deposit from its employees that would attract the provisions of Section 417(1) of the Act.

33. Section 418 of the Act, with regard to the remittance of Provident Fund contribution, is not applicable to the Company.

Signature: Sd/-

Name of the Company Secretary: K.Rajagopalan

Place: Chennai Date: April 2, 2009.

Annexure A

Registers as maintained by the Company

- 1. Register of Members under Section 150 of the Act.
- 2. Register of Directors, etc. under Section 303 of the Act.
- Register of Directors' Shareholdings under Section 307 of the Act.
- Minutes Book of the Board Meetings under Section 193 of the Act.
- Minutes Book of the General Meetings under Section 193 of the Act.
- 6. Register of Contracts under Section 301 of the Act.
- 7. Register of Charges under Section 143 of the Act.
- Register of Investments, Loans and Guarantees under Section 372A of the Act.
- 9. Register of Share Transfer/Transmission.
- 10. Register of Duplicate Share Certificates.
- Register of Investments not held in the name of the Company under Section 49 of the Act.

Signature : Sd/-

Name of the Company Secretary: K.Rajagopalan

Place: Chennai Date: April 2, 2009.

ANNEXURE - B

Forms and Returns as filed by the Company with the Registrar of Companies during the Financial Year ended on 31st March, 2009

- Form 1AA filed on 09.04.2008 under Section 5 of the Act. No Delay
- Return in Form 32 filed on 10.04.2008 under Section 303 of the Act. No Delay.
- Return in Form 32 filed on 28.04.2008 under Section 303 of the Act. No Delay.
- Return in Form 32 filed on 02.05.2008 under Section 303 of the Act. No Delay.
- Balance Sheet and Profit and Loss Account in respect of the Financial year 2007-08 - Forms 23AC and 23ACA uploaded on 09.05.2008 under Section 220 of the Act. No delay.
- Annual Return made up to 30.04.2008 Form 20B uploaded on 30.06.2008 under Section 159 of the Act. No delay.
- Return in Form 32 filed on 09.08.2008 under Section 303 of the Act. No Delay.
- 8. Return in Form No.8, for modification of a Charge Registered on 17.09.2008 under Section 135 of the Act. No Delay.

- Return in Form 32 filed on 13.10.2008 under Section 303 of the Act. No Delay.
- 10. Return in Form 21 uploaded on 22.01.2009 under Section 394(1) of the Act. No delay.
- 11. E Form 61 Uploaded on 20.03.2009 under Section 192A of the Act read with the relevant Rules.

Forms and Returns as filed by the Company with the Regional Director, Central Government, Company Law Board, or such other authorities during the Financial Year ended 31st March, 2009.

- Form 23C filed on 03.05.2008 under Section 233B of the Act. No Delay
- 2. Form 23AAA filed on 20.11.2008 under Section 211(4) of the Act. No Delay

Signature : Sd/-Name of the Company Secretary : K.Rajagopalan

Place: Chennai Date: April 2, 2009.

MANAGEMENT ANALYSIS AND DISCUSSION REPORT Chlor Alkali Division Industry Structure

The Chlor Alkali Division, belonging to the basic Heavy Chemical Industry, is engaged in the manufacture of Caustic Soda, Chlorine, Hydrogen, Sodium Hypo Chlorate and Hydro Chloric Acid. These products are used in a variety of industries like Aluminium, Textiles, Paper, Soaps, PVC, Water Treatment, Vanaspathi, etc. Being some of the key ingredients for the manufacturing sector, the demand growth of the product is directly linked to the growth in the GDP. The first half of the financial year was quite good for the industry with good demand growth and good realisation on product prices. However, with the slowdown in the economy in the second half, there has been a contraction in the overall demand resulting in lower capacity utilisation in the industry.

Opportunities and threats

During the first six months of the year 2008-09, the market was steady and realizations from the sale of Caustic Soda, were buoyant. However, during the second half of the year, owing to the economic slowdown, there was a demand contraction, especially in chlorine/chlorine derivatives, resulting in lower capacity utilisation in the Industry. Because of this, margins were under pressure in the case of Chlorine and Hydrochloric Açid. However, Caustic Soda prices were quite buoyant in line with international pricing trends.

While there was limited intent in creating fresh capacities, some of the ongoing capacity expansions/creations were commissioned during the year resulting in an increase of the overall capacity in the country from 2.68 million TPA in 2007-08 to about 2.80 million TPA in 2008-09.

These additional capacities were built over the last few years on the back of a buoyant demand growth across the spectrum of industries. However, the global slowdown and the consequent domestic demand slowdown had led to a demand/supply mismatch, which is likely to continue creating pricing/margin pressures, apart from restricting capacity utilisation levels. Chlorine surplus in the country will continue to impact capacity utilization levels of the Industry in the Financial Year 2009-10 as well.

During the Financial Year 2008-09, Caustic Soda Lye prices for Indian shores, went up sharply from USD 340-380/MT CIF to USD 500/MT CIF. However, prices were trending back towards USD 340-380/MT CIF in the last quarter of the Financial Year 2008-09. It is expected that for the Financial Year 2009-10, Caustic Soda Lye prices will tend to be lower because of the falling demand in major consuming segments like Alumina and Paper Pulp, due to the global recession.

OUTLOOK:

In the backdrop of falling demand and global recession, the Financial Year 2009-10 is expected to be a challenging year. Product prices will be under pressure, impacting the operating margins.

However, your Company has taken proactive steps to face the challenge ahead and is confident of coming through with flying colours.

WATER DIVISION:

Water business in the country continues to grow at 10-12% p.a.

Your Company has taken some strategic decisions during the year towards improving the overall profitability of this business and fueling faster growth. Your Company would like to increase its focus in this business, grow faster and also add additional products in future

INTERNAL CONTROL SYSTEMS AND THEIR ADEQUACY

Your Company has well defined and adequate internal controls and procedures, commensurate with its size and nature of its operations. This is further strengthened by the Internal Audit done concurrently.

The Company has also an Audit Committee, comprising Non Executive Directors, to monitor the functioning.

In addition, your Company has introduced ISO 14001 and OSHAS 18001 systems to take care of critical operational areas. Your company also utilizes the services of other professional bodies like Central Leather Research Institute (CLRI) / Tata Energy Research Institute (TERI) / National Environmental Engineering Research Institute (NEERI) and other professional consultants to continuously analyse and upgrade the operations.

MATERIAL DEVELOPMENT IN HUMAN RESOURCES / INDUSTRIAL RELATIONS FRONT, INCLUDING NUMBER OF PERSONS EMPLOYED.

During the year under review, the Charter of Demands, of the workmen at the Chlor Alkali division, was amicably settled.

The settlement of the demands of the workers at the Chlorates Division is expected to be completed in due course.

The Company has given direct employment to 235 persons and indirect employment to 726 persons.

CAUTIONARY STATEMENT

The Statement in this Report on Management Discussion and Analysis, describing the Company's views may be a forward looking statement within the meaning of the applicable security regulations and laws. These assumptions are based on certain expectations on demand, imports, availability of power rates etc, and any change in Government laws and the economic situation in the country may mark a difference to the Company's operations.

The Company assumes no responsibility in respect of the forward looking statements herein, which may undergo changes in future for reasons beyond the control of the Company.

For and on behalf of the Board of Directors Place: Chennai C S RAMESH

Date: April 2, 2009

DIRECTOR

STATEMENT OF GENERAL BUSINESS PRINCIPLES OF CHEMFAB ALKALIS LIMITED [CAL]

The Company's objective is to employ efficiently, responsibly and profitably the resources at its command for furtherance of its business interests. CAL endeavours to achieve high standard of performance and aims to maintain a long term position in the competitive environment.

CAL'S RESPONSIBILITIES

To Shareholders

To protect shareholders' investment and ensure an acceptable and economic return.

To Customers

To add and maintain customers by developing and providing products and services which offer value in terms of price, quality, safety and environmental preservation impact fostered by requisite technological, environmental and commercial expertise.

To Employees

To provide employees with good and safe conditions of work, and good and competitive terms and conditions of service, to promote the development and best use of human talent and equal opportunity employment, and to encourage the involvement of employees in the planning and direction of their work and in the application of these principles within the Company. It is recognized that commercial success depends on the full commitment of all employees.

In Business

To seek mutually beneficial relationships with contractors, suppliers and to promote the application of these principles in so doing. The ability to promote these principles will be an important factor in the decision to enter into or remain in such relationship.

To Society

To conduct business as responsible corporate members of society, to observe the law of the country, to give proper regard to health, safety and the environment consistent with the commitments of the Company.

The above areas of responsibility are seen as inseparable.

ECONOMIC PRINCIPLES

Profitability is essential to discharging these responsibilities and staying in business. It is a measure both of efficiency and the value that customers place on CAL's products and services. Profit is very essential to augment corporate resources and to support investments required for growth.

Criteria for investment decisions are not exclusively economic in nature but also take into account social and environmental considerations and a critical evaluation of the investment and the return on the same.

BUSINESS INTEGRITY

CAL believes and adheres to honesty, integrity and fairness in all aspects of its business and expects the same in their relationship with all those with whom they do business.

HEALTH, SAFETY AND THE ENVIRONMENT

Consistent with commitment for environment friendly business, CAL will give utmost priority to health, safety and environmental management in order to achieve continuous performance improvement.

COMPETITION

CAL seeks to compete fairly and ethically and within the framework of applicable competition laws.

Place : Chennai

C S RAMESH

Date: April 2, 2009

DIRECTOR

REPORT ON CORPORATE GOVERNANCE FOR THE YEAR ENDED 31ST MARCH, 2009 CORPORATE GOVERNANCE

1. COMPANY'S PHILOSOPHY ON CORPORATE GOVERNANCE

Corporate Governance aims at achieving the long-term viability of the business, keeping in mind the effective relationship with Shareholders and the establishment of the Systems that help the Board in monitoring risks. The fundamental concern of Corporate Governance is to ensure that the Company's Directors and Managers act in the interests of the Company and its various stakeholders. Your Company has been practicing the principles of good Corporate Governance over the years

and has been upholding fair and ethical business and corporate practices and transparency in its dealings, laying emphasis on scrupulous regulatory compliance.

Your Company is fully compliant with the requirements under Clause 49 of the Listing Agreement. Your Company is committed to adhere to the norms of Corporate Governance on a consistent basis for meeting all its obligations towards the stakeholders.

2. BOARD OF DIRECTORS

The Board of Directors consists of Six members. The Company is a Board managed Company and has no Managing Director or Whole Time Director or Manager or a Chief Executive Officer.

A Information on Board of Directors and Attendance

Name	Category	r			er of other Boards or Board ittees in which a Member or erson		
rame	Category	Board Meetings	Last AGM	Other Director ships	Committee Member ships	Committee Chairman ships	
Dr C H Krishnamurthi Rao	Non Executive Chairman Promoter	4	Present	3	NIL	NIL	
Mr Suresh Rao	Non Executive Vice Chairman	4	Present	2	NIL	NIL	
Mr C S Ramesh	Non Executive	4	Present	1	NIL	NIL	
Mr Sharad V Sheth (Resigned w.e.f. 30.04.2008)	Non Executive Independent	No	Absent	NA	NA	NA	
Dr Muthiah Mariappan (Vacated office at the last AGM)	Non Executive Independent	1	Absent	NA	NA	NA	
Mr T Ramabadhran	Non Executive Independent	4	Present	3	1	NIL	
Mr Umaid Singh Baid (with effect from April 3,2008)	Non Executive Independent	4	Absent	1	NIL	NIL	
Mr J Venkataraman Co-opted as Addl. Director w.e.f. 01.10.2008)	Non Executive Independent	1	NA	4	2	NIL	

В Number of Board Meetings held during the year along with the dates of the Meetings:

During the Financial year 2008-2009, Four Meetings of the Board of Directors were held on:

03.04.2008, 07.07.2008, 01.10.2008, and 05.01.2009. Also, the Directors passed 3 Circular Resolutions on 10.12.2008 (2) and 14.03.2009 (1).

Disclosures regarding Directors' Reappointment C.

At the ensuing Annual General Meeting, Dr.C.H.Krishnamurthi Rao, Non-Executive Chairman and Mr.T.Ramabadhran, Non Executive Independent Director, retire by rotation. Brief particulars of these Directors are given below.

i) Dr.C.H.Krishnamurthi Rao, 68, is a Mechanical Engineer from University of Madras. He has also obtained his Doctorate (Ph.D.) on "Technology Management" from the Birla Institute of Technology and Science (BITS), Pilani. He is also a Fellow Member of Institute of Engineers (P.E.F.I.E) and also Fellow of National Academy of Engineering (F.N.A.E). He has 46 years experience in Industry and is a self made entrepreneur. He was President of the Alkali Manufactures Association of India (AIMA) and Ex-Board of Governors in Central Electrochemical Research Institute (CECRI). He has been a successful pioneer in introducing Environmental Friendly and Energy Conservation Technologies like Titanium Metal Anodes, Membrane cell Technology, Sea water Desalination through RO process and he has done extensive research on Membrane application.

Dr.C.H.Krishnamurthi Rao holds Directorship in the following Companies:

Director

Director

- Titanium Equipment and Anode Manufacturing Company Limited Director
- Teamco Hitech Engineering Limited
- Dr.Rao Holdings Pte Limited Director

Committee position in Chemfab Alkalis Limited:

ii. Mr T.Ramabadhran has wide experience in the Engineering & Pharmaceutical Industry and is a Fellow of the Indian Institute of Engineering & a Life Member of the Indian Pharmaceutical Association. He is an Independent Consultant in the Development & Application of Biological Enzymes for use in the treatment of highly polluted Liquid effluents. He has held Top Management positions in various Organizations. He was a Director of Kutch Alumina Coke and Power Limited, President of Biochem Synergy Limited and working in various capacities in Smith Kline Beecham Pharmaceuticals Limited.

Mr.T.Ramabadhran holds Directorship in the following Companies;

- Titanium Equipment and Anode Manufacturing Company Limited Director
- V.B.Medicare Private Limited

Pharmed Medicare Private Limited

Director

Committee position in Chemfab Alkalis Limited:

Member, Audit Committee, Corporate Governance Committee and Shareholders Grievances Committee.

iii) Mr.J. Venkataraman, 66 years, is a B.Sc., (D.M.I.T) Graduate from the Madras Institute of Technology. He has worked as an Instrument Engineer in DCM Group, Taylor Instruments and Sahu Jain Group. He is the Promoter Director of Jaisun & Hutchison Controls Private Limited, which Company executed numerous Instrumentation Projects for the Fertiliser, Power and Petrochemical Sectors throughout

Mr.J. Venkataraman holds Directorship in the following Companies:

Titanium Equipment and Anode Manufacturing Company Limited

Director

Teamco Hitech Engineering Limited

Director

Jaisun & Hutchison controls Pvt. Ltd

Director

Novatron Broadband Pvt, Ltd

Director

Committee position in Chemfab Alkalis Limited:

Member, Audit Committee, Corporate Governance Committee and Shareholders Grievances Committee.

3. **AUDIT COMMITTEE:**

The Audit Committee consists of four Non-Executive Directors, three of them being Independent. The following Directors are the Members of the Audit Committee:

- Mr. T.Ramabadhran
- Mr. Umaid Singh Baid
- Mr. C.S.Ramesh
- Mr. J. Venkataraman

Mr.T.Ramabadhran is the Chairman of the Committee. After the resignation of the Company Secretary, Mr.Nitin S Cowlagi, Vice President Finance, has been acting as the Secretary to the Committee.

(i) Terms of Reference:

The broad terms of reference of the Audit Committee are as under:

- a) Periodic review with the Statutory Auditors and Internal Auditors of the Company concerning the financial reports, internal control systems, scope of audit and audit reports of the Statutory and Internal Auditors.
- To review compliance with internal control system.
- To review the quarterly, half-yearly and annual financial results of the Company before submission to the Board.
- To review related party transactions.
- Investigate any matters within the audit committee's terms of reference, whenever it deems necessary.
- To make recommendation to the Board on any matter relating to the financial management of the Company, including the Audit Report.

- g) Recommending the appointment of Statutory Auditors and fixing their remuneration.
- h) Review of statutory compliance.
- (ii) Meetings and Attendance during the year:

During the year 2008-2009 the Audit Committee Meetings were held on:

03.04.2008, 07.07.2008, 01.10.2008, and 05.01.2009.

Attendance of Directors of the Audit committee Meeting held during the Year.

Name of the Director	Number of Meetings Held	Number of Meetings Attended	
Mr. T.Ramabadhran	4	4	
Mr. Umaid Singh Baid	4	3 .	
Mr. C.S.Ramesh	4	4	
Mr. J.Venkataraman	4	1	

4. REMUNERATION COMMITTEE

There was no need to constitute the Remuneration Committee as required under Clause 49 of the Listing Agreement, as the Company is a Board managed one and has no Managing Director or Wholetime Director or Manager or Chief Executive Officer and no Fixed Remuneration is paid to Directors.

NON-EXECUTIVE DIRECTORS' COMPENSATION AND DISCLOSURES

The details of payment made to the Non-Executive Directors (with the approval of the Shareholders) during the year are given below.

Name of the Director		Commission (Rupees in Lal	
1.Dr. C H Krishnamurthi Rad	0.00 c	54.66	54.66
2.Mr.Suresh Rao	0.20	5.00	5.20
3.Mr. C S Ramesh	0.20	4.00	4.20
4.Mr.T.Ramabadhran	0.20	0.50	0.70
5.Mr.Umaid Singh Baid	0.20	0.00	0.20
6.Mr.J.Venkataraman	0.05	0.00	0.05
7.Dr.Muthiah Mariappan	0.05	0.00	0.05
TOTAL	0.90	64.16	65.06

For the year ended 31st March, 2009 it is proposed to pay a commission of 3% on the Net Profits, amounting to Rs.35,89,432/- to the Directors. This is in accordance with the approval of the Shareholders obtained at the Annual General Meeting held on 10th May, 2006.

5. SHAREHOLDERS/INVESTORS GRIEVANCES COMMITTEE

The Board of Directors have constituted a Shareholders/Investors Grievances Committee consisting of the following Non-Executive Directors.

- a. Mr.Suresh Rao
- b. Mr.C.S.Ramesh
- c. Mr.T.Ramabadhran
- d. Mr.J. Venkataraman
- e. Mr. Umaid Singh Baid

Mr.Suresh Rao is the Chairman and after the resignation of the Company Secretary, Mr.Nitin S Cowlagi, Vice President Finance has been acting as the Secretary to the Committee.

During the Financial Year 2008-09, the Committee met on:

03.04.2008, 07.07.2008, 01.10.2008, and 05.01.2009. During the year 2008-09, 6 letters received from the Shareholders seeking clarifications on Demat, Dividend, Share Split, etc. were responded to.

6. ANNUAL GENERAL MEETINGS:

i.The Details of the last Three Annual General Meetings of the Company are given below.

Year	Location	Date	Time	Number of Special Resolutions passed
2005-06	Registered Office	10-05-2006	09.00 hrs	Two*
2006-07	Registered Office	04-05-2007	09.00 hrs	One*
2007-08	Registered Office	30-04-2008	08.30 hrs	<u>:</u>

^{*}All the Resolutions were passed on a voting by show of hands.

Note:

During the month of March, 2009, the Company had initiated a Postal Ballot Process for obtaining the consent of the Members, through a Special Resolution, for the proposed shifting of the Registered Office from the Union Territory of Puducherry to the State of Tamilnadu. After receiving the consent of the Members, the Company would



be filing a Petition before the Additional Principal Bench, Company Law Board, Chennai, seeking its confirmation of the proposal.

7. DISCLOSURES:

- a. Related party transactions during the year have been disclosed as required under the Accounting Standard
 18. The transactions are not prejudicial to the interests of the Company.
- b. No strictures/penalties have been imposed on the Company by the Stock Exchanges or SEBI or any statutory authorities on any matter related to capital market during the last three years.

c. Accounting Treatment

In the preparation of the financial statements, the generally accepted accounting principles and policies were followed. All the Mandatory Accounting Standards were followed in the preparation of the financial statements.

d. Board Disclosures-Risk Management

The main objective of Risk Management is risk reduction and avoidance. It also helps a Company to identify the risks faced by the business and optimise the risk management strategies. The Company has a defined risk management framework.

e. Code of Conduct

The Company has adopted a Code of Conduct for the members of the Board of Directors and the Senior Management personnel of the Company. The said Code of Conduct has been posted on the Website of the Company www.chemfabalkalis.com.

The Company is a Board managed one and there is no CEO or Managing/Wholetime Director/Manager. The Company Secretary appointed on 25th April, 2008 has resigned from the services of the Company with effect from the 2nd August, 2008. However, the Board of Directors have authorized the CFO, to make a declaration on compliance of code of conduct by all Board members and the senior management personnel.

A Report on the compliance aspect of the code of conduct given by the CFO, authorised by the Board, appears at the end of this Report.

f. Subsidiary Companies

The Company has no Subsidiary.

g. Proceeds from Public Issues, Rights Issues, Preferential Issues etc.

No money was raised through Public/Rights/ Preferential Issues during the year.

h. Management disclosures

Management Discussion and Analysis Report forms part of the Annual Report.

8. CEO/CFO CERTIFICATION

The Company is a Board managed one and there is also no CEO. The Directors have authorized the CFO of the Company, to discharge the obligations expected of a CEO under the Corporate Governance Guidelines as stipulated in Clause 49 of the Listing Agreement.

Accordingly, the Board has received the necessary Certificate from the CFO.

9. MEANS OF COMMUNICATION:

The quarterly Results are generally published by the Company in News Today and Makkal Kural. Further, the quarterly Results are also generally posted in the Company's Website - www.chemfabalkalis.com

10. GENERAL SHAREHOLDERS' INFORMATION:

i. Registered Office:

'Gnanananda Place'

Kalapet

Puducherry 605 014

Phone: 0413 2655111

Fax : 0413 2655125

Email: chemfabalkalis@drraoholdings.com

website: www.chemfabalkalis.com

ii. NO. OF ANNUAL GENERAL MEETING: TWENTY SIXTH

Day

Thursday

Date

30th April,2009

Time

09.00 AM

Venue

Registered Office

iii. TENTATIVE FİNANCIAL CALENDAR

The next Financial Year covers the period from 1st April 2009 to 31st March 2010.

Particulars	Qtr/Year	Period	Expected date of completion
Financial	1 st Quarter ending	30th June, 2009	30.06.2009
Results for the	2 nd Quarter ending	30th September, 2009	30.09.2009
	3 rd Quarter ending	31st December, 2009	31.12.2009
Audited Financial Results for the	Year ending	31st March, 2010	31.03.2010

iv. DATE OF BOOK CLOSURE: 26.04.2009 to 30.04.2009 (both days inclusive)

v. LISTING OF EQUITY SHARES ON THE STOCK EXCHANGES

The Company's Shares are listed with following Stock Exchanges

Bombay Stock Exchange Ltd. (BSE)

National Stock Exchange of India Limited (NSE)

The Company has paid Listing Fees to the above Stock Exchanges for 2008-09.

Stock code: 506894 [BSE] CHEMFALKAL [NSE]

DEMAT ISIN Nos.: INE479E01028

vi. MARKET PRICE DATA

The High and Low stock quotations during the financial year 2008-09 in BSE and NSE are as under:

Month	BS	SE	NSE	
	High	Low	High	Low
April 2008	92.50	77.00	91.40	75.10
May 2008	85.00	74.50	84.85	71.85
June 2008	77.70	63.20	77.00	58.00
July 2008	76.50	62.00	77.10	60.70
August 2008	80.95	62.00	74.90	64.25
September 2008	70.45	47.30	71.95	51.00
October 2008	54.70	28.25	56.60	30.00
November 2008	37.20	25.00	37.30	24.80
December 2008	36.50	25.20	35.40	25.00
January 2009	44.00	32.30	48.65	31.00
February 2009	39.80	31.00	40.45	31.10
March 2009	37.75	29.15	38.00	29.10

vii. REGISTRAR AND SHARE TRANSFER AGENT

M/s Cameo Corporate Services Ltd, Subramanian Building, 1, Club House Road, Chennai 600 002.

Phone No.044 2846 0390 / 2846 0425 Fax: 044 2846 0129

Email: cameo@cameoindia.com

Website: www.cameoonline.net

viii.SHARE TRANSFER SYSTEM

A Committee of the Board approves Share Transfers in the physical form on a fortnightly basis.

ix. (a) DISTRIBUTION OF SHAREHOLDINGS

OF NO	OLDINGS MINAL LUE	SHARE	HOLDERS	SHARE A	MOUNT
Rs.	Rs.	Number	% TO TOTAL	Rs.	% TO TOTAL
5	5000	4518	94.2821	45,92,060	10.0135
5001	10000	140	2.9215	10,98,475	2.3954
10001	20000	68	1.4190	10,22,895	2.2305
20001	30000	28	0.5843	691,385	1.5076
30001	40000	7	0.1461	245,810	0.5361
40001	50000	5	0.1044	231,375	0.5045
50001	100000	11	0.2296	777,555	1.6956
100001	And Above	15	0.3130	3,71,98,930	81.1168
Total		4792	100.00	4,58,58,485	100.00

(b) SHAREHOLDING PATTERN

Category	Equity Shares Nos.	% of Col 2
Promoters	6878286	74.99
Financial Institutions	500	0.01
FII	400000	4.36
Trust	200	0.00
Clearing Members	1436	0.02
Mutual Fund /UTI	9100	0.10
Bodies Corporate	175097	1.91
NRI and Foreign Nationals	232415	2.53
Public	1474663	16.08
Total	9171697	100.00

x. DEMATERIALISATION OF SHARES:

The Company has appointed M/s Cameo Corporate Services Ltd., as the Registrars of the Company for establishing connectivity with NSDL and CDSL to facilitate Dematerialistation of the Shares held by the Members.

As of date, 79.76% have been dematerialised.

xi. OUTSTANDING GDR/ADR WARRANTS OR CONVERTIBLE BONDS

The Company has not issued any of the securities mentioned above.

xii. PLANT LOCATION

- Chlor Alkali Division at

'Gnanananda Place', Kalapet,

Puducherry 605 014.

- Chlorates Division at

Abishekapakkam, Poornakuppam P O,

Puducherry 605 007.

- Salt Division at

Kanthadu Village, Marakanam Post,

Villupuram District.

-Membrane Hitec Division at

'Team House',

GST Road, Vandalur,

Chennai-600 048.

-Health Products Division at

'Team House',

GST Road, Vandalur,

Chennai-600 048.

xiii. ADDRESS FOR CORRESPONDENCE

The Vice President-Finance Phone: 0413 2655111 Chemfab Alkalis Limited

Fax : 0413 2655125

'Gnanananda Place', Kalapet,

Puducherry 605 014.

Email: chemfabalkalis@drraoholdings.com

website: www.chemfabalkalis.com

For CHEMFAB ALKALIS LIMITED

Place: Chennai

C S RAMESH

Dated : April 2, 2009

DIRECTOR

Declaration

As stipulated under Clause 49 of the Listing Agreement with the Stock Exchanges, the Board Members and the Senior Management Personnel have confirmed compliance with the Code of Conduct.

> Nitin S.Cowlagi Vice President (Finance)

Place: Chennai Dated: April 2, 2009

AUDITORS' CERTIFICATE ON CORPORATE GOVERNANCE

To the Members of Chemfab Alkalis Limited

We have examined the compliance of conditions of corporate governance of Chemfab Alkalis Limited, for the year ended 31st March, 2009, as stipulated in Clause 49 of the Listing Agreement of the said company with stock exchanges.

The compliance of conditions of corporate governance is the responsibility of the management. Our examination has been limited to a review of procedures and implementation thereof, adopted by the Company for ensuring the compliance of the conditions of Corporate Governance as stipulated in the said clause. It is neither an audit nor an expression of opinion on the financial statements of the Company.

In our opinion and to the best of our information and according to the explanations given to us by the Directors and the Management, we certify that the Company has complied with the conditions of Corporate Governance as stipulated in Clause 49 of the above mentioned Listing Agreement.

We state that no investor grievance is pending against the Company as at 31st March,2009, as per the records maintained by the Shareholders/Investors Grievance committee.

We further state that such compliance is neither an assurance as to the future viability of the Company nor of the efficiency or effectiveness with which the management has conducted the affairs of the Company.

> For Deloitte Haskins & Sells Chartered Accountants Bhavani Balasubramanian Partner Membership No. 22156

Place: Chennai Date: April 2, 2009

AUDITORS' REPORT TO THE MEMBERS OF CHEMFAB ALKALIS LIMITED

We have audited the attached balance sheet of Chemfab Alkalis Limited (the "Company") as at 31st March, 2009, the profit and loss account and also the cash flow statement for the year ended on that date annexed thereto. These financial statements are the responsibility of the Company's management. Our responsibility is to express an opinion on these financial statements based on our audit.

We conducted our audit in accordance with the auditing standards generally accepted in India. Those standards require that we plan and perform the audit to obtain reasonable assurance about whether the financial statements are free of material misstatement. An audit includes examining, on a test basis, evidence supporting the amounts and disclosures in the financial statements. An audit also includes assessing the accounting principles used and significant estimates made by management, as well as evaluating the overall financial statement presentation. We believe that our audit provides a reasonable basis for our opinion.

As required by the Companies (Auditor's Report) Order, 2003 issued by the Central Government of India in terms of sub-section (4A) of section 227 of the Companies Act, 1956, we enclose in the Annexure a statement on the matters specified in paragraphs 4 and 5 of the said Order.

Further to our comments in the Annexure referred to above, we report that:

- (i) We have obtained all the information and explanations, which to the best of our knowledge and belief were necessary for the purposes of our audit.
- (ii) In our opinion, proper books of account as required by law have been kept by the Company, so far as appears from our examination of those books;
- (iii) The balance sheet, profit and loss account and cash flow statement dealt with by this report are in agreement with the books of account;
- (iv) In our opinion, the balance sheet, profit and loss account and cash flow statement dealt with by this report comply with the accounting standards referred to in sub-section (3C) of section 211 of the Companies Act, 1956;
- (v) On the basis of written representations received from the directors and taken on record by the Board of Directors, we report that none of the directors is disqualified as on 31st March, 2009 from being appointed as a director in terms of clause (g) of sub-section (1) of section 274 of the Companies Act, 1956 on the said date;



- **C**AL
 - (vi) In our opinion, and to the best of our information and according to the explanations given to us, the said accounts give the information required by the Companies Act, 1956 in the manner so required and give a true and fair view in conformity with the accounting principles generally accepted in India:
 - (a) in the case of the balance sheet, of the state of affairs of the Company as at 31st March, 2009;
 - (b) in the case of the profit and loss account, of the profit of the Company for the year ended on that date; and
 - (c) in the case of the cash flow statement, of the cash flows for the year ended on that date.

For Deloitte Haskins & Sells Chartered Accountants Bhavani Balasubramanian Partner Membership No. 22156

Place : Chennai Date : April 2, 2009

Annexure to the Auditors' Report (Referred to in paragraph 3 of our report of even date)

- 1. In respect of its fixed assets:
- a) The Company has maintained proper records showing full particulars, including quantitative details and situation of fixed assets.
- b) Some of the fixed assets were physically verified during the year by the management in accordance with a program of verification, which in our opinion provides for physical verification of all the fixed assets at reasonable intervals. According to the information and explanations given to us no material discrepancies were noticed on such verification.
- c) The fixed assets disposed of during the year, in our opinion, do not constitute a substantial part of the fixed assets of the Company and such disposal has in our opinion, not affected the going concern status of the Company.
- 2. In respect of its inventories
- a) As explained to us, inventories were physically verified during the year by the management at reasonable intervals.
- b) In our opinion and according to the information and explanations given to us, the procedures of physical verification of inventories followed by the management were reasonable and adequate in relation to the size of the Company and the nature of its business.
- c) In our opinion and according to the information and explanations given to us, the Company has maintained proper records of its inventories and no material discrepancies were noticed on physical verification.
- 3. a) The Company has not granted any loans, secured or unsecured to companies, firms or other parties covered in the register maintained under section 301 of the Companies Act, 1956.
 - b) According to the information and explanations given to us, the Company has not taken any loans, secured or unsecured from companies, firms or other parties covered in the register maintained under section 301 of the Companies Act, 1956.
- 4. In our opinion and according to the information and explanations given to us, there is adequate internal control system commensurate with the size of the Company and the nature of its business for the purchase of inventory and fixed assets and for the sale of goods and services and we have not observed any continuing failure to correct major weaknesses in such internal controls.



- 5. In respect of contracts or arrangements entered in the register maintained in pursuance of section 301 of the Companies Act, 1956, to the best of our knowledge and belief and according to the information and explanations given to us:
- (a) The particulars of contracts or arrangements referred to Section 301 that needed to be entered into the register, maintained under the said section have so been entered.
- (b) In our opinion and according to the explanations given to us, the transactions made in pursuance of contracts or arrangements entered in the register maintained under section 301 of the Companies Act, 1956 and exceeding the value of Rupees five lakhs in respect of any party during the year are not capable of being compared as they are proprietary in nature.
- 6. The Company has not accepted any deposits from the public during the year.
- 7. In our opinion, the internal audit carried out during the year by a firm of Chartered Accountants appointed by the management have been commensurate with the size of the Company and nature of its business.
- 8. We have broadly reviewed the books of account and records maintained by the Company relating to the manufacture of Caustic Soda Lye, pursuant to the order made by the Central Government for the maintenance of cost records under section 209(1) (d) of the Companies Act, 1956 and are of the opinion that prima facie the prescribed accounts and records have been made and maintained. We have, however, not made a detailed examination of the records with a view to determining whether they are accurate or complete, as the examination of records are to be made by a Cost Auditor. To the best of our knowledge and according to the information and explanations given to us, the Central Government has not prescribed the maintenance of cost records for any other product of the Company.
- 9. In respect of Statutory dues
- a) According to the information and explanations given to us, the Company has generally been regular in depositing undisputed statutory dues, including Provident Fund, Investor Education and Protection Fund, Employees' State Insurance, Income- tax, Sales-tax, Value Added Tax, Wealth Tax, Service Tax, Custom Duty, Excise Duty, cess and any other material statutory dues with the appropriate authorities during the year.

- b) There were no undisputed amounts payable in respect of Provident Fund, Investor Education and Protection Fund, Employees' State Insurance, Income-tax, Sales-tax, Value Added Tax, Wealth Tax, Service Tax, Custom Duty, Excise Duty, cess and any other material statutory dues as at 31st March, 2009, for a period of more than six months from the date they became payable.
- c) According to the information and explanations given to us, there are no dues of Income-tax, Salestax, Value Added Tax, Wealth Tax, Service Tax, Custom Duty, Excise Duty and cess which have not been deposited as on 31st March, 2009, with the appropriate authorities on account of disputes, except for dues referred to in Note No. II 4 (d) of Schedule 18 to the financial statements.
- 10. The Company has no accumulated losses as at 31st March, 2009 and has not incurred any cash losses either during the financial year covered by our audit or the immediately preceding financial year.
- 11. In our opinion and according to the information and explanations given to us, the Company has not defaulted in the payment of dues to banks. There are no borrowings from financial institutions or by issue of debentures.
- 12. Based on our examination of documents and records, we are of the opinion that the Company has not granted loans and advances on the basis of security by way of pledge of shares, debentures or other securities.
- 13. The Company is not a chit fund or nidhi/ mutual benefit fund/society.
- 14. In our opinion and according to the information and explanations given to us, the Company is not dealing in or trading in shares, securities and debentures and other investments.
- 15. According to the information and explanations given to us, the Company has not given any guarantee for loans taken by others from banks or financial institutions during the year.
- 16. The Company has not raised any term loans during the year.
- 17. According to the information and explanations given to us, and on an overall examination of the balance sheet of the Company, funds raised on short term basis have *prima facie*, not been used during the year for long term investment.
- 18. The Company has not made any preferential allotment of shares to parties and companies

- covered in the register maintained under Section 301 of the Companies Act, 1956.
- 19. The Company has not issued any debentures during the year.
- 20. The Company has not raised money through public issues during the year.
- 21. To the best of our knowledge and belief and according to the information and explanations given to us, no material fraud on or by the Company was noticed or reported during the year.

For Deloitte Haskins & Sells Chartered Accountants Bhavani Balasubramanian Partner

Place: Chennai Date: April 2, 2009

Membership No. 22156

BALANCE SHEET AS AT 31st MARCH 2009

Pai	rticulars	SCHEDULE NO	As At 31-March-2009 Rupees	As At 31-March-2008 Rupees
I 1.	SOURCES OF FUNDS Shareholders' funds	_		
	Share Capital	1	4,58,58,485	4,58,58,485
	Reserves and Surplus	2	64,26,49,207	56,42,47,499
2.	Loan Funds	,		
	Secured Ioans	3	4,40,47,091	11,44,09,416
3.]	Deferred Tax Liability (Net)		17,26,92,298	15,94,91,096
	TOTAL		90,52,47,081	88,40,06,496
П.	APPLICATION OF FUNDS Fixed Assets	4		
1.	Gross Block	4	157,15,35,677	138,33,46,002
	Less: Accumulated Depreciation		72,98,02,016	63,97,16,081
	Net Block		84,17,33,661	74,36,29,921
	Capital Work-in -Progress including advances		1,12,93,642	3,56,52,314
			85,30,27,303	77,92,82,235
2.	Investments	5	56,11,199	1,58,19,660
3.	Current Assets, Loans and Advances		•	
	Inventories	6	4,60,53,365	5,36,44,366
	Sundry Debtors	7	9,59,71,642	9,92,59,411
	Cash and Bank Balances	8	2,14,19,128	4,89,14,902
	Loans and Advances	9	5,63,35,447	3,95,49,702
			21,97,79,582	24,13,68,381
	Less: Current Liabilities and Provisions			
	Liabilities	10	16,81,81,003	13,67,91,902
	Provisions	11	49,90,000	1,56,71,878
	·		17,31,71,003	15,24,63,780
Net	t Current Assets		4,66,08,579	8,89,04,601
	TOTAL		90,52,47,081	88,40,06,496
Acc	counting Policies and Notes on Accounts	18	Control of the Contro	

This is the Balance sheet referred to in our report of even date

for and on behalf of the Board of Directors

For Deloitte Haskins & Sells Chartered Accountants

C S Ramesh Director Dr C H Krishnamurthi Rao Chairman

Bhavani Balasubramanian

Nitin S Cowlagi

Partner

Vice President -Finance

Place : Chennai Date : April 2, 2009



PROFIT & LOSS ACCOUNT FOR THE YEAR ENDED 31st MARCH 2009

Particulars	SCHEDULE NO	Year Ended 31-March-2009 Rupees	Year Ended 31-March-2008 Rupees
INCOME			
Gross Sales		99,93,64,723	115,24,05,989
Less: Excise Duty		10,03,60,845	14,79,92,050
Net Sales		89,90,03,878	100,44,13,939
Other Income	12	2,46,74,395	2,21,18,648
Total Income		92,36,78,273	102,65,32,587
EXPENDITURE			
Materials	13	11,46,22,418	11,56,22,500
Other Direct Manufacturing Expenses	14	32,53,20,285	37,62,31,361
Employees Costs	15	8,07,81,188	7,37,39,145
Other Expenses	16	18,27,95,866	16,69,21,146
Interest / Finance Charges	17	88,35,816	1,34,80,297
Depreciation		9,16,74,975	6,66,82,515
Total Expenditure		80,40,30,548	81,26,76,964
Net Profit before Tax		11,96,47,725	21,38,55,623
Less: Provision for Tax			
- Current Tax		2,71,63,863	6,67,49,035
- Deferred Tax		1,32,01,202	58,70,650
- Fringe Benefit Tax		8,80,952	7,04,578
Net Profit after Tax		7,84,01,708	14,05,31,360
Add: Balance carried from Previous Year		38,43,86,638	24,38,55,278
Balance Carried to Balance sheet		46,27,88,346	38,43,86,638
Basic and Diluted Earnings per Share (Face value of Rs. 5/- each)		8.55	15.32
Accounting Policies and Notes on Accounts	18	•	

This is the Profit and Loss account referred to in our report of even date

for and on behalf of the Board of Directors

For Deloitte Haskins & Sells Chartered Accountants

C S Ramesh Director Dr C H Krishnamurthi Rao Chairman

Bhayani Balasubramanian

Partner [']

Nitin S Cowlagi

Vice President - Finance

Place : Chennai Date : April 2, 2009



CASH FLOW STATEMENT FOR THE YEAR ENDED 31st MARCH, 2009

	Particulars	Year Ended 31-March-09 Rupees	Year Ended 31-March-08 Rupees
۸.	Cash flow from Operating Activities		
	Net Profit Before Tax	11,96,47,725	21,38,55,623
	Adjustment for:		
	Depreciation	9,16,74,975	6,66,82,515
	Interest / Finance Charges	88,35,816	1,34,80,297
	Interest Income	(22,04,751)	(12,62,969)
	Dividend Income	(8,12,309)	(10,02,289)
	Bad debts written off	4,76,057	8,45,317
	Provision for doubtful debts	-	1,07,307
	Inventories written off	57,40,862	
	Profit on Sale of Investments	· -	(39,39,661)
	Loss / (Profit) on Sale of Fixed Assets (Net)	6,31,087	(16,85,486)
	Unrealised Exchange Variation (Net)	25,23,795	3,60,400
	Operating Profit before Working Capital changes	22,65,13,257	28,74,41,054
	Decrease in Sundry Debtors	19,98,718	92,67,851
	(Increase) in Other Receivables	(81,86,834)	(6,95,000)
	Decrease / (Increase) in Inventories	18,50,139	(85,40,990)
	(Decrease) / Increase in Trade Creditors and Other Payables	(1,02,73,119)	22,47,688
	Changes in Working Capital	(1,46,11,096)	22,79,549
	Cash generated from Operations	21,19,02,161	28,97,20,603
	Taxes Paid (Advance Tax and Fringe Benefit Tax) net of refund	(4,38,21,756)	(6,06,01,650)
	Net Cash generated from Operating Activities	16,80,80,405	
	Cash flow from Investing Activities	10,00,00,405	22,91,18,953
	- Control of the Cont	(12.04.04.519)	(12.06.50.060)
	Purchase of Fixed Assets	(13,04,04,518)	(12,06,50,960)
	Proceeds from Sale of Fixed Assets	24,84,631	32,65,000
	Sale / (Purchase) of Short Term Investments, Net	1,09,00,000	(1,05,00,000)
	Proceeds from Sales of Long Term Investments	-	43,08,802
	Dividend Received*	1,20,770	87,000
	Interest Received	8,82,085	11,39,245
	*Net of an amount of Rs.6,91,539 being dividend from Mutual fund, reinvested.		
	Net Cash (used in) Investing Activities	(11,60,17,032)	(12,23,50,913)
	Cash flow from Financing Activities		
	Interest Paid to Financial Institutions	(91,66,698)	(1,41,50,959)
	Unclaimed Dividend, Dividend Paid / remitted, including Dividend Tax	(30,124)	4,85,014
	Repayment of Term Loan	(7,03,62,325)	(7,45,35,947)
	Net Cash (used in) Financing Activities	(7,95,59,147)	(8,82,01,892)
	Net (Decrease) / Increase in Cash & Cash Equivalents	(2,74,95,774)	1,85,66,148
	Cash & Cash Equivalents (Opening)	4,89,14,902	3,03,48,754
	Cash & Cash Equivalents (Closing)	2,14,19,128	4,89,14,902

This is the Cash Flow Statement referred to in our report of even date

for and on behalf of the Board of Directors

For Deloitte Haskins & Sells Chartered Accountants

C S Ramesh Director Dr C H Krishnamurthi Rao Chairman

Bhavani Balasubramanian Partner

Nitin S Cowlagi

Vice President -Finance

Place : Chennai Date : April 2, 2009

24

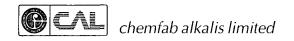


Schedules forming part of Balance Sheet as at 31st March 2009

SCHEDULE 1 Share Capital				
PARTICULARS	As at 31-March-2009 Rupees	As at 31-March-2008 Rupees		
AUTHORISED				
3,20,00,000 (3,20,00,000) Equity Shares of Rs.5/- each	16,00,00,000	16,00,00,000		
51,00,000 (51,00,000) Equity Shares of Rs.10/- each	5,10,00,000	5,10,00,000		
	21,10,00,000	21,10,00,000		
4,000 (4,000) 11% Redeemable Cumulative				
Preference Shares of Rs 100/- each	4,00,000	4,00,000		
	21,14,00,000	21,14,00,000		
ISSUED SUBSCRIBED AND PAID-UP				
91,71,697 (91,71,697) Equity Shares of Rs.5/- each	4,58,58,485	4,58,58,485		
Total	4,58,58,485	4,58,58,485		

Of the above shares:

- 10,60,000 shares of Rs. 5/- each were allotted as fully paid up for consideration other than cash to erstwhile share holders of M/s Chemfab Chlorates Ltd in the year 2000-01, pursuant to a scheme of amalgamation approved by The High Court of Madras vide its order dated 26-07-2001.
- 22,31,697 shares of Rs.5/- each (net of 12,43,948 shares of Rs.5/- each earlier held by erstwhile M/s Membrane Technologies Ltd in the company , which was subsequently cancelled on amalgamation) are allotted as fully paid up for consideration other than cash to other share holders of erstwhile M/s. Membrane Technologies Limited , in accordance with the scheme of amalgamation approved by The High Court of Madras vide its order dated 08-03-2006.



SCHEDULE 2 Reserves and Surplus

PARTICULARS	As at 31-March-2009 Rupees	As at 31-March-2008 Rupees
CAPITAL RESERVE		
Central Subsidy received from the District Industries Center, Union Territory of Puducherry	25,00,000	25,00,000
Transfer from erstwhile Membrane Technologies Limited pursuant		
to the scheme of amalgamation	14,00,000	14,00,000
Profit on Re-issue of Shares	1,66,650	1,66,650
	40,66,650	40,66,650
Capital Redemption Reserve	6,000	6,000
General Reserve	17,57,88,211	17,57,88,211
Surplus in Profit and Loss Account	46,27,88,346	38,43,86,638
Total	64,26,49,207	56,42,47,499

SCHED	ULE	3
Secured	Loan	S

PARTICULARS	As at 31-March-2009 Rupees	As at 31-March-2008 Rupees	
Rupee Term Loans From Banks			
- Axis Bank Limited	- ·	1,83,32,625	
- State Bank of India	4,40,47,091	9,60,76,791	
Amounts repayable within one year-Rs. 3,10,09,121 (P.Y Rs. 7,20,33,322)			
Cash Credit facility from State Bank of India	-	-	
Total	4,40,47,091	11,44,09,416	

NOTES:

Term Loans:

Term Loans from State Bank of India, Chennai are secured by first charge on fixed assets of the Company; all current assets, present and future, and by equitable mortgage of factory land and building of Chlorates Division.

Term Loan from Axis Bank Limited, Chennai is secured by an exclusive charge on fixed assets of the Company financed by them. The loan has been fully repaid during the year and the Company is in the process of completing the formalities relating to the satisfaction of charge.

Cash Credit facilities:

Cash Credit facilities with State Bank of India, are secured by:

- exclusive first charge on all current assets of the Company;
- exclusive first equitable mortgage of factory land and building;
- second charge on the fixed assets of the Company;
- pledge of other machinery / fixed assets of Chlorates Division, and other assets of the Company.

SCHEDULE 4 Fixed Assets

Rupees

		Gross	s Block		Depreciation Net Blo				lock	
Particulars	As at 01-April-2008	Additions during the Year	Deletions during the Year	As at 31-March-2009	As at 01-April-2008	For the Year	Deletions during the Year	As at 31-March-2009	As at 31-March-2009	As at 31-March-2008
Tangible Assets										
Land and Development	3,03,16,875	-	-	3,03,16,875	-	-	-	-	3,03,16,875	3,03,16,875
Road and Buildings	7,51,51,099	2,00,83,327	-	9,52,34,426	2,02,07,066	30,12,786	-	2,32,19,852	7,20,14,574	5,49,44,033
Plant and Machinery	124,92,92,734	17,22,92,701	8,34,052	142,07,51,383	60,66,82,437	8,63,92,428	1,36,165	69,29,38,700	72,78,12,683	64,26,10,297
Funiture and Fixtures	1,05,95,180	2,93,299	-	1,08,88,479	52,15,630	10,30,503	-	62,46,133	46,42,346	53,79,550
Vehicles	1,39,73,105	2,25,106	38,70,706	1,03,27,505	45,16,888	3,16,309	14,52,875	33,80,322	69,47,183	94,56,217
Intangible Assets										
Technical Know How	40,17,009	- 1	-	40,17,009	30,94,060	9,22,949	-	40,17,009	-	9,22,949
	138,33,46,002	19,28,94,433	47,04,758	157,15,35,677	63,97,16,081	9,16,74,975	15,89,040	72,98,02,016	84,17,33,661	74,36,29,921
Captial Work in Progress including advances	-	-	-	-		-			1,12,93,642	3,56,52,314
	138,33,46,002	19,28,94,433	47,04,758	157,15,35,677	63,97,16,081	9,16,74,975	15,89,040	72,98,02,016	85,30,27,303	77,92,82,235
Previous year	130,33,03,462	8,89,43,680	89.01.140	138,33,46,002	58,03,54,972	6,66,82,515	73,21,406	63,97,16,081	77,92,82,235	72,94,52,691

22



SCHEDULE	5
Investments	

Investments			
PARTICULARS	As at 31-March-2009 Rupees	As at 31-March-2008 Rupees	
A. Long Term:			
In Government Securities			
- National Savings Certificate	1,000	1,000	
Non trade - Quoted		•	
4,500 Equity Shares of Rs.10/- each of	19,000	19,000	
K.E.C.International Ltd.			
4,500 Equity Shares of Rs.10/- each of			
Summit Securities Ltd. *	20,700	20,700	
250 Equity Shares of Rs.10/- each of Global Boards Ltd.	15,000	15,000	
500 Equity Shares of Rs.10/- each of M/s. De Nora India Ltd. **	6,850	6,850	
600 Equity Shares of Rs.10/- each of M/s.Sree	2,190	2,190	
Rayalaseema Alkalis & Allied Chemicals Ltd			
1,050 Equity Share of Rs.10/- each of M/s. Reliance	67,800	67,800	
Industries Ltd.			
52 Equity Shares of Rs.10/- each of M/s. Reliance	1,690	1,690	
Capital Ltd.			
1,050 Equity Shares of Rs.5/- each of M/s. Reliance	50,310	50,310	
Communications Ltd.			
78 Equity Shares of Rs.10/- each of M/s. Reliance	9,490	9,490	
Infrastructure Ltd. ***			
1,050 Equity Shares of Rs.5/- each of M/s. Reliance	910	910	
Natural Resources Ltd.			
450 Equity Shares of Rs.5/- (Rs. 10/-) each of M/s. Kanoria	2,408	2,408	
Chemicals Ltd.			
50 Equity Shares of Rs. 10/- each of M/s. MRF Ltd	1,10,000	1,10,000	
2,500 Equity Shares of Rs.10/- each of M/s. India	19,950	19,950	
Cements Capital Ltd.			
14,240 Equity Shares of Rs.10/- each of	11,57,000	11,57,000	
Industrial Development Bank of India Ltd.			
12,500 Equity Shares of Rs.2/- (Rs.10/-) each of	1,50,000	1,50,000	
Divi's Laboratories Ltd.			
360 Equity Shares of Rs.10/- each of Octav Investments Ltd.	2,400	2,400	
	, i	,	

SCHEDULE 5 Investments				
PARTICULARS	As at 31-March-2009 Rupees	As at 31-March-200 Rupees		
3. Short Term: Non trade investments -Quoted (Fully Paid up)				
.,54,372 (14,13,908) units of SBI Magnum - nstitutional Income- Savings- Dividend ****	39,74,501	1,41,82,962		
Total	56,11,199	1,58,19,660		
Aggregate cost of quoted investments Aggregate market value of quoted investments Aggregate amount of investments in units of Mutual funds	16,35,698 1,50,77,904	16,35,698 2,47,64,000		
- Cost - Net Asset Value	39,74,501 39,74,501	1,41,82,962 1,41,82,962		
* - Formerly known as KEC Infrastructure Limited				
* - Formerly known as Titanor Components Limited				
** - Formerly known as Reliance Energy Limited				
*** - During the year ended 31st March 2009, ,49,97,321 units were purchased and 1,61,56,857 nits were redeemed				



SCHEDULE 6 Inventories			
PARTICULARS	As at 31-March-2009 Rupees	As at 31-March-2008 Rupees	
Inventories			
(at lower of cost and net realisable value)			
Stores and Spares	1,77,35,173	2,13,19,217	
Raw Materials and Chemicals	82,59,969	55,99,237	
Fuel	4,87,553	3,50,961	
Work-in-Progress	14,68,274	11,14,587	
Finished Goods	1,66,23,750	226,22,228	
Packing Materials and others	72,543	30,143	
Goods in Transit	14,06,103	26,07,993	
Total	4,60,53,365	5,36,44,366	

SCHEDULE 7 Sundry Debtors

As at 31-March-2009 Rupees	As at 31-March-2008 Rupees
,	
11,29,167	10,33,237
-	1,07,307
11,29,167	11,40,544
9,48,42,475	9,82,26,174
9,59,71,642	9,93,66,718
-	1,07,307
9,59,71,642	9,92,59,411
	31-March-2009 Rupees 11,29,167 11,29,167 9,48,42,475 9,59,71,642

SCHEDULE 8 Cash & Bahances			
PARTICULARS	As at 31-March-2009 Rupees	As at 31-March-2008 Rupees	
a) Cash on hand	1,33,797	1,69,903	
b) Balance with Scheduled Banks		, ,	
On Current Accounts	61,73,695	3,75,30,042	
On Fixed Deposit Accounts	1,80,236	1,76,742	
On Margin Money Accounts *	1,31,23,748	92,00,439	
On Unpaid Dividend Accounts	18,07,652	18,37,776	
* For bank guarantees and letters of credit	2,14,19,128	4,89,14,902	
SCHEDUL LOANS AND AD			
· · · · · · · · · · · · · · · · · · ·	As at	As at	
PARTICULARS	31-March-2009	31-March-2008	
TARTICOLARO	Rupees	Rupees	
LOANG AND ADVANCES			
LOANS AND ADVANCES (Unsecured, considered good)			
a) Advances recoverable in cash or in kind or for value to be received	1,46,50,112	80,16,699	
b) Deposits	1,48,07,669	1,46,02,605	
c) Balance with Central Excise Authorities	1,93,05,110	1,69,30,398	
d) Advance Income Tax and Tax deducted at Source			
(Net of Provision for Tax : Rs.25,76,11,220 Previous Year : Rs.Nil)	75,72,556	-	
Total	5,63,35,447	3,95,49,702	
SCHEDULE CURRENT LIAB			
PARTICULARS	As at 31-March-2009 Rupees	As at 31-March-2008 Rupees	
a) Sundry Creditors			
•	-	-	
-Dues to Micro Enterprises and Small Enterprises	2,11,96,702	2,17,42,215	
-Dues to Micro Enterprises and Small Enterprises -Dues to other than Micro Enterprises and Small Enterprises	2,11,90,702		
-Dues to other than Micro Enterprises and Small Enterprises b) Creditors for Capital Goods	7,04,37,668	3,23,06,425	
-Dues to other than Micro Enterprises and Small Enterprises b) Creditors for Capital Goods c) Advance received from customers		3,23,06,425 54,63,219	
-Dues to other than Micro Enterprises and Small Enterprises b) Creditors for Capital Goods c) Advance received from customers d) Amount to be credited to Investor Education and	7,04,37,668		
-Dues to other than Micro Enterprises and Small Enterprises b) Creditors for Capital Goods c) Advance received from customers d) Amount to be credited to Investor Education and Protection Fund*	7,04,37,668 1,00,75,404	54,63,219	
-Dues to other than Micro Enterprises and Small Enterprises b) Creditors for Capital Goods c) Advance received from customers d) Amount to be credited to Investor Education and Protection Fund* Unpaid Dividend**	7,04,37,668 1,00,75,404 17,97,646	54,63,219 18,27,770	
-Dues to other than Micro Enterprises and Small Enterprises b) Creditors for Capital Goods c) Advance received from customers d) Amount to be credited to Investor Education and Protection Fund* Unpaid Dividend** e) Other Liablities	7,04,37,668 1,00,75,404 17,97,646 6,42,22,977	54,63,219 18,27,770 7,46,70,785	
-Dues to other than Micro Enterprises and Small Enterprises b) Creditors for Capital Goods c) Advance received from customers d) Amount to be credited to Investor Education and Protection Fund* Unpaid Dividend** e) Other Liablities f) Interest accrued but not due on loans	7,04,37,668 1,00,75,404 17,97,646	54,63,219 18,27,770	
-Dues to other than Micro Enterprises and Small Enterprises b) Creditors for Capital Goods c) Advance received from customers d) Amount to be credited to Investor Education and Protection Fund* Unpaid Dividend** e) Other Liablities	7,04,37,668 1,00,75,404 17,97,646 6,42,22,977	54,63,219 18,27,770 7,46,70,785	

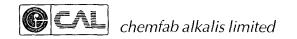
SCHEDULE 11 PROVISIONS			
PARTICULARS	As at 31-March-2009 Rupees	As at 31-March-2008 Rupees	
Taxation (Net of Advance Tax of Rs.Nil) - (P.Y. Rs.22,69,82,665)Liability towards Compensated absences	49,90,000	94,24,928 62,46,950	
Total	49,90,000	1,56,71,878	
Total .	42,20,000	1,30,71,676	

Schedules forming part of Profit and Loss Account for the year ended 31st March 2009

SCHEDULE 12 Other Income

-2009 es	31-March-2008 Rupees
009	24,85,358
751	12,62,969
62	18,61,863
-	21,92,649
809	10,02,289
-	16,85,486 39,39,661
564	76,88,373
395	2,21,18,648
-	395

M	EDULE 13 laterials	
PARTICULARS	Year Ended 31-March-2009 Rupees	Year Ended 31-March-2008 Rupees
1) Consumption of Raw Materials and Chemicals		
Opening Stock	55,99,237	66,27,064
Add: Purchases	8,48,62,942	6,81,84,500
	9,04,62,179	7,48,11,564
Less:Closing Stock	82,59,969	55,99,237
	8,22,02,210	6,92,12,327
Purchase - Trading Stock	2,27,21,001	4,11,73,805
2) (Increase) / Decrease in Work-in-Progress and Finished	Stocks	
Opening Stock		
Work-in-Progress	11,14,587	29,90,818
Finished goods	2,26,22,228	2,12,14,618
	2,37,36,815	2,42,05,436
Closing Stock		
Work-in-Progress	14,68,274	11,14,587
Finished goods	1,66,23,750	2,26,22,228
	1,80,92,024	2,37,36,815
	56,44,791	4,68,621
3) Excise Duty on stock differential	(3,84,330)	3,71,840
4) Consumption of Stores	4,43,8746	43,95,907
TOTA	AL 11,46,22,418	11,56,22,500
	EDULE 14 anufacturing Expenses	
	Year Ended	Year Ended
ARTICULARS	31-March-2009	31-March-2008
ARTICULARS ower and Fuel abour Charges		



SCHEDULE Employees Co		
PARTICULARS	Year Ended 31-March-2009 Rupees	Year Ended 31-March-2008 Rupees
Salaries, Wages and Bonus (Including compensated absences		
payable on retirement) Contribution to Provident and other Funds	6,60,84,045 1,00,76,700	5,91,31,127 98,34,157
Staff Welfare Expenses	46,20,443	47,73,861
Total	8,07,81,188	7,37,39,145
SCHEDULE Other Expen		
PARTICULARS	Year Ended 31-March-2009 Rupees	Year Ended 31-March-2008 Rupees
Repairs and Maintenance - Machinery	6,39,53,584	4,34,03,153
- Buildings	96,67,989	58,73,843
Rent	29,17,907	26,90,968
Advertisement charges	18,17,327	1,61,31,986
Rates and Taxes	13,79,138	16,94,696
Insurance	45,02,237	56,34,256
Auditor's Remuneration	, , , , , , , , , , , , , , , , , , ,	,
- Statutory audit	8,00,000	8,00,000
- Certification	1,00,000	1,00,000
- For expenses	35,400	69,000
Commission to Directors	35,89,432	64,15,612
Sitting fees	1,15,000	95,000
Commission and Discount on Sales	2,59,49,735	3,44,66,923
Travelling Expenses	87,96,744	80,52,232
Exchange variation(Net)	39,53,125	-
Loss on Sale of Assets(Net)	6,31,087	-
Bad debts Written of	5,83,364	8,45,317
Less: Provision for bad and doubtful debts	(1,07,307)	
Provision for bad and doubtful debts	· · · · · · · · · · · · · · · · · · ·	1,07,307
Miscellaneous Expenses	5,41,11,104	4,05,40,853
Total	18,27,95,866	16,69,21,146
SCHEDULE Interest / Finance		
	Year Ended	Year Ended
PARTICULARS	31-March-2009	31-March-2008
	Rupees	Rupees
Interest on Fixed Loan	82,29,389	1,33,12,170
Interest on Cash Credit	2,66,125	1,63,580
Interest on Others	3,40,302	4,547
Total	88,35,816	1,34,80,297

SCHEDULE -18

Significant Accounting Policies and Notes to Accounts for the year ended March 31, 2009

I. SIGNIFICANT ACCOUNTING POLICIES

1) BASIS OF ACCOUNTING

The financial statements are prepared under the historical cost convention on the accrual basis of accounting and in accordance with Accounting principles generally accepted in India and comply with the accounting standards notified by the Central Government of India, under the Companies (Accounting Standards) rules 2006 and relevant provisions of the Companies Act, 1956.

2) USE OF ESTIMATES

The preparation of the financial statements in conformity with the generally accepted accounting principles requires estimates and assumptions to be made that affect the reported amount of assets and liabilities and the disclosures relating to contingent assets and liabilities as on the date of financial statements and the reported amount of revenues and expenses during the reporting period. Management believes that the estimates used in the preparation of financial statements are prudent and reasonable. Actual results could differ from these estimates.

3) INVENTORIES

Inventories are valued at the lower of cost (net of cenvat where applicable) and net realizable value. Cost includes cost of purchase, cost of conversion, and other costs incurred in bringing the inventories to their present location and condition. The method of determination of cost of various categories of inventory are as follows:

- a) Raw Materials and Chemicals, Fuel, Stores and Spares and Packing Materials On weighted average basis.
- b) Finished goods and Work in Progress at lower of Cost, which includes appropriate production overheads and Net Realizable Value, the Cost being determined on weighted average basis. Excise duty payable on manufactured finished goods held in the factory is included in the value of closing stock wherever applicable.

4) FIXED ASSETS AND DEPRECIATION

Fixed Assets are recorded at cost less accumulated depreciation. The company capitalizes all costs relating to acquisition and installation of fixed assets. Cost of spares relating to specific item of fixed assets is capitalized. Borrowing costs are capitalized as part of qualifying fixed assets. Other borrowing costs are expensed. Advances paid towards the acquisition of fixed assets outstanding at each balance sheet date and cost of fixed assets not ready to use before such date are disclosed under 'Capital Work- in- Progress and Advances'.

Fixed assets are depreciated pro rata to the period of use, based on straight line method at the rates prescribed under Schedule XIV of the Companies Act, 1956. In respect of certain plant and machinery, depreciation is provided over their estimated useful life, based on technical assessment by the management, the corresponding rate of depreciation of which is, however higher than the schedule XIV rates (Also refer Note No. II 5 of Schedule 18 to the financial statements). Assets costing less than Rs.5000 are fully depreciated in the year of addition.

5) IMPAIRMENT OF ASSETS

The company determines whether there is any indication of impairment of the carrying amount of its assets. The recoverable amount of such assets are estimated, if any indication exists and impairment loss is recognized wherever the carrying amount of the assets exceeds its recoverable amount. Where it is not possible to estimate the recoverable amount of the individual asset, the Company estimates the recoverable amount of the cash-generating unit to which the asset belongs.

6) OPERATING LEASES

Leases of assets under which the lessor effectively retains all risks and rewards of ownership are classified as operating leases. Lease payments under operating leases are recognized as an expense on a straight-line basis over the lease term.

7) RESEARCH AND DEVELOPMENT

Revenue expenditure incurred on research and development activities is expensed. Fixed assets, relating to research and development are capitalized and depreciation provided there on.

8) TECHNICAL KNOW HOW

Technical Know how fees incurred prior to application of Accounting Standard 26 "Intangible Assets" has been

accounted as deferred revenue expenditure and charged off over the period of the agreement.

9) REVENUE RECOGNITION

Sale of Finished Goods is recognized upon despatch of goods. Sales are accounted net of Excise Duty, returns, Sales Tax and freight.

Revenue from services is recognized when services are rendered to customers.

10) FOREIGN EXCHANGE TRANSACTION

Transactions in foreign currencies are accounted at the exchange rates prevailing on the date of the transactions and the realized exchange loss/gain are dealt with in the Profit & Loss Account.

Monetary assets and liabilities denominated in foreign currency are restated at the rates of exchange as on the Balance Sheet date and the exchange/gain loss is suitably dealt with in the Profit & Loss Account.

11) INVESTMENTS

Long term investments are stated at cost of acquisition. Provision for diminution is made when such diminution is considered other than temporary in nature. Current Investments are stated at lower of cost and fair value. Valuation is determined on the basis of each category of investments.

Dividend Income is accounted when the right to receive is established.

12) EMPLOYEE BENEFITS

DEFINED CONTRIBUTION PLAN

- a. Fixed contributions to Provident Fund and Employees State Insurance are recognized in the accounts at actual cost to the company.
- b. Super Annuation Fund: The Company makes contribution to a scheme administered by the Life Insurance Corporation of India (LIC) to discharge its liabilities towards super annuation to the employees. The Company has no other liability other than its annual contribution.

DEFINED BENEFIT PLAN

- a. Gratuity: The Company makes contribution to a scheme administered by the Life Insurance Corporation of India (LIC) to discharge gratuity liabilities to the employees. The Company accounts its liability for future gratuity benefits based on actuarial valuation as at the balance sheet date, using Projected Unit Credit Method.
- b. Compensated Leave: The Company records its liability on compensated leave based on actuarial valuation as at the balance sheet date, using the Projected Unit Credit Method.

SHORT TERM BENEFITS

Short term employee benefits are recognized as expense as per the company's scheme based on expected obligation on undiscounted basis.

13) TAXATION

- a. Current tax is determined on the profit for the year in accordance with the provisions of the Income tax Act, 1961.
- b. Deferred tax is calculated at the rates and laws that have been enacted or substantially enacted as of the Balance Sheet date and is recognized on timing difference that originate in one period and are capable of reversal in one or more subsequent periods. Deferred tax assets, subject to consideration of prudence, are recognized and carried forward only to the extent that they can be realized.
- c. Fringe Benefit tax is calculated in accordance with the provisions of the Income Tax Act, 1961.

14) SEGMENT REPORTING

- (i) The accounting policies adopted for segment reporting are in line with the accounting policies of the company.
- (ii) Revenue and expenses have identified to segments on the basis of their relationship to the operating activities of the segment. Revenue and expenses, which relate to the enterprise a whole and are not allocable to segments on a reasonable basis, have been included under unallocated corporate expenses.

15) PROVISIONS, CONTINGENT LIABLITIES AND CONTINGENT ASSETS

Provisions involving substantial degree of estimation in measurement are recognized when there is a present obligation as a result of past events and it is probable that there will be outflow of resources. Contingent Liabilities are not recognised, but are disclosed in the notes. Contingent assets are neither recognised nor disclosed in the financial statements.

II. NOTES TO THE FINANCIAL STATEMENTS FOR THE YEAR ENDED MARCH 31, 2009

1. Excise Duty

Excise Duty on sales for the year has been disclosed as reduction from the turnover. Excise duty relating to the difference between the closing stock and opening stock has been included in Schedule 13 "Materials"

2. The land of erstwhile Membrane Technologies Limited, is in the process of being transferred in the name of the Company.

		Rupees		
		31, March 2009	31, March 2008	
3.	Commitments Estimated amount of contracts remaining to be executed on capital account and not provided for in these accounts (net of advances)	1,76,01,686	1,36,17,757	
4.	Contingent liabilities in respect of (a) Counter Guarantees to Banks for guarantees given by the banks (b) Guarantees given by the company to the customs department on behalf	7,15,34,947	5,55,11,000	
	of Teamco Hitech Engineering Limited (c) Letters of credit (d) Sales tax, Income tax and Excise demands against which the	50,00,000 5,15,72,788	50,00,000 48,83,000	
	Company has filed appeals and for which no provision is considered required as the company is hopeful of successful outcome in the appeals.	1,47,73,869	41,71,000	

SI No.	Name of the Statute	Nature of Dues	Rupees	Period	Forum where dispute is pending
1	Pondicherry Sales Tax Act	Sales tax on Brine sales	2,80,178	1990-2000	High court of Madras
2	Central Excise Act	Clearance of Spent Sulphuric			
		acid at NIL rate	2,03,543	1992-1997	CESTAT
3	Central Excise Act	Clearance of Brine solution at NIL rate	13,85,265	2002-2006	CESTAT
4	Central Excise Act	Clerance of Brine solution at NIL rate	2,98,796	2005-2007	Commissioner(Appeals), Chennai
5	Central Excise Act	Modvat on freight amount	16,80,760	2005-2006	CESTAT
6	Central Excise Act	Service tax on lease on machinery	9,400	2002-2003	Commissioner(Appeals), Chennai
7	Central Sales Tax Act	C forms pending	57,939	2003-2004	CTO Chengalpet
8	Central Excise Act	Clerance of Brine solution at NIL rate	2,54,838	2006-2007	Commissioner(Appeals), Chennai
9	Central Excise Act	Clerance of Brine solution at NIL rate	3,27,778	2007-2008	Commissioner(Appeals), Chennai
10	Central Excise Act	Availment of Cenvat credit on			
		return of Hydrogen gas	4,36,902	2007-2009	Commissioner(Appeals), Chennai
11	Central Excise Act	Clerance of Brine solution at NIL rate	3,10,690	2007-2009	Commissioner(Appeals), Chennai
12	Income Tax Act, 1961	Capital gains on Insurance claim	84,60,249	AY2003-2004	Commissioner(Appeals), Chennai
13	Income Tax Act,1961	Capital gains on transfer of land	10,67,531	AY2005-2006	Commissioner(Appeals), Chennai
			1,47,73,869		

Out of the above amounts of Rs.28,61,756/- (P.Y. Rs. 1,95,000/-) have been deposited with the concerned authorities.

Note: Show cause notices received have not been considered as contingent liabilities

5. Depreciation on plant and machineries was hitherto provided under minimum rates specified in Schedule XIV of the Companies Act, 1956. During the year, based on a technical evaluation by the management, the useful life of certain machineries was re-assessed and consequently an additional depreciation of Rs.1,41,34,246 has been charged to the profit and loss account.

6. Director's Remuneration

Rupees

31-March-2009

31-March-2008

Net profit as per section 349 of the Companies Act, 1956

12,32,37,157

22,02,71,235

Commission at 3%.

35,89,432

64,15,612

7. Break-up of raw materials and chemicals consumed.

		31- M	arch-2009	31-March-2008	
	Units	Quantity	Value	Quantity	Value
Major raw materials					
Salt	МТ	55,121.727	5,91,91,254	65,393.544	3,72,80,277
Less: captive consumption	MT	40,064.160	- 2,68,40,583	63,100.575	2,74,44,060
Net consumption			3,23,50,671		98,36,217
Brine	МТ	4,490.531	19,59,222	5,463.949	25,96,016
Less: captive consumption	МТ	4,479.760	13,78,267	5,329.550	16,13,985
Net consumption			5,80,955		9,82,031
Major chemicals					
Soda Ash	МТ	373.250	66,73,876	410.270	64,73,338
Sulphuric acid	МТ	420.222	40,89,596	560.570	33,61,661
Sodium Sulphite	. МТ	59.500	13,87,070	40.650	6,94,895
Barium chloride solution	МТ	129.810	28,09,283	15.117	2,69,569
Barium Carbonate	MT	74.750	15,09,306	100.500	17,28,055
	·		1,64,69,131		1,25,27,518
Others *			3,43,28,884		4,77,25,372
Less: captive consumption			15,27,431	,	18,58,811
Net consumption ·			3,28,01,453		4,58,66,561
• •			8,22,02,210		6,92,12,327

^{*} Others include raw materials, components and spare parts, none of which individually account for more than 10% of the total consumption.

NOTES TO THE FINANCIAL STATEMENTS FOR THE YEAR ENDED MARCH 31, 2009 8. Capacities, Production, Stock and Turnover

	Class of goods	Units	Annual installed		1 I Oddiction		Opening stock of finished goods				of finished goods finished goods		,
			capacity	Quantity (in MT)	Rupees	goods Quantity	Quantity (in MT)	Rupees	Quantity (in MT)	Rupees			
1	Caustic Soda Lye	МТ	42,000	242.701	15,55,146	29,229.322	29,003:568	57,39,64,084	468.455	36,95,929			
			(42,000)	(437.151)	(29,01,941)	(38,065.628)	(38,260.078)	(58,14,48,505)	(242.701)	(15,55,146)			
2	Chlorine	МТ	37,000	194.890	11,67,264	22,078.800	22,178.970	9,31,07,071	94.720	3,90,896			
			(37,000)	(149.880)	(10,39,540)	(29,306.500)	(29,261.490)	(16,61,84,553)	(194.890)	(11,67,264)			
3	Salt	МТ		13,005.640	1,09,64,276	33,079.490	40,184.350	-	5,900.780	39,44,325			
				(37,833.170)	(1,36,09,311)	(48,175.100)	(73,002.630)	(9,57,716)	(13,005.640)	(1,09,64,276)			
4	Others	!	-	-	89,35,542	-	-	23,19,32,723	-	85,92,600			
			-	-	(36,63,826)	-	-	(25,58,23,165)		(89,35,542)			
	Total value (Net of excise												
	duty and taxes)				2,26,22,228	-	-	89,90,03,878	<u>.</u>	1,66,23,750			
					(2,12,14,618)			(1,00,44,13,939)		(2,26,22,228)			

Notes:

- 1 Figures in brackets are for the previous year.
- 2 Installed capacities, being technical in nature are as certified by management and have not been verified by the auditors.
- 3 As turnover involves combination of different products for composite prices, quantities and values shown against each item of turnover represent quantity and sale value of the respective products sold as such. Certain items considered to be insignificant have been aggregated and included in "Others".
- 4 Production is net of captive consumption, and turnover includes sales of trading items.
- 5 The Company has obtained the environmental clearance for capacity enhancement to 200 TPD Caustic Soda and for other Co-products from the Ministry of Environment and Forests, New Delhi.



CRupees		(Rupees)						
Raw Material and Chemicals:	•	31- March-2009		31-March-2008				
Imported 14,37,925 3 37,62,000 10 10 10 10 10 10 10		Value	%	Value	%			
Indigenous	Raw Material and Chemicals:							
Stores and Spares :					5			
Stores and Spares :					95			
Imported 14,21,111 10 9,35,000 2,88,62,000 1000 2,97,97,000 100	Total	8,22,02,209	100	6,92,12,627	100			
Indigenous	Stores and Spares :							
Total 4,80,21,576 100 2,97,97,000 (Rupees)		49,21,111	10	9,35,000	3			
CRupees 31-March-2009 31- March-2009 31- March-					97			
31-March-2009 31- March-2009 31- M	Total	4,80,21,576	100	2,97,97,000	100			
10. Value of imports on CIF basis Raw Materials Components, Stores and Spare parts Capital goods Finished goods Finished goods Finished goods 1. Expenditure in foreign currency (subject to withholding of tax where applicable) Travelling expenses Subscription / Membership Fee Commission paid to Directors Professional fees 2. Earnings in foreign exchange 1. Expenditure in foreign currency (subject to withholding of tax where applicable) Travelling expenses 5,79,986 4,79,0 62,00,0 78,82,306 92,01,0				(Rı	pees)			
Raw Materials				31-March-2009	31- March-2008			
Components, Stores and Spare parts	0. Value of imports on CIF basis							
Components, Stores and Spare parts	Raw Materials			15,95,425	8,42,000			
Capital goods 6,06,01,234 2,13,63,0 Finished goods 66,84,517 7,39,59,590 2,84,34,0 I. Expenditure in foreign currency (subject to withholding of tax where applicable) Travelling expenses 2,08,108 4,69,0 Subscription / Membership Fee 5,79,986 4,79,0 Commission paid to Directors 54,65,612 62,00,0 Professional fees 16,28,600 20,53,0 78,82,306 92,01,0 2. Earnings in foreign exchange	Components, Stores and Spare parts	;			62,29,000			
Finished goods					2,13,63,000			
7,39,59,590 2,84,34,02								
1. Expenditure in foreign currency (subject to withholding of tax where applicable) 2,08,108 4,69,0 Travelling expenses Subscription / Membership Fee Commission paid to Directors Professional fees 5,79,986 4,79,0 Expenditure in foreign exchange 5,00,108 4,69,0 2,08,108 4,69,0 4,79,0 54,65,612 62,00,0 62,00,0 16,28,600 20,53,0 78,82,306 92,01,0 2. Earnings in foreign exchange 92,01,0	<i>3</i>				2 84 34 000			
Travelling expenses 2,08,108 4,69,0 Subscription / Membership Fee 5,79,986 4,79,0 Commission paid to Directors 54,65,612 62,00,0 Professional fees 16,28,600 20,53,0 78,82,306 92,01,0 2. Earnings in foreign exchange		nlicable)						
Subscription / Membership Fee 5,79,986 4,79,0 Commission paid to Directors 54,65,612 62,00,0 Professional fees 16,28,600 20,53,0 78,82,306 92,01,0	•	oncaoic)		2.00.100	4.60.000			
Commission paid to Directors 54,65,612 62,00,0 Professional fees 16,28,600 20,53,0 78,82,306 92,01,0 2. Earnings in foreign exchange								
Professional fees 16,28,600 20,53,0 78,82,306 92,01,0 20. Earnings in foreign exchange				1	· ·			
78,82,306 92,01,0 2. Earnings in foreign exchange								
2. Earnings in foreign exchange	Professional fees			16,28,600	20,53,000			
				78,82,306	92,01,000			
FOB value of exports 85,47,531 66,21,0	. Earnings in foreign exchange							
	FOB value of exports			85,47,531	66,21,000			
		•						

NOTES TO THE FINANCIAL STATEMENTS FOR THE YEAR ENDED MARCH 31,2009

13. Employee Benefits

The Company's obligation towards the Gratuity fund is a defined benefit plan. The details of actuarial valuation is given below.

Defined benefit Plans	Rupees
Defined benefit Flans	Rupee

		Gratuity	Salary in lieu of unavailed leave
(I)	Change in Benefit Obligation		
	Liability at the beginning of the year	1,51,96,000	1,11,02,000
	Interest Cost	9,12,000	8,33,000
	Current Service Cost	42,85,000	34,75,000
	Benefit Paid	(17,35,000)	(4,94,000)
	Actuarial (gain)/loss on obligations	11,47,000	2,80,000
	Liability at the end of the year	1,98,05,000	1,51,96,000
(II)	Fair value of Plan Assets		
	Fair value of plan assets at the beginning of the year	1,07,82,000	1,07,85,000
	Expected Return on Plan Assets	8,82,000	8,09,000
	Contributions	22,10,000	5,70,000
	Benefit Paid	(17,35,000)	(4,94,000)
	Actuarial gain/(loss) on Plan Assets		(8,88,000)
	Fair value of plan assets at the end of the year	12,269,000	10,782,000
(III)	Actual Return on Plan Assets	11.47.000	2 00 000
	Expected Return on Plan Assets	11,47,000	2,80,000
	Actuarial (gain)/loss on Plan Assets	(1,30,000)	8,88,000
	Actual Return on Plan Assets	10,17,000	11,68,000
(IV)	Amount Recognised in the Balance Sheet		
	Liability at the end of the year	1,98,05,000	1,51,96,000
	Fair Value of Plan Assets at the end of the year	1,22,69,000	1,07,82,000
	Amount Recognised in the Balance Sheet	75,36,000	44,14,000
(V)	Expenses Recognised in the Income Statement		
	Current Service Cost	42,85,000	34,75,000
	Interest Cost	9,12,000	8,33,000
	Expected Return on Plan Assets	(8,82,000)	(8,09,000)
	Net Actuarial (Gain)/loss to be recognised	10,17,000	11,68,000
	Expense Recognised in P & L	53,32,000	46,67,000
(VI)	Balance Sheet Reconciliation		
	Opening Net Liability	44,14,000	3,17,000
	Expense as above	53,32,000	46,67,000
	Employers Contribution	(22,10,000)	(5,70,000)
	Amount Recognised in Balance Sheet	75,36,000	44,14,000
(VII)	Actuarial Assumptions : For the year		
	Discount Rate Current	6.00%	7.50%
	Rate of Return on Plan Assets Current	8.00%	7.50%
	Salary Escalation Current	8.00%	8.00%
	Mortality	LIC(94-96)	LIC(94-96)

- a) Primary segment reporting (by Business segments)
 - (i) The Company has considered business segment as the primary segment for disclosure.

These are:

Chlor Alkali division Others


Rupees

	Chlor	Chlor Alkali		ers	Total		
	2008 - 2009	2007 - 2008	2008 - 2009	2007 - 2008	2008 - 2009	2007 - 2008	
Segment revenue	77,09,78,707	84,86,99,393	15,77,71,452	18,66,18,003	92,87,50,159	103,53,17,396	
Segment result	12,59,29,598	22,42,54,020	25,53,943	30,81,900	12,84,83,541	22,73,35,920	
Segment assets	97,89,39,349	93,41,26,668	14,89,34,288	15,81,05,550	112,78,73,637	109,22,32,218	
Segment liabilities	14,90,58,805	12,08,63,421	8,67,51,506	9,37,56,033	23,58,10,311	21,46,19,454	
Capital expenditure	18,71,70,923	8,29,53,804	57,23,510	59,89,876	19,28,94,433	8,89,43,680	
Depreciation	8,29,51,830	5,31,15,957	87,23,145	1,35,66,558	9,16,74,975	6,66,82,515	

	Gross Revenues		Results / Net profit		Assets Lia		Liabil	Liabilities	Capital Expenditure		Depreciation	
	2008-2009	2007-2008	2008-2009	2007-2008	2008-2009	2007-2008	2008-2009	2007-2008	2008-2009	2007-2008	2008-2009	2007-2008
Total of reportable segments	92,87,50,159	103,53,17,396	12,84,83,541	22,73,35,920	112,78,73,637	109,22,32,218	23,58,10,311	21,46,19,454	19,28,94,433	8,89,43,680	9,16,74,975	6,66,82,51
Corporate - unallocated	-	-		-	56,11,199	1,58,19,660	21,67,39,389	27,39,01,512	-	, -	-	
Inter segment	(2,97,46,281)	(3,09,03,457)	-	-	(6,26,39,308)	(7,15,81,602)	(6,26,39,308)	(7,15,81,602)	-	-	-	
Interest	-	-	(88,35,816)	(1,34,80,297)	-	-	-	-	-		-	
Taxes ·	-	-	(4,12,46,017)	(7,33,24,263)	75,72,556	-		94,24,928	-	-	-	
As per financial statements	89,90,03,878	100,44,13,939	7,84,01,708	14,05,31,360	107,84,18,084	103,64,70,276	38,99,10,392	42,63,64,292	19,28,94,433	8,89,43,680	9,16,74,975	6,66,82,51

b) The company does not have any reportable geographical segments





NOTES TO THE FINANCIAL STATEMENTS FOR THE YEAR ENDED MARCH 31, 2009

15. Related Party Disclosures - As identified by the management and relied upon by the auditors

a) List of Related parties and description of relationship

(i) Persons with Significant influence

Teamco Hitech Engineering Limited

Titanium Equipment and Anode Manufacturing company Limited

(ii) Key Management Personnel Relatives of above Dr.C.H.Krishnamurthi Rao

Mr. Suresh Rao Mrs. K.Padma

b) Transactions with related parties:

	Persons with sign	Persons with significant influence				
Nature of transactions	Teamco Hitech Engineering Limited	Titanium Equipment and Anode Manufacturing Company Limited	Personnel and Relatives			
Purchase of Plant & Machinery	-					
·	(3,27,43,000)	-				
Annual maintenance charges	_	67,31,300				
J	(67,00,000)	-				
Royalty Expenses	2,13,026					
	(9,04,000)	-				
Service Charges	_					
	(1,81,000)	_				
Lease Rent	3,19,000	12,57,006				
	(3,48,000)	_				
Sales	34,36,451	32,032				
	(9,85,000)	-				
Purchases	4,70,77,477					
	(76,21,000)	_				
Others	17,64,718	16,59,800				
	(11,39,000)	-				
Outstanding guarantee to Customs	50,00,000					
	(50,00,000)	_				
Payables	1,37,19,628	27,96,579				
•	(1,82,63,000)	-				
Mr.C.H.Krishnamurthy Rao						
Commission			54,65,612			
			(62,00,000)			
Mr.Suresh Rao						
Commission			5,00,000			
			(10,00,000)			
Mrs. K M Padma						
Sale of Investments			-			
			(37,65,000)			
	1] .				

Figures in the bracket indicate previous year figures.

16 Operating Leases

The Company has taken on lease certain vehicles during the year under non cancelable operating lease agreements. The rental expense under such operating leases was Rs.19,91,892 (Previous Year Rs.1,93,000/-). Future minimum lease payments on non cancellable lease agreements as at March 31, 2009 are as follows:

Particulars	31-March-09	31-March-08	
	Rupees	Rupees	
Not later than 1 year	17,59,091	10,27,000	
Later than 1 year and not later than 5 years	3,13,046	13,20,000	
Total	20,72,137	23,47,000	

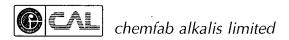
General description of lease terms:

- (i) Lease rentals are charged on the basis of agreed terms.
- (ii) Assets are taken on lease over a period of 24 to 36 months

17. Earnings per Share

Net Profit for the year has been used as the numerator and number of shares has been used as denominator for calculating the basic and diluted earnings per share.

	R	upees
	31-March-2009	31-March-2008
Face Value Per Share	5	5
Basic and Diluted Earnings per Share		•
Net Profit after Tax	7,84,01,708	14,05,31,360
Weighted average Number of Shares	91,71,697	91,71,697
Basic Earnings per Share	8.55	15.32



NOTES TO THE FINANCIAL STATEMENTS FOR THE YEAR ENDED MARCH 31, 2009			
18. DEFERRED TAXATION	31-March-2009	31-March-200	
The break up of net deferred tax liability is as under:			
Deferred tax liabilities :			
Timing differences on account of:			
Depreciation on fixed assets	17,43,88,399	16,13,03,096	
Deferred tax assets:			
Timing differences on account of:			
Disallowances under Section 43B of the Income tax Act, 1961	16,96,101	18,12,000	
Net Deferred Tax Liability	17,26,92,298	15,94,91,096	
•			

NOTES TO THE FINANCIAL STATEMENTS FOR THE YEAR ENDED MARCH 31, 2009

- 19. Repairs to Plant and Machinery include stores and spares consumed amounting to Rs.4,35,82,830 (Rs.2,54,01,000)
- 20 Micro, Small and Medium Enterprises Development Act, 2006

In accordance with the Notification No. GSR 719 (E) dt 16.11.2007, issued by the Ministry of Corporate Affairs, certain disclosures are required to be made relating to Micro, Small and Medium Enterprises as defined under the Micro, Small and Medium Development Act 2006. The Company is in the process of compiling relevant information from its suppliers about their coverage under the said act. Since the relevant information is still not available, no disclosures have been made in the accounts.

- 21. The Company Secretary appointed in April 2008 has resigned from the services of the Company in August 2008 and the Vice President (Finance) has been designated as the Compliance Officer. By virtue of notification G.S.R. 11 (E) dated 5th January 2009 which comes into effect from 15th March 2009 the requirement for a Secretary does not apply to the Company as the paid-up capital is less than Rs.5 crores.
- 22. Previous year figures are regrouped wherever necessary to conform to current year's classification.

for and on behalf of the Board of Directors

For Deloitte Haskins & Sells Chartered Accountants

C S Ramesh Director Dr C H Krishnamurthi Rao Chairman

Bhavani Balasubramanian

Partner

Nitin S Cowlagi

Vice President - Finance

Place : Chennai Date : April 2, 2009

24 Information pursuant to the provisions of Part IV of Schedule VI to the Companies act, 1956 BALANCE SHEET ABSTRACT AND COMPANY'S GENERAL BUSINESS PROFILE I Registration Details 2 2 4 of 1983 State Code 5 9 Balance Sheet Date 3 1 0 3 2 0 0 9 Π Capital raised during the year (Amount in Rs. Thousands) Public Issue NIL Share pending allotment NIL Bonus Issue NIL Ш Position of Mobilisation and deployment of Funds (Amount in Rs.Thousands) 1 0 7 8 4 1 8 1 0 7 8 4 1 8 Total Liabilities Total Assets SOURCES OF FUNDS Paidup Capital 6 4 2 6 4 9 5 8 5 8 Reserves & Surplus Secured Loans 4 4 0 4 7 Deferred Tax Liability 7 2 6 9 2 **Application of Funds** Net Fixed Assets Investments 8 5 3 0 2 7 5 6 1 1 4 6 6 0 8 Net current Assets Accumulated Losses N I L IV Performance of the Company (Amount in Rs.Thousands) Turnover (Gross Revenue) Total expenditure including Depreciation 9 0 4 4 0 5 1 0 2 4 0 3 9 Profit/Loss Before Tax Profit/Loss After Tax 7 8 3 8 8 1 1 9 6 3 4 Dividend Earning per share in Rs 8 . 5 5 Generic Names of the three Principal Products/Services of the Company (As per Monetary Terms) Item Code (ITC CODE) 2 8 1 5 1 2 0 0 Product Description C A U S T I C S O D A L Y E Item Code (ITC CODE) 2 8 2 9 1 1 0 0 SODIUM CHLORATE Product Description Item Code (ITC CODE) 2 8 4 2 9 0 Product Description SALT 8 4 2 1 . 2 1 Item Code (ITC CODE) Product Description FILTERING PURIFYING MACHINERY FOR WATER Item Code (ITC CODE) 2 2 0 1 . 1 9 MINERAL WATER/PURIFIED Product Description DRINKING WATER SIGNATURES TO SCHEDULES "I" TO "18" FORMING PART OF BALANCE SHEET AND PROFIT AND LOSS ACCOUNT for and on behalf of the Board of Directors C S Ramesh Dr C H Krishnamurthi Rao Nitin S Cowlagi Director Chairman Vice President - Finance

Place: Chennai Date: April 2, 2009

CHEMFAB ALKALIS LIMITED

(Regd. Office: 'Gnanananda Place', Kalapet, Puducherry- 605014)

NOTICE OF THE ANNUAL GENERAL MEETING

Notice is hereby given that the Twenty Sixth Annual General Meeting of the Shareholders of the Company will be held on Thursday, the 30th April, 2009 at 9.00 AM at the Registered Office of the Company at 'Gnanananda Place', Kalapet, Puducherry- 605014, to transact the following business.

ORDINARY BUSINESS

- To receive, consider and adopt the audited Balance Sheet of the Company as at 31st March, 2009, the Profit and Loss Account for the year ended on that date and the Reports of the Directors and Auditors thereon.
- 2. To appoint a Director in the place of Dr. C.H. Krishnamurthi Rao, who retires by rotation.
- 3. To appoint a Director in the place of Mr.T.Ramabadhran, who retires by rotation.
- 4. To appoint the Auditors and to fix their remuneration. The retiring auditors, M/S Deloitte Haskins & Sells, Chartered Accountants, Chennai, are eligible for reappointment.

SPECIAL BUSINESS

5. To consider and if thought fit, to pass with or without modification, the following Resolution as an Ordinary resolution:

"RESOLVED THAT Mr.J.Venkataraman be and is hereby appointed as a Director of the Company liable to retire by rotation".

By Order of the Board

Place: Chennai Suresh Rao Date: April 2, 2009 Vice Chairman

Notes:

- An Explanatory Statement pursuant to Section 173(2)
 of the Companies Act, 1956, relating to the Special
 Business to be transacted at the Annual General
 Meeting, is annexed.
- 2. A MEMBER OF THE COMPANY, WHO IS ENTITLED TO ATTEND AND VOTE AT THE MEETING, IS ENTITLED TO APPOINT A PROXY TO ATTEND AND VOTE INSTEAD OF HIMSELF AND THE PROXY NEED NOT BE A MEMBER.
- 3. Instrument of Proxies, in order to be effective, must be received at the Company's Registered office not later than 48 (Forty Eight) hours before the time fixed

- for holding the Annual General Meeting. A Form of Proxy is enclosed.
- 4. Members are requested to produce the Attendance Slip, sent along with the Annual Report, duly signed as per the specimen signature recorded with the Company for admission to the Meeting.
- 5. Members, who hold shares in dematerialised form, are requested to bring their Client ID and DP ID Nos. for easier verification of attendance at the Meeting.
- 6. The Register of Members and Share Transfer Books of the Company will remain closed from 26th April, 2009 to 30th April, 2009 (both days inclusive).
- 7. Members holding shares in physical form are requested to intimate changes, if any, in their registered addresses, Bank Mandate and Status, quoting their Folio Numbers, to the Share transfer Agent of the Company M/s Cameo Corporate Services Limited, "Subramanian Building", No.1, Club House Road, Chennai 600 002 immediately.
- 8. The Company has made transport arrangement for the Shareholders to attend the Annual General Meeting. The vehicle will start from the New Bus stand at Puducherry (Near Hotel Mass) at 8.00 a.m. The Shareholders who intend to avail the facility may write to the Company, quoting their Folio Nos / DP ID No. and Client ID No. so as to reach the Company on or before the 26th April, 2009.

EXPLANATORY STATEMENT PURSUANT TO SECTION 173(2) OF THE COMPANIES ACT, 1956. ITEM NO. 5

Mr.J.Venkataraman was co-opted as an Additional Director of the Company with effect from the 1st October, 2008. In accordance with the provisions of Section 260 of the Companies Act, 1956, Mr.J.Venkataraman would vacate his office on the date of the ensuing Annual General Meeting. However, a Notice under Section 257 of the Companies Act, 1956 has been received from a Member signifying his intention to propose the appointment of Mr.J.Venkataraman as a Director of the Company at the Annual General Meeting. Accordingly, the Resolution under Item No.5 of the Notice is submitted for the approval of the Shareholders.

None of the Directors of the Company, except Mr.J.Venkataraman, is concerned or interested in the Resolution.

By Order of the Board

Place: Chennai Suresh Rao Date: April 2, 2009 Vice Chairman



Regd. Office: 'Gnanananda Place' Kalapet, Puducherry - 605 014

ATTENDANCE SLIP

PLEASE COMPLETE THIS ATTENDANCE SLIP AND HAND IT OVER AT THE ENTRANCE OF THE MEETING HALL.

I/We* hereby Record my/our presence at the 26th Annual General Meeting of Chemfab Alkalis Limited on 30th April, 2009 at 9.00 AM at the Registered Office 'Gnanananda Place', Kalapet, Puducherry - 605 014.

Full Name of the Shareholder (in block letters)	Signature
Folio No. / DP, Client ID	
Full Name of the Proxy (in block letters)	Signature

Notes:

- *Delete if not applicable
- Shareholders who come to attend the meeting are requested to bring their copies of the Annual Report and their proof of identity.
- Shareholders having any queries on accounts are requested to send them 10 days in advance of the date of AGM to the Company to enable it to collect the relevant information.



Regd. Office: 'Gnanananda Place' Kalapet, Puducherry - 605 014

PROXY

Folio No. / DP, Client ID	
I/We*	
of	being a Member
Members* of Chemfab Alkalis Limited hereby appoint	nt
of	or failing him/her
of	as my/our* Proxy
Company, to be held at 9.00 AM on 30th April 2009 and a	on my/our* behalf at the Annual General Meeting of the at any adjournment thereof.
Signature	e (s)

Note: The Proxy must be deposited at the Registered Office of the Company 48 hours before the time fixed for holding the meeting. THE PROXY NEED NOT BE A MEMBER OF THE COMPANY.

* Delete if not applicable

Chemfab Alkalis Limited



"Gnanananda Place", Kalapet Puducherry 605014, India

Phone : +91 413 2655111 Fax : +91 413 2655125

E-mail: chemfabalkalis@drraoholdings.com

URL : www.chemfabalkalis.com