

CEL/NSEBSE/IP/22062022

22nd June, 2022

To,

Listing Department	Department of Corporate Services - Listing
National Stock Exchange of India Limited	BSE Limited
Exchange Plaza,	P. J. Towers,
Bandra Kurla Complex,	Dalal Street,
Bandra (East),	Mumbai – 400 001
Mumbai – 400 051	

Re: Scrip Symbol: CENTUM/ Scrip Code: 517544

Dear Sir/ Madam,

Sub: Investor Presentation

This is to inform you that pursuant to Regulation 30 of the SEBI (Listing Obligations and Disclosure Requirements) Regulations, 2015 (the "Listing Regulations"), read with Part A of Schedule III of the Listing Regulations, we hereby enclose the Investor Presentation. Kindly take the same on your records.

Pursuant to Regulation 46(2)(o) of the Listing Regulations, the aforesaid Investor Presentation is also uploaded on the website of the Company i.e. <u>www.centumelectronics.com</u>.

Yours faithfully, For **Centum Electronics Limited**

Induks

Indu H S Company Secretary & Compliance Officer

Encl: as above





Snapshot





Company Overview

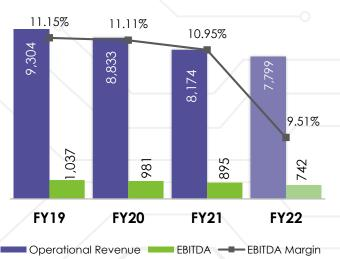


- Founded in 1993, Centum Electronics Limited (Centum) is one of the largest Electronics System Design and Manufacturing (ESDM) companies in India.
- Competencies across product design and manufacturing of complex and critical products and supplying to marquee customers in the most advanced economies as well as in India.
- Offering entire spectrum of design services and manufacturing of systems, subsystems for mission critical products in Defence, Space, Aerospace, Industrial, Transportation and Medical sectors.
- World-class design & manufacturing facilities across North America, Europe and India, with cutting edge infrastructure as well as a global supply chain capable of delivering products with high quality and reliability anywhere in the world.

FY22 Key Business Segments:

- Engineering R&D (ER&D) Services (37%) Involves conceptualizing and designing of Electronic Hardware, Embedded Software, FPGA, Analog, Radio Frequency products, etc.
- Electronic Manufacturing Services (EMS) (26%) Services include manufacturing services solutions focused on a High Complexity products in high technology segment
- **Build-To-Specification (37%)** Services include turnkey solutions to take project from conception to mass production quickly and efficiently.

Operational Income (In Mn) and EBITDA Margins (%)



FY22 Geographical Breakup



Key Milestones





1993 - 2006

Initial Years

- Greenfield expansion for EMS capacity
- Acquisition of Adetel Group to expand service offerings of ER&D Services, establish global footprint across Europe and North America and new customer/market access
- Exit from FCP component business through the sale of 51% stake to JV partner
- Capacity enhancement for space & defence business to support strong order book growth

- Demerger of EMS into Solectron EMS
- Buy back & Merger of EMS following Flextronics' acquisition
 of Solectron
- Centum Rakon JV formed for Frequency Control Products (FCP) for technology and market access to global OEMs
- Exit of domestic telecom components business for C-DOT

- FCP business growth in Telecom due to product performance & global cost leadership
- Defence & Space segment growth due to indigenization thrust and defence offset policy
- Growth in EMS business after investment in international Sales & Marketing

- Incorporated and set up manufacturing facility for Hybrid Microelectronics
- Inaugurated as a pioneer in High-Tech electronic manufacturing in India
- Established a leading position in the Indian telecom components market
- JV with CMAC Industries Canada followed by entry and growth in export markets
- Foray and growth in EMS business following Solectron's acquisition of CMAC Industries

Board of Directors





Apparao V Mallavarapu - Chairman & MD

Apparao (Rao) V Mallavarapu founded Centum Electronics in the year 1993. Under his able leadership Centum has grown to become one of the largest electronics companies in India. He has initiated and successfully managed joint ventures with several multi-national companies. He has been recognized as "Electronics Man of the Year" and "Champion of Innovation" by a premier organization.

Nikhil Mallavarapu - Executive Director



Mr. Nikhil has been associated with Centum since 2012 has served in various leadership positions including overall business unit management and group level Corporate & Strategy Development. Prior to joining Centum, he worked at the multinational semiconductor company-Analog Devices in Boston. Mr. Nikhil holds MSc and BSc Degrees in Electrical and Computer Engineering from Carnegie Mellon University and an MBA from the INSEAD Business School in France.

Manoj Nagrath - Independent Director

Manoj Nagrath is the Managing Partner of the firm S.P. Nagrath & Co. LLP, Chartered Accountants, a highly reputed accounting advisory firm with offices in New Delhi and Bangalore. He has advised several large multinationals on a range of cross-border and domestic transactions. Mr Nagrath became a member of the Institute of Chartered Accountants of India in 1983.

Pranav Kumar N Patel - Independent Director

Mr. Pranav is the founder and CEO of MediTechSafe, USA an innovative healthcare-oriented cybersecurity company. Prior to this, he has held various senior executive roles including leading GE's Healthcare Services business in North America as well as Chief Marketing Officer at GE Aviation. Pranav has also co-authored 6 patents in the fields of Microwave integrated circuits, multi-chip module, packaging and energy storage systems



Rajiv C Mody - Independent Director

Mr. Rajiv C Mody is the Founder, Chairman, Managing Director & CEO, of Sasken Technologies Ltd. (Sasken). Under his leadership, Sasken has grown into a global powerhouse in Product Engineering and Digital Transformation services. Prior to founding Sasken, he worked with corporations like AMD, Seattle Tech Inc., and VLSI Technology Inc. Mr Mody has served as an Executive Council Member of NASSCOM (2001-2008) and is part of the Harvard Business School South Asia Advisory Board.

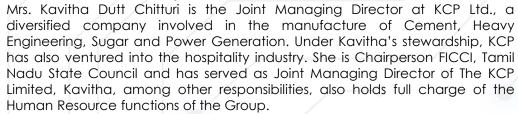
Dr. Swarnalatha Mallavarapu - Non-Executive Director

Dr. Swarnalatha Mallavarapu (Latha) is the Managing Director of Centum Industries Private Limited. Dr. Latha holds a Ph. D. in Physics and has worked at premier research institutes including the US Air Force Weapons Labs in Albuquerque, the Indian Institute of Science in Bangalore and the R&D division of Bharat Electronics Limited. Her research in thin films and devices for applications have been well recognized. Dr. Latha was a government nominated member of the Syndicate of Bangalore University and also served a Chairperson for FICCI Ladies Organization, Karnataka Chapter.

P. Thiruvengadam - Independent Director

Mr. Thiruvengadam was a National Director at Deloitte Touche Tohmatsu India Pvt. Ltd (DTTIPL) providing leadership to the HR transformation practice. He has over 40 years of global experience in management consulting with expertise in HR Strategy & Talent Management, Business Process Improvement and Strategic Planning among other advisory services. He is a Cost Accountant from The Institute of Cost Accountants of India and a graduate from the Indian Institute of Technology, Madras.

Kavitha Dutt Chitturi - Independent Director



Key Management Personnel





K S Desikan - Chief Financial Officer

K S Desikan has been serving as CFO at Centum since 2001 and has been instrumental in the development of the strategy and growth of the company. He has an overall experience of 34 years. Prior to joining Centum, he served leading organizations like Tube Investments of India and BPL Ltd in various capacities. He is a commerce graduate, Chartered Accountant and Cost Accountant.



Eric Rouchouze - CEO - Centum Adetel

Graduated from a Business School in 1995, he spent most of his career in engineering services & technology consulting companies. Eric joined the ASSYSTEM group in 1997, where he worked for several years as a business manager for customers in the nuclear sector. He has been working in AKKA for 19 years as COO France and was a member of the group's Executive Committee. With his 25 years of experience, Eric will be leading the CENTUM ADETEL strategy and he will be in charge of accelerating the growth of our Group both in France and abroad.



Francois Sebes - Executive Vice President - Strategic Initiatives

Francois Sebes founded Adetel Group in 1990 as a provider of Engineering Services specialized in electronics products and systems in high technology sectors. Under his leadership, the company has grown into a highly reputed company with 600 employees in France, Canada and Belgium and India. He facilitated the acquisition of Adetel by Centum Electronics to benefit from the advantage of greater international presence and strong manufacturing capability. Prior to this, he worked at THALES Avionics and CISI Group.



Vinod Chippalkatti - President - SEBU

Vinod Chippalkatti is responsible for the Build to Spec business in Centum delivering mission-critical products for Satellites, Launch Vehicles, Radars, Missiles among others. He completed his Bachelor's and Master's degree. He has been with Centum for 20 years in different leadership positions including heading the design and engineering function. Prior to joining Centum 20 years ago, he spent 10 years at the Indian Space Research Organization working on India's first series of communication satellites.

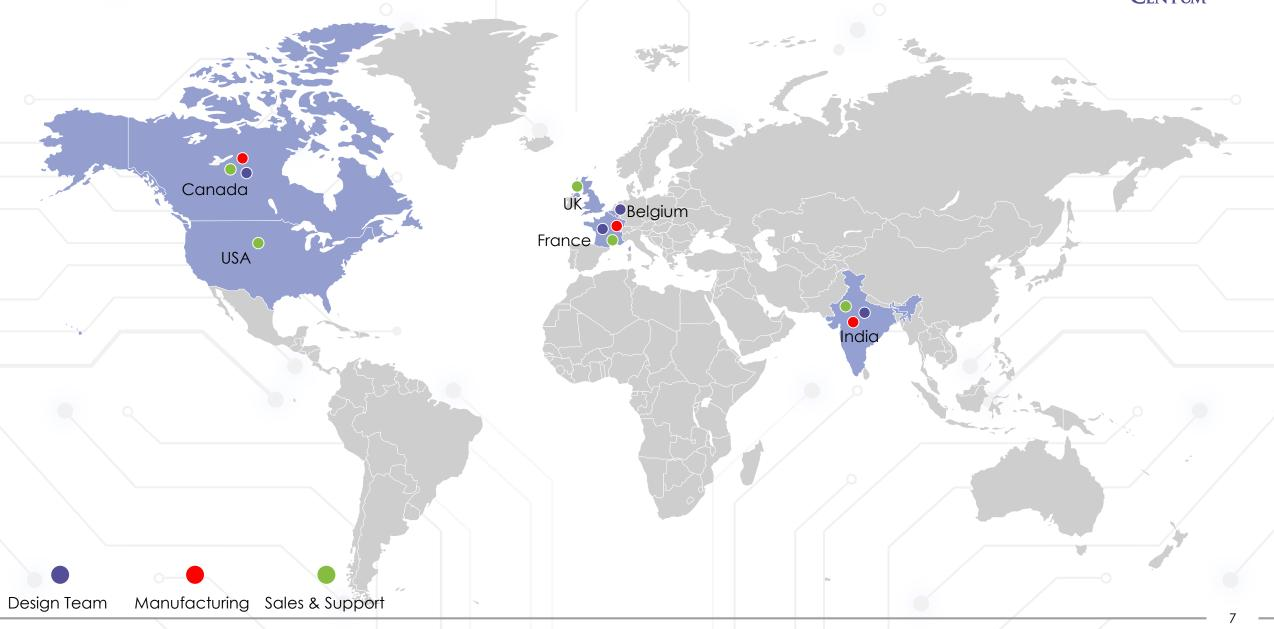
Suresh lyer - Chief Growth Officer



Suresh is a Techno-Commercial leader who comes with 25+ years of experience in Global Sales, Supply Chain Consulting and Digital Transformation. Most recently, he was President & CEO of Corbus, a Supply Chain Consulting firm and prior to that was Vice-President and Global Practice Leader for Supply Chain & Procurement Services with Genpact operating out of Cincinnati, Ohio. He has worked extensively with clients helping them with Business Transformation, Lean Digital Manufacturing and Operations Improvement Programs.

Geographical Presence





Manufacturing Facilities





Canada



Design Department - France



Micro Electronics Manufacturing - Bangalore



New Facility in Bangalore Aerospace Park




EMS Manufacturing - Bangalore



Testing Lab - Bangalore

Awards & Recognition in Last Few Years





Certifications





*Additional customer-specific certifications required to be qualified as a supplier

Centum's Value Proposition



- Global Footprint close to the customers
- Uniquely positioned as a one-stop-shop solution provider with end to end capabilities.
- Flexible engagement models tailored to project-specific needs

- Competitive Engineering R&D by balancing onshore/offshore mix
- Competitive Manufacturing by leveraging Indian cost base and supply chain strengths
- Focus on "Design To Cost", & "Total cost of ownership"

- Integrated Fast New Program Management can reduce time to market, support costs
- Early implementation of sourcing and industrialization strategy improves quality in ramp-up

- Strong Domain Expertise to conceptualize & realize High-Reliability Electronics
- Quicker time to market through Centum industrialization/NPI framework
- Ability to manage product lifecycle challenges

CONVENIENCE & FLEXIBILITY







Future Growth Strategy

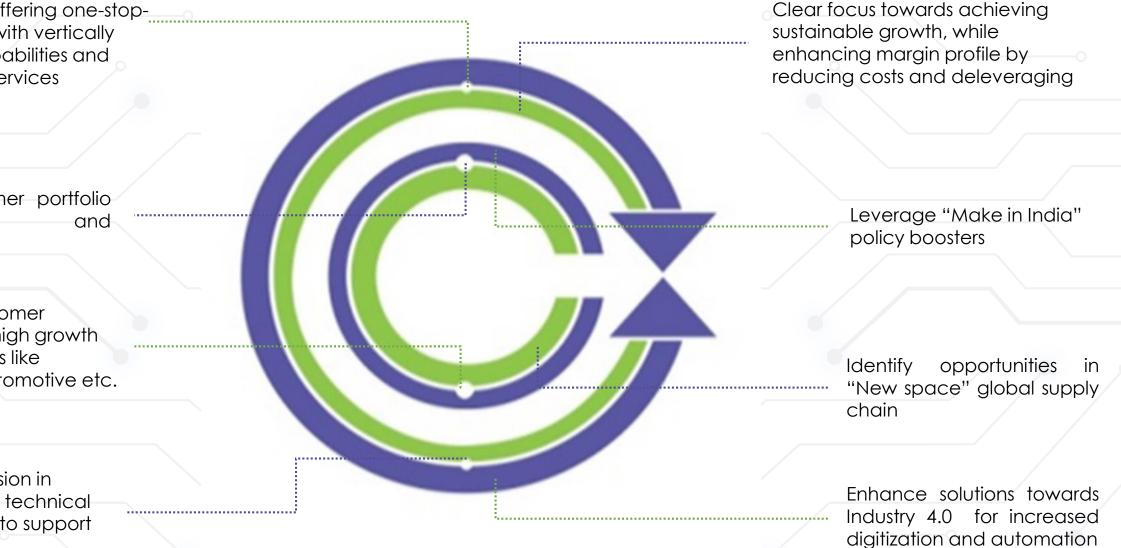


Deeper entrenchment of customers by offering one-stopshop solutions with vertically integrated capabilities and value-added services

Expand customer portfolio domestically and internationally

Enhancing customer penetration in high growth industry verticals like Healthcare, Automotive etc.

Prudent expansion in infrastructure & technical competencies to support growth

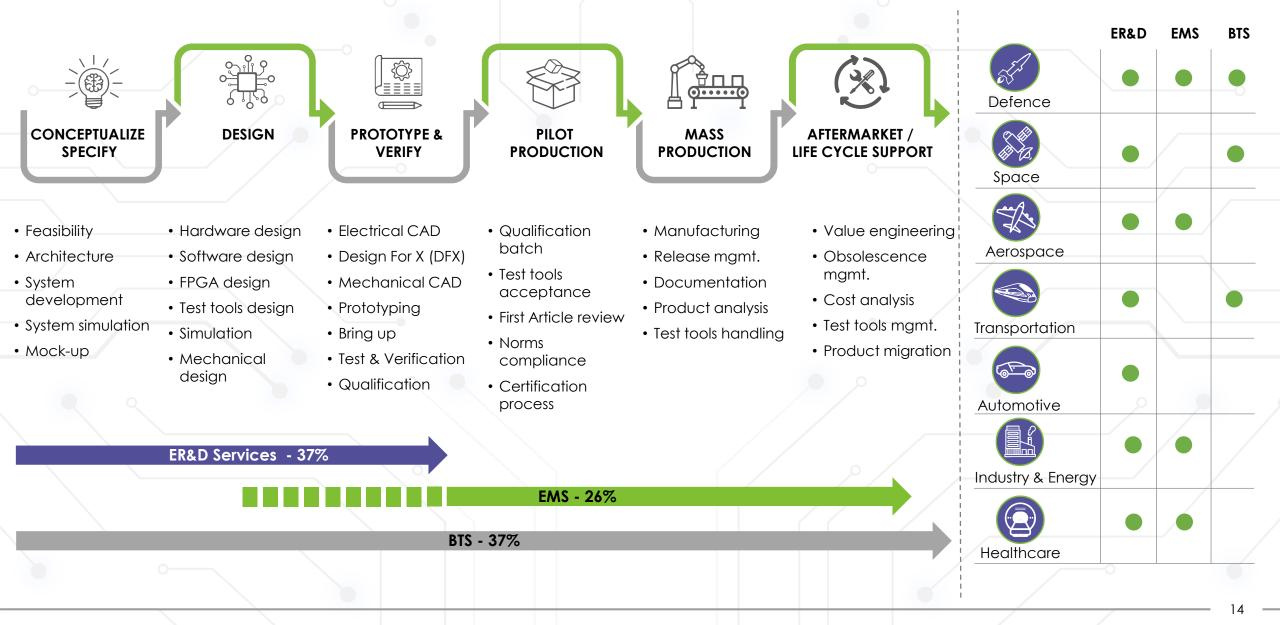




BUSINESS OVERVIEW

Business Segments and Sectors Served

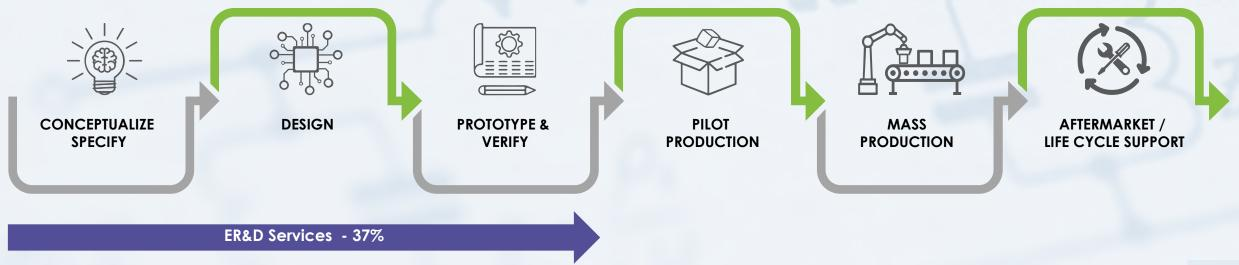




Engineering R&D Services (ER&D)



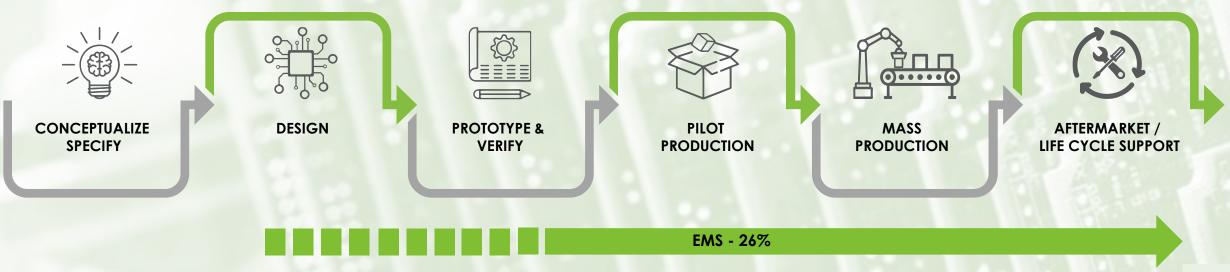
- Engineering Services involve conceptualizing, designing and certifying of Electronic Hardware, Embedded Software, FPGA, Analog, Radio Frequency products, Power Electronics, etc.
- Centum Group has a global design strength of over 650 design engineers and for the last 25 years, the company has been helping customers turn their ideas into products.
- Centum's engineers work together in multidisciplinary teams to realize customized products for mission-critical applications in high technology segments.
- The company's design centers are located in Europe, North America and India, which enable the company to work closely with international
 customers while bringing together the best talent from around the world to work on complex problems and provide a competitive solution by
 managing the optimal onshore/offshore mix for the projects.
- Centum also provides flexible engagement models depending on the specific project requirements. Customers can choose between Consulting Engagements and Fixed Price Contracts.



Electronic Manufacturing Services (EMS)



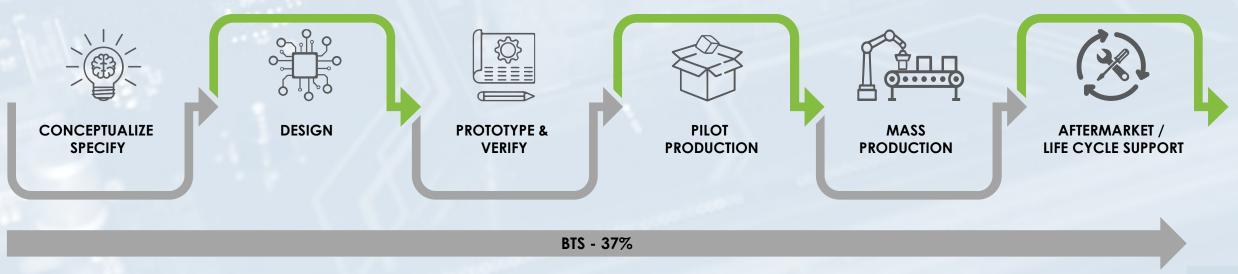
- The company's EMS Services include manufacturing solutions focused on a High reliability, High Complexity products in the high technology segment
- Centum offers a wide range of manufacturing solutions from Printed Circuit Board assemblies to Complex box builds, Line Replaceable Units (LRU) and full system integration.
- The company helps its customers realize challenging products by having customer-focused teams that leverage their streamlined processes and systems and adapt them to the specific requirements of the customer and product where necessary.
- By providing scalable manufacturing solutions and a flexible, proactive approach to managing the supply chain and lifecycle related challenges, Centum helps customers achieve their goals of lower Total Cost of Ownership and reduced time-to-market among others.



Build to Specification (BTS)



- The Built to Specification services include taking a project from conceptualization to mass production quickly and efficiently. Centum's unique positioning with a full range of integrated capabilities makes it the ideal product realization partner.
- Customers choose turn-key build to spec offering due to the convenience of a Single Point of contact for Design/Engineering, Industrialization
 and Manufacturing which reduces the need for multiple interfaces at each stage of the project and also fastens the products time-to-market
 and facilitating a Design-To-Cost approach and reducing the Total Cost of Ownership. This engagement model involves higher IP and value
 creation opportunities for both the customer and for Centum.
- The company is also able to better the product Lifecycle management by proactively and effectively managing issues such as obsolescence, performance upgrades, market-specific localization and cost reduction.



Aerospace, Space & Defence



AEROSPACE

- The Aerospace industry has several ongoing technological initiatives to make aircrafts more fuel-efficient, environmentally friendly and safer, which involves incorporating more electronics on board, making avionics platforms more configurable, and of course factoring in environmental issues and reducing human error to improve safety.
- Alongside products for command & control, power electronics and energy storage applications, Centum is also developing activities in ground and flight testing -- using its own test benches and simulators.
- Centum plays a key role in the global aerospace supply chain delivering critical electronics for cockpit computers, Air Traffic Management and also works closely with OEMs to design next-generation flight controls, Power solutions among various other technologies.

SPACE

- Space technology is progressing at a rapid pace driven by commercial applications such as satellite broadcasting, communication, Earth observation, geo-location, and global navigation equipment and services.
- Centum has established a credible track record since 2002 in this segment delivering complex products that address applications in launch vehicles, satellite payloads, satellite bus systems as well as ground equipment.
- The company is also a leading electronics industry partner and one of the largest private contractors for ISRO, involved in its
 various stages of design, development, qualification and production of electronic modules, subsystems and systems for
 multiple applications in satellites and launch vehicles. Keeping in mind the growing number of missions of ISRO.
- Centum has made significant investments to ensure that they can deliver products with the right quality, technology and in required quantities to be a trusted partner. It has delivered mission-critical electronics on almost all satellite programs of ISRO including the ambitious Chandrayaan and Mangalyaan projects, and also delivered 300 to 500 components for almost every Indian space mission.

DEFENCE

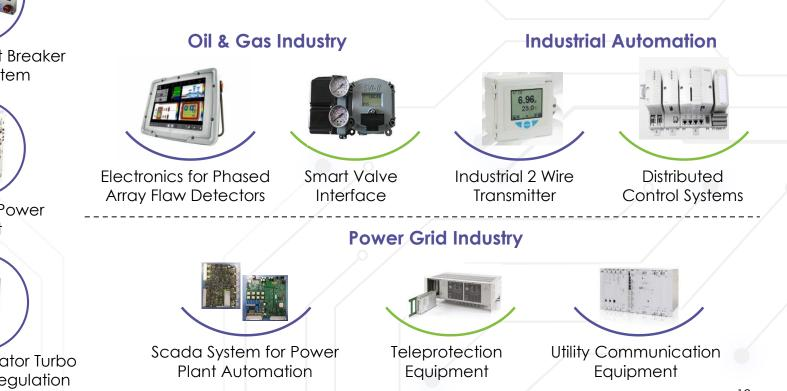
- Centum started its defence business in 2010 and it is today the largest industry vertical for the company. Over the years the company has been successful in developing and manufacturing critical systems for major Defense programs that span across the land, air and naval systems with applications in Missiles, Electronic Warfare, Radar, Military Communications, and fire control amongst many.
- For the past two decades, Centum has also been engaged in the development and manufacture of modules, subsystems for missiles, radars and military electronic warfare communication applications for DRDO laboratories, Ordnance Factories and other domestic defence PSUs, and over the past decade, Centum has become one of the select few Indian partners to international defence OEMs as well.

Industrial & Energy





- The digital transformation in utilities, infrastructure and manufacturing among other industrial segments is driving new products that are smart, collaborative and result in efficiencies for end-users.
- Centum enables its customer to realize such products for applications in automation, control and measurement, energy among others.
- Centum's expertise in energy conversion and storage technology has helped customers develop customized Microgrid solutions as well as new solutions for railway infrastructure projects.

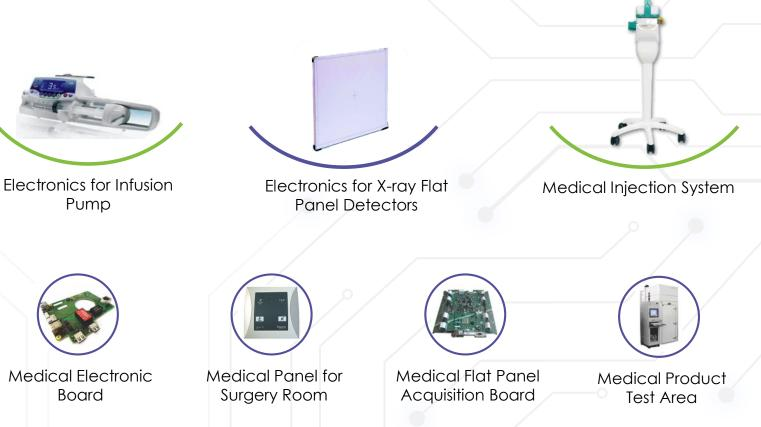


Healthcare





- The field of healthcare is rapidly adopting new technologies to augment the quality of treatment and create efficiencies for healthcare providers.
- Centum has engineered a variety of medical devices and equipment for the Healthcare industry that include digital radiography systems, automated pumps for drug injection, ultrasound equipment, patient monitoring devices, customized room controls for operation theaters among others.



Transportation & Automotive





TRANSPORTATION

- Centum is at the forefront of the Transportation sector working very closely with the leading global OEMs and rail operators on developing the next-generation technologies for rolling stock and signaling applications.
- Centum has developed proprietary technologies in two key product lines listed below, where our products have been deployed on board trains in North America, Europe, Asia and Australia for Signaling equipment and Passenger Information Systems

In addition, Centum provides specialist engineering services and manufacturing services to help clients to meet operational, commercial and regulatory requirements.

AUTOMOTIVE

- The automotive industry is going through a dynamic transformation with new players entering the market introducing disruptive technologies incorporating electronics for applications such as autonomous driving, powertrain architecture, connectivity among others.
- Being a specialist in electronics design and manufacturing services Centum supports customers navigate this transformation by turning big ideas into reliable and performing solutions
- Centum's strong knowledge and experience of developing products to the required safety standards as well as past references in developing similar products for the aerospace and rail transport domains has positioned us well to support our customers as they develop new products and technologies to stay ahead.

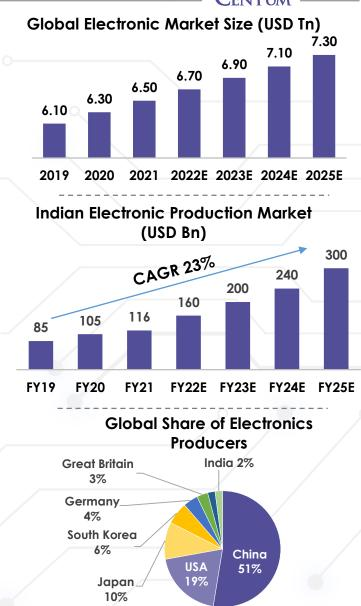


INDUSTRY OVERVIEW

ESDM Industry



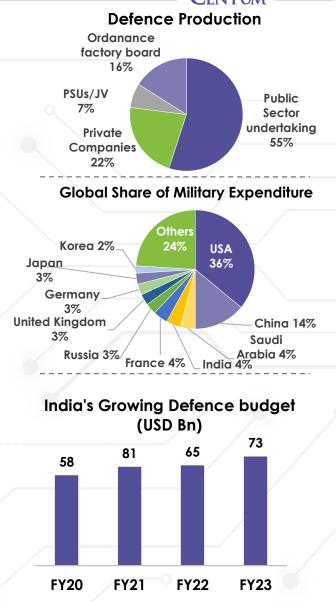
- The Electronics System design & manufacturing (ESDM) sector in India is predicted to reach to US\$ 220 billion by 2025, expanding at a 16.1% CAGR between 2019 and 2025.
- In a span of two years, India's export of electronic goods has grown 85% to reach USD 11.8 Bn in FY20, increasing its share in the global electronics market to 3.3%
- Indian Electronics System Design & Manufacturing (ESDM) market is valued at USD 105 Bn in FY20 and is expected to grow steadily and reach USD 220 Bn by 2025. The Electronics System Market is expected to grow 2x from USD 81 Bn in 2020 to reach USD 160 Bn by 2025. The Electronics Design Market is expected to grow from USD 24 Bn in 2020 to reach USD 60 Bn by 2025.
- With a strong network of science & technology institutions and trained manpower, India has the third largest-scientific and technical manpower in the world. This makes the country a strong base for future innovations and for the availability of a skilled workforce.
- Government of India's continued focus on Self-Reliance with specific policies to promote manufacturing in India. The Reduction of corporate taxes, announcement of schemes to incentivize manufacturing and capital investment in India combined with a large, growing domestic market and globally competitive wage rates present a very good case for Indian manufacturing.
- The US-China Trade war which triggered many US companies to revisit their supply chains in light of the tariffs levied on the import of electronic items from China.
- The Covid-19 pandemic which has accelerated industries world over to de-risk their manufacturing and supply chain footprint and to ensure business continuity plans are put in place. This is has resulted in many companies moving to a "China plus One" strategy with India being a strong contender for several companies.



Space, Defence, Transportation & Other Industries



- **Defence:** The Indian government has set the defence production target at US\$ 25.00 billion by 2025. The government is taking several initiatives to encourage domestic manufacturing and reduce its external dependence for defence procurement. In January 2021, Defence Research and Development Organisation (DRDO) announced that it will support at least 30 start-ups every year to develop innovative products for Indian defence forces. The government announced measures under the 'Make in India' initiative, including raising foreign direct investment (FDI) limit from 49% to 74% via the automatic route; this resulted in significant FDI inflows in the defence and aerospace sector.
- **Space:** The number of satellites and launches has steadily increased over the past 5 years for applications ranging from communications, defence, earth observation and other scientific missions. The demand for more satellites remains strong as transponder capacities need to be augmented to support increasing data/broadband and DTH requirement. ISRO's Human Space flight program, other scientific and earth observation missions as well as MoDs objective to strengthen India's space warfare capabilities, provide further impetus to the sector over the medium term.
- **Transportation:** The Transportation sector is projected to remain relatively stable despite lower ridership in the short term. Governments are expected to continue major infrastructure projects across geographies to support longer-term objectives of managing mobility more efficiently in cities and towns. Smart and Green mobility technologies will remain a focus in the years to come.
- Industrial: The Industrial Sector address a wide range of application including Oil & Gas, Industrial Automation for process industries, Electrification, Utilities etc. The sharp decline in oil price combined with the temporary reduction in capex budgets for many industrial companies is expected to have a short-term adverse impact in this segment. On the other hand, electrification and power grid infrastructure projects are expected to remain relatively stable.
- **Medical:** The Medical devices industry is a growing segment and has attracted all the more attention in the wake of the Covid-19 pandemic. There is also expected to be more investment and demand for remote monitoring and devices that enable telemedicine and predictive diagnostics. Regulation and a growing share of healthcare spending in emerging economies are also key focus themes in this segment in the near to medium term.

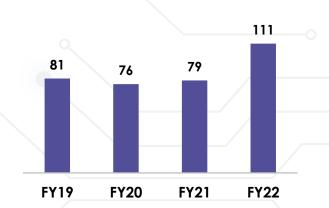


Engineering R&D Service Industry



- Global engineering R&D services outsourcing market is anticipated to reach more than USD 650 billion by 2025 according to a new report published by The marker research report. The major factors which are driving this market are the access to low-cost highly skilled resources which can work towards complex tasks of not only designing and testing but also on validation, simulation and execution.
- Global Engineering R&D (ER&D) space and estimated that the Global ER&D spend by organizations worldwide stands at USD 1.4 Trillion in 2019, and is expected to grow at a CAGR of 7% to cross USD 2.2 Trillion by 2025.
- India will account for 41% of the global digital engineering services market by 2025, according to a report by consulting firm Zinnov. As of now, India accounts for \$10.6 billion of the digital engineering market share which is expected to increase four-fold in five years.
- The engineering goods export of India had a share of 27% out of the total exports during April-December 2021 from the country. During 2021-22, the total engineering goods exports of India were valued at US\$ 111 billion; a 52% increase from the previous year.
- The Indian ER&D sector already employs about 7,00,000 people in the country, which could rise to one million by 2025, if the conditions for growth become more favorable
- India's engineering R&D market will increase from US\$ 28 billion in FY18 to US\$ 42 billion by FY22F. India needs Rs 235 trillion (US\$ 3.36 trillion) of investment in infrastructure in the next decade. The export of engineering goods is expected to reach US\$ 200 billion by 2030.







FINANCIAL OVERVIEW

Standalone Income Statement



Particulars (INR Mn	FY19	FY20	FY21	FY22
Operational Income	4,987	4,824	4,245	3,480
Total Expenses	4,290	4,111	3,621	3,055
EBITDA	697	713	624	425
EBITDA Margins (%)	13.98%	14.78%	14.70%	12.21%
Other Income	38	43	39	58
Depreciation	121	132	158	165
Finance Cost	268	277	174	146
Exceptional Items	329	-	-	(18)
PBT	675	347	331	9 154
Тах	95	97	91	36
РАТ	580	250	240	118
PAT Margins (%)	11.63%	5.18%	5.65%	3.39%
Diluted EPS (INR)	45.00	19.42	18.60	9.12

Standalone Balance Sheet



Particulars (INR Mn)	FY20	FY21	FY22	Particulars (INR Mn)	FY20	FY21	FY22
ASSETS				EQUITY AND LIABILITIES			
Non-Current Assets	2,118	2,110	2,120	Equity	2,363	2,547	2,645
(a) Property, Plant & Equipment	1,116	1,075	1,033	(a) Share Capital	129	129	129
(b) Capital Work in progress	14	23	-	(b) Other Equity	2,234	2,418	2,516
(c) Goodwill on Consolidation	36	36	36	Non Current Liabilities	285	216	85
(d) Other Intangible Assets	54	55	42	(a) Financial Liabilities			
(e) Right of use asset	21	37	29	(i)Borrowings	197	114	
(f) Intangible assets under development	-	_	-	(ii)Other Financial Liabilities	2	_ /	
(g) Financial Assets				(iii) Lease Liabilities	24	13	2
(i) Investments	489	637	628	(b) Government Grants	17	34	27
(ii) Other financial assets	290	182	269	(c) Net non-current employee	45		
(h) Deferred tax assets (net)	28	18	25	defined benefit liabilities	45	55	56
(i) Non-current tax assets (net)	34	34	49	Current Liabilities	3,714	2,580	2,730
(j) Other non-current assets	26	13	9	(a) Financial Liabilities			
				(i) Borrowings	1,494	1,283	980
Current Assets	4,244	3,233	3,340	(ii)Trade Payables	1,136	592	726
(a)Inventories	2,204	1,746	1,987	(iii)Other Financial Liabilities	271	93	84
(b) Financial Assets				(iv) Lease Liabilities	6	20	12
(i)Investments	-		-	(b) Government Grants	4	8	E
(ii)Trade Receivables	1,700	996	891	(c) Other current Liabilities	686	469	859
(iii)Cash and Cash Equivalents	55	105	149	(d) Net current employee defined			
(iv)Bank balances other than above	97	187	94	benefit liabilities	6	0	C
(v) Others current financial assets	57	55	58	(e) Provisions	35	33	25
(c) Other Current Assets	131	144	161	(f) Liabilities for current tax (net)	77	76	30
TOTAL ASSETS	6,362	5,343	5,460	TOTAL EQUITY AND LIABILITIES	6,362	5,343	5,460

Consolidated Income Statement



Particulars (INR Mn)	FY19	FY20	FY21	FY22
Operational Revenue	9,304	8,833	8,174	7,799
Total Expenses	8,267	7,852	7,279	7,057
EBITDA	1,037	981	895	742
EBITDA Margins (%)	11.15%	11.11%	10.95%	9.51%
Other Income	71	153	58	77
Depreciation	278	414	453	431
Finance Cost	349	368	295	263
Share of profit / (losses) of associates and JV from continuing operation	(13)	(5)	(11)	(46)
Exceptional Item	-	(105)	-	(604)
PBT	468	242	194	(522)
Тах	(3)	74	74	13
PAT from continuing operations	471	168	120	(535)
PAT Margins (%)	5.06%	1.90%	1.47%	
Diluted EPS from continuing operations (INR)	30.51	15.74	13.30	(24.04)

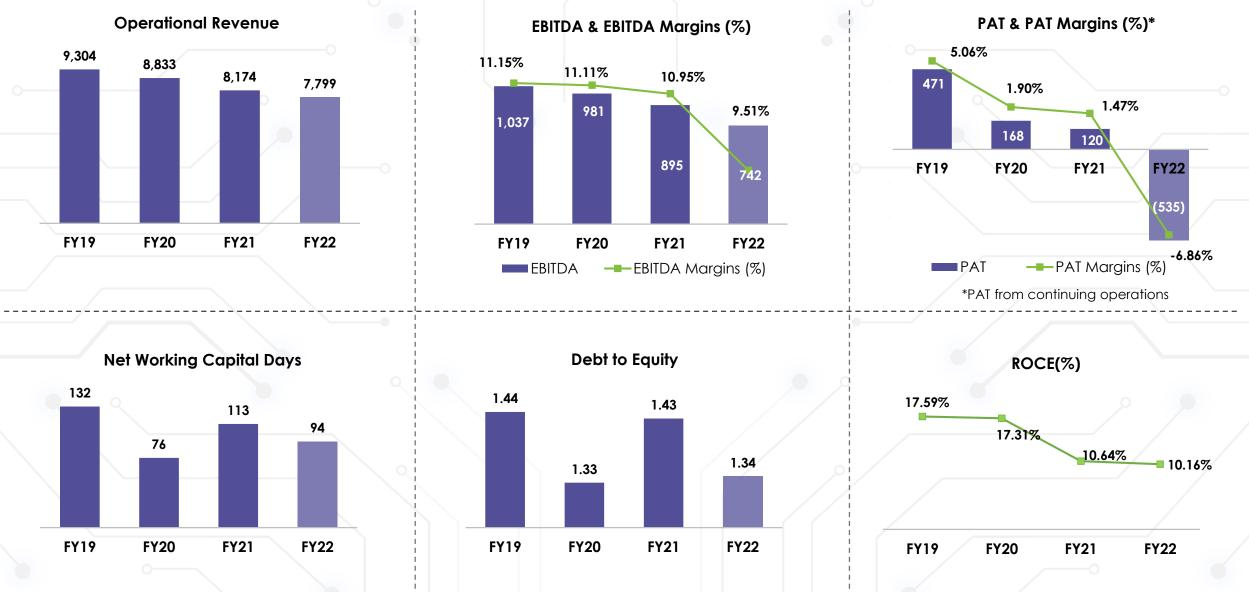
Consolidated Balance Sheet

Particulars (INR Mn)	FY20	FY21	FY22
ASSETS			
(1) Non-current assets	3,759	3,611	3,261
(a) Property, Plant and Equipment	1,253	1,184	1,120
(b) Capital work-in-progress	14	21	-
(c) Goodwill on consolidation	376	376	376
(d) Other Intangible assets	479	409	416
(e) Right of use asset	456	556	481
(f) Intangible assets under development	101	171	120
(g) Financial assets			
(i) Investment in joint ventures and associates	387	465	59
(ii) Other Investments	14	23	14
(iii) Other non current financial assets	588	336	552
(h) Deferred tax assets (net)	30	22	32
(i) Non-current tax assets (net)	-34	34	49
(j) Other non-current assets	27	14	42
(2) Current assets	7,013	6,194	5,969
(a) Inventories	2,358	1,942	2,248
(b) Financial assets			
(i) Trade receivables	2,489	2,161	1,993
(ii) Cash and cash equivalents	136	412	480
(iii) Bank balances other than cash and cash equivalents	97	187	94
(iv) Other current financial assets	1,609	1,106	828
(c) Other current assets	323	386	326
(3) Assets classified as held for disposal	-	-	-
Total assets (1+2+3)	10,772	9,805	9,230

			CENTUM -
Particulars (INR Mn)	FY20	FY21	FY22
EQUITY AND LIABILITIES			
(1) Equity	2,300	2,401	1,985
(a) Equity share capital	129	129	129
(b) Other equity	1,923	2,102	1,911
Equity attributable to equity holders of the parent (a+b)	2,052	2,231	2,040
(c) Non-controlling interests	248	170	(55)
(2) Non-current liabilities	1,281	1,702	1,375
(a) Financial liabilities			
(i) Borrowings	697	1,089	816
(ii) Other non-current financial liabilities	2	-	/
(iii) Lease Liabilities	374	419	355
(b) Deferred tax liabilities (net)	92	71	49
(c) Net non-current employee defined benefit liabilities	46	57	58
(d) Provisions	54	32	70
(e) Government Grants	16	34	27
(3) Current liabilities	7,191	5,702	5,870
(a) Financial liabilities			
(i)Borrowings	2,025	2,095	1,910
(ii) Trade payables	1,780	1,086	0 1,141
(iii) Other current financial liabilities	1,666	733	598
(iv) Lease Liabilities	103	140	120
(b) Other current liabilities	1,471	1,323	1,779
(c) Government Grants	4	8	8
(d) Net employee defined benefit liabilities	6	7	7
(e) Provisions	58	228	275
(f) Liabilities for current tax (net)	78	82	32
(4) Liabilities directly associated with assets classified as held for disposal	-		-
Total equity and liabilities (1+2+3+4)	10,772	9,805	9,230

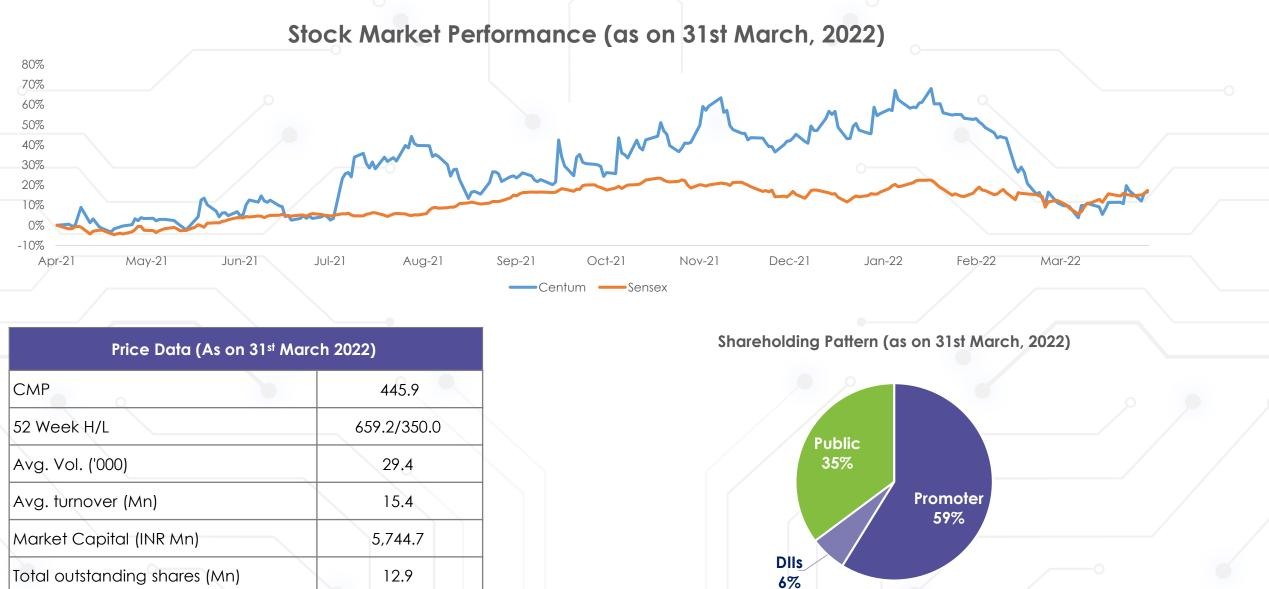
Consolidated Financial Highlights





Capital Market Data





Disclaimer



Centum Electronics Limited

No representation or warranty, express or implied, is made as to, and no reliance should be placed on, the fairness, accuracy, completeness or correctness of the information or opinions contained in this presentation. Such information and opinions are in all events not current after the date of this presentation. Certain statements made in this presentation may not be based on historical information or facts and may be "forward looking statements" based on the currently held beliefs and assumptions of the management of Centum Electronics Limited ("Company" or "Centum"), which are expressed in good faith and in their opinion reasonable, including those relating to the Company's general business plans and strategy, its future financial condition and growth prospects and future developments in its industry and its competitive and regulatory environment.

Forward-looking statements involve known and unknown risks, uncertainties and other factors, which may cause the actual results, financial condition, performance or achievements of the Company or industry results to differ materially from the results, financial condition, performance or achievements expressed or implied by such forward-looking statements, including future changes or developments in the Company's business, its competitive environment and political, economic, legal and social conditions. Further, past performance is not necessarily indicative of future results. Given these risks, uncertainties and other factors, viewers of this presentation are cautioned not to place undue reliance on these forward-looking statements. The Company disclaims any obligation to update these forward-looking statements to reflect future events or developments.

This presentation is for general information purposes only, without regard to any specific objectives, financial situations or informational needs of any particular person. This presentation does not constitute an offer or invitation to purchase or subscribe for any securities in any jurisdiction, including the United States. No part of it should form the basis of or be relied upon in connection with any investment decision or any contract or commitment to purchase or subscribe for any securities. None of our securities may be offered or sold in the United States, without registration under the U.S. Securities Act of 1933, as amended, or pursuant to an exemption from registration there from.

This presentation is confidential and may not be copied or disseminated, in whole or in part, and in any manner.

Valorem Advisors Disclaimer:

Valorem Advisors is an Independent Investor Relations Management Service company. This Presentation has been prepared by Valorem Advisors based on information and data which the Company considers reliable, but Valorem Advisors and the Company makes no representation or warranty, express or implied, whatsoever, and no reliance shall be placed on, the truth, accuracy, completeness, fairness and reasonableness of the contents of this Presentation. This Presentation may not be all inclusive and may not contain all of the information that you may consider material. Any liability in respect of the contents of, or any omission from, this Presentation is expressly excluded. Valorem Advisors also hereby certifies that the directors or employees of Valorem Advisors do not own any stock in personal or company capacity of the Company under review.

For further information please contact our Investor Relations Representative:



Mr. Anuj Sonpal Valorem Advisors Tel: +91-22-4903-9500 Email: <u>centum@valoremadvisors.com</u> Investor Kit Link: <u>http://valoremadvisors.com/centum/</u>