



January 28, 2023

To,

Manager, National Stock Exchange of India Limited Exchange Plaza, Plot No. C/1, G Block, BandraKurla Complex- Bandra (E), Mumbai-400051	Listing Department, BSE Limited PhirozeJeejeebhoy Towers, Rotunda Building, Dalal Street, Fort Mumbai- 400001
NSE Symbol: HITECH	Scrip Code: 543411

Subject: Result Update Presentation

Dear Sir/ Madam,

In reference to the above captioned subject, please find enclosed herewith Result update presentation with respect to the Un-Audited Standalone and Consolidated Financial Results for the Quarter and Nine Months ended December 31, 2022.

Kindly take the above information on record and oblige.

Thanks and Regards For **Hi-Tech Pipes Limited**

ARUN KUMAR ARUN KUMAR Date: 2023.01.28 15:16:35 +05'30' Arun Kumar Company Secretary

Encl: As above

MS PIPES & HOLLOW SECTION | GC & COLOR COATED SHEETS | GI & GP PIPES | CR COILS & STRIPS

Hi-Tech Pipes Limited CIN : L27202DL1985PLC019750

Regd. Office: 505, Pearls Omaxe Tower, Netaji Subhash Place, Pitampura, New Delhi- 110034

👎 🞯 🌄 in /hitechpipesofficial





Safe Harbour

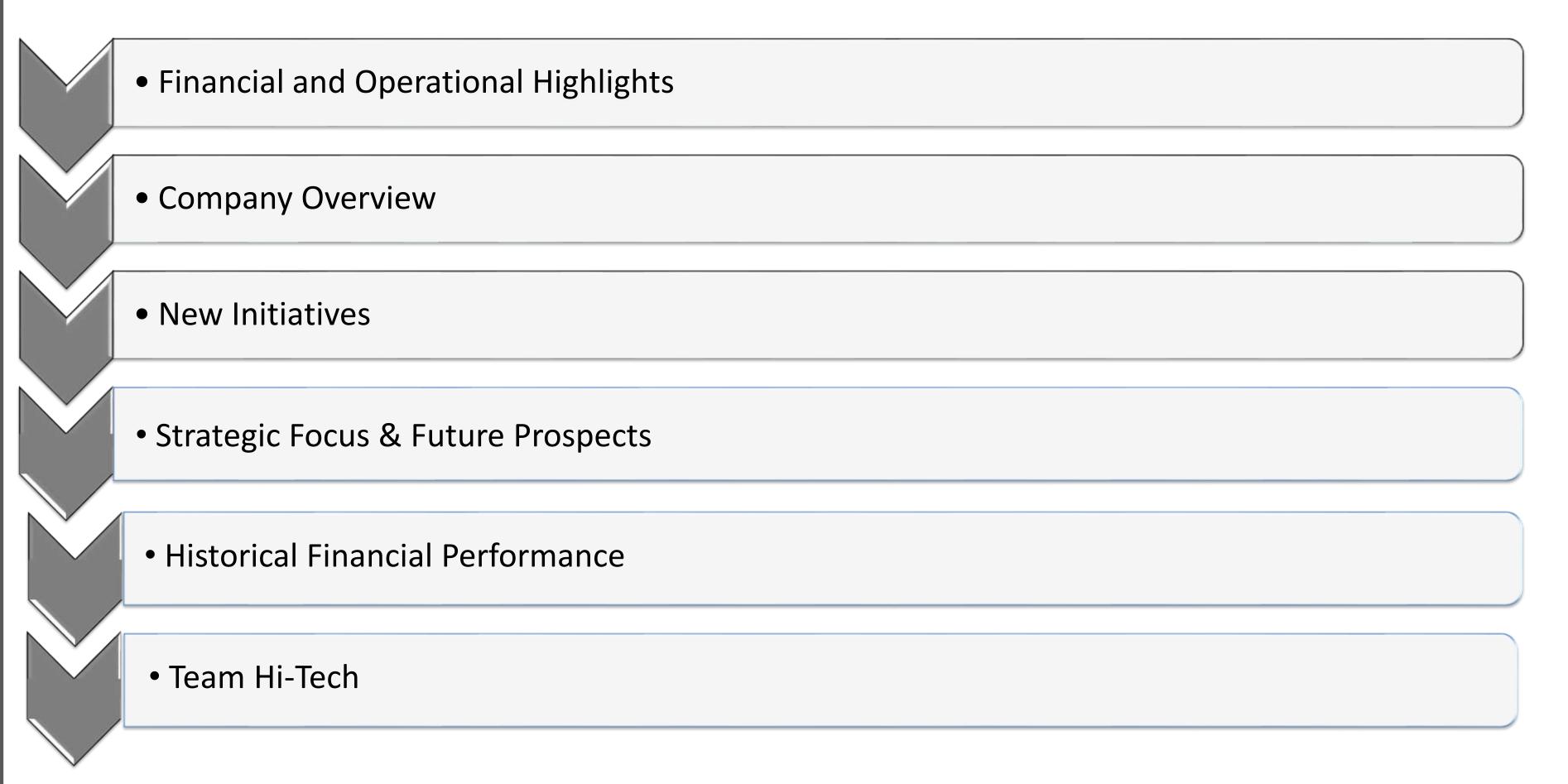
This presentation and the accompanying slides (the "Presentation"), which have been prepared by **Hi-Tech Pipes Ltd. (the** "**Company**"), have been prepared solely for information purposes and do not constitute any offer, recommendation or invitation to purchase or subscribe for any securities, and shall not form the basis or be relied on in connection with any contract or binding commitment whatsoever.

This Presentation has been prepared by the Company based on information and data which the Company considers reliable. This Presentation may not be all inclusive and may not contain all of the information that you may consider material. Any liability in respect of the contents of, or any omission from, this Presentation is expressly excluded.

This presentation contains certain forward-looking statements concerning the Company's future business prospects and business profitability, which are subject to a number of risks and uncertainties and the actual results could materially differ from those in such forward-looking statements. The risks and uncertainties relating to these statements include, but are not limited to, risks and uncertainties regarding fluctuations in earnings, our ability to manage growth, competition (both domestic and international), economic growth in India and abroad, ability to attract and retain highly skilled professionals, time and cost over runs on contracts, our ability to manage our international operations, government policies and actions regulations, interest and other fiscal costs generally prevailing in the economy. The Company does not undertake to make any announcement in case any of these forward-looking statements become materially incorrect in future or update any forward-looking statements made from time to time by or on behalf of the Company.

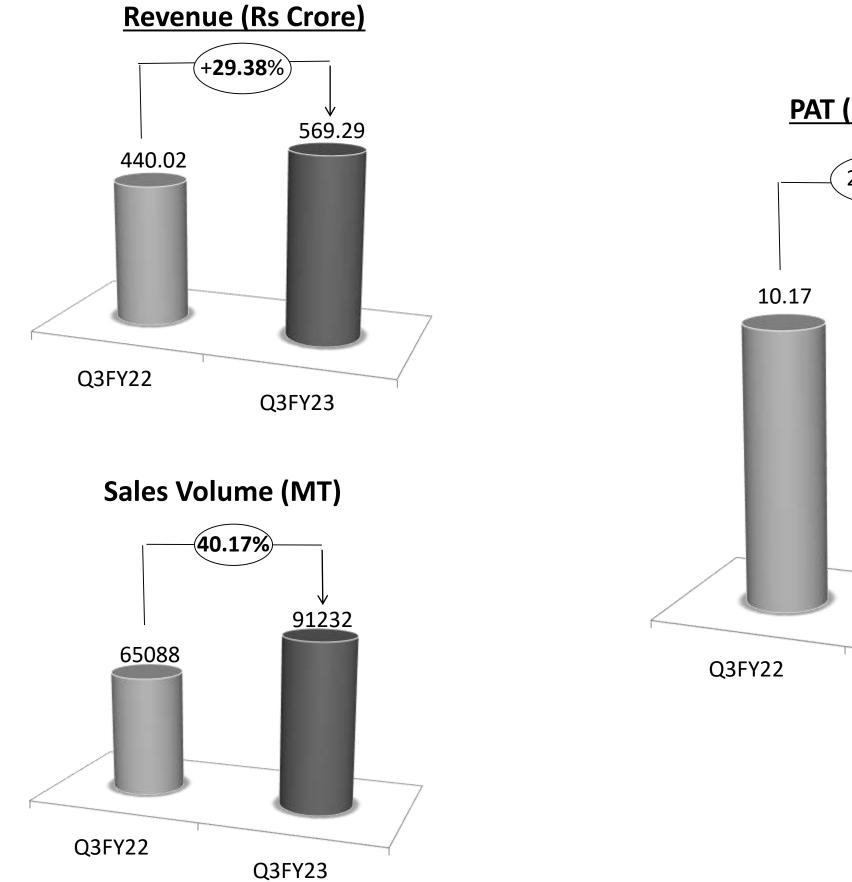


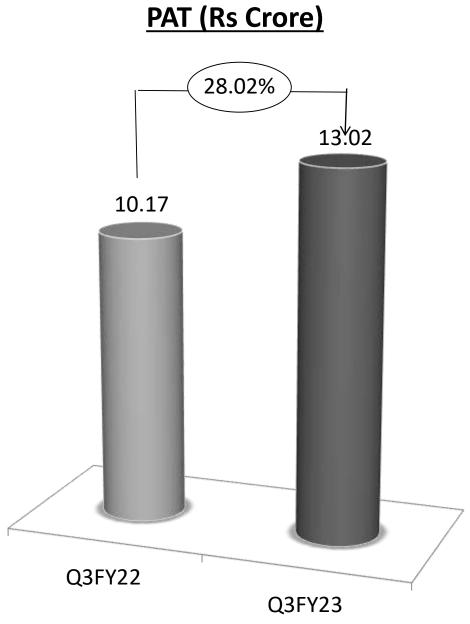
Table of Content



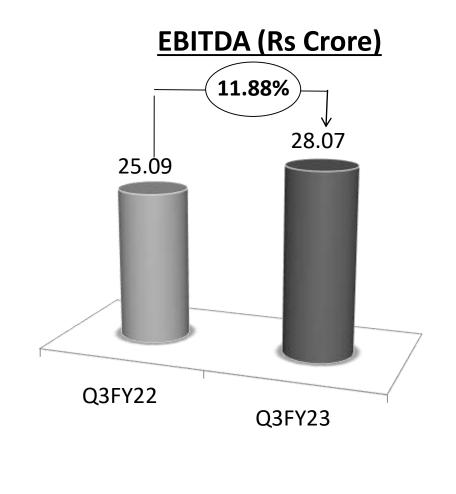


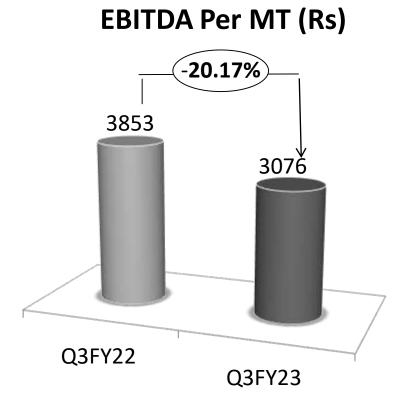
Q3FY23 Highlights










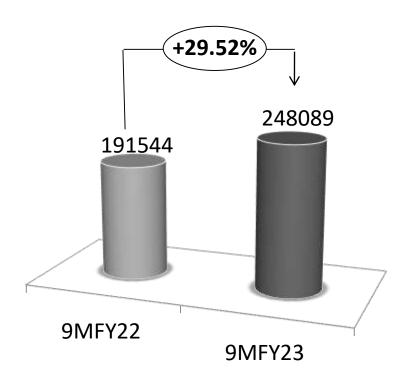


9MFY23 Highlights

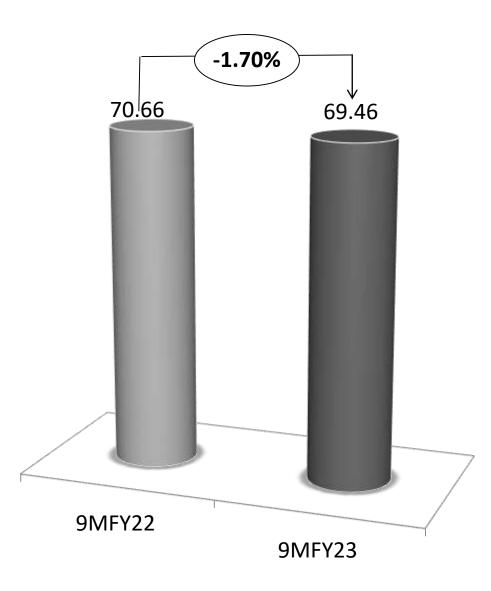
Revenue (Rs Crore)



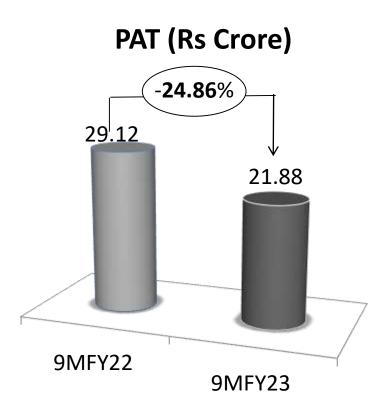
Sales Volume (MT)




EBITDA (Rs Crore)







EBITDA Per MT (Rs)



Consolidated Profitability Highlights – 9M & Q3 FY23

Particulars (Rs crore)	Q3FY23	Q3 FY22	Y-o-Y %	Q2 FY23	Q-o-Q %	9MFY23	9MFY22	Y-o-Y %	FY22
Total Income from Operations	569.29	440.02	29.38%	598.52	-4.88%	1683.99	1284.07	31.14%	1878.85
Raw Materials	514.62	398.13	29.26%	549.19	-6.29%	1540.26	1159.57	32.83%	1699.28
Employee Cost	6.19	5.13	20.66%	6.56	-5.64%	18.37	15.49	18.59%	21.99
Other Cost	20.41	11.67	74.89%	19.2	6.30%	55.9	38.35	45.76%	57.06
EBITDA	28.07	25.09	11.88%	17.05	64.63%	69.46	70.66	-1.70%	100.52
EBITDA Margin	0.05	0.06	-13.53%	0.03	64.36%	0.04	0.06	-25.04%	0.05
Other Income	0.52	0.02	2500.00%	0.87	-40.23%	1.96	0.25	684.00%	0.94
Depreciation	3.62	2.4	50.83%	2.46	47.15%	8.54	7.19	18.78%	9.66
Interest	7.56	8.84	-14.48%	9.72	-22.22%	27.18	24.16	12.50%	36.47
Profit Before Tax	17.4	13.85	25.63%	5.76	202.08%	29.19	39.56	-26.21%	55.32
Тах	4.38	3.68	19.02%	1.41	210.64%	7.35	10.44	-29.60%	15
Profit After Tax	13.02	10.17	28.02%	4.34	200.00%	21.88	29.12	-24.86%	40.33
Cash Profit	16.64	12.57	79%	6.8	247%	30.42	36.31	-6%	49.99
Basic EPS (in Rs.)	10.61	8.33	27.37%	3.54	199.72%	17.83	24.6	-27.52%	33.77



Q3FY23 – KEY HIGHLIGHTS

RECORD HIGHEST SALES VOLUME - The Company has achieved the record Highest sales Volume during this Quarter. Total sales volumes increased by **40%** Y-O-Y to 91,232 tonnes in Q3 FY23vs. 65,088 Tonnes in Q3FY22; led by better demand for steel tubes and structural steel products

REVENUE FROM OPERATIONS was up **29%** Y-O-Y to Rs. 569 Cr. in Q3FY23 as compared to Rs. 440 Cr. in Q3FY22; led by higher sales volume and better sales realisation.

PAT increased by 28% Y-O-Y to Rs.13.02 Cr. in Q3FY23 as compared to Rs.10.17 Cr. in Q3FY22.

EBIDTA increased by 12% Y-O-Y to Rs.28.07 Crore in Q3FY23 as compared to Rs.25.09 Crore in Q3FY22

The **Commercial Production** of Color Coating Line for producing high margin value added product Color Coating Coil **started from 01st January, 2023.** This high margin value added product will further help in strengthening the Company's margin on blended Level in coming years.

The Company has started purchasing electricity of 5 mwp from Amplus RJ Solar Private Limited at Sikandrabad, UP Facility under Solar Power Purchase Agreement as a group captive user. This would help substantially in savings power cost. It is an Important step towards having a renewable and alternate source of energy to the company.



Our Journey

- Installation of hotdipped galvanizing facility
- Commenced production of highway crash barriers
 - Began production of hollow sections and solar mounting sections

2001-12

 Commenced operations at Hindupur (Andhra Pradesh)

- Modernized the cold rolling plant at Sikandrabad unit
- Commissioned ERW pipes at Hindupur unit
- The third company to migrate to NSE Main Board in May 2018

- Commenced commercial operations of unit 2 at Sikandrabad to manufacture steel tubes and hollow sections
- Started commercial production of steel tubes and hollow sections at the Sanand (Gujarat) unit
- Listed on the NSE-SME

2017-18

2012-16

>

- Commenced manufacturing MS pipes at Sikandrabad unit–1
- Started
 manufacturing cold
 rolled coils and
 strips



• Started 3rd tube mill at Sanand

• Installed solar plants at Sanand and Hindupur units

• Started Cold Rolling expansion project for wider product of HRoP, CRCA, CRFH

 Received Secondary Steel Sector award from Ministry of Steel

Received Top Performer award from SAIL

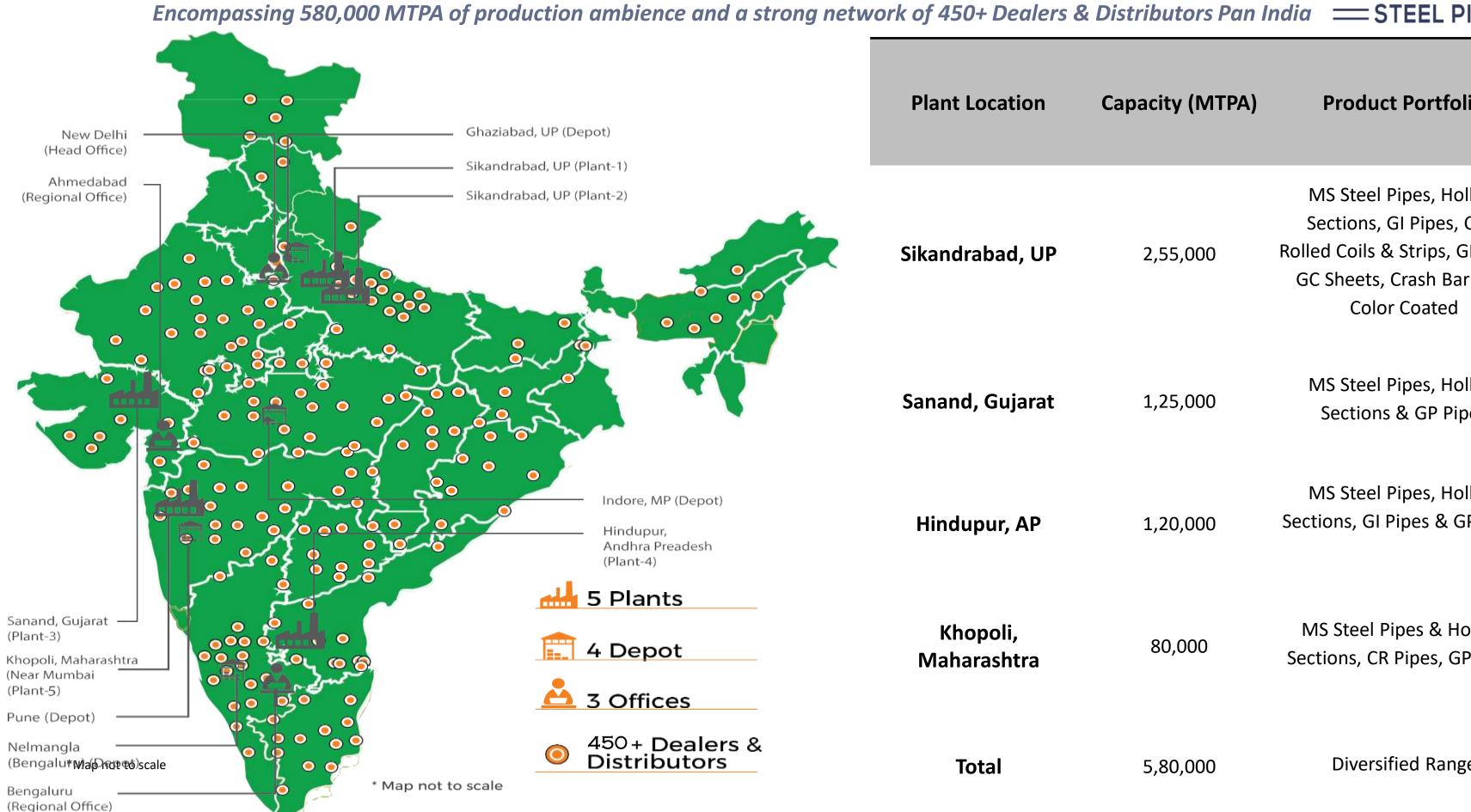
 Received Ispat Rachna Award from Ministry of Steel, Govt. of India

2018-20

- Commenced operations at Khopoli (Maharashtra)
- Started Continuous Galvanizing Line at Sikanderabad
- Listed on BSE
- Started Manufacturing of PPGI, Color Coated Sheet
- Natrax Certified Crash Barriers

2020-22

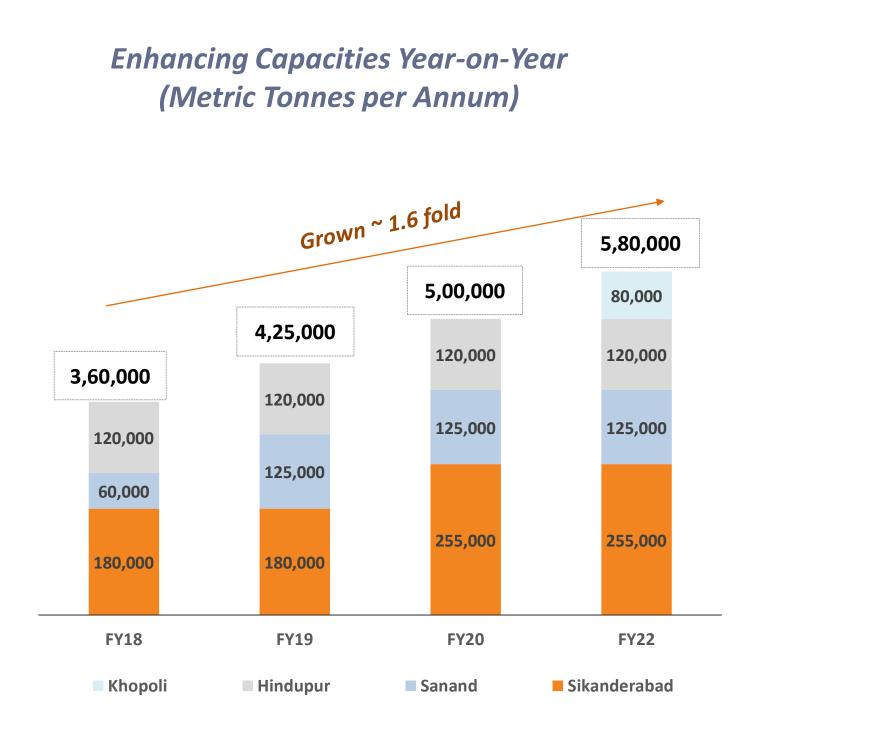
...with Strategic Locations for a Pan-India Presence and Distribution





t Location	Capacity (MTPA)	Product Portfolio
drabad, UP	2,55,000	MS Steel Pipes, Hollow Sections, GI Pipes, Cold Rolled Coils & Strips, GP Coils, GC Sheets, Crash Barriers, Color Coated
nd, Gujarat	1,25,000	MS Steel Pipes, Hollow Sections & GP Pipes
dupur, AP	1,20,000	MS Steel Pipes, Hollow Sections, GI Pipes & GP Pipes
hopoli, narashtra	80,000	MS Steel Pipes & Hollow Sections, CR Pipes, GP pipes
Total	5,80,000	Diversified Range

Continued Investment in Building Competencies to Cater to Demand...







One of the India's leading manufacturer of Steel Pipes with **presence in more than 5,000 retail stores**

Continuously enhancing manufacturing capabilities while **diversifying into various product categories**

Setting-up new manufacturing facilities at strategic location to strengthen Pan-India presence

Started Commercial Production of **new Color Coating** Line (CCL) at Sikandrabad, U.P.


Range of **diversified product portfolio** in pipes and strips as per the need of customer.

Our Manufacturing Facilities

Sikandrabad, Uttar Pradesh Unit-1



Sikandrabad, Uttar Pradesh Unit-2



Hindupur, Andhra Pradesh



Khopoli, Maharashtra





Sanand, Gujarat



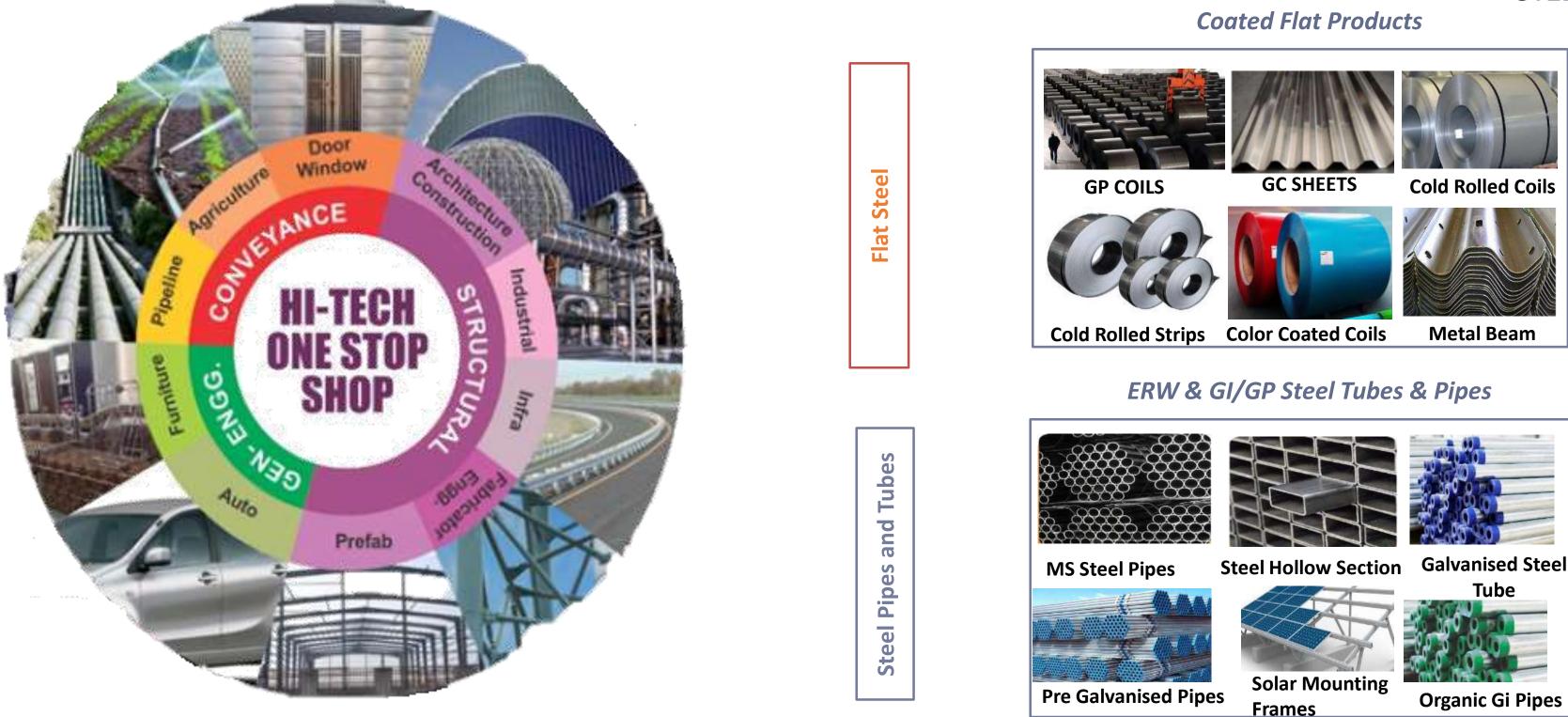
Hi-Tech Pipes | Capabilities Built So Far...

X	Built Core	Installed Capacity	Diversified Presence	Business Experience	Employees
	Strength	5,80,000 MTPA	5 Plants across 4 states	35+ years	~1,150+
$\overbrace{\overset{\mathbf{k}}{\downarrow}\overset{\mathbf{k}}{\downarrow}\overset{\mathbf{k}}{\downarrow}\overset{\mathbf{k}}{\downarrow}$	Strong	Dealers & Distributors	SKUs	Contractor Consumers	OEM Customers
	Distribution	450+	1200+	100+	160+
	Product Innovation	Strong Registered Brands 12	Products availability Across 17 States	Credit Ratings Long Term: A Short Term: A1	Value added Products 50+
	Strong Financial	Net Sales	EBITDA	PAT	Net Worth
	Performance	+16% CAGR*	+13% CAGR*	+17% CAGR*	+22% CAGR*

* 5 year CAGR from FY18-FY22



Widening and Deepening the Product Range for Diversified Applications



... Making Hi-Tech a One-Stop Shop for a wide range of sectors

Poly Houses

Borewell

Railings & Windows

Metro Stations Scaffolding, Highways

Airports, Prefab Sheds



Application Based Product Portfolio



Application: Borewell, Water, Agriculture







Product: MS & GI Pipes Application: Fire Safety - Buildings





Product: Large Dia Hollow Section Application: Infra, Airport, Metro Station



Product: MS Hollow Section Application: Construction Industries











Product: CRCA Coils & Strips Application: Automobile, White Goods





Product: GI Pipes Application: India Coastal & related





Product: MS & GI Casing Pipes Application: Borewell



Product: Metal Beam Crash Barrier Application: Road & Railway Safety



Product : Color Roofing Sheet **Application : Garden Building, Construction & Backyard**

COLOR COATING LINE AT SIKANDERABAD

•We have started commercial production of Color Coating Line at Sikandrabad, U.P. with an installed capacity of 50,000 MTPA w.e.f 01st January, 2023.

•Hi-tech Pipes Limited has become 3rd player in North India having this fully integrated facility for manufacturing color coated coil.

• KEY FEATURES:

- ✓ Forward integration to our existing Cold Rolling and Continuous Galvanizing Line facility
- ✓ Value Added Product for the Company
- ✓ Increase in overall capacity utilization of existing facilities
- ✓ Enhanced value creation
- ✓ Strong demand specially in hilly areas
- ✓ Thermal friendly and all-weather toughness
- ✓ Cost effective & aesthetic
- ✓ Applications: Warehouses, Industrial Sheds, Households, Infrastructure, Bus Body, Metros, Railway Stations, Hilly Areas etc.





HI-T2CH COLORSTAR PREMIUM COLOR COATED ROOFING SHEET

APPLICATIONS OF COLOUR COATED SHEETS



- Industrial Roofing

- Garages

- Garden Building

- Construction Backyard

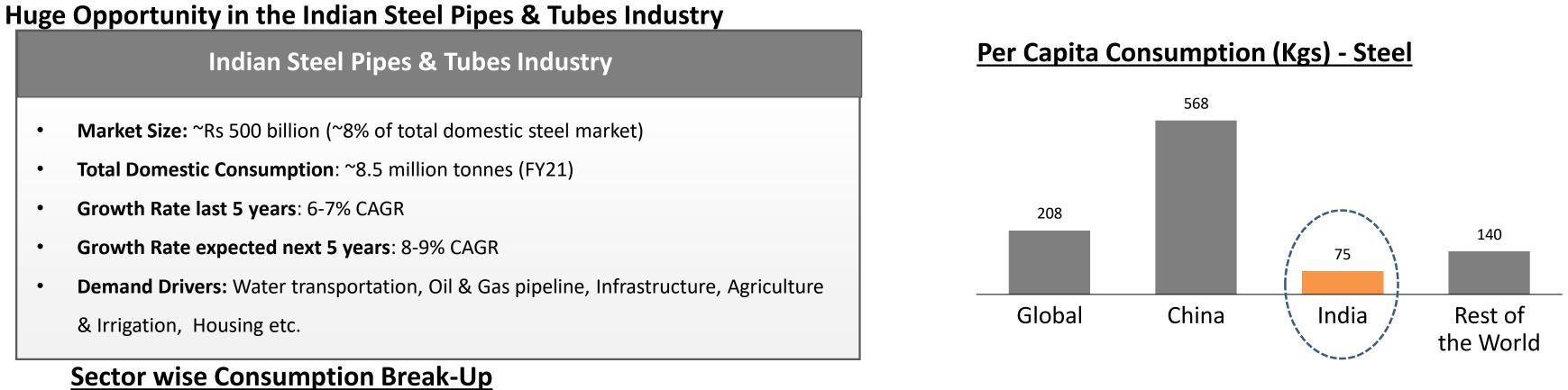
- Household Roof Top

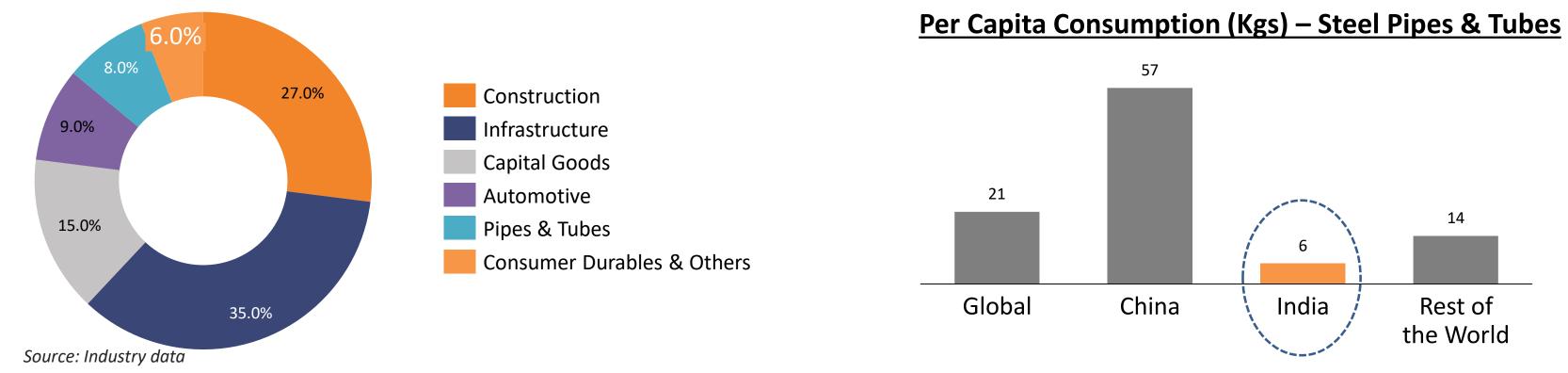






Strategic Focus & Future Prospects







Huge demand from various sectors aided by Government Schemes





Infrastructure & Housing

- Urban development program Smart cities, Amrut Scheme, Hriday, National Infrastructure Pipeline (NIP)
- Growing vertical mode of development increased spending on **Skyscrapers**
- Increasing Warehousing demand due to rapid digital transformation
- **Rapid Urbanization in Tier II & III cities** rising construction of G+20 structures, Green building norms & Rural Housing scheme (PMAY-G)



Water Supply

•'Nal se Jal' scheme to offer piped water to every rural house by 2024 with outlay of Rs 3.5 lac crore UP Jal Nigam




•Jal Jeevan Mission of Central Governmentto provide safe and adequate drinking water through individual household tap connections by 2024 to all households in rural India.



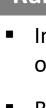
Oil & Gas

- 4 mn mt of estimated demand for pipes
- City Gas Distribution
- One Nation, One Gas Grid- Expanded by 17,000 KM to 34,500 km by 2025













Solar

Future of Power Generation – exponential growth



Defence

Major application of Structural Steel in the manufacturing of equipments for Indian Defence Forces

Airports

 'Udan' Scheme: GOI plans to open 100 Airports by 2025 with an investment of Rs. 1 trillion

Railways Infrastructure

Investment of ~ Rs. 50 Lakh Crores by 2030 for redevelopment of ~400 stations and build 4 new freight corridors

Bullet train Project , National Rail Cooridor

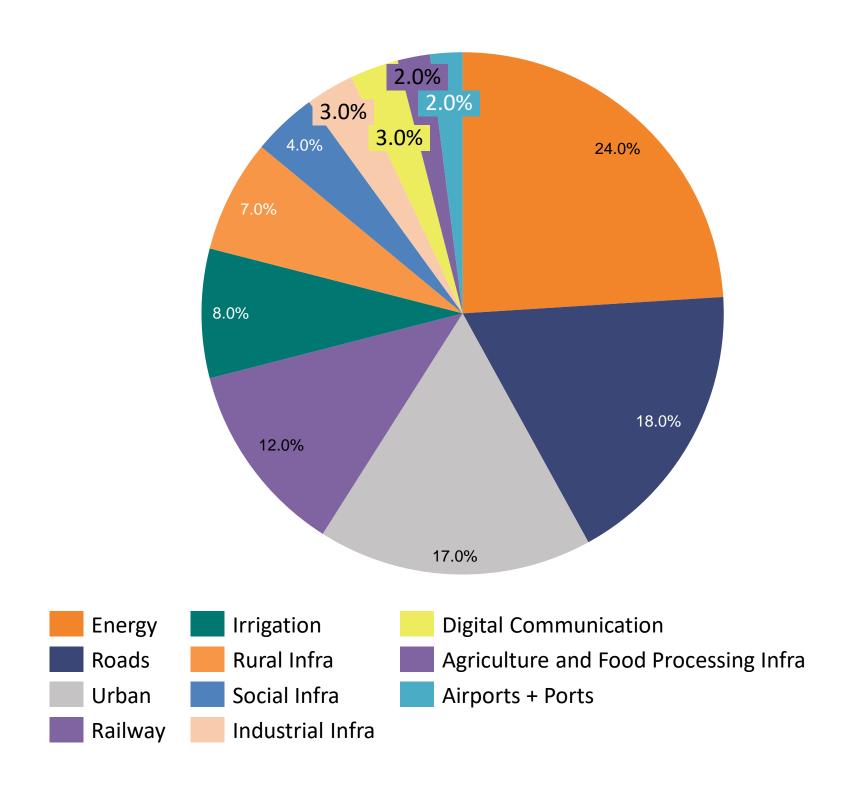
Agriculture

Micro Irrigation - target to reach 100 lakh hectares in 5 five years

Poly House – Future of Farming – High Subsidy

Big Push on demand recovery backed by Government Capex revival

Indian government to incur capex of Rs 111 lakh crore for infrastructure development under NIP (National Infrastructure Pipeline) over FY20-25E



- pipes and tubes

•

•

•

•

- transformation

- of the entire piping system



24% of this will go towards **Energy sector**, a big demand driver of steel

More than 60% of the total capex will go towards roads, urban infrastructure, railways, irrigation, and rural infrastructure; these sectors are major consumer of steel

• Smart cities, Amrut, Hriday are the key Urban development programs

Increasing Warehousing demand is expected due to rapid digital

Rapid Urbanization in Tier II & III cities – rising construction of G+20 structures, Green building norms & Rural Housing scheme (PMAY-G)

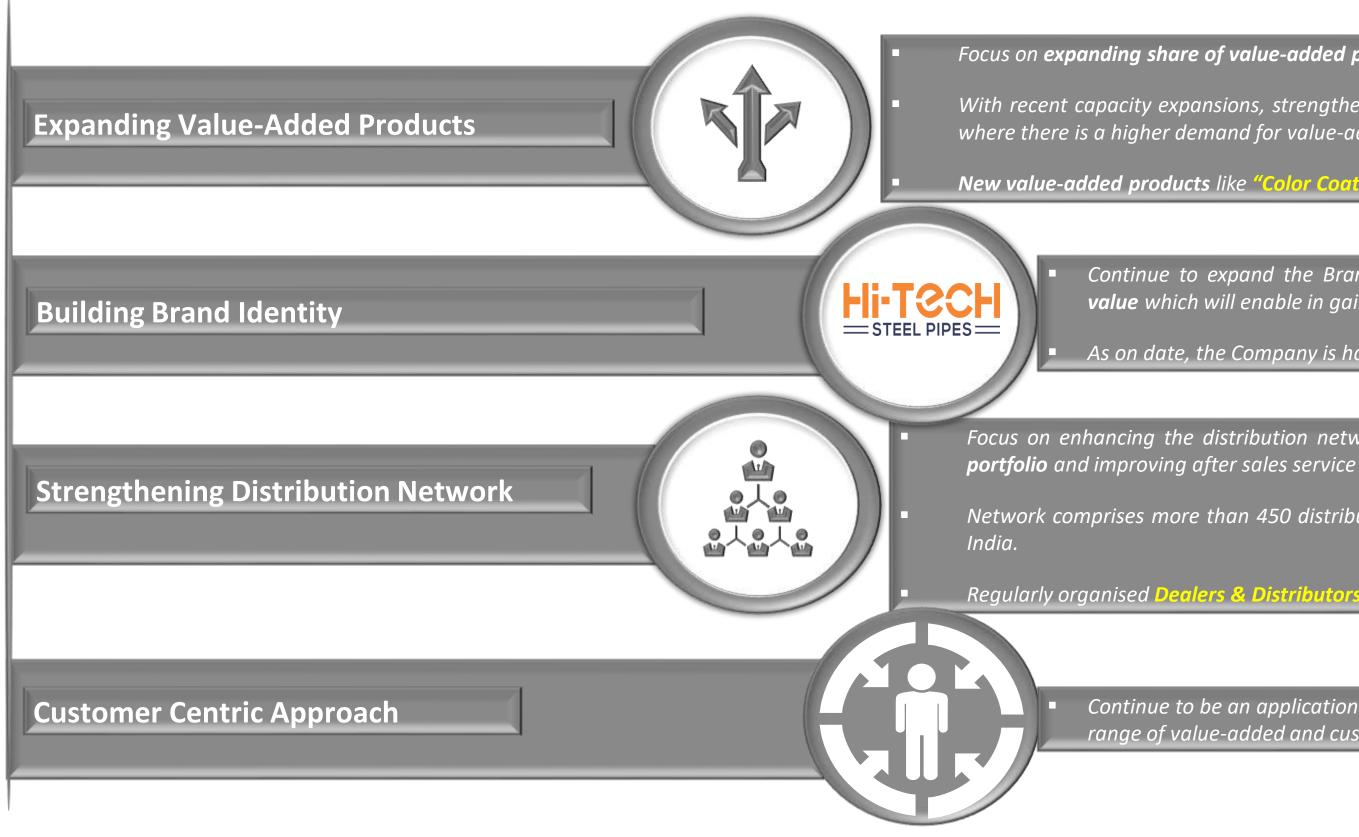
The **Government schemes** such as Housing for All" by 2022, "Nal se Jal" by 2024 (with outlay of Rs 3.5 lac crore), project AMRUT & Swachh Bharat Mission, National Rural Drinking Water Programme

Under the 'Udan' Scheme, GOI plans to open **100 Airports by 2025** with an investment of Rs. 1 trillion

Investment of ~ Rs. 50 Lakh Crores by 2030 for redevelopment of ~400 stations and build 4 new freight corridors

Replacement of Ageing Pipes - India's traditional piping system used in the cities and buildings are getting older and corroded, reducing its stability. Therefore, in near future there is expected to be a great overhaul

Focus on new value-added products, Strengthening Distribution Network





Focus on expanding share of value-added products

With recent capacity expansions, strengthening our base in the Western & Southern market where there is a higher demand for value-added galvanized pipes

New value-added products like "Color Coated Coils", GP/GC Sheets"

Continue to expand the Brand Portfolio to establish strong product recall *value* which will enable in gaining further market share

As on date, the Company is having its **12 STRONG BRANDS** in the market.

Focus on enhancing the distribution network to help marketing of wide-rage of product

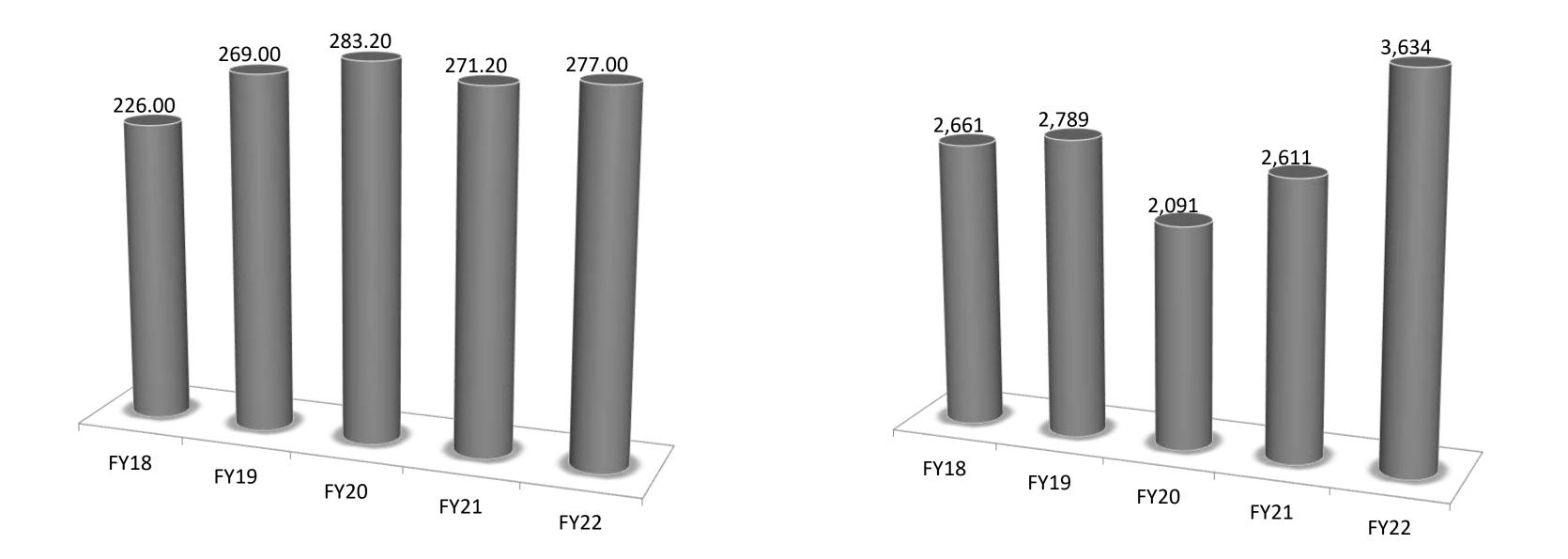
Network comprises more than 450 distributors and dealers, and 1200+ SKUs spread across

Regularly organised **Dealers & Distributors meet on PAN India Basis.**

Continue to be an application based, **One-Stop Solution provider** with a widerange of value-added and customized products

HISTORIC FINANCIAL PERFORMANCE

Volume ('000 MT)

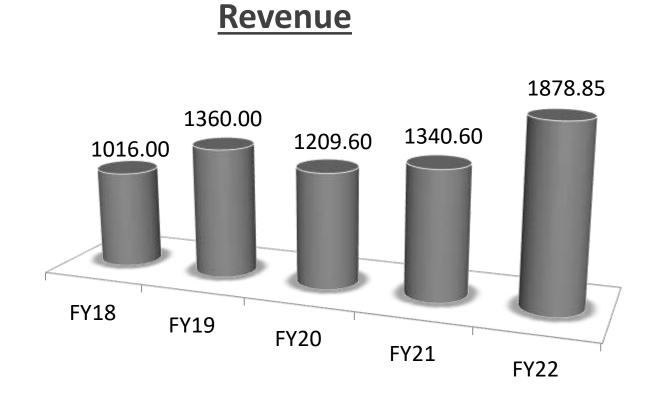


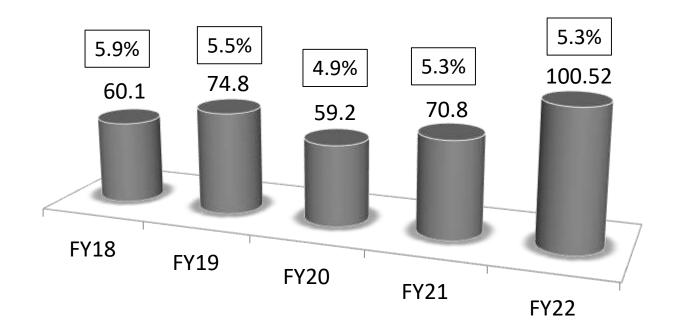
EBITDA/ton improved sharply in FY22 led by improvement in sales realization; Increase in contribution from Value Added Products leading to better realizations



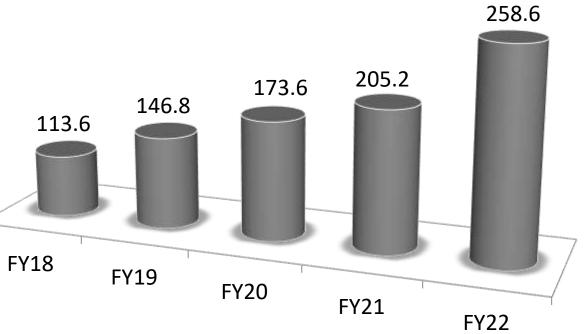
EBITDA Per Metric Ton

Key Performance Highlights Continued.....





PAT & PAT Margin % 2.15% 40.3 2.1% 1.6% 21 1.7% 27.5 1.7% 22.8 20.4 FY18 FY19 FY20 FY21 FY22






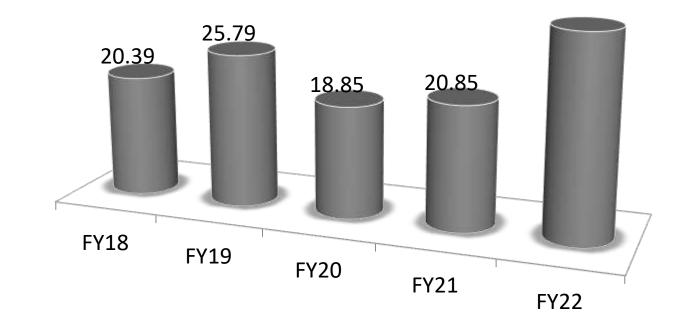
EBITDA & EBITDA Margin %



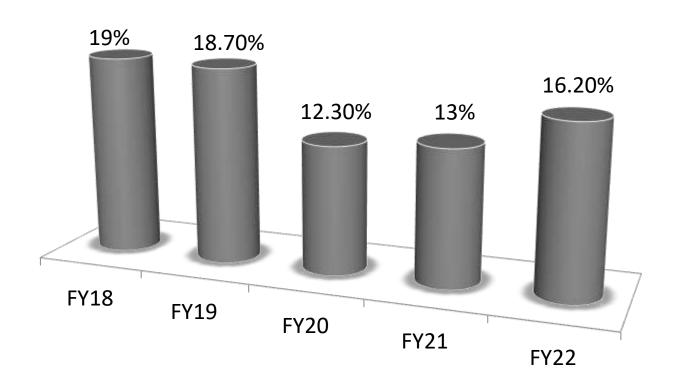
In Rs. Crore

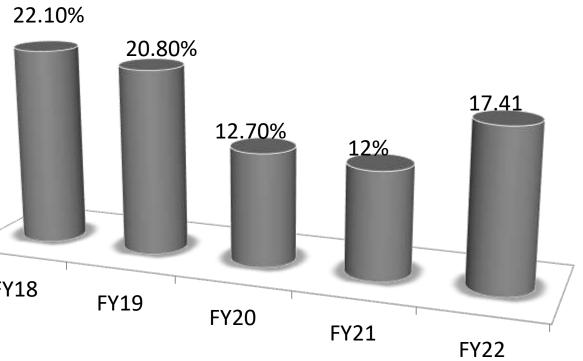
Key Financial Ratios

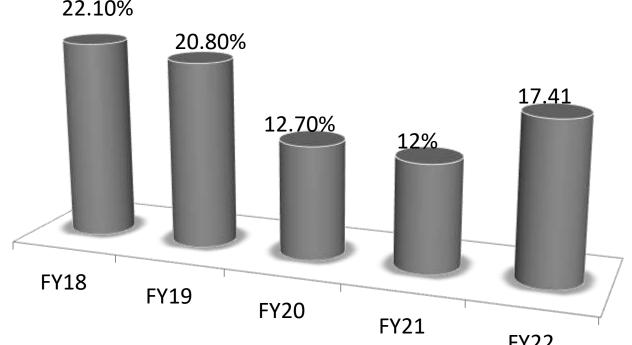




Return on Capital Employed %









EPS (Rs.)



Return on Equity %

Consolidated P&L – Last 5 Years

Particulars (Rs crore)	FY18	FY19	FY20	FY21	FY22
Total Income from Operations	1,015.7	1,360.4	1,209.6	1,340.6	1878.84
Raw Materials	913.3	1,236.4	1,095.4	1,210.2	1699.28
Employee Cost	12.1	13.7	17.8	18.8	21.98
Other Cost	30.1	35.6	37.2	40.8	57.07
EBITDA	60.1	74.8	59.2	70.8	100.52
EBITDA Margin	5.92%	5.50%	4.90%	5.28%	5.00%
Other Income	1.3	1.4	1.2	0.8	0.93
Depreciation	4.0	5.3	6.6	8.3	9.66
Interest	27.4	29.9	30.0	32.3	36.47
Profit Before Tax	30.0	41.0	23.9	31.0	55.32
Тах	9.0	13.6	3.5	8.2	15.00
Profit After Tax	21.0	27.5	20.4	22.8	40.32
Basic EPS (in Rs.)	20.39	25.79	18.85	20.85	33.77



Historical Consolidated Balance Sheet

Particulars (Rs crore)	Mar-19	Mar-20	Mar-21	Mar-22	Particulars (Rs crore)	Particulars (Rs crore) Mar-19	Particulars (Rs crore) Mar-19 Mar-20	Particulars (Rs crore) Mar-19 Mar-20 Mar-21
ity	146.8	173.6	205.2	258.61	Non-current Assets	Non-current Assets 177.4	Non-current Assets 177.4 209.0	Non-current Assets 177.4 209.0 241.8
Equity Share Capital	10.7	10.9	11.2	12.27	Property, Plant and Equipment	Property, Plant and Equipment 169.1	Property, Plant and Equipment 169.1 173.0	Property, Plant and Equipment 169.1 173.0 202.5
Other Equity	136.1	162.7	194.0	246.34				
Non Current Liabilities	84.7	102.7	133.1	167.23	Capital Work in Progress	Capital Work in Progress 3.7	Capital Work in Progress 3.7 29.4	Capital Work in Progress 3.7 29.4 29.9
inancial Liabilities					Other Intangible asset	Other Intangible asset 0.1	Other Intangible asset 0.1 0.0	Other Intangible asset 0.1 0.0 0.0
Borrowing	71.7	89.0	116.2	146.87	Financial Assets	Financial Assets	Financial Assets	Financial Assets
Other Financial liabilities	0.9	0.82	0.8	1.05				
Provisions	0.6	1.0	0.9	0.96	Loans	Loans 2.9	Loans 2.9 3.6	Loans 2.9 3.6 4.2
ferred Tax Liabilities (Net)	11.4	11.9	15.2	18.35	Other Non Current Assets	Other Non Current Assets 1.6	Other Non Current Assets 1.6 3.0	Other Non Current Assets 1.6 3.0 5.3
urrent Liabilities	273.7	291.5	261.0	343.47	Current Assets	Current Assets 327.8	Current Assets 327.8 358.7	Current Assets 327.8 358.7 357.5
inancial Liabilities					Inventories	Inventories 151.2	Inventories 151.2 178.8	Inventories 151.2 178.8 188.5
Borrowings	186.5	206.5	178.9	217.62				
Trade Payables	59.1	56.1	49.2	79.66	Debtors	Debtors 137.4	Debtors 137.4 137.3	Debtors 137.4 137.3 120.6
Other Financial Liabilities	14.8	17.3	22.7	29.89	Cash & Cash Equivalent	Cash & Cash Equivalent 0.8	Cash & Cash Equivalent 0.8 0.7	Cash & Cash Equivalent 0.8 0.7 0.6
Other Current Liabilities	5.1	5.4	3.2	3.13	Bank Balance	Bank Balance 15.2	Bank Balance 15.2 18.0	Bank Balance 15.2 18.0 16.3
Provisions	3.8	5.4	4.2	4.09				
Current Tax Liabilities (Net)	4.3	0.8	2.8	9.08	Other Current Assets	Other Current Assets 23.2	Other Current Assets 23.2 23.9	Other Current Assets 23.2 23.9 31.5
Total	505.2	567.8	599.3	769.32	Total Assets	Total Assets 505.2	Total Assets 505.2 567.8	Total Assets 505.2 567.8 599.3

Team HI-TECH: Board of Directors



Mr. Ajay Kumar Bansal Chairman & Managing Director

- An Industry stalwart with over 37 years of experience in the steel industry
- Chairman of the FII (Steel tube Panel); Represented industry at various National & International forums
- Played an instrumental role in the Company's expansion over the years





Mr. P.K. Saxena Non-Executive Independent Director Member-CAIIB



Mr. Vivek Goyal Non-Executive Independent Director Practicing CA



Mr. Mukesh Kumar Garg Non-Executive Independent Director Ex-Railway IRSE Officer



Mr. Anish Bansal Whole-Time Director


- B.Sc. (Economics) in Banking & Finance graduate from the Cardiff University, England, with over 13 years of experience in Business Development & Administration
- His area of expertise includes corporate finance, strategy, marketing, product development, project implementation, international trade and finance along with other corporate matters

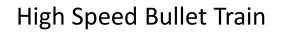


Mrs. Neerja Kumar Non-Executive Independent Director Ex-Banker

...Leading to Long Standing Relationships with Marquee Clientele..







Jal Jivan Mission

Dedicated Fright Corridor

Naitonal Express way





बी एव इ एल

BHEL















5G Telecom Towers

Solar Mounting Structures

...Validated by Quality Certifications and Client Awards



Hi-1SCH == STEEL PIPES ===



ISPAT AGRADOOT AWARD 2022, AAIFA (SUPPORTED BY **MINISTRY OF STEEL)**



Connect with us on various Social Media Platforms





ACTIVE LINKS OF SOCIAL MEDIA PLATFORMS OF HI-TECH PIPES

https://instagram.com/hitechpipesofficial?igs hid=YmMyMTA2M2Y=

https://www.facebook.com/hitechpip esindia/

https://youtube.com/channel/UCg3IYD 8G4gvBuQGD1wkesDw

https://www.linkedin.com/company/h i-tech-pipes-official/

https://twitter.com/hitech_pipes?t=dw L5d4cpJdJxX9GZXEyA-A&s=08



For Further Information, Please Contact: Mr. Anish Bansal, Whole Time Director info@hitechpipes.in

For more details please visit

www.hitechpipes.in

Arun Kumar, CS & Compliance Officer

cs@hitechpipes.in

