



(Formerly Vikas GlobalOne Ltd.)

Ph.: +91-11-43144444 • Email : info@vikasecotech.com • Website : www.vikasecotech.com • CIN -L65999DL1984PLC019465

VEL/IP/09/08/2016

09th August, 2016

The General Manager-Listing National Stock Exchange Limited Exchange Plaza, Bandra-Kurla Complex Bandra(E) Mumbai-400051

Fax:- 022-26598235/36 **NSE Symbol-VIKASECO** The General Manager-Listing Bombay Stock Exchange Limited Phiroze JeejeeBhoy Towers Dalal Street Fort. Mumbai-400001

Scrip Code: 530961

Sub: - Investor Presentation

Dear Sir

Please find attached herewith Investor Presentation of the Company w.r.t. Quarterly Results of the Company for your record and further dissemination.

Kindly place it on record and update your website.

Thanking you

For Vikas EcoTech Limited

Company Secretary & Compliance officer

Regd. Office: Vikas House, 34/1, East Punjabi Bagh, New Delhi- 110026 (INDIA)

Plant 1: Industrial Growth Centre, Phase-I, SIDCO Complex, Distt. Sambe-187 121 (J&K) Plant 2: G-24-30, Vigyan Nagar, RIICO Indl. Area, Shahjahanpur, Distt. Alwar -301 706 (Raj)









- The information contained herein has been prepared to assist prospective investors in making their own evaluation of Vikas Ecotech Limited (hereinafter 'the company') and does not purport to be all-inclusive or to contain all of the information a prospective or existing investor may desire.
- This Information may include certain statements and estimates provided by the company with respect to the projected future performance of the company. Such statements, estimates and projections reflect various assumptions by management concerning possible anticipated results, which assumptions may or may not be actually achieved.
- Prospective investors will be expected to have conducted their own due diligence investigation regarding these and all other matters pertinent to investment in the company.
- This presentation may contain statements that are "forward looking statements." The company's actual future
 results may differ materially from those suggested by such statements, depending on various factors for which the
 company and its management does not take any responsibility.



Table of Contents







Managing Director's Message

"I am very pleased to share that, during the quarter we achieved a good growth in revenue and profits. Our products have been very well received by global leaders due to our high standards of quality and efficiencies. This has resulted in winning orders of new clients from Latin America, Europe, Middle East and India. Our growth strategy continues to be driven by the 3 pillars of- Innovation, R&D driven product development and Capacity enhancement. We believe this will help us not only meet the market demand but also win new customers across the world."



Key Highlights - Q1 FY17

NH, SOO THE

Revenue

Rs 101.0 crore

269%

EBITDA

Rs 17.8 crore

950bps

EBITDA Margin

17.6%

AST OO HIJ

Profit Before Tax

Rs 14.0 crore

962%

Profit After Tax

Rs 9.1 crore

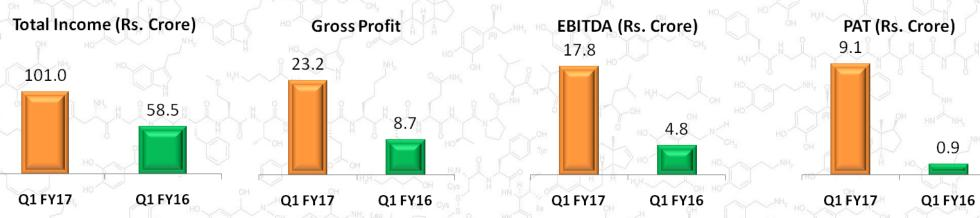
50bps

PAT Margin

9.0%



Financial Highlights (Q1 FY17 v/s Q1 FY16)



	CH CH CH	O HN O	I SI SOL II SI SCH. II SI
I	Key ratios (%)	Q1 FY17	Q1 FY16
	Gross Margin	22.9%	14.9%
	EBITDA Margin	17.6%	8.2%
	Net Margin	9.0%	1.5%
	Raw Material/Total Revenues	77.2%	85.8%
8	Staff cost/Total Operating income	1.0%	1.6%
	Other Expenditure/ Total Operating Income	4.3%	5.1%
	EPS (Rs.)	0.36	0.03





Profitability Highlights

		N	AILI			
Rs. in Crore	Q1 FY17	Q1 FY16	YoY	Q4 FY16	QoQ	FY16
Revenue from Operations	100.7	58.0		95.8		307.2
Other Income	0.3	0.5		1.1		3.3
Total Income	101.0	58.5	73%	96.9	4%	310.5
Raw Material & Fuel costs	77.8	49.8		70.1		237.2
Employee Cost	1.0	0.9		0.6		3.3
Other costs	4.4	3.0		5.7		17.7
Total Expenditure	83.2	53.7		76.4		258.2
EBITDA	17.8	4.8	269%	20.5	(13%)	53.8
EBITDA Margin (%)	17.6%	<i>8.2%</i>		21.2%		16.8%
Depreciation	1.0	0.7		0.9		3.4
Interest	2.8	2.8		2.3		11.3
Exceptional	0.0	0.0		-0.3		0.0
Profit Before Tax	14.0	1.4	910%	17.0	(18%)	39.3
Tax	4.8	0.5		6.7		13.7
Profit After Tax	9.1	0.9	962%	10.3	(11%)	25.5
PAT Margin (%)	9.0%	1.5%		10.6%		8.2%

Increased growth in Revenues on account of new client additions and better realisations Improved margins due to operational efficiencies





<u>Revenue</u>

Products	Q1 FY17	Q4 FY16	Q1 FY16
Manufacturing	71.9	86.0	46.8
Trading	29.0	10.9	11.8
Grand Total	100.9	97.0	58.6

EBIT

Products	Q1 FY17	Q4 FY16	Q1 FY16
Manufacturing	16.7	19.1	4.0
EBIT Margins	23.2%	22.3%	8.7%
Trading	0.1	0.5	0.1
EBIT Margins	0.3%	4.5%	0.8%
Grand Total	16.8	19.6	4.1



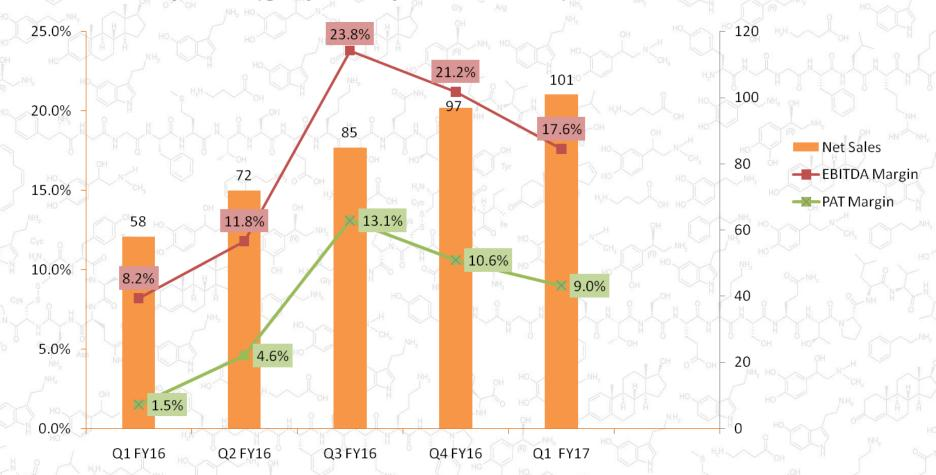
Balance Sheet Highlights

Mar-16	Mar-15
66.2	43.2
25.4	25.4
40.8	17.8
	7.6
9.8	7.6
9.7	7.4
0.0	0.0
0.8	0.2
0.0	0.0
151.6	96.3
81.4	58.7
44.8	31.4
10.5	2.5
14.7	3.7
227.5	147.2
	9.8 9.7 0.0 0.8 0.0 151.6 81.4 44.8 10.5 14.7

70	HH. A. A.	
Rs. in Crore	Mar-16	Mar-15
Non-Current Assets	28.2	21.4
Fixed Assets	27.9	21.0
Non-Current Investments	0.0	0.0
Long-Term Loans & Advances	0.1	0.3
Other Non-Current Assets	0.0	0.0
Current Assets	199.4	125.8
Current Investments	0.0	0.0
Inventories	37.5	27.8
Trade Receivables	140.6	74.7
Cash & Cash Equivalents	4.3	0.8
Short-Term Loans & Advances	16.7	22.1
Other Current Assets	0.0	0.2
Total Assets	227.5	147.2



Financial Snapshot (graphical presentation)







Developments during the Quarter

New Client Acquisitions

- ✓ In India, acquired new clients from PVC pipes and molding industry, footwear sole manufacturers, automobiles and packaging sectors, to supply specialty additives and plastic compound applications
- ✓ Focus on R&D increasingly lead to meeting international standards of quality resulting in several interests from Latin America market
- ✓ Initiated trial orders for one of Mexico's leading petrochemical giants for Organotin Stabilizers

Expansion of Manufacturing Capacity

- ✓ Commenced construction of its state of the art manufacturing plant and Innovation (R&D) Center at Dahej, Gujarat
- ✓ Capacity to produce 6,000 MT of Organotin stabilisers (MTM) and 5,000 MT of special polymer compounds annually
- ✓ Planned investment of Rs. 30 crores

Process Improvement

✓ Regulatory certification process for products in key international markets like USA and other developed countries at advanced stages, With these certifications /approvals- can make headway in advanced economies



Vikas Ecotech - Overview



Incorporated in 1984

Headquartered in New Delhi



State of the Art Manufacturing facilities in Sahajahanpur

Expansion in Dahej, Gujarat to supplement Export potential and new markets



Robust Exports

Exports to over 20 countries and B2B Sales Growing at 60% CAGR



Technological Advantage

Only Company in India with know-how of MTM technology



R&D based Selection & Manufacturing of Products

High-end Specialty Chemicals & Polymers



Supplies to diverse range of industries

Caters to Automobile, Footwear, Agriculture, Wires & Cables. Pharma, Polymers etc. industries



Uniquely positioned with broad portfolio of products, market access and R&D expertise



Product Lines

Rubber-Plastic Compounds

Thermoplastic Rubber (TPR) Compounds

Thermoplastic Elastomer (TPE) Compounds

Ethylene Vinyl Acetate (EVA) Compounds

Poly Vinyl Chloride (PVC) Compounds

Polyethylene Terephthalate (PET) Compounds





Supplying to a Diverse Range of Industries



Agriculture

Automobile

Wires & Cables

Organic & Inorganic Chemicals



Polymers

Pharma

Packaging

Artificial Leather

Footwear



The Vikas Ecotech Strategic Advantage

- Savings in input costs from usage of recycled PVC
- Increased profitability
- Environmentfriendly

1: Cost Advantage 2: R&D Advantage

- In-house MTM technology
- Only company in India to have this know-how
- Specialized, highly technical production process
- Less competition, barrier for entry for new players

- Consolidated manufacturing around a single plant
- Economies of scale

3: Manufacturing Advantage

4: One-stop solutions for clients

- B2B customers get stabilizers, plasticizers, compounds and additives from a single vendor
- Selling price is significantly lower than competition
- Efficacy & strength is more than competition





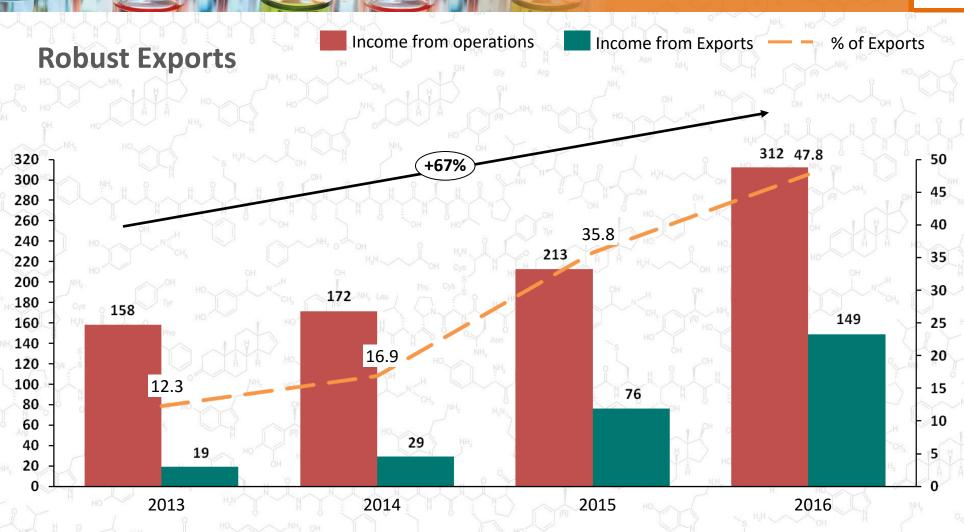
Selecting safe-use, futuristic & environment-friendly products



'Approved Manufacturer of Organotin Stabilizers'- underway





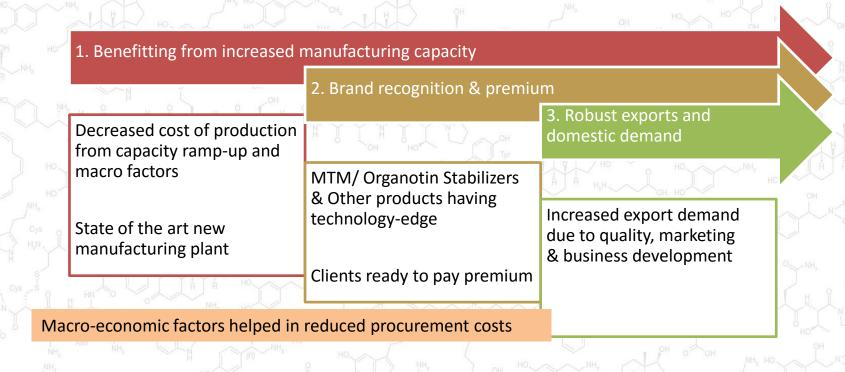


Export Turnover of Rs.149 cr. for FY16 as against Rs.76 cr. during FY15. Robust increase in export income with CAGR of 67%





Drivers for Improved Performance and Profits



Profitability & Business performance are sustainable in the near, mid and long-term



For further information, please contact:

Co	mpany:	Investor Relations Advisors:
Vik	cas Ecotech Limited.	Bridge Investor Relations Pvt. Ltd.
	N: L65999DL1984PLC019465	CIN: U74900MH2016PTC273679
2	: Himanshu G. nanshu@vikasecotech.com	Ms. Savli Mangle savli@bridge-ir.com
	vw.vikasecotech.com	Mr. Rahul Menon
		rahul@bridge-ir.com
		www.bridge-ir.com