

# **TCFC Finance Ltd.**

### Market data

Current price*	Rs 25.5 (BSE)			
Market cap *	Rs 267.2 m			
Face value	Rs 10			
BSE Code	532284			
No. of shares	10.4 m			
Free float	37.7%			
52 week H/L*	Rs 30.0/13.4			

<sup>\*</sup>as on 10<sup>th</sup> Oct 14

#### Rs 100 invested is now worth



#### Shareholding (Jun-2014)

Category	(%)
Promoters	62.3
FIIs	0.0
DIIs	3.7
Others	34.0
Total	100.0

# Report prepared by

Equitymaster Agora Research Private Limited.

www.equitymaster.com
info@equitymaster.com

# Result performance review

Quarter results overview

- TCFC Finance reported quarterly results for June 2014. The company is in to business of investment it witnessed a huge fall in operating income by 91% on a year on year (YoY) basis during the quarter. Its expenditure declined at a higher rate of 93.7% YoY during the same period.
- Despite huge fall in revenues, the company's operating profit grew by 96% YoY on account of more than proportionate decline in expenditure. This led to expansion on operating margin to 31% in the quarter as compared to 1.5% in June 2013 quarter. As such, the company's operating performance improved at the splendid rate.
- Depreciation expense almost remained flat for the June 2014 quarter.
- At the bottom-line level, the company's net profit increased by 97% YoY to Rs 17.7 m during the quarter led by strong performance at the operating level.

# Quarter result comparison snapshot

Rs m	Jun-13	Mar-14	Jun-14	QoQ ch	YoY ch
110 111	Juli-13	IVIAI-14	Juli-14	QUQ CII	101 611
Operating Income	759.9	341.0	69.3	-79.7%	-90.9%
Other income	0.0	0.0	0.0		
Total Income	759.9	341.0	69.3	-79.7%	-90.9%
Expenses	748.8	326.1	47.5	-85.4%	-93.7%
Operating profit	11.1	15.0	21.8	45.3%	96.4%
Depreciation	0.1	0.1	0.1	0.0%	0.0%
Interest	0.0	0.3	0.0		
Profit before tax	11.0	14.6	21.6	47.9%	96.4%
Tax	2.0	3.0	3.9	30.0%	95.0%
Profit after tax	9.0	11.7	17.7	51.3%	96.7%
Operating profit margin	1.5%	4.4%	31.4%		
Effective tax rate	18.2%	20.2%	18.2%		
Net profit margin	1.2%	3.4%	25.6%		·
Diluted EPS	0.9	1.1	1.7		

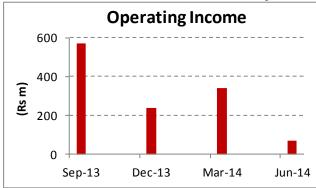
Note: Quarter results exclude extraordinary / exceptional items | Wherever the results are consolidated we have taken consolidated numbers else standalone. NA = Not applicable

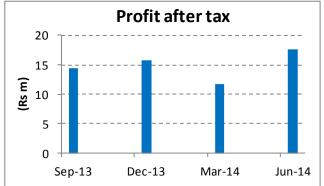
#### **Current valuation**

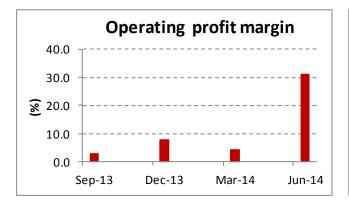
At the current price of Rs 25.5, the company's stock trades at P/BV multiple of 0.3 times.

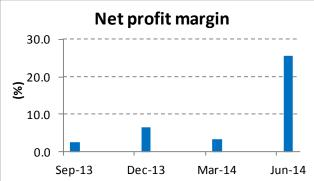


# **Quarterly financial trend charts**









#### **Important Message from Equitymaster:**

- This report has been prepared exclusively for the BSE Investor Protection initiative. The data for this
  report has been sourced primarily from the company's Annual Report and other publicly available
  information.
- Equitymaster did not meet the management of this company in person.
- Equitymaster insists that it makes no recommendation by way of presenting this report.
- The only purpose of this report is to make available publicly information on the company to readers in a format that is easy to understand

# © Equitymaster Agora Research Private Limited. All rights reserved.

## Disclaimer:

The information contained in this document has been compiled from sources we believe to be reliable, but we do not hold ourselves responsible for its completeness or accuracy. This document does not contain any views or opinions of Equitymaster and all such information is provided 'as is' without any warranty of any kind, and Equitymaster makes no representation or warranty, express or implied, as to the accuracy, timeliness or completeness of any such information. This document should not be construed as an offer to sell or solicitation of an offer to buy any security in any jurisdiction. Equitymaster and its affiliates, its directors, analyst and employees will not be responsible for any loss or liability incurred to any person as a consequence of his or any other person on his behalf taking any investment decisions based on this document. Equitymaster and its affiliates and their officers and their employees may or may not hold any securities mentioned herein. Equitymaster and its affiliates may from time to time, have a consulting relationship with a company being reported upon.

